April 2017 MONTHLY REPORT

Cassie Cordell Trueblood, et al., v. Washington State Department of Social and Health Services, et al. Case No. C14-1178 MJP Monthly Report to the Court Appointed Monitor

April, 2017

Behavioral Health Administration Office of Forensic Mental Health Services PO Box 45050 Olympia, WA 98504-5050 (360) 725-2260 Fax: (360) 407-0304



TABLE OF CONTENTS

Backgr	ound	Page 3
Class N	1ember Status Summary Information	Page 4
Class N	1ember Status Data Tables	Page 5
Class N	1ember Status Data Graphs	Page 11
Total C	ompleted Jail Evaluations by Court Order Signed	Page 14
Resour	ces Required to Provide Timely Competency Services	Page 15
Key Ac	complishments- March 2017	Page 16
Trueble	ood Implementation Steps Taken and Planned— July 2016	Page 17
Februa	ry 8, 2016 Court Order Status Report/Updates	Page 27
July 7,	2016 Contempt Court Order Status Updates	Page 31
August	15, 2016 Order Modifying the Permanent Injunction	Page 31
Appen	dices	Page 33
A.	Class Member—Evaluation Information for February 2017	Page 33
В.	Class Member—Restoration Information for February 2017	Page 33
С.	Class Member—Restoration Information for February 2017 Maple Lane	
D.	Class Member—Restoration Information for February 2017 Yakima	
Ε.	Class Member—Evaluation Information for March 2017	
F.	Class Member—Restoration Information for March 2017	
G.	Class Member—Restoration Information for March 2017 Maple Lane	
Н.	Class Member—Restoration Information for March 2017 Yakima	
I.	Calculation of Contempt Fines	
J.	Outliers and Delay Comments	
К.	Good Cause Exceptions	Page 34

BACKGROUND

On April 2, 2015, the Court ordered the Department of Social and Health Services (DSHS) to file monthly reports with the *Trueblood* Court Monitor on efforts to comply with Court orders to provide timely competency evaluation and restoration services to Class Members. This monthly report is submitted April 15, 2017 and covers the events of March 2017. This report also provides status updates on additional court order requirements.

On April 2, 2015, the Court ordered:

"Defendants shall file a report with the Monitor on the fifth day of every month, which shall include:

(1) the number of days between when a court ordered provision of competency services and when provision was completed, for each person ordered to receive competency services during the previous month;

(2) data regarding the number of evaluators, bed capacity, physicians, and other resources needed to provide timely competency services;

(3) the steps taken in the previous months to implement this order;

(4) when and what results are intended to be realized by each of these steps;

(5) the results realized in the previous month;

(6) the steps planned to be taken in the following month;

(7) certification by Defendants that they are fully compliant with all deadlines that became due in the previous month;

(8) Defendants' estimate for when the wait times will reach seven days or less, and all data relied on in making that estimate; and

(9) any other information the Monitor informs Defendants is necessary for the Monitor to fully review Defendants' actions and advise the Court."

The April 2015 order was modified on February 8, 2016, another order was issued on July 7th, and another order was issued on August 15, 2016. Status updates on these orders begin on page 27.

This report provides the class member data for Competency Services displayed in two periods— February 1, 2017 – February 28, 2017 and March 1, 2017 – March 31, 2017. The February data are considered "mature" and the March data are a "first look" data set. April 2015 is the baseline month for data analysis.

Specific class member evaluation and restoration information is included in the appendices to this report.

CLASS MEMBER STATUS SUMMARY INFORMATION

Analysis of Data: April 1, 2015 through February, 2017 (A-D appendix)

The average monthly referrals for each type of service are as follows:

- o Average monthly jail-based evaluation orders signed for April 2015-February 2017
 - WSH: 205.7
 - ESH: 47.7
 - Both hospitals: 253.4
- Average monthly inpatient evaluation orders signed for April 2015- February 2017
 - WSH: 17.1
 - ESH: 6.7
 - Both hospitals: 23.8
- \circ Average monthly restoration orders signed for April 2015- February 2017
 - WSH: 73.6
 - ESH: 13.0
 - Both hospitals: 86.6

Summary Points Related to Orders and Timeliness (A-D appendix)

- Jail-based evaluation orders at WSH were at 182, which is significantly lower than the 205.7 average. ESH had 55 orders, which is higher than the 47.7 average. Combined, the hospitals totaled 237 orders, which is lower than the 253.4 current average.
- In-patient evaluation orders combined at both sites were at 29 in January. WSH received 19 compared with a 17.1 average. ESH had 10 orders, which is higher than the 6.7 average.
- There were 120 restoration orders across both hospitals, which remains higher than the 86.6 average. WSH had 98 orders in January (average is 73.6). ESH increased to 22 orders in January (average is 13). Along with the increase in restoration orders, this has also caused an increase in the admission waitlist, especially on the western side of the state. During this timeframe, counties with noted increases (e.g., King and Pierce) have been contacted to provide reasons for increase in referrals which will be provided in future reports.
- Regarding jail-based 14 day evaluation completion times; WSH decreased to 12.1 days from order to completion and ESH is averaging 14 days. The combined average is 12.5 days.
- The average inpatient evaluation admission wait times at WSH is 15 days (compared to 22.2 days last month). The ESH average is at 5.8 days. The combined average is 10.8 days.
- Restoration admission wait times at WSH in January were 28.5 days on average. The ESH average is now 5.4 days. The combined average is 24.4 days.
- At both hospitals combined, overall timeliness for jail-based evaluation completion is at a 52% completion rate within 14 days.
- At both hospitals combined, overall timeliness for inpatient evaluation admissions is at a 31% completion rate within 7 days.
- At both hospitals combined, overall timeliness for inpatient restoration admissions is at 20% completion rate within 7 days.

Outlier cases (Mature)

Please refer to Appendix J for delay comments related to cases with an incomplete status and waiting more than 20 days for an evaluation, and cases with an incomplete status and waiting more than 40 days for restoration services. In the current report, there were 8 evaluation cases that were considered 'outliers,' as previously defined, as of the end of the reporting period. The number of days from court order to the end of the reporting period ranged from 20 – 42 days. Of those 8 cases, 2 were inpatient evaluations, with 35 and 35 days from court order to the end of the reporting period. However, both cases were received late by the hospital, 12 and 23 days, respectively. For the 6 outpatient (jail) evaluations, there were 22-54 days between court order and the end of the reporting period. Of those 6 cases, 4 were delayed in part due to attorney scheduling conflicts. Of the remaining 2, 1 was completed 3 days later, and the other had no reason for delay.

In addition, in the current report, there were 9 restoration cases that were considered 'outliers,' as previously defined, as of the end of the reporting period. The number of days from court order to the end of the reporting period ranged from 48 - 61 days. Of the 9 restoration cases, 8 were delayed due to delayed medical clearance. The remaining restoration had no reason for delay.

					Dav	ys from ord	er signature	to:			
WESTER	N STATE	Court	hospital receipt of order			receipt of	end of reporting month for incomplete referrals		comp	letion	Percent complete -
HOSP		Orders			disco	overy	incomplet	e referrals		1	within 7 days
1051		Signed	Average	Median	Average	Median	Average	Median	Average	Median	
	APR. 2015	176	1.3	0.0	1.9	1.0	9.5	6.0	14.6	14.0	14%
	MAY. 2015	183	1.3	0.0	1.6	0.0	11.4	9.0	13.0	11.0	16%
	JUN. 2015	212	1.7	0.0	2.1	1.0	10.9	8.0	17.8	15.0	10%
	JUL. 2015	236	1.4	0.0	1.8	0.0	12.3	9.0	18.4	17.0	6%
	AUG. 2015	185	1.9	0.0	2.2	0.0	13.4	11.0	20.7	20.0	7%
	SEP. 2015	202	1.6	0.0	1.7	0.0	11.7	8.0	17.6	16.0	10%
Jail-based	OCT. 2015	213	1.9	0.0	2.0	0.0	16.7	15.0	16.4	15.0	19%
Evaluation - 7 day	NOV. 2015	164	1.8	0.0	1.9	0.0	18.0	13.0	16.0	14.0	28%
compliance	DEC. 2015	195	1.6	0.0	1.7	0.0	13.7	8.5	15.5	14.0	14%
	JAN. 2016	177	1.3	0.0	1.2	0.0	15.6	9.0	13.3	12.0	28%
	FEB. 2016	205	0.6	0.0	0.6	0.0	6.6	5.0	10.0	8.0	45%
	MAR. 2016	222	0.7	0.0	0.8	0.0	6.1	3.0	8.9	7.0	59%
	APR. 2016	201	0.8	0.0	0.8	0.0	6.1	5.0	9.0	7.0	57%
	MAY. 2016	212	0.7	0.0	0.8	0.0	6.4	5.0	9.6	7.5	50%
	JUN. 2016	219	0.9	0.0	0.9	0.0	7.5	6.5	10.8	8.0	31%
			Average	Median	Average	Median	Average	Median	Average	Median	within 14 days
	JUL. 2016	227	0.7	0.0	0.8	0.0	9.4	6.0	12.2	9.0	47%
	AUG. 2016	231	0.8	0.0	0.9	0.0	7.6	6.0	13.1	11.0	51%
Jail-based	SEP. 2016	256	0.6	0.0	0.8	0.0	6.7	7.0	12.5	11.0	45%
Evaluation -	OCT. 2016	236	0.5	0.0	0.9	0.0	8.1	6.0	13.0	12.0	50%
14 day	NOV. 2016	207	1.3	0.0	1.9	0.0	10.1	8.5	13.3	13.0	47%
compliance	DEC. 2016	190	1.2	0.0	1.7	0.0	8.8	9.0	13.3	13.0	56%
	JAN. 2017	199	0.8	0.0	1.1	0.0	8.4	7.0	13.0	12.0	47%
	FEB. 2017	181	1.2	0.0	1.6	0.0	7.4	5.0	12.1	12.0	56%
	MAR. 2017	234	1.1	0.0	1.3	0.0	6.9	4.0	10.5	9.0	66%

CLASS MEMBER STATUS DATA TABLES (APPENDICES E-H "First Look")

TABLE 1a. Class Member Status Western State Hospital – Jail-based Competency Evaluations

WESTERN STATE HOSPITAL				Days from order signature to:							
		Court Orders Signed	hospital rec	eipt of order:		receipt of overy		ing month for e referrals	comp	letion	Percent complete within 7 days of orde
			Average	Median	Average	Median	Average	Median	Average	Median	
	APR. 2015	10	5.8	1.0	5.8	1.0	10.7	7.0	22.2	18.0	22%
	MAY. 2015	11	2.9	2.0	2.9	2.0	11.4	13.0	18.9	20.0	8%
	JUN. 2015	10	3.0	1.0	3.0	1.0	14.0	12.0	12.3	15.0	25%
	JUL. 2015	15	3.5	1.0	3.5	1.0	16.6	9.0	14.8	15.0	20%
	AUG. 2015	15	4.5	1.0	4.5	1.0	10.0	11.0	25.5	17.0	7%
	SEP. 2015	15	2.6	1.0	2.6	1.0	15.1	16.0	19.7	20.0	11%
	OCT. 2015	17	1.5	1.0	1.5	1.0	19.0	19.0	23.6	22.0	0%
	NOV. 2015	14	1.7	1.0	1.7	1.0	14.1	12.0	23.9	22.0	6%
	DEC. 2015	11	4.1	1.0	4.1	1.0	13.1	12.0	22.2	27.0	10%
	JAN. 2016	13	4.0	1.0	3.8	1.0	12.2	11.0	24.7	23.0	0%
	FEB. 2016	16	4.4	1.0	4.4	1.0	10.7	8.5	17.1	15.5	8%
Inpatient	MAR. 2016	22	3.1	1.0	3.1	1.0	6.8	7.0	15.5	14.0	10%
Evaluation	APR. 2016	20	1.1	0.0	1.1	0.0	8.6	8.5	18.6	17.5	6%
	MAY. 2016	18	1.7	1.0	1.7	1.0	9.5	6.0	18.9	21.0	16%
	JUN. 2016	16	3.4	1.0	3.4	1.0	11.8	7.5	25.0	26.0	0%
	JUL. 2016	19	4.7	2.0	4.7	2.0	7.5	4.0	17.3	14.5	6%
	AUG. 2016	32	2.8	1.0	2.8	1.0	13.1	13.0	14.1	13.5	13%
	SEP. 2016	23	2.5	1.0	2.5	1.0	14.0	14.0	15.2	14.0	11%
	OCT. 2016	23	1.4	0.0	1.4	0.0	18.0	18.0	23.4	22.0	5%
	NOV. 2016	21	1.2	0.0	1.2	0.0	22.0	22.5	29.9	32.0	5%
	DEC. 2016	20	2.9	0.0	2.8	0.0	16.9	19.5	26.5	30.0	14%
	JAN. 2017	13	2.5	0.0	2.5	0.0	17.3	20.0	22.2	14.0	22%
	FEB. 2017	19	2.4	0.0	2.4	0.0	16.3	13.0	15.0	11.5	13%
	MAR. 2017	24	3.0	0.0	3.4	0.0	12.2	15.0	25.0	27.0	6%
	APR. 2015	59	1.8	1.0	1.8	1.0	37.2	16.0	38.6	44.0	24%
	MAY. 2015	63	1.8	1.0	2.1	1.0	35.9	19.0	26.2	15.0	25%
	JUN. 2015	39	1.7	1.0	2.1	1.0	16.8	8.0	34.2	25.0	7%
	JUL. 2015	78	1.7	1.0	2.1	1.0	16.1	10.0	20.8	15.0	25%
	AUG. 2015	63	2.1	1.0	2.1	1.0	22.5	19.0	23.6	33.0	24%
	SEP. 2015	82	1.7	1.0	2.0	1.0	24.3	15.0	23.0	14.0	26%
	OCT. 2015	76	1.8	1.0	2.1	1.0	21.2	23.0	32.1	45.0	20%
	NOV. 2015	58	1.2	1.0	1.4	1.0	31.9	28.0	33.5	47.0	24%
	DEC. 2015	66	1.5	1.0	2.0	1.0	27.3	22.0	39.0	48.0	19%
	JAN. 2016	61	2.7	0.0	2.9	0.0	29.2	18.5	33.6	44.0	23%
	FEB. 2016	64	2.7	1.0	3.3	1.0	24.2	21.0	33.1	41.0	14%
Inpatient	MAR. 2016	80	2.0	0.0	2.5	0.0	25.9	27.0	28.3	21.0	30%
Restoration	APR. 2016	65	1.9	0.0	2.2	0.0	23.5	20.5	37.4	46.0	13%
	MAY. 2016	68	1.7	0.0	2.0	0.0	23.1	21.5	29.0	24.5	25%
	JUN. 2016	71	1.4	0.0	1.5	0.0	22.1	17.0	26.6	22.0	11%
	JUL. 2016	67	1.7	0.0	1.7	0.0	11.8	6.0	21.8	18.0	14%
	AUG. 2016	95	1.5	0.0	1.7	0.0	12.3	13.0	13.1	10.0	24%
	SEP. 2016	103	1.6	0.0	1.7	0.0	14.4	11.0	16.8	14.0	13%
	OCT. 2016	75	1.3	0.0	1.3	0.0	25.2	25.0	21.5	17.5	10%
	NOV. 2016	80	1.5	0.0	1.5	0.0	24.3	20.5	28.1	16.5	13%
	DEC. 2016	98	1.5	0.0	1.6	0.0	26.8	23.0	24.3	15.0	11%
	JAN. 2017	85	1.9	0.0	1.9	0.0	25.5	21.0	28.8	19.0	16%
	FEB. 2017	97	1.7	1.0	1.7	1.0	21.8	19.0	28.5	17.0	16%
	MAR. 2017	100	1.5	0.0	1.5	0.0	23.9	21.0	26.4	20.0	13%

TABLE 1b. Class Member Status Western State Hospital – Inpatient Competency Services

Data Note: The inpatient restoration data for WSH includes those referrals that are admitted to Maple Lane and Yakima.

					Da	ys from orde	er signature	to:	· · · · ·		
EASTERN STATE HOSPITAL		Court Orders	hospital rec	eipt of order		receipt of overy		onth for e referrals	comp	letion	Percent complete within 7 days of order
		Signed	Average	Median	Average	Median	Average	Median	Average	Median	within 7 days of order
	APR. 2015	38	4.6	1.0	8.6	5.0	28.1	28.0	61.3	57.0	0%
	MAY. 2015	37	4.3	1.0	8.8	6.0	37.0	33.0	56.9	57.0	0%
	JUN. 2015	38	4.1	1.0	8.3	6.0	38.0	39.0	65.6	64.0	0%
	JUL. 2015	45	4.2	1.0	8.9	6.0	32.6	30.0	66.5	64.0	0%
	AUG. 2015	32	2.4	1.0	6.4	5.0	33.4	32.0	57.7	56.0	3%
	SEP. 2015	51	2.3	1.0	4.9	4.0	29.1	14.0	53.5	55.0	3%
Jail-based	OCT. 2015	33	1.9	0.0	4.9	4.0	16.4	10.0	39.5	40.0	3%
Evaluation - 7 day	NOV. 2015	32	1.8	0.0	5.9	5.0	28.3	26.0	47.4	49.0	0%
compliance	DEC. 2015	48	1.7	0.0	3.2	1.0	21.7	18.0	38.7	35.0	3%
compriance	JAN. 2016	42	4.7	0.0	7.4	1.0	13.4	9.0	36.6	27.5	10%
	FEB. 2016	39	1.4	0.0	2.0	1.0	10.4	6.0	15.5	12.0	25%
	MAR. 2016	67	1.4	0.0	1.3	1.0	11.8	8.0	12.6	10.0	16%
	APR. 2016	39	1.4	0.0	1.7	0.0	11.0	6.5	14.5	12.0	11%
	MAY. 2016	51	2.0	0.0	2.3	0.0	13.7	8.0	15.0	11.5	16%
	JUN. 2016	63	1.4	0.0	1.6	0.0	8.2	7.0	14.1	13.0	7%
			Average	Median	Average	Median	Average	Median	Average	Median	within 14 days
	JUL. 2016	47	2.0	0.5	2.2	1.0	11.3	9.0	16.0	14.0	32%
	AUG. 2016	73	0.9	0.0	1.1	0.0	6.3	6.0	14.4	14.0	38%
Jail-based	SEP. 2016	56	0.9	0.0	0.9	0.0	9.6	7.5	14.2	14.0	58%
Evaluation -	OCT. 2016	59	1.0	0.0	1.3	0.0	9.1	10.0	14.9	14.0	42%
14 day	NOV. 2016	33	1.3	0.0	1.5	0.0	11.0	9.0	12.6	12.0	58%
compliance	DEC. 2016	62	0.6	0.0	0.9	0.0	7.3	9.0	10.2	10.0	64%
	JAN. 2017	57	1.0	0.0	1.0	0.0	6.6	5.5	11.5	10.5	41%
	FEB. 2017	52	1.1	0.0	1.7	1.0	9.3	6.0	14.0	14.0	32%
	MAR. 2017	56	0.9	0.0	1.2	1.0	10.2	10.0	11.9	10.0	65%

TABLE 2a. Class Member Status Eastern State Hospital – Jail-based Competency Evaluations

					Da	ys from ord	er signature	to:			
EASTERN	EASTERN STATE		hospital receipt of order hospital receipt of end of reporting month for completion						Percent complete		
HOSPITAL		Orders Signed	nospital receipt of order		discovery		incomplete referrals		completion		within 7 days of order
			Average	Median	Average	Median	Average	Median	Average	Median	
	APR. 2015	9	8.9	1.0	13.9	5.0	47.9	43.0	56.3	59.0	0%
	MAY. 2015	4	10.1	1.0	14.2	5.0	65.8	61.0	69.5	69.5	0%
	JUN. 2015	4	7.7	1.0	11.1	5.0	75.2	68.0	89.9	102.0	0%
	JUL. 2015	2	7.5	1.0	11.4	5.0	50.9	14.0	91.8	81.0	0%
	AUG. 2015	5	10.2	1.0	19.6	5.0	44.5	31.0	78.2	80.0	0%
	SEP. 2015	5	6.7	1.0	10.2	4.0	42.6	47.0	32.0	32.0	0%
	OCT. 2015	8	2.0	1.0	7.9	6.0	28.9	16.0	61.1	70.0	0%
	NOV. 2015	3	2.8	0.0	9.6	7.0	44.2	46.0	49.0	49.0	0%
	DEC. 2015	12	2.4	1.0	4.2	2.0	21.1	20.5	83.6	84.0	0%
	JAN. 2016	7	5.4	1.0	8.9	2.0	30.9	31.0	52.9	51.0	0%
	FEB. 2016	3	12.9	1.0	16.3	2.0	47.5	31.0	50.9	56.0	0%
Inpatient	MAR. 2016	5	15.5	1.0	16.3	1.0	19.2	15.5	69.2	45.0	0%
Evaluation	APR. 2016	2	4.9	0.5	5.6	1.0	7.5	7.5	44.0	39.0	0%
	MAY. 2016	4	0.3	0.0	0.3	0.0	0.0	0.0	12.5	11.5	50%
	JUN. 2016	9	2.5	0.0	2.5	0.0	10.0	9.0	11.4	11.0	13%
	JUL. 2016	3	3.1	1.0	3.5	1.0	4.0	4.0	20.2	20.5	14%
	AUG. 2016	12	1.2	0.0	1.3	0.0	1.3	1.0	4.9	6.0	100%
	SEP. 2016	10	1.6	0.5	1.6	1.0	3.0	3.0	6.5	6.0	73%
	OCT. 2016	12	0.7	0.0	0.8	0.0	4.3	4.0	5.6	6.0	69%
	NOV. 2016	7	2.0	0.0	1.0	0.0	4.5	4.5	8.1	6.5	60%
	DEC. 2016	9	1.7	2.0	1.3	1.0	0.0	0.0	6.6	6.0	64%
	JAN. 2017	10	0.4	0.0	0.2	0.0	0.5	0.5	6.9	5.5	50%
	FEB. 2018	10	1.3	0.0	1.9	1.0	0.0	0.0	5.8	7.0	42%
	MAR. 2016	5	1.4	0.0	1.5	1.0	0.0	0.0	4.9	5.0	100%
	APR. 2015	12	6.8	1.0	8.1	1.0	25.3	22.0	0.0	0.0	100%
	MAY. 2015	3	6.3	1.0	7.9	2.0	35.0	41.0	54.7	62.0	0%
	JUN. 2015	4	0.6	1.0	1.8	1.0	45.3	39.0	46.0	56.0	20%
	JUL. 2015	11	1.3	0.0	4.5	2.0	16.2	11.0	45.3	56.0	33%
	AUG. 2015	15	1.6	0.0	5.7	3.0	26.4	27.0	35.5	35.5	50%
	SEP. 2015	7	1.5	0.0	4.6	1.0	37.2	35.0	20.4	1.0	57%
	OCT. 2015	10	3.2	0.0	6.4	4.0	45.6	37.0	87.4	93.0	0%
	NOV. 2015	9	2.4	0.0	4.1	2.0	51.7	48.0	90.8	92.0	0%
	DEC. 2015	6	3.8	0.0	4.2	0.5	26.3	20.0	84.7	86.5	0%
	JAN. 2016	15	2.3	0.0	2.7	0.0	31.1	19.0	53.8	58.0	25%
	FEB. 2016	14	2.0	0.0	2.3	0.0	24.2	24.0	55.8	43.5	0%
Inpatient	MAR. 2016	18	1.1	0.0	1.1	0.0	27.7	23.0	45.2	46.5	0%
Restoration	APR. 2016	11	1.5	0.0	1.7	1.0	16.3	11.5	30.4	31.0	0%
	MAY. 2016	16	1.5	0.0	1.6	0.0	10.2	13.0	9.9	7.0	53%
	JUN. 2016	19	0.4	0.0	0.4	0.0	7.8	10.0	9.5	9.5	22%
	JUL. 2016	11	0.7	0.0	0.7	0.0	2.0	2.0	7.2	5.0	60%
	AUG. 2016	7	0.4	0.0	0.4	0.0	0.0	0.0	4.6	5.5	100%
	SEP. 2016	21	0.2	0.0	0.2	0.0	1.5	1.5	4.1	5.0	86%
	OCT. 2016	18	0.9	0.0	0.9	0.0	4.4	5.0	5.5	5.5	48%
	NOV. 2016	18	0.7	0.0	0.7	0.0	13.5	13.5	6.3	7.0	48%
	DEC. 2016	12	0.3	0.0	0.3	0.0	15.0	15.0	2.7	2.0	92%
	JAN. 2017	19	1.3	0.0	1.3	0.0	1.0	1.0	7.5	7.0	65%
	FEB. 2017	22	0.7	0.0	0.5	0.0	4.3	6.0	5.4	5.0	48%
	MAR. 2017	16	0.5	0.0	0.6	0.0	2.0	2.0	5.3	7.0	64%

TABLE 2b. Class Member Status Eastern State Hospital – Inpatient Competency Services

				Days from order signature to:								
TOTALS BOTH HOSPITALS		Court	hospital rec	eipt of order		receipt of		ionth for	comp	letion	Percent complete	
		Orders			disco	overy	incomplete referrals				within 7 days of order	
		Signed	Average	Median	Average	Median	Average	Median	Average	Median		
	APR. 2015	214	2.1	0.0	3.5	1.0	17.8	10.0	20.3	14.0	12%	
	MAY. 2015	217	2.1	0.0	3.2	1.0	22.1	13.0	18.2	12.0	14%	
	JUN. 2015	250	2.3	1.0	3.6	1.0	20.8	13.0	24.1	17.0	9%	
	JUL. 2015	281	2.0	0.0	3.3	1.0	17.9	11.0	26.5	19.0	5%	
	AUG. 2015	217	2.0	0.0	3.0	1.0	19.7	13.0	25.4	21.0	6%	
	SEP. 2015	253	1.8	0.0	2.5	1.0	16.0	9.0	22.9	18.0	9%	
In:1 horad	OCT. 2015	246	1.9	0.0	2.5	1.0	16.6	11.0	19.2	16.0	17%	
Jail-based Evaluation	NOV. 2015	196	1.8	0.0	2.8	1.0	21.6	17.0	20.5	16.0	23%	
Evaluation	DEC. 2015	243	1.6	0.0	2.1	0.0	16.2	10.0	20.4	15.0	11%	
	JAN. 2016	219	1.8	0.0	2.5	0.0	12.2	6.0	19.0	13.0	23%	
	FEB. 2016	244	0.7	0.0	0.8	0.0	7.4	5.0	11.0	8.0	42%	
	MAR. 2016	289	0.9	0.0	0.9	0.0	8.2	6.0	9.7	7.0	51%	
	APR. 2016	240	0.9	0.0	1.0	0.0	7.7	5.0	10.0	8.0	48%	
	MAY. 2016	263	1.0	0.0	1.1	0.0	8.3	6.0	10.6	9.0	44%	
	JUN. 2016	282	1.1	0.0	1.2	0.0	9.5	7.0	11.4	9.0	26%	
			Average	Median	Average	Median	Average	Median	Average	Median	within 14 days	
	JUL. 2016	274	0.9	0.0	1.0	0.0	9.2	6.0	12.9	10.0	44%	
	AUG. 2016	304	0.8	0.0	0.9	0.0	7.2	6.0	13.4	12.0	49%	
Jail-based	SEP. 2016	312	0.7	0.0	1.0	0.0	7.3	7.0	12.9	12.0	47%	
Evaluation -	OCT. 2016	295	0.6	0.0	1.0	0.0	8.3	6.0	13.4	13.0	48%	
14 day	NOV. 2016	240	1.3	0.0	1.8	0.0	10.2	9.0	13.2	13.0	49%	
compliance	DEC. 2016	252	1.0	0.0	1.5	0.0	8.5	9.0	12.7	12.0	57%	
	JAN. 2017	256	0.9	0.0	1.1	0.0	7.9	6.0	12.7	12.0	46%	
	FEB. 2017	233	1.1	0.0	1.6	0.0	7.8	6.0	12.5	12.0	52%	
	MAR. 2017	290	1.0	0.0	1.3	0.0	7.0	4.0	10.9	9.0	66%	

TABLE 3a. Class Member Status at WSH and ESH (Totals) – Jail-based Competency Evaluations

NOTE: "First Look" data on completion of jail based evaluations show that performance has significantly improved and will be reported on in the next "Mature" data reporting period.

Days from order signature to: Court hospital receipt of end of month for Percent complete TOTALS BOTH HOSPITALS Orders hospital receipt of order completion discovery incomplete referrals within 7 days of order Signed Average Median Average Median Average Median Average Median APR. 2015 19 7.8 1.0 11.0 3.0 39.9 33.0 45.1 48.5 9% 5% MAY. 2015 15 7.3 1.0 9.7 3.0 55.3 47.0 50.9 25.0 JUN. 2015 14 5.9 1.0 8.0 3.0 65.0 54.0 44.4 18.0 15% JUL. 2015 17 5.7 7.8 3.0 49.9 15.0 14.8 15.0 20% 1.0 AUG. 2015 20 1.0 8.4 2.0 33.0 17.0 539 29.0 6.9 5% SEP. 2015 20 5.7 1.0 39.4 20.0 4.3 1.0 22.0 20.4 10% OCT. 2015 25 2.4 1.0 4.3 1.0 27.6 19.0 30.8 24.0 0% NOV. 2015 17 1.0 30.8 18.0 22.0 2.0 1.0 3.9 26.4 5% DEC. 2015 23 3.3 1.0 4.1 1.0 17.8 14.0 47.5 29.0 6% JAN. 2016 20 4.8 1.0 27.0 23.0 33.7 29.0 0% 1.0 6.6 FEB. 2016 1.0 19 7.7 1.0 9.0 24.5 12.0 30.6 22.0 5% MAR. 2016 8% 27 6.7 1.0 6.9 1.0 12.6 9.0 26.6 16.0 Inpatient Evaluation APR. 2016 22 1.7 0.0 1.8 0.0 11.2 9.0 24.2 21.0 4% MAY. 2016 1.5 9.5 22 1.5 0.0 0.0 6.0 17.8 20.0 22% JUN. 2016 25 1.0 3.2 1.0 3.2 11.4 8.0 21.9 23.0 3% JUL. 2016 22 4.3 1.0 4.3 1.0 7.2 4.0 16.6 14.0 8% AUG. 2016 44 2.5 0.5 25 0.5 10.6 9.0 11.8 11.5 29% SEP. 2016 33 2.1 1.0 2.2 1.0 12.8 14.0 11.7 8.0 29% OCT. 2016 35 1.2 0.0 1.2 0.0 16.0 18.0 17.3 21.0 22% NOV. 2016 28 1.4 0.0 1.2 0.0 20.5 21.5 23.2 29.5 16% DEC. 2016 29 0.0 0.0 16.9 22% 2.6 2.6 19.5 21.1 21.0 JAN. 2017 23 0.0 2.0 0.0 10.6 12.0 18.0 14.0 29% 1.9 0.0 FEB. 2017 29 0.0 14.0 31% 2.0 2.3 12.0 10.8 7.5 MAR. 2017 29 2.7 0.0 3.1 0.0 12.2 15.0 19.9 24.0 21% APR. 2015 71 1.5 0.0 2.2 1.0 35.3 16.0 37.6 43.0 26% MAY. 2015 66 1.5 0.0 1.9 0.0 35.8 20.0 27.8 18.0 24% JUN. 2015 0.0 2.0 20.6 34.9 25.0 20% 43 1.6 1.0 13.0 10.0 89 1.9 0.0 20.0 JUL. 2015 1.4 0.0 16.1 24.5 26% AUG. 2015 78 1.9 0.0 2.4 0.0 23.5 20.0 24.0 33.0 25% SEP. 2015 89 0.0 0.0 27.6 21.0 13.0 29% 1.6 2.1 22.7 OCT. 2015 86 2.1 1.0 2.9 1.0 26.9 25.0 32.1 45.0 20% NOV. 2015 67 1.5 1.0 37.2 34.0 42.1 49.0 21% 1.0 2.0 DEC. 2015 72 1.0 2.3 1.0 23.0 47.4 52.0 15% 1.8 27.5 JAN. 2016 76 2.6 0.0 2.8 0.0 29.6 19.0 37.5 46.0 23% FEB. 2016 78 3.3 0.0 3.8 1.0 24.2 21.0 37.1 41.0 12% MAR. 2016 98 1.3 0.0 2.2 0.0 26.5 24.0 31.8 39 24% Inpatient Restoration APR. 2016 76 1.7 0.0 2 0.0 22.9 22.0 35.5 41 10% MAY. 2016 84 1.7 0.0 1.9 0.0 22.1 20.0 25.2 19 31% JUN. 2016 90 1.2 0.0 1.3 0.0 21 15.0 23 14.5 13% JUL. 2016 78 1.6 0.0 1.8 0.0 11.4 6.0 20.4 13.0 19% AUG. 2016 102 1.4 0.0 1.6 0.0 12.6 13.0 11.8 11.5 28% SEP. 2016 124 1.4 0.0 1.5 0.0 14.0 10.0 14.3 12.0 22% OCT. 2016 93 0.0 1.3 0.0 23.9 25.0 14.0 14% 1.2 18.6 NOV. 2016 20.5 0.0 18% 98 0.0 1.4 24.0 13.0 1.4 23.6 DEC. 2016 110 0.0 0.0 26.6 23.0 1.5 1.5 21.4 13.0 17% JAN. 2017 104 1.8 0.0 1.8 0.0 25.1 20.5 25.4 15.5 21% 18.0 FEB. 2017 119 1.5 1.0 1.5 1.0 20.7 24.4 10.5 20% MAR. 2017 116 1.4 0.0 1.4 0.0 23.3 19.5 22.6 12.0 18%

TABLE 3b. Class Member Status at Western and Eastern State Hospital (Totals) – Inpatient Competency Services

Data Note: The inpatient restoration totals include those referrals that are admitted to Maple Lane and Yakima.

CLASS MEMBER STATUS DATA GRAPHS

NOTE: February data are "first look" and are subject to change.

FIGURE 1. Evaluation Orders

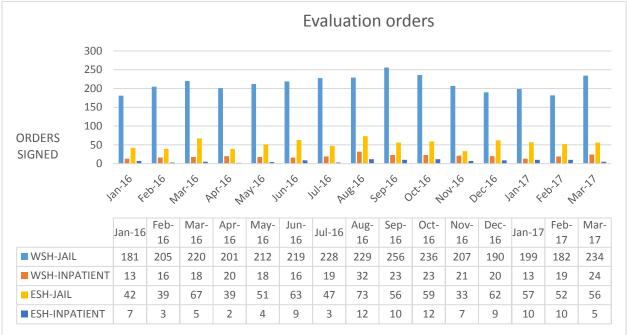
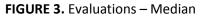
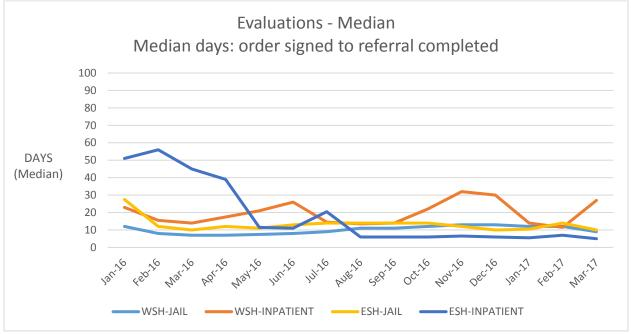
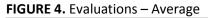


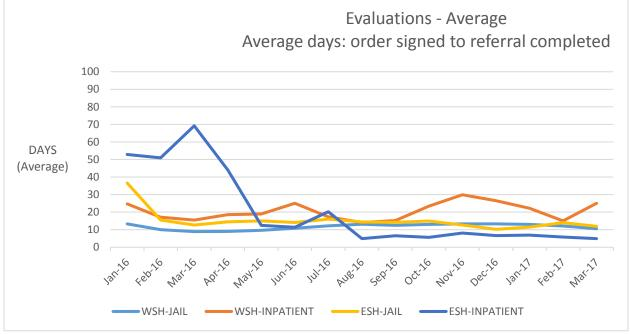


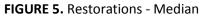
FIGURE 2. Restoration Orders

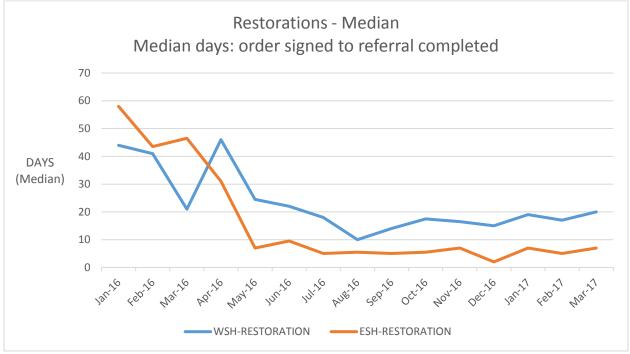














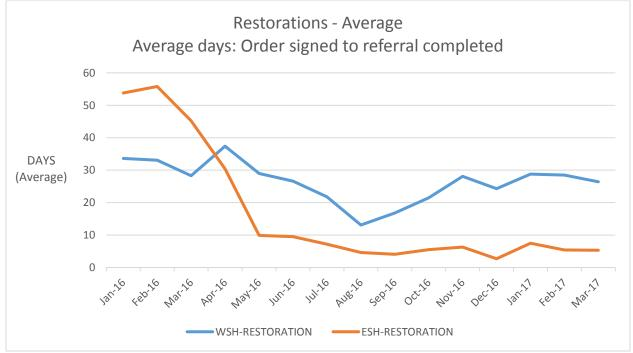


TABLE 4. Summary of jail evaluations, in-patient evaluations, and restorations by month since February 2016. **NOTE: These data (percent days or less) are based on the month that the court order was signed and will therefore be different from the data shown in Tables 1-3, which is based on the month the order packet was completed. February numbers are first look, and percentages will increase as many cases (those with orders at the end of the month) will close within the fourteen day window.**

TOTAL	COMPLETED JAIL	EVALUATIONS BY MONT	H COURT ORDER SIGNED
MONTH	14 DAYS OR LESS	TOTAL ORDERS SIGNED	PERCENT 14 DAYS OR LESS
Feb-16	196	244	80.3%
Mar-16	244	289	84.4%
Apr-16	203	240	84.6%
May-16	213	263	81.0%
Jun-16	189	282	67.0%
Jul-16	196	274	71.5%
Aug-16	211	304	69.4%
Sep-16	209	312	67.0%
Oct-16	235	295	79.7%
Nov-16	161	240	67.1%
Dec-16	186	252	73.8%
Jan-17	194	256	75.8%
Feb-17	180	233	77.3%
Mar-17	189	290	65.2%
TOTAL AD	MITTED INPATIEN	IT EVALUATIONS BY MON	TH COURT ORDER SIGNED
MONTH	7 DAYS OR LESS	TOTAL ORDERS SIGNED	PERCENT 7 DAYS OR LESS
Feb-16	1	19	5.3%
Mar-16	2	27	7.4%
Apr-16	3	22	13.6%
May-16	4	22	18.2%
Jun-16	0	25	0.0%
Jul-16	5	22	22.7%
Aug-16	17	44	38.6%
Sep-16	12	33	36.4%
Oct-16	14	35	40.0%
Nov-16	6	28	21.4%
Dec-16	11	29	37.9%
Jan-17	10	23	43.5%
Feb-17	8	29	27.6%
Mar-17	7	29	24.1%
тот/	AL ADMITTED RES	TORATIONS BY MONTH (OURT ORDER SIGNED
MONTH	7 DAYS OR LESS	TOTAL ORDERS SIGNED	PERCENT 7 DAYS OR LESS
Feb-16	7	80	8.8%
Mar-16	20	98	20.4%
Apr-16	12	79	15.2%
May-16	24	85	28.2%
Jun-16	22	90	24.4%
Jul-16	28	78	35.9%
Aug-16	34	102	33.3%
Sep-16	39	124	31.5%
Oct-16	24	93	25.8%
Nov-16	32	98	32.7%
Dec-16	27	110	24.5%
Jan-17	43	104	41.3%
Feb-17	36	119	30.3%
Mar-17	35	116	30.2%

RESOURCES REQUIRED TO PROVIDE TIMELY COMPETENCY SERVICES

Need Projections and Bed Capacity

The investment made by the Legislature in the 15-17 biennial budget, and the short and long-term strategies that are being undertaken, will enable Washington to provide competency services in accordance with the established time limits. Washington is making every effort to provide competency services within the seven-day and fourteen-day standards as soon as it is possible.

Compliance projections were initially based on the estimates and data included in previous monthly reports, the Long Term Plan dated July 2015, and the May 2016 revised Long Term Plan. An updated projection model was developed and preliminary results were submitted to Dr. Danna Mauch on July 29, 2016. In September (and later finalized in November), DSHS prepared the next draft of the wait-time projections model for when the Department may meet the 7-day compliance requirement for inpatient competency services using the most recent 12-month data available at that time (August 2015 to July 2016). The results and interpretations of that model were included in the December report. DSHS is currently working to update the projections based on more recent data that reflect changes in system performance since July 2016, and will share the results when they are completed.

OFMHS interviewed three forensic evaluator applicants and one forensic evaluator supervisor applicant in March. Additionally, three interviews for forensic evaluator positions were scheduled to take place in April. A Request for Information (RFI) was posted on February 10, 2017 soliciting information from possible interested entities to conduct Competency to Stand Trial evaluations. As of the close of March, two response has been received.

TRUEBLOOD KEY ACCOMPLISHMENTS – MARCH 2017

RECRUITMENT

- The Systems Improvement Agreement (SIA) recruitment project continues. To date, approximately 80% of all known positions have been filled.
- The Talent Acquisition staff at the WSH Hiring Center are now entering their fourth month on site. Several initiatives have been undertaken to proactively recruit staff.
- Efforts are currently underway to identify a dedicated physician and psychiatrist recruiter that will join the Talent Acquisition team at WSH.
- Recruitment continues at Maple Lane for Residential Rehabilitation Counselor and Security Guard positions vacated by natural attrition.

RESIDENTIAL TREATMENT FACILITIES

- As of March 31st, the census at the Yakima Competency Restoration Program was 22. A total of 109 patients have been admitted since the program opened. Out of this total, 64 completed the program and were determined competent, 14 were determined not likely restorable, 18 were recommended for an additional period of restoration and received an order for an additional 90 days of restoration services, which were provided at the Yakima program. A total of 11 patients have been transferred to the state hospital. Thirty-six (36) patients have been recommended for early evaluation.
- As of March 31, 2017, the census at the Maple Lane Competency Restoration Program is 21. A total of 190 patients have been admitted since the program opened. Of these, 169 patients have been discharged. 93 completed the program and were opined competent. 24 were determined not likely restorable. 26 misdemeanor patients were not restored and by law could not be offered an additional period of restoration services. 12 have been transferred to the state hospital. Of these 12, 8 patients were transferred due to physical aggression, 1 for sexually inappropriate behavior and 2 were transferred for medical reasons, and 1 due to a court order stipulating that the patient be treated only at Western State Hospital. 4 patients were returned to jail: 1 for severe aggression, 1 to await a SELL Hearing, 1 at the request of his defense attorney to attend his competency update hearing, and 1 at the request of the defense attorney to be present for his SELL hearing. 2 patients were not evaluated at the facility and were returned to jail on the last day of their restoration order. 1 patient was Not Competent but restorable left for SELL hearing at the end of 1st restoration and returned. 5 patients were not competent but restorable, however a 2nd 90 was not issued prior to the end of the 1st restoration period. (2 left for jail and later returned, 1 was diverted to WSH.) 43 patients have been referred for early evaluation. 23 patients since admission have been recommended for and received a 2nd 90 order. 2 patients since admission have been recommended for and received a 3rd order 180 order.

REQUESTS FOR INFORMATION (RFI) RELEASES

- An RFI for Forensic Evaluation Services targeted towards individuals/entities interested in contracting with the Department to perform forensic evaluations was released on February 10 after review by the Court Monitor. Responses are due April 1, 2017 and at the end of March, two responses were received for review.
- An RFI for Facility Based Competency Restoration Services in Licensed Evaluation and Treatment Facilities was released February 24, after review by the Court Monitor. Responses are due April 7, 2017. At the end of March, no responses were received for review.

TRUEBLOOD IMPLEMENTATION STEPS TAKEN AND PLANNED—JULY 2016

Task	Key Milestones	Status / End Dates	Anticipated Outcome & Assumptions	Results Achieved & Barriers to Completion
Court Appointed M	onitor Coordination			
Monthly Reports	Release 3/30 report Submit 4/15 Report	Complete 4/15/2016	Maintain compliance with the Court.Use data to review and improve the	• Released March report to Stakeholders following review of Court Monitor, on 4/7/17.
			provision of forensic services.	
Legislative Coordination	ation			
Implement Engrossed Substitute Senate Bill (ESSB) 6656: Funding applications	Apply for funding from the Office of Financial Management (OFM) from the Governor's Behavioral Health Innovation Fund relating to the state hospitals' forensic systems.	Passed legislature. Expires on July 1, 2019 per Section 14. Complete.	 Section 5(2) requires OFM to contract with an external consultant to examine the current configuration and financing of the state hospital system and make recommendations on a number of different areas, including identification of the potential costs, benefits, and impacts associated with dividing one or both of the state hospitals into discrete hospitals to serve civil and forensic patients in separate facilities. The consultants' report is due to the Governor and Legislature by Oct. 1, 2016. Section 5(3) requires DSHS to contract for the services of an academic or independent state hospital psychiatric clinical care model consultant to examine the clinical role of staffing at the state hospitals. The consultants' 	 The Select Committee for Quality Improvement in State Hospitals met on December 20, 2016, with further discussion of the recommendations in the final reports from consultants engaged pursuant to Section 5 of ESSB 6656. Discussion of Governor Inslee's mental health budget to implement the recommendations was also heard. Complete meeting materials are available at: http://www.governor.wa.gov/issues/issues/health- care-human-services/select-committee-quality- improvement-instate-hospitals There is no additional information at this time, as SCQISH committee will convene after legislative session, tentative late July. Jail Diversion Consultant: The Governor's Office executed a contract with Joplin consulting to examine how to best divert persons with mental illness from the criminal justice system and identify appropriate funding mechanisms. Joplin consulting started the process of interviewing key stakeholders and sending out a survey during the month of August. On 8/26, Dr. Kinlen and the

Task	Key Milestones	Status / End Dates	Anticipated Outcome & Assumptions	Results Achieved & Barriers to Completion
			 report is due to the Governor and Legislature by Oct. 1, 2016. Section 6 creates the Governor's Behavioral Health Innovation Fund in the state treasury. Only the director of financial management or designee may authorize expenditures from that Fund, which are provided solely to improve quality of care, patient outcomes, patient and staff safety, and the efficiency of operations at the state hospitals. 	Liaison participated in a conference call with Lore Joplin. Two additional meetings occurred with the last meeting with the consultants held on October 21, 2016. DSHS reviewed current diversion efforts by OFMHS and provided recommendations to the consultant group for next steps. The final recommendations report was submitted to the Legislature of 12/2/16 and is complete. OFMHS has reviewed the recommendations and have included them in the community conversations with counties.
Consult with DOH about draft legislation requiring DOH certification of forensic evaluators to determine the need for a sunrise review	Consult DOH	Ongoing	 Expanded pool of forensic evaluators would help improve timeliness. Licensure would provide quality assurance and create professional standards for forensic evaluators. Develop long-term certification of forensic evaluators, consistent with the Trueblood Court Monitor's recommendations on mid- and long- term performance to implement a forensic certification program to sustain performance. 	 The DSHS/OFMHS forensic evaluation training and certification workgroup proposed a plan to standardize training of forensic evaluators and to develop a certification program. The initial phase of the certification program will be to develop and evaluate a training/certification program for current state employees to inform state-wide implementation. A state-wide certification program will require legislation and funding. DSHS will continue to work with DOH and other stakeholders regarding the next steps in considering evaluator certification. DOH has suggested that a sunrise review be conducted, which requires a formal legislative request and additional DOH review. DSHS/OFMHS held initial meetings with Labor in December 2016 to discuss the plans. The legislative request will be submitted in 2017.

Task	Key Milestones	Status / End Dates	Anticipated Outcome & Assumptions	Results Achieved & Barriers to Completion
Labor Coordination	I			
Engage Labor Leaders and Members	Conduct ongoing bi- monthly meetings with Labor leaders	Ongoing	 Discuss policy, budget and operational changes likely required to comply with the Trueblood requirements. Obtain staff necessary to safely support operation of additional forensic and civil beds at the state hospitals. Obtain necessary psychiatrists and physicians to supplement services proved by employees at Western State Hospital to safely support the operation of additional forensic and civil beds. 	 All contract negotiations were completed and the contracts were ratified by their perspective members prior to midnight on October 1st. It is important to note that all of the contracts are subject to legislative approval.
Data Collection and	-	1		
Monthly report data collection	Identify and obtain needed data	Ongoing	 Obtain data for monthly reports and develop standardized reports to inform policy development and implementation. 	Data collection is ongoing.
Institute data audit process	Review data and files of cases with anomalies and identify trends	Ongoing	 Ensure completeness and accuracy of wait list data. 	Data validation process is ongoing.

Task	Key Milestones	Status / End Dates	Anticipated Outcome & Assumptions	Results Achieved & Barriers to Completion
Hire Lead Developer Position	Recruit, hire and onboard	Complete	 Build a technology solution to establish a common platform to transmit data between the State Hospitals and over 240 different jurisdictions to improve timeliness. Provide hands-on partner training across the system. 	Full complement of Development Team on board Lead Developer, Web Developer, and Senior Developer.
Forensic Data System Design/ Development	Build data models- Entity Relationship Diagram (ERD)	Complete	 Integrated Forensic System with consistent data entry and tracking of all class members from creation of court order for mental competency evaluation through completion of evaluation and / or restoration (whichever is later). 	 Architectural design and review, including Chief Information Officer (CIO), Deputy CIO, and external QA with team. Based on their input, the project team updated the ERD to completion. Full project scheduled, developed, modularly and presented to Governance.
	Finalized Gaps analysis	Complete	 Provide capability for access by evaluators to discovery documents and 	
	Finalized task list and timeline	Complete	any status changes, regardless of location, to reduce delays.	
	Establish Project Governance charter	Complete	Provide platform for quality reporting from single system, eliminating the variability currently inherent in leveraging legacy applications not meant for this purpose.	
Human Resources				
Hire Office of Forensic Services HQ positions	Hire and Onboard	Complete	Provide infrastructure for forensic services system and improve effective and timely provision of competency services.	 There are no vacancies in OFMHS HQ.

Task	Key Milestones	Status / End Dates	Anticipated Outcome & Assumptions	Results Achieved & Barriers to Completion
Hire additional hospital ward staff	Conduct targeted hiring events	In progress	Obtain required staff of all classes to safely and appropriately operate additional civil and forensic beds and to meet data collection, analysis and	 A new strategy for handling physicians and psychiatrists after they have been referred to WSH by the recruitment team; has been approved and implemented.
	Pursue contracting		reporting needs.	 Recruitment staff are from Human Resource Division (HRD) technical assistance, are currently stationed on WSH campus.
				 Services are being expanded in WSH Recruitment Center to maintain staffing levels.
Competency Evalua	ition			
Build capacity for out-station sites	Site agreements	N/A	 Increased capacity at out-station sites will reduce wait time for evaluation. 	 The Tri-Cities outstation is operational. Recruitment for both the Yakima and Thurston counties continued in the month of March.
	Out-station sites operational	Completed		
Coordinate with forensic mental health system partners	Present at the Washington Association of Sheriffs and Police Chiefs (WASPC) annual conference	Ongoing	 Conversations with select jails close to hospitals or already designated for outstation sites are focused on creating space for evaluations on a regularly scheduled basis and ability to transport to state hospital. Secondarily to discuss with local defenders associations regarding predictable availability to attend with clients; courts for coordination of timely transmittal of orders and documents; and local mental health agencies for additional supports and perhaps space where that is identified as a challenge. 	 Office of Forensic Mental Health Services Director and Liaison Specialist are participating as members of the WINGS Public Guardianship Steering Committee with the Administrative Office of the Courts (AOC) to explore the possibility of utilizing public guardianship and other less restrictive options to the benefit of the forensic population. The team is working with Aging and Long Term Support Administration and the Research and Development Administration to obtain current data on populations best served by guardianships. Liaison participates in an Outreach and Re-Entry Committee lead by the Health Care Authority (HCA), which is exploring diversion options for individuals with behavioral health issues involved

Task	Key Milestones	Status / End Dates	Anticipated Outcome & Assumptions	Results Achieved & Barriers to Completion
			 Presentations at the WASPC conference will provide opportunity to inform about impacts of Trueblood decision and make connections with members for future planning to facilitate transfer and access to reduce wait times and provide competency services. 	 in the forensic system. HCA is soliciting input from other agencies for ideas on pilot programming. Liaison attended and presented at the February BHO Administrator meeting on 3/23/17 DSHS met with Skagit County. Topics of discussion were the new regional outstation that will be servicing their jail; Triage Consultation and Expedited Admissions; court orders; residential treatment facilities and transport; diversion and the diversion RFP process; and community competency evaluations. The OFMHS presentation abstract titled: Diversion Services in WA: Perspectives from State, Legal, & Law Enforcement Communities was accepted for presentation at the 2017 Washington Behavioral Healthcare Conference. The presentation is a collaboration between OFMHS, a King County prosecutor, and the Snohomish County Jail. County meetings: Thurston (3/27/17); Skagit (3/28/17)
Continue current county-conducted evaluation system until 2018	Establish quality criteria for evaluation reports	Ongoing	Obtain data needed from counties in order to meet court ordered reporting requirements.	The OFMHS quality management team has initiated reviews of forensic evaluation reports from 10.77 ordered evaluations. The team has developed a checklist for evaluating forensic evaluation reports. The initial roll out date is scheduled for March 2017. Memo informing counties about their option to utilize community competency evaluators and their preliminary eligibility during the first quarter, was sent to all county commissioner and the Washington Association of Counties on 3/15/17.

Task	Key Milestones	Status / End Dates	Anticipated Outcome & Assumptions	Results Achieved & Barriers to Completion
Explore and pursue triage system possibilities	Roll out Phase II	In progress	Establish an efficient evaluation to identify individuals who: need inpatient services due to serious mental health condition; clearly do not require inpatient evaluation services; or are clearly competent due to changes in their condition since the issuance of an order for evaluation (such as no longer drug affected).	 DSHS has been in communication with the Court Monitor, who is assisting in the development and implementation of "Triage 2.0." The Court Monitor will be facilitating the Triage Workshop on April 19, 2017, which is an opportunity for stakeholders to provide input into the proposed service. Plaintiffs, the Court Monitor and DSHS participated in a conference call on March 29, 2017 to clarify any unanswered questions from the Plaintiff's December letter. It was agreed that the two remaining unanswered questions would be best left to respond to after the April 19 workshop. Invites to the Triage Workshop was sent to stakeholders on 3/7/17. Meeting with co-facilitators occurred on 3/17/17 (Dr. Mauch) and 3/20/17 (Tonik Joseph). A call with both facilitators has been scheduled for April 10. As of 3/31/2017, DSHS has received 61 triage referrals from jail staff/defense and approved 41. Four referrals were admitted to WSH/MLCRP prior to completion of the triage process, one did not have an order for restoration at the time of referral, fourteen were rejected, and one was retracted. On November 2, OFMHS began calling jails when records indicate that there is an in-custody defendant who has been awaiting 14 days for a competency evaluation. The purpose of the communication is to notify jail staff of the Triage Consultation and Expedited Admissions (TCEA) process. In March 2017, 683 phone calls/emails

Task	Key Milestones	Status / End Dates	Anticipated Outcome & Assumptions	Results Achieved & Barriers to Completion
				have been made to jails. Three have resulted in an expedited admissions referral this month.
Competency Resto	ration			
WSH; E2 and F3 Wards: add 30 beds	Bed Occupancy	TBD	Serves overall plan to add 90 beds and expand State Hospital bed capacity to meet Court ordered compliance date.	To meet the requirements set out by CMS, DSHS' plans to expand at WSH have been postponed. An RFI was posted on February 24, 2017 soliciting responses to potential interested Evaluation and Treatment center providers to determine the possibility of providing inpatient competency restoration services. Responses are due April 7, 2017.
Provide Restoration Treatment at the Maple Lane Competency Restoration Program (MLCRP)	Open Maple Lane facility	Complete	 Identify alternate facility capacity to meet <i>Trueblood</i> compliance. Any competency restoration treatment program at Maple Lane is anticipated to transfer to operation at a State Hospital before DOC would be housing inmates on that campus. 	As of March 31, 2017, the census at the Maple Lane Competency Restoration Program is 21. A total of 190 patients have been admitted since the program opened. Of these, 169 patients have been discharged. 93 completed the program and were opined competent. 24 were determined not likely restorable. 26 misdemeanor patients were not restored and by law could not be offered an
	Restore patients to competency	Ongoing		additional period of restoration services. 12 have been transferred to the state hospital. Of these 12, 8 patients were transferred due to physical aggression, 1 for sexually inappropriate behavior and 2 were transferred for medical reasons, and 1 due to a court order stipulating that the patient be treated only at Western State Hospital. 4 patients were returned to jail: 1 for severe aggression, 1 to await a Sell Hearing, 1 at the request of his defense attorney to attend his competency update hearing, and 1 at the request of the defense attorney to be

Task	Key Milestones	Status / End Dates	Anticipated Outcome & Assumptions	Results Achieved & Barriers to Completion
Provide Restoration Treatment at the Yakima Competency Restoration Program (YCRP).	Open Yakima facility Restore patients to	Complete	 Anticipated duration of one year and possible one year extension. Identify alternate facility capacity to support timely competency services that will meet the Trueblood compliance deadline of 05/27/16. 	present for his SELL hearing. 2 patients were not evaluated at the facility and were returned to jail on the last day of their restoration order. 1 patient was Not Competent but restorable left for SELL hearing at the end of 1 st restoration and returned. 5 patients were not competent but restorable, however a 2 nd 90 was not issued prior to the end of the 1 st restoration period. (2 left for jail and later returned, 1 was diverted to WSH.) 43 patients have been referred for early evaluation. 23 patients since admission have been recommended for and received a 2 nd 90 order. 2 patients since admission have been recommended for and received a 3 rd order 180 order. As of March 31st, the census at the Yakima Competency Restoration Program was 22. A total of 109 patients have been admitted since the program opened. Out of this total, 64 completed the program and were determined competent, 14 were determined not likely restorable, 18 were recommended for an additional period of restoration and received an order for an additional 90 days of restoration services, which were provided at the Yakima program. A total of 11 patients have
	competency			been transferred to the state hospital. Thirty-six (36) patients have been recommended for early evaluation.
Outpatient Competency Restoration Programs	Diversion Programs are Operational	Ongoing	Development and implementation of outpatient competency restoration programs in King, Pierce, and Spokane Counties	Groundswell Consulting Services came to Washington on March 13-15 to meet with stakeholders necessary to implement outpatient restoration programs. Dr. Mauch and Groundswell

Task	Key Milestones	Status / End Dates	Anticipated Outcome & Assumptions	Results Achieved & Barriers to Completion
				had a conversation on 3/17/17. The first report is due 4/3/17.
County transport of patients Diversion Alternati	Coordinate with counties to develop transport protocols	Ongoing	Ensure timely transport of patients to support delivery of competency services as directed in court order.	 DSHS has been in communication with the following counties to discuss transport options: Pierce County (ongoing communication throughout March) Skagit County (3/3; 3/10) As a result of these communications, Pierce County has started transporting defendants to the residential treatment facilities. Skagit, Whatcom, and Island Counties are exploring a memorandum of understanding to share transportation costs.
Implement 2E2SSB 5177 (2015) provisions for dismissal of charges & referral to treatment	Diversion Programs are Operational	Ongoing	Prosecutor can dismiss criminal charges without prejudice & refer to community- based mental health services.	 This month, DSHS began monthly status calls with each diversion program. This allows the programs to communicate successes, concerns, and issues on an ongoing basis.
Increase diversion opportunities	Governor's Office to contract with diversion consultant	In Process	Hire a consultant to identify how to best divert persons with mental illness from the criminal justice system and identify appropriate funding mechanisms with appropriate stakeholders.	 DSHS is participating in an HCA/DOC/DSHS Re- entry Workgroup to discuss service options for individuals transitioning from jail to the community.

FEBRUARY 8, 2016 COURT ORDER STATUS REPORT/UPDATES

The status updates to the February 8, 2016 Court Order are shown below.

1. Implement a triage system to sort class members waiting for in-jail evaluations by the acuity of their mental illnesses and their current manifestations, by the seriousness of their crimes, and by the amount of resources their cases require, by:

Requirements	Date	Status	Progress Notes
A. Producing a triage plan for review and comment	March 1, 2016	Complete	Complete
B. Putting the triage plan into effect, after accounting for the comments received	March 15, 2016	Complete	Complete
C. Reporting on the implementation and effectiveness of the triage plan in Defendants' monthly reports to the Court Monitor	Beginning April 15, 2016, ongoing	Ongoing	See 3c below and review task progress in "explore and pursue triage system possibilities."
2. Eliminate the backlog of class memb	ers currently waiting for i	n-jail evaluations by:	
A. Formally notifying DSHS's forensic evaluators and Pierce County's panel evaluators of plan to eliminate the backlog of people waiting for in-jail evaluations and requesting their help in doing so, and providing plans to get evaluations done through the use of extra duty pay and other methods available	February 15, 2016	Complete	Complete
B. Preparing a list of all backlog cases, organized by jail and by county	March 1, 2016	Complete	Complete
C. Finalizing recruitment of evaluators to aid in the backlog elimination effort and setting a schedule for the evaluation of each backlog case	March 1, 2016	Complete	Complete

D. Initiating the backlog elimination effort	March 7, 2016	Complete	Complete
E. Completing evaluations for all backlog cases (any patient waiting more than 14 days at the end of the month).	April 15, 2016, Ongoing	Ongoing	Of the 237 jail evaluation orders signed in March, 123 were completed within 14 days, which is 52%.
3. Implement a triage system to sort cl	ass members waiting for i	n-hospital evaluations by	the acuity of their mental illnesses and their current
manifestations, by the seriousness of t	heir crimes, and by the am	ount of resources their co	ases require, by:
C. Reporting on the implementation and effectiveness of the triage plan in Defendants' monthly reports to the Court Monitor	Beginning April 15, 2016, ongoing	Ongoing	As of 3/31/2017, DSHS has received 61 triage referrals from jail staff/defense and approved 41. Four referrals were admitted to WSH/MLCRP prior to completion of the triage process, one did not have an order for restoration at the time of referral, fourteen were rejected, and one was retracted. On average, it takes 5 days for an individual to be expedited through the triage system. The turnaround time for material review from both the triage consultant and the Chief Medical Officer has been quick -within 1 day. Additional information and updates on the triage system may be found in the "explore and pursue triage system possibilities" task in the Trueblood Implementation Steps matrix above.
		-	e acuity of their mental illnesses and their current
C. Reporting on the implementation and effectiveness of the triage plan in Defendants' monthly reports to the Court Monitor	Beginning April 15, 2016	Complete	As of 3/31/2017, DSHS has received 61 triage referrals from jail staff/defense and approved 41. Four referrals were admitted to WSH/MLCRP prior to completion of the triage process, one did not have an order for restoration at the time of referral, fourteen were rejected, and one was retracted. On average, it takes 5 days for an individual to be expedited through the triage system. The turnaround time for material review from both the triage consultant and the Chief Medical Officer has been quick -within 1 day. Additional information and updates on the triage system may be found in the "explore and pursue triage system

			possibilities" task in the Trueblood Implementation Steps
			matrix above.
5. Report on the implementation status	s of the CMS Plan of Corro	ection by:	
			On June 2, 2016, DSHS finalized negotiations with CMS to
			enter into a 13 month Systems Improvement Agreement
			(SIA) to allow Western State Hospital (WSH) the time and
			guidance needed to fix systemic operating problems and
			put more focus on patient treatment and overall safety.
B. Reporting on the implementation	Beginning March 15,		Signing the SIA rescinds the termination of CMS's
status in Defendants' monthly reports	2016, ongoing	Ongoing	Medicare Provider Agreement with WSH, but allows CMS
to the Court Monitor	2010, 0160116		to reissue termination if it finds that the hospital is not
			progressing toward full compliance with the Medicare
			Conditions of Participation (CoPs), a requirement for
			federal funding. The Department does not anticipate
			expansion of bed capacity at WSH to be implemented
			during the 13 month SIA.
6. Plan for recruiting and staffing 30 be	ds at WSH after complia	nce with CMS's terms	s of participation is achieved in March by:
C. Reporting on the implementation			DSHS is focusing on successful completion of the Systems
status of the plan and timeframe in			Improvement Agreement before moving forward with any
Defendants' monthly reports to the			bed expansion at WSH. In March, several alternative sites
Court Monitor	Beginning April 15,		(and the current Yakima alternate site) have been studied
	2016, ongoing	Ongoing	to determine if there are any options to add hospital like
	2010, 011g0111g		inpatient competency restoration beds to the system to
			address the waitlist. In review of the various sites, only
			Eastern State Hospital and Yakima Correctional Center had
			the ability to bring beds on-line in under 24 months
8. Remove barriers to the expenditure	of the \$4.8 million in curr	ently allocated divers	sion funds by:
			DSHS has funding available in the Governor's proposal for
			on-going prosecutorial diversion programs. Additionally,
D. Executing contracts for			the Governor proposed additional funding to be used for
implementation by the selected	April 15, 2016	Complete	diversion services
providers			

29 | Page

10. Develop a reliable and valid client-l	evel data system to suppo	ort better management a	nd accountability of the forensic services system by:
E. Implementing revisions to the existing system or initiating development of a new forensic data and management information system	To initiate new system development efforts- May 27, 2016	Ongoing development and project underway.	QA contract completed and completely integrated. Detailed project plan through go-live presented to Executive Governance Committee (EGC) Prototype is now being developed and will be reviewed by Users, subject matter experts (SME's), and approved by EGC.

JULY 7, 2016 CONTEMPT ORDER STATUS UPDATES

The three status updates required in the July 7th Court Order are below.

- Monetary sanctions fines are imposed on a per class member, per day basis. On the 15th of every month, DSHS is required to submit contempt fines data to the court. These data will be submitted to the court on April 15, 2016 and will be included in this report when finalized as Appendix I.
- 2. Diversion plans DSHS is ordered to develop, in consultation with the Court Monitor, plans for the expenditure of the contempt fines. An update on the RFP process may be found on page 17.
- 3. Wait time data DSHS shall submit to the Court wait time data in a manner identical to the data submitted on June 17, 2016 in the declaration of Bryan Zolnikov. These data are included in this report in Table 4.

AUGUST 15, 2016 ORDER MODIFYING PERMANENT INJUCTION AS TO IN JAIL COMPETENCY EVALUATIONS

Pursuant to the August 15, 2016 court order, DSHS must provide in-jail competency evaluations within 14 days of a signed court order. When an in-jail evaluation cannot be completed within 14 days and good cause applies (i.e., delay due to clinical reasons, attorney, interpreter, or defense expert), an extension from the ordering court must be secured or DSHS must immediately admit the individual to a state hospital to finish conducting the evaluation. In order to comply with the reporting requirements of the Court's order, DSHS identified a need to revise both the current process used for seeking extensions from the criminal court, as well as the data collected during that process. Since the August 15th court order, DSHS identified a series of necessary changes that will enable DSHS to comply with the order, to include the following:

- 1. Develop a list of data elements needed to comply with the court order to include additional delay data;
- 2. Develop a data dictionary to define the data elements needed;
- 3. Develop a process of reporting the information to the courts for the exception requests;
- 4. Identify the cutoff date for seeking an exception;
- 5. Develop a standardized form that can be used for seeking good cause exceptions;
- 6. Develop an operating procedure to guide evaluators through the new good cause process;
- 7. Coordinate with the Attorney General's Office to ensure adequate representation;
- 8. Develop a process for collecting the data to report to the courts for the exceptions and to maintain for monthly reporting;
- 9. Develop a model for the delays and the data pertaining to the delays;
- 10. Modify the current IT systems or develop a new database in which to maintain the information once all above steps are completed.

To date, DSHS has completed identification of the data elements, developed a process for the evaluators to collect the data that will be entered and reported to the courts, and developed the data dictionary. The process of reporting the information to the courts and identifying a cutoff date for seeking an extension, and the standardized forms, operating procedure, and coordination for Assistant Attorney General (AAG) representation have been completed. Interim steps for maintaining the data for monthly reporting were identified and implemented while the current IT system is modified.

Through use of the interim solution, DSHS is collecting data on use of the good cause exception. The data required to be reported can be found in Appendix K in the final report. A work group has been planned to review the good cause procedure and improve implementation and interim data collection across both hospitals.

APPENDICES

Appendices A – H:

These appendices are included in two excel files (February "mature" and March "first look") and submitted as attachments to the report.

Appendix I: Calculation of Contempt Fines

This appendix are included as an excel file and submitted with the Final report.

Appendix J: Outliers and Delay Comments

						Number of Days from signed order to:				
Hospital	Class Member	Location	County	Completion Method or Incomplete	Order Signed Date	Order Received	Discovery	Comp	Incomplete to End of Reporting Period	Comments
WSH	9444	INPATIENT	PIERCE	BED OFFERED	2/3/2017	2/15/2017	2/15/2017		25	Bed offered 3/1/17
WSH	9439	INPATIENT	THURSTON	CANCELLED	1/24/2017	2/16/2017	2/16/2017		35	cancelled 3/15/17. New order: referred for a 45 comp res.
ESH	9399	JAIL	SPOKANE	FAX	2/6/2017	2/6/2017	2/6/2017		22	Competent
WSH	8862	JAIL	SKAGIT	FAXED	1/5/2017	1/5/2017	1/9/2017		54	faxed 3/7/17. Medical Record/Collateral Information - 01/27/2017 - 02/09/2017. Attorney scheduling conflicts - 01/05/2017 - 01/27/2017
ESH	9060	JAIL	SPOKANE	FAX	1/11/2017	1/12/2017	1/12/2017	•	48	Competent - 3/23/2017. Good Cause case with attorney scheduling.
WSH	9229	JAIL	WHATCOM	FAXED	1/31/2017	2/7/2017	2/24/2017		28	faxed 3/3/17
WSH	9228	JAIL	KING	FAXED	1/21/2017	2/21/2017	2/21/2017		38	faxed 3/7/17. Attorney scheduling conflicts - 02/28/2017 - 03/06/2017
WSH	9227	JAIL	KING	FAXED	1/21/2017	2/22/2017	2/22/2017		38	faxed 3/14/17. Attorney scheduling conflicts - 03/01/2017 - 03/09/2017
WSH	9123	REST	PIERCE	BED OFFERED	1/11/2017	1/11/2017	1/11/2017		48	Bed offered 3/15/17
WSH	9126	REST	PIERCE	BED OFFERED	1/11/2017	1/11/2017	1/11/2017		48	Bed offered 3/14/17
WSH	9128	REST	KING	BED OFFERED	1/11/2017	1/11/2017	1/11/2017		48	Bed offered 3/2/17
WSH	9133	REST	PIERCE	BED OFFERED	1/12/2017	1/12/2017	1/12/2017	•	47	Bed offered 3/14/17
WSH	9117	REST	PIERCE	BED OFFERED	1/10/2017	1/11/2017	1/11/2017		49	Bed offered 3/10/17
WSH	9120	REST	THURSTON	BED OFFERED	1/10/2017	1/11/2017	1/11/2017		49	Bed offered 3/14/17
WSH	9145	REST	PIERCE	BED OFFERED	1/18/2017	1/19/2017	1/19/2017		41	Bed offered 3/15/17
WSH	9152	REST	PIERCE	BED OFFERED	1/18/2017	1/19/2017	1/19/2017		41	Bed offered 3/15/17
WSH	8827	REST	PIERCE	BED OFFERED	12/29/2016	1/4/2017	1/4/2017		61	Bed offered 3/8/17

Appendix K: Good Cause Exceptions

This appendix is included as an excel file and submitted with the Final report. Summary:

Over the past six months, there have been twenty-eight (28) Good Cause exception requests submitted to the court, averaging between four to five (4-5) cases a month. Twenty-seven (27) of the twenty-eight (28) cases were related to Attorney delay, and four (4) of those cases were also related to interpreter delay. One (1) case of the twenty-eight (28) cases was only related to Interpreter delay. In the month of March, there were eleven (11) Good Cause exception requests submitted to the court: eight (8) only related to attorney delays, two (2) related to both attorney and interpreter delays, and one (1) only related to interpreter delays. For the Good Cause exception requests submitted in March, two (2) were granted by the court.