Cassie Cordell Trueblood, et al., v. Washington State Department of Social and Health Services, et al. Case No. C14-1178 MJP Monthly Report to the Court Appointed Monitor

February 28, 2021

Behavioral Health Administration Office of Forensic Mental Health Services PO Box 45050 Olympia, WA 98504-5050 (360) 725-2260 Fax: (360) 407-0304

TABLE OF CONTENTS

BACKGROUND	4
CLASS MEMBER STATUS SUMMARY INFORMATION	5
TEMPORARY CHANGES TO ADMISSIONS PRACTICES AT WSH, ESH, AND THE RTFs DUE TO THE COVID-19 PANDEMIC – JANUARY UPDATE	5
THE OUTPATIENT COMPETENCY RESTORATION PROGRAM (OCRP)	5
ANALYSIS OF MATURE DATA: MAY 1, 2015 THROUGH DECEMBER 31, 2020	6
SUMMARY POINTS RELATED TO ORDERS AND TIMELINESS BASED ON MATURE DECEMBER DATA	6
OUTLIER CASES (MATURE) DECEMBER	8
CLASS MEMBER STATUS DATA TABLES	11
CLASS MEMBER STATUS DATA GRAPHS	22
TABLES 11-14: SUMMARY OF JAIL EVALUATIONS, IN-PATIENT EVALUATIONS, AND RESTORATIONS BY MONTH SINCE FEBRUARY 2016	2€
RESOURCES REQUIRED TO PROVIDE TIMELY COMPETENCY SERVICES	30
2021-2023 BIENNIAL BUDGET PROCESS FOR TRUEBLOOD AGREED SETTLEMENT	31
NEED PROJECTIONS AND BED CAPACITY	31
TRUEBLOOD KEY ACCOMPLISHMENTS – JANUARY 2020	32
RECRUITING	32
RESIDENTIAL TREATMENT FACILITIES (RTF's) DATA	33
TRUEBLOOD IMPLEMENTATION STEPS TAKEN AND PLANNED – JANUARY 2021	35
FEBRUARY 8, 2016 COURT ORDER STATUS REPORT/UPDATES	50
JULY 7, 2016 CONTEMPT ORDER STATUS UPDATES	53
AUGUST 15, 2016 ORDER MODIFYING PERMANENT INJUCTION AS TO IN JAIL COMPETENCY EVALUATIONS	54
APRIL 26, 2017 ORDER ADOPTING THE PARTIES' MEDIATED SETTLEMENT AGREEMENT	56
APPENDICES	58
Appendices A-H: Data Tables; Class Member Evaluation/Restoration Information; Class Member Restoration Information for the Maple Lane, Yakima, Fort Steilacoom Programs, & Outpatient Competency Restoration	
Program; and Percent of Court Orders Received Within Three Days	
Appendix I: Outliers and Delay Comments	
Appendix J: Calculation of Inpatient Contempt Fines	
Appendix K: Calculation of Jail-Based Contempt Fines	58
Appendix L: Good Cause Exceptions	58

Table of Tables and Figures

Table 1a. Outlier Cases (Mature)	8
Table 1b. Summary of Evaluator Delay Reasons	9
Table 1c. Summary of Admission Delay Reasons	10
Table 2. Class Member Status Western State Hospital – Jail-based Competency Evaluations	11
Table 3. Class Member Status Western State Hospital – Inpatient Competency Evaluation Services	12
Table 4a. Class Member Status Western State Hospital – Inpatient Competency Restoration Services	13
Table 4b. Class Member Status Residential Treatment Facilities – Inpatient Competency Restoration Services	14
Table 4c. Class Member Status OCRP	15
Table 5. Class Member Status Eastern State Hospital – Jail-based Competency Evaluations	16
Table 6. Class Member Status Eastern State Hospital – Inpatient Competency Services	17
Table 7. Class Member Status Eastern State Hospital – Inpatient Competency Restoration Services	18
Table 8. Class Member Status at WSH and ESH (Totals) – Jail-based Competency Evaluations	19
Table 9. Class Member Status at WSH and ESH State Hospital (Totals) – Inpatient Competency Evaluation	20
Table 10. Class Member Status at WSH and ESH State Hospital, and RTFs (Totals) – Inpatient Competency Restoration Services	21
Figure 1. Signed Evaluation Orders for Trueblood Class Members	22
Figure 2. Signed Restoration Orders for Trueblood Class Members	23
Figure 3. Median Days from Court Order Signature to Completed Evaluation	24
Figure 4. Average Days from Court Order Signature to Completed Evaluation	24
Figure 5. Median Days from Court Order Signature to Completed Restoration	25
Figure 6. Average Days from Court Order Signature to Completed Restoration	25
Table 11. Total Completed Jail Evaluation Orders by Month Court Order Signed	26
Table 12. Total Completed Inpatient Evaluation Orders by Month Court Order Signed	27
Table 13. Total Completed Restoration Orders by Month Court Order Signed	28
Table 14. OCRP Completed Restoration Orders by Month Court Order Signed	29
Table 15. Monthly RTF Data for Yakima	33
Table 16. Monthly RTF Data for Maple Lane	34
Table 17. Monthly RTF Data for Fort Steilacoom	34
Table 18. Trueblood Implementation Steps	35
Table 19. Court Order Status Updates	50

BACKGROUND

On April 2, 2015, the Court ordered the Department of Social and Health Services (DSHS) to file monthly reports with the Trueblood Court Monitor on efforts to comply with Court Orders to provide timely competency evaluation and restoration services to Class Members. This monthly report is submitted February 28, 2021 and covers the events of January 2021. This report also provides status updates on additional Court Order requirements. On April 2, 2015, the Court ordered:

Defendants shall file a report with the Monitor on the fifth day of every month, which shall include:

- the number of days between when a court ordered provision of competency services and when provision was completed, for each person ordered to receive competency services during the previous month;
- (2) data regarding the number of evaluators, bed capacity, physicians, and other resources needed to provide timely competency services;
- (3) the steps taken in the previous months to implement this order;
- (4) when and what results are intended to be realized by each of these steps;
- (5) the results realized in the previous month;
- (6) the steps planned to be taken in the following month;
- (7) certification by Defendants that they are fully compliant with all deadlines that became due in the previous month;
- (8) Defendants' estimate for when the wait times will reach seven days or less, and all data relied on in making that estimate; and
- (9) any other information the Monitor informs Defendants is necessary for the Monitor to fully review Defendants' actions and advise the Court.

The April 2015 order was modified on February 8, 2016. Additional orders were issued on July 7, 2016, August 15, 2016, and April 26, 2017. Status updates on these orders requiring narrative in this report begin on page 55.

This report provides the Class Member data for competency services displayed in two periods: December 1, 2020 – December 31, 2020 and January 1, 2021 to January 31, 2021. The December data are considered "mature" and the January data are a "first look" data set. April 2015 is the baseline month for data analysis.

Specific Class Member evaluation and restoration information is included in the appendices to this report.

CLASS MEMBER STATUS SUMMARY INFORMATION

TEMPORARY CHANGES TO ADMISSIONS PRACTICES AT WSH, ESH, AND THE RTFs DUE TO THE COVID-19 PANDEMIC – JANUARY UPDATE

Due to the COVID-19 pandemic, and in an effort to protect both patients and staff in accord with guidance from federal, state, and local health departments and the DSHS incident command center, forensic admissions at our residential facilities are occurring at a decreased capacity to ensure proper quarantining procedures for new admissions prior to being admitted to a non-quarantine ward as well as to maintain proper physical distancing. There are no restrictions on legal authority and all forensic admissions are being accepted at both ESH and WSH effective July 24, 2020.

As of February 27, 2021, WSH has had 112 confirmed cases of COVID-19 in clients, including 3 deaths, and 211 confirmed cases in staff members, impacting many separate wards, including forensic wards. One client and zero staff cases are currently active.

As of February 27, 2021, ESH has had 102 staff members and 33 clients test positive for COVID-19. One client case is currently active.

Two of the three RTFs, Fort Steilacoom Competency Restoration Program (FSCRP) and Yakima have now had positive COVID-19 test results with 16 staff members testing positive at Yakima and 3 staff members testing positive at FSCRP. None of the cases are currently active. Due to COVID-19, each facility has reduced its census to accommodate social distancing. Ten clients have also tested positive at Yakima, and none of their cases are active.

These are temporary measures that are necessary in order to implement COVID-19 protections at WSH, ESH, and the RTFs, and DSHS will continue to increase forensic admissions to all five facilities as soon as that can safely be accomplished. These measures are a change from prior practice and are subject to change at any time as additional information is received.

THE OUTPATIENT COMPETENCY RESTORATION PROGRAM (OCRP)

The OCRP element of the Trueblood contempt settlement agreement that is managed by the Washington State Health Care Authority (HCA), provides an additional option for courts to order community-based restoration services in a less restrictive environment for defendants with appropriate acuity levels in the three Phase 1 regions. The intent of OCRP is to provide the most appropriate level of care to the individual, ideally closer to their home community. Providing restoration services in a safe and cost-effective environment, while utilizing the newly available community treatment program should hopefully reduce the number of people wait-listed to receive competency restoration in an inpatient setting.

On July 1, 2020, OCRP services debuted in two of the three Phase 1 regions of the Trueblood settlement, and on September 1, in the Southwest region. This month's report covers events from January 1 – January 31, 2021. Data from this month are considered "first-look" and are likely to change as they mature. Data tables reflecting OCRP services are included in Tables 4c., 14., and Appendix G. Figures 2, 5, and 6 represent the visual presentation of OCRP data in this month's report.

ANALYSIS OF MATURE DATA: MAY 1, 2015 THROUGH DECEMBER 31, 2020

<u>Note</u>: These data are based on number of days from signature and not the new timeframes as described in the April 26, 2017 Court Order.

The average monthly referrals for each type of service are as follows:

- Average monthly jail-based evaluation orders signed for April 2015 December 2020
 - Western State Hospital (WSH): 254.2
 - Eastern State Hospital (ESH): 59.4
 - Both hospitals: 313.6
- Average monthly inpatient evaluation orders signed for April 2015 December 2020
 - WSH: 14.1
 - ESH: 8.6
 - Both hospitals: 22.7
- Average monthly restoration orders signed for April 2015 December 2020
 - WSH: 77.2 *
 - ESH: 17.8
 - Both hospitals: 95.0 *
 - Hospitals + Residential Treatment Facility (RTF's): 109.3
- Average monthly RTF restoration orders signed for August 2018 December 2020
 - RTF's: 34.1 **
- Average monthly OCRP restoration orders signed for July 2020 December 2020
 - Phase 1 OCRP (All Locations): 1.00***

SUMMARY POINTS RELATED TO ORDERS AND TIMELINESS BASED ON MATURE DECEMBER DATA

Orders:

- For December, the number of jail-based evaluation orders assigned to WSH was essentially flat following a substantial decrease in November.
- ESH's jail-based evaluation orders declined substantially in December after two prior months of modest declines.
- In December, WSH received 17 inpatient evaluation orders. December saw a slight increase in orders and exceeded the average of 14 monthly orders. ESH orders for the month of December increased modestly to 14 from 12 in November.

^{*} From April 2015 to July 2018, this figure also includes restoration orders for the RTF's; therefore, these figures exceed the WSH figures and the two hospital figures combined.

^{**} Prior to August 2018, RTF data was combined with WSH. From August 2018 onward, RTF data is reported separately.

^{***} OCRP treatment began in two Phase 1 regions on July 1, 2020 and in the third Phase 1 region on September 1, 2020. Only client's whose wait for treatment was jail-based are included in this data measure.

• WSH received 71 restoration orders in December, a slight increase in orders compared to November, and moderately below the average monthly orders of 77.2. ESH had 18 orders in December, which is a slight decrease from the 21 orders in November. The RTF's received 29 orders, which is a 24 percent decrease from November.

Wait Times:

- Regarding jail-based 14-day evaluation completion times, WSH increased to 13.0-days on average in December, from order to completion. ESH evaluation times increased significantly on average to 14.1days from 11.6-days. The combined average, across the system, increased to 13.0-days from 12.2days.
- The average inpatient evaluation admission wait time at WSH is currently 46.3-days in December, a
 substantial increase from November. ESH's average wait time decreased from 86.1-days in
 November, to 50.4-days in December. It is worth noting that the average inpatient evaluation wait
 times are subject to significant monthly swings in either direction due to the small numbers of patients
 being admitted and evaluated through this legal authority.
- Restoration admission wait times at WSH is 37.6-days on average in December, which represents a
 moderate in wait times from November. The ESH average admission wait time increased from 40.3days in November to 71.6-days in December.

Timeliness:

- At WSH, overall timeliness for jail-based evaluation completion remained steady an average 85
 percent completion rate within 14-days from receipt of order. ESH's timely completion rate decreased
 to 71 percent in December.
- At both hospitals combined, December's overall timeliness for inpatient evaluation admissions
 decreased to a four-percent completion rate within 7-days from receipt of order. Likewise, WSH had
 a zero-percent on time completion rate in December and ESH has had a six-percent on time
 completion rate in December.
- At both hospitals and the RTF's combined, overall timeliness for inpatient restoration admissions for December was at an 11 percent completion rate within 7-days. WSH had a 14 percent completion rate within 7-days, the RTFs were at 12 percent for December, and ESH improved to a five-percent completion rate within 7-days in November.

^{*} Prior to August 2018, RTF data was included with the data for WSH. From August 2018 onward, RTF data is reported separately.

OUTLIER CASES (MATURE) DECEMBER

Evaluations and restorations not completed within standard timelines become outliers. The monthly outlier population cases have been defined as:

- Population is active span cases from the "mature" data month. Currently, the "mature" month is December.
- Evaluation spans: are incomplete or were completed after the end of the "mature" month and wait more than 20-days for an evaluation (In-Jail), or admission (Inpatient), or a change of client status to out of jail, or order withdrawn by court.
- Restoration spans: are incomplete or were completed after the end of the "mature" month and wait
 more than 40-days for admission, or a change of client status to out of jail, or order withdrawn by the
 court.

Table 1a. Outlier Cases (Mature)

Tuno	Number of cooper	span begin to span end, or end of reporting period				
Туре	Number of spans:	Minimum Number of days	Maximum Number of days			
In-Jail Evaluations	5	22	71			
Inpatient Evaluations	36	21	146			
Inpatient Restorations	99	41	106			

Table 1 continues below detailing reasons contributing to delays in completing evaluations for outlier cases. The Trueblood definition for outliers is offered above on page 9.

Table 1b. Summary of Evaluator Delay Reasons

TABLE 1b. Continu	ed SUMMARY OF EVALUATOR D	DELAY REASONS ¹	
REASONS FOR DELAY IN DATABASE	In-Jail Evaluations	Inpatient Evaluations	Inpatient Restorations
Defendant No Show			
Defendant Reschedule			
Evaluator availability			
Police reports availability			
Relevant discovery availability			
Jail/Outside facility staffing issues	2		
Attorney scheduling conflicts	1		
Jail return/Discharge with no eval done			
Requires amended court order			
Charges adjudicated prior to eval			
New charges - wait for new court order			
Client released from custody & can't be located			
Defendant would not participate without attorney present	1		
Defendant would not cooperate with evaluation	2		
Interpreter needed but court order did not request it			
Other patient cooperation problem			
Evaluator rejected by prosecutor			
Medical Record/Collateral Information			
Interpreter scheduling conflicts			
Defense Expert scheduling			
police reports		1	
Attorney No Show			
lail conference room availability/scheduling issues			
Processor error/clerical error			
Delay in Report Distribution			
Client or other required evaluation personnel have contracted or been ex			
No COVID-safe option to conduct the evaluation	2		
Delay in Submission of Evaluation Report due to Staff Furlough			
Order Processing Delay due to Staff Furlough			
ate Assignment			
Jnknown			
Not Applicable ²		35	99

¹An incomplete case may have more than one delay reason. Therefore, the number of delay reasons may be greater than the number of outlier cases.

²Not Applicable indicates that none of the delays listed in the table apply to the competency service specified, or the case was completed within the compliance deadline with no delay reason recorded.

Finally, Table 1 concludes below with a focus on the reasons outlier cases are delayed prior to and during the admissions process for inpatient services. **Note:** In the table below (1c.), cases marked as "Unknown" have been reviewed and corrected to reflect their correct delay reason, which is "Bed Availability." OFMHS continues to work with its internal partners on a solution to correct this data challenge.

Table 1c. Summary of Admission Delay Reasons

TABLE 1c. continued SUMMARY OF ADMISSION DELAY REASONS ¹												
REASONS FOR DELAY IN DATABASE	In-Jail Evaluations	Inpatient Evaluations	Inpatient Restorations									
Bed availability		35	58									
Medical clearance availability												
Police reports availability												
Relevant discovery availability												
NCIC/Processing												
Hospital staffing issues												
Jail/Outside facility staffing issues												
Jail return/Discharge with no eval done												
Requires amended court order												
Charges adjudicated prior to eval												
Other patient cooperation problem												
Evaluator rejected by prosecutor												
Medical Record/Collateral Information												
Awaiting Instructions from Court												
change from JH to PR												
Client released from custody & can't be located												
In Custody - Not In Jail												
in hospital - furlough from jail												
Medical Clearance Needed												
Client contracted or has been exposed to COVID-19												
Client Being Reevaluated			1									
Order Processing Delay due to Staff Furlough												
Unknown		1	40									
Not Applicable ²	5											

¹An incomplete case may have more than one delay reason. Therefore, the number of delay reasons may be greater than the number of outlier cases.

²Not Applicable indicates that none of the delays listed in the table apply to the competency service specified, or the case was completed within the compliance deadline with no delay reason recorded.

CLASS MEMBER STATUS DATA TABLES

The following series of tables present mature class member status data for December. January data, highlighted in light orange are "first look" and are subject to change over time as the data matures. Data highlighted in salmon indicate a data value that has matured and has been updated during the most recent reporting period.

Table 2. Class Member Status Western State Hospital – Jail-based Competency Evaluations

TABLE 2. Class Member Status Western State Hos	nital – Jail-based Competency Evaluations ¹
TABLE 2: Class Michigal Status Western State 1103	pital Jali basea collipctelley Evaluations

MONTH	Court Orders Signed ²	hospital receipt of order hospital receipt of discovery						Court Orders Completed 4	Days from order signed to completion ⁵		within 14 days from order signature date ^{5,6}	within 14 days from receipt of order ^{5,6}	within 14 days from receipt of order or 21 days from order
		Average	Median	Average	Median	Average	Median		Average	Median			signature date ^{5,6}
Jan-20	393	0.5	0.0	0.8	0.0	n/a	n/a	360	12.2	13.0	76 %	81 %	85 %
Feb-20	358	0.5	0.0	0.8	0.0	n/a	n/a	373	12.1	13.0	81 %	84 %	86 %
Mar-20	247	0.6	0.0	0.9	0.0	n/a	n/a	338	12.3	13.0	78 %	82 %	85 %
Apr-20	183	0.5	0.0	0.8	0.0	n/a	n/a	150	13.7	13.0	62 %	68 %	69 %
May-20	202	0.4	0.0	0.5	0.0	n/a	n/a	200	14.3	13.0	65 %	71 %	72 %
Jun-20	240	0.7	0.0	0.9	0.0	n/a	n/a	244	12.3	13.0	83 %	85 %	86 %
Jul-20	296	0.7	0.0	0.7	0.0	n/a	n/a	267	12.1	12.0	80 %	81 %	83 %
Aug-20	290	0.3	0.0	0.3	0.0	n/a	n/a	292	11.3	12.0	86 %	90 %	92 %
Sep-20	309	0.4	0.0	0.5	0.0	n/a	n/a	292	11.7	12.0	81 %	84 %	85 %
Oct-20	328	0.6	0.0	0.8	0.0	n/a	n/a	331	12.6	13.0	82 %	86 %	89 %
Nov-20	246	0.7	0.0	1.0	0.0	n/a	n/a	257	12.2	13.0	79 %	81 %	85 %
Dec-20	242	0.5	0.0	0.6	0.0	n/a	n/a	267	13.0	13.0	74 %	84 %	85 %
Jan-21	265	0.3	0.0	0.5	0.0	6.0	4.0	245	12.8	13.0	76 %	79 %	80 %

¹Data before - AUG-2018 is previously reported data from the legacy data systems. Data from AUG-2018 onward, is updated data pulled from the new BHA - Forensic Data System and is based on the number of periods individuals waited for competency services in

2 Court Orders Signed is the number of court orders signed in the specified month and any additional in-jail stays (i.e., periods of waiting for competency services in jail) starting in the specified month because a class member entered jail from the community while awaiting a court-ordered competency service.

³ⁿDays from order signature to" represents the number of days from the beginning of a period of waiting in jail for competency services to the specified timeframe (i.e., hospital receipt of order, hospital receipt of discovery, end of reporting month of incomplete referrals, and completion (or the end of a period of waiting in jail for competency services)).

4court Orders Completed is the number of cases completed in the month specified. Cases are completed if the report is sent to the court, the order is withdrawn or dismissed, or the client is no longer waiting for services in jail. Counts prior to AUG-18 are taken from previously reported classmember populations provided with monthly court report submissions. Counts since AUG-18 are from data recorded in the BHA Forensic Data System.

From AUG-2018 onward, the following data elements exclude periods of waiting for competency services in jail that have not yet ended: completion and the percent completed variables. Once the waiting period has ended, those cases will be included in the waittime and percents.

From April 2015 to June 2016, the in-jail evaluation compliance deadline was within 7 days from court order signature date. As of May 2017, DSHS compliance data are calculated and summarized in this table based on the modified deadline for in-jail competency evaluations outlined in the order DSHS received on 4/26/2017 adopting the Mediated Settlement Agreement, Dkt. # 389, stating: "DSHS shall complete in-jail competency evaluations within the shorter of either a) 14 days from receipt of order or b) 21 days from signature of order". To comply with the new requirements, this report captures two additional sets of compliance information beginning in May, 2017. The first is percentage of orders completed within 14 days from receipt of order (if the order was received within 0 and 7 days from order signature date) (or 14 days from the beginning or notification of a period of waiting in jail). The second is percentage of all orders completed within either of the two compliance deadlines: 14 days from receipt of order (if the order was received within 0 and 7 days from order signature date) (or 14 days from the beginning or notification of a period of waiting in jail) or 21 days from order signature date (if the order was received after 7 days from order signature date). In addition, starting in August 2018, the in-jail evaluation compliance calculations are adjusted based on Good Cause Extensions granted by the court.

Table 3. Class Member Status Western State Hospital – Inpatient Competency Evaluation Services

TABLE 3. Class Member Status Western State Hospital – Inpatient Competency Services (Inpatient Evaluations)¹

MONTH	Court Orders Signed ²	hospital receipt of order		•	er signature to ³ : pt of discovery		ing month for e referrals	Court Orders Completed 4	Days from order signed to completion ⁵		Percent complete within 7 days from order	completed within	receipt of order
		Average	Median	Average	Median	Average	Median		Average	Median	Signature date		from order signature date 5,6
Jan-20	8	0.0	0.0	0.0	0.0	n/a	n/a	3	22.7	26.0	0 %	0 %	0 %
Feb-20	9	0.1	0.0	0.1	0.0	n/a	n/a	6	19.8	21.5	0 %	0 %	0 %
Mar-20	3	0.2	0.0	0.2	0.0	n/a	n/a	6	42.8	48.5	17 %	17 %	17 %
Apr-20	4	0.2	0.0	0.3	0.0	n/a	n/a	0	n/a	n/a	n/a	n/a	n/a
May-20	4	0.5	0.0	0.6	0.0	n/a	n/a	1	0.0	0.0	100 %	100 %	100 %
Jun-20	10	0.5	0.0	0.5	0.0	n/a	n/a	8	55.1	18.0	0 %	0 %	0 %
Jul-20	5	0.3	0.0	0.2	0.0	n/a	n/a	3	44.7	51.0	0 %	0 %	0 %
Aug-20	7	0.4	0.0	0.3	0.0	177.0	177.0	11	116.0	132.0	0 %	0 %	0 %
Sep-20	7	0.7	0.0	0.4	0.0	177.0	177.0	7	62.0	75.0	0 %	0 %	0 %
Oct-20	15	1.1	0.0	1.0	0.0	177.0	177.0	12	52.4	49.5	0 %	0 %	0 %
Nov-20	15	0.8	0.0	0.7	0.0	108.3	74.0	11	29.8	37.0	9 %	9 %	9 %
Dec-20	17	0.4	0.0	0.2	0.0	58.8	53.0	8	46.3	53.0	0 %	0 %	0 %
Jan-21	14	0.3	0.0	0.2	0.0	38.4	33.0	13	63.3	70.0	0%	0%	0 %

¹Data before - AUG-2018 is previously reported data from the legacy data systems. Data from AUG-2018 onward, is updated data pulled from the new BHA - Forensic Data System and is based on the number of periods individuals waited for competency services in

²Court Orders Signed is the number of court orders signed in the specified month and any additional in-jail stays (i.e., periods of waiting for competency services in jail) starting in the specified month because a class member entered jail from the community while awaiting a court-ordered competency service.

⁵"Days from order signature to" represents the number of days from the beginning of a period of waiting in jail for competency services to the specified timeframe (i.e., hospital receipt of order, hospital receipt of discovery, end of reporting month of incomplete referrals, and completion (or the end of a period of waiting in jail for competency services)).

4 Court Orders Completed is the number of cases completed in the month specified. Cases are completed if the client is admitted for services, the order is withdrawn or dismissed, or the client is no longer waiting for services in jail. Counts prior to AUG-18 are taken from previously reported classmember populations provided with monthly court report submissions. Counts since AUG-18 are from data recorded in the BHA Forensic Data System.

From AUG-2018 onward, the following data elements exclude periods of waiting for competency services in jail that have not yet ended: completion and the percent completed variables. Once the waiting period has ended, those cases will be included in the waittime and percents.

⁶From April 2015 April 2017, the inpatient evaluation and restoration compliance deadline was within 7 days from court order signature date. As of May 2017, DSHS compliance data are calculated and summarized in this table based on the modified deadline for inpatient competency evaluation and restoration services outlined in the order DSHS received on 4/26/2017 adopting the Mediated Settlement Agreement, Dkt. # 389, stating: "DSHS shall complete inpatient competency evaluation and restorations within the shorter of either a) 7 days from receipt of order or b) 14 days from signature of order". To comply with the new requirements, this report captures two additional sets of compliance information beginning in May, 2017. The first is percentage of orders completed within 7 days from receipt of order (if the order was received within 0 and 7 days from order signature date) (or 7 days from the beginning or notification of a period of waiting in jail). The second is percentage of all orders completed within either of the two compliance deadlines: 7 days from receipt of order (if the order was received within 0 and 7 days from order signature date) (or 7 days from the beginning or notification of a period of waiting in jail) or 14 days from order signature date (if the order was received after 7 days from order signature date).

Table 4a. Class Member Status Western State Hospital – Inpatient Competency Restoration Services

TABLE 4a. Class Member Status Western State Hospital – Inpatient Competency Services (Restorations)¹

MONTH	Court Orders Signed ²	hospital rec	eipt of order	•	er signature to ³ : ot of discovery	'	ing month for e referrals	Court Orders Completed 4		Days from order signed to completion ⁵		Percent completed within 7 days from receipt of order ^{5,6}	receipt of order
		Average	Median	Average	Median	Average	Median		Average Median		signature date ^{5,6}		from order signature date ^{5,6}
Jan-20	58	2.2	0.0	2.3	0.0	n/a	n/a	68	40.0	38.5	15 %	18 %	18 %
Feb-20	61	2.2	0.0	2.4	0.0	n/a	n/a	56	39.9	41.5	9 %	11 %	11 %
Mar-20	57	1.8	0.0	1.9	0.0	n/a	n/a	59	25.6	23.0	12 %	14 %	15 %
Apr-20	41	1.9	0.0	1.9	0.0	n/a	n/a	29	41.2	34.0	14 %	14 %	14 %
May-20	30	1.8	0.0	1.8	0.0	n/a	n/a	25	63.6	43.0	0 %	0%	0 %
Jun-20	39	1.6	0.0	1.6	0.0	n/a	n/a	41	89.8	87.0	2 %	2 %	2 %
Jul-20	59	4.8	0.0	1.6	0.0	n/a	n/a	43	36.9	22.0	7 %	7 %	19 %
Aug-20	52	2.3	0.0	0.7	0.0	n/a	n/a	66	83.2	80.0	6 %	6 %	6 %
Sep-20	55	2.5	0.0	0.7	0.0	n/a	n/a	58	59.2	51.5	7 %	7 %	9 %
Oct-20	95	2.4	0.0	0.8	0.0	101.1	101.0	63	43.3	32.0	14 %	14 %	16 %
Nov-20	68	2.6	0.0	0.3	0.0	86.1	89.0	78	45.3	32.0	12 %	9 %	12 %
Dec-20	71	1.5	0.0	0.3	0.0	64.1	59.0	58	37.6	37.0	12 %	14 %	14 %
Jan-21	77	1.5	0.0	0.3	0.0	42.2	33.0	53	64.4	70.0	2 %	2%	4 %

¹Data before - AUG-2018 is previously reported data from the legacy data systems and includes both WSH and RTF data for those months in this table. Data from AUG-2018 onward, is updated data pulled from the new BHA - Forensic Data System, is based on the number of periods individuals waited for competency services in jail, and only includes WSH data for those months in this table.

2 Court Orders Signed is the number of court orders signed in the specified month and any additional in-jail stays (i.e., periods of waiting for competency services in jail) starting in the specified month because a class member entered jail from the community while awaiting a court-ordered competency service.

³"Days from order signature to" represents the number of days from the beginning of a period of waiting in jail for competency services to the specified timeframe (i.e., hospital receipt of order, hospital receipt of discovery, end of reporting month of incomplete referrals, and completion (or the end of a period of waiting in jail for competency services)).

4Court Orders Completed is the number of cases completed in the month specified. Cases are completed if the client is admitted for services, the order is withdrawn or dismissed, or the client is no longer waiting for services in jail. Counts prior to AUG-18 are taken from previously reported classmember populations provided with monthly court report submissions. Counts since AUG-18 are from data recorded in the BHA Forensic Data System.

From AUG-2018 onward, the following data elements exclude periods of waiting for competency services in jail that have not yet ended: completion and the percent completed variables. Once the waiting period has ended, those cases will be included in the waittime and percents.

From April 2015 April 2017, the inpatient evaluation and restoration compliance deadline was within 7 days from court order signature date. As of May 2017, DSHS compliance data are calculated and summarized in this table based on the modified deadline for inpatient competency evaluation and restoration services outlined in the order DSHS received on 4/26/2017 adopting the Mediated Settlement Agreement, Dkt. # 389, stating: "DSHS shall complete inpatient competency evaluation and restorations within the shorter of either a) 7 days from receipt of order or b) 14 days from signature of order". To comply with the new requirements, this report captures two additional sets of compliance information beginning in May, 2017. The first is percentage of orders completed within 7 days from receipt of order (if the order was received within 0 and 7 days from order signature date) (or 7 days from the beginning or notification of a period of waiting in jail). The second is percentage of all orders completed within either of the two compliance deadlines: 7 days from receipt of order (if the order was received within 0 and 7 days from order signature date) (or 7 days from the beginning or notification of a period of waiting in jail) or 14 days from order signature date (if the order was received after 7 days from order signature date).

Table 4b. Class Member Status Residential Treatment Facilities – Inpatient Competency Restoration Services

TABLE 4b. Class Member Status Residential Treatment Facilities – Inpatient Competency Services (Restorations)¹

MONTH	Court Orders Signed ²	hospital receipt of order		Days from order signature to ³ : hospital receipt of discovery		'	ing month for e referrals	Court Orders Completed 4	completion		from order	completed within	receipt of order
		Average	Median	Average	Median	Average	Median		Average	Median	signature date		from order signature date 5,6
Jan-20	47	0.6	0.0	0.5	0.0	n/a	n/a	48	41.2	42.5	4 %	4 %	4 %
Feb-20	16	1.4	0.0	1.3	0.0	n/a	n/a	33	36.7	34.0	6%	6 %	6 %
Mar-20	29	1.5	0.0	2.0	0.0	n/a	n/a	31	36.9	33.0	3%	3 %	3 %
Apr-20	26	1.2	0.0	3.1	0.0	n/a	n/a	25	33.2	27.0	8 %	12 %	12 %
May-20	18	0.8	0.0	0.8	0.0	n/a	n/a	21	47.4	38.0	0 %	0 %	0 %
Jun-20	26	1.5	0.0	1.7	0.0	n/a	n/a	23	43.8	41.0	9 %	9 %	9 %
Jul-20	30	3.6	0.0	1.3	0.0	n/a	n/a	35	36.8	33.0	3 %	3 %	3 %
Aug-20	48	2.5	0.0	0.3	0.0	n/a	n/a	32	21.9	21.0	3%	3 %	3 %
Sep-20	40	2.2	0.0	0.5	0.0	n/a	n/a	46	23.5	20.0	9 %	9 %	9 %
Oct-20	48	2.6	0.0	3.3	0.0	n/a	n/a	41	32.1	28.0	10 %	10 %	10 %
Nov-20	22	2.1	0.0	2.5	0.0	n/a	n/a	30	26.4	23.0	17 %	17 %	17 %
Dec-20	29	2.4	0.0	2.2	0.0	n/a	n/a	33	33.3	33.0	12 %	12 %	12 %
Jan-21	2	3.3	0.0	3.3	0.0	n/a	n/a	31	49.1	41.0	3%	3 %	3 %

¹Data before - AUG-2018 is not included because during those months, the RTF data was combined with the WSH data. Data from AUG-2018 onward, is updated data pulled from the new BHA - Forensic Data System and is based on the number of periods individuals waited for competency services in jail.

Court Orders Signed is the number of court orders signed in the specified month and any additional in-jail stays (i.e., periods of waiting for competency services in jail) starting in the specified month because a class member entered jail from the community while awaiting a court-ordered competency service.

³"Days from order signature to" represents the number of days from the beginning of a period of waiting in jail for competency services to the specified timeframe (i.e., hospital receipt of order, hospital receipt of discovery, end of reporting month of incomplete referrals, and completion (or the end of a period of waiting in jail for competency services)).

*Court Orders Completed is the number of cases completed in the month specified. Cases are completed if the client is admitted for services, the order is withdrawn or dismissed, or the client is no longer waiting for services in jail. Counts prior to AUG-18 are taken from previously reported classmember populations provided with monthly court report submissions. Counts since AUG-18 are from data recorded in the BHA Forensic Data System.

From AUG-2018 onward, the following data elements exclude periods of waiting for competency services in jail that have not yet ended: completion and the percent completed variables. Once the waiting period has ended, those cases will be included in the waittime and percents.

From April 2015 April 2017, the inpatient evaluation and restoration compliance deadline was within 7 days from court order signature date. As of May 2017, DSHS compliance data are calculated and summarized in this table based on the modified deadline for inpatient competency evaluation and restoration services outlined in the order DSHS received on 4/26/2017 adopting the Mediated Settlement Agreement, Dkt. # 389, stating: "DSHS shall complete inpatient competency evaluation and restorations within the shorter of either a) 7 days from receipt of order or b) 14 days from signature of order". To comply with the new requirements, this report captures two additional sets of compliance information beginning in May, 2017. The first is percentage of orders completed within 7 days from receipt of order (if the order was received within 0 and 7 days from order signature date) (or 7 days from the beginning or notification of a period of waiting in jail). The second is percentage of all orders completed within either of the two compliance deadlines: 7 days from receipt of order (if the order was received within 0 and 7 days from order signature date) (or 7 days from the beginning or notification of a period of waiting in jail) or 14 days from order signature date (if the order was received after 7 days from order signature date).

On July 1, 2020, OCRP services debuted in two of the three Phase 1 regions of the Trueblood settlement, and on September 1, 2020, services debuted in the Southwest region. This month's report covers events from January 1 – January 31 and earlier. Table 4c. below is one of two OCRP data tables available in this monthly report.

As with any new program or process, it often takes some time to ensure all internal and external parties are functioning correctly within the new environment. As processes have been utilized in real world conditions, the courts, OCR providers, and our agencies have provided education and outreach where needed as well as adjusted processes to reflect lessons learned and actual operational experiences.

Table 4c. Class Member Status OCRP

TABLE 4c: Class Member Status Outpatient Competency Restoration Program (OCRP)¹

MONTH	Court Orders Signed ²	hospital rec	eipt of order		er signature to ³ : ot of discovery	end of report incomplet	•	Court Orders Completed ⁴	Days from order signed to completion ⁵		from order	completed within	or within 14 days
		Average	Median	Average	Median	Average	Median		Average				from order signature date 5,6
Jul-20	0	n/a	n/a	n/a	n/a	n/a	n/a	0	n/a	n/a	n/a	n/a	n/a
Aug-20	2	0.0	0.0	0.0	0.0	n/a	n/a	1	4.0	4.0	100 %	100 %	100 %
Sep-20	2	0.0	0.0	0.0	0.0	n/a	n/a	3	6.3	7.0	100 %	100 %	100 %
Oct-20	0	n/a	n/a	n/a	n/a	n/a	n/a	0	n/a	n/a	n/a	n/a	n/a
Nov-20	0	n/a	n/a	n/a	n/a	n/a	n/a	0	n/a	n/a	n/a	n/a	n/a
Dec-20	2	5.0	5.0	0.0	0.0	n/a	n/a	2	3.5	3.5	100 %	100 %	100 %
Jan-21	0	n/a	n/a	n/a	n/a	n/a	n/a	0	n/a	n/a	n/a	n/a	n/a

¹The OCRP was implemented July 1, 2020. The data are pulled from the BHA Forensic Data System and Navigator Case Management System and based on the number of periods individuals waited for competency services in jail.

2 Court Orders Signed is the number of court orders signed in the specified month and any additional in-jail stays (i.e., periods of waiting for competency services in jail) starting in the specified month because a class member entered jail from the community while awaiting a court-ordered competency service.

^{3m}Days from order signature to" represents the number of days from the beginning of a period of waiting in jail for competency services to the specified timeframe (i.e., hospital receipt of order, hospital receipt of discovery, end of reporting month of incomplete referrals, and completion (or the end of a period of waiting in jail for competency services)).

Court Orders Completed is the number of cases completed in the month specified. Cases are completed if the client is admitted for services, the order is withdrawn or dismissed, or the client is no longer waiting for services in jail. Counts are from data recorded in the BHA Forensic Data System and Navigator Case Management System.

The following data elements exclude periods of waiting for competency services in jail that have not yet ended: completion and the percent completed variables. Once the waiting period has ended, those cases will be included in the wait-time and percents. ⁶According to the Settlement Agreement, "For criminal defendants waiting in jail, an offer of admission to the community outpatient restoration services program will occur within the constitutional timelines for restoration as outlined by the Federal Court." Therefore, this table captures the 3 compliance deadlines captured for inpatient competency restoration: 1) percent completed within 7 days from court order signature date (as stipulated from April 2015 to April 2017) and 2) percent of orders completed within 7 days from receipt of order (if the order was received within 0 and 7 days from order signature date) (or 7 days from the beginning or notification of a period of waiting in jail) and 3) percent of all orders completed within either of two compliance deadlines: 7 days from receipt of order (if the order was received within 0 and 7 days from order signature date) (or 7 days from the beginning or notification of a period of waiting in jail) or 14 days from order signature date (if the order was received after 7 days from order signature date) (from May 2017 onward as outlined in the order DSHS received on 4/26/2017 adopting the Mediated Settlement Agreement, Dkt. # 389).

Table 5. Class Member Status Eastern State Hospital – Jail-based Competency Evaluations

TABLE 5. Class Member Status Eastern State Hospital – Jail-based Competency Evaluations ¹

MONTH	Court Orders Signed ²	Days from order signature to ³ : hospital receipt of order hospital receipt of discovery end of reporting month for incomplete referrals							Days from order signed to completion ⁵		within 14 days from order signature date ^{5,6}	within 14 days from receipt of order ^{5,6}	within 14 days from receipt of order or 21 days from order
		Average	Median	Average	Median	Average	Median		Average	Median			signature date ^{5,6}
Jan-20	82	0.7	0.0	1.4	1.0	n/a	n/a	75	13.1	13.0	63 %	72 %	79 %
Feb-20	67	0.7	0.0	1.7	1.0	n/a	n/a	66	11.4	12.5	68 %	71 %	73 %
Mar-20	60	0.7	0.0	1.3	1.0	n/a	n/a	69	12.8	13.0	74 %	77 %	80 %
Apr-20	21	0.6	0.0	1.0	1.0	n/a	n/a	34	11.3	9.5	85 %	88 %	91 %
May-20	39	0.3	0.0	1.1	1.0	n/a	n/a	31	11.0	8.0	90 %	90 %	90 %
Jun-20	47	0.8	0.0	1.9	1.0	n/a	n/a	32	11.2	10.5	72 %	75 %	88 %
Jul-20	53	0.6	0.0	1.5	0.5	n/a	n/a	65	12.7	10.0	71 %	74 %	88 %
Aug-20	68	0.5	0.0	1.4	0.0	n/a	n/a	47	14.4	10.0	70 %	72 %	79 %
Sep-20	77	0.8	0.0	1.8	0.0	n/a	n/a	86	12.3	9.5	77 %	77 %	85 %
Oct-20	74	1.3	0.0	1.6	1.0	n/a	n/a	79	13.6	10.0	78 %	80 %	89 %
Nov-20	68	1.5	1.0	2.0	1.0	n/a	n/a	62	11.6	12.0	77 %	79 %	85 %
Dec-20	50	1.6	1.0	2.1	1.0	n/a	n/a	62	14.1	12.5	58 %	65 %	71 %
Jan-21	80	1.5	1.0	1.8	1.0	5.3	4.0	75	12.9	13.0	69 %	76 %	81 %

¹Data before - AUG-2018 is previously reported data from the legacy data systems. Data from AUG-2018 onward, is updated data pulled from the new BHA - Forensic Data System and is based on the number of periods individuals waited for competency services in

²Court Orders Signed is the number of court orders signed in the specified month and any additional in-jail stays (i.e., periods of waiting for competency services in jail) starting in the specified month because a class member entered jail from the community while awaiting a court-ordered competency service.

³"Days from order signature to" represents the number of days from the beginning of a period of waiting in jail for competency services to the specified timeframe (i.e., hospital receipt of order, hospital receipt of discovery, end of reporting month of incomplete referrals, and completion (or the end of a period of waiting in jail for competency services)).

4 Court Orders Completed is the number of cases completed in the month specified. Cases are completed if the report is sent to the court, the order is withdrawn or dismissed, or the client is no longer waiting for services in jail. Counts prior to AUG-18 are taken from previously reported classmember populations provided with monthly court report submissions. Counts since AUG-18 are from data recorded in the BHA Forensic Data System.

From AUG-2018 onward, the following data elements exclude periods of waiting for competency services in jail that have not yet ended: completion and the percent completed variables. Once the waiting period has ended, those cases will be included in the waittime and percents.

From April 2015 to June 2016, the in-jail evaluation compliance deadline was within 7 days from court order signature date. As of May 2017, DSHS compliance data are calculated and summarized in this table based on the modified deadline for in-jail competency evaluations outlined in the order DSHS received on 4/26/2017 adopting the Mediated Settlement Agreement, Dkt. # 389, stating: "DSHS shall complete in-jail competency evaluations within the shorter of either a) 14 days from receipt of order or b) 21 days from signature of order". To comply with the new requirements, this report captures two additional sets of compliance information beginning in May, 2017. The first is percentage of orders completed within 14 days from receipt of order (if the order was received within 0 and 7 days from order signature date) (or 14 days from the beginning or notification of a period of waiting in jail). The second is percentage of all orders completed within either of the two compliance deadlines: 14 days from receipt of order (if the order was received within 0 and 7 days from order signature date) (or 14 days from the beginning or notification of a period of waiting in jail) or 21 days from order signature date (if the order was received after 7 days from order signature date). In addition, starting in August 2018, the in-jail evaluation compliance calculations are adjusted based on Good Cause Extensions granted by the court.

Table 6. Class Member Status Eastern State Hospital – Inpatient Competency Services

TABLE 6. Class Member Status Eastern State Hospital – Inpatient Competency Services (Inpatient Evaluations)¹

MONTH	Court Orders Signed ²	hospital rec	eipt of order	•	er signature to ³ : ot of discovery	end of report incomplet	ing month for e referrals	Court Orders Completed 4	Days from or compl		form roden	completed within	Percent completed within 7 days from receipt of order or within 14 days from order
		Average	Median	Average	Median	Average	Median		Average	Median	signature date		from order signature date 5,6
Jan-20	11	0.1	0.0	0.4	0.0	n/a	n/a	9	19.2	23.0	11 %	11 %	11 %
Feb-20	4	0.2	0.0	0.4	0.0	n/a	n/a	8	26.3	22.0	25 %	25 %	38 %
Mar-20	7	0.3	0.0	2.1	0.0	n/a	n/a	5	56.0	56.0	0 %	0 %	0 %
Apr-20	2	0.4	0.0	2.3	0.0	n/a	n/a	4	16.8	12.0	50 %	50 %	50 %
May-20	3	0.1	0.0	2.7	0.0	n/a	n/a	3	48.3	44.0	0 %	0%	0 %
Jun-20	16	0.8	0.0	1.1	0.0	n/a	n/a	2	108.0	108.0	0 %	0 %	0 %
Jul-20	13	0.6	0.0	6.6	0.0	n/a	n/a	5	36.4	28.0	20 %	20 %	40 %
Aug-20	2	0.7	0.0	7.4	0.0	n/a	n/a	11	66.2	55.0	0 %	0%	0 %
Sep-20	11	0.7	0.0	7.3	0.0	n/a	n/a	15	48.2	62.0	13 %	13 %	13 %
Oct-20	23	0.8	0.0	5.9	0.0	n/a	n/a	17	32.9	7.0	24 %	29 %	59 %
Nov-20	12	0.5	0.0	7.1	0.0	80.5	81.5	7	86.1	84.0	0 %	0 %	0 %
Dec-20	14	0.5	0.0	5.8	0.0	58.2	53.0	18	50.4	35.0	0 %	0 %	6 %
Jan-21	14	0.6	0.0	0.5	0.0	34.6	26.0	8	61.4	64.5	0%	0%	0 %

¹Data before - AUG-2018 is previously reported data from the legacy data systems. Data from AUG-2018 onward, is updated data pulled from the new BHA - Forensic Data System and is based on the number of periods individuals waited for competency services in

²Court Orders Signed is the number of court orders signed in the specified month and any additional in-jail stays (i.e., periods of waiting for competency services in jail) starting in the specified month because a class member entered jail from the community while awaiting a court-ordered competency service.

⁵"Days from order signature to" represents the number of days from the beginning of a period of waiting in jail for competency services to the specified timeframe (i.e., hospital receipt of order, hospital receipt of discovery, end of reporting month of incomplete referrals, and completion (or the end of a period of waiting in jail for competency services)).

4 Court Orders Completed is the number of cases completed in the month specified. Cases are completed if the client is admitted for services, the order is withdrawn or dismissed, or the client is no longer waiting for services in jail. Counts prior to AUG-18 are taken from previously reported classmember populations provided with monthly court report submissions. Counts since AUG-18 are from data recorded in the BHA Forensic Data System.

From AUG-2018 onward, the following data elements exclude periods of waiting for competency services in jail that have not yet ended: completion and the percent completed variables. Once the waiting period has ended, those cases will be included in the waittime and percents.

⁶From April 2015 April 2017, the inpatient evaluation and restoration compliance deadline was within 7 days from court order signature date. As of May 2017, DSHS compliance data are calculated and summarized in this table based on the modified deadline for inpatient competency evaluation and restoration services outlined in the order DSHS received on 4/26/2017 adopting the Mediated Settlement Agreement, Dkt. # 389, stating: "DSHS shall complete inpatient competency evaluation and restorations within the shorter of either a) 7 days from receipt of order or b) 14 days from signature of order". To comply with the new requirements, this report captures two additional sets of compliance information beginning in May, 2017. The first is percentage of orders completed within 7 days from receipt of order (if the order was received within 0 and 7 days from order signature date) (or 7 days from the beginning or notification of a period of waiting in jail). The second is percentage of all orders completed within either of the two compliance deadlines: 7 days from receipt of order (if the order was received within 0 and 7 days from order signature date) (or 7 days from the beginning or notification of a period of waiting in jail) or 14 days from order signature date (if the order was received after 7 days from order signature date).

Table 7. Class Member Status Eastern State Hospital – Inpatient Competency Restoration Services

TABLE 7. Class Member Status Eastern State Hospital – Inpatient Competency Services (Restorations)¹

MONTH	Court Orders Signed ²	hospital rec	eipt of order	•	er signature to ³ : ot of discovery	end of report incomplet	ing month for e referrals	Court Orders Completed 4	Days from or compl		form roden	completed within	Percent completed within 7 days from receipt of order or within 14 days from order
		Average	Median	Average	Median	Average	Median		Average	Median	signature date		from order signature date 5,6
Jan-20	22	2.2	0.0	2.6	0.0	n/a	n/a	20	37.8	40.0	0 %	0 %	0 %
Feb-20	24	1.0	0.0	1.1	0.0	n/a	n/a	21	47.0	60.0	19 %	19 %	19 %
Mar-20	16	0.6	0.0	0.6	0.0	n/a	n/a	21	47.1	48.0	5 %	5 %	5 %
Apr-20	14	1.3	0.0	1.3	0.0	n/a	n/a	22	58.6	61.0	9 %	9 %	9 %
May-20	10	2.5	0.0	1.5	0.0	n/a	n/a	18	57.2	51.5	0 %	0 %	0 %
Jun-20	7	3.4	0.0	2.1	0.0	n/a	n/a	11	53.6	57.0	0 %	0 %	0 %
Jul-20	16	1.2	0.0	1.0	0.0	n/a	n/a	4	81.3	91.0	0 %	0 %	0 %
Aug-20	15	0.8	0.0	0.7	0.0	n/a	n/a	13	49.2	48.0	15 %	15 %	15 %
Sep-20	28	0.7	0.0	0.5	0.0	n/a	n/a	24	62.1	62.0	4 %	4 %	4 %
Oct-20	21	0.9	0.0	0.2	0.0	95.0	96.0	7	36.3	36.0	0 %	0%	0 %
Nov-20	21	0.8	0.0	0.1	0.0	82.8	79.0	6	40.3	35.5	0 %	0 %	0 %
Dec-20	18	0.7	0.0	0.2	0.0	67.9	61.0	37	71.6	80.0	3 %	5 %	5 %
Jan-21	20	1.0	0.0	0.3	0.0	48.7	55.0	22	54.9	75.0	27 %	27 %	27 %

¹Data before - AUG-2018 is previously reported data from the legacy data systems. Data from AUG-2018 onward, is updated data pulled from the new BHA - Forensic Data System and is based on the number of periods individuals waited for competency services in

²Court Orders Signed is the number of court orders signed in the specified month and any additional in-jail stays (i.e., periods of waiting for competency services in jail) starting in the specified month because a class member entered jail from the community while awaiting a court-ordered competency service.

⁵"Days from order signature to" represents the number of days from the beginning of a period of waiting in jail for competency services to the specified timeframe (i.e., hospital receipt of order, hospital receipt of discovery, end of reporting month of incomplete referrals, and completion (or the end of a period of waiting in jail for competency services)).

4 Court Orders Completed is the number of cases completed in the month specified. Cases are completed if the client is admitted for services, the order is withdrawn or dismissed, or the client is no longer waiting for services in jail. Counts prior to AUG-18 are taken from previously reported classmember populations provided with monthly court report submissions. Counts since AUG-18 are from data recorded in the BHA Forensic Data System.

From AUG-2018 onward, the following data elements exclude periods of waiting for competency services in jail that have not yet ended: completion and the percent completed variables. Once the waiting period has ended, those cases will be included in the waittime and percents.

⁶From April 2015 April 2017, the inpatient evaluation and restoration compliance deadline was within 7 days from court order signature date. As of May 2017, DSHS compliance data are calculated and summarized in this table based on the modified deadline for inpatient competency evaluation and restoration services outlined in the order DSHS received on 4/26/2017 adopting the Mediated Settlement Agreement, Dkt. # 389, stating: "DSHS shall complete inpatient competency evaluation and restorations within the shorter of either a) 7 days from receipt of order or b) 14 days from signature of order". To comply with the new requirements, this report captures two additional sets of compliance information beginning in May, 2017. The first is percentage of orders completed within 7 days from receipt of order (if the order was received within 0 and 7 days from order signature date) (or 7 days from the beginning or notification of a period of waiting in jail). The second is percentage of all orders completed within either of the two compliance deadlines: 7 days from receipt of order (if the order was received within 0 and 7 days from order signature date) (or 7 days from the beginning or notification of a period of waiting in jail) or 14 days from order signature date (if the order was received after 7 days from order signature date).

Table 8. Class Member Status at WSH and ESH (Totals) – Jail-based Competency Evaluations

TABLE 8. Class Member Status at WSH and ESH (Totals) – Jail-based Competency Evaluations ¹

MONTH	Court Orders Signed ²	hospital rec	eipt of order	,	er signature to ³ : pt of discovery	'	ing month for e referrals	Court Orders		der signed to	within 14 days from order signature date ^{5,6}	within 14 days from receipt of order ^{5,6}	within 14 days from receipt of order or 21 days from order
Jan-20 475		Average	Median	Average	Median	Average	Median		Average	Median			signature date ^{5,6}
Jan-20	475	0.5	0.0	0.8	0.0	n/a	n/a	435	12.4	13.0	74 %	80 %	84 %
Feb-20	425	0.6	0.0	1.0			n/a	439	12.0	13.0	79 %	82 %	84 %
Mar-20	307	0.6	0.0	1.0	0.0	n/a	n/a	407	12.3	13.0	77 %	81 %	84 %
Apr-20	204	0.5	0.0	0.8	0.0	n/a	n/a	184	13.3	13.0	66 %	72 %	73 %
May-20	241	0.4	0.0	0.6	0.0	n/a	n/a	231	13.8	13.0	68 %	73 %	74 %
Jun-20	287	0.7	0.0	1.1	0.0	n/a	n/a	276	12.2	13.0	82 %	84 %	86 %
Jul-20	349	0.6	0.0	0.9	0.0	n/a	n/a	332	12.2	12.0	78 %	80 %	84 %
Aug-20	358	0.3	0.0	0.6	0.0	n/a	n/a	339	11.8	12.0	84 %	87 %	90 %
Sep-20	386	0.5	0.0	0.8	0.0	n/a	n/a	378	11.9	12.0	80 %	82 %	85 %
Oct-20	402	0.8	0.0	1.0	0.0	n/a	n/a	410	12.8	13.0	81 %	85 %	89 %
Nov-20	314	0.8	0.0	1.2	0.0	n/a	n/a	319	12.1	13.0	78 %	81 %	85 %
Dec-20	292	0.7	0.0	0.9	0.0	n/a	n/a	329	13.2	13.0	71 %	81 %	83 %
Jan-21	345	0.6	0.0	0.7	0.0	5.8	4.0	320	12.9	13.0	74%	78 %	80 %

¹Data before - AUG-2018 is previously reported data from the legacy data systems. Data from AUG-2018 onward, is updated data pulled from the new BHA - Forensic Data System and is based on the number of periods individuals waited for competency services in

²Court Orders Signed is the number of court orders signed in the specified month and any additional in-jail stays (i.e., periods of waiting for competency services in jail) starting in the specified month because a class member entered jail from the community while awaiting a court-ordered competency service.

⁵"Days from order signature to" represents the number of days from the beginning of a period of waiting in jail for competency services to the specified timeframe (i.e., hospital receipt of order, hospital receipt of discovery, end of reporting month of incomplete referrals, and completion (or the end of a period of waiting in jail for competency services)).

4 Court Orders Completed is the number of cases completed in the month specified. Cases are completed if the report is sent to the court, the order is withdrawn or dismissed, or the client is no longer waiting for services in jail. Counts prior to AUG-18 are taken from previously reported classmember populations provided with monthly court report submissions. Counts since AUG-18 are from data recorded in the BHA Forensic Data System.

From AUG-2018 onward, the following data elements exclude periods of waiting for competency services in jail that have not yet ended: completion and the percent completed variables. Once the waiting period has ended, those cases will be included in the waittime and percents.

From April 2015 to June 2016, the in-jail evaluation compliance deadline was within 7 days from court order signature date. As of May 2017, DSHS compliance data are calculated and summarized in this table based on the modified deadline for in-jail competency evaluations outlined in the order DSHS received on 4/26/2017 adopting the Mediated Settlement Agreement, Dkt. # 389, stating: "DSHS shall complete in-jail competency evaluations within the shorter of either a) 14 days from receipt of order or b) 21 days from signature of order". To comply with the new requirements, this report captures two additional sets of compliance information beginning in May, 2017. The first is percentage of orders completed within 14 days from receipt of order (if the order was received within 0 and 7 days from order signature date) (or 14 days from the beginning or notification of a period of waiting in jail). The second is percentage of all orders completed within either of the two compliance deadlines: 14 days from receipt of order (if the order was received within 0 and 7 days from order signature date) (or 14 days from the beginning or notification of a period of waiting in jail) or 21 days from order signature date (if the order was received after 7 days from order signature date). In addition, starting in August 2018, the in-jail evaluation compliance calculations are adjusted based on Good Cause Extensions granted by the court.

Table 9. Class Member Status at WSH and ESH State Hospital (Totals) – Inpatient Competency Evaluation

TABLE 9. Class Member Status at WSH and ESH State Hospital (Totals) - Inpatient Services (Inpatient Evaluations)¹

MONTH	Court Orders Signed ²	hospital rec	eipt of order	·	er signature to ³ : ot of discovery	'	ing month for e referrals	Court Orders Completed 4	Days from or compl	·	from order	completed within	receipt of order
		Average	Median	Average	Median	Average	Median		Average	Median	signature date		from order signature date 5,6
Jan-20	19	0.1	0.0	0.2	0.0	n/a	n/a	12	20.1	23.0	8 %	8%	8 %
Feb-20	13	0.1	0.0	0.2 0.0		n/a	n/a	14	23.5	21.5	14 %	14 %	21 %
Mar-20	10	0.2	0.0	1.2			n/a	11	48.8	50.0	9 %	9 %	9 %
Apr-20	6	0.3	0.0	1.4	0.0	n/a	n/a	4	16.8	12.0	50 %	50 %	50 %
May-20	7	0.3	0.0	1.5	0.0	n/a	n/a	4	36.3	30.0	25 %	25 %	25 %
Jun-20	26	0.7	0.0	0.8	0.0	n/a	n/a	10	65.7	55.5	0 %	0 %	0 %
Jul-20	18	0.5	0.0	4.2	0.0	n/a	n/a	8	39.5	31.5	13 %	13 %	25 %
Aug-20	9	0.6	0.0	4.2	0.0	177.0	177.0	22	91.1	80.0	0 %	0 %	0 %
Sep-20	18	0.7	0.0	4.6	0.0	177.0	177.0	22	52.6	63.5	9 %	9 %	9 %
Oct-20	38	0.9	0.0	3.9	0.0	177.0	177.0	29	41.0	32.0	14 %	17 %	34 %
Nov-20	27	0.7	0.0	3.9	0.0	92.4	80.0	18	51.7	37.0	6 %	6 %	6 %
Dec-20	31	0.4	0.0	2.9	0.0	58.5	53.0	26	49.1	43.0	0 %	0 %	4 %
Jan-21	28	0.4	0.0	0.3	0.0	36.6	32.5	21	62.6	70.0	0 %	0%	0 %

¹Data before - AUG-2018 is previously reported data from the legacy data systems. Data from AUG-2018 onward, is updated data pulled from the new BHA - Forensic Data System and is based on the number of periods individuals waited for competency services in liail.

Court Orders Signed is the number of court orders signed in the specified month and any additional in-jail stays (i.e., periods of waiting for competency services in jail) starting in the specified month because a class member entered jail from the community while awaiting a court-ordered competency service.

³"Days from order signature to" represents the number of days from the beginning of a period of waiting in jail for competency services to the specified timeframe (i.e., hospital receipt of order, hospital receipt of discovery, end of reporting month of incomplete referrals, and completion (or the end of a period of waiting in jail for competency services)).

Court Orders Completed is the number of cases completed in the month specified. Cases are completed if the client is admitted for services, the order is withdrawn or dismissed, or the client is no longer waiting for services in jail. Counts prior to AUG-18 are taken from previously reported classmember populations provided with monthly court report submissions. Counts since AUG-18 are from data recorded in the BHA Forensic Data System.

From AUG-2018 onward, the following data elements exclude periods of waiting for competency services in jail that have not yet ended: completion and the percent completed variables. Once the waiting period has ended, those cases will be included in the wait-time and percents.

From April 2015 April 2017, the inpatient evaluation and restoration compliance deadline was within 7 days from court order signature date. As of May 2017, DSHS compliance data are calculated and summarized in this table based on the modified deadline for inpatient competency evaluation and restoration services outlined in the order DSHS received on 4/26/2017 adopting the Mediated Settlement Agreement, Dkt. # 389, stating: "DSHS shall complete inpatient competency evaluation and restorations within the shorter of either a) 7 days from receipt of order or b) 14 days from signature of order". To comply with the new requirements, this report captures two additional sets of compliance information beginning in May, 2017. The first is percentage of orders completed within 7 days from receipt of order (if the order was received within 0 and 7 days from order signature date) (or 7 days from the beginning or notification of a period of waiting in jail). The second is percentage of all orders completed within 0 and 7 days from order signature date) (or 7 days from the beginning or notification of a period of waiting in jail) or 14 days from order signature date (if the order was received after 7 days from order signature date).

Table 10. Class Member Status at WSH and ESH State Hospital, and RTFs (Totals) – Inpatient Competency **Restoration Services**

TABLE 10. Class Member Status at WSH and ESH State Hospital, and RTFs (Totals) – Inpatient Services (Restorations)¹

MONTH	Court Orders Signed ²	hospital rec	eipt of order	·	er signature to ³ : ot of discovery		ing month for e referrals	Court Orders Completed 4	Days from or compl	ŭ	from order	completed within	receipt of order
		Average	Median	Average	Median	Average	Median		Average	Median	signature date		from order signature date 5,6
Jan-20	127	1.7	0.0	1.8	0.0	n/a	n/a	136	40.1	41.0	9 %	10 %	10 %
Feb-20	101	1.7	0.0	1.8	1.8 0.0		n/a	110	40.3	37.0	10 %	11 %	11 %
Mar-20	102	1.5	0.0	1.6			n/a	111	32.8	28.0	8 %	9 %	10 %
Apr-20	81	1.6	0.0	1.9	0.0	n/a	n/a	76	43.6	39.0	11 %	12 %	12 %
May-20	58	1.7	0.0	1.7	0.0	n/a	n/a	64	56.5	43.0	0 %	0 %	0 %
Jun-20	72	1.8	0.0	1.7	0.0	n/a	n/a	75	70.4	69.0	4 %	4 %	4 %
Jul-20	105	4.1	0.0	1.5	0.0	n/a	n/a	82	39.0	32.0	5 %	5 %	11 %
Aug-20	115	2.1	0.0	0.6	0.0	n/a	n/a	111	61.5	38.0	6%	6%	6 %
Sep-20	123	2.1	0.0	0.6	0.0	n/a	n/a	128	46.9	36.5	7 %	7 %	8 %
Oct-20	164	2.2	0.0	1.0	0.0	100.1	100.5	111	38.7	31.0	12 %	12 %	13 %
Nov-20	111	2.1	0.0	0.5	0.0	85.3	81.0	114	40.0	30.0	12 %	11 %	12 %
Dec-20	118	1.5	0.0	0.6	0.0	65.0	61.0	128	46.3	43.0	9 %	11 %	11 %
Jan-21	99	1.6	0.0	0.6	0.0	43.6	36.0	106	58.0	64.0	8%	8%	8 %

¹Data before - AUG-2018 is previously reported data from the legacy data systems. Data from AUG-2018 onward, is updated data pulled from the new BHA - Forensic Data System and is based on the number of periods individuals waited for competency services in

²Court Orders Signed is the number of court orders signed in the specified month and any additional in-jail stays (i.e., periods of waiting for competency services in jail) starting in the specified month because a class member entered jail from the community while awaiting a court-ordered competency service.

⁵"Days from order signature to" represents the number of days from the beginning of a period of waiting in jail for competency services to the specified timeframe (i.e., hospital receipt of order, hospital receipt of discovery, end of reporting month of incomplete referrals, and completion (or the end of a period of waiting in jail for competency services)).

4 Court Orders Completed is the number of cases completed in the month specified. Cases are completed if the client is admitted for services, the order is withdrawn or dismissed, or the client is no longer waiting for services in jail. Counts prior to AUG-18 are taken from previously reported classmember populations provided with monthly court report submissions. Counts since AUG-18 are from data recorded in the BHA Forensic Data System.

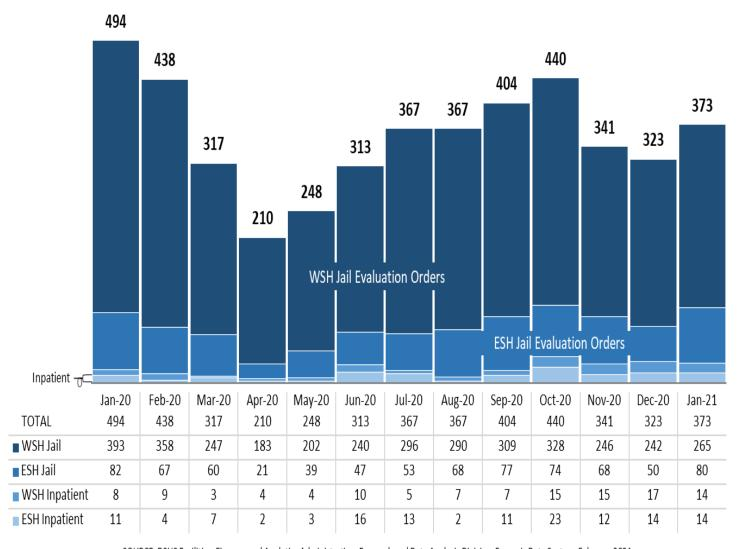
Srom AUG-2018 onward, the following data elements exclude periods of waiting for competency services in jail that have not yet ended: completion and the percent completed variables. Once the waiting period has ended, those cases will be included in the waittime and percents.

⁶From April 2015 April 2017, the inpatient evaluation and restoration compliance deadline was within 7 days from court order signature date. As of May 2017, DSHS compliance data are calculated and summarized in this table based on the modified deadline for inpatient competency evaluation and restoration services outlined in the order DSHS received on 4/26/2017 adopting the Mediated Settlement Agreement, Dkt. # 389, stating: "DSHS shall complete inpatient competency evaluation and restorations within the shorter of either a) 7 days from receipt of order or b) 14 days from signature of order". To comply with the new requirements, this report captures two additional sets of compliance information beginning in May, 2017. The first is percentage of orders completed within 7 days from receipt of order (if the order was received within 0 and 7 days from order signature date) (or 7 days from the beginning or notification of a period of waiting in jail). The second is percentage of all orders completed within either of the two compliance deadlines: 7 days from receipt of order (if the order was received within 0 and 7 days from order signature date) (or 7 days from the beginning or notification of a period of waiting in jail) or 14 days from order signature date (if the order was received after 7 days from order signature date).

CLASS MEMBER STATUS DATA GRAPHS

The following figures, Figures 1-6, present "first look" January data. The data are subject to change as they mature over a longer time horizon.

Figure 1. Signed Evaluation Orders for Trueblood Class Members

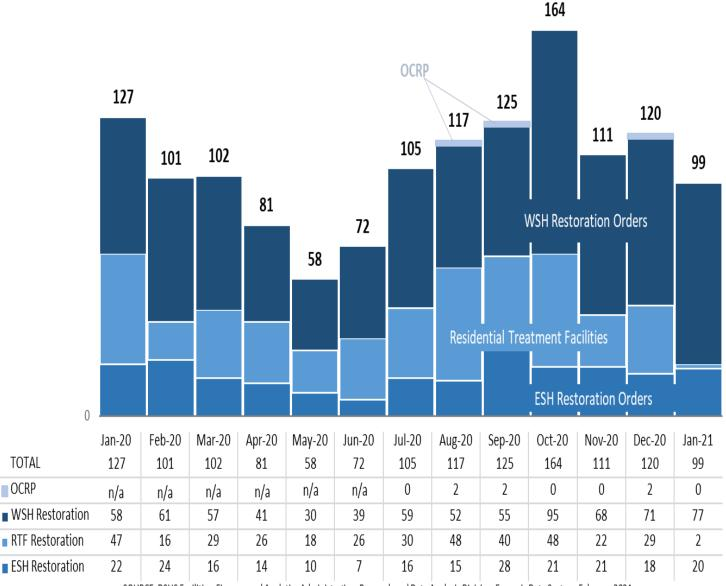


SOURCE: DSHS Facilities, Finance, and Analytics Administration, Research and Data Analysis Division, Forensic Data System, February 2021.

On July 1, 2020, OCRP services debuted in two of the three Phase 1 regions of the Trueblood settlement, and on September 1, 2020, services debuted in the Southwest region. This month's report covers events from January 1 – January 31 and earlier. Figures 2, 5, and 6 on the following pages represent the visual presentation of OCRP data in this month's report.

As with any new program or process, it often takes some time to ensure all internal and external parties are functioning correctly within the new environment. As processes have been utilized in real world conditions, the courts, OCR providers, and our agencies have provided education and outreach where needed as well as adjusted processes to reflect lessons learned and actual operational experiences.

Figure 2. Signed Restoration Orders for Trueblood Class Members



SOURCE: DSHS Facilities, Finance, and Analytics Administration, Research and Data Analysis Division, Forensic Data System, February 2021.

Figure 3. Median Days from Court Order Signature to Completed Evaluation

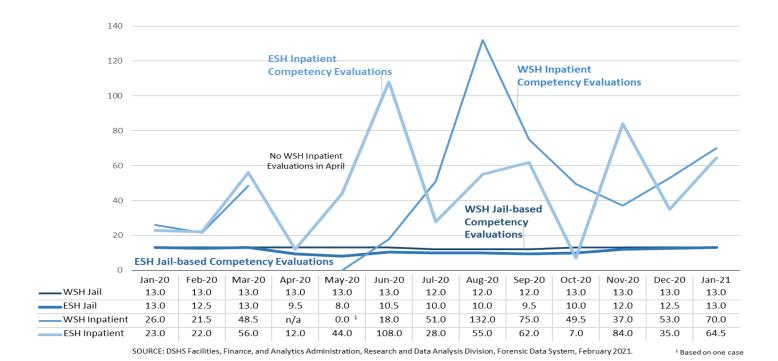


Figure 4. Average Days from Court Order Signature to Completed Evaluation

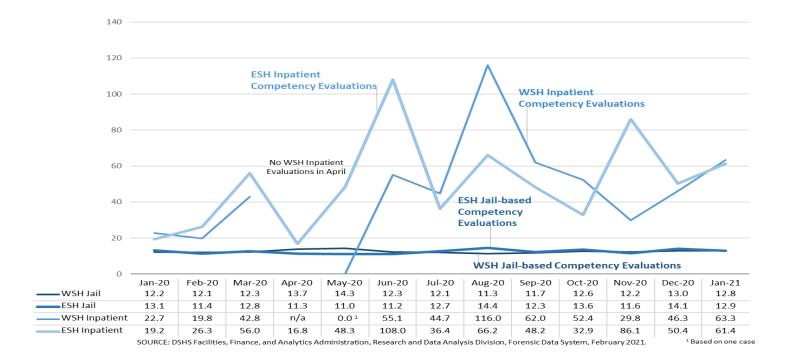


Figure 5. Median Days from Court Order Signature to Completed Restoration

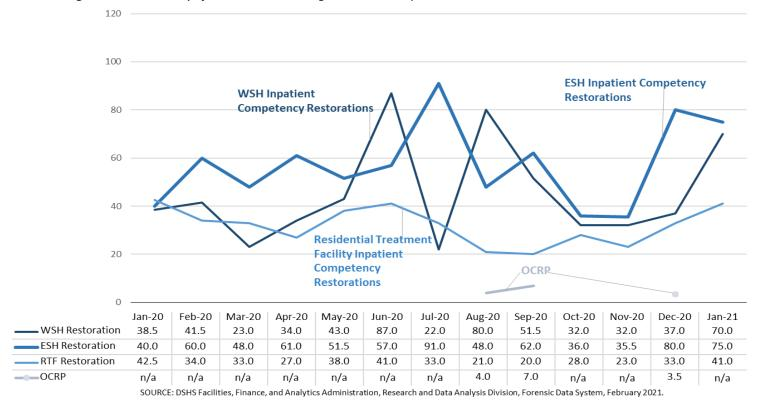
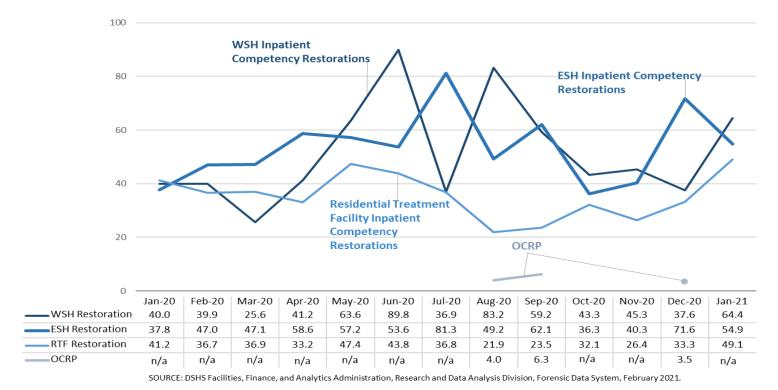


Figure 6. Average Days from Court Order Signature to Completed Restoration



TABLES 11-14: SUMMARY OF JAIL EVALUATIONS, IN-PATIENT EVALUATIONS, AND RESTORATIONS BY MONTH SINCE FEBRUARY 2016

The data presented in this section, from Tables 11-14 (percent days or less), are based on the month that the Court Order was signed and will therefore be different from the data shown previously in Tables 2-10, which are based on the month the order packet was completed. January numbers are first look, and percentages may change as many cases (those with orders at the end of the month) will close within the seven or fourteen day window. A rolling thirteen months is displayed in Tables 11-14.

Table 11. Total Completed Jail Evaluation Orders by Month Court Order Signed

BY START MONTH

TABLE 11. TOTAL COMPLETED JAIL EVALUATION ORDERS BY MONTH COURT ORDER SIGNED¹

MONTH	Court Orders Signed ²	14 DAYS OR LESS FROM ORDER SIGNATURE DATE ³	PERCENT 14 DAYS OR LESS FROM ORDER SIGNATURE DATE ³	ORDERS COMPLETED WITHIN 14 DAYS FROM RECEIPT OF ORDER ^{3,4}	PERCENT COMPLETED WITHIN 14 DAYS FROM RECEIPT OF ORDER ^{3,4}	ORDERS COMPLETED WITHIN 14 DAYS FROM RECEIPT OF ORDER OR WITHIN 21 DAYS FROM ORDER SIGNATURE DATE ^{3,4}	PERCENT COMPLETED WITHIN 14 DAYS FROM RECEIPT OF ORDER OR WITHIN 21 DAYS FROM ORDER SIGNATURE DATE ^{3,4}
Jan-20	475	378	80 %	400	84 %	414	87 %
Feb-20	425	323	76 %	343	81 %	355	84 %
Mar-20	307	232	76 %	244	79 %	250	81 %
Apr-20	204	128	63 %	138	68 %	140	69 %
May-20	241	187	78 %	194	80 %	199	83 %
Jun-20	287	225	78 %	232	81 %	239	83 %
Jul-20	349	290	83 %	296	85 %	312	89 %
Aug-20	358	292	82 %	303	85 %	312	87 %
Sep-20	386	308	80 %	320	83 %	337	87 %
Oct-20	402	324	81 %	337	84 %	349	87 %
Nov-20	314	224	71 %	247	79 %	255	81 %
Dec-20	292	219	75 %	234	80 %	243	83 %
Jan-21	345	199	58 %	209	61 %	212	61 %

¹Data before - AUG-2018 is previously reported data from the legacy data systems. Data from AUG-2018 onward, is updated data pulled from the new BHA - Forensic Data System and is based on the number of periods individuals waited for competency services in jail.

²Court Orders Signed is the number of court orders signed in the specified month and any additional in-jail stays (i.e., periods of waiting for competency services in jail) starting in the specified month because a class member entered jail from the community while awaiting a court-ordered competency service.

³From AUG-2018 onward, the following data elements exclude periods of waiting for competency services in jail that have not yet ended: orders completed and percent completed variables. Once the waiting period has ended, those cases will be included in the wait-time and percents.

⁴From April 2015 to June 2016, the in-jail evaluation compliance deadline was within 7 days from court order signature date, and from July 2016 to April 2017, the in-jail evaluation compliance deadline was within 14 days from court order signature date. As of May 2017, DSHS compliance data are calculated and summarized in this table based on the modified deadline for in-jail competency evaluations outlined in the order DSHS received on 4/26/2017 adopting the Mediated Settlement Agreement, Dkt. # 389, stating: "DSHS shall complete in-jail competency evaluations within the shorter of either a) 14 days from receipt of order or b) 21 days from signature of order". To comply with the new requirements, this report captures two additional sets of compliance information beginning in May, 2017. The first is percentage of orders completed within 14 days from receipt of order (if the order was received within 0 and 7 days from order signature date) (or 14 days from the beginning or notification of a period of waiting in jail). The second is percentage of all orders completed within either of the two compliance deadlines: 14 days from receipt of order (if the order was received within 0 and 7 days from order signature date) (or 14 days from the beginning or notification of a period of waiting in jail) or 21 days from order signature date (if the order was received after 7 days from order signature date). In addition, starting in August 2018, the in-jail evaluation compliance calculations are adjusted based on Good Cause Extensions granted by the court.

Table 12. Total Completed Inpatient Evaluation Orders by Month Court Order Signed

TABLE 12. TOTAL COMPLETED INPATIENT EVALUATION ORDERS BY MONTH COURT ORDER SIGNED 1,2

MONTH	Court Orders Signed ¹	7 DAYS OR LESS FROM ORDER SIGNATURE DATE	PERCENT 7 DAYS OR LESS FROM ORDER SIGNATURE DATE	ORDERS COMPLETED WITHIN 7 DAYS FROM RECEIPT OF ORDER ^{1,2}	PERCENT COMPLETED WITHIN 7 DAYS FROM RECEIPT OF ORDER ^{1,2}	ORDERS COMPLETED WITHIN 7 DAYS FROM RECEIPT OF ORDER OR WITHIN 14 DAYS FROM ORDER SIGNATURE DATE ^{1,2}	PERCENT COMPLETED WITHIN 7 DAYS FROM RECEIPT OF ORDER OR WITHIN 14 DAYS FROM ORDER SIGNATURE DATE ^{1,2}
Jan-20	19	3	16 %	3	16 %	3	16 %
Feb-20	13	1	8 %	1	8 %	2	15 %
Mar-20	10	1	10 %	1	10 %	1	10 %
Apr-20	6	1	17 %	1	17 %	1	17 %
May-20	7	1	14 %	1	14 %	1	14 %
Jun-20	26	0	0 %	0	0 %	1	4 %
Jul-20	18	1	6 %	1	6 %	1	6 %
Aug-20	9	0	0 %	0	0 %	0	0 %
Sep-20	18	2	11 %	2	11 %	3	17 %
Oct-20	38	4	11 %	5	13 %	9	24 %
Nov-20	27	1	4 %	1	4 %	1	4 %
Dec-20	31	0	0 %	0	0 %	1	3 %
Jan-21	28	0	0 %	0	0 %	0	0 %

¹Data before - AUG-2018 is previously reported data from the legacy data systems. Data from AUG-2018 onward, is updated data pulled from the new BHA - Forensic Data System and is based on the number of periods individuals waited for competency services in jail.

²Court Orders Signed is the number of court orders signed in the specified month and any additional in-jail stays (i.e., periods of waiting for competency services in jail) starting in the specified month because a class member entered jail from the community while awaiting a court-ordered competency service.

³From AUG-2018 onward, the following data elements exclude periods of waiting for competency services in jail that have not yet ended: orders completed and percent completed variables. Once the waiting period has ended, those cases will be included in the wait-time and percents.

⁴From April 2015 April 2017, the inpatient evaluation and restoration compliance deadline was within 7 days from court order signature date. As of May 2017, DSHS compliance data are calculated and summarized in this table based on the modified deadline for inpatient competency evaluation and restoration services outlined in the order DSHS received on 4/26/2017 adopting the Mediated Settlement Agreement, Dkt. # 389, stating: "DSHS shall complete inpatient competency evaluation and restorations within the shorter of either a) 7 days from receipt of order or b) 14 days from signature of order". To comply with the new requirements, this report captures two additional sets of compliance information beginning in May, 2017. The first is percentage of orders completed within 7 days from receipt of order (if the order was received within 0 and 7 days from order signature date) (or 7 days from the beginning or notification of a period of waiting in jail). The second is percentage of all orders completed within 0 and 7 days from order signature date) (or 7 days from order signature date) (or 7 days from order signature date).

Table 13. Total Completed Restoration Orders by Month Court Order Signed

	TABLE 13.	TOTAL COMPLETE	D RESTORATION	ORDERS BY MON	TH COURT ORDE	R SIGNED ^{1,2}	
MONTH	Court Orders Signed ¹	7 DAYS OR LESS FROM ORDER SIGNATURE DATE	PERCENT 7 DAYS OR LESS FROM ORDER SIGNATURE DATE	ORDERS COMPLETED WITHIN 7 DAYS FROM RECEIPT OF ORDER ^{1,2}	PERCENT COMPLETED WITHIN 7 DAYS FROM RECEIPT OF ORDER ^{1,2}	ORDERS COMPLETED WITHIN 7 DAYS FROM RECEIPT OF ORDER OR WITHIN 14 DAYS FROM ORDER SIGNATURE DATE ^{1,2}	PERCENT COMPLETED WITHIN 7 DAYS FROM RECEIPT OF ORDER OR WITHIN 14 DAYS FROM ORDER SIGNATURE DATE ^{1,2}
Jan-20	127	12	9 %	13	10 %	13	10 %
Feb-20	101	11	11 %	12	12 %	12	12 %
Mar-20	102	8	8 %	9	9 %	10	10 %
Apr-20	81	8	10 %	9	11 %	9	11 %
May-20	58	1	2 %	1	2 %	1	2 %
Jun-20	72	2	3 %	2	3 %	2	3 %
Jul-20	105	6	6 %	6	6 %	11	10 %
Aug-20	115	6	5 %	6	5 %	6	5 %
Sep-20	123	13	11 %	13	11 %	14	11 %
Oct-20	164	11	7 %	11	7 %	12	7 %
Nov-20	111	13	12 %	11	10 %	13	12 %

¹Data before - AUG-2018 is previously reported data from the legacy data systems. Data from AUG-2018 onward, is updated data pulled from the new BHA - Forensic Data System and is based on the number of periods individuals waited for competency services in jail.

14

9

12 %

9 %

14

12 %

10 %

9 %

On July 1, 2020, OCRP services debuted in two of the three Phase 1 regions of the Trueblood settlement, and on September 1, 2020, services debuted in the Southwest region. This month's report covers events from January 1 – January 31 and earlier. Table 14. below is one of two OCRP data tables available in this monthly report.

Dec-20

118

12

²Court Orders Signed is the number of court orders signed in the specified month and any additional in-jail stays (i.e., periods of waiting for competency services in jail) starting in the specified month because a class member entered jail from the community while awaiting a court-ordered competency service.

³From AUG-2018 onward, the following data elements exclude periods of waiting for competency services in jail that have not yet ended: orders completed and percent completed variables. Once the waiting period has ended, those cases will be included in the wait-time and percents.

⁴From April 2015 April 2017, the inpatient evaluation and restoration compliance deadline was within 7 days from court order signature date. As of May 2017, DSHS compliance data are calculated and summarized in this table based on the modified deadline for inpatient competency evaluation and restoration services outlined in the order DSHS received on 4/26/2017 adopting the Mediated Settlement Agreement, Dkt. # 389, stating: "DSHS shall complete inpatient competency evaluation and restorations within the shorter of either a) 7 days from receipt of order or b) 14 days from signature of order". To comply with the new requirements, this report captures two additional sets of compliance information beginning in May, 2017. The first is percentage of orders completed within 7 days from receipt of order (if the order was received within 0 and 7 days from order signature date) (or 7 days from the beginning or notification of a period of waiting in jail). The second is percentage of all orders completed within either of the two compliance deadlines: 7 days from receipt of order (if the order was received within 0 and 7 days from order signature date) (or 7 days from order signature date).

As with any new program or process, it often takes some time to ensure all internal and external parties are functioning correctly within the new environment. As processes have been utilized in real world conditions, the courts, OCR providers, and our agencies have provided education and outreach where needed as well as adjusted processes to reflect lessons learned and actual operational experiences.

Table 14. OCRP Completed Restoration Orders by Month Court Order Signed

TABLE 14. OUTPATIENT COMPETENCY RESTORATION PROGRAM COMPLETED RESTORATION ORDERS BY MONTH COURT ORDER SIGNFD¹

MONTH	Court Orders Signed ¹	7 DAYS OR LESS FROM ORDER SIGNATURE DATE	PERCENT 7 DAYS OR LESS FROM ORDER SIGNATURE DATE	ORDERS COMPLETED WITHIN 7 DAYS FROM RECEIPT OF ORDER ^{1,2}	PERCENT COMPLETED WITHIN 7 DAYS FROM RECEIPT OF ORDER 1,2	ORDERS COMPLETED WITHIN 7 DAYS FROM RECEIPT OF ORDER OR WITHIN 14 DAYS FROM ORDER SIGNATURE DATE ^{1,2}	PERCENT COMPLETED WITHIN 7 DAYS FROM RECEIPT OF ORDER OR WITHIN 14 DAYS FROM ORDER SIGNATURE DATE ^{1,2}
Jul-20	0	0	n/a	0	n/a	0	n/a
Aug-20	2	2	100 %	2	100 %	2	100 %
Sep-20	2	2	100 %	2	100 %	2	100 %
Oct-20	0	0	n/a	0	n/a	0	n/a
Nov-20	0	0	n/a	0	n/a	0	n/a
Dec-20	2	2	100 %	2	100 %	2	100 %
Jan-21	0	0	n/a	0	n/a	0	n/a

The OCRP was implemented July 1, 2020. The data are pulled from the BHA Forensic Data System and Navigator Case Management System and based on the number of periods individuals waited for competency services in jail.

²Court Orders Signed is the number of court orders signed in the specified month and any additional in-jail stays (i.e., periods of waiting for competency services in jail) starting in the specified month because a class member entered jail from the community while awaiting a court-ordered competency service.

³The following data elements exclude periods of waiting for competency services in jail that have not yet ended: orders completed and percent completed variables. Once the waiting period has ended, those cases will be included in the wait-time and percents.

⁴According to the Settlement Agreement, "For criminal defendants waiting in jail, an offer of admission to the community outpatient restoration services program will occur within the constitutional timelines for restoration as outlined by the Federal Court." Therefore, this table captures the 3 compliance deadlines captured for inpatient competency restoration: 1) number and percent completed within 7 days from court order signature date (as stipulated from April 2015 to April 2017) and 2) number and percent of orders completed within 7 days from receipt of order (if the order was received within 0 and 7 days from order signature date) (or 7 days from the beginning or notification of a period of waiting in jail) and 3) the number and percent of all orders completed within either of two compliance deadlines: 7 days from receipt of order (if the order was received within 0 and 7 days from order signature date) (or 7 days from the beginning or notification of a period of waiting in jail) or 14 days from order signature date (if the order was received after 7 days from order signature date) (from May 2017 onward as outlined in the order DSHS received on 4/26/2017 adopting the Mediated Settlement Agreement, Dkt. # 389).

RESOURCES REQUIRED TO PROVIDE TIMELY COMPETENCY SERVICES

The state's 2017-19 operating budget appropriated \$51 million for implementation of efforts to improve timeliness of competency restoration services pursuant to Chapter 5, Laws of 2015 (SSB 5889). The budget funded an additional 30-bed forensic ward in Fiscal Year (FY) 2019, by converting one 30-bed civil ward. The Forensic ward re-opened in May 2018.

On January 25, 2018, Judge Pechman approved contempt fine funds to remodel Building 27. This resulted in the 30-bed FSCRP opening on WSH's campus in August 2019. The state's FY'19 supplemental operating budget provided the funding to operate FSCRP.

The FY 2018 supplemental capital budget included \$6.5 million to renovate ESH's 1N3 and 3N3 wards to provide another 50 forensic beds at ESH. It also included \$10.5 million in the 2017-19 biennium and proposed \$9.6 million in the 2019-21 biennium for predesign, design, and renovation of WSH Building 29 to support closure and renovation of 60 civil beds into 42 additional forensic beds. Eventually 40 beds were built due to the necessity of including seclusion rooms in the wards.

DSHS, the HCA and the Washington State Criminal Justice Training Commission (CJTC) received the funding below that will benefit implementation of the contempt settlement agreement approved in the Trueblood et al. v. DSHS lawsuit. Phase 1 of the settlement's phased agreement covers Pierce, Southwest, and the Spokane regions. This agreement outlines five key areas of investment: competency evaluations, competency restoration, crisis diversion and supports, education and training, and workforce development (all funding below is for the 2019-2021 biennium unless otherwise noted).

- 1. Administration: \$2.5 million for staff at DSHS and HCA to administer the contempt settlement agreement;
- 2. Competency evaluation: \$5 million for 18 competency evaluators at DSHS (13 in FY'20 and 5 in FY'21);
- 3. Competency restoration: \$1.89 million to HCA for OCRP; programs are active in the three Phase 1 regions;
- 4. Crisis services: \$10.23 million to HCA for expanded triage, stabilization, and mobile diversion services;
- 5. Diversion support: \$11 million to HCA to divert individuals with behavioral health issues from the criminal court system for misdemeanor crimes; funding for crisis triage, OCR services, and housing supports;
- 6. Engagement and Outreach: \$4.7 million to HCA for services identified to clients through comprehensive predictive data modeling; allows supportive FPATH outreach teams to connect high utilizers to services;
- 7. Housing supports: \$6.4 million to HCA's FHARPS teams for housing services and transitional housing vouchers for referrals from OCRP, FPATH, other Trueblood services, and transitioning from crisis services.

- 8. Technical assistance to jails & workforce development: \$1.28 million to DSHS for staff to provide technical assistance and training to jails, and to provide dedicated support to workforce development activities;
- 9. \$2.2 million to DSHS to fund nine forensic navigators, a new position/program established in the settlement agreement. Navigators' work began in the Phase 1 regions on July 1, 2020;
- 10. \$400,000 and one position to HCA to develop an enhanced continuing education curriculum for certified peer counselors covering the criminal court system; focuses on curriculum development, training materials, and training costs;
- 11. \$899,000 for the CJTC to provide crisis intervention training to law enforcement agencies; \$4 million to CJTC to fund the Washington Association of Sheriffs & Police Chiefs co-responders.

2021-2023 BIENNIAL BUDGET PROCESS FOR TRUEBLOOD AGREED SETTLEMENT

The COVID-19 pandemic emerged in Washington state in February 2020 and resulted in quarantines and economic closures to mitigate the virus, which also decreased state revenue such that the Office of Financial Management (OFM) mandated that Governor led executive agencies propose and enact 15 percent budget reductions as soon as possible. Generally, budget cuts impacting Trueblood-related programs were limited to temporary staff furloughs.

Trueblood partner agencies have submitted their 2021-2023 biennium budget requests to OFM for evaluation and potential inclusion in the Governor's biennial budget proposal to the legislature that will be released in mid-December. Enacted maintenance funding for current programs and potential funding for new requests may become available to this monthly report as soon as May 2021.

NEED PROJECTIONS AND BED CAPACITY

In June 2017, Judge Pechman directed the Court Monitor to have a competency services bed need study conducted to illustrate patient demand and bed need, to ultimately determine the feasibility, timeframe, compliance with court orders, and to measure the impact of community-based competency evaluation on the demand for inpatient competency evaluation and restoration beds. The TriWest Group was selected as the contractor to complete this work. The Court Monitor provided DSHS the draft report on October 3, 2018. DSHS received the finalized report via webinar on December 10, 2018.

TRUEBLOOD KEY ACCOMPLISHMENTS – JANUARY 2020

Talent Acquisition program staff Business Managers continue to support hiring needs associated with FSCRP.

RECRUITING

The recruiting numbers presented below are from January.

Applicants presented to Eastern State Hospital for consideration are indicated below:

- Mental Health Technicians 33 presented
- Psychiatric Security Attendant 14 presented
- LPN's 11 presented
- Psychologist 4 presented
- RN's 20 presented
- Psychiatric Security Nurse 9 presented
- Psychiatrist 2 presented
- Psychology Associate 6 presented
- Institutional Counselor 23 presented

Applicants presented to Western State Hospital for consideration are indicated below:

- RN's 31 presented
- LPN's 9 presented
- Mental Health Technician 93 presented
- Psychiatric Social Worker 17 presented
- Psychiatric Security Attendant 74 presented
- Psychiatric Security Nurse 2 presented
- Institution Counselors 12 presented
- Psychologist 4 presented

Applicants presented to FSCRP for consideration are indicated below:

RN's – 7 presented

Applicants presented for statewide consideration are indicated below:

Psychologist (Forensic Evaluators) – 2 presented

RESIDENTIAL TREATMENT FACILITIES (RTF's) DATA

This section presents monthly data for the current month and the trailing year (13-months), with a year-over-year average comparison. All three RTF's: Yakima, Maple Lane, and FSCRP are presented in their own table, Tables 15-17 in this section of the report.

Table 15. Monthly RTF Data for Yakima

Data Elements	Jan-20	Feb-20	Mar-20	Apr-20	May-20	Jun-20	Jul-20	Aug-20	Sep-20	Oct-20	Nov-20	Dec-20	2019 Avg	Jan-21	2021 Avg
Census (last day of month)	21	23	23	20	19	20	19	18	20	20	20	19	20.17	14	14.00
Total patients admitted	12	10	10	6	5	8	8	7	7	9	4	6	7.67	3	3.00
Completed and found competent (1st Restoration) *	5	5	6	8	4	3	4	5	2	7	2	2	4.42	3	3.00
Not likely restorable (transported back to jail)	2	2	0	0	0	2	1	0	1	0	0	1	0.75	2	2.00
Court Order lapsed (Transported back to Jail) **	2	0	2	0	0	1	0	1	0	0	0	0	0.50	0	0.00
Felony patients completed and found not likely restorable (1st Restoration)	0	0	0	0	0	0	0	0	0	0	0	2	0.17	0	0.00
Misdemeanor patients not restored (no further treatment by law)	0	0	0	0	0	0	0	0	0	0	0	0	0.00	0	0.00
Total transferred to State Hospital	4	1	3	1	2	1	3	2	2	1	2	2	2.00	3	3.00
For physical aggression	1	1	0	0	0	0	1	1	0	1	0	1	0.50	0	0.00
For sexually inappropriate behavior	0	0	0	0	0	0	0	0	0	0	0	0	0.00	0	0.00
For medical reasons	1	0	2	0	0	0	1	0	0	0	1	0	0.42	2	2.00
Due to court ordered treatment at SH	0	0	0	1	2	1	1	1	1	0	1	1	0.75	1	1.00
Other ***	2	0	1	0	0	0	1	0	1	0	0	0	0.42	0	0.00
Total patients eloped	0	0	0	0	0	0	0	1	0	0	0	0	0.08	0	0.00
Total recommended for early evaluation	1	3	5	3	2	2	2	2	1	3	0	0	2.00	1	1.00
Total recommended for 2nd 90-day order	1	3	3	5	4	3	3	3	2	5	3	5	3.33	1	1.00
Total recommended for 3rd 90-day order	1	0	0	0	0	0	0	0	0	0	0	0	0.08	0	0.00

^{*} Discharge was for a resident opined competent in jail and YCRC was not notified until after transporting him. Transport was scheduled the next day for pick up.

^{**} Patient was transported back to jail for Sell hearing. Case was dismissed and defendant was released.

^{***} Transfer to MLCRP for interpreter services YCRC was unable to provide.

Table 16. Monthly RTF Data for Maple Lane

Data Elements	Jan-20	Feb-20	Mar-20	Apr-20	May-20	Jun-20	Jul-20	Aug-20	Sep-20	Oct-20	Nov-20	Dec-20	2020 Avg	Jan-21	2021 Avg
Census (last day of month)	28	28	22	22	19	14	20	18	22	22	25	23	21.92	25	25.00
Total patients admitted	17	11	12	7	9	4	16	8	16	12	8	11	10.92	13	13.00
Completed and found competent (1st Restoration)	8	6	8	4	7	6	5	6	5	6	2	11	6.17	3	3.00
Not likely restorable (transported back to jail)	0	3	2	0	1	1	0	0	1	0	1	1	0.83	0	0.00
Court Order lapsed (Transported back to Jail)	0	0	0	0	0	0	0	0	0	1	0	0	0.08	0	0.00
Felony patients completed and found not likely restorable (1st Restoration)	0	1	0	0	0	1	0	0	0	0	0	0	0.17	0	0.00
Misdemeanor patients not restored (no further treatment by law)	0	0	1	1	0	1	0	2	4	0	1	1	0.92	0	0.00
Total transferred to State Hospital	2	0	0	0	1	0	0	1	1	1	0	0	0.50	3	3.00
For physical aggression	1	0	0	0	0	0	0	1	0	1	0	0	0.25	3	3.00
For sexually inappropriate behavior	0	0	0	0	0	0	0	0	0	0	0	0	0.00	0	0.00
For medical reasons	1	0	0	0	0	0	0	0	1	0	0	0	0.17	0	0.00
Due to court ordered treatment at SH	0	0	0	0	0	0	0	0	0	0	0	0	0.00	0	0.00
Other	0	0	0	0	1	0	0	0	0	0	0	0	0.08	0	0.00
Total patients eloped	0	0	0	0	0	0	0	0	0	0	0	0	0.00	0	0.00
Total recommended for early evaluation	2	4	4	2	0	2	0	0	2	2	0	4	1.83	2	2.00
Total recommended for 2nd 90-day order	1	6	1	3	1	2	0	4	0	3	4	3	2.33	4	4.00
Total recommended for 3rd 90-day order	0	0	0	0	0	0	0	0	0	0	0	0	0.00	0	0.00

Table 17. Monthly RTF Data for Fort Steilacoom

Data Elements	Jan-20	Feb-20	Mar-20	Apr-20	May-20	Jun-20	Jul-20	Aug-20	Sep-20	Oct-20	Nov-20	Dec-20	2020 Avg	Jan-21	2021 Avg
Census (last day of month)	25	21	15	19	21	19	19	18	20	25	25	20	20.58	22	22.00
Total patients admitted	14	8	4	7	5	6	7	9	10	11	5	4	7.50	11	11.00
Completed and found competent (1st Restoration)	8	5	2	4	2	6	3	2	2	2	1	3	3.33	1	1.00
Not likely restorable (transported back to jail)	0	2	1	0	0	0	0	0	1	2	1	1	0.67	1	1.00
Court Order lapsed (Transported back to Jail)	0	0	0	0	0	0	0	1	1	0	0	0	0.17	0	0.00
Felony patients completed and found not likely restorable (1st Restoration)	3	2	1	0	0	0	1	1	0	2	1	1	1.00	1	1.00
Misdemeanor patients not restored (no further treatment by law)	0	0	0	0	0	0	1	0	2	0	1	0	0.33	1	1.00
Total transferred to State Hospital	0	4	5	0	1	3	1	1	2	0	2	4	1.92	3	3.00
For physical aggression	0	3	2	0	1	3	1	1	0	0	0	1	1.00	1	1.00
For sexually inappropriate behavior	0	0	0	0	0	0	0	0	0	0	0	0	0.00	0	0.00
For medical reasons	0	0	1	0	0	0	0	0	0	0	0	0	0.08	0	0.00
Due to court ordered treatment at SH	0	0	0	0	0	0	0	0	1	0	2	3	0.50	1	1.00
Other	0	0	2	0	0	0	0	0	1	0	0	0	0.25	0	0.00
Total patients eloped	0	0	0	0	0	0	0	1	1	0	0	0	0.17	0	0.00
Total recommended for early evaluation	0	0	0	0	0	0	1	0	0	1	0	1	0.25	0	0.00
Total recommended for 2nd 90-day order	2	3	1	2	2	3	2	1	1	2	6	2	2.25	4	4.00
Total recommended for 3rd 90-day order	0	0	0	0	2	0	1	0	0	0	0	0	0.25	0	0.00

TRUEBLOOD IMPLEMENTATION STEPS TAKEN AND PLANNED – JANUARY 2021

The table below shows implementation steps taken and planned and is updated for the current reporting period.

Table 18. Trueblood Implementation Steps

Task	Key Milestones	Status / End Dates	Anticipated Outcome & Assumptions	Results Achieved & Barriers to Completion			
Court Appointed Monitor Coordination							
Monthly reports	Released January report.	Complete	 Maintain compliance with the Court. Use data to review and improve the provision of forensic services. 	Release of January report to stakeholders completed.			
Legislative Coordination							
Implement Engrossed Substitute Senate Bill 6656: Funding applications.	Apply for funding from the Office of Financial Management from the Governor's Behavioral Health Innovation Fund relating to the state hospitals' forensic systems.	Complete	• Section 5(2) required OFM to contract with an external consultant to examine the current configuration and financing of the state hospital system and make recommendations on a number of different areas, including identification of the potential costs, benefits, and impacts associated with dividing one or both of the state hospitals into discrete hospitals to serve civil and forensic patients in separate facilities. The	The Select Committee for Quality Improvement in State Hospitals met on October 30, 2017 and on December 15, 2017. During the December 15, 2017 meeting, the Department presented material on the three prosecutorial diversion programs funded in FY '18. Additionally, the Court Monitor provided an overview and update on the eight programs that received Trueblood fine money for diversion services. In 2018, during the months of January, February, March, May, June, August, September, November, and December, no hearings were scheduled. Meetings were held on the following dates: April 18, July 24, and October 18, 2018. In 2019, the first meeting of the year was held on January 7, 2019 with an agenda (and other meeting materials) found here:			

Task	Key Milestones	Status / End Dates	Anticipated Outcome & Assumptions	Results Achieved & Barriers to Completion
			consultant's report was	https://www.governor.wa.gov/issues/issues/health-
			due to the Governor and	care-human-services/select-committee-quality-
			Legislature by Oct. 1,	<u>improvement-state-hospitals</u>
			2016.	
				The committee sunset on July 1, 2019.
			Section 5(3) required	
			DSHS to contract for the	The Behavioral Health Recovery System
			services of an academic or	Transformation (BHRST) committee was convened
			independent state	after July 1, 2019, likely conducting similar work as the
			hospital psychiatric clinical	Select Committee. No meetings were scheduled in the
			care model consultant to	months of July or August. The committee first met on
			examine the clinical role	September 26, 2019. A second meeting was held on
			of staffing at the state	November 12, 2019.
			hospitals. The	
			consultant's report was	No meeting was scheduled in December 2019 or
			due to the Governor and	January 2020 with the Legislative session beginning on
			Legislature by Oct. 1,	January 13, 2020. Additionally, no meetings were
			2016.	scheduled for February through August. A meeting of
				the BHRST committee occurred on September 25, 2020
			Section 6 created the	and a follow-up meeting scheduled on October 23,
			Governor's Behavioral	2020. The agenda and other meeting materials can be
			Health Innovation Fund in	found here for the October 23 rd meeting:
			the state treasury. Only the director of financial	https://app.leg.wa.gov/committeeschedules/Home/
				Documents/28006?//29870/01-01-2020/11-15-
			management or designee	2020/Agenda///Bill/
			may authorize	2020/ Agenua/// Dill/
			expenditures from that Fund, which are provided	A meeting was not scheduled for November or
			solely to improve quality	December 2020. Additionally, with the legislative
			of care, patient outcomes,	session beginning in January 2021, no meeting was
			patient and staff safety,	scheduled for the month of January.
			patient and Stan Salety,	scheduled for the month of January.

Task	Key Milestones	Status / End Dates	Anticipated Outcome & Assumptions	Results Achieved & Barriers to Completion
			and the efficiency of operations at the state hospitals.	
Consult with key partners and stakeholders, including out of state agencies, regarding potential legislation, potential certification of forensic evaluators, and other opportunities to enhance quality assurance.	Consult key partners including out of state agencies.	Ongoing	 Expanded pool of forensic evaluators would help improve timeliness. Licensure would provide quality assurance and create professional standards for forensic evaluators. Develop long-term certification of forensic evaluators, consistent with the Trueblood Court Monitor's recommendations on midand long-term performance to implement a forensic certification program to sustain performance. 	Consultation with other states regarding certification of forensic evaluators continues through periodic videoconferences and follow-up contacts with key staff in other states. Information from these sessions will be shared with OFMHS' evaluator supervisor leadership to discuss next steps. A meeting will be scheduled in February 2021.
Labor Coordination	n			
Engage labor leaders and members.	Conduct ongoing bi-monthly meetings with labor leaders.	Ongoing	 Discuss policy, budget and operational changes likely required to comply with the Trueblood requirements. 	DSHS scheduled a demand to bargain on extra-duty pay for the month of October at labor's request. The demand to bargain led to the agreement to form a workgroup to explore wording changes that best fit the work of the forensic evaluators. This workgroup will be meeting in the months of December and

Task	Key Milestones	Status / End Dates	Anticipated Outcome & Assumptions	Results Achieved & Barriers to Completion
			 Obtain staff necessary to safely support operation of additional forensic and civil beds at the state hospitals. 	January to produce recommendations for discussion in February 2021.
			 Obtain necessary psychiatrists and physicians to supplement services proved by employees at WSH to safely support the operation of additional forensic and civil beds. 	
Data Collection and	l Fiscal Modeling			
Monthly report data collection	Identify and obtain needed data.	Complete	 Obtain data for monthly reports and develop standardized reports to inform policy development and implementation. 	Data collection is ongoing. The Forensic Data System (FDS) technical team continues to meet bi-monthly with program (OFMHS) and data (Research and Data Analysis (RDA)). Reporting needs are identified, ran through change control, and implemented as needed. This process is operationalized.
Institute data audit process.	Review data and files of cases with anomalies and identify trends.	Complete	 Ensure completeness and accuracy of wait list data. 	Data validation process is ongoing. IT project team, and RDA analysts, researched data anomalies to determine the cause, impact, and remediation needed.

Task	Key Milestones	Status / End Dates	Anticipated Outcome & Assumptions	Results Achieved & Barriers to Completion
Forensic Data System design/ development	Analyze legacy applications data quality for potential data migration.	Complete	 Integrated forensic system with consistent data entry and tracking of all class members from creation of court order for mental competency evaluation through completion of evaluation and/or restoration. Provided capability for access by evaluators to client status changes, regardless of location, to reduce delays. 	The project team continues to support the FDS, its users, and RDA to streamline the reporting process out of the new system.
			 Provided a single platform for quality reporting, eliminating the variability currently inherent in leveraging legacy applications not meant for this purpose. 	
FDS Post- implementation Processes	Data migration clean-up	In Process	 Some migrated data contained historical elements that needed to be cleaned up in the new system. 	Governance has deferred the load of the data sets from legacy systems. RDA is working on a dataset that might provide a better lookup for evaluators. That dataset will be reviewed when ready.
	Usability	Complete	 The system contains modules that align with roles of forensic activities 	The IT project team has modified search screens to show a more complete snapshot of the court order which has eliminated the barriers resulting from role

Task	Key Milestones	Status / End Dates	Anticipated Outcome & Assumptions	Results Achieved & Barriers to Completion
			and allows for controlled access by those same user roles. This controlled access prevents users from easily seeing activity for a court order that crosses many modules. • Modify search screens to	based access. Roles are still limited in what data may be edited. System now directs users to all court orders for a client, including the client's aliases. The Due In/Due Out Report has been modified to contain the essential fields for the hospital admission coordinators. Additional requirements will be
			reveal all court orders for individual clients. To streamline the admissions process,	gathered to best meet the needs of admission coordinators.
			create refined report for inpatient movement (Due In/Due Out Report).	
	System data issues	Complete	 Improve data integrity (date client status effectively changed, Forensic Evaluation Completion, Due In Date and Due Out Date) 	Client Status History table has been added to the database and user interface, user interface has been updated to capture updated Court Order Due Date for Forensic Evaluation Completion. New Client Identification Number confirmer has been trained, and we are requesting access to additional
			 Resolve missing data (CINs) Built ability to link queues, status start dates and status due dates to changes in client data, 	secondary systems for identifying clients. New structure for capturing client status has been released to users on April 17, 2019.

Task	Key Milestones	Status / End Dates	Anticipated Outcome & Assumptions	Results Achieved & Barriers to Completion
			delay reasons and good cause extensions to changes in client status.	
	RDA reporting issues	Complete	 Ensure RDA is accounting for all/ correct elements when building reports. 	RDA has expertise in the legacy database schemas and the court requirements. The IT project team has expertise in the new FDS schema and will continue to transfer that expertise to RDA.
Human Resources				
Hire OFMHS HQ positions.	Hire and onboard.	Complete	 Provide infrastructure for forensic services system and improve effective and timely provision of competency services. 	All 18 new positions added for Fiscal Year 20-21 have been filled. In November, several interviews were completed and two offers made. One offer was accepted in November with a start date on January 4, 2021. The second offer was accepted with a start date in February. Recruiting continues to fill the remaining vacant evaluator position. The supervisor position for the east side started on November 16, 2020, and the Seattle supervisor position was also filled with a start date of January 1, 2021
Hire additional hospital ward staff.	Conduct targeted hiring events. Pursue contracting	In progress	Obtain required staff of all classes to safely and appropriately operate additional civil and forensic beds and to meet data collection, analysis and reporting needs.	Talent Acquisition recruiting efforts continue. See page 32 for additional details on recruiting.

Task	Key Milestones	Status / End Dates	Anticipated Outcome & Assumptions	Results Achieved & Barriers to Completion			
Competency Evalue	Competency Evaluation						
Build capacity for out-station sites.	Site agreements	N/A	 Increased capacity at out- station sites will reduce wait time for evaluation. 	Most evaluations at outstation sites and all evaluations at RTFs have been conducted by telehealth to reduce COVID-19 exposure risk for all parties. The system			
	Outstation sites operational	Complete		used for the tele-evals is able to accommodate interpreter services and attorney requirements to be present. Data regarding the number of tele-evals is now more accurate due to improvements in FDS.			
Coordinate with forensic mental health system partners.	Regular meetings with county stakeholders	Ongoing	Stakeholder meetings will focus on topics where collaborative work is required to meet the requirements of the Trueblood decision.	Quarterly meetings continue. Recently, an additional monthly meeting with Pierce County was added to address outpatient restoration and forensic navigator processes. The on-going larger stakeholder meeting in Pierce convened its most recent meeting on December 16. The next meeting will be February 17. OFMHS is now partnering with King County's Department of Behavioral Health and Recovery to convene a group to address issues related to Trueblood class members. This group has met monthly since May 2019, with the most recent meeting occurring on December 14, 2020. The next meeting is set for March 8, 2021. Participants include police, behavioral health providers, shelter services, prosecutors, defenders, DRW, DSHS, and more.			
Continue current county-conducted evaluation system until 2018.	Establish quality criteria for evaluation reports.	Ongoing	Obtain data needed from counties in order to meet Court ordered reporting requirements.	The Quality Assurance (QA) program for competency reports began November 1, 2017. Forensic evaluator supervisors utilize a manual of standards for competency evaluations and audit competency evaluation reports generated by their direct reports.			

Task	Key Milestones	Status / End Dates	Anticipated Outcome & Assumptions	Results Achieved & Barriers to Completion
				During Q4 2020, 79.4-percent of forensic evaluators had competency evaluation reports audited by supervisors. A total of 97 competency evaluation reports were reviewed in Q4 2020. Q1 2021 data will be available in April 2021.
Explore and pursue triage system possibilities.	Roll out Phase 2.	In progress	• Establish an efficient evaluation to identify individuals who need Inpatient services due to a serious mental health condition; who clearly do not require inpatient evaluation services; or who are clearly competent due to changes in their condition since the issuance of an order for evaluation (i.e., no longer drug affected).	As of January 31, 2021, OFMHS has received 486 triage referrals from jail staff/defense. Of those referrals, 291 were approved, 133 of the referrals were denied, and 62 of these referrals were withdrawn before placement could be made. On November 2, 2016, OFMHS began calling jails holding in-custody defendants waiting 14 days for a competency evaluation to notify jail staff of the Triage Consultation and Expedited Admissions (TCEA) process. Since tracking began, approximately 2,430 calls have been made including 10 calls to jails in January 2021.
Develop Telehealth video- conferencing systems to assist in the completion of evaluations.	State-wide implementation and utilization of technology.	Ongoing	Establishing this technology in multiple locations around the state (especially in rural areas) will allow OFMHS to conduct more evaluations, thereby helping to meet Court ordered requirements.	The video-conferencing (VC) system began operations in 2018 and is expanding its ongoing operations to include additional partners. OFMHS continues to educate courts and jails on this technology. With the COVID-19 pandemic, video technology is seeing more interest from entities seeking to continue evaluations while maximizing safety of clients and staff. OFMHS has reached out to 45 jails statewide to expand the use of the VC system. Working systems are utilized in the Colville Tribes Corrections Detention Facility and in the following county jails: Benton,

Task	Key Milestones	Status / End Dates	Anticipated Outcome & Assumptions	Results Achieved & Barriers to Completion
				Clallam, Ferry, Franklin, Grant, Island, Okanogan, Klickitat, Kitsap, Snohomish, Spokane, Stevens, Thurston, Wahkiakum, Whatcom, Whitman, and Yakima, and in the following local jails: Aberdeen, Issaquah, Kent, Puyallup, SCORE, and Yakima City jails. More than 1,400 video conferences have been authorized by court order. Fewer than 1.5% of attempts have been rejected by the client's attorney. Less than 1.0% of attempts were rejected by the client. For the last 12 months, video conferences averaged more than 100 evaluations per month. This data is mature through January 2021.
Competency Restor	ration			
SH addition 45 beds	Bed occupancy with forensic patients.	Complete	 Serves overall plan to add beds and expand State Hospital forensic bed capacity to meet Court ordered requirements. 	The Legislature funded this request to operate 45 additional beds in building 27 FSCRP and the South Hall 5 (S5) ward. S5 expanded from 15 beds to 30. S5 reached full patient capacity in fall 2018. FSCRP opened as an RTF on WSH's campus in late August 2019.

Task	Key Milestones	Status / End Dates	Anticipated Outcome & Assumptions	Results Achieved & Barriers to Completion
WSH addition 40 beds	Bed occupancy with forensic patients.	In Progress	Serves overall plan to add beds and expand State Hospital forensic bed capacity to meet Court ordered requirements.	In the 2017-19 budget, the Legislature allotted funding for the conversion of 60 beds from civil to 42 forensic beds on two wards at Western State Hospital per the settlement. The final configuration of the two wards will result in 40 new beds instead of 42, in order to accommodate a seclusion room on each ward. Significant construction delays have been experienced because of contractor and sub-contractor COVID-19 limitations. State of emergencies declarations have been careful to keep WSH included in the essential construction categories, but that has not fully mitigated these disruptions. As a result, the Court granted an extension of time allowing additional time to complete construction and open the new wards to patients. Local Fire Marshall inspection is complete and the certificate of occupancy was issued. Patients are
ESH addition of 50 beds	Bed occupancy with forensic patients.	Complete	Serves overall plan to add beds and expand State Hospital forensic bed capacity to meet Court ordered requirements.	scheduled to arrive in early-to-mid February. The legislature funded additional forensic beds in the 2019-2021 biennial budget. Over \$24 million was allocated to DSHS to renovate two 25-bed forensic competency restoration units at ESH. The ongoing COVID-19 emergency impacted construction activities. The Court granted a time extension, which allowed additional time to complete construction and open the new wards to patients. Ward 1N3 opened on June 1. Ward 3N3 opened on August 3.

Task	Key Milestones	Status / End Dates	Anticipated Outcome & Assumptions	Results Achieved & Barriers to Completion
Provide Restoration Treatment at MLCRP.	Restore patients to competency.	Ongoing	 To meet or exceed the restoration rates at both state hospitals. Hard closure date set for June 30, 2024 unless trigger event occurs. 	The quarterly length of stay data pulled on January 22, 2021 shows that restoration patients on 45-day orders at MLCRP stay longer than patients at the Yakima RTF on 45-day orders. MLCRP's numbers are comparable with WSH and ESH. For 90-day orders, MLCRP has shorter length of stay than both RTF's and Western State Hospital. MLCRP's average this quarter for a 90-day order was 47.6-days. Table 16 on page 34 provides further details.
Provide Restoration Treatment at YCRP.	Restore patients to competency.	Ongoing	 To meet or exceed the restoration rates at both state hospitals. Hard closure date set for December 31, 2021 unless trigger event occurs. 	The January 22, 2021 quarterly length of stay report shows the Yakima program has the shortest Length of Stay for first 45-day orders compared to the other RTF's and the two State Hospitals. The average length of stay is 34.5-days. Until late January, admissions have been on hold at Yakima due to a COVID-19 outbreak. Admissions resumed on January 27. Table 15 on page 33 provides further details.
Provide Restoration Treatment at FSCRP.	Open Building 27.	Complete	 Identify alternate facility capacity to meet Trueblood compliance. Collaborate with Court parties to open the facility. 	DSHS Medical Director, Dr. Waiblinger is serving as interim FSCRP Medical Director. As of February 1, the census was 22. Due to COVID-19, the census will be capped at 25 to allow social distancing in groups and at meals. On October 5, 2020, the new Psychiatric ARNP had completed WSH and OFMHS' NEO training and had started working in the unit. Dr. Waiblinger is mentoring her since this is her first Psychiatric ARNP appointment. The program will be recruiting for a half-time psychiatrist since Dr. Waiblinger is only allotted to work in the program 0.40 FTE.

Task	Key Milestones	Status / End Dates	Anticipated Outcome & Assumptions	Results Achieved & Barriers to Completion
				The half-time psychiatrist recruiting is still in process. The PDF will have to go back through class and comp since it was originally allocated as a full-time position. Currently, the program has a Locums psychiatrist, Dr. Yasuda-Free, filling this role. She is doing the position via telehealth and started February 1, 2021.
	Restore patients to competency.	Ongoing	To meet or exceed the restoration rates at both state hospitals.	The January 22 quarterly length of stay report indicates FSCRP meets the restoration rates of the other RTF's. FSCRP has the longest length of commitment for 90-day felony competency orders averaging 82.7-days. Currently, ESH has a shorter stay for first 90-day orders compared to the RTF's and WSH. Table 17 on page 34 provides further details.
Implementation of OCRPs	Diversion programs are operational.	Complete	Development and implementation of OCRP in the Pierce, Spokane, and Southwest regions.	The legislature funded OCRP as part of the 2019-2021 biennial budget. HCA procured contracts with Phase 1 region community behavioral health providers to implement OCRP. The awarded contractors are Frontier Behavioral Health (Spokane Region), Greater Lakes Mental Health (Pierce Region), and Lifeline Connections (Southwest Region). A multi-agency staff workgroup convened in August 2019 to develop a community-based program model for OCRP, procurement language, community outreach and regional workgroup presentations, and procedural and policy language. The workgroup also developed policy language regarding (1) removal from OCRP to an inpatient level of care; (2) transportation agreements;

Task	Key Milestones	Status / End Dates	Anticipated Outcome & Assumptions	Results Achieved & Barriers to Completion
				(3) clinical appropriateness determinations; (4) and proposed WAC language to govern the program. This workgroup is ongoing.
				HCA and DSHS continuously provide outreach and education to implementation regions. This has included targeted events with implementation region courts. OCRP providers were trained in the Breaking Barriers Competency Restoration Program. They received specialized training on how to work with individuals with intellectual and developmental disabilities, and they were able to visit FSCRP to observe live treatment programming. The OCRP administrator and DSHS clinical staff provide ongoing technical assistance, outreach, and education to Phase 1 and 2 regions.
				On July 1, 2020, two of the three implementation regions began serving OCRP participants. The Southwest region delayed its start date until September 1, 2020 due to COVID-19 hiring challenges.
				As of January 15, 2021, 21 individuals have been ordered to receive OCRP services, with 9 of those removed from the program due to non-compliance. Reasons for non-compliance include: three returned to jail on new charges; four conditional release revoked due to decompensation or refusal to participate; and one charges dismissed after returned to inpatient restoration.

Task	Key Milestones	Status / End Dates	Anticipated Outcome & Assumptions	Results Achieved & Barriers to Completion
				DSHS and HCA are working to improve OCRP's efficacy. Improvements include: issuing participant and stakeholder group publications to ensure accurate messaging occurs; utilizing OCRP Transition Plan to coordinate element involvement prior to a participant releasing from jail; utilizing jail technical assistance staff to develop a training for jail staff on OCRP; completing quality assurance review on all OCRP removals to ensure policy and contract deliverables are being followed and to identify service gaps to inform program development.
	Diversion programs are operational.	Phase 2, July 2021 - June 2023	 Development and implementation of OCRP in the King region. 	Since March 2020, both HCA and DSHS have engaged King County in Phase 2 preparation by participating in the King County Competency Continuum workgroup that includes membership from King County law enforcement, defense counsel, prosecution, judges, county staff, and advocates. HCA and DSHS plan to target court and jail staff community partner groups to begin the stakeholdering process for OCRP.
County transport of patients	Coordinate with counties to develop transport protocols.	Ongoing	 Ensure timely transport of patients to support delivery of competency services as directed in court order. 	No issues were raised during this reporting period concerning county transport of patients.
Diversion Alternati	ves			
Implement 2E2SSB 5177 (2015) provisions for dismissal of charges & referral to treatment.	Diversion programs are operational.	Ongoing	 Prosecutor can dismiss criminal charges without prejudice & refer to community-based mental health services. 	OFMHS Liaison and Diversion Specialist will continue to monitor the programs and provide technical assistance as needed to address any barriers.

FEBRUARY 8, 2016 COURT ORDER STATUS REPORT/UPDATES

The status updates to the February 8, 2016 Court Order are shown in the table below.

Table 19. Court Order Status Updates

Table 19. Court Order Status Updates					
Requirements	Date	Status	Progress Notes		
1. Implement a triage system to sort cla	ass members waiting for i	n-jail evaluations by the	acuity of their mental illnesses and their current		
manifestations, by the seriousness of the	heir crimes, and by the am	ount of resources their c	ases require¹:		
C. Reporting on the implementation	Beginning April 15,	Ongoing	Refer to 3C. & 4C. below.		
and effectiveness of the triage plan in	2016				
Defendants' monthly reports to the					
Court Monitor (CM).					
2. Eliminate the backlog of class memb	ers currently waiting for i	n-jail evaluations²:			
E. Completing evaluations for all	April 15, 2016	Ongoing	Of the 294 jail evaluation orders signed in December, 209		
backlog cases (any patient waiting			were completed within 14 days, which is 71.0%. This		
more than 14 days at the end of the			number is expected to rise as the data continue to mature.		
month ³).					
			the acuity of their mental illnesses and their current		
manifestations, by the seriousness of the	-				
C. Reporting on the implementation	Beginning April 15,	Ongoing	For additional information, review the Task column in		
and effectiveness of the triage plan in	2016		Table 18 labeled "Explore and pursue triage system		
Defendants' monthly reports to CM.			possibilities" on page 43.		
4. Implement a triage system to sort cla	ass members waiting for r	estoration services by the	e acuity of their mental illnesses and their current		
manifestations, by the seriousness of their crimes, and by the amount of resources their cases require:					
C. Reporting on the implementation	Beginning April 15,	Ongoing	For additional information, review the Task column in		
and effectiveness of the triage plan in	2016		Table 18 labeled: "Explore and pursue triage system		
Defendants' monthly reports to CM.			possibilities" on page 43.		
		l	1		

¹ By agreement with the Court Monitor, long completed requirements 1.A. & 1.B. were removed from *Table 19* beginning with the April 2020 report.

² By agreement with the Court Monitor, long completed requirements 2.A. & 2.B. were removed from *Table 19* beginning with the April 2020 report, and 2.C. & 2.D. were removed from *Table 19* beginning with the May 2020 report.

³ Under a previously completed section of this order, requirement 2.C., a targeted objective to recruit forensic evaluators, was satisfied.

Requirements	Date	Status	Progress Notes		
5. Report on the implementation status of the CMS Plan of Correction:					
B. Reporting on the implementation status in Defendants' monthly reports to the Court Monitor.	Beginning March 15, 2016	Ongoing	DSHS entered into a second System Improvement Agreement with the Centers for Medicare and Medicaid Services (CMS). This agreement ran from November 2, 2017 to July 2, 2018 and was shared with Dr. Mauch by defense counsel on November 3, 2017. As a result of a Court Order in April, the department worked with Plaintiffs and the Court Monitor in developing a bed capacity/expansion plan. WSH was resurveyed May 2018 and did not meet all the Conditions of Participation (COP) with CMS. WSH was decertified July 9, 2018. WSH continues to work using Functional Work Teams (FWTs) towards CMS certification. ESH remains accredited by The Joint Commission and CMS certified.		
			The Legislature funded design of a new hospital, which will be required to meet all the COPs for CMS certification. Currently, this project is in the pre-design phase with aspects of the overall plan being developed. A draft design of the new building has been developed. As of late 2020, pre-design work for the new hospital is complete. The department submitted a legislative decision package requesting capital funding to advance the project through the full design phase.		
6. Plan for recruiting and staffing 30 be	6. Plan for recruiting and staffing 30 beds at WSH after compliance with CMS's terms of participation is achieved in March:				
C. Reporting on the implementation status of the plan and timeframe in Defendants' monthly reports to the Court Monitor.	Beginning April 15, 2016	Ongoing	DSHS entered into a second System Improvement Agreement with CMS. This agreement ran from November 2, 2017 to July 2, 2018 and was shared with Dr. Mauch by defense counsel on November 3, 2017. As a result of a court order in April, the department worked		

Requirements	Date	Status	Progress Notes
			with Plaintiffs and the Court Monitor in developing a bed
			capacity/expansion plan.
			WSH was resurveyed May 2018 and did not meet all the
			COP with CMS. WSH was decertified July 9, 2018. WSH
			continues to work using Functional Work Teams (FWTs)
			towards CMS certification. PSHB Sec. 204 budgeted for
			the 30 beds at WSH and was completed prior to CMS
			decertification.
			The Legislature funded design of a new hospital, which will
			be required to meet all the COPs for CMS certification.
			Currently, this project is in the pre-design phase with
			aspects of the overall plan being developed. A draft
			design of the new building has been developed.
			As of late 2020, pre-design work for the new hospital is
			complete. The department submitted a legislative decision
			package requesting capital funding to advance the project
			through the full design phase.
8. Remove barriers to the expenditure of	of the \$4.8 million in curre	ntly allocated diversion	
D. Executing contracts for	April 15, 2016	Complete	Prosecutorial diversion was funded for fiscal year 2021
implementation by the selected			effective July 1, 2020 – June 30, 2021.
providers.			
			and accountability of the forensic services system:
E. Implementing revisions to the	January 2020	Complete	Project governance has established a normal data /
existing system or initiating			reporting meeting with RDA, OFMHS, and the project
development of a new forensic data			technical team.
and management information system.			
(The decision was to initiate new			Data errors now generate RDA errors reports that are
system development efforts.)			sent to OFMHS key personnel. Workflow issues are
			directed to OFMHS for adoption and technical issues are
			reviewed by the technical team for design changes.

JULY 7, 2016 CONTEMPT ORDER STATUS UPDATES

The three status updates required in the July 7, 2016 Court Order are below:

- (1) Monetary sanctions fines are imposed on a per class member, per day basis. On the 15th of every month, DSHS is required to submit contempt fines data to the Court. These data were submitted to the Court on August 15, 2016 and will be included in this report, when finalized each month, as Appendices J and K;
- (2) Diversion plans DSHS is ordered to develop, in consultation with the Court Monitor, plans for the expenditure of the contempt fines; and
- (3) Wait time data DSHS shall submit to the Court wait time data in a manner identical to the data submitted on June 17, 2016 in the declaration of Bryan Zolnikov. These data are included in this report in Tables 11-14.

AUGUST 15, 2016 ORDER MODIFYING PERMANENT INJUCTION AS TO IN JAIL COMPETENCY EVALUATIONS

Pursuant to the August 15, 2016 Court Order, the department must provide in-jail competency evaluations within 14-days of a signed court order. When an in-jail evaluation cannot be completed within 14-days and good cause applies (i.e., delay due to clinical reasons, attorney, interpreter, or defense expert), an extension from the ordering court must be secured or DSHS must immediately admit the individual to a state hospital to finish conducting the evaluation. In order to comply with the reporting requirements of the Court Order, DSHS identified a need to revise both the current process used for seeking extensions from the criminal court as well as the data collected during that process. Since the August 15 Court Order, DSHS identified a series of necessary changes that will enable the department to comply with the Order, including the following:

- (1) Develop a list of data elements needed to comply with the Court Order to include additional delay data;
- (2) Develop a data dictionary to define the data elements needed;
- (3) Develop a process of reporting the information to the courts for the exception requests;
- (4) Identify the cutoff date for seeking an exception;
- (5) Develop a standardized form that can be used for seeking good cause exceptions;
- (6) Develop an operating procedure to guide evaluators through the new good cause process;
- (7) Coordinate with the Attorney General's Office to ensure adequate representation;
- (8) Develop a process for collecting the data to report to the courts for the exceptions and to maintain for monthly reporting;
- (9) Develop a model for the delays and the data pertaining to the delays; and
- (10) Modify the current IT systems or develop a new database in which to maintain the information once all above steps are completed.

DSHS implemented the FDS on August 1, 2018. Included in this design were the data elements needed to report to the courts. Included in the initial release is the implementation of the new forensic algorithm waitlist. Data was migrated from existing systems and provided the starting point for DSHS on August 1. The Project team continues to support the FDS, its users and the RDA unit to provide increased data granularity for reporting out of a new system.

The Forensic Advisory Committee (FAC) meets semi-monthly and provides business process clarification and recommendations to the technical team. The FAC will continue to meet to provide input during system optimization and future enhancements. Recommendations from the FAC may be referred to the Governance Committee when appropriate. The Governance Committee meets at least monthly to

monitor status and render final decisions on key topics. Governance also prioritizes the future functionality to ensure that the IT project work aligns with the needs of the Court and other stakeholders.

APRIL 26, 2017 ORDER ADOPTING THE PARTIES' MEDIATED SETTLEMENT AGREEMENT

As indicated below, the April 26, 2017 order partially adopting the parties' mediated settlement agreement, modified prior Court Orders regarding outreach, deadlines, and notification requirements specific to deadlines for evaluation and restoration services.

Having reviewed the Joint Motion to Adopt the Mediated Settlement Agreement, Dkt. #389, and discussed the proposed agreement with all Parties at the status hearings held on March 21, 2017 and April 18, 2017, the Court partially adopts the Agreement of the parties, and ORDERS that the prior orders of the Court are MODIFIED in the following manner:

- (1) Outreach: The Parties will jointly generate outreach documents to inform state courts of their statutory obligations to provide orders for competency services within twenty-four hours, as well as to inform the state courts of a summary of the Trueblood litigation and injunction. The Parties will jointly request the opportunity to present to Washington State judicial education programs and other outreach that the Parties jointly deem necessary to ensure third Parties are aware of their obligation to timely provide orders for competency services.
- (2) Deadline for in-jail evaluations: DSHS shall complete in-jail competency evaluations within the shorter of either a) 14 days from receipt of order or b) 21 days from signature of order. Both sets of data will continue to be tracked in DSHS' monthly reports.
- (3) Deadline for in-patient evaluation and restoration services: DSHS shall admit class members for either inpatient competency evaluation or restoration within the shorter of either a) 7 days from receipt of order or b) 14 days from signature of order. Both sets of data will continue to be tracked in DSHS' monthly reports.
- (4) Receipt of Order: When sent electronically, orders are deemed received as of the time they are electronically transmitted to the Department.
- (5) Trigger Point for Notice to Plaintiffs' Counsel: If at any point in the future the percentage of orders received within 3 days of signature drops below the table 1 benchmarks for two consecutive months, the Parties shall meet and confer within 30 days to determine if there are factors within Defendants' control that are causing delays in order transmission that can be changed and/or if there are factors beyond the Defendants' direct control that the Parties can collaborate to influence in the direction of faster transmission of orders.

Table 1. Percentage trigger for orders received within 3 days of signature

Jail-based evaluation orders	93
Inpatient competency orders	85

(6) Data Collection: Defendants will continue to track the data referenced in paragraphs 2, 3, and 5, above, and currently reflected in Appendix A of DSHS' Monthly Reports. Additionally, when DSHS issues its monthly reports, it will simultaneously provide the data from Appendix A in Excel format to Plaintiffs.

The Court ORDERS that from this point forward, calculation of compliance with the Court's Injunction, Dkt. #131, calculation of compliance with the Modified Injunction as to In-jail Evaluations, Dkt. #303, calculation of contempt under the Order of Contempt, Dkt. #289, and any other aspect of the Court's prior rulings that are not consistent with the Agreement text set forth above, are MODIFED to be in conformance with this Order.

The enumerated orders above, especially numbers two, three, and five, can be viewed in data presented within the monthly *Trueblood* report or in data displayed in the appendices that follow. For item two, the applicable data can be reviewed in Appendix A, Tables 2, 5, 8. For item number three, the data can be viewed in Appendix A, Tables 3, 4a., 4b., 4c., 6, 7, 9, 10. Item number five's data is viewable in the non-numbered tables available in Appendix H.

APPENDICES

Appendices A-H: Data Tables; Class Member Evaluation/Restoration Information; Class Member Restoration Information for the Maple Lane, Yakima, Fort Steilacoom Programs, & Outpatient Competency Restoration Program; and Percent of Court Orders Received Within Three Days

This file is submitted with the DRAFT and FINAL reports and includes data tables as well as order received rate data.

Appendix I: Outliers and Delay Comments

This file is submitted with the DRAFT and FINAL report and contains the Outlier data and delay comments.

Appendix J: Calculation of Inpatient Contempt Fines

This file is submitted with the FINAL report only and contains the calculation of inpatient contempt fines data.

Appendix K: Calculation of Jail-Based Contempt Fines

This file is submitted with the FINAL report only and contains the calculation of in-jail contempt fines data.

Appendix L: Good Cause Exceptions

This file is submitted with the FINAL report only and contains the good cause extension request data.