Cassie Cordell Trueblood, et al., v. Washington State Department of Social and Health Services, et al. Case No. C14-1178 MJP Monthly Report to the Court Appointed Monitor

May 31, 2021

Behavioral Health Administration
Office of Forensic Mental Health Services
PO Box 45050
Olympia, WA 98504-5050
(360) 725-2260
Fax: (360) 407-0304

TABLE OF CONTENTS

| BACKGROUND | 4 |
|--|----|
| CLASS MEMBER STATUS SUMMARY INFORMATION | 5 |
| TEMPORARY CHANGES TO ADMISSIONS PRACTICES AT WSH, ESH, AND THE RTFs DUE TO THE COVID-19 PANDEMIC – MAY UPDATE | 5 |
| THE OUTPATIENT COMPETENCY RESTORATION PROGRAM (OCRP) | 5 |
| ANALYSIS OF MATURE DATA: MAY 1, 2015 THROUGH MARCH 31, 2021 | 6 |
| SUMMARY POINTS RELATED TO ORDERS AND TIMELINESS BASED ON MATURE MARCH DATA | 6 |
| OUTLIER CASES (MATURE) MARCH | 8 |
| CLASS MEMBER STATUS DATA TABLES | 11 |
| CLASS MEMBER STATUS DATA GRAPHS | 22 |
| TABLES 11-14: SUMMARY OF JAIL EVALUATIONS, IN-PATIENT EVALUATIONS, AND RESTORATIONS BY MONTH SINCE FEBRUARY 2016 | 26 |
| RESOURCES REQUIRED TO PROVIDE TIMELY COMPETENCY SERVICES | 30 |
| 2017-2019 BUDGET APPROPRIATIONS | 30 |
| 2019-2021 BUDGET APPROPRIATIONS | 30 |
| 2021-2023 BUDGET APPROPRIATIONS | 31 |
| NEED PROJECTIONS AND BED CAPACITY | 32 |
| TRUEBLOOD KEY ACCOMPLISHMENTS – APRIL 2021 | 33 |
| RECRUITING | 33 |
| RESIDENTIAL TREATMENT FACILITIES (RTF's) DATA | 34 |
| TRUEBLOOD IMPLEMENTATION STEPS TAKEN AND PLANNED – APRIL 2021 | 36 |
| FEBRUARY 8, 2016 COURT ORDER STATUS REPORT/UPDATES | 51 |
| JULY 7, 2016 CONTEMPT ORDER STATUS UPDATES | 54 |
| AUGUST 15, 2016 ORDER MODIFYING PERMANENT INJUCTION AS TO IN JAIL COMPETENCY EVALUATIONS | 55 |
| APRIL 26, 2017 ORDER ADOPTING THE PARTIES' MEDIATED SETTLEMENT AGREEMENT | 57 |
| APPENDICES | 59 |
| Appendices A-H: Data Tables; Class Member Evaluation/Restoration Information; Class Member Restoration Information for the Maple Lane, Yakima, Fort Steilacoom Programs, & Outpatient Competency Restoration Program; and Percent of Court Orders Received Within Three Days | |
| Appendix I: Outliers and Delay Comments | 59 |
| Appendix J: Calculation of Inpatient Contempt Fines | 59 |
| Appendix K: Calculation of Jail-Based Contempt Fines | |
| Appendix L: Good Cause Exceptions | 59 |

Table of Tables and Figures

| Table 1a. Outlier Cases (Mature) | 8 |
|--|----|
| Table 1b. Summary of Evaluator Delay Reasons | 9 |
| Table 1c. Summary of Admission Delay Reasons | 10 |
| Table 2. Class Member Status Western State Hospital – Jail-based Competency Evaluations | 11 |
| Table 3. Class Member Status Western State Hospital – Inpatient Competency Evaluation Services | 12 |
| Table 4a. Class Member Status Western State Hospital – Inpatient Competency Restoration Services | 13 |
| Table 4b. Class Member Status Residential Treatment Facilities – Inpatient Competency Restoration Services . | 14 |
| Table 4c. Class Member Status OCRP | 15 |
| Table 5. Class Member Status Eastern State Hospital – Jail-based Competency Evaluations | 16 |
| Table 6. Class Member Status Eastern State Hospital – Inpatient Competency Services | 17 |
| Table 7. Class Member Status Eastern State Hospital – Inpatient Competency Restoration Services | 18 |
| Table 8. Class Member Status at WSH and ESH (Totals) – Jail-based Competency Evaluations | 19 |
| Table 9. Class Member Status at WSH and ESH State Hospital (Totals) – Inpatient Competency Evaluation | 20 |
| Table 10. Class Member Status at WSH and ESH State Hospital, and RTFs (Totals) – Inpatient Competency Restoration Services | 21 |
| Figure 1. Signed Evaluation Orders for Trueblood Class Members | 22 |
| Figure 2. Signed Restoration Orders for Trueblood Class Members | 23 |
| Figure 3. Median Days from Court Order Signature to Completed Evaluation | 24 |
| Figure 4. Average Days from Court Order Signature to Completed Evaluation | 24 |
| Figure 5. Median Days from Court Order Signature to Completed Restoration | 25 |
| Figure 6. Average Days from Court Order Signature to Completed Restoration | 25 |
| Table 11. Total Completed Jail Evaluation Orders by Month Court Order Signed | 26 |
| Table 12. Total Completed Inpatient Evaluation Orders by Month Court Order Signed | 27 |
| Table 13. Total Completed Restoration Orders by Month Court Order Signed | 28 |
| Table 14. OCRP Completed Restoration Orders by Month Court Order Signed | 29 |
| Table 15. Monthly RTF Data for Yakima | 34 |
| Table 16. Monthly RTF Data for Maple Lane | 35 |
| Table 17. Monthly RTF Data for Fort Steilacoom | 35 |
| Table 18. Trueblood Implementation Steps | 36 |
| Table 19. Court Order Status Updates | 51 |

BACKGROUND

On April 2, 2015, the Court ordered the Department of Social and Health Services (DSHS) to file monthly reports with the Trueblood Court Monitor on efforts to comply with Court Orders to provide timely competency evaluation and restoration services to Class Members. This monthly report is submitted April 30, 2021 and covers the events of March 2021. This report also provides status updates on additional Court Order requirements. On April 2, 2015, the Court ordered:

Defendants shall file a report with the Monitor on the fifth day of every month, which shall include:

- the number of days between when a court ordered provision of competency services and when provision was completed, for each person ordered to receive competency services during the previous month;
- (2) data regarding the number of evaluators, bed capacity, physicians, and other resources needed to provide timely competency services;
- (3) the steps taken in the previous months to implement this order;
- (4) when and what results are intended to be realized by each of these steps;
- (5) the results realized in the previous month;
- (6) the steps planned to be taken in the following month;
- (7) certification by Defendants that they are fully compliant with all deadlines that became due in the previous month;
- (8) Defendants' estimate for when the wait times will reach seven days or less, and all data relied on in making that estimate; and
- (9) any other information the Monitor informs Defendants is necessary for the Monitor to fully review Defendants' actions and advise the Court.

The April 2015 order was modified on February 8, 2016. Additional orders were issued on July 7, 2016, August 15, 2016, and April 26, 2017. Status updates on these orders requiring narrative in this report begin on page 54.

This report provides the Class Member data for competency services displayed in two periods: March 1, 2021 – March 31, 2021 and April 1, 2021 to April 30, 2021. The March data are considered "mature" and the April data are a "first look" data set. April 2015 is the baseline month for data analysis.

Specific Class Member evaluation and restoration information is included in the appendices to this report.

CLASS MEMBER STATUS SUMMARY INFORMATION

TEMPORARY CHANGES TO ADMISSIONS PRACTICES AT WSH, ESH, AND THE RTFs DUE TO THE COVID-19 PANDEMIC – MAY UPDATE

Due to the COVID-19 pandemic, and in an effort to protect both patients and staff in accord with guidance from federal, state, and local health departments and the DSHS incident command center, forensic admissions at our residential facilities are occurring at a decreased capacity to ensure proper quarantining procedures for new admissions prior to being admitted to a non-quarantine ward as well as to maintain proper physical distancing. There are no restrictions on legal authority and all forensic admissions are being accepted at both ESH and WSH effective July 24, 2020.

As of May 27, 2021, WSH has had 117 confirmed cases of COVID-19 in clients, including three deaths, and 222 confirmed cases in staff members, impacting many separate wards, including forensic wards. Zero cases are currently active.

As of May 27, 2021, ESH has had 108 staff members (including one active case) and 36 clients test positive for COVID-19.

Two of the three RTFs, Fort Steilacoom Competency Restoration Program (FSCRP) and Yakima have now had positive COVID-19 test results with 19 staff members testing positive and 10 residents at Yakima and three staff and one patient testing positive at FSCRP. None of the cases are currently active. Due to COVID-19, each facility has reduced its census to accommodate social distancing. Ten clients have also tested positive at Yakima, and none of their cases are active.

These are temporary measures that are necessary in order to implement COVID-19 protections at WSH, ESH, and the RTFs, and DSHS will continue to increase forensic admissions to all five facilities as soon as that can safely be accomplished. These measures are a change from prior practice and are subject to change at any time as additional information is received.

THE OUTPATIENT COMPETENCY RESTORATION PROGRAM (OCRP)

The OCRP element of the Trueblood contempt settlement agreement that is managed by the Washington State Health Care Authority (HCA), provides an additional option for courts to order community-based restoration services in a less restrictive environment for defendants with appropriate acuity levels in the three Phase 1 regions. The intent of OCRP is to provide the most appropriate level of care to the individual, ideally closer to their home community. Providing restoration services in a safe and cost-effective environment, while utilizing the newly available community treatment program should hopefully reduce the number of people wait-listed to receive competency restoration in an inpatient setting.

On July 1, 2020, OCRP services debuted in two of the three Phase 1 regions of the Trueblood settlement, and on September 1, in the Southwest region. This month's report covers events from April 1 – April 30, 2021. Data from this month are considered "first-look" and are likely to change as they mature. Data tables reflecting OCRP services are included in Tables 4c., 14, and Appendix G. Figures 2, 5, and 6 represent the visual presentation of OCRP data in this month's report.

ANALYSIS OF MATURE DATA: MAY 1, 2015 THROUGH MARCH 31, 2021

<u>Note</u>: These data are based on number of days from signature and not the new timeframes as described in the April 26, 2017 Court Order.

The average monthly referrals for each type of service are as follows:

- Average monthly jail-based evaluation orders signed for April 2015 March 2021
 - Western State Hospital (WSH): 255.2
 - Eastern State Hospital (ESH): 60.3
 - Both hospitals: 315.5
- Average monthly inpatient evaluation orders signed for April 2015 March 2021
 - WSH: 14.0ESH: 9.0
 - Both hospitals: 23.0
- Average monthly restoration orders signed for April 2015 March 2021
 - WSH: 76.7 *ESH: 17.6
 - Both hospitals: 94.3 *
 - Hospitals plus Residential Treatment Facility (RTF's): 109.7
- Average monthly RTF restoration orders signed for August 2018 March 2021
 - RTF's: 34.7 **
- Average monthly OCRP restoration orders signed for July 2020 March 2021
 - Phase 1 OCRP (All Locations): 0.7***

SUMMARY POINTS RELATED TO ORDERS AND TIMELINESS BASED ON MATURE MARCH DATA

Orders:

- For March, the number of jail-based evaluation orders assigned to WSH significantly increased (+65%) after a moderate decrease the month prior.
- ESH's jail-based evaluation orders modestly increased after a month with a nearly flat orders.
- In March, WSH received 14 inpatient evaluation orders. March increased nearly 40 percent from the
 previous month, meeting the average of 14 monthly orders. ESH orders for the month of March
 increased significantly to 23 from 14 in February.

^{*} From April 2015 to July 2018, this figure also includes restoration orders for the RTF's; therefore, these figures exceed the WSH figures and the two hospital figures combined.

^{**} Prior to August 2018, RTF data was combined with WSH. From August 2018 onward, RTF data is reported separately.

^{***} OCRP treatment began in two Phase 1 regions on July 1, 2020 and in the third Phase 1 region on September 1, 2020. Only client's whose wait for treatment was jail-based are included in this data measure.

WSH received 70 restoration orders in March, a significant decrease in orders compared to February's
 87. ESH had 16 orders in March, which is a slight increase from 15 orders in February. The RTF's received 35 orders, which is a significant decrease from February.

Wait Times:

- Regarding jail-based 14-day evaluation completion times, WSH decreased to 10.9 days on average in March, from order to completion. ESH evaluation times decreased to an average of 12.1 days. The combined average, across the system, decreased to 11.2-days from 12.2-days.
- The average inpatient evaluation admission wait time at WSH is currently 63.8 days in March, a
 substantial increase from February. ESH's average wait time decreased from 47.6-days in February,
 to 27.6-days in March. It is worth noting that the average inpatient evaluation wait times are subject
 to significant monthly swings in either direction due to the small numbers of patients being admitted
 and evaluated through this legal authority.
- Restoration admission wait times at WSH is 55.7-days on average in March, which represents a
 moderate increase in wait times from January. The ESH average admission wait time deceased from
 66.5 days in February to 37.9 days in March.

Timeliness:

- At WSH, overall timeliness for jail-based evaluation completion increased to an average of 95 percent completion rate within 14-days from receipt of order. ESH's timely completion rate increased modestly to 88 percent in March.
- At both hospitals combined, March overall timeliness for inpatient evaluation admissions increased to a six-percent completion rate within 7-days from receipt of order. This is an increase from the twopercent on time completion rate in February.
- At both hospitals and the RTF's combined, overall timeliness for inpatient restoration admissions for March was at a nine-percent completion rate within 7-days. WSH decreased substantially to nine-percent from a 22 percent completion rate within 7-days, the RTFs were at 7-percent for March, which is a significant increase from February's zero-percent, and ESH was essentially flat at a 12-percent completion rate within 7-days in March.

^{*} Prior to August 2018, RTF data was included with the data for WSH. From August 2018 onward, RTF data is reported separately.

OUTLIER CASES (MATURE) MARCH

Evaluations and restorations not completed within standard timelines become outliers. The monthly outlier population cases have been defined as:

- Population is active span cases from the "mature" data month. Currently, the "mature" month is March.
- Evaluation spans: are incomplete or were completed after the end of the "mature" month and wait more than 20-days for an evaluation (In-Jail), or admission (Inpatient), or a change of client status to out of jail, or order withdrawn by court.
- Restoration spans: are incomplete or were completed after the end of the "mature" month and wait
 more than 40-days for admission, or a change of client status to out of jail, or order withdrawn by the
 court.

Table 1a. Outlier Cases (Mature)

| Tuna | Number of change | span begin to span end, or end of reporting period | | | | |
|------------------------|------------------|--|------------------------|--|--|--|
| Туре | Number of spans: | Minimum Number of days | Maximum Number of days | | | |
| In-Jail Evaluations | 7 | 26 | 35 | | | |
| Inpatient Evaluations | 17 | 21 | 62 | | | |
| Inpatient Restorations | 40 | 42 | 133 | | | |

Table 1 continues below detailing reasons contributing to delays in completing evaluations for outlier cases. The Trueblood definition for outliers is offered above on page 8.

Table 1b. Summary of Evaluator Delay Reasons

| TABLE 1b. Continued SUMMARY OF EVALUATOR DELAY REASONS ¹ | | | | | | | | | | | |
|--|---------------------|-----------------------|------------------------|--|--|--|--|--|--|--|--|
| REASONS FOR DELAY IN DATABASE | In-Jail Evaluations | Inpatient Evaluations | Inpatient Restorations | | | | | | | | |
| Defendant No Show | | | | | | | | | | | |
| Defendant Reschedule | 1 | | | | | | | | | | |
| Evaluator availability | | | | | | | | | | | |
| Police reports availability | | | | | | | | | | | |
| Relevant discovery availability | | | | | | | | | | | |
| Jail/Outside facility staffing issues | 1 | | | | | | | | | | |
| Attorney scheduling conflicts | | | | | | | | | | | |
| Jail return/Discharge with no eval done | | | | | | | | | | | |
| Requires amended court order | | | | | | | | | | | |
| Charges adjudicated prior to eval | | | | | | | | | | | |
| New charges - wait for new court order | | | | | | | | | | | |
| Client released from custody & can't be located | 1 | | | | | | | | | | |
| Defendant would not participate without attorney present | | | | | | | | | | | |
| Defendant would not cooperate with evaluation | | | | | | | | | | | |
| Interpreter needed but court order did not request it | 1 | | | | | | | | | | |
| Other patient cooperation problem | | | | | | | | | | | |
| Evaluator rejected by prosecutor | | | | | | | | | | | |
| Medical Record/Collateral Information | | | | | | | | | | | |
| Interpreter scheduling conflicts | | | | | | | | | | | |
| Defense Expert scheduling | | | | | | | | | | | |
| police reports | 4 | 2 | | | | | | | | | |
| Attorney No Show | | | | | | | | | | | |
| Jail conference room availability/scheduling issues | | | | | | | | | | | |
| Processor error/clerical error | | | | | | | | | | | |
| Delay in Report Distribution | | | | | | | | | | | |
| Client or other required evaluation personnel have contracted or been ex | | | | | | | | | | | |
| No COVID-safe option to conduct the evaluation | | | | | | | | | | | |
| Delay in Submission of Evaluation Report due to Staff Furlough | | | | | | | | | | | |
| Order Processing Delay due to Staff Furlough | | | | | | | | | | | |
| Late Assignment | | | | | | | | | | | |
| Unknown | 1 | | | | | | | | | | |
| Not Applicable ² | 1 | 15 | 40 | | | | | | | | |

¹An incomplete case may have more than one delay reason. Therefore, the number of delay reasons may be greater than the number of outlier cases.

²Not Applicable indicates that none of the delays listed in the table apply to the competency service specified, or the case was completed within the compliance deadline with no delay reason recorded.

Finally, Table 1 concludes below with a focus on the reasons outlier cases are delayed prior to and during the admissions process for inpatient services.

Table 1c. Summary of Admission Delay Reasons

| TABLE 1c. continued SUMMARY OF ADMISSION DELAY REASONS ¹ | | | | | | | | | | | |
|---|---------------------|-----------------------|------------------------|--|--|--|--|--|--|--|--|
| REASONS FOR DELAY IN DATABASE | In-Jail Evaluations | Inpatient Evaluations | Inpatient Restorations | | | | | | | | |
| Bed availability | 1 | 17 | 40 | | | | | | | | |
| Medical clearance availability | | | | | | | | | | | |
| Police reports availability | | | | | | | | | | | |
| Relevant discovery availability | | | | | | | | | | | |
| NCIC/Processing | | | | | | | | | | | |
| Hospital staffing issues | | | | | | | | | | | |
| Jail/Outside facility staffing issues | | | | | | | | | | | |
| Jail return/Discharge with no eval done | | | | | | | | | | | |
| Requires amended court order | | | | | | | | | | | |
| Charges adjudicated prior to eval | | | | | | | | | | | |
| Other patient cooperation problem | | | | | | | | | | | |
| Evaluator rejected by prosecutor | | | | | | | | | | | |
| Medical Record/Collateral Information | | | | | | | | | | | |
| Awaiting Instructions from Court | | | | | | | | | | | |
| change from JH to PR | | | | | | | | | | | |
| Client released from custody & can't be located | | | | | | | | | | | |
| In Custody - Not In Jail | | | | | | | | | | | |
| in hospital - furlough from jail | | | | | | | | | | | |
| Medical Clearance Needed | | | 1 | | | | | | | | |
| Client contracted or has been exposed to COVID-19 | | | | | | | | | | | |
| Client Being Reevaluated | | | | | | | | | | | |
| Order Processing Delay due to Staff Furlough | | | | | | | | | | | |
| Unknown ³ | | | | | | | | | | | |
| Not Applicable ² | 6 | | | | | | | | | | |

¹An incomplete case may have more than one delay reason. Therefore, the number of delay reasons may be greater than the number of outlier cases.

²Not Applicable indicates that none of the delays listed in the table apply to the competency service specified, or the case was completed within the compliance deadline with no delay reason recorded.

³Cases marked as "Unknown" are being reviewed and corrected to reflect their correct delay reason, which is "Bed Availability." Mandatory entry of Admission Delay reasons in FDS is now in effect; however, it will take time to cycle through cases that were processed through admission prior to the change becoming effective. Work is in progress to implement error checking, review, and correction at the end user level. The combination of these changes should eliminate most missing Admission Delay reasons.

CLASS MEMBER STATUS DATA TABLES

The following series of tables present mature class member status data for March. April data, highlighted in light orange are "first look" and are subject to change over time as the data matures. Data highlighted in salmon indicate a data value that has matured and has been updated during the most recent reporting period.

Table 2. Class Member Status Western State Hospital – Jail-based Competency Evaluations

| TABLE 2 CL . 44 | |
|--|--|
| TABLE 2. Class Member Status Western State | lospital – Jail-based Competency Evaluations |

| MONTH | Court Orders Signed ² | Days from order signature to ³ : hospital receipt of order hospital receipt of discovery incomplete referrals | | | | | | | Days from order signed to completion ⁵ | | within 14 days from order signature date ^{5,6} | within 14 days from receipt of order ^{5,5} | within 14 days from receipt of order or 21 days from order |
|--------|-------------------------------------|---|--------|---------|--------|---------|--------|-----|---|--------|---|---|---|
| | | Average | Median | Average | Median | Average | Median | | Average | Median | | | signature date ^{5,6} |
| Apr-20 | 183 | 0.5 | 0.0 | 0.8 | 0.0 | n/a | n/a | 150 | 13.7 | 13.0 | 62 % | 68 % | 69 % |
| May-20 | 202 | 0.4 | 0.0 | 0.5 | 0.0 | n/a | n/a | 200 | 14.3 | 13.0 | 65 % | 71 % | 72 % |
| Jun-20 | 240 | 0.7 | 0.0 | 0.9 | 0.0 | n/a | n/a | 244 | 12.3 | 13.0 | 83 % | 85 % | 86 % |
| Jul-20 | 296 | 0.7 | 0.0 | 0.7 | 0.0 | n/a | n/a | 267 | 12.1 | 12.0 | 80 % | 81 % | 83 % |
| Aug-20 | 290 | 0.3 | 0.0 | 0.3 | 0.0 | n/a | n/a | 292 | 11.3 | 12.0 | 86 % | 90 % | 92 % |
| Sep-20 | 309 | 0.4 | 0.0 | 0.5 | 0.0 | n/a | n/a | 292 | 11.7 | 12.0 | 81 % | 84 % | 85 % |
| Oct-20 | 328 | 0.6 | 0.0 | 0.8 | 0.0 | n/a | n/a | 331 | 12.6 | 13.0 | 82 % | 86 % | 89 % |
| Nov-20 | 246 | 0.7 | 0.0 | 1.0 | 0.0 | n/a | n/a | 257 | 12.2 | 13.0 | 79 % | 81 % | 85 % |
| Dec-20 | 242 | 0.5 | 0.0 | 0.6 | 0.0 | n/a | n/a | 267 | 13.0 | 13.0 | 74 % | 84 % | 85 % |
| Jan-21 | 266 | 0.4 | 0.0 | 0.5 | 0.0 | n/a | n/a | 245 | 12.8 | 13.0 | 76 % | 79 % | 80 % |
| Feb-21 | 224 | 0.4 | 0.0 | 0.5 | 0.0 | n/a | n/a | 248 | 12.0 | 13.0 | 85 % | 89 % | 90 % |
| Mar-21 | 345 | 0.5 | 0.0 | 0.6 | 0.0 | n/a | n/a | 310 | 10.9 | 12.0 | 91 % | 94 % | 95 % |
| Apr-21 | 321 | 0.4 | 0.0 | 0.6 | 0.0 | 4.6 | 3.0 | 334 | 12.0 | 13.0 | 83 % | 89 % | 90 % |

Data before - AUG-2018 is previously reported data from the legacy data systems. Data from AUG-2018 onward, is updated data pulled from the new BHA - Forensic Data System and is based on the number of periods individuals waited for competency services in jail.

²Court Orders Signed is the number of court orders signed in the specified month and any additional in-jail stays (i.e., periods of waiting for competency services in jail) starting in the specified month because a class member entered jail from the community while awaiting a court-ordered competency service.

³"Days from order signature to" represents the number of days from the beginning of a period of waiting in jail for competency services to the specified timeframe (i.e., hospital receipt of order, hospital receipt of discovery, end of reporting month of incomplete referrals, and completion (or the end of a period of waiting in jail for competency services)).

4Court Orders Completed is the number of cases completed in the month specified. Cases are completed if the report is sent to the court, the order is withdrawn or dismissed, or the client is no longer waiting for services in jail. Counts prior to AUG-18 are taken from previously reported classmember populations provided with monthly court report submissions. Counts since AUG-18 are from data recorded in the BHA Forensic Data System.

From AUG-2018 onward, the following data elements exclude periods of waiting for competency services in jail that have not yet ended: completion and the percent completed variables. Once the waiting period has ended, those cases will be included in the wait-time and percents.

From April 2015 to June 2016, the in-jail evaluation compliance deadline was within 7 days from court order signature date. As of May 2017, DSHS compliance data are calculated and summarized in this table based on the modified deadline for in-jail competency evaluations outlined in the order DSHS received on 4/26/2017 adopting the Mediated Settlement Agreement, Dkt. # 389, stating: "DSHS shall complete in-jail competency evaluations within the shorter of either a) 14 days from receipt of order or b) 21 days from signature of order". To comply with the new requirements, this report captures two additional sets of compliance information beginning in May, 2017. The first is percentage of orders completed within 14 days from receipt of order (if the order was received within 0 and 7 days from order signature date) (or 14 days from the beginning or notification of a period of waiting in jail). The second is percentage of all orders completed within either of the two compliance deadlines: 14 days from receipt of order (if the order was received within 0 and 7 days from order signature date) (or 14 days from the beginning or notification of a period of waiting in jail) or 21 days from order signature date (if the order was received after 7 days from order signature date). In addition, starting in August 2018, the in-jail evaluation compliance calculations are adjusted based on Good Cause Extensions granted by the court.

Table 3. Class Member Status Western State Hospital – Inpatient Competency Evaluation Services

TABLE 3. Class Member Status Western State Hospital – Inpatient Competency Services (Inpatient Evaluations)¹

| MONTH | Court Orders Signed ² | hospital receipt of order hospital receipt of discovery | | | | | | | Days from or compl | | Percent complete within 7 days from order signature date ^{5,6} | completed within 7 days from | receipt of order |
|--------|-------------------------------------|---|--------|---------|--------|---------|--------|----|-----------------------|-------|--|------------------------------|-------------------------------|
| | | Average | Median | Average | Median | Average | Median | | Average Median | | signature date | | from order signature date 5,6 |
| Apr-20 | 4 | 0.2 | 0.0 | 0.3 | 0.0 | n/a | n/a | 0 | n/a | n/a | n/a | n/a | n/a |
| May-20 | 4 | 0.5 | 0.0 | 0.6 | 0.0 | n/a | n/a | 1 | 0.0 | 0.0 | 100 % | 100 % | 100 % |
| Jun-20 | 10 | 0.5 | 0.0 | 0.5 | 0.0 | n/a | n/a | 8 | 55.1 | 18.0 | 0 % | 0 % | 0 % |
| Jul-20 | 5 | 0.3 | 0.0 | 0.2 | 0.0 | n/a | n/a | 3 | 44.7 | 51.0 | 0 % | 0 % | 0 % |
| Aug-20 | 7 | 0.4 | 0.0 | 0.3 | 0.0 | n/a | n/a | 11 | 116.0 | 132.0 | 0 % | 0 % | 0 % |
| Sep-20 | 7 | 0.7 | 0.0 | 0.4 | 0.0 | n/a | n/a | 7 | 62.0 | 75.0 | 0 % | 0 % | 0 % |
| Oct-20 | 15 | 1.1 | 0.0 | 1.0 | 0.0 | n/a | n/a | 13 | 54.8 | 51.0 | 0 % | 0 % | 0 % |
| Nov-20 | 15 | 0.8 | 0.0 | 0.8 | 0.0 | n/a | n/a | 11 | 29.8 | 37.0 | 9 % | 9 % | 9 % |
| Dec-20 | 17 | 0.4 | 0.0 | 0.2 | 0.0 | n/a | n/a | 10 | 39.0 | 47.5 | 10 % | 10 % | 10 % |
| Jan-21 | 14 | 0.3 | 0.0 | 0.1 | 0.0 | n/a | n/a | 15 | 63.3 | 70.0 | 0 % | 0% | 0 % |
| Feb-21 | 9 | 0.3 | 0.0 | 0.2 | 0.0 | n/a | n/a | 16 | 38.0 | 29.0 | 6 % | 6% | 6 % |
| Mar-21 | 14 | 0.4 | 0.0 | 1.0 | 0.0 | 37.0 | 37.0 | 14 | 63.8 | 76.0 | 0 % | 0 % | 0 % |
| Apr-21 | 10 | 0.3 | 0.0 | 1.1 | 0.0 | 23.0 | 24.0 | 19 | 34.7 | 38.0 | 0 % | 0 % | 0 % |

¹Data before - AUG-2018 is previously reported data from the legacy data systems. Data from AUG-2018 onward, is updated data pulled from the new BHA - Forensic Data System and is based on the number of periods individuals waited for competency services in

2 Court Orders Signed is the number of court orders signed in the specified month and any additional in-jail stays (i.e., periods of waiting for competency services in jail) starting in the specified month because a class member entered jail from the community while awaiting a court-ordered competency service.

³"Days from order signature to" represents the number of days from the beginning of a period of waiting in jail for competency services to the specified timeframe (i.e., hospital receipt of order, hospital receipt of discovery, end of reporting month of incomplete referrals, and completion (or the end of a period of waiting in jail for competency services)).

4 Court Orders Completed is the number of cases completed in the month specified. Cases are completed if the client is admitted for services, the order is withdrawn or dismissed, or the client is no longer waiting for services in jail. Counts prior to AUG-18 are taken from previously reported classmember populations provided with monthly court report submissions. Counts since AUG-18 are from data recorded in the BHA Forensic Data System.

From AUG-2018 onward, the following data elements exclude periods of waiting for competency services in jail that have not yet ended: completion and the percent completed variables. Once the waiting period has ended, those cases will be included in the waittime and percents.

⁶From April 2015 April 2017, the inpatient evaluation and restoration compliance deadline was within 7 days from court order signature date. As of May 2017, DSHS compliance data are calculated and summarized in this table based on the modified deadline for inpatient competency evaluation and restoration services outlined in the order DSHS received on 4/26/2017 adopting the Mediated Settlement Agreement, Dkt. # 389, stating: "DSHS shall complete inpatient competency evaluation and restorations within the shorter of either a) 7 days from receipt of order or b) 14 days from signature of order". To comply with the new requirements, this report captures two additional sets of compliance information beginning in May, 2017. The first is percentage of orders completed within 7 days from receipt of order (if the order was received within 0 and 7 days from order signature date) (or 7 days from the beginning or notification of a period of waiting in jail). The second is percentage of all orders completed within either of the two compliance deadlines: 7 days from receipt of order (if the order was received within 0 and 7 days from order signature date) (or 7 days from the beginning or notification of a period of waiting in jail) or 14 days from order signature date (if the order was received after 7 days from order signature date).

Table 4a. Class Member Status Western State Hospital – Inpatient Competency Restoration Services

TABLE 4a. Class Member Status Western State Hospital – Inpatient Competency Services (Restorations)¹

| MONTH (| Court Orders Signed ² | Days from order signature to ³ : hospital receipt of order hospital receipt of discovery end of reporting month for incomplete referrals | | | | | | | Days from or compl | | Percent complete within 7 days from order signature date ^{5,6} | Percent completed within 7 days from receipt of order ^{5,6} | receipt of order |
|---------|----------------------------------|--|--------|---------|--------|---------|--------|-----|-----------------------|------|--|--|-------------------------------|
| | | Average | Median | Average | Median | Average | Median | | Average Median | | Signature date | | from order signature date 5,6 |
| Apr-20 | 41 | 1.9 | 0.0 | 1.9 | 0.0 | n/a | n/a | 29 | 41.2 | 34.0 | 14 % | 14 % | 14 % |
| May-20 | 30 | 1.8 | 0.0 | 1.8 | 0.0 | n/a | n/a | 25 | 63.6 | 43.0 | 0 % | 0 % | 0 % |
| Jun-20 | 39 | 1.6 | 0.0 | 1.6 | 0.0 | n/a | n/a | 41 | 89.8 | 87.0 | 2 % | 2 % | 2 % |
| Jul-20 | 57 | 4.9 | 0.0 | 1.7 | 0.0 | n/a | n/a | 43 | 36.9 | 22.0 | 7 % | 7 % | 19 % |
| Aug-20 | 52 | 2.4 | 0.0 | 0.6 | 0.0 | n/a | n/a | 64 | 84.2 | 85.5 | 6 % | 6 % | 6 % |
| Sep-20 | 55 | 2.5 | 0.0 | 0.7 | 0.0 | n/a | n/a | 58 | 59.2 | 51.5 | 7 % | 7 % | 9 % |
| Oct-20 | 95 | 2.4 | 0.0 | 0.8 | 0.0 | n/a | n/a | 63 | 43.3 | 32.0 | 14 % | 14 % | 16 % |
| Nov-20 | 67 | 2.6 | 0.0 | 0.3 | 0.0 | 163.0 | 163.0 | 78 | 45.3 | 32.0 | 12 % | 9 % | 12 % |
| Dec-20 | 59 | 1.6 | 0.0 | 0.3 | 0.0 | 163.0 | 163.0 | 60 | 37.5 | 37.0 | 12 % | 13 % | 13 % |
| Jan-21 | 55 | 1.7 | 0.0 | 0.3 | 0.0 | 163.0 | 163.0 | 59 | 60.6 | 64.0 | 3 % | 3 % | 5 % |
| Feb-21 | 87 | 0.8 | 0.0 | 0.1 | 0.0 | 163.0 | 163.0 | 72 | 45.4 | 29.0 | 22 % | 22 % | 22 % |
| Mar-21 | 70 | 0.7 | 0.0 | 0.1 | 0.0 | 43.7 | 35.0 | 104 | 55.7 | 47.0 | 9 % | 11 % | 12 % |
| Apr-21 | 88 | 0.4 | 0.0 | 0.1 | 0.0 | 18.4 | 17.5 | 86 | 41.9 | 48.5 | 8 % | 9% | 9 % |

¹Data before - AUG-2018 is previously reported data from the legacy data systems and includes both WSH and RTF data for those months in this table. Data from AUG-2018 onward, is updated data pulled from the new BHA - Forensic Data System, is based on the number of periods individuals waited for competency services in jail, and only includes WSH data for those months in this table.

²Court Orders Signed is the number of court orders signed in the specified month and any additional in-jail stays (i.e., periods of waiting for competency services in jail) starting in the specified month because a class member entered jail from the community while awaiting a court-ordered competency service.

^{4m}Days from order signature to" represents the number of days from the beginning of a period of waiting in jail for competency services to the specified timeframe (i.e., hospital receipt of order, hospital receipt of discovery, end of reporting month of incomplete referrals, and completion (or the end of a period of waiting in jail for competency services)).

4 Court Orders Completed is the number of cases completed in the month specified. Cases are completed if the client is admitted for services, the order is withdrawn or dismissed, or the client is no longer waiting for services in jail. Counts prior to AUG-18 are taken from previously reported classmember populations provided with monthly court report submissions. Counts since AUG-18 are from data recorded in the BHA Forensic Data System.

Srom AUG-2018 onward, the following data elements exclude periods of waiting for competency services in jail that have not yet ended: completion and the percent completed variables. Once the waiting period has ended, those cases will be included in the wait-

⁶From April 2015 April 2017, the inpatient evaluation and restoration compliance deadline was within 7 days from court order signature date. As of May 2017, DSHS compliance data are calculated and summarized in this table based on the modified deadline for inpatient competency evaluation and restoration services outlined in the order DSHS received on 4/26/2017 adopting the Mediated Settlement Agreement, Dkt. # 389, stating: "DSHS shall complete inpatient competency evaluation and restorations within the shorter of either a) 7 days from receipt of order or b) 14 days from signature of order". To comply with the new requirements, this report captures two additional sets of compliance information beginning in May, 2017. The first is percentage of orders completed within 7 days from receipt of order (if the order was received within 0 and 7 days from order signature date) (or 7 days from the beginning or notification of a period of waiting in jail). The second is percentage of all orders completed within either of the two compliance deadlines: 7 days from receipt of order (if the order was received within 0 and 7 days from order signature date) (or 7 days from the beginning or notification of a period of waiting in jail) or 14 days from order signature date (if the order was received after 7 days from order signature date).

Table 4b. Class Member Status Residential Treatment Facilities – Inpatient Competency Restoration Services

TABLE 4b. Class Member Status Residential Treatment Facilities – Inpatient Competency Services (Restorations)¹

| MONTH | Court Orders Signed ² | hospital rec | eipt of order | | er signature to ³ : ot of discovery | | ing month for e referrals | Court Orders Completed 4 | Days from order signed to completion ⁵ | | from order | completed within 7 days from receipt of order ^{5,6} | receipt of order |
|--------|-------------------------------------|--------------|---------------|---------|---|---------|------------------------------|--------------------------|---|------|----------------|--|-------------------------------|
| | | Average | Median | Average | Median | Average | Median | | Average Median | | Signature date | | from order signature date 5,6 |
| Apr-20 | 26 | 1.2 | 0.0 | 3.1 | 0.0 | n/a | n/a | 25 | 33.2 | 27.0 | 8 % | 12 % | 12 % |
| May-20 | 18 | 0.8 | 0.0 | 0.8 | 0.0 | n/a | n/a | 21 | 47.4 | 38.0 | 0 % | 0 % | 0 % |
| Jun-20 | 26 | 1.5 | 0.0 | 1.7 | 0.0 | n/a | n/a | 23 | 43.8 | 41.0 | 9 % | 9 % | 9 % |
| Jul-20 | 32 | 3.5 | 0.0 | 1.3 | 0.0 | n/a | n/a | 35 | 36.8 | 33.0 | 3 % | 3 % | 3 % |
| Aug-20 | 48 | 2.4 | 0.0 | 0.4 | 0.0 | n/a | n/a | 34 | 23.7 | 21.5 | 3 % | 3 % | 3 % |
| Sep-20 | 42 | 2.2 | 0.0 | 0.5 | 0.0 | n/a | n/a | 46 | 23.5 | 20.0 | 9 % | 9 % | 9 % |
| Oct-20 | 50 | 2.5 | 0.0 | 4.3 | 0.0 | n/a | n/a | 41 | 32.1 | 28.0 | 10 % | 10 % | 10 % |
| Nov-20 | 23 | 2.0 | 0.0 | 3.7 | 0.0 | n/a | n/a | 30 | 26.4 | 23.0 | 17 % | 17 % | 17 % |
| Dec-20 | 47 | 1.9 | 0.0 | 3.0 | 0.0 | n/a | n/a | 35 | 36.3 | 34.0 | 11 % | 11 % | 11 % |
| Jan-21 | 34 | 1.6 | 0.0 | 2.3 | 0.0 | n/a | n/a | 31 | 49.1 | 41.0 | 3 % | 3 % | 3 % |
| Feb-21 | 28 | 0.7 | 0.0 | 0.2 | 0.0 | n/a | n/a | 35 | 47.3 | 37.0 | 0 % | 0% | 0 % |
| Mar-21 | 35 | 0.9 | 0.0 | 0.2 | 0.0 | n/a | n/a | 46 | 39.8 | 40.0 | 7 % | 7% | 7 % |
| Apr-21 | 15 | 0.7 | 0.0 | 0.4 | 0.0 | n/a | n/a | 48 | 24.4 | 21.0 | 17 % | 17 % | 17 % |

¹Data before - AUG-2018 is not included because during those months, the RTF data was combined with the WSH data. Data from AUG-2018 onward, is updated data pulled from the new BHA - Forensic Data System and is based on the number of periods individuals waited for competency services in jail.

Court Orders Signed is the number of court orders signed in the specified month and any additional in jail stays (i.e., periods of waiting for competency services in jail) starting in the specified month because a class member entered jail from the community while awaiting a court-ordered competency service.

^{4m}Days from order signature to" represents the number of days from the beginning of a period of waiting in jail for competency services to the specified timeframe (i.e., hospital receipt of order, hospital receipt of discovery, end of reporting month of incomplete referrals, and completion (or the end of a period of waiting in jail for competency services)).

4 Court Orders Completed is the number of cases completed in the month specified. Cases are completed if the client is admitted for services, the order is withdrawn or dismissed, or the client is no longer waiting for services in jail. Counts prior to AUG-18 are taken from previously reported classmember populations provided with monthly court report submissions. Counts since AUG-18 are from data recorded in the BHA Forensic Data System.

Srom AUG-2018 onward, the following data elements exclude periods of waiting for competency services in jail that have not yet ended: completion and the percent completed variables. Once the waiting period has ended, those cases will be included in the wait-

⁶From April 2015 April 2017, the inpatient evaluation and restoration compliance deadline was within 7 days from court order signature date. As of May 2017, DSHS compliance data are calculated and summarized in this table based on the modified deadline for inpatient competency evaluation and restoration services outlined in the order DSHS received on 4/26/2017 adopting the Mediated Settlement Agreement, Dkt. # 389, stating: "DSHS shall complete inpatient competency evaluation and restorations within the shorter of either a) 7 days from receipt of order or b) 14 days from signature of order". To comply with the new requirements, this report captures two additional sets of compliance information beginning in May, 2017. The first is percentage of orders completed within 7 days from receipt of order (if the order was received within 0 and 7 days from order signature date) (or 7 days from the beginning or notification of a period of waiting in jail). The second is percentage of all orders completed within either of the two compliance deadlines: 7 days from receipt of order (if the order was received within 0 and 7 days from order signature date) (or 7 days from the beginning or notification of a period of waiting in jail) or 14 days from order signature date (if the order was received after 7 days from order signature date).

On July 1, 2020, OCRP services debuted in two of the three Phase 1 regions of the Trueblood settlement, and on September 1, 2020, services debuted in the Southwest region. This month's report covers events from April 1 – April 30 and earlier. Table 4c. below is one of two OCRP data tables available in this monthly report.

As with any new program or process, it often takes some time to ensure all internal and external parties are functioning correctly within the new environment. As processes have been utilized in real world conditions, the courts, OCR providers, and our agencies have provided education and outreach where needed as well as adjusted processes to reflect lessons learned and actual operational experiences.

Table 4c. Class Member Status OCRP

TABLE 4c: Class Member Status Outpatient Competency Restoration Program (OCRP)¹

| MONTH | Court Orders Signed ² | hospital rec | eipt of order | Days from order signature to ³ : hospital receipt of discovery end of reporting month for incomplete referrals | | | | Court Orders Completed ⁴ | Days from or comp | - | Percent complete within 7 days from order signature date ^{5,6} | Percent completed within 7 days from receipt of order ^{5,6} | receipt of order |
|--------|-------------------------------------|--------------|---------------|---|--------|---------|--------|--|----------------------|--------|--|--|-------------------------------|
| | | Average | Median | Average | Median | Average | Median | | Average | Median | Signature date | receipt of order | from order signature date 5,6 |
| Jul-20 | 0 | n/a | n/a | n/a | n/a | n/a | n/a | 0 | n/a | n/a | n/a | n/a | n/a |
| Aug-20 | 2 | 0.0 | 0.0 | 0.0 | 0.0 | n/a | n/a | 1 | 4.0 | 4.0 | 100 % | 100 % | 100 % |
| Sep-20 | 2 | 0.0 | 0.0 | 0.0 | 0.0 | n/a | n/a | 3 | 6.3 | 7.0 | 100 % | 100 % | 100 % |
| Oct-20 | 0 | n/a | n/a | n/a | n/a | n/a | n/a | 0 | n/a | n/a | n/a | n/a | n/a |
| Nov-20 | 0 | n/a | n/a | n/a | n/a | n/a | n/a | 0 | n/a | n/a | n/a | n/a | n/a |
| Dec-20 | 2 | 5.0 | 5.0 | 0.0 | 0.0 | n/a | n/a | 2 | 3.5 | 3.5 | 100 % | 100 % | 100 % |
| Jan-21 | 0 | n/a | n/a | n/a | n/a | n/a | n/a | 0 | n/a | n/a | n/a | n/a | n/a |
| Feb-21 | 0 | n/a | n/a | n/a | n/a | n/a | n/a | 0 | n/a | n/a | n/a | n/a | n/a |
| Mar-21 | 0 | n/a | n/a | n/a | n/a | n/a | n/a | 0 | n/a | n/a | n/a | n/a | n/a |
| Apr-21 | 0 | n/a | n/a | n/a | n/a | n/a | n/a | 0 | n/a | n/a | n/a | n/a | n/a |

¹The OCRP was implemented July 1, 2020. The data are pulled from the BHA Forensic Data System and Navigator Case Management System and based on the number of periods individuals waited for competency services in jail.

Court Orders Signed is the number of court orders signed in the specified month and any additional in-jail stays (i.e., periods of waiting for competency services in jail) starting in the specified month because a class member entered jail from the community while awaiting a court-ordered competency service.

¹⁷Days from order signature to" represents the number of days from the beginning of a period of waiting in jail for competency services to the specified timeframe (i.e., hospital receipt of order, hospital receipt of discovery, end of reporting month of incomplete referrals, and completion (or the end of a period of waiting in jail for competency services)).

4 Court Orders Completed is the number of cases completed in the month specified. Cases are completed if the client is admitted for services, the order is withdrawn or dismissed, or the client is no longer waiting for services in jail. Counts are from data recorded in the BHA Forensic Data System and Navigator Case Management System.

The following data elements exclude periods of waiting for competency services in jail that have not yet ended: completion and the percent completed variables. Once the waiting period has ended, those cases will be included in the wait-time and percents. Saccording to the Settlement Agreement, "For criminal defendants waiting in jail, an offer of admission to the community outpatient restoration services program will occur within the constitutional timelines for restoration as outlined by the Federal Court." Therefore, this table captures the 3 compliance deadlines captured for inpatient competency restoration: 1) percent completed within 7 days from court order signature date (as stipulated from April 2015 to April 2017) and 2) percent of orders completed within 7 days from receipt of order (if the order was received within 0 and 7 days from order signature date) (or 7 days from the beginning or notification of a period of waiting in jail) and 3) percent of all orders completed within either of two compliance deadlines: 7 days from receipt of order (if the order was received within 0 and 7 days from order signature date) (or 7 days from the beginning or notification of a period of waiting in jail) or 14 days from order signature date (if the order was received after 7 days from order signature date) (from May 2017 onward as outlined in the order DSHS received on 4/26/2017 adopting the Mediated Settlement Agreement, Dkt. # 389).

Table 5. Class Member Status Eastern State Hospital – Jail-based Competency Evaluations

TABLE 5. Class Member Status Eastern State Hospital – Jail-based Competency Evaluations¹

| MONTH | Court Orders Signed ² | hasnital receipt of order hasnital receipt of discovery | | | | | | | | der signed to letion ⁵ | within 14 days from order signature date ^{5,6} | within 14 days from receipt of order ^{5,6} | within 14 days from receipt of order or 21 days from order |
|--------|-------------------------------------|---|--------|---------|--------|---------|--------|----|---------|--------------------------------------|---|---|---|
| | | Average | Median | Average | Median | Average | Median | | Average | Median | | | signature date ^{5,6} |
| Apr-20 | 21 | 0.6 | 0.0 | 1.0 | 1.0 | n/a | n/a | 34 | 11.3 | 9.5 | 85 % | 88 % | 91 % |
| May-20 | 39 | 0.3 | 0.0 | 1.1 | 1.0 | n/a | n/a | 31 | 11.0 | 8.0 | 90 % | 90 % | 90 % |
| Jun-20 | 47 | 0.8 | 0.0 | 1.9 | 1.0 | n/a | n/a | 32 | 11.2 | 10.5 | 72 % | 75 % | 88 % |
| Jul-20 | 53 | 0.6 | 0.0 | 1.5 | 0.5 | n/a | n/a | 65 | 12.7 | 10.0 | 71 % | 74 % | 88 % |
| Aug-20 | 68 | 0.5 | 0.0 | 1.4 | 0.0 | n/a | n/a | 47 | 14.4 | 10.0 | 70 % | 72 % | 79 % |
| Sep-20 | 77 | 0.8 | 0.0 | 1.8 | 0.0 | n/a | n/a | 86 | 12.3 | 9.5 | 77 % | 77 % | 85 % |
| Oct-20 | 74 | 1.3 | 0.0 | 1.6 | 1.0 | n/a | n/a | 79 | 13.6 | 10.0 | 78 % | 80 % | 89 % |
| Nov-20 | 68 | 1.5 | 1.0 | 2.0 | 1.0 | n/a | n/a | 62 | 11.6 | 12.0 | 77 % | 79 % | 85 % |
| Dec-20 | 50 | 1.6 | 1.0 | 2.1 | 1.0 | n/a | n/a | 62 | 14.1 | 12.5 | 58 % | 65 % | 71 % |
| Jan-21 | 81 | 1.5 | 1.0 | 1.8 | 1.0 | n/a | n/a | 76 | 12.8 | 13.0 | 70 % | 76 % | 83 % |
| Feb-21 | 80 | 0.8 | 0.0 | 1.5 | 1.0 | 63.0 | 63.0 | 72 | 12.8 | 13.0 | 65 % | 76 % | 82 % |
| Mar-21 | 83 | 1.1 | 1.0 | 1.5 | 1.0 | 46.5 | 46.5 | 80 | 12.1 | 11.0 | 69 % | 79 % | 88 % |
| Apr-21 | 62 | 0.9 | 1.0 | 1.4 | 1.0 | 9.6 | 5.5 | 75 | 14.0 | 13.0 | 69 % | 69 % | 80 % |

¹Data before - AUG-2018 is previously reported data from the legacy data systems. Data from AUG-2018 onward, is updated data pulled from the new BHA - Forensic Data System and is based on the number of periods individuals waited for competency services in

2 Court Orders Signed is the number of court orders signed in the specified month and any additional in-jail stays (i.e., periods of waiting for competency services in jail) starting in the specified month because a class member entered jail from the community while awaiting a court-ordered competency service.

⁵"Days from order signature to" represents the number of days from the beginning of a period of waiting in jail for competency services to the specified timeframe (i.e., hospital receipt of order, hospital receipt of discovery, end of reporting month of incomplete referrals, and completion (or the end of a period of waiting in jail for competency services)).

4 Court Orders Completed is the number of cases completed in the month specified. Cases are completed if the report is sent to the court, the order is withdrawn or dismissed, or the client is no longer waiting for services in jail. Counts prior to AUG-18 are taken from previously reported classmember populations provided with monthly court report submissions. Counts since AUG-18 are from data recorded in the BHA Forensic Data System.

Srom AUG-2018 onward, the following data elements exclude periods of waiting for competency services in jail that have not yet ended: completion and the percent completed variables. Once the waiting period has ended, those cases will be included in the waittime and percents.

⁶From April 2015 to June 2016, the in-jail evaluation compliance deadline was within 7 days from court order signature date. As of May 2017, DSHS compliance data are calculated and summarized in this table based on the modified deadline for in-jail competency evaluations outlined in the order DSHS received on 4/26/2017 adopting the Mediated Settlement Agreement, Dkt. # 389, stating: "DSHS shall complete in-jail competency evaluations within the shorter of either a) 14 days from receipt of order or b) 21 days from signature of order". To comply with the new requirements, this report captures two additional sets of compliance information beginning in May, 2017. The first is percentage of orders completed within 14 days from receipt of order (if the order was received within 0 and 7 days from order signature date) (or 14 days from the beginning or notification of a period of waiting in jail). The second is percentage of all orders completed within either of the two compliance deadlines: 14 days from receipt of order (if the order was received within 0 and 7 days from order signature date) (or 14 days from the beginning or notification of a period of waiting in jail) or 21 days from order signature date (if the order was received after 7 days from order signature date). In addition, starting in August 2018, the in-jail evaluation compliance calculations are adjusted based on Good Cause Extensions granted by the court.

Table 6. Class Member Status Eastern State Hospital – Inpatient Competency Services

TABLE 6. Class Member Status Eastern State Hospital – Inpatient Competency Services (Inpatient Evaluations)¹

| MONTH | Court Orders Signed ² | hospital rec | eipt of order | , | er signature to ³ : ot of discovery | | ing month for e referrals | Court Orders Completed 4 | Days from or compl | | from order | completed within 7 days from | receipt of order |
|--------|-------------------------------------|--------------|---------------|---------|---|---------|------------------------------|--------------------------|-----------------------|--------|----------------|------------------------------|-------------------------------|
| | | Average | Median | Average | Median | Average | Median | | Average | Median | Signature date | | from order signature date 5,6 |
| Apr-20 | 2 | 0.4 | 0.0 | 2.3 | 0.0 | n/a | n/a | 4 | 16.8 | 12.0 | 50 % | 50 % | 50 % |
| May-20 | 3 | 0.1 | 0.0 | 2.7 | 2.7 0.0 | | n/a | 3 | 48.3 | 44.0 | 0 % | 0 % | 0 % |
| Jun-20 | 16 | 0.8 | 0.0 | 1.1 | 0.0 | n/a | n/a | 2 | 108.0 | 108.0 | 0 % | 0 % | 0 % |
| Jul-20 | 13 | 0.6 | 0.0 | 6.6 | 0.0 | n/a | n/a | 5 | 36.4 | 28.0 | 20 % | 20 % | 40 % |
| Aug-20 | 2 | 0.7 | 0.0 | 7.4 | 0.0 | n/a | n/a | 11 | 66.2 | 55.0 | 0 % | 0 % | 0 % |
| Sep-20 | 11 | 0.7 | 0.0 | 7.3 | 0.0 | n/a | n/a | 15 | 48.2 | 62.0 | 13 % | 13 % | 13 % |
| Oct-20 | 23 | 0.8 | 0.0 | 5.9 | 0.0 | n/a | n/a | 17 | 32.9 | 7.0 | 24 % | 29 % | 59 % |
| Nov-20 | 12 | 0.5 | 0.0 | 7.1 | 0.0 | n/a | n/a | 7 | 86.1 | 84.0 | 0 % | 0 % | 0 % |
| Dec-20 | 14 | 0.5 | 0.0 | 5.8 | 0.0 | n/a | n/a | 19 | 49.8 | 35.0 | 0 % | 0 % | 0 % |
| Jan-21 | 17 | 0.5 | 0.0 | 0.6 | 0.0 | n/a | n/a | 10 | 49.1 | 40.5 | 10 % | 10 % | 20 % |
| Feb-21 | 14 | 0.4 | 0.0 | 0.5 | 0.0 | n/a | n/a | 29 | 46.0 | 45.0 | 0 % | 0 % | 17 % |
| Mar-21 | 23 | 0.6 | 0.0 | 0.6 | 0.0 | n/a | n/a | 18 | 27.6 | 22.5 | 11 % | 11 % | 17 % |
| Apr-21 | 8 | 0.7 | 1.0 | 0.6 | 0.0 | 14.0 | 13.0 | 22 | 29.9 | 29.0 | 5 % | 5 % | 14% |

¹Data before - AUG-2018 is previously reported data from the legacy data systems. Data from AUG-2018 onward, is updated data pulled from the new BHA - Forensic Data System and is based on the number of periods individuals waited for competency services in

2 Court Orders Signed is the number of court orders signed in the specified month and any additional in-jail stays (i.e., periods of waiting for competency services in jail) starting in the specified month because a class member entered jail from the community while awaiting a court-ordered competency service.

³"Days from order signature to" represents the number of days from the beginning of a period of waiting in jail for competency services to the specified timeframe (i.e., hospital receipt of order, hospital receipt of discovery, end of reporting month of incomplete referrals, and completion (or the end of a period of waiting in jail for competency services)).

4 Court Orders Completed is the number of cases completed in the month specified. Cases are completed if the client is admitted for services, the order is withdrawn or dismissed, or the client is no longer waiting for services in jail. Counts prior to AUG-18 are taken from previously reported classmember populations provided with monthly court report submissions. Counts since AUG-18 are from data recorded in the BHA Forensic Data System.

From AUG-2018 onward, the following data elements exclude periods of waiting for competency services in jail that have not yet ended: completion and the percent completed variables. Once the waiting period has ended, those cases will be included in the waittime and percents.

⁶From April 2015 April 2017, the inpatient evaluation and restoration compliance deadline was within 7 days from court order signature date. As of May 2017, DSHS compliance data are calculated and summarized in this table based on the modified deadline for inpatient competency evaluation and restoration services outlined in the order DSHS received on 4/26/2017 adopting the Mediated Settlement Agreement, Dkt. # 389, stating: "DSHS shall complete inpatient competency evaluation and restorations within the shorter of either a) 7 days from receipt of order or b) 14 days from signature of order". To comply with the new requirements, this report captures two additional sets of compliance information beginning in May, 2017. The first is percentage of orders completed within 7 days from receipt of order (if the order was received within 0 and 7 days from order signature date) (or 7 days from the beginning or notification of a period of waiting in jail). The second is percentage of all orders completed within either of the two compliance deadlines: 7 days from receipt of order (if the order was received within 0 and 7 days from order signature date) (or 7 days from the beginning or notification of a period of waiting in jail) or 14 days from order signature date (if the order was received after 7 days from order signature date).

Table 7. Class Member Status Eastern State Hospital – Inpatient Competency Restoration Services

TABLE 7. Class Member Status Eastern State Hospital – Inpatient Competency Services (Restorations)¹

| MONTH | Court Orders Signed ² | hospital rec | eipt of order | Days from orde hospital receip | er signature to ³ : ot of discovery | | ing month for e referrals | Court Orders Completed 4 | Days from or compl | - | Percent complete within 7 days from order signature date ^{5,6} | completed within 7 days from | receipt of order |
|--------|----------------------------------|--------------|---------------|-----------------------------------|---|---------|------------------------------|--------------------------|-----------------------|--------|--|------------------------------|--|
| | | Average | Median | Average | Median | Average | Median | | Average | Median | signature date | | from order signature date ^{5,6} |
| Apr-20 | 14 | 1.3 | 0.0 | 1.3 | 0.0 | n/a | n/a | 22 | 58.6 | 61.0 | 9 % | 9 % | 9 % |
| May-20 | 10 | 2.5 | 0.0 | 1.5 | 0.0 | n/a | n/a | 18 | 57.2 | 51.5 | 0 % | 0 % | 0 % |
| Jun-20 | 7 | 3.4 | 0.0 | 2.1 | 0.0 | n/a | n/a | 11 | 53.6 | 57.0 | 0 % | 0% | 0% |
| Jul-20 | 16 | 1.2 | 0.0 | 1.0 | 0.0 | n/a | n/a | 4 | 81.3 | 91.0 | 0 % | 0 % | 0% |
| Aug-20 | 15 | 0.8 | 0.0 | 0.7 | 0.0 | n/a | n/a | 13 | 49.2 | 48.0 | 15 % | 15 % | 15 % |
| Sep-20 | 28 | 0.7 | 0.0 | 0.5 | 0.0 | n/a | n/a | 24 | 62.1 | 62.0 | 4 % | 4 % | 4 % |
| Oct-20 | 19 | 0.9 | 0.0 | 0.2 | 0.0 | n/a | n/a | 7 | 36.3 | 36.0 | 0 % | 0 % | 0% |
| Nov-20 | 21 | 0.8 | 0.0 | 0.0 | 0.0 | n/a | n/a | 8 | 34.8 | 31.5 | 0 % | 0 % | 0% |
| Dec-20 | 12 | 0.8 | 0.0 | 0.2 | 0.0 | n/a | n/a | 37 | 71.6 | 80.0 | 3 % | 5 % | 5 % |
| Jan-21 | 19 | 1.8 | 1.0 | 0.3 | 0.0 | 99.0 | 99.0 | 20 | 52.0 | 73.0 | 30 % | 30 % | 30 % |
| Feb-21 | 15 | 3.2 | 1.0 | 1.5 | 0.0 | 99.0 | 99.0 | 19 | 66.5 | 81.0 | 11 % | 11 % | 11 % |
| Mar-21 | 16 | 3.3 | 1.0 | 1.4 | 0.0 | 72.5 | 72.5 | 26 | 37.9 | 34.5 | 12 % | 12 % | 12 % |
| Apr-21 | 24 | 2.6 | 1.0 | 1.5 | 0.0 | 17.6 | 9.0 | 19 | 34.5 | 37.0 | 5 % | 5 % | 11 % |

¹Data before - AUG-2018 is previously reported data from the legacy data systems. Data from AUG-2018 onward, is updated data pulled from the new BHA - Forensic Data System and is based on the number of periods individuals waited for competency services in

2 Court Orders Signed is the number of court orders signed in the specified month and any additional in-jail stays (i.e., periods of waiting for competency services in jail) starting in the specified month because a class member entered jail from the community while awaiting a court-ordered competency service.

³"Days from order signature to" represents the number of days from the beginning of a period of waiting in jail for competency services to the specified timeframe (i.e., hospital receipt of order, hospital receipt of discovery, end of reporting month of incomplete referrals, and completion (or the end of a period of waiting in jail for competency services)).

4 Court Orders Completed is the number of cases completed in the month specified. Cases are completed if the client is admitted for services, the order is withdrawn or dismissed, or the client is no longer waiting for services in jail. Counts prior to AUG-18 are taken from previously reported classmember populations provided with monthly court report submissions. Counts since AUG-18 are from data recorded in the BHA Forensic Data System.

From AUG-2018 onward, the following data elements exclude periods of waiting for competency services in jail that have not yet ended: completion and the percent completed variables. Once the waiting period has ended, those cases will be included in the waittime and percents.

⁶From April 2015 April 2017, the inpatient evaluation and restoration compliance deadline was within 7 days from court order signature date. As of May 2017, DSHS compliance data are calculated and summarized in this table based on the modified deadline for inpatient competency evaluation and restoration services outlined in the order DSHS received on 4/26/2017 adopting the Mediated Settlement Agreement, Dkt. # 389, stating: "DSHS shall complete inpatient competency evaluation and restorations within the shorter of either a) 7 days from receipt of order or b) 14 days from signature of order". To comply with the new requirements, this report captures two additional sets of compliance information beginning in May, 2017. The first is percentage of orders completed within 7 days from receipt of order (if the order was received within 0 and 7 days from order signature date) (or 7 days from the beginning or notification of a period of waiting in jail). The second is percentage of all orders completed within either of the two compliance deadlines: 7 days from receipt of order (if the order was received within 0 and 7 days from order signature date) (or 7 days from the beginning or notification of a period of waiting in jail) or 14 days from order signature date (if the order was received after 7 days from order signature date).

Table 8. Class Member Status at WSH and ESH (Totals) – Jail-based Competency Evaluations

TABLE 8. Class Member Status at WSH and ESH (Totals) – Jail-based Competency Evaluations¹

| MONTH | Court Orders Signed ² | hospital rec | eipt of order | | er signature to ³ : ot of discovery | | ing month for e referrals | Court Orders Completed 4 | Days from or comp | | within 14 days from order signature date ^{5,6} | within 14 days from receipt of order ^{5,6} | within 14 days from receipt of order or 21 days from order |
|--------|----------------------------------|--------------|---------------|---------|---|---------|------------------------------|--------------------------|----------------------|--------|---|---|---|
| | | Average | Median | Average | Median | Average | Median | | Average | Median | | | signature date ^{5,6} |
| Apr-20 | 204 | 0.5 | 0.0 | 0.8 | 0.0 | n/a | n/a | 184 | 13.3 | 13.0 | 66 % | 72 % | 73 % |
| May-20 | 241 | 0.4 | 0.0 | 0.6 | | | n/a | 231 | 13.8 | 13.0 | 68 % | 73 % | 74 % |
| Jun-20 | 287 | 0.7 | 0.0 | 1.1 | 0.0 | n/a | n/a | 276 | 12.2 | 13.0 | 82 % | 84 % | 86 % |
| Jul-20 | 349 | 0.6 | 0.0 | 0.9 | 0.0 | n/a | n/a | 332 | 12.2 | 12.0 | 78 % | 80 % | 84 % |
| Aug-20 | 358 | 0.3 | 0.0 | 0.6 | 0.0 | n/a | n/a | 339 | 11.8 | 12.0 | 84 % | 87 % | 90 % |
| Sep-20 | 386 | 0.5 | 0.0 | 0.8 | 0.0 | n/a | n/a | 378 | 11.9 | 12.0 | 80 % | 82 % | 85 % |
| Oct-20 | 402 | 0.8 | 0.0 | 1.0 | 0.0 | n/a | n/a | 410 | 12.8 | 13.0 | 81 % | 85 % | 89 % |
| Nov-20 | 314 | 0.8 | 0.0 | 1.2 | 0.0 | n/a | n/a | 319 | 12.1 | 13.0 | 78 % | 81 % | 85 % |
| Dec-20 | 292 | 0.7 | 0.0 | 0.9 | 0.0 | n/a | n/a | 329 | 13.2 | 13.0 | 71 % | 81 % | 83 % |
| Jan-21 | 347 | 0.6 | 0.0 | 0.8 | 0.0 | n/a | n/a | 321 | 12.8 | 13.0 | 74 % | 78 % | 81 % |
| Feb-21 | 304 | 0.5 | 0.0 | 0.8 | 0.0 | 63.0 | 63.0 | 320 | 12.2 | 13.0 | 81 % | 86 % | 88 % |
| Mar-21 | 428 | 0.6 | 0.0 | 0.8 | 0.0 | 46.5 | 46.5 | 390 | 11.2 | 12.0 | 86 % | 91 % | 94 % |
| Apr-21 | 383 | 0.5 | 0.0 | 0.7 | 0.0 | 5.6 | 3.5 | 409 | 12.3 | 13.0 | 81 % | 85 % | 88 % |

¹Data before - AUG-2018 is previously reported data from the legacy data systems. Data from AUG-2018 onward, is updated data pulled from the new BHA - Forensic Data System and is based on the number of periods individuals waited for competency services in

2 Court Orders Signed is the number of court orders signed in the specified month and any additional in-jail stays (i.e., periods of waiting for competency services in jail) starting in the specified month because a class member entered jail from the community while awaiting a court-ordered competency service.

⁵"Days from order signature to" represents the number of days from the beginning of a period of waiting in jail for competency services to the specified timeframe (i.e., hospital receipt of order, hospital receipt of discovery, end of reporting month of incomplete referrals, and completion (or the end of a period of waiting in jail for competency services)).

4 Court Orders Completed is the number of cases completed in the month specified. Cases are completed if the report is sent to the court, the order is withdrawn or dismissed, or the client is no longer waiting for services in jail. Counts prior to AUG-18 are taken from previously reported classmember populations provided with monthly court report submissions. Counts since AUG-18 are from data recorded in the BHA Forensic Data System.

Srom AUG-2018 onward, the following data elements exclude periods of waiting for competency services in jail that have not yet ended: completion and the percent completed variables. Once the waiting period has ended, those cases will be included in the waittime and percents.

⁶From April 2015 to June 2016, the in-jail evaluation compliance deadline was within 7 days from court order signature date. As of May 2017, DSHS compliance data are calculated and summarized in this table based on the modified deadline for in-jail competency evaluations outlined in the order DSHS received on 4/26/2017 adopting the Mediated Settlement Agreement, Dkt. # 389, stating: "DSHS shall complete in-jail competency evaluations within the shorter of either a) 14 days from receipt of order or b) 21 days from signature of order". To comply with the new requirements, this report captures two additional sets of compliance information beginning in May, 2017. The first is percentage of orders completed within 14 days from receipt of order (if the order was received within 0 and 7 days from order signature date) (or 14 days from the beginning or notification of a period of waiting in jail). The second is percentage of all orders completed within either of the two compliance deadlines: 14 days from receipt of order (if the order was received within 0 and 7 days from order signature date) (or 14 days from the beginning or notification of a period of waiting in jail) or 21 days from order signature date (if the order was received after 7 days from order signature date). In addition, starting in August 2018, the in-jail evaluation compliance calculations are adjusted based on Good Cause Extensions granted by the court.

Table 9. Class Member Status at WSH and ESH State Hospital (Totals) – Inpatient Competency Evaluation

TABLE 9. Class Member Status at WSH and ESH State Hospital (Totals) – Inpatient Services (Inpatient Evaluations)²

| MONTH | Court Orders Signed ² | hospital rec | eipt of order | | er signature to ³ : ot of discovery | | ing month for e referrals | Court Orders Completed ⁴ | Days from or compl | | Percent complete within 7 days from order | Percent completed within 7 days from receipt of order 5,6 | or within 14 days |
|--------|-------------------------------------|--------------|---------------|---------|---|---------|------------------------------|--|-----------------------|--------|---|---|-------------------------------|
| | Apr-20 6 | Average | Median | Average | Median | Average | Median | | Average | Median | Jiginature date | | from order signature date 5,6 |
| Apr-20 | 6 | 0.3 | 0.0 | 1.4 | 0.0 | n/a | n/a | 4 | 16.8 | 12.0 | 50 % | 50 % | 50 % |
| May-20 | 7 | 0.3 | 0.0 | 1.5 | 1.5 0.0 | | n/a | 4 | 36.3 | 30.0 | 25 % | 25 % | 25 % |
| Jun-20 | 26 | 0.7 | 0.0 | 0.8 | 0.0 | n/a | n/a | 10 | 65.7 | 55.5 | 0 % | 0 % | 0 % |
| Jul-20 | 18 | 0.5 | 0.0 | 4.2 | 0.0 | n/a | n/a | 8 | 39.5 | 31.5 | 13 % | 13 % | 25 % |
| Aug-20 | 9 | 0.6 | 0.0 | 4.2 | 0.0 | n/a | n/a | 22 | 91.1 | 80.0 | 0 % | 0 % | 0 % |
| Sep-20 | 18 | 0.7 | 0.0 | 4.6 | 0.0 | n/a | n/a | 22 | 52.6 | 63.5 | 9 % | 9 % | 9 % |
| Oct-20 | 38 | 0.9 | 0.0 | 3.9 | 0.0 | n/a | n/a | 30 | 42.4 | 34.0 | 13 % | 17 % | 33 % |
| Nov-20 | 27 | 0.7 | 0.0 | 4.0 | 0.0 | n/a | n/a | 18 | 51.7 | 37.0 | 6 % | 6 % | 6 % |
| Dec-20 | 31 | 0.4 | 0.0 | 3.0 | 0.0 | n/a | n/a | 29 | 46.1 | 35.0 | 3 % | 3 % | 3 % |
| Jan-21 | 31 | 0.4 | 0.0 | 0.3 | 0.0 | n/a | n/a | 25 | 57.6 | 61.0 | 4 % | 4 % | 8 % |
| Feb-21 | 23 | 0.4 | 0.0 | 0.4 | 0.0 | n/a | n/a | 45 | 43.1 | 41.0 | 2 % | 2 % | 13 % |
| Mar-21 | 37 | 0.5 | 0.0 | 0.8 | 0.0 | 37.0 | 37.0 | 32 | 43.4 | 39.0 | 6 % | 6 % | 9 % |
| Apr-21 | 18 | 0.5 | 0.0 | 0.8 | 0.0 | 20.0 | 21.0 | 41 | 32.1 | 30.0 | 2 % | 2 % | 7% |

¹Data before - AUG-2018 is previously reported data from the legacy data systems. Data from AUG-2018 onward, is updated data pulled from the new BHA - Forensic Data System and is based on the number of periods individuals waited for competency services in

2 Court Orders Signed is the number of court orders signed in the specified month and any additional in-jail stays (i.e., periods of waiting for competency services in jail) starting in the specified month because a class member entered jail from the community while awaiting a court-ordered competency service.

³"Days from order signature to" represents the number of days from the beginning of a period of waiting in jail for competency services to the specified timeframe (i.e., hospital receipt of order, hospital receipt of discovery, end of reporting month of incomplete referrals, and completion (or the end of a period of waiting in jail for competency services)).

4 Court Orders Completed is the number of cases completed in the month specified. Cases are completed if the client is admitted for services, the order is withdrawn or dismissed, or the client is no longer waiting for services in jail. Counts prior to AUG-18 are taken from previously reported classmember populations provided with monthly court report submissions. Counts since AUG-18 are from data recorded in the BHA Forensic Data System.

From AUG-2018 onward, the following data elements exclude periods of waiting for competency services in jail that have not yet ended: completion and the percent completed variables. Once the waiting period has ended, those cases will be included in the waittime and percents.

⁶From April 2015 April 2017, the inpatient evaluation and restoration compliance deadline was within 7 days from court order signature date. As of May 2017, DSHS compliance data are calculated and summarized in this table based on the modified deadline for inpatient competency evaluation and restoration services outlined in the order DSHS received on 4/26/2017 adopting the Mediated Settlement Agreement, Dkt. # 389, stating: "DSHS shall complete inpatient competency evaluation and restorations within the shorter of either a) 7 days from receipt of order or b) 14 days from signature of order". To comply with the new requirements, this report captures two additional sets of compliance information beginning in May, 2017. The first is percentage of orders completed within 7 days from receipt of order (if the order was received within 0 and 7 days from order signature date) (or 7 days from the beginning or notification of a period of waiting in jail). The second is percentage of all orders completed within either of the two compliance deadlines: 7 days from receipt of order (if the order was received within 0 and 7 days from order signature date) (or 7 days from the beginning or notification of a period of waiting in jail) or 14 days from order signature date (if the order was received after 7 days from order signature date).

Table 10. Class Member Status at WSH and ESH State Hospital, and RTFs (Totals) – Inpatient Competency **Restoration Services**

TABLE 10. Class Member Status at WSH and ESH State Hospital, and RTFs (Totals) – Inpatient Services (Restorations)²

| MONTH | Court Orders Signed ² | hospital rec | eipt of order | | er signature to ³ : ot of discovery | | ing month for te referrals | Court Orders Completed 4 | | der signed to letion ⁵ | Percent complete within 7 days from order signature date ^{5,6} | completed within 7 days from | receipt of order |
|--------|-------------------------------------|--------------|---------------|---------|---|---------|-------------------------------|--------------------------|---------|--------------------------------------|---|------------------------------|-------------------------------|
| | | Average | Median | Average | Median | Average | Median | | Average | Median | Signature date | | from order signature date 5,6 |
| Apr-20 | 81 | 1.6 | 0.0 | 1.9 | 0.0 | n/a | n/a | 76 | 43.6 | 39.0 | 11 % | 12 % | 12 % |
| May-20 | 58 | 1.7 | 0.0 | 1.7 | | | n/a | 64 | 56.5 | 43.0 | 0 % | 0 % | 0 % |
| Jun-20 | 72 | 1.8 | 0.0 | 1.7 | 0.0 | n/a | n/a | 75 | 70.4 | 69.0 | 4 % | 4 % | 4% |
| Jul-20 | 105 | 4.1 | 0.0 | 1.5 | 0.0 | n/a | n/a | 82 | 39.0 | 32.0 | 5 % | 5 % | 11 % |
| Aug-20 | 115 | 2.1 | 0.0 | 0.6 | 0.0 | n/a | n/a | 111 | 61.5 | 38.0 | 6 % | 6 % | 6% |
| Sep-20 | 125 | 2.1 | 0.0 | 0.6 | 0.0 | n/a | n/a | 128 | 46.9 | 36.5 | 7 % | 7 % | 8% |
| Oct-20 | 164 | 2.2 | 0.0 | 1.0 | 0.0 | n/a | n/a | 111 | 38.7 | 31.0 | 12 % | 12 % | 13 % |
| Nov-20 | 111 | 2.1 | 0.0 | 0.6 | 0.0 | 163.0 | 163.0 | 116 | 39.7 | 29.5 | 12 % | 10 % | 12 % |
| Dec-20 | 118 | 1.5 | 0.0 | 0.6 | 0.0 | 163.0 | 163.0 | 132 | 46.7 | 43.0 | 9 % | 11 % | 11 % |
| Jan-21 | 108 | 1.7 | 0.0 | 0.7 | 0.0 | 131.0 | 131.0 | 110 | 55.8 | 54.0 | 8 % | 8% | 9 % |
| Feb-21 | 130 | 1.1 | 0.0 | 0.4 | 0.0 | 131.0 | 131.0 | 126 | 49.1 | 37.0 | 14 % | 14 % | 14 % |
| Mar-21 | 121 | 1.1 | 0.0 | 0.3 | 0.0 | 47.5 | 36.0 | 176 | 48.9 | 43.0 | 9 % | 10 % | 10 % |
| Apr-21 | 127 | 0.8 | 0.0 | 0.4 | 0.0 | 18.2 | 15.5 | 153 | 35.5 | 39.0 | 10 % | 11 % | 12 % |

¹Data before - AUG-2018 is previously reported data from the legacy data systems. Data from AUG-2018 onward, is updated data pulled from the new BHA - Forensic Data System and is based on the number of periods individuals waited for competency services in

2 Court Orders Signed is the number of court orders signed in the specified month and any additional in-jail stays (i.e., periods of waiting for competency services in jail) starting in the specified month because a class member entered jail from the community while awaiting a court-ordered competency service.

^{3m}Days from order signature to" represents the number of days from the beginning of a period of waiting in jail for competency services to the specified timeframe (i.e., hospital receipt of order, hospital receipt of discovery, end of reporting month of incomplete referrals, and completion (or the end of a period of waiting in jail for competency services)).

4 Court Orders Completed is the number of cases completed in the month specified. Cases are completed if the client is admitted for services, the order is withdrawn or dismissed, or the client is no longer waiting for services in jail. Counts prior to AUG-18 are taken from previously reported classmember populations provided with monthly court report submissions. Counts since AUG-18 are from data recorded in the BHA Forensic Data System.

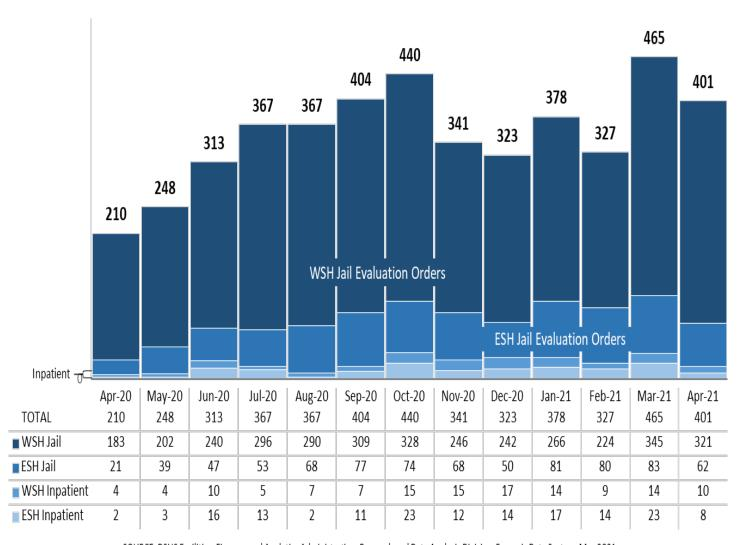
5 From AUG-2018 onward, the following data elements exclude periods of waiting for competency services in jail that have not yet ended: completion and the percent completed variables. Once the waiting period has ended, those cases will be included in the waittime and percents.

⁶From April 2015 April 2017, the inpatient evaluation and restoration compliance deadline was within 7 days from court order signature date. As of May 2017, DSHS compliance data are calculated and summarized in this table based on the modified deadline for inpatient competency evaluation and restoration services outlined in the order DSHS received on 4/26/2017 adopting the Mediated Settlement Agreement, Dkt. # 389, stating: "DSHS shall complete inpatient competency evaluation and restorations within the shorter of either a) 7 days from receipt of order or b) 14 days from signature of order". To comply with the new requirements, this report captures two additional sets of compliance information beginning in May, 2017. The first is percentage of orders completed within 7 days from receipt of order (if the order was received within 0 and 7 days from order signature date) (or 7 days from the beginning or notification of a period of waiting in jail). The second is percentage of all orders completed within either of the two compliance deadlines: 7 days from receipt of order (if the order was received within 0 and 7 days from order signature date) (or 7 days from the beginning or notification of a period of waiting in jail) or 14 days from order signature date (if the order was received after 7 days from order signature date).

CLASS MEMBER STATUS DATA GRAPHS

The following figures, Figures 1-6, present "first look" April data. The data are subject to change as they mature over a longer time horizon.

Figure 1. Signed Evaluation Orders for Trueblood Class Members

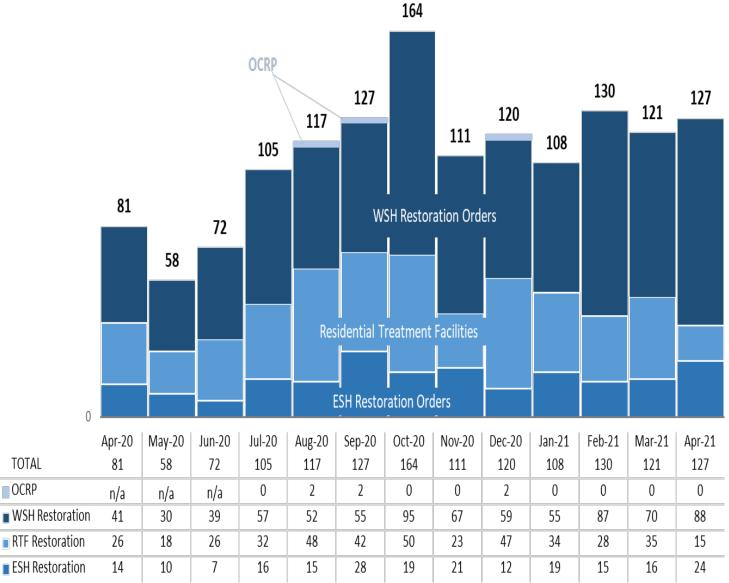


SOURCE: DSHS Facilities, Finance, and Analytics Administration, Research and Data Analysis Division, Forensic Data System, May 2021.

On July 1, 2020, OCRP services debuted in two of the three Phase 1 regions of the Trueblood settlement, and on September 1, 2020, services debuted in the Southwest region. This month's report covers events from April 1 - April 30 and earlier. Figures 2, 5, and 6 on the following pages represent the visual presentation of OCRP data in this month's report.

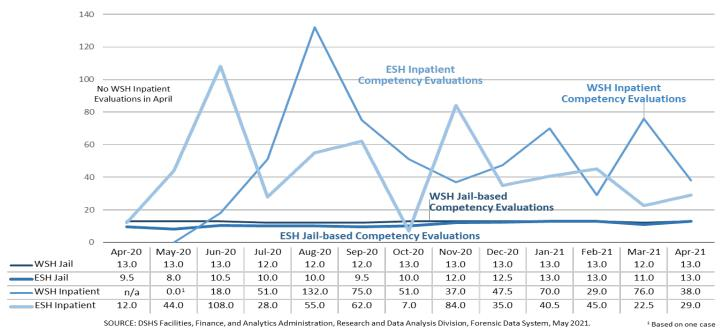
As with any new program or process, it often takes some time to ensure all internal and external parties are functioning correctly within the new environment. As processes have been utilized in real world conditions, the courts, OCR providers, and our agencies have provided education and outreach where needed as well as adjusted processes to reflect lessons learned and actual operational experiences.

Figure 2. Signed Restoration Orders for Trueblood Class Members



SOURCE: DSHS Facilities, Finance, and Analytics Administration, Research and Data Analysis Division, Forensic Data System, May 2021.

Figure 3. Median Days from Court Order Signature to Completed Evaluation



¹ Based on one case

Figure 4. Average Days from Court Order Signature to Completed Evaluation

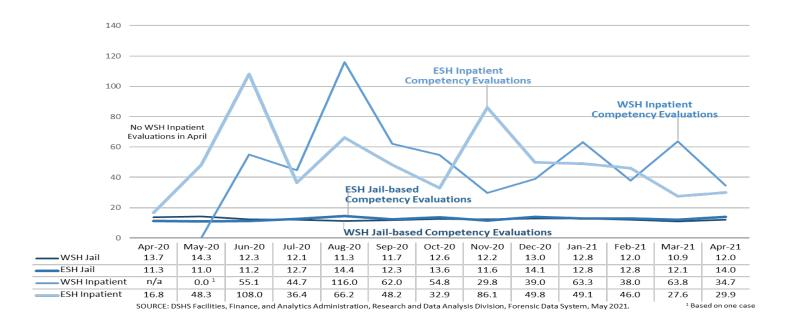


Figure 5. Median Days from Court Order Signature to Completed Restoration

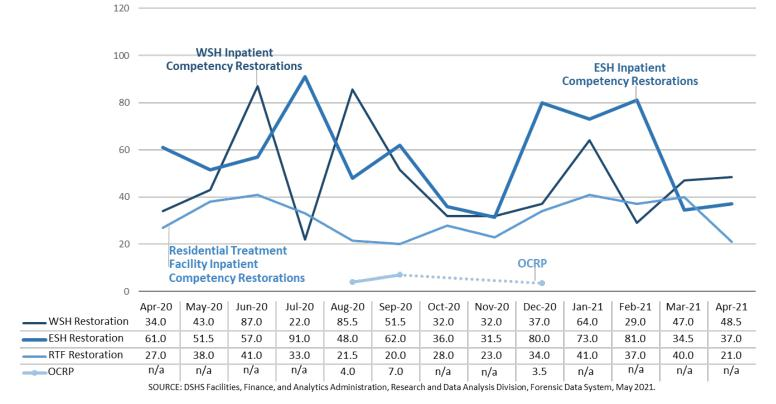
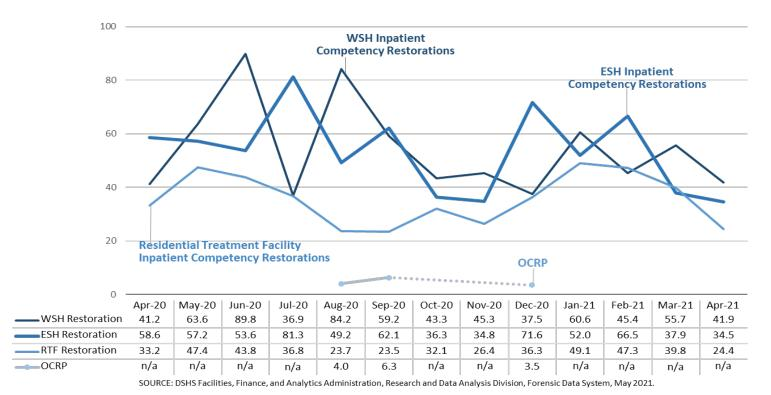


Figure 6. Average Days from Court Order Signature to Completed Restoration



TABLES 11-14: SUMMARY OF JAIL EVALUATIONS, IN-PATIENT EVALUATIONS, AND RESTORATIONS BY MONTH SINCE FEBRUARY 2016

The data presented in this section, from Tables 11-14 (percent days or less), are based on the month that the Court Order was signed and will therefore be different from the data shown previously in Tables 2-10, which are based on the month the order packet was completed. April numbers are first look, and percentages may change as many cases (those with orders at the end of the month) will close within the seven or fourteen day window. A rolling thirteen months is displayed in Tables 11-14.

Table 11. Total Completed Jail Evaluation Orders by Month Court Order Signed

BY START MONTH

TABLE 11. TOTAL COMPLETED JAIL EVALUATION ORDERS BY MONTH COURT ORDER SIGNED¹

| MONTH | Court Orders Signed ² | 14 DAYS OR LESS FROM ORDER SIGNATURE DATE ³ | PERCENT 14 DAYS OR LESS FROM ORDER SIGNATURE DATE ³ | ORDERS COMPLETED WITHIN 14 DAYS FROM RECEIPT OF ORDER ^{3,4} | PERCENT COMPLETED WITHIN 14 DAYS FROM RECEIPT OF ORDER ^{3,4} | ORDERS COMPLETED WITHIN 14 DAYS FROM RECEIPT OF ORDER OR WITHIN 21 DAYS FROM ORDER SIGNATURE DATE ^{3,4} | PERCENT COMPLETED WITHIN 14 DAYS FROM RECEIPT OF ORDER OR WITHIN 21 DAYS FROM ORDER SIGNATURE DATE ^{3,4} |
|--------|----------------------------------|---|--|--|---|---|--|
| Apr-20 | 204 | 128 | 63 % | 138 | 68 % | 140 | 69 % |
| May-20 | 241 | 187 | 78 % | 194 | 80 % | 199 | 83 % |
| Jun-20 | 287 | 225 | 78 % | 232 | 81 % | 239 | 83 % |
| Jul-20 | 349 | 290 | 83 % | 296 | 85 % | 312 | 89 % |
| Aug-20 | 358 | 292 | 82 % | 303 | 85 % | 312 | 87 % |
| Sep-20 | 386 | 308 | 80 % | 320 | 83 % | 337 | 87 % |
| Oct-20 | 402 | 324 | 81 % | 337 | 84 % | 349 | 87 % |
| Nov-20 | 314 | 224 | 71 % | 247 | 79 % | 255 | 81 % |
| Dec-20 | 292 | 219 | 75 % | 234 | 80 % | 245 | 84 % |
| Jan-21 | 347 | 282 | 81 % | 296 | 85 % | 300 | 86 % |
| Feb-21 | 304 | 238 | 78 % | 256 | 84 % | 271 | 89 % |
| Mar-21 | 428 | 355 | 83 % | 375 | 88 % | 387 | 90 % |
| Apr-21 | 383 | 251 | 66 % | 259 | 68 % | 263 | 69 % |

¹Data before - AUG-2018 is previously reported data from the legacy data systems. Data from AUG-2018 onward, is updated data pulled from the new BHA - Forensic Data System and is based on the number of periods individuals waited for competency services in jail.

⁴From April 2015 to June 2016, the in-jail evaluation compliance deadline was within 7 days from court order signature date, and from July 2016 to April 2017, the in-jail evaluation compliance deadline was within 14 days from court order signature date. As of May 2017, DSHS compliance data are calculated and summarized in this table based on the modified deadline for in-jail competency evaluations outlined in the order DSHS received on 4/26/2017 adopting the Mediated Settlement Agreement, Dkt. # 389, stating: "DSHS shall complete in-jail competency evaluations within the shorter of either a) 14 days from receipt of order or b) 21 days from signature of order". To comply with the new requirements, this report captures two additional sets of compliance information beginning in May, 2017. The first is percentage of orders completed within 14 days from receipt of order (if the order was received within 0 and 7 days from order signature date) (or 14 days from the beginning or notification of a period of waiting in jail). The second is percentage of all orders completed within either of the two compliance deadlines: 14 days from receipt of order (if the order was received within 0 and 7 days from order signature date) (or 14 days from the beginning or notification of a period of waiting in jail) or 21 days from order signature date (if the order was received after 7 days from order signature date). In addition, starting in August 2018, the in-jail evaluation compliance calculations are adjusted based on Good Cause Extensions granted by the court.

²Court Orders Signed is the number of court orders signed in the specified month and any additional in-jail stays (i.e., periods of waiting for competency services in jail) starting in the specified month because a class member entered jail from the community while awaiting a court-ordered competency service.

³From AUG-2018 onward, the following data elements exclude periods of waiting for competency services in jail that have not yet ended: orders completed and percent completed variables. Once the waiting period has ended, those cases will be included in the wait-time and percents.

1

1

1

1

0

3

9

1

1

2

6

4

2

17 %

14 %

4 %

6%

0%

17 %

24 %

4 %

3 %

6%

26 %

11 %

Table 12. Total Completed Inpatient Evaluation Orders by Month Court Order Signed

17 %

14 %

0 %

6%

0 %

11 %

11 %

4 %

3 %

3 %

4 %

8%

0%

MONTH

Apr-20

May-20

Jun-20

Jul-20

Aug-20

Sep-20 Oct-20

Nov-20 Dec-20

Jan-21

Feb-21

Mar-21

Apr-21

6

7

26

18

9

18

38

27

31

31

23

37

18

1

1

0

1

0

2

4

1

1

1

1

3

0

| TABLE 12. TOTA | L COMPLETED INI | PATIENT EVALUAT | TION ORDERS BY | MONTH COURT C | RDER SIGNED ^{1,2} | |
|----------------------------------|---|--|---|--|---|--|
| Court Orders Signed ¹ | 7 DAYS OR LESS FROM ORDER SIGNATURE DATE | PERCENT 7 DAYS OR LESS FROM ORDER SIGNATURE DATE | ORDERS COMPLETED WITHIN 7 DAYS FROM RECEIPT OF ORDER ^{1,2} | PERCENT COMPLETED WITHIN 7 DAYS FROM RECEIPT OF ORDER ^{1,2} | ORDERS COMPLETED WITHIN 7 DAYS FROM RECEIPT OF ORDER OR WITHIN 14 DAYS FROM ORDER SIGNATURE DATE ^{1,2} | PERCENT COMPLETED WITHIN 7 DAYS FROM RECEIPT OF ORDER OR WITHIN 14 DAYS FROM ORDER SIGNATURE DATE ^{1,2} |

1

1

0

1

0

2

5

1

1

1

1

3

0

17 %

14 %

0 %

6%

0 %

11 %

13 %

4 %

3 %

3 %

4 %

8%

0%

¹Data before - AUG-2018 is previously reported data from the legacy data systems. Data from AUG-2018 onward, is updated data pulled from the new BHA - Forensic Data System and is based on the number of periods individuals waited for competency services in jail.

²Court Orders Signed is the number of court orders signed in the specified month and any additional in-jail stays (i.e., periods of waiting for competency services in jail) starting in the specified month because a class member entered jail from the community while awaiting a court-ordered competency service.

³From AUG-2018 onward, the following data elements exclude periods of waiting for competency services in jail that have not yet ended: orders completed and percent completed variables. Once the waiting period has ended, those cases will be included in the wait-time and percents.

⁴From April 2015 April 2017, the inpatient evaluation and restoration compliance deadline was within 7 days from court order signature date. As of May 2017, DSHS compliance data are calculated and summarized in this table based on the modified deadline for inpatient competency evaluation and restoration services outlined in the order DSHS received on 4/26/2017 adopting the Mediated Settlement Agreement, Dkt. # 389, stating: "DSHS shall complete inpatient competency evaluation and restorations within the shorter of either a) 7 days from receipt of order or b) 14 days from signature of order". To comply with the new requirements, this report captures two additional sets of compliance information beginning in May, 2017. The first is percentage of orders completed within 7 days from receipt of order (if the order was received within 0 and 7 days from order signature date) (or 7 days from the beginning or notification of a period of waiting in jail). The second is percentage of all orders completed within either of the two compliance deadlines: 7 days from receipt of order (if the order was received within 0 and 7 days from order signature date) (or 7 days from the beginning or notification of a period of waiting in jail) or 14 days from order signature date (if the order was received after 7 days from order signature date).

Table 13. Total Completed Restoration Orders by Month Court Order Signed

| | TABLE 13. | TOTAL COMPLETE | ED RESTORATION | ORDERS BY MON | ITH COURT ORDE | R SIGNED ^{1,2} | |
|--------|----------------------------------|---|--|---|--|---|--|
| MONTH | Court Orders Signed ¹ | 7 DAYS OR LESS FROM ORDER SIGNATURE DATE | PERCENT 7 DAYS OR LESS FROM ORDER SIGNATURE DATE | ORDERS COMPLETED WITHIN 7 DAYS FROM RECEIPT OF ORDER ^{1,2} | PERCENT COMPLETED WITHIN 7 DAYS FROM RECEIPT OF ORDER ^{1,2} | ORDERS COMPLETED WITHIN 7 DAYS FROM RECEIPT OF ORDER OR WITHIN 14 DAYS FROM ORDER SIGNATURE DATE ^{1,2} | PERCENT COMPLETED WITHIN 7 DAYS FROM RECEIPT OF ORDER OR WITHIN 14 DAYS FROM ORDER SIGNATURE DATE ^{1,2} |
| Apr-20 | 81 | 8 | 10 % | 9 | 11 % | 9 | 11 % |
| May-20 | 58 | 1 | 2 % | 1 | 2 % | 1 | 2 % |
| Jun-20 | 72 | 2 | 3 % | 2 | 3 % | 2 | 3 % |
| Jul-20 | 105 | 6 | 6 % | 6 | 6 % | 11 | 10 % |
| Aug-20 | 115 | 6 | 5 % | 6 | 5 % | 6 | 5 % |
| Sep-20 | 125 | 13 | 10 % | 13 | 10 % | 14 | 11 % |
| Oct-20 | 164 | 11 | 7 % | 11 | 7 % | 12 | 7 % |
| Nov-20 | 111 | 13 | 12 % | 11 | 10 % | 13 | 12 % |
| Dec-20 | 118 | 12 | 10 % | 14 | 12 % | 14 | 12 % |
| Jan-21 | 108 | 12 | 11 % | 12 | 11 % | 13 | 12 % |
| Feb-21 | 130 | 15 | 12 % | 16 | 12 % | 16 | 12 % |
| Mar-21 | 121 | 16 | 13 % | 17 | 14 % | 18 | 15 % |

¹Data before - AUG-2018 is previously reported data from the legacy data systems. Data from AUG-2018 onward, is updated data pulled from the new BHA - Forensic Data System and is based on the number of periods individuals waited for competency services in jail.

16

13 %

12 %

On July 1, 2020, OCRP services debuted in two of the three Phase 1 regions of the Trueblood settlement, and on September 1, 2020, services debuted in the Southwest region. This month's report covers events from April 1 – April 30 and earlier. Table 14. below is one of two OCRP data tables available in this monthly report.

127

²Court Orders Signed is the number of court orders signed in the specified month and any additional in-jail stays (i.e., periods of waiting for competency services in jail) starting in the specified month because a class member entered jail from the community while awaiting a court-ordered competency service.

³From AUG-2018 onward, the following data elements exclude periods of waiting for competency services in jail that have not yet ended: orders completed and percent completed variables. Once the waiting period has ended, those cases will be included in the wait-time and percents.

⁴From April 2015 April 2017, the inpatient evaluation and restoration compliance deadline was within 7 days from court order signature date. As of May 2017, DSHS compliance data are calculated and summarized in this table based on the modified deadline for inpatient competency evaluation and restoration services outlined in the order DSHS received on 4/26/2017 adopting the Mediated Settlement Agreement, Dkt. # 389, stating: "DSHS shall complete inpatient competency evaluation and restorations within the shorter of either a) 7 days from receipt of order or b) 14 days from signature of order". To comply with the new requirements, this report captures two additional sets of compliance information beginning in May, 2017. The first is percentage of orders completed within 7 days from receipt of order (if the order was received within 0 and 7 days from order signature date) (or 7 days from the beginning or notification of a period of waiting in jail). The second is percentage of all orders completed within either of the two compliance deadlines: 7 days from receipt of order (if the order was received within 0 and 7 days from order signature date) (or 7 days from order signature date).

As with any new program or process, it often takes some time to ensure all internal and external parties are functioning correctly within the new environment. As processes have been utilized in real world conditions, the courts, OCR providers, and our agencies have provided education and outreach where needed as well as adjusted processes to reflect lessons learned and actual operational experiences.

Table 14. OCRP Completed Restoration Orders by Month Court Order Signed

TABLE 14. OUTPATIENT COMPETENCY RESTORATION PROGRAM COMPLETED RESTORATION ORDERS BY MONTH COURT ORDER SIGNED¹

| MONTH | Court Orders Signed ¹ | 7 DAYS OR LESS FROM ORDER SIGNATURE DATE | PERCENT 7 DAYS OR LESS FROM ORDER SIGNATURE DATE | ORDERS COMPLETED WITHIN 7 DAYS FROM RECEIPT OF ORDER ^{1,2} | PERCENT COMPLETED WITHIN 7 DAYS FROM RECEIPT OF ORDER ^{1,2} | ORDERS COMPLETED WITHIN 7 DAYS FROM RECEIPT OF ORDER OR WITHIN 14 DAYS FROM ORDER SIGNATURE DATE ^{1,2} | PERCENT COMPLETED WITHIN 7 DAYS FROM RECEIPT OF ORDER OR WITHIN 14 DAYS FROM ORDER SIGNATURE DATE ^{1,2} |
|--------|----------------------------------|---|--|---|--|---|--|
| Jul-20 | 0 | 0 | n/a | 0 | n/a | 0 | n/a |
| Aug-20 | 2 | 2 | 100 % | 2 | 100 % | 2 | 100 % |
| Sep-20 | 2 | 2 | 100 % | 2 | 100 % | 2 | 100 % |
| Oct-20 | 0 | 0 | n/a | 0 | n/a | 0 | n/a |
| Nov-20 | 0 | 0 | n/a | 0 | n/a | 0 | n/a |
| Dec-20 | 2 | 2 | 100 % | 2 | 100 % | 2 | 100 % |
| Jan-21 | 0 | 0 | n/a | 0 | n/a | 0 | n/a |
| Feb-21 | 0 | 0 | n/a | 0 | n/a | 0 | n/a |
| Mar-21 | 0 | 0 | n/a | 0 | n/a | 0 | n/a |
| Apr-21 | 0 | 0 | n/a | 0 | n/a | 0 | n/a |

¹The OCRP was implemented July 1, 2020. The data are pulled from the BHA Forensic Data System and Navigator Case Management System and based on the number of periods individuals waited for competency services in jail.

²Court Orders Signed is the number of court orders signed in the specified month and any additional in-jail stays (i.e., periods of waiting for competency services in jail) starting in the specified month because a class member entered jail from the community while awaiting a court-ordered competency service.

³The following data elements exclude periods of waiting for competency services in jail that have not yet ended: orders completed and percent completed variables. Once the waiting period has ended, those cases will be included in the wait-time and percents.

⁴According to the Settlement Agreement, "For criminal defendants waiting in jail, an offer of admission to the community outpatient restoration services program will occur within the constitutional timelines for restoration as outlined by the Federal Court." Therefore, this table captures the 3 compliance deadlines captured for inpatient competency restoration: 1) number and percent completed within 7 days from court order signature date (as stipulated from April 2015 to April 2017) and 2) number and percent of orders completed within 7 days from receipt of order (if the order was received within 0 and 7 days from order signature date) (or 7 days from the beginning or notification of a period of waiting in jail) and 3) the number and percent of all orders completed within either of two compliance deadlines: 7 days from receipt of order (if the order was received within 0 and 7 days from order signature date) (or 7 days from the beginning or notification of a period of waiting in jail) or 14 days from order signature date (if the order was received after 7 days from order signature date) (from May 2017 onward as outlined in the order DSHS received on 4/26/2017 adopting the Mediated Settlement Agreement, Dkt. # 389).

RESOURCES REQUIRED TO PROVIDE TIMELY COMPETENCY SERVICES

2017-2019 BUDGET APPROPRIATIONS

The state's 2017-19 operating budget appropriated \$51 million for implementation of efforts to improve timeliness of competency restoration services pursuant to Chapter 5, Laws of 2015 (SSB 5889). The budget funded an additional 30-bed forensic ward in Fiscal Year (FY) 2019, by converting one 30-bed *civil* ward. The forensic ward re-opened in May 2018.

On January 25, 2018, Judge Pechman approved contempt fine funds to remodel Building 27. This resulted in the 30-bed FSCRP opening on WSH's campus in August 2019. The state's FY'19 supplemental operating budget provided the funding to operate FSCRP.

The FY 2018 supplemental capital budget included \$6.5 million to renovate ESH's 1N3 and 3N3 wards to provide another 50 forensic beds at ESH. It also included \$10.5 million in the 2017-19 biennium and proposed \$9.6 million in the 2019-21 biennium for predesign, design, and renovation of WSH Building 29 to convert 60 civil beds into 42 additional forensic beds. Forty beds were built to allow seclusion rooms in the wards.

2019-2021 BUDGET APPROPRIATIONS

DSHS, HCA and the Washington State Criminal Justice Training Commission (CJTC) received the funding below that will benefit implementation of the contempt settlement agreement approved in the Trueblood et al. v. DSHS lawsuit. Phase 1 of the settlement's phased agreement covers Pierce, Southwest, and the Spokane regions. This agreement outlines five key areas of investment: competency evaluations, competency restoration, crisis diversion and supports, education and training, and workforce development (all funding below is for the 2019-2021 biennium unless otherwise noted).

- 1. Administration: \$2.5 million for staff at DSHS and HCA to administer the contempt settlement agreement;
- 2. Competency evaluation: \$5 million for 18 competency evaluators at DSHS (13 in FY'20 and 5 in FY'21);
- 3. Competency restoration: \$1.89 million to HCA for OCRP; programs are active in the three Phase 1 regions;
- 4. Crisis services: \$10.23 million to HCA for expanded triage, stabilization, and mobile diversion services;
- Diversion support: \$11 million to HCA to divert individuals with behavioral health issues from the criminal court system for misdemeanor crimes; funding for crisis triage, OCR services, and housing supports;
- 6. Engagement and Outreach: \$4.7 million to HCA for services identified to clients through comprehensive predictive data modeling; allows supportive FPATH outreach teams to connect high utilizers to services;

- 7. Housing supports: \$6.4 million to HCA's FHARPS teams for housing services and transitional housing vouchers for referrals from OCRP, FPATH, other Trueblood services, and transitioning from crisis services.
- 8. Technical assistance to jails and workforce development: \$1.28 million to DSHS for staff to provide technical assistance and training to jails, and to provide dedicated support to workforce development activities;
- 9. \$2.2 million to DSHS to fund nine forensic navigators, a new position/program established in the settlement agreement. Navigators' work began in the Phase 1 regions on July 1, 2020;
- 10. \$400,000 and one position to HCA to develop an enhanced continuing education curriculum for certified peer counselors covering the criminal court system; focuses on curriculum development, training materials, and training costs;
- 11. \$899,000 for the CJTC to provide crisis intervention training to law enforcement agencies; \$4 million to CJTC to fund the Washington Association of Sheriffs & Police Chiefs co-responders.

2021-2023 BUDGET APPROPRIATIONS

The COVID-19 pandemic emerged in Washington state in February 2020 and resulted in increased expenditures in response to the pandemic and in emergency budget reductions to partially counteract reduced revenues. Fortunately, as part of the biennial budget process COVID-19's fiscal impacts became less severe and federal resources were made available to DSHS. The funding listed below is for the 2021-2023 biennium unless otherwise noted:

- 1. \$27.4 million for two new 29-bed forensic competency restoration wards at WSH set to open in May 2022 and July 2022;
- 2. \$11.6 million to operate a new 16-bed civil long-term mental health inpatient facility in Grand Mound set to open November 2022;
- 3. \$5.8 million to operate a new 16-bed civil long term mental health inpatient facility in Vancouver set to open in April 2023;
- 4. \$9.3 million to remodel and operate Columbia Cottage at Maple Lane as a 30-bed facility for NGRI patients from WSH;
- 5. \$4.3 million and 20.5 FTEs to support human resources, pharmacy, security, laundry, food services and facilities for two new 25-bed competency restoration wards opened at ESH in fiscal year 2020 and 2021;
- 6. \$3.2 million and 12.0 FTEs for the Forensic Navigator Program to expand in to King County during Phase 2 of the Settlement Agreement;
- 7. \$3.2 million and 11.6 FTEs for Trueblood management support, to include project managers, records staff, research and data analysis support, and IT support;

- 8. \$52.9 million in capital funding for a 16-bed Behavioral Health Residential Treatment Facility at Maple Lane (operating costs listed in number 2 above) and a similar 48-bed facility in Clark County;
- 9. \$51 million for the design of a new 350-bed forensic hospital at WSH.

NEED PROJECTIONS AND BED CAPACITY

In June 2017, Judge Pechman directed the Court Monitor to have a competency services bed need study conducted to illustrate patient demand and bed need, to ultimately determine the feasibility, timeframe, compliance with court orders, and to measure the impact of community-based competency evaluation on the demand for inpatient competency evaluation and restoration beds. The TriWest Group was selected as the contractor to complete this work. The Court Monitor provided DSHS the draft report on October 3, 2018. DSHS received the finalized report via webinar on December 10, 2018.

TRUEBLOOD KEY ACCOMPLISHMENTS – APRIL 2021

Talent Acquisition program staff Business Managers continue to support hiring needs associated with FSCRP.

RECRUITING

The recruiting numbers presented below are from April.

Applicants presented to Eastern State Hospital for consideration are indicated below:

- Mental Health Technicians 18 presented
- Psychiatric Security Attendant 12 presented
- Licensed Practical Nurse 1 presented
- Registered Nurses 10 presented
- Psychiatrists 1 presented
- Psychiatric Security Nurse 5 presented

Applicants presented to Western State Hospital for consideration are indicated below:

- Registered Nurses 46 presented
- Licensed Practical Nurses 14 presented
- Mental Health Technician 60 presented
- Psychiatric Security Nurse 3 presented
- Institution Counselors 61 presented
- Psychologist 2 presented
- Psychiatrist 1 presented

Applicants presented to FSCRP for consideration are indicated below:

- Institutional Counselors 22 presented
- Registered Nurses 8 presented
- Psychiatrist 1 presented

RESIDENTIAL TREATMENT FACILITIES (RTF's) DATA

This section presents monthly data for the current month and the trailing year (13-months), with a year-over-year average comparison. All three RTF's: Yakima, Maple Lane, and FSCRP are presented in their own table, Tables 15-17 in this section of the report.

Table 15. Monthly RTF Data for Yakima

| Data Elements | Apr-20 | May-20 | Jun-20 | Jul-20 | Aug-20 | Sep-20 | Oct-20 | Nov-20 | Dec-20 | 2019 Avg | Jan-21 | Feb-21 | Mar-21 | Apr-21 | 2021 Avg |
|---|--------|--------|--------|--------|--------|--------|--------|--------|--------|----------|--------|--------|--------|--------|----------|
| Census (last day of month) | 20 | 19 | 20 | 19 | 18 | 20 | 20 | 20 | 19 | 20.17 | 14 | 16 | 21 | 20 | 17.75 |
| Total patients admitted | 6 | 5 | 8 | 8 | 1 | 7 | 9 | 4 | 6 | 7.67 | 3 | 8 | 14 | 9 | 8.50 |
| Completed and found competent (1st Restoration) * | 8 | 4 | 3 | 4 | 5 | 2 | 7 | 2 | 2 | 4.42 | 3 | 5 | 5 | 6 | 4.75 |
| Not likely restorable (transported back to jail) | 0 | 0 | 2 | 1 | 0 | 1 | 0 | 0 | 1 | 0.75 | 2 | 1 | 1 | 2 | 1.50 |
| Court Order lapsed (Transported back to Jail) ** | 0 | 0 | 1 | 0 | 1 | 0 | 0 | 0 | 0 | 0.50 | 0 | 1 | 2 | 0 | 0.75 |
| Felony patients completed and found not likely restorable (1st Restoration) | 0 | 0 | 0 | 0 | 0 | 0 | 0 | 0 | 2 | 0.17 | 0 | 0 | 0 | 0 | 0.00 |
| Misdemeanor patients not restored (no further treatment by law) | 0 | 0 | 0 | 0 | 0 | 0 | 0 | 0 | 0 | 0.00 | 0 | 0 | 0 | 0 | 0.00 |
| Total transferred to State Hospital | 1 | 2 | 1 | 3 | 2 | 2 | 1 | 2 | 2 | 2.00 | 3 | 0 | 2 | 2 | 1.75 |
| For physical aggression | 0 | 0 | 0 | 1 | 1 | 0 | 1 | 0 | 1 | 0.50 | 0 | 0 | 2 | 1 | 0.75 |
| For sexually inappropriate behavior | 0 | 0 | 0 | 0 | 0 | 0 | 0 | 0 | 0 | 0.00 | 0 | 0 | 0 | 0 | 0.00 |
| For medical reasons | 0 | 0 | 0 | 1 | 0 | 0 | 0 | 1 | 0 | 0.42 | 2 | 0 | 0 | 1 | 0.75 |
| Due to court ordered treatment at SH | 1 | 2 | 1 | 1 | 1 | 1 | 0 | 1 | 1 | 0.75 | 1 | 0 | 0 | 0 | 0.25 |
| Other *** | 0 | 0 | 0 | 1 | 0 | 1 | 0 | 0 | 0 | 0.42 | 0 | 0 | 0 | 0 | 0.00 |
| Total patients eloped | 0 | 0 | 0 | 0 | 1 | 0 | 0 | 0 | 0 | 0.08 | 0 | 0 | 0 | 0 | 0.00 |
| Total recommended for early evaluation | 3 | 2 | 2 | 2 | 2 | 1 | 3 | 0 | 0 | 2.00 | 1 | 0 | 0 | 1 | 0.50 |
| Total recommended for 2nd 90-day order | 5 | 4 | 3 | 3 | 3 | 2 | 5 | 3 | 5 | 3.33 | 1 | 2 | 2 | 5 | 2.50 |
| Total recommended for 3rd 90-day order | 0 | 0 | 0 | 0 | 0 | 0 | 0 | 0 | 0 | 0.08 | 0 | 1 | 2 | 0 | 0.75 |

^{*} Discharge was for a resident opined competent in jail and YCRC was not notified until after transporting him. Transport was scheduled the next day for pick up.

^{**} Patient was transported back to jail for Sell hearing. Case was dismissed and defendant was released.

^{***} Transfer to MLCRP for interpreter services YCRC was unable to provide.

Table 16. Monthly RTF Data for Maple Lane

| Data Elements | Apr-20 | May-20 | Jun-20 | Jul-20 | Aug-20 | Sep-20 | Oct-20 | Nov-20 | Dec-20 | 2020 Avg | Jan-21 | Feb-21 | Mar-21 | Apr-21 | 2021 Avg |
|--|--------|--------|--------|--------|--------|--------|--------|--------|--------|----------|--------|--------|--------|--------|----------|
| Census (last day of month) | 22 | 19 | 14 | 20 | 18 | 22 | 22 | 25 | 23 | 21.92 | 25 | 22 | 23 | 19 | 22.25 |
| Total patients admitted | 7 | 9 | 4 | 16 | 8 | 16 | 12 | 8 | 11 | 10.92 | 13 | 9 | 10 | 12 | 11.00 |
| Completed and found competent (1st Restoration) | 4 | 7 | 6 | 5 | 6 | 5 | 6 | 2 | 11 | 6.17 | 3 | 7 | 9 | 6 | 6.25 |
| Not likely restorable (transported back to jail) | 0 | 1 | 1 | 0 | 0 | 1 | 0 | 1 | 1 | 0.83 | 0 | 0 | 1 | 1 | 0.50 |
| Court Order lapsed (Transported back to Jail) | 0 | 0 | 0 | 0 | 0 | 0 | 1 | 0 | 0 | 0.08 | 0 | 0 | 0 | 0 | 0.00 |
| Felony patients completed and found not likely restorable (1st Restoration | 0 | 0 | 1 | 0 | 0 | 0 | 0 | 0 | 0 | 0.17 | 0 | 0 | 0 | 1 | 0.25 |
| Misdemeanor patients not restored (no further treatment by law) | 1 | 0 | 1 | 0 | 2 | 4 | 0 | 1 | 1 | 0.92 | 0 | 1 | 0 | 1 | 0.50 |
| Total transferred to State Hospital | 0 | 1 | 0 | 0 | 1 | 1 | 1 | 0 | 0 | 0.50 | 3 | 0 | 0 | 3 | 1.50 |
| For physical aggression | 0 | 0 | 0 | 0 | 1 | 0 | 1 | 0 | 0 | 0.25 | 3 | 0 | 0 | 0 | 0.75 |
| For sexually inappropriate behavior | 0 | 0 | 0 | 0 | 0 | 0 | 0 | 0 | 0 | 0.00 | 0 | 0 | 0 | 1 | 0.25 |
| For medical reasons | 0 | 0 | 0 | 0 | 0 | 1 | 0 | 0 | 0 | 0.17 | 0 | 0 | 0 | 1 | 0.25 |
| Due to court ordered treatment at SH | 0 | 0 | 0 | 0 | 0 | 0 | 0 | 0 | 0 | 0.00 | 0 | 0 | 0 | 0 | 0.00 |
| Other | 0 | 1 | 0 | 0 | 0 | 0 | 0 | 0 | 0 | 0.08 | 0 | 0 | 0 | 1 | 0.25 |
| Total patients eloped | 0 | 0 | 0 | 0 | 0 | 0 | 0 | 0 | 0 | 0.00 | 0 | 0 | 0 | 1 | 0.25 |
| Total recommended for early evaluation | 2 | 0 | 2 | 0 | 0 | 2 | 2 | 0 | 4 | 1.83 | 2 | 3 | 1 | 2 | 2.00 |
| Total recommended for 2nd 90-day order | 3 | 1 | 2 | 0 | 4 | 0 | 3 | 4 | 3 | 2.33 | 4 | 2 | 1 | 3 | 2.50 |
| Total recommended for 3rd 90-day order | 0 | 0 | 0 | 0 | 0 | 0 | 0 | 0 | 0 | 0.00 | 0 | 0 | 0 | 1 | 0.25 |

Table 17. Monthly RTF Data for Fort Steilacoom

| Data Elements | Apr-20 | May-20 | Jun-20 | Jul-20 | Aug-20 | Sep-20 | Oct-20 | Nov-20 | Dec-20 | 2019 Avg | Jan-21 | Feb-21 | Mar-21 | Anr 21 | 2021 Avg |
|---|--------|----------|---------|--------|--------|--------|--------|---------|--------|----------|---------|--------|----------|--------|----------|
| | Api-20 | IVIAY-20 | Juli-20 | Jul-20 | Aug-20 | Jep-20 | ULI-20 | 1404-20 | DEC-20 | | Jail-71 | LEN-71 | IAId1.51 | Aþi-51 | |
| Census (last day of month) | 19 | 21 | 19 | 19 | 18 | 20 | 25 | 25 | 20 | 20.58 | 22 | 22 | 21 | 22 | 21.75 |
| Total patients admitted | 7 | 5 | 6 | 7 | 9 | 10 | 11 | 5 | 4 | 7.50 | 11 | 9 | 7 | 11 | 9.50 |
| Completed and found competent (1st Restoration) | 4 | 2 | 6 | 3 | 2 | 2 | 2 | 1 | 3 | 3.33 | 1 | 2 | 0 | 4 | 1.75 |
| Not likely restorable (transported back to jail) | 0 | 0 | 0 | 0 | 0 | 1 | 2 | 1 | 1 | 0.67 | 1 | 0 | 0 | 4 | 1.25 |
| Court Order lapsed (Transported back to Jail) | 0 | 0 | 0 | 0 | 1 | 1 | 0 | 0 | 0 | 0.17 | 0 | 0 | 0 | 1 | 0.25 |
| Felony patients completed and found not likely restorable (1st Restoration) | 0 | 0 | 0 | 1 | 1 | 0 | 2 | 1 | 1 | 1.00 | 1 | 1 | 0 | 1 | 0.75 |
| Misdemeanor patients not restored (no further treatment by law) | 0 | 0 | 0 | 1 | 0 | 2 | 0 | 1 | 0 | 0.33 | 1 | 1 | 1 | 3 | 1.50 |
| Total transferred to State Hospital | 0 | 1 | 3 | 1 | 1 | 2 | 0 | 2 | 4 | 1.92 | 3 | 5 | 3 | 0 | 2.75 |
| For physical aggression | 0 | 1 | 3 | 1 | 1 | 0 | 0 | 0 | 1 | 1.00 | 1 | 3 | 1 | 0 | 1.25 |
| For sexually inappropriate behavior | 0 | 0 | 0 | 0 | 0 | 0 | 0 | 0 | 0 | 0.00 | 0 | 0 | 1 | 0 | 0.25 |
| For medical reasons | 0 | 0 | 0 | 0 | 0 | 0 | 0 | 0 | 0 | 0.08 | 0 | 0 | 0 | 0 | 0.00 |
| Due to court ordered treatment at SH | 0 | 0 | 0 | 0 | 0 | 1 | 0 | 2 | 3 | 0.50 | 1 | 1 | 0 | 0 | 0.50 |
| Other | 0 | 0 | 0 | 0 | 0 | 1 | 0 | 0 | 0 | 0.25 | 0 | 1 | 0 | 0 | 0.25 |
| Total patients eloped | 0 | 0 | 0 | 0 | 1 | 1 | 0 | 0 | 0 | 0.17 | 0 | 0 | 0 | 0 | 0.00 |
| Total recommended for early evaluation | 0 | 0 | 0 | 1 | 0 | 0 | 1 | 0 | 1 | 0.25 | 0 | 0 | 0 | 0 | 0.00 |
| Total recommended for 2nd 90-day order | 2 | 2 | 3 | 2 | 1 | 1 | 2 | 6 | 2 | 2.25 | 4 | 0 | 4 | 1 | 2.25 |
| Total recommended for 3rd 90-day order | 0 | 2 | 0 | 1 | 0 | 0 | 0 | 0 | 0 | 0.25 | 0 | 1 | 0 | 0 | 0.25 |

TRUEBLOOD IMPLEMENTATION STEPS TAKEN AND PLANNED - APRIL 2021

The table below shows implementation steps taken and planned and is updated for the current reporting period.

Table 18. Trueblood Implementation Steps

| Task | Key Milestones | Status / End Dates | Anticipated Outcome & Assumptions | Results Achieved & Barriers to Completion |
|--|--|-----------------------|--|--|
| Court Appointed Monitor Coordination | | | | |
| Monthly reports | Released April report. | Complete | Maintain compliance with the Court.Use data to review and | Release of April report to stakeholders completed. |
| | | | improve the provision of | |
| | | | forensic services. | |
| Legislative Coordination | | | | |
| Implement Engrossed Substitute Senate Bill 6656: Funding applications. | Apply for funding from the Office of Financial Management from the Governor's Behavioral Health Innovation Fund relating to the state hospitals' forensic systems. | Complete | b Section 5(2) required OFM to contract with an external consultant to examine the current configuration and financing of the state hospital system and make recommendations on a number of different areas, including identification of the potential costs, benefits, and impacts associated with dividing one or both of the state hospitals into discrete hospitals to serve civil and forensic patients in separate facilities. The | The Select Committee for Quality Improvement in State Hospitals met on October 30, 2017 and on December 15, 2017. During the December 15, 2017 meeting, the Department presented material on the three prosecutorial diversion programs funded in FY '18. Additionally, the Court Monitor provided an overview and update on the eight programs that received Trueblood fine money for diversion services. In 2018, during the months of January, February, March, May, June, August, September, November, and December, no hearings were scheduled. Meetings were held on the following dates: April 18, July 24, and October 18, 2018. In 2019, the first meeting of the year was held on January 7, 2019 with an agenda (and other meeting materials) found here: |

| Task | Key Milestones | Status / End Dates | Anticipated Outcome & Assumptions | Results Achieved & Barriers to Completion |
|------|----------------|-----------------------|---|---|
| | | | consultant's report was due to the Governor and Legislature by Oct. 1, | https://www.governor.wa.gov/issues/issues/health-care-human-services/select-committee-quality-improvement-state-hospitals |
| | | | Section 5(3) required DSHS to contract for the services of an academic or independent state hospital psychiatric clinical care model consultant to examine the clinical role | The committee sunset on July 1, 2019. The Behavioral Health Recovery System Transformation (BHRST) committee was convened after July 1, 2019, likely conducting similar work as the Select Committee. No meetings were scheduled in the months of July or August. The committee first met on September 26, 2019. A second meeting was held on November 12, 2019. |
| | | | of staffing at the state hospitals. The consultant's report was due to the Governor and Legislature by Oct. 1, 2016. | No meeting was scheduled in December 2019 or January 2020 with the Legislative session beginning on January 13, 2020. Additionally, no meetings were scheduled for February through August. A meeting of the BHRST committee occurred on September 25, 2020 and a follow-up meeting scheduled on October 23, 2020. The agenda |
| | | | Section 6 created the Governor's Behavioral Health Innovation Fund in the state treasury. Only the director of financial management or designee may authorize | and other meeting materials can be found here for the October 23 rd meeting: https://app.leg.wa.gov/committeeschedules/Home/ Documents/28006?//29870/01-01-2020/11-15- 2020/Agenda///Bill/ |
| | | | expenditures from that Fund, which are provided solely to improve quality of care, patient outcomes, patient and staff safety, | A meeting was not scheduled for November or December 2020. Additionally, with the legislative session beginning in January 2021, no meetings were scheduled for the months of January, February, March, or April. |

| Task | Key Milestones | Status / End Dates | Anticipated Outcome & Assumptions | Results Achieved & Barriers to Completion | |
|---|---|-----------------------|---|---|--|
| | | | and the efficiency of operations at the state hospitals. | | |
| Consult with key partners and stakeholders, including out of state agencies, regarding potential legislation, potential certification of forensic evaluators, and other opportunities to enhance quality assurance. | Consult key partners including out of state agencies. | Ongoing | Expanded pool of forensic evaluators would help improve timeliness. Licensure would provide quality assurance and create professional standards for forensic evaluators. Develop long-term certification of forensic evaluators, consistent with the Trueblood Court Monitor's recommendations on midand long-term performance to implement a forensic certification program to sustain performance. | Consultation with other states regarding certification of forensic evaluators continues through periodic videoconferences and follow-up contacts with key staff in other states. Information about credentialing from other states was shared with the forensic evaluator supervisors and it is on the April agenda to discuss the next step(s) related to this process. Discussion focused on exploring a peer review process and what associated training may look like for internal "credentialing." | |
| Labor Coordination | | | | | |
| Engage labor leaders and members. | Conduct ongoing bi-monthly meetings with labor leaders. | Ongoing | Discuss policy, budget and operational changes likely required to comply with the Trueblood requirements. | DSHS scheduled a demand to bargain on extra-duty pay for the month of October at labor's request. The demand to bargain led to the agreement to form a workgroup to explore wording changes that best fit the work of the forensic evaluators. This workgroup met during the | |

| Task | Key Milestones | Status / End Dates | Anticipated Outcome & Assumptions | Results Achieved & Barriers to Completion |
|--------------------------------|--|-----------------------|---|--|
| | | | Obtain staff necessary to safely support operation of additional forensic and civil beds at the state hospitals. | months of December, January, February, March, and April to produce recommendations for discussion in May 2021. |
| | | | Obtain necessary psychiatrists and physicians to supplement services proved by employees at WSH to safely support the | |
| | | | operation of additional forensic and civil beds. | |
| Data Collection and | l Fiscal Modeling | | | |
| Monthly report data collection | Identify and obtain needed data. | Complete | Obtain data for monthly reports and develop standardized reports to inform policy development and implementation. | Data collection is ongoing. The Forensic Data System (FDS) technical team continues to meet bi-monthly with program (OFMHS) and data (Research and Data Analysis (RDA)). Reporting needs are identified, ran through change control, and implemented as needed. This process is operationalized. |
| Institute data audit process. | Review data and files of cases with anomalies and identify trends. | Complete | Ensure completeness and accuracy of wait list data. | Data validation process is ongoing. IT project team, and RDA analysts, researched data anomalies to determine the cause, impact, and remediation needed. |

| Task | Key Milestones | Status / End Dates | Anticipated Outcome & Assumptions | Results Achieved & Barriers to Completion |
|--|--|-----------------------|--|---|
| Forensic Data System design/ development | Analyze legacy applications data quality for potential data migration. | Complete | Integrated forensic system with consistent data entry and tracking of all class members from creation of court order for mental competency evaluation through completion of evaluation and/or restoration. Provided capability for access by evaluators to client status changes, regardless of location, to reduce delays. | |
| | | | Provided a single platform for quality reporting, eliminating the variability currently inherent in leveraging legacy applications not meant for this purpose. | |
| FDS Post- implementation Processes | Data migration clean-up | Complete | Some migrated data contained historical elements that needed to be cleaned up in the new system. | Historical data load has been loaded into FDS and is available to approved roles. |
| | Usability | Complete | The system contains modules that align with roles of forensic activities | The IT project team has modified search screens to show a more complete snapshot of the court order which has |

| Task | Key Milestones | Status / End Dates | Anticipated Outcome & Assumptions | Results Achieved & Barriers to Completion |
|------|--------------------|-----------------------|---|---|
| | | | and allows for controlled access by those same user roles. This controlled | eliminated the barriers resulting from role based access. Roles are still limited in what data may be edited. |
| | | | access prevents users from easily seeing activity for a court order that | System now directs users to all court orders for a client, including the client's aliases. |
| | | | crosses many modules. | The Due In/Due Out Report has been modified to contain the essential fields for the hospital admission |
| | | | Modify search screens to reveal all court orders for individual clients. | coordinators. Additional requirements will be gathered to best meet the needs of admission coordinators. |
| | | | To streamline the admissions process, create refined report for inpatient movement (Due In/Due Out Report). | |
| | System data issues | Complete | Improve data integrity (date client status effectively changed, Forensic Evaluation Completion, Due In Date and Due Out Date) | Client Status History table has been added to the database and user interface, user interface has been updated to capture updated Court Order Due Date for Forensic Evaluation Completion. New Client Identification Number confirmer has been |
| | | | Resolve missing data (CINs) | trained, and we are requesting access to additional secondary systems for identifying clients. |
| | | | Built ability to link queues, status start dates and status due dates to | New structure for capturing client status has been released to users on April 17, 2019. |
| | | | changes in client data, | |

| Task | Key Milestones | Status / End Dates | Anticipated Outcome & Assumptions | Results Achieved & Barriers to Completion |
|---------------------------------------|---------------------------------|-----------------------|--|--|
| | | | delay reasons and good cause extensions to changes in client status. | |
| | RDA reporting issues | Complete | Ensure RDA is accounting for all/ correct elements when building reports. | RDA has expertise in the legacy database schemas and the court requirements. The IT project team has expertise in the new FDS schema and will continue to transfer that expertise to RDA. |
| Human Resources | 1 | | <u> </u> | |
| Hire OFMHS HQ positions. | Hire and onboard. | Complete | Provide infrastructure for forensic services system and improve effective and timely provision of competency services. | For evaluators, all positions are filled with the last staff member starting in summer 2021. |
| Hire additional hospital ward staff. | Conduct targeted hiring events. | In progress | Obtain required staff of all classes to safely and appropriately operate additional civil and | Talent Acquisition recruiting efforts continue. See page 32 for additional details on recruiting. |
| | Pursue contracting | | forensic beds and to meet data collection, analysis and reporting needs. | |
| Competency Evalu | ation | | | |
| Build capacity for out-station sites. | Site agreements | N/A | Increased capacity at out- station sites will reduce wait time for evaluation. | Most evaluations at outstation sites and all evaluations at RTFs have been conducted by telehealth to reduce COVID-19 exposure risk for all parties. The system used |
| | Outstation sites operational | Complete | wait time for evaluation. | for the tele-evaluations is able to accommodate interpreter services and attorney requirements to be present. Data regarding the number of tele-evaluations is now more accurate due to improvements in FDS. |

| Task | Key Milestones | Status / End Dates | Anticipated Outcome & Assumptions | Results Achieved & Barriers to Completion |
|---|--|-----------------------|--|--|
| Coordinate with forensic mental health system partners. | Regular meetings with county stakeholders | Ongoing | Stakeholder meetings will focus on topics where collaborative work is required to meet the requirements of the Trueblood decision. | Quarterly meetings continue. Recently, an additional monthly meeting with Pierce County was added to address outpatient restoration and forensic navigator processes. The on-going larger stakeholder meeting in Pierce convened its most recent meeting on February 17. The next meeting will be March 17. |
| | | | | OFMHS is now partnering with King County's Department of Behavioral Health and Recovery to convene a group to address issues related to Trueblood class members. This group has met monthly since May 2019, with the most recent meeting occurring on May 15, 2021. The next meeting is set for April 19, 2021. Participants include police, behavioral health providers, shelter services, prosecutors, defenders, DRW, DSHS, and more. |
| Continue current county-conducted evaluation system until 2018. | Establish quality criteria for evaluation reports. | Ongoing | Obtain data needed from counties in order to meet Court ordered reporting requirements. | The Quality Assurance (QA) program for competency reports began November 1, 2017. Forensic evaluator supervisors utilize a manual of standards for competency evaluations and audit competency evaluation reports generated by their direct reports. During Q1 2021, 43.7-percent of forensic evaluators had competency evaluation reports audited by supervisors. A total of 42 competency evaluation reports were reviewed in Q1 2021. Q2 2021 data will be available in July 2021. |
| Explore and pursue triage | Roll out Phase 2. | In progress | Establish an efficient evaluation to identify individuals who need | As of March 31, 2021, OFMHS has received 506 triage referrals from jail staff/defense. Of those referrals, 291 were approved, 133 of the referrals were denied, |

| Task | Key Milestones | Status / End Dates | Anticipated Outcome & Assumptions | Results Achieved & Barriers to Completion |
|--|--|-----------------------|--|---|
| system possibilities. | | | Inpatient services due to a serious mental health condition; who clearly do not require inpatient evaluation services; or who are clearly competent due to changes in their condition since the issuance of an order for evaluation (i.e., no longer drug affected). | and 62 of these referrals were withdrawn before placement could be made. On November 2, 2016, OFMHS began calling jails holding in-custody defendants waiting 14 days for a competency evaluation to notify jail staff of the Triage Consultation and Expedited Admissions (TCEA) process. Since tracking began, approximately 2,485 calls have been made including 11 calls to jails in April 2021. |
| Develop Telehealth video- conferencing systems to assist in the completion of evaluations. | State-wide implementation and utilization of technology. | Ongoing | Establishing this technology in multiple locations around the state (especially in rural areas) will allow OFMHS to conduct more evaluations, thereby helping to meet Court ordered requirements. | The video-conferencing (VC) system began operations in 2018 and is expanding its ongoing operations to include additional partners. OFMHS continues to educate courts and jails on this technology. With the COVID-19 pandemic, video technology is seeing more interest from entities seeking to continue evaluations while maximizing safety of clients and staff. OFMHS has reached out to 45 jails statewide to expand the use of the VC system. Working systems are utilized in the Colville Tribes Corrections Detention Facility and in the following county jails: Benton, Clallam, Ferry, Franklin, Grant, Island, Klickitat, Kitsap, Mason, Okanogan, Pacific, Skamania, Snohomish, Spokane, Stevens, Thurston, Wahkiakum, Whatcom, Whitman, and Yakima, and in the following local jails: Aberdeen, Issaquah, Kent, Puyallup, SCORE, and Yakima City jails. Court orders have authorized 2,016 telehealth evaluations since August 2018. 1.6% of attempts have |

| Task | Key Milestones | Status / End Dates | Anticipated Outcome & Assumptions | Results Achieved & Barriers to Completion |
|------------------------|---------------------------------------|-----------------------|---|---|
| | | | | been rejected by the client's attorney or by the client resulting in 1,984 completed telehealth evaluations. For the last 12 months, telehealth evaluations have averaged more than 138 evaluations per month. This data is mature through April 2021. |
| Competency Resto | pration | | | |
| SH addition 45 beds | Bed occupancy with forensic patients. | Complete | Serves overall plan to add beds and expand State Hospital forensic bed capacity to meet Court ordered requirements. | The Legislature funded this request to operate 45 additional beds in building 27 FSCRP and the South Hall 5 (S5) ward. S5 expanded from 15 beds to 30. S5 reached full patient capacity in fall 2018. FSCRP opened as an RTF on WSH's campus in late August 2019. |
| WSH addition 40 beds | Bed occupancy with forensic patients. | Complete | Serves overall plan to add beds and expand State Hospital forensic bed capacity to meet Court ordered requirements. | In the 2017-19 budget, the Legislature allotted funding for the conversion of 60 beds from civil to 42 forensic beds on two wards at Western State Hospital per the settlement. The final configuration of the two wards will result in 40 new beds instead of 42, in order to accommodate a seclusion room on each ward. COVID-19 limitations caused significant contractor and subcontractor construction delays. The Court granted an extension of time allowing additional time to complete construction and open the new wards to patients. E4 started admitting patients on February 8, 2021, and E3 started admitting patients on February 15, 2021. |

| Task | Key Milestones | Status / End Dates | Anticipated Outcome & Assumptions | Results Achieved & Barriers to Completion |
|---|---------------------------------------|-----------------------|--|--|
| ESH addition of 50 beds | Bed occupancy with forensic patients. | Complete | Serves overall plan to add beds and expand State Hospital forensic bed capacity to meet Court ordered requirements. | The legislature funded additional forensic beds in the 2019-2021 biennial budget. Over \$24 million was allocated to DSHS to renovate two 25-bed forensic competency restoration units at ESH. The ongoing COVID-19 emergency impacted construction activities. The Court granted a time extension, which allowed additional time to complete construction and open the new wards to patients. Ward 1N3 opened on June 1, 2020. Ward 3N3 opened on August 3, 2020. |
| Provide Restoration Treatment at MLCRP. | Restore patients to competency. | Ongoing | To meet or exceed the restoration rates at both state hospitals. Hard closure date set for June 30, 2024 unless trigger event occurs. | The quarterly length of commitment data pulled on April 23, 2021 shows that restoration patients on 45-day orders at MLCRP stay 38.7 days, which is comparable to the other two RTF's. This is longer than WSH and shorter than ESH. MLCRP's numbers are comparable with ESH for 90-day orders, and MLCRP has a longer length of stay than both RTF's and WSH. MLCRP's average this quarter for a 90-day order was 73.2 days. Table 16 on page 34 provides further details. |
| Provide Restoration Treatment at YCRP. | Restore patients to competency. | Ongoing | To meet or exceed the restoration rates at both state hospitals. Hard closure date set for December 31, 2021 unless trigger event occurs. | The April 23, 2021 quarterly length of stay report shows the Yakima program has the shortest Length of Stay for first 90-day orders compared to the other RTF's and the two State Hospitals. The average length of stay is 43.0 days. As of May 11, the census was at 21. Table 15 on page 33 provides further details. |

| Task | Key Milestones | Status / End Dates | Anticipated Outcome & Assumptions | Results Achieved & Barriers to Completion |
|---|-------------------------------------|-----------------------|--|---|
| Provide Restoration Treatment at FSCRP. | Open Building 27. | Complete | Identify alternate facility capacity to meet Trueblood compliance. Collaborate with Court parties to open the facility. | DSHS Medical Director, Dr. Waiblinger is serving as interim FSCRP Medical Director. As of May 11, the census was 21. Due to COVID-19, the census will be capped at 25 to allow social distancing in groups and at meals. The half-time psychiatrist recruiting has been completed and an offer is pending for the preferred candidate as of May 12. Currently, the program has a Locums psychiatrist, Dr. Yasuda-Free, filling this role. She is doing the position via telehealth and started February 1, 2021. The Clinical Services Manager, Psychologist 4, and the Peer Support Position remain vacant. The program will begin interviews for the Clinical Services Manager and the Peer Support Position beginning the week of May 17. The Psychologist 4 recruitment remains open with little interest at this time. |
| | Restore patients to competency. | Ongoing | To meet or exceed the restoration rates at both state hospitals. | The April 23 quarterly length of stay report indicates FSCRP meets the restoration rates of the other RTF's. FSCRP has the longest length of commitment for RTF's for the second 90-day felony competency orders averaging 89.0 days. Currently, ESH has the longest length of stay for second 90-day orders compared to the other RTF's and WSH. Table 17 on page 34 provides further details. |
| Implementation of OCRPs | Diversion programs are operational. | Complete | Development and implementation of OCRP in the Pierce, Spokane, and Southwest regions. | OCRP currently has three contracted providers in the Phase 1 regions. They are Frontier Behavioral Health (Spokane Region), Greater Lakes Mental Health (Pierce Region) and Lifeline Connections (Southwest Region). An OCRP workgroup meets monthly to provide oversight and review of the program. OCRP consistently reviews |

| Task | Key Milestones | Status / End Dates | Anticipated Outcome & Assumptions | Results Achieved & Barriers to Completion |
|------|----------------|-----------------------|-----------------------------------|---|
| | | | | program activities to identify areas of improvement or program efficiencies. Program improvements since golive have included: Participant and stakeholder group publications to ensure accurate messaging occurs OCRP Transition Plan to coordinate element involvement prior to a participant releasing from jail Quality assurance review on all OCRP removals to ensure policy and contract deliverables are being followed and to identify service gaps to inform program development. Reviewing possibility of amending conditional release language and bench warrant language to include Forensic Navigator contact information in order to avoid a person's return to jail. Quarterly OCRP Breaking Barriers Learning Collaborative for OCRP providers. Training for OCRP Teams on Tribal interaction and communication, substance use symptomology, and virtual observation of group therapy at Fort Steilacoom Competency Restoration Program. Training to jail mental health and transition staff on OCRP. Targeted outreach to Spokane County prosecution and defense, Pierce County Designated Crisis Responders and King County Tribal governments and Urban Indian Organizations. WAC finalization scheduled for August 2021. |

| As of May 11, 2021, 34 individuals have been ordered to receive OCRP services. Ten individuals have completed the program, with seven being restored to competency and three found incompetent to stand trial after reevaluation leading to dismissed charges. Sixteen individuals have been removed or are in process of removal from the program due to non-compliance or death. Reasons for non-compliance include: four (refusal to participate in program intake or other program activities), one (deceased prior to program intake), two (jail new charges), and nine (no longer clinically appropriate for OCRP). Diversion programs are operational. July 2021 - June 2023 Development and implementation of OCRP in the King region. Development and implementation of OCRP in the King region. Since March 2020, both HCA and DSHS have engaged King County in Phase 2 preparation by participating in the King County Competency Continuum workgroup that includes membership from King County law enforcement, defense counsel, prosecution, judges, county staff, and advocates. HCA and DSHS plan to target court and jail staff community partner groups to begin the stakeholdering process for OCRP. As of February 2021, a representative from the King | Task | Key Milestones | Status / End Dates | Anticipated Outcome & Assumptions | Results Achieved & Barriers to Completion |
|--|------|----------------|-------------------------|--|---|
| County Prosecuting Attorney's office and a member of the King County Department of Public Defense have joined the OCRP workgroup that will focus on OCRP implementation in King County. | | | Phase 2, July 2021 - | Development and implementation of OCRP | receive OCRP services. Ten individuals have completed the program, with seven being restored to competency and three found incompetent to stand trial after reevaluation leading to dismissed charges. Sixteen individuals have been removed or are in process of removal from the program due to non-compliance or death. Reasons for non-compliance include: four (refusal to participate in program intake or other program activities), one (deceased prior to program intake), two (jail new charges), and nine (no longer clinically appropriate for OCRP). Since March 2020, both HCA and DSHS have engaged King County in Phase 2 preparation by participating in the King County Competency Continuum workgroup that includes membership from King County law enforcement, defense counsel, prosecution, judges, county staff, and advocates. HCA and DSHS plan to target court and jail staff community partner groups to begin the stakeholdering process for OCRP. As of February 2021, a representative from the King County Prosecuting Attorney's office and a member of the King County Department of Public Defense have joined the OCRP workgroup that will focus on OCRP |

| Task | Key Milestones | Status / End Dates | Anticipated Outcome & Assumptions | Results Achieved & Barriers to Completion |
|---|--|-----------------------|--|--|
| County transport of patients | Coordinate with counties to develop transport protocols. | Ongoing | Ensure timely transport of patients to support delivery of competency services as directed in court order. | No issues were raised during this reporting period concerning county transport of patients. |
| Diversion Alternati | ves | | | |
| Implement 2E2SSB 5177 (2015) provisions for dismissal of charges & referral to treatment. | Diversion programs are operational. | Ongoing | Prosecutor can dismiss criminal charges without prejudice & refer to community-based mental health services. | OFMHS Liaison and Diversion Specialist will continue to monitor the programs and provide technical assistance as needed to address any barriers. |

FEBRUARY 8, 2016 COURT ORDER STATUS REPORT/UPDATES

The status updates pursuant to the February 8, 2016 Court Order are shown in the table below.

Table 19. Court Order Status Updates

| Table 19. Court Order Status Opadies | | | | | |
|--|-----------------------------|----------------------|--|--|--|
| Requirements | Date | Status | Progress Notes | | |
| 1. Implement a triage system to sort class members waiting for in-jail evaluations by the acuity of their mental illnesses and their current | | | | | |
| manifestations, by the seriousness of their crimes, and by the amount of resources their cases require ¹ : | | | | | |
| C. Reporting on the implementation and effectiveness of the triage plan in Defendants' monthly reports to the Court Monitor (CM). | Beginning April 15, 2016 | Ongoing | Refer to 3C. & 4C. below. | | |
| 2. Eliminate the backlog of class memb | ers currently waiting for i | n-jail evaluations²: | | | |
| E. Completing evaluations for all April 15, 2016 Ongoing Of the 428 jail evaluation orders signed in March, 402 were completed within 14 days, which is 94.0%. This number is expected to rise as the data continue to mature. month ³). | | | | | |
| 3. Implement a triage system to sort class members waiting for in-hospital evaluations by the acuity of their mental illnesses and their current manifestations, by the seriousness of their crimes, and by the amount of resources their cases require: | | | | | |
| C. Reporting on the implementation and effectiveness of the triage plan in Defendants' monthly reports to CM. | Beginning April 15, 2016 | Ongoing | For additional information, review the Task column in Table 18 labeled "Explore and pursue triage system possibilities" on pages 42-43. | | |
| 4. Implement a triage system to sort class members waiting for restoration services by the acuity of their mental illnesses and their current manifestations, by the seriousness of their crimes, and by the amount of resources their cases require: | | | | | |
| C. Reporting on the implementation and effectiveness of the triage plan in Defendants' monthly reports to CM. | Beginning April 15, 2016 | Ongoing | For additional information, review the Task column in Table 18 labeled: "Explore and pursue triage system possibilities" on pages 42-43. | | |

¹ By agreement with the Court Monitor, long completed requirements 1.A. & 1.B. were removed from *Table 19* beginning with the April 2020 report.

² By agreement with the Court Monitor, long completed requirements 2.A. & 2.B. were removed from *Table 19* beginning with the April 2020 report, and 2.C. & 2.D. were removed from *Table 19* beginning with the May 2020 report.

³ Under a previously completed section of this order, requirement 2.C., a targeted objective to recruit forensic evaluators, was satisfied.

| Requirements | Date | Status | Progress Notes | | |
|---|---|---------|---|--|--|
| 5. Report on the implementation statu | 5. Report on the implementation status of the CMS Plan of Correction: | | | | |
| B. Reporting on the implementation status in Defendants' monthly reports to the Court Monitor. | Beginning March 15, 2016 | Ongoing | DSHS entered into a second System Improvement Agreement with the Centers for Medicare and Medicaid Services (CMS). This agreement ran from November 2, 2017 to July 2, 2018 and was shared with Dr. Mauch by defense counsel on November 3, 2017. As a result of a Court Order in April, the department worked with Plaintiffs and the Court Monitor in developing a bed capacity/expansion plan. WSH was resurveyed May 2018 and did not meet all the Conditions of Participation (COP) with CMS. WSH was decertified July 9, 2018. WSH continues to work using Functional Work Teams (FWTs) towards CMS certification. ESH remains accredited by The Joint Commission and CMS certified. | | |
| | | | The Legislature funded design of a new hospital, which will be required to meet all the COPs for CMS certification. Currently, this project is in the pre-design phase with aspects of the overall plan being developed. A draft design of the new building has been developed. As of late 2020, pre-design work for the new hospital is complete. The department submitted a legislative decision package requesting capital funding to advance the project through the full design phase. | | |
| 6. Plan for recruiting and staffing 30 beds at WSH after compliance with CMS's terms of participation is achieved in March: | | | | | |
| C. Reporting on the implementation status of the plan and timeframe in Defendants' monthly reports to the Court Monitor. | Beginning April 15, 2016 | Ongoing | DSHS entered into a second System Improvement Agreement with CMS. This agreement ran from November 2, 2017 to July 2, 2018 and was shared with Dr. Mauch by defense counsel on November 3, 2017. As a result of a court order in April, the department worked | | |

| Requirements | Date | Status | Progress Notes | |
|--|-------------------------------|---------------------------|---|--|
| | | | with Plaintiffs and the Court Monitor in developing a bed | |
| | | | capacity/expansion plan. | |
| | | | WSH was resurveyed May 2018 and did not meet all the COP with CMS. WSH was decertified July 9, 2018. WSH continues to work using Functional Work Teams (FWTs) towards CMS certification. PSHB Sec. 204 budgeted for the 30 beds at WSH and was completed prior to CMS decertification. The Legislature funded design of a new hospital, which will be required to meet all the COPs for CMS certification. Currently, this project is in the pre-design phase with aspects of the overall plan being developed. A draft design of the new building has been developed. | |
| | | | As of late 2020, pre-design work for the new hospital is complete. The department submitted a legislative decision package requesting capital funding to advance the project | |
| | | | through the full design phase. | |
| 8. Remove barriers to the expenditure | of the \$4.8 million in curre | ently allocated diversion | | |
| D. Executing contracts for | April 15, 2016 | Complete | Prosecutorial diversion was funded for fiscal year 2021 | |
| implementation by the selected | | | effective July 1, 2020 – June 30, 2021. | |
| providers. | | | | |
| 10. Develop a reliable and valid client-level data system to support better management and accountability of the forensic services system: | | | | |
| E. Implementing revisions to the existing system or initiating development of a new forensic data and management information system. | January 2020 | Complete | Project governance has established a normal data / reporting meeting with RDA, OFMHS, and the project technical team. | |
| (The decision was to initiate new system development efforts.) | | | Data errors now generate RDA errors reports that are sent to OFMHS key personnel. Workflow issues are directed to OFMHS for adoption and technical issues are reviewed by the technical team for design changes. | |

JULY 7, 2016 CONTEMPT ORDER STATUS UPDATES

The three status updates required in the July 7, 2016 Court Order are below:

- (1) Monetary sanctions fines are imposed on a per class member, per day basis. On the 15th of every month, DSHS is required to submit contempt fines data to the Court. These data were submitted to the Court on August 15, 2016 and will be included in this report, when finalized each month, as Appendices J and K;
- (2) Diversion plans DSHS is ordered to develop, in consultation with the Court Monitor, plans for the expenditure of the contempt fines; and
- (3) Wait time data DSHS shall submit to the Court wait time data in a manner identical to the data submitted on June 17, 2016 in the declaration of Bryan Zolnikov. These data are included in this report in Tables 11-14.

AUGUST 15, 2016 ORDER MODIFYING PERMANENT INJUCTION AS TO IN JAIL COMPETENCY EVALUATIONS

Pursuant to the August 15, 2016 Court Order, the department must provide in-jail competency evaluations within 14-days of a signed court order. When an in-jail evaluation cannot be completed within 14-days and good cause applies (i.e., delay due to clinical reasons, attorney, interpreter, or defense expert), an extension from the ordering court must be secured or DSHS must immediately admit the individual to a state hospital to finish conducting the evaluation. In order to comply with the reporting requirements of the Court Order, DSHS identified a need to revise both the current process used for seeking extensions from the criminal court as well as the data collected during that process. Since the August 15 Court Order, DSHS identified a series of necessary changes that will enable the department to comply with the Order, including the following:

- (1) Develop a list of data elements needed to comply with the Court Order to include additional delay data;
- (2) Develop a data dictionary to define the data elements needed;
- (3) Develop a process of reporting the information to the courts for the exception requests;
- (4) Identify the cutoff date for seeking an exception;
- (5) Develop a standardized form that can be used for seeking good cause exceptions;
- (6) Develop an operating procedure to quide evaluators through the new good cause process;
- (7) Coordinate with the Attorney General's Office to ensure adequate representation;
- (8) Develop a process for collecting the data to report to the courts for the exceptions and to maintain for monthly reporting;
- (9) Develop a model for the delays and the data pertaining to the delays; and
- (10) Modify the current IT systems or develop a new database in which to maintain the information once all above steps are completed.

DSHS implemented the FDS on August 1, 2018. Included in this design were the data elements needed to report to the courts. Included in the initial release is the implementation of the new forensic algorithm waitlist. Data was migrated from existing systems and provided the starting point for DSHS on August 1. The Project team continues to support the FDS, its users and the RDA unit to provide increased data granularity for reporting out of a new system.

The Forensic Advisory Committee (FAC) meets semi-monthly and provides business process clarification and recommendations to the technical team. The FAC will continue to meet to provide input during system optimization and future enhancements. Recommendations from the FAC may be referred to the Governance Committee when appropriate. The Governance Committee meets at least monthly to

monitor status and render final decisions on key topics. Governance also prioritizes the future functionality to ensure that the IT project work aligns with the needs of the Court and other stakeholders.

APRIL 26, 2017 ORDER ADOPTING THE PARTIES' MEDIATED SETTLEMENT AGREEMENT

As indicated below, the April 26, 2017 order partially adopting the parties' mediated settlement agreement, modified prior Court Orders regarding outreach, deadlines, and notification requirements specific to deadlines for evaluation and restoration services.

Having reviewed the Joint Motion to Adopt the Mediated Settlement Agreement, Dkt. #389, and discussed the proposed agreement with all Parties at the status hearings held on March 21, 2017 and April 18, 2017, the Court partially adopts the Agreement of the parties, and ORDERS that the prior orders of the Court are MODIFIED in the following manner:

- (1) Outreach: The Parties will jointly generate outreach documents to inform state courts of their statutory obligations to provide orders for competency services within twenty-four hours, as well as to inform the state courts of a summary of the Trueblood litigation and injunction. The Parties will jointly request the opportunity to present to Washington State judicial education programs and other outreach that the Parties jointly deem necessary to ensure third Parties are aware of their obligation to timely provide orders for competency services.
- (2) Deadline for in-jail evaluations: DSHS shall complete in-jail competency evaluations within the shorter of either a) 14 days from receipt of order or b) 21 days from signature of order. Both sets of data will continue to be tracked in DSHS' monthly reports.
- (3) Deadline for in-patient evaluation and restoration services: DSHS shall admit class members for either inpatient competency evaluation or restoration within the shorter of either a) 7 days from receipt of order or b) 14 days from signature of order. Both sets of data will continue to be tracked in DSHS' monthly reports.
- (4) Receipt of Order: When sent electronically, orders are deemed received as of the time they are electronically transmitted to the Department.
- (5) Trigger Point for Notice to Plaintiffs' Counsel: If at any point in the future the percentage of orders received within 3 days of signature drops below the table 1 benchmarks for two consecutive months, the Parties shall meet and confer within 30 days to determine if there are factors within Defendants' control that are causing delays in order transmission that can be changed and/or if there are factors beyond the Defendants' direct control that the Parties can collaborate to influence in the direction of faster transmission of orders.

Table 1. Percentage trigger for orders received within 3 days of signature

| Jail-based evaluation orders | 93 |
|------------------------------|----|
| Inpatient competency orders | 85 |

(6) Data Collection: Defendants will continue to track the data referenced in paragraphs 2, 3, and 5, above, and currently reflected in Appendix A of DSHS' Monthly Reports. Additionally, when DSHS issues its monthly reports, it will simultaneously provide the data from Appendix A in Excel format to Plaintiffs.

The Court ORDERS that from this point forward, calculation of compliance with the Court's Injunction, Dkt. #131, calculation of compliance with the Modified Injunction as to In-jail Evaluations, Dkt. #303, calculation of contempt under the Order of Contempt, Dkt. #289, and any other aspect of the Court's prior rulings that are not consistent with the Agreement text set forth above, are MODIFED to be in conformance with this Order.

The enumerated orders above, especially numbers two, three, and five, can be viewed in data presented within the monthly *Trueblood* report or in data displayed in the appendices that follow. For item two, the applicable data can be reviewed in Appendix A, Tables 2, 5, 8. For item number three, the data can be viewed in Appendix A, Tables 3, 4a., 4b., 4c., 6, 7, 9, 10. Item number five's data is viewable in the non-numbered tables available in Appendix H.

APPENDICES

Appendices A-H: Data Tables; Class Member Evaluation/Restoration Information; Class Member Restoration Information for the Maple Lane, Yakima, Fort Steilacoom Programs, & Outpatient Competency Restoration Program; and Percent of Court Orders Received Within Three Days

This file is submitted with the DRAFT and FINAL reports and includes data tables as well as order received rate data.

Appendix I: Outliers and Delay Comments

This file is submitted with the DRAFT and FINAL report and contains the Outlier data and delay comments.

Appendix J: Calculation of Inpatient Contempt Fines

This file is submitted with the FINAL report only and contains the calculation of inpatient contempt fines data.

Appendix K: Calculation of Jail-Based Contempt Fines

This file is submitted with the FINAL report only and contains the calculation of in-jail contempt fines data.

Appendix L: Good Cause Exceptions

This file is submitted with the FINAL report only and contains the good cause extension request data.