# Cassie Cordell Trueblood, et al., v. Washington State Department of Social and Health Services, et al. Case No. C14-1178 MJP Monthly Report to the Court Appointed Monitor

June 30, 2021

Behavioral Health Administration Office of Forensic Mental Health Services PO Box 45050 Olympia, WA 98504-5050 (360) 725-2260 Fax: (360) 407-0304



## TABLE OF CONTENTS

BACKGROUND	4
CLASS MEMBER STATUS SUMMARY INFORMATION	5
TEMPORARY CHANGES TO ADMISSIONS PRACTICES AT WSH, ESH, AND THE RTFs DUE TO THE COVID-19 PANDEMIC – MAY UPDATE	5
THE OUTPATIENT COMPETENCY RESTORATION PROGRAM (OCRP)	5
ANALYSIS OF MATURE DATA: MAY 1, 2015 THROUGH APRIL 30, 2021	6
SUMMARY POINTS RELATED TO ORDERS AND TIMELINESS BASED ON MATURE APRIL DATA	6
OUTLIER CASES (MATURE) APRIL	8
CLASS MEMBER STATUS DATA TABLES	11
CLASS MEMBER STATUS DATA GRAPHS	22
TABLES 11-14: SUMMARY OF JAIL EVALUATIONS, IN-PATIENT EVALUATIONS, AND RESTORATIONS BY MONTH SINCE FEBRUARY 2016	
RESOURCES REQUIRED TO PROVIDE TIMELY COMPETENCY SERVICES	30
2017-2019 BUDGET APPROPRIATIONS	30
2019-2021 BUDGET APPROPRIATIONS	30
2021-2023 BUDGET APPROPRIATIONS	31
NEED PROJECTIONS AND BED CAPACITY	32
TRUEBLOOD KEY ACCOMPLISHMENTS – MAY 2021	33
RECRUITING	33
RESIDENTIAL TREATMENT FACILITIES (RTF's) DATA	34
TRUEBLOOD IMPLEMENTATION STEPS TAKEN AND PLANNED – MAY 2021	36
FEBRUARY 8, 2016 COURT ORDER STATUS REPORT/UPDATES	51
JULY 7, 2016 CONTEMPT ORDER STATUS UPDATES	54
AUGUST 15, 2016 ORDER MODIFYING PERMANENT INJUCTION AS TO IN JAIL COMPETENCY EVALUATIONS	55
APRIL 26, 2017 ORDER ADOPTING THE PARTIES' MEDIATED SETTLEMENT AGREEMENT	57
APPENDICES	59
<b>Appendices A-H:</b> Data Tables; Class Member Evaluation/Restoration Information; Class Member Restoration Information for the Maple Lane, Yakima, Fort Steilacoom Programs, & Outpatient Competency Restoration Program; and Percent of Court Orders Received Within Three Days	
Appendix I: Outliers and Delay Comments	
Appendix J: Calculation of Inpatient Contempt Fines	
Appendix K: Calculation of Jail-Based Contempt Fines	
Appendix L: Good Cause Exceptions	59

# Table of Tables and Figures

Table 1a. Outlier Cases (Mature)	8
Table 1b.         Summary of Evaluator Delay Reasons	9
Table 1c.         Summary of Admission Delay Reasons	10
Table 2. Class Member Status Western State Hospital – Jail-based Competency Evaluations	11
Table 3. Class Member Status Western State Hospital – Inpatient Competency Evaluation Services	12
Table 4a. Class Member Status Western State Hospital – Inpatient Competency Restoration Services	13
Table 4b. Class Member Status Residential Treatment Facilities – Inpatient Competency Restoration Services	14
Table 4c. Class Member Status OCRP	15
Table 5. Class Member Status Eastern State Hospital – Jail-based Competency Evaluations	16
Table 6. Class Member Status Eastern State Hospital – Inpatient Competency Services	17
Table 7. Class Member Status Eastern State Hospital – Inpatient Competency Restoration Services	18
Table 8. Class Member Status at WSH and ESH (Totals) – Jail-based Competency Evaluations	19
Table 9. Class Member Status at WSH and ESH State Hospital (Totals) – Inpatient Competency Evaluation	20
<b>Table 10.</b> Class Member Status at WSH and ESH State Hospital, and RTFs (Totals) – Inpatient Competency         Restoration Services	21
Figure 1. Signed Evaluation Orders for Trueblood Class Members	22
Figure 2. Signed Restoration Orders for Trueblood Class Members	23
Figure 3. Median Days from Court Order Signature to Completed Evaluation	24
Figure 4. Average Days from Court Order Signature to Completed Evaluation	24
Figure 5. Median Days from Court Order Signature to Completed Restoration	25
Figure 6. Average Days from Court Order Signature to Completed Restoration	25
Table 11.         Total Completed Jail Evaluation Orders by Month Court Order Signed	26
Table 12.         Total Completed Inpatient Evaluation Orders by Month Court Order Signed	27
Table 13. Total Completed Restoration Orders by Month Court Order Signed	28
Table 14. OCRP Completed Restoration Orders by Month Court Order Signed	29
Table 15. Monthly RTF Data for Yakima	34
Table 16. Monthly RTF Data for Maple Lane	35
Table 17. Monthly RTF Data for Fort Steilacoom	35
Table 18.         Trueblood Implementation Steps	36
Table 19. Court Order Status Updates	51

#### BACKGROUND

On April 2, 2015, the Court ordered the Department of Social and Health Services (DSHS) to file monthly reports with the Trueblood Court Monitor on efforts to comply with Court Orders to provide timely competency evaluation and restoration services to Class Members. This monthly report is submitted June 30, 2021 and covers the events of May 2021. This report also provides status updates on additional Court Order requirements. On April 2, 2015, the Court ordered:

Defendants shall file a report with the Monitor on the fifth day of every month, which shall include:

- (1) the number of days between when a court ordered provision of competency services and when provision was completed, for each person ordered to receive competency services during the previous month;
- (2) data regarding the number of evaluators, bed capacity, physicians, and other resources needed to provide timely competency services;
- (3) the steps taken in the previous months to implement this order;
- (4) when and what results are intended to be realized by each of these steps;
- (5) the results realized in the previous month;
- (6) the steps planned to be taken in the following month;
- (7) certification by Defendants that they are fully compliant with all deadlines that became due in the previous month;
- (8) Defendants' estimate for when the wait times will reach seven days or less, and all data relied on in making that estimate; and
- (9) any other information the Monitor informs Defendants is necessary for the Monitor to fully review Defendants' actions and advise the Court.

The April 2015 order was modified on February 8, 2016. Additional orders were issued on July 7, 2016, August 15, 2016, and April 26, 2017. Status updates on these orders requiring narrative in this report begin on page 54.

This report provides the Class Member data for competency services displayed in two periods: April 1, 2021 – April 30, 2021 and May 1, 2021 to May 31, 2021. The March data are considered "mature" and the April data are a "first look" data set. April 2015 is the baseline month for data analysis.

Specific Class Member evaluation and restoration information is included in the appendices to this report.

### TEMPORARY CHANGES TO ADMISSIONS PRACTICES AT WSH, ESH, AND THE RTFs DUE TO THE COVID-19 PANDEMIC – MAY UPDATE

Due to the COVID-19 pandemic, and in an effort to protect both patients and staff in accord with guidance from federal, state, and local health departments and the DSHS incident command center, forensic admissions at our residential facilities are occurring at a decreased capacity to ensure proper quarantining procedures for new admissions prior to being admitted to a non-quarantine ward as well as to maintain proper physical distancing. As of June 30, 2021, the state of Washington has officially re-opened subject to limited restrictions. BHA facilities continue to observe COVID-19 restrictions that are in place for medical facilities.

As of June 21, 2021, WSH has had 118 confirmed cases of COVID-19 in clients, including three deaths, and 226 confirmed cases in staff members, impacting many separate wards, including forensic wards. As of June 21, 2021, ESH has had 112 staff members and 36 clients test positive for COVID-19.

Two of the three RTFs, Fort Steilacoom Competency Restoration Program (FSCRP) and Yakima have now had positive COVID-19 test results with 19 staff members testing positive and 10 residents at Yakima and four staff and one patient testing positive at FSCRP. Due to COVID-19, each facility has reduced its census to accommodate social distancing. Across all BHA facilities, there have only been four new staff cases in June.

These are temporary measures that are necessary in order to implement COVID-19 protections at WSH, ESH, and the RTFs, and DSHS will continue to increase forensic admissions to all five facilities as soon as that can safely be accomplished. These measures are a change from prior practice and are subject to change at any time as additional information is received.

### THE OUTPATIENT COMPETENCY RESTORATION PROGRAM (OCRP)

The OCRP element of the Trueblood contempt settlement agreement that is managed by the Washington State Health Care Authority (HCA), provides an additional option for courts to order community-based restoration services in a less restrictive environment for defendants with appropriate acuity levels in the three Phase 1 regions. The intent of OCRP is to provide the most appropriate level of care to the individual, ideally closer to their home community. Providing restoration services in a safe and cost-effective environment, while utilizing the newly available community treatment program should hopefully reduce the number of people wait-listed to receive competency restoration in an inpatient setting.

On July 1, 2020, OCRP services debuted in two of the three Phase 1 regions of the Trueblood settlement, and on September 1, in the Southwest region. This month's report covers events from May 1 – May 31, 2021. Data from this month are considered "first-look" and are likely to change as they mature. Data tables reflecting OCRP services are included in Tables 4c., 14, and Appendix G. Figures 2, 5, and 6 represent the visual presentation of OCRP data in this month's report.

#### ANALYSIS OF MATURE DATA: MAY 1, 2015 THROUGH APRIL 30, 2021

<u>Note</u>: These data are based on number of days from signature and not the new timeframes as described in the April 26, 2017 Court Order.

The average monthly referrals for each type of service are as follows:

- Average monthly jail-based evaluation orders signed for April 2015 April 2021
  - Western State Hospital (WSH): 256.2
  - Eastern State Hospital (ESH): 60.3
  - Both hospitals: 316.5
- Average monthly inpatient evaluation orders signed for April 2015 April 2021
  - WSH: 14.0
  - ESH: 9.0
  - Both hospitals: 23.0
- Average monthly restoration orders signed for April 2015 April 2021
  - WSH: 76.7 \*
  - ESH: 17.6
  - Both hospitals: 94.3 \*
  - Hospitals plus Residential Treatment Facility (RTF's): 110.1
- Average monthly RTF restoration orders signed for August 2018 April 2021
  - RTF's: 34.8 \*\*
- Average monthly OCRP restoration orders signed for July 2020 April 2021
  - Phase 1 OCRP (All Locations): 0.6\*\*\*

\* From April 2015 to July 2018, this figure also includes restoration orders for the RTF's; therefore, these figures exceed the WSH figures and the two hospital figures combined.

**\*\*** Prior to August 2018, RTF data was combined with WSH. From August 2018 onward, RTF data is reported separately.

\*\*\* OCRP treatment began in two Phase 1 regions on July 1, 2020 and in the third Phase 1 region on September 1, 2020. Only client's whose wait for treatment was jail-based are included in this data measure.

#### SUMMARY POINTS RELATED TO ORDERS AND TIMELINESS BASED ON MATURE APRIL DATA

#### Orders:

- For April, the number of jail-based evaluation orders assigned to WSH decreased moderately following a 65-percent increase in the previous month.
- ESH's jail-based evaluation orders decreased significantly following two months of little change in order numbers.
- In April, WSH received 12 inpatient evaluation orders, which is below the monthly average of 14 orders. ESH orders for the month of April decreased significantly to 8 from 23 in March.
- WSH received 78 restoration orders in April, a moderate increase in orders compared to March's 69.

ESH had 19 orders in April, which is a moderate increase from 16 orders in March. The RTF's received 35 orders, which is nearly equal with March's 36 orders.

\* Prior to August 2018, RTF data was included with the data for WSH. From August 2018 onward, RTF data is reported separately.

#### Wait Times:

- Regarding jail-based 14-day evaluation completion times, WSH increased to 12.0 days on average in April, from order to completion. ESH evaluation times increased to an average of 14.0 days. The combined average, across the system, increased to 12.3-days from 12.2-days.
- The average inpatient evaluation admission wait time at WSH is currently 34.7 days in April a substantial decrease from March. ESH's average wait time decreased from 47.6-days in February, to 27.6-days in March before increasing modestly to 29.9 days. It is worth noting that the average inpatient evaluation wait times are subject to significant monthly swings in either direction due to the small numbers of patients being admitted and evaluated through this legal authority.
- Restoration admission wait times at WSH is 40.5-days on average in April, which represents a significant decrease in wait times from March. The ESH average admission wait time deceased from 37.9 days in March to 34.5 days in April.

#### Timeliness:

- At WSH, overall timeliness for jail-based evaluation completion decreased moderately to an average of 90 percent completion rate within 14-days from receipt of order. ESH's timely completion rate decreased moderately to 80 percent in April.
- At both hospitals combined, April's overall timeliness for inpatient evaluation admissions decreased to a seven-percent completion rate within 7-days from receipt of order.
- At both hospitals and the RTF's combined, overall timeliness for inpatient restoration admissions for April was at a 13 percent completion rate within 7-days.

#### **OUTLIER CASES (MATURE) APRIL**

Evaluations and restorations not completed within standard timelines become outliers. The monthly outlier population cases have been defined as:

- Population is active span cases from the "mature" data month. Currently, the "mature" month is April.
- Evaluation spans: are incomplete or were completed after the end of the "mature" month and wait more than 20-days for an evaluation (In-Jail), or admission (Inpatient), or a change of client status to out of jail, or order withdrawn by court.
- Restoration spans: are incomplete or were completed after the end of the "mature" month and wait more than 40-days for admission, or a change of client status to out of jail, or order withdrawn by the court.

Tures	Number of energy	span begin to span end, or end of reporting period				
Туре	Number of spans:	Minimum Number of days	Maximum Number of days			
In-Jail Evaluations	3	22	30			
Inpatient Evaluations	10	21	72			
Inpatient Restorations	8	42	99			

#### Table 1a. Outlier Cases (Mature)

Table 1 continues below detailing reasons contributing to delays in completing evaluations for outlier cases. The Trueblood definition for outliers is offered above on page 8.

Table 1b. Summary of Evaluator Delay R	Reasons
--	---------

TABLE 1b. Continued SUMMARY OF EVALUATOR DELAY REASONS <sup>1</sup>											
REASONS FOR DELAY IN DATABASE	In-Jail Evaluations	Inpatient Evaluations	Inpatient Restorations								
Defendant No Show											
Defendant Reschedule											
Evaluator availability											
Police reports availability											
Relevant discovery availability											
Jail/Outside facility staffing issues											
Attorney scheduling conflicts											
Jail return/Discharge with no eval done											
Requires amended court order											
Charges adjudicated prior to eval											
New charges - wait for new court order											
Client released from custody & can't be located											
Defendant would not participate without attorney present	1										
Defendant would not cooperate with evaluation											
Interpreter needed but court order did not request it											
Other patient cooperation problem											
Evaluator rejected by prosecutor											
Medical Record/Collateral Information											
Interpreter scheduling conflicts											
Defense Expert scheduling											
police reports	1										
Attorney No Show											
Jail conference room availability/scheduling issues											
Processor error/clerical error											
Delay in Report Distribution											
Client or other required evaluation personnel have contracted or been ex											
No COVID-safe option to conduct the evaluation											
Delay in Submission of Evaluation Report due to Staff Furlough											
Order Processing Delay due to Staff Furlough											
Late Assignment											
Pending											
Unknown											
Not Applicable <sup>2</sup>	2	10	8								

<sup>1</sup>An incomplete case may have more than one delay reason. Therefore, the number of delay reasons may be greater than the number of outlier cases.

<sup>2</sup>Not Applicable indicates that none of the delays listed in the table apply to the competency service specified, or the case was completed within the compliance deadline with no delay reason recorded.

Finally, Table 1 concludes below with a focus on the reasons outlier cases are delayed prior to and during the admissions process for inpatient services.

Table 1c. Summary of	of Admission L	Delay Reasons
----------------------	----------------	---------------

TABLE 1c. continued SUMMARY OF ADMISSION DELAY REASONS <sup>1</sup>											
REASONS FOR DELAY IN DATABASE	In-Jail Evaluations	Inpatient Evaluations	Inpatient Restorations								
Bed availability		10	8								
Medical clearance availability											
Police reports availability											
Relevant discovery availability											
NCIC/Processing											
Hospital staffing issues											
Jail/Outside facility staffing issues											
Jail return/Discharge with no eval done											
Requires amended court order											
Charges adjudicated prior to eval											
Other patient cooperation problem											
Evaluator rejected by prosecutor											
Medical Record/Collateral Information											
Awaiting Instructions from Court											
change from JH to PR											
Client released from custody & can't be located											
In Custody - Not In Jail											
in hospital - furlough from jail											
Medical Clearance Needed			1								
Client contracted or has been exposed to COVID-19											
Client Being Reevaluated											
Order Processing Delay due to Staff Furlough											
Unknown											
Not Applicable <sup>2</sup>	3										

<sup>1</sup>An incomplete case may have more than one delay reason. Therefore, the number of delay reasons may be greater than the number of outlier cases.

<sup>2</sup>Not Applicable indicates that none of the delays listed in the table apply to the competency service specified, or the case was completed within the compliance deadline with no delay reason recorded.

### **CLASS MEMBER STATUS DATA TABLES**

The following series of tables present mature class member status data for April. May data, highlighted in light orange are "first look" and are subject to change over time as the data matures. Data highlighted in salmon indicate a data value that has matured and has been updated during the most recent reporting period.

			TABLE	2. Class Mem	ber Status W	estern State	Hospital – Ja	il-based Comp	etency Evalu	ations <sup>1</sup>			
		Days from order signature to <sup>3</sup> :							Days from order signed to				within 14 days
MONTH	Court Orders Signed <sup>2</sup>	hospital rec	eipt of order	hospital receip	hospital receipt of discovery		end of reporting month for incomplete referrals		completion <sup>5</sup>	within 14 days from order signature date <sup>5,6</sup>	within 14 days from receipt of order <sup>5,6</sup>	from receipt of order or 21 days from order	
		Average	Median	Average	Median	Average	Median		Average	Median			signature date <sup>5,6</sup>
May-20	202	0.4	0.0	0.5	0.0	n/a	n/a	200	14.3	13.0	65 %	71 %	72 %
Jun-20	240	0.7	0.0	0.9	0.0	n/a	n/a	244	12.3	13.0	83 %	85 %	86 %
Jul-20	296	0.7	0.0	0.7	0.0	n/a	n/a	267	12.1	12.0	80 %	81 %	83 %
Aug-20	290	0.3	0.0	0.3	0.0	n/a	n/a	292	11.3	12.0	86 %	90 %	92 %
Sep-20	309	0.4	0.0	0.5	0.0	n/a	n/a	292	11.7	12.0	81 %	84 %	85 %
Oct-20	328	0.6	0.0	0.8	0.0	n/a	n/a	331	12.6	13.0	82 %	86 %	89 %
Nov-20	246	0.7	0.0	1.0	0.0	n/a	n/a	257	12.2	13.0	79 %	81 %	85 %
Dec-20	242	0.5	0.0	0.6	0.0	n/a	n/a	267	13.0	13.0	74 %	84 %	85 %
Jan-21	266	0.4	0.0	0.5	0.0	n/a	n/a	245	12.8	13.0	76 %	79 %	80 %
Feb-21	224	0.4	0.0	0.5	0.0	n/a	n/a	248	12.0	13.0	85 %	89 %	90 %
Mar-21	345	0.5	0.0	0.6	0.0	n/a	n/a	310	10.9	12.0	91 %	94 %	95 %
Apr-21	325	0.5	0.0	0.6	0.0	n/a	n/a	334	12.0	13.0	83 %	89 %	90 %
May-21	292	0.5	0.0	0.5	0.0	6.5	5.5	289	12.0	13.0	87 %	89 %	91 %

#### Table 2. Class Member Status Western State Hospital – Jail-based Competency Evaluations

<sup>1</sup>Data before - AUG-2018 is previously reported data from the legacy data systems. Data from AUG-2018 onward, is updated data pulled from the new BHA - Forensic Data System and is based on the number of periods individuals waited for competency services in jail.

<sup>2</sup>Court Orders Signed is the number of court orders signed in the specified month and any additional in-jail stays (i.e., periods of waiting for competency services in jail) starting in the specified month because a class member entered jail from the community while awaiting a court-ordered competency service.

<sup>3</sup>Days from order signature to" represents the number of days from the beginning of a period of waiting in jail for competency services to the specified timeframe (i.e., hospital receipt of order, hospital receipt of discovery, end of reporting month of incomplete referrals, and completion (or the end of a period of waiting in jail for competency services to the specified timeframe (i.e., hospital receipt of order, hospital receipt of discovery, end of reporting month of incomplete referrals, and completion (or the end of a period of waiting in jail for competency services).

<sup>4</sup>Court Orders Completed is the number of cases completed in the month specified. Cases are completed if the report is sent to the court, the order is withdrawn or dismissed, or the client is no longer waiting for services in jail. Counts prior to AUG-18 are taken from previously reported classmember populations provided with monthly court report submissions. Counts since AUG-18 are from data recorded in the BHA Forensic Data System.

<sup>5</sup>From AUG-2018 onward, the following data elements exclude periods of waiting for competency services in jail that have not yet ended: completion and the percent completed variables. Once the waiting period has ended, those cases will be included in the waittime and percents.

<sup>b</sup>From April 2015 to June 2016, the in-jail evaluation compliance deadline was within 7 days from court order signature date, and from July 2016 to April 2017, the in-jail evaluation compliance deadline was within 14 days from court order signature date. As of May 2017, DSHS compliance data are calculated and summarized in this table based on the modified deadline for in-jail competency evaluations outlined in the order DSHS received on 4/26/2017 adopting the Mediated Settlement Agreement, Dkt. # 389, stating: "DSHS shall complete in-jail competency evaluations vertine of order". To comply with the new requirements, this report captures two additional sets of compliance information beginning in May, 2017. The first is percentage of orders completed within 14 days from receipt of order (if the order was received within 0 and 7 days from order signature date) (or 14 days from the beginning or notification of a period of waiting in jail). The second is percentage of all orders completed within either of the two compliance deadlines: 14 days from receipt of order (if the order was received within 0 and 7 days from order signature date) (or 14 days from the beginning or notification of a period of waiting in jail) or 21 days from order signature date within 0 and 7 days from order signature date) (or 14 days from the beginning or notification of a period of waiting in jail) or 21 days from order signature date (if the order was received after 7 days from order signature date). In addition, starting in August 2018, the in-jail evaluation compliance calculations are adjusted based on Good Cause Extensions granted by the court.

#### Table 3. Class Member Status Western State Hospital – Inpatient Competency Evaluation Services

		TA	BLE 3. Class N	/lember Statu	s Western Sta	ate Hospital –	Inpatient Co	ompetency Sei	vices (Inpatie	ent Evaluatio	ons) <sup>1</sup>			
		Days from order signature to <sup>3</sup> :							Days from order signed to		Percent complete	e Percent	Percent completed within	
MONTH	TH Court Orders Signed <sup>2</sup>	hospital receipt of order		hospital recei	pt of discovery		end of reporting month for incomplete referrals		completion <sup>5</sup>		within 7 days	completed within	7 days from receipt of order or within 14 days from order	
		Average	Median	Average	Median	Average Median				Average Med	Median	— signature date <sup>5,6</sup>	receipt of order"	from order signature date <sup>5,6</sup>
May-20	4	0.5	0.0	0.6	0.0	n/a	n/a	1	0.0	0.0	100 %	100 %	100 %	
Jun-20	10	0.5	0.0	0.5	0.0	n/a	n/a	8	55.1	18.0	0 %	0 %	0 %	
Jul-20	5	0.3	0.0	0.2	0.0	n/a	n/a	3	44.7	51.0	0 %	0%	0%	
Aug-20	7	0.4	0.0	0.3	0.0	n/a	n/a	11	116.0	132.0	0 %	0 %	0%	
Sep-20	7	0.7	0.0	0.4	0.0	n/a	n/a	7	62.0	75.0	0 %	0 %	0%	
Oct-20	15	1.1	0.0	1.0	0.0	n/a	n/a	13	54.8	51.0	0 %	0 %	0%	
Nov-20	15	0.8	0.0	0.8	0.0	n/a	n/a	11	29.8	37.0	9 %	9 %	9%	
Dec-20	17	0.4	0.0	0.2	0.0	n/a	n/a	10	39.0	47.5	10 %	10 %	10 %	
Jan-21	14	0.3	0.0	0.1	0.0	n/a	n/a	15	63.3	70.0	0 %	0 %	0 %	
Feb-21	9	0.3	0.0	0.2	0.0	n/a	n/a	16	38.0	29.0	6 %	6 %	6 %	
Mar-21	14	0.4	0.0	1.0	0.0	n/a	n/a	14	63.8	76.0	0 %	0 %	0 %	
Apr-21	12	0.3	0.0	1.0	0.0	38.5	38.5	19	34.7	38.0	0 %	0 %	0 %	
May-21	10	0.1	0.0	0.0	0.0	20.0	22.5	10	41.0	38.0	0 %	0%	0%	

<sup>1</sup>Data before - AUG-2018 is previously reported data from the legacy data systems. Data from AUG-2018 onward, is updated data pulled from the new BHA - Forensic Data System and is based on the number of periods individuals waited for competency services in iail.

<sup>2</sup>Court Orders Signed is the number of court orders signed in the specified month and any additional in-jail stays (i.e., periods of waiting for competency services in jail) starting in the specified month because a class member entered jail from the community while awaiting a court-ordered competency service.

<sup>3</sup>"Days from order signature to" represents the number of days from the beginning of a period of waiting in jail for competency services to the specified timeframe (i.e., hospital receipt of order, hospital receipt of discovery, end of reporting month of incomplete referrals, and completion (or the end of a period of waiting in jail for competency services to the specified timeframe (i.e., hospital receipt of order, hospital receipt of discovery, end of reporting month of incomplete referrals, and completion (or the end of a period of waiting in jail for competency services).

<sup>4</sup>Court Orders Completed is the number of cases completed in the month specified. Cases are completed if the client is admitted for services, the order is withdrawn or dismissed, or the client is no longer waiting for services in jail. Counts prior to AUG-18 are taken from previously reported classmember populations provided with monthly court report submissions. Counts since AUG-18 are from data recorded in the BHA Forensic Data System.

<sup>S</sup>From AUG-2018 onward, the following data elements exclude periods of waiting for competency services in jail that have not yet ended: completion and the percent completed variables. Once the waiting period has ended, those cases will be included in the waittime and percents.

<sup>6</sup>From April 2015 April 2017, the inpatient evaluation and restoration compliance deadline was within 7 days from court order signature date. As of May 2017, DSHS compliance data are calculated and summarized in this table based on the modified deadline for inpatient competency evaluation and restoration services outlined in the order DSHS received on 4/26/2017 adopting the Mediated Settlement Agreement, Dkt. # 389, stating: "DSHS shall complete inpatient competency evaluation and restoration services outlined in the order DSHS received on 4/26/2017 adopting the Mediated Settlement Agreement, Dkt. # 389, stating: "DSHS shall complete inpatient competency evaluation and restorations within the shorter of either a) 7 days from receipt of order or b) 14 days from signature of order". To comply with the new requirements, this report captures two additional sets of compliance information beginning in May, 2017. The first is percentage of orders completed within 7 days from receipt of order (if the order was received within 0 and 7 days from order signature date) (or 7 days from the beginning or notification of a period of waiting in jail). The second is percentage of all orders completed within either of the two compliance deadlines: 7 days from receipt of order (if the order was received within 0 and 7 days from order signature date) (or 7 days from the beginning or notification of a period of waiting in jail) or 14 days from order signature date (if the order was received after 7 days from order signature date).

#### Table 4a. Class Member Status Western State Hospital – Inpatient Competency Restoration Services

	TABLE 4a. Class Member Status Western State Hospital – Inpatient Competency Services (Restorations) <sup>1</sup>													
		Days from order signature to <sup>3</sup> :							Days from order signed to		Percent complete	Percent	Percent completed within	
MONTH	Court Orders Signed <sup>2</sup>	hospital receipt of order		hospital recei	hospital receipt of discovery		end of reporting month for incomplete referrals		completion <sup>5</sup>	completion <sup>5</sup>		within 7 days from order	completed within 7 days from	receipt of order
		Average	Median	Average	Median	Average	Median		Average	Median	signature uate		from order signature date <sup>5,6</sup>	
May-20	30	1.8	0.0	1.8	0.0	n/a	n/a	25	63.6	43.0	0 %	0 %	0 %	
Jun-20	39	1.6	0.0	1.6	0.0	n/a	n/a	41	89.8	87.0	2 %	2 %	2 %	
Jul-20	57	4.9	0.0	1.7	0.0	n/a	n/a	43	36.9	22.0	7 %	7 %	19 %	
Aug-20	52	2.4	0.0	0.6	0.0	n/a	n/a	64	84.2	85.5	6 %	6 %	6%	
Sep-20	55	2.5	0.0	0.7	0.0	n/a	n/a	58	59.2	51.5	7 %	7 %	9%	
Oct-20	95	2.4	0.0	0.8	0.0	n/a	n/a	63	43.3	32.0	14 %	14 %	16 %	
Nov-20	67	2.6	0.0	0.3	0.0	n/a	n/a	78	45.3	32.0	12 %	9 %	12 %	
Dec-20	59	1.6	0.0	0.3	0.0	n/a	n/a	61	37.1	37.0	11 %	13 %	13 %	
Jan-21	55	1.7	0.0	0.3	0.0	n/a	n/a	59	60.6	64.0	3 %	3 %	5 %	
Feb-21	86	1.1	0.0	0.1	0.0	n/a	n/a	70	46.3	29.0	23 %	23 %	23 %	
Mar-21	69	1.1	0.0	0.1	0.0	n/a	n/a	104	55.7	47.0	9%	11 %	12 %	
Apr-21	78	0.8	0.0	0.1	0.0	40.5	39.0	89	40.5	47.0	11 %	12 %	12 %	
May-21	90	0.8	0.0	0.2	0.0	20.8	17.0	67	27.0	35.0	18 %	18 %	21 %	

<sup>1</sup>Data before - AUG-2018 is previously reported data from the legacy data systems and includes both WSH and RTF data for those months in this table. Data from AUG-2018 onward, is updated data pulled from the new BHA - Forensic Data System, is based on the number of periods individuals waited for competency services in jail, and only includes WSH data for those months in this table.

<sup>2</sup>Court Orders Signed is the number of court orders signed in the specified month and any additional in-jail stays (i.e., periods of waiting for competency services in jail) starting in the specified month because a class member entered jail from the community while awaiting a court-ordered competency service.

<sup>3<sup>n</sup>Days from order signature to<sup>m</sup> represents the number of days from the beginning of a period of waiting in jail for competency services to the specified timeframe (i.e., hospital receipt of order, hospital receipt of discovery, end of reporting month of incomplete referrals, and completion (or the end of a period of waiting in jail for competency services to the specified timeframe (i.e., hospital receipt of order, hospital receipt of discovery, end of reporting month of incomplete referrals, and completion (or the end of a period of waiting in jail for competency services)).</sup>

<sup>4</sup>Court Orders Completed is the number of cases completed in the month specified. Cases are completed if the client is admitted for services, the order is withdrawn or dismissed, or the client is no longer waiting for services in jail. Counts prior to AUG-18 are taken from previously reported classmember populations provided with monthly court report submissions. Counts since AUG-18 are from data recorded in the BHA Forensic Data System.

<sup>S</sup>From AUG-2018 onward, the following data elements exclude periods of waiting for competency services in jail that have not yet ended: completion and the percent completed variables. Once the waiting period has ended, those cases will be included in the waittime and percents.

<sup>6</sup>From April 2015 April 2017, the inpatient evaluation and restoration compliance deadline was within 7 days from court order signature date. As of May 2017, DSHS compliance data are calculated and summarized in this table based on the modified deadline for inpatient competency evaluation and restoration services outlined in the order DSHS received on 4/26/2017 adopting the Mediated Settlement Agreement, Dkt. # 389, stating: "DSHS shall complete inpatient competency evaluation and restorations within the shorter of either a) 7 days from receipt of order or b) 14 days from signature of order". To comply with the new requirements, this report captures two additional sets of compliance information beginning in May, 2017. The first is percentage of orders completed within 7 days from receipt of order (if the order was received within 0 and 7 days from order signature date) (or 7 days from the beginning or notification of a period of waiting in jail). The second is percentage of all orders completed within 0 and 7 days from order signature date) (or 7 days from the beginning or notification of a period of waiting in jail) or 14 days from order signature date (if the order was received within 0 and 7 days from order signature date) (or 7 days from the beginning or notification of a period of waiting in jail) or 14 days from order signature date (if the order was received within 0 and 7 days from order signature date) (or 7 days from the beginning or notification of a period of waiting in jail) or 14 days from order signature date (if the order was received within 0 and 7 days from order signature date) (or 7 days from the beginning or notification of a period of waiting in jail) or 14 days from order signature date (if the order was received after 7 days from order signature date).

#### Table 4b. Class Member Status Residential Treatment Facilities – Inpatient Competency Restoration Services

		TAE	BLE 4b. Class	Member Stat	us Residentia	l Treatment F	acilities – In	patient Compe	etency Servic	es (Restoratio	ons) <sup>1</sup>		
		Days from order signature to <sup>3</sup> :							Days from order signed to		Percent complete	e Percent	Percent completed within
MONTH	H H Signed <sup>2</sup>	hospital receipt of orde		hospital receipt of discovery			end of reporting month for incomplete referrals		completion <sup>5</sup>		within 7 days c from order	om order 7 days from	receipt of order or within 14 days
		Average	Median	Average	Median	Average	Median		Average	Median	Signature date		from order signature date <sup>5,6</sup>
May-20	18	0.8	0.0	0.8	0.0	n/a	n/a	21	47.4	38.0	0 %	0 %	0 %
Jun-20	26	1.5	0.0	1.7	0.0	n/a	n/a	23	43.8	41.0	9 %	9%	9%
Jul-20	32	3.5	0.0	1.3	0.0	n/a	n/a	35	36.8	33.0	3 %	3 %	3 %
Aug-20	48	2.4	0.0	0.4	0.0	n/a	n/a	34	23.7	21.5	3 %	3 %	3 %
Sep-20	42	2.2	0.0	0.5	0.0	n/a	n/a	46	23.5	20.0	9 %	9 %	9%
Oct-20	50	2.5	0.0	4.3	0.0	n/a	n/a	41	32.1	28.0	10 %	10 %	10 %
Nov-20	23	2.0	0.0	3.7	0.0	n/a	n/a	30	26.4	23.0	17 %	17 %	17 %
Dec-20	47	1.9	0.0	3.0	0.0	n/a	n/a	35	36.3	34.0	11 %	11 %	11 %
Jan-21	34	1.6	0.0	2.3	0.0	n/a	n/a	31	49.1	41.0	3 %	3 %	3 %
Feb-21	30	0.7	0.0	0.2	0.0	n/a	n/a	37	45.5	37.0	0 %	0%	0 %
Mar-21	36	0.9	0.0	0.3	0.0	n/a	n/a	46	39.8	40.0	7 %	7%	7 %
Apr-21	35	0.6	0.0	0.4	0.0	n/a	n/a	48	24.4	21.0	17 %	17 %	17 %
May-21	4	0.5	0.0	0.2	0.0	n/a	n/a	26	26.5	25.0	8%	8%	8%

<sup>1</sup>Data before - AUG-2018 is not included because during those months, the RTF data was combined with the WSH data. Data from AUG-2018 onward, is updated data pulled from the new BHA - Forensic Data System and is based on the number of periods individuals waited for competency services in jail.

Court Orders Signed is the number of court orders signed in the specified month and any additional in-jail stays (i.e., periods of waiting for competency services in jail) starting in the specified month because a class member entered jail from the community while awaiting a court-ordered competency service.

<sup>4m</sup>Days from order signature to" represents the number of days from the beginning of a period of waiting in jail for competency services to the specified timeframe (i.e., hospital receipt of order, hospital receipt of discovery, end of reporting month of incomplete referrals, and completion (or the end of a period of waiting in jail for competency services)).

<sup>4</sup>Court Orders Completed is the number of cases completed in the month specified. Cases are completed if the client is admitted for services, the order is withdrawn or dismissed, or the client is no longer waiting for services in jail. Counts prior to AUG-18 are taken from previously reported classmember populations provided with monthly court report submissions. Counts since AUG-18 are from data recorded in the BHA Forensic Data System.

<sup>9</sup>From AUG-2018 onward, the following data elements exclude periods of waiting for competency services in jail that have not yet ended: completion and the percent completed variables. Once the waiting period has ended, those cases will be included in the waittime and percents.

<sup>6</sup>From April 2015 April 2017, the inpatient evaluation and restoration compliance deadline was within 7 days from court order signature date. As of May 2017, DSHS compliance data are calculated and summarized in this table based on the modified deadline for inpatient competency evaluation and restoration services outlined in the order DSHS received on 4/26/2017 adopting the Mediated Settlement Agreement, Dkt. # 389, stating: "DSHS shall complete inpatient competency evaluation and restorations within the shorter of either a) 7 days from receipt of order or b) 14 days from signature of order". To comply with the new requirements, this report captures two additional sets of compliance information beginning in May, 2017. The first is percentage of orders completed within 7 days from receipt of order (if the order was received within 0 and 7 days from order signature date) (or 7 days from the beginning or notification of a period of waiting in jail). The second is percentage of all orders completed within either of the two compliance deadlines: 7 days from receipt of order (if the order was received within 0 and 7 days from order signature date) (or 7 days from the beginning or notification of a period of waiting in jail) or 14 days from order signature date (if the order was received after 7 days from order signature date).

On July 1, 2020, OCRP services debuted in two of the three Phase 1 regions of the Trueblood settlement, and on September 1, 2020, services debuted in the Southwest region. This month's report covers events from May 1 – May 31 and earlier. Table 4c. below is one of two OCRP data tables available in this monthly report.

As with any new program or process, it often takes some time to ensure all internal and external parties are functioning correctly within the new environment. As processes have been utilized in real world conditions, the courts, OCR providers, and our agencies have provided education and outreach where needed as well as adjusted processes to reflect lessons learned and actual operational experiences.

#### Table 4c. Class Member Status OCRP

	TABLE 4c: Class Member Status Outpatient Competency Restoration Program (OCRP) <sup>1</sup>													
	Days from order signature to <sup>3</sup> :								Days from order signed to		Percent complete	Percent	Percent completed within	
MONTH	Court Orders Signed <sup>2</sup>	hospital rec	eipt of order	hospital receipt of discovery		end of reporting month for incomplete referrals		Court Orders Completed <sup>4</sup>			within 7 days from order	completed within 7 days from receipt of order <sup>5,6</sup>	receipt of order	
		Average	Median	Average	Median	Average	Median		Average	Median	- signature date		from order signature date <sup>5,6</sup>	
Jul-20	0	n/a	n/a	n/a	n/a	n/a	n/a	0	n/a	n/a	n/a	n/a	n/a	
Aug-20	2	0.0	0.0	0.0	0.0	n/a	n/a	1	4.0	4.0	100 %	100 %	100 %	
Sep-20	2	0.0	0.0	0.0	0.0	n/a	n/a	3	6.3	7.0	100 %	100 %	100 %	
Oct-20	0	n/a	n/a	n/a	n/a	n/a	n/a	0	n/a	n/a	n/a	n/a	n/a	
Nov-20	0	n/a	n/a	n/a	n/a	n/a	n/a	0	n/a	n/a	n/a	n/a	n/a	
Dec-20	2	5.0	5.0	0.0	0.0	n/a	n/a	2	3.5	3.5	100 %	100 %	100 %	
Jan-21	0	n/a	n/a	n/a	n/a	n/a	n/a	0	n/a	n/a	n/a	n/a	n/a	
Feb-21	0	n/a	n/a	n/a	n/a	n/a	n/a	0	n/a	n/a	n/a	n/a	n/a	
Mar-21	0	n/a	n/a	n/a	n/a	n/a	n/a	0	n/a	n/a	n/a	n/a	n/a	
Apr-21	0	n/a	n/a	n/a	n/a	n/a	n/a	0	n/a	n/a	n/a	n/a	n/a	
May-21	0	n/a	n/a	n/a	n/a	n/a	n/a	0	n/a	n/a	n/a	n/a	n/a	

<sup>12</sup>The OCRP was implemented July 1, 2020. The data are pulled from the BHA Forensic Data System and Navigator Case Management System and based on the number of periods individuals waited for competency services in jail.

<sup>2</sup>Court Orders Signed is the number of court orders signed in the specified month and any additional in-jail stays (i.e., periods of waiting for competency services in jail) starting in the specified month because a class member entered jail from the community while awaiting a court-ordered competency service.

<sup>3<sup>n</sup>Days from order signature to<sup>m</sup> represents the number of days from the beginning of a period of waiting in jail for competency services to the specified timeframe (i.e., hospital receipt of order, hospital receipt of discovery, end of reporting month of incomplete referrals, and completion (or the end of a period of waiting in jail for competency services to the specified timeframe (i.e., hospital receipt of order, hospital receipt of discovery, end of reporting month of incomplete</sup>

<sup>4</sup>Court Orders Completed is the number of cases completed in the month specified. Cases are completed if the client is admitted for services, the order is withdrawn or dismissed, or the client is no longer waiting for services in jail. Counts are from data recorded in the BHA Forensic Data System and Navigator Case Management System.

<sup>5</sup>The following data elements exclude periods of waiting for competency services in jail that have not yet ended: completion and the percent completed variables. Once the waiting period has ended, those cases will be included in the wait-time and percents. <sup>6</sup>According to the Settlement Agreement, "For criminal defendants waiting in jail, an offer of admission to the community outpatient restoration services program will occur within the constitutional timelines for restoration as outlined by the Federal Court." Therefore, this table captures the 3 compliance deadlines captured for inpatient competency restoration: 1) percent completed within 7 days from court order signature date (as stipulated from April 2015 to April 2017) and 2) percent of orders completed within 7 days from receipt of order (if the order was received within 0 and 7 days from order signature date) (or 7 days from the beginning or notification of a period of waiting in jail) and 3) percent of all orders completed within either of two compliance deadlines: 7 days from receipt of order (if the order was received within 0 and 7 days from order signature date) (or 7 days from the beginning or notification of a period of waiting in jail) or 14 days from order signature date (if the order was received after 7 days from order signature date) (from May 2017 onward as outlined in the order DSHS received on 4/26/2017 adopting the Mediated Settlement Agreement, DKt. # 389).

#### **Table 5.** Class Member Status Eastern State Hospital – Jail-based Competency Evaluations

			TABLE	5. Class Men	nber Status E	astern State H	lospital – Jai	I-based Comp	etency Evalu	ations <sup>1</sup>			
				Days from orde	er signature to <sup>3</sup> :					rder signed to	within 14 days	within 14 days	within 14 days
MONTH	Court Orders Signed <sup>2</sup>	hospital rec	eipt of order	hospital receip	ot of discovery	end of report incomplet	ing month for e referrals	Court Orders Completed <sup>4</sup>	completion <sup>5</sup>		from order signature date <sup>5,6</sup>	from receipt of order <sup>5,6</sup>	from receipt of order or 21 days from order
		Average	Median	Average	Median	Average	Median		Average	Median			signature date <sup>5,6</sup>
May-20	39	0.3	0.0	1.1	1.0	n/a	n/a	31	11.0	8.0	90 %	90 %	90 %
Jun-20	47	0.8	0.0	1.9	1.0	n/a	n/a	32	11.2	10.5	72 %	75 %	88 %
Jul-20	53	0.6	0.0	1.5	0.5	n/a	n/a	65	12.7	10.0	71 %	74 %	88 %
Aug-20	68	0.5	0.0	1.4	0.0	n/a	n/a	47	14.4	10.0	70 %	72 %	79 %
Sep-20	77	0.8	0.0	1.8	0.0	n/a	n/a	86	12.3	9.5	77 %	77 %	85 %
Oct-20	74	1.3	0.0	1.6	1.0	n/a	n/a	79	13.6	10.0	78 %	80 %	89 %
Nov-20	68	1.5	1.0	2.0	1.0	n/a	n/a	62	11.6	12.0	77 %	79 %	85 %
Dec-20	50	1.6	1.0	2.1	1.0	n/a	n/a	62	14.1	12.5	58 %	65 %	71 %
Jan-21	81	1.5	1.0	1.8	1.0	n/a	n/a	76	12.9	13.0	70 %	76 %	83 %
Feb-21	80	0.8	0.0	1.5	1.0	n/a	n/a	72	12.8	13.0	65 %	76 %	82 %
Mar-21	83	1.1	1.0	1.5	1.0	n/a	n/a	81	12.0	11.0	68 %	78 %	88 %
Apr-21	62	0.9	1.0	1.4	1.0	n/a	n/a	76	14.0	13.0	70 %	70 %	80 %
May-21	86	1.1	1.0	1.4	1.0	8.3	7.0	63	11.8	12.0	76 %	87 %	87 %

<sup>1</sup>Data before - AUG-2018 is previously reported data from the legacy data systems. Data from AUG-2018 onward, is updated data pulled from the new BHA - Forensic Data System and is based on the number of periods individuals waited for competency services in jail.

<sup>2</sup>Court Orders Signed is the number of court orders signed in the specified month and any additional in-jail stays (i.e., periods of waiting for competency services in jail) starting in the specified month because a class member entered jail from the community while awaiting a court-ordered competency service.

<sup>3</sup>"Days from order signature to" represents the number of days from the beginning of a period of waiting in jail for competency services to the specified timeframe (i.e., hospital receipt of order, hospital receipt of discovery, end of reporting month of incomplete referrals, and completion (or the end of a period of waiting in jail for competency services to the specified timeframe (i.e., hospital receipt of order, hospital receipt of discovery, end of reporting month of incomplete referrals, and completion (or the end of a period of waiting in jail for competency services)).

<sup>4</sup>Court Orders Completed is the number of cases completed in the month specified. Cases are completed if the report is sent to the court, the order is withdrawn or dismissed, or the client is no longer waiting for services in jail. Counts prior to AUG-18 are taken from previously reported classmember populations provided with monthly court report submissions. Counts since AUG-18 are from data recorded in the BHA Forensic Data System.

<sup>5</sup>From AUG-2018 onward, the following data elements exclude periods of waiting for competency services in jail that have not yet ended: completion and the percent completed variables. Once the waiting period has ended, those cases will be included in the waittime and percents.

<sup>6</sup>From April 2015 to June 2016, the in-jail evaluation compliance deadline was within 7 days from court order signature date, and from July 2016 to April 2017, the in-jail evaluation compliance deadline was within 14 days from court order signature date. As of May 2017, DSHS compliance data are calculated and summarized in this table based on the modified deadline for in-jail competency evaluations outlined in the order DSHS received on 4/26/2017 adopting the Mediated Settlement Agreement, Dkt. # 389, stating: "DSHS shall complete in-jail competency evaluations outlined in the order DSHS received on 4/26/2017 adopting the Mediated Settlement Agreement, Dkt. # 389, stating: "DSHS shall complete in-jail competency evaluations within the shorter of either a) 14 days from receipt of order or b) 21 days from signature of order". To comply with the new requirements, this report captures two additional sets of compliance information beginning in May, 2017. The first is percentage of orders completed within 14 days from receipt of order (if the order was received within 0 and 7 days from order signature date) (or 14 days from the beginning or notification of a period of waiting in jail). The second is percentage of all orders completed within either of the two compliance deadlines: 14 days from receipt of order (if the order was received within 0 and 7 days from order signature date) (or 14 days from the beginning or notification of a period of waiting in jail) or 21 days from order signature date (if the order was received after 7 days from order signature date). In addition, starting in August 2018, the in-jail evaluation compliance calculations are adjusted based on Good Cause Extensions granted by the court.

#### Table 6. Class Member Status Eastern State Hospital – Inpatient Competency Services

		TA	BLE 6. Class I	Member Statu	ıs Eastern Sta	te Hospital –	Inpatient Co	mpetency Ser	vices (Inpatie	ent Evaluatio	ns) <sup>1</sup>		
				Days from orde	er signature to <sup>3</sup> :				Days from or	der signed to	Percent complete	Percent	Percent completed within
MONTH	Court Orders Signed <sup>2</sup>	hospital rec	eipt of order	hospital recei	pt of discovery		ing month for e referrals	Court Orders Completed <sup>4</sup>	comp	from order		completed within 7 days from	receipt of order
		Average	Median	Average	Median	Average	Median	_	Average Median		<ul> <li>signature date<sup>5,6</sup></li> </ul>	receipt of order "	from order signature date <sup>5,6</sup>
May-20	3	0.1	0.0	2.7	0.0	n/a	n/a	3	48.3	44.0	0 %	0 %	0 %
Jun-20	16	0.8	0.0	1.1	0.0	n/a	n/a	2	108.0	108.0	0 %	0 %	0 %
Jul-20	13	0.6	0.0	6.6	0.0	n/a	n/a	5	36.4	28.0	20 %	20 %	40 %
Aug-20	2	0.7	0.0	7.4	0.0	n/a	n/a	11	66.2	55.0	0 %	0 %	0%
Sep-20	11	0.7	0.0	7.3	0.0	n/a	n/a	15	48.2	62.0	13 %	13 %	13 %
Oct-20	23	0.8	0.0	5.9	0.0	n/a	n/a	17	32.9	7.0	24 %	29 %	59 %
Nov-20	12	0.5	0.0	7.1	0.0	n/a	n/a	7	86.1	84.0	0 %	0 %	0%
Dec-20	14	0.5	0.0	5.8	0.0	n/a	n/a	19	49.8	35.0	0 %	0 %	0 %
Jan-21	17	0.5	0.0	0.6	0.0	n/a	n/a	10	49.1	40.5	10 %	10 %	20 %
Feb-21	14	0.4	0.0	0.5	0.0	n/a	n/a	29	46.0	45.0	0 %	0 %	17 %
Mar-21	23	0.6	0.0	0.6	0.0	n/a	n/a	18	27.6	22.5	11 %	11 %	17 %
Apr-21	8	0.7	1.0	0.6	0.0	n/a	n/a	22	29.9	29.0	5 %	5 %	14 %
May-21	10	1.2	0.0	1.2	0.0	14.9	13.0	8	19.3	26.0	13 %	13 %	25 %

<sup>1</sup>Data before - AUG-2018 is previously reported data from the legacy data systems. Data from AUG-2018 onward, is updated data pulled from the new BHA - Forensic Data System and is based on the number of periods individuals waited for competency services in iail.

<sup>2</sup>Court Orders Signed is the number of court orders signed in the specified month and any additional in-jail stays (i.e., periods of waiting for competency services in jail) starting in the specified month because a class member entered jail from the community while awaiting a court-ordered competency service.

<sup>3u</sup>Days from order signature to" represents the number of days from the beginning of a period of waiting in jail for competency services to the specified timeframe (i.e., hospital receipt of order, hospital receipt of discovery, end of reporting month of incomplete referrals, and completion (or the end of a period of waiting in jail for competency services)).

<sup>4</sup>Court Orders Completed is the number of cases completed in the month specified. Cases are completed if the client is admitted for services, the order is withdrawn or dismissed, or the client is no longer waiting for services in jail. Counts prior to AUG-18 are taken from previously reported classmember populations provided with monthly court report submissions. Counts since AUG-18 are from data recorded in the BHA Forensic Data System.

<sup>5</sup>From AUG-2018 onward, the following data elements exclude periods of waiting for competency services in jail that have not yet ended: completion and the percent completed variables. Once the waiting period has ended, those cases will be included in the waittime and percents.

<sup>6</sup>From April 2015 April 2017, the inpatient evaluation and restoration compliance deadline was within 7 days from court order signature date. As of May 2017, DSHS compliance data are calculated and summarized in this table based on the modified deadline for inpatient competency evaluation and restoration services outlined in the order DSHS received on 4/26/2017 adopting the Mediated Settlement Agreement, Dkt. # 389, stating: "DSHS shall complete inpatient competency evaluation and restorations within the shorter of either a) 7 days from receipt of order or b) 14 days from signature of order". To comply with the new requirements, this report captures two additional sets of compliance information beginning in May, 2017. The first is percentage of orders completed within 7 days from receipt of order (if the order was received within 0 and 7 days from order signature date) (or 7 days from the beginning or notification of a period of waiting in jail). The second is percentage of all orders completed within either of the two compliance deadlines: 7 days from receipt of order (if the order was received within 0 and 7 days from order signature date) (or 7 days from the beginning or notification of a period of waiting in jail) or 14 days from order signature date (if the order was received after 7 days from order signature date).

#### Table 7. Class Member Status Eastern State Hospital – Inpatient Competency Restoration Services

			TABLE 7. Cl	ass Member S	Status Eastern	n State Hospi	tal – Inpatier	nt Competency	/ Services (Re	storations) <sup>1</sup>			
				Days from orde	er signature to <sup>3</sup> :				Days from or	der signed to	Percent complete	Percent	Percent completed within
MONTH	Court Orders Signed <sup>2</sup>	hospital rec	eipt of order	hospital receip	ot of discovery		ing month for e referrals	Court Orders Completed <sup>4</sup>	compl	etion <sup>5</sup>	within 7 days from order	completed within 7 days from receipt of order <sup>5,6</sup>	7 days from receipt of order or within 14 days
		Average	Median	Average	Median	Average			Average	Median	Signature date	receipt of order	from order signature date <sup>5,6</sup>
May-20	10	2.5	0.0	1.5	0.0	n/a	n/a	18	57.2	51.5	0 %	0 %	0 %
Jun-20	7	3.4	0.0	2.1	0.0	n/a	n/a	11	53.6	57.0	0 %	0 %	0 %
Jul-20	16	1.2	0.0	1.0	0.0	n/a	n/a	4	81.3	91.0	0 %	0 %	0%
Aug-20	15	0.8	0.0	0.7	0.0	n/a	n/a	13	49.2	48.0	15 %	15 %	15 %
Sep-20	28	0.7	0.0	0.5	0.0	n/a	n/a	24	62.1	62.0	4%	4 %	4 %
Oct-20	19	0.9	0.0	0.2	0.0	n/a	n/a	7	36.3	36.0	0%	0 %	0 %
Nov-20	21	0.8	0.0	0.0	0.0	n/a	n/a	10	27.8	25.5	20 %	20 %	20 %
Dec-20	12	0.8	0.0	0.2	0.0	n/a	n/a	37	71.6	80.0	3 %	5 %	5%
Jan-21	19	1.8	1.0	0.3	0.0	n/a	n/a	20	52.0	73.0	30 %	30 %	30 %
Feb-21	15	3.2	1.0	1.5	0.0	n/a	n/a	19	66.5	81.0	11 %	11 %	11 %
Mar-21	16	3.3	1.0	1.4	0.0	n/a	n/a	26	37.9	34.5	12 %	12 %	12 %
Apr-21	19	2.8	1.0	1.6	0.0	39.0	39.0	19	34.5	37.0	5 %	5%	11 %
May-21	16	0.7	1.0	0.0	0.0	20.6	25.0	15	34.1	28.0	0 %	0%	0 %

<sup>1</sup>Data before - AUG-2018 is previously reported data from the legacy data systems. Data from AUG-2018 onward, is updated data pulled from the new BHA - Forensic Data System and is based on the number of periods individuals waited for competency services in iail.

<sup>2</sup>Court Orders Signed is the number of court orders signed in the specified month and any additional in-jail stays (i.e., periods of waiting for competency services in jail) starting in the specified month because a class member entered jail from the community while awaiting a court-ordered competency service.

<sup>3</sup>"Days from order signature to" represents the number of days from the beginning of a period of waiting in jail for competency services to the specified timeframe (i.e., hospital receipt of order, hospital receipt of discovery, end of reporting month of incomplete referrals, and completion (or the end of a period of waiting in jail for competency services to the specified timeframe (i.e., hospital receipt of order, hospital receipt of discovery, end of reporting month of incomplete referrals, and completion (or the end of a period of waiting in jail for competency services).

<sup>4</sup>Court Orders Completed is the number of cases completed in the month specified. Cases are completed if the client is admitted for services, the order is withdrawn or dismissed, or the client is no longer waiting for services in jail. Counts prior to AUG-18 are taken from previously reported classmember populations provided with monthly court report submissions. Counts since AUG-18 are from data recorded in the BHA Forensic Data System.

<sup>S</sup>From AUG-2018 onward, the following data elements exclude periods of waiting for competency services in jail that have not yet ended: completion and the percent completed variables. Once the waiting period has ended, those cases will be included in the waittime and percents.

<sup>6</sup>From April 2015 April 2017, the inpatient evaluation and restoration compliance deadline was within 7 days from court order signature date. As of May 2017, DSHS compliance data are calculated and summarized in this table based on the modified deadline for inpatient competency evaluation and restoration services outlined in the order DSHS received on 4/26/2017 adopting the Mediated Settlement Agreement, Dkt. # 389, stating: "DSHS shall complete inpatient competency evaluation and restoration services outlined in the order DSHS received on 4/26/2017 adopting the Mediated Settlement Agreement, Dkt. # 389, stating: "DSHS shall complete inpatient competency evaluation and restorations within the shorter of either a) 7 days from receipt of order or b) 14 days from signature of order". To comply with the new requirements, this report captures two additional sets of compliance information beginning in May, 2017. The first is percentage of orders completed within 7 days from receipt of order (if the order was received within 0 and 7 days from order signature date) (or 7 days from the beginning or notification of a period of waiting in jail). The second is percentage of all orders completed within either of the two compliance deadlines: 7 days from receipt of order (if the order was received within 0 and 7 days from order signature date) (or 7 days from the beginning or notification of a period of waiting in jail) or 14 days from order signature date (if the order was received after 7 days from order signature date).

#### **Table 8.** Class Member Status at WSH and ESH (Totals) – Jail-based Competency Evaluations

			TABLE	8. Class Mem	ber Status at	WSH and ESH	(Totals) – Ja	il-based Com	petency Evalu	uations <sup>1</sup>			
				Days from orde	er signature to <sup>3</sup> :				Days from or	der signed to			within 14 days
MONTH	Court Orders Signed <sup>2</sup>	hospital rec	hospital receipt of order Average Median 0.4 0.0		ot of discovery	end of report incomplet	•	Court Orders Completed <sup>4</sup>	comp	letion <sup>5</sup>	within 14 days from order signature date <sup>5,6</sup>	within 14 days from receipt of order <sup>5,6</sup>	from receipt of order or 21 days from order
		Average			Median	Average	Median	_	Average	Median			signature date <sup>5,6</sup>
May-20	241	0.4	0.0	0.6	0.0	n/a	n/a	231	13.8	13.0	68 %	73 %	74 %
Jun-20	287	0.7	0.0	1.1	0.0	n/a	n/a	276	12.2	13.0	82 %	84 %	86 %
Jul-20	349	0.6	0.0	0.9	0.0	n/a	n/a	332	12.2	12.0	78 %	80 %	84 %
Aug-20	358	0.3	0.0	0.6	0.0	n/a	n/a	339	11.8	12.0	84 %	87 %	90 %
Sep-20	386	0.5	0.0	0.8	0.0	n/a	n/a	378	11.9	12.0	80 %	82 %	85 %
Oct-20	402	0.8	0.0	1.0	0.0	n/a	n/a	410	12.8	13.0	81 %	85 %	89 %
Nov-20	314	0.8	0.0	1.2	0.0	n/a	n/a	319	12.1	13.0	78 %	81 %	85 %
Dec-20	292	0.7	0.0	0.9	0.0	n/a	n/a	329	13.2	13.0	71 %	81 %	83 %
Jan-21	347	0.6	0.0	0.8	0.0	n/a	n/a	321	12.9	13.0	74 %	78 %	81 %
Feb-21	304	0.5	0.0	0.8	0.0	n/a	n/a	320	12.2	13.0	81 %	86 %	88 %
Mar-21	428	0.6	0.0	0.8	0.0	n/a	n/a	391	11.2	12.0	86 %	90 %	94 %
Apr-21	387	0.6	0.0	0.7	0.0	n/a	n/a	410	12.3	13.0	81 %	85 %	88 %
May-21	378	0.6	0.0	0.7	0.0	7.1	6.0	352	12.0	13.0	85 %	89 %	91 %

<sup>1</sup>Data before - AUG-2018 is previously reported data from the legacy data systems. Data from AUG-2018 onward, is updated data pulled from the new BHA - Forensic Data System and is based on the number of periods individuals waited for competency services in jail.

<sup>2</sup>Court Orders Signed is the number of court orders signed in the specified month and any additional in-jail stays (i.e., periods of waiting for competency services in jail) starting in the specified month because a class member entered jail from the community while awaiting a court-ordered competency service.

<sup>3</sup>"Days from order signature to" represents the number of days from the beginning of a period of waiting in jail for competency services to the specified timeframe (i.e., hospital receipt of order, hospital receipt of discovery, end of reporting month of incomplete referrals, and completion (or the end of a period of waiting in jail for competency services to the specified timeframe (i.e., hospital receipt of order, hospital receipt of discovery, end of reporting month of incomplete referrals, and completion (or the end of a period of waiting in jail for competency services)).

<sup>4</sup>Court Orders Completed is the number of cases completed in the month specified. Cases are completed if the report is sent to the court, the order is withdrawn or dismissed, or the client is no longer waiting for services in jail. Counts prior to AUG-18 are taken from previously reported classmember populations provided with monthly court report submissions. Counts since AUG-18 are from data recorded in the BHA Forensic Data System.

<sup>5</sup>From AUG-2018 onward, the following data elements exclude periods of waiting for competency services in jail that have not yet ended: completion and the percent completed variables. Once the waiting period has ended, those cases will be included in the waittime and percents.

<sup>6</sup>From April 2015 to June 2016, the in-jail evaluation compliance deadline was within 7 days from court order signature date, and from July 2016 to April 2017, the in-jail evaluation compliance deadline was within 14 days from court order signature date. As of May 2017, DSHS compliance data are calculated and summarized in this table based on the modified deadline for in-jail competency evaluations outlined in the order DSHS received on 4/26/2017 adopting the Mediated Settlement Agreement, Dkt. # 389, stating: "DSHS shall complete in-jail competency evaluations outlined in the order DSHS received on 4/26/2017 adopting the Mediated Settlement Agreement, Dkt. # 389, stating: "DSHS shall complete in-jail competency evaluations within the shorter of either a) 14 days from receipt of order or b) 21 days from signature of order". To comply with the new requirements, this report captures two additional sets of compliance information beginning in May, 2017. The first is percentage of orders completed within 14 days from receipt of order (if the order was received within 0 and 7 days from order signature date) (or 14 days from the beginning or notification of a period of waiting in jail). The second is percentage of all orders completed within either of the two compliance deadlines: 14 days from receipt of order (if the order was received within 0 and 7 days from order signature date) (or 14 days from the beginning or notification of a period of waiting in jail) or 21 days from order signature date (if the order was received after 7 days from order signature date). In addition, starting in August 2018, the in-jail evaluation compliance calculations are adjusted based on Good Cause Extensions granted by the court.

#### Table 9. Class Member Status at WSH and ESH State Hospital (Totals) – Inpatient Competency Evaluation

		TAB	LE 9. Class M	ember Status	at WSH and I	ESH State Hos	pital (Totals	) – Inpatient S	ervices (Inpa	tient Evaluat	ions) <sup>1</sup>		
				Days from orde	er signature to <sup>3</sup> :	1			Days from o	rder signed to	Percent complete	Percent	Percent completed within
MONTH	Court Orders Signed <sup>2</sup>	hospital rec	eipt of order	hospital recei	pt of discovery		ting month for te referrals	Court Orders Completed <sup>4</sup>	completion <sup>5</sup>		within 7 days from order	completed within 7 days from	receipt of order
		Average	0.3 0.0		Median	Average	Median		Average	Median	Signature date		
May-20	7	0.3	0.0	1.5	0.0	n/a	n/a	4	36.3	30.0	25 %	25 %	25 %
Jun-20	26	0.7	0.0	0.8	0.0	n/a	n/a	10	65.7	55.5	0 %	0%	0 %
Jul-20	18	0.5	0.0	4.2	0.0	n/a	n/a	8	39.5	31.5	13 %	13 %	25 %
Aug-20	9	0.6	0.0	4.2	0.0	n/a	n/a	22	91.1	80.0	0 %	0 %	0%
Sep-20	18	0.7	0.0	4.6	0.0	n/a	n/a	22	52.6	63.5	9 %	9 %	9%
Oct-20	38	0.9	0.0	3.9	0.0	n/a	n/a	30	42.4	34.0	13 %	17 %	33 %
Nov-20	27	0.7	0.0	4.0	0.0	n/a	n/a	18	51.7	37.0	6 %	6 %	6%
Dec-20	31	0.4	0.0	3.0	0.0	n/a	n/a	29	46.1	35.0	3 %	3 %	3 %
Jan-21	31	0.4	0.0	0.3	0.0	n/a	n/a	25	57.6	61.0	4%	4%	8 %
Feb-21	23	0.4	0.0	0.4	0.0	n/a	n/a	45	43.1	41.0	2 %	2 %	13 %
Mar-21	37	0.5	0.0	0.8	0.0	n/a	n/a	32	43.4	39.0	6 %	6%	9 %
Apr-21	20	0.5	0.0	0.8	0.0	38.5	38.5	41	32.1	30.0	2 %	2 %	7 %
May-21	20	0.5	0.0	0.5	0.0	18.1	14.0	18	31.3	31.0	6 %	6%	11 %

<sup>1</sup>Data before - AUG-2018 is previously reported data from the legacy data systems. Data from AUG-2018 onward, is updated data pulled from the new BHA - Forensic Data System and is based on the number of periods individuals waited for competency services in iail.

<sup>2</sup>Court Orders Signed is the number of court orders signed in the specified month and any additional in-jail stays (i.e., periods of waiting for competency services in jail) starting in the specified month because a class member entered jail from the community while awaiting a court-ordered competency service.

<sup>3u</sup>Days from order signature to" represents the number of days from the beginning of a period of waiting in jail for competency services to the specified timeframe (i.e., hospital receipt of order, hospital receipt of discovery, end of reporting month of incomplete referrals, and completion (or the end of a period of waiting in jail for competency services)).

<sup>4</sup>Court Orders Completed is the number of cases completed in the month specified. Cases are completed if the client is admitted for services, the order is withdrawn or dismissed, or the client is no longer waiting for services in jail. Counts prior to AUG-18 are taken from previously reported classmember populations provided with monthly court report submissions. Counts since AUG-18 are from data recorded in the BHA Forensic Data System.

<sup>5</sup>From AUG-2018 onward, the following data elements exclude periods of waiting for competency services in jail that have not yet ended: completion and the percent completed variables. Once the waiting period has ended, those cases will be included in the waittime and percents.

<sup>6</sup>From April 2015 April 2017, the inpatient evaluation and restoration compliance deadline was within 7 days from court order signature date. As of May 2017, DSHS compliance data are calculated and summarized in this table based on the modified deadline for inpatient competency evaluation and restoration services outlined in the order DSHS received on 4/26/2017 adopting the Mediated Settlement Agreement, Dkt. # 389, stating: "DSHS shall complete inpatient competency evaluation and restorations within the shorter of either a) 7 days from receipt of order or b) 14 days from signature of order". To comply with the new requirements, this report captures two additional sets of compliance information beginning in May, 2017. The first is percentage of orders completed within 7 days from receipt of order (if the order was received within 0 and 7 days from order signature date) (or 7 days from the beginning or notification of a period of waiting in jail). The second is percentage of all orders completed within either of the two compliance deadlines: 7 days from receipt of order (if the order was received within 0 and 7 days from order signature date) (or 7 days from the beginning or notification of a period of waiting in jail) or 14 days from order signature date (if the order was received after 7 days from order signature date).

**Table 10.** Class Member Status at WSH and ESH State Hospital, and RTFs (Totals) – Inpatient Competency Restoration Services

		TABLE	E 10. Class Me	ember Status	at WSH and E	SH State Hos	pital, and RT	Fs (Totals) – Iı	npatient Serv	rices (Restora	ations) <sup>1</sup>		
				Days from orde	er signature to <sup>3</sup> :			_		rder signed to	Percent complete	Percent	Percent completed within 7 days from
MONTH	Court Orders Signed <sup>2</sup>	hospital rec	eipt of order	hospital recei	pt of discovery		ing month for e referrals	Court Orders Completed <sup>4</sup>	comp	letion <sup>5</sup>	within 7 days from order signature date <sup>5,6</sup>	completed within 7 days from receipt of order <sup>5,6</sup>	receipt of order
		Average Median		Average	Median	Average	Median		Average Median		Signature date	receipt of order	from order signature date <sup>5,6</sup>
May-20	58	1.7	0.0	1.7	0.0	n/a	n/a	64	56.5	43.0	0 %	0 %	0 %
Jun-20	72	1.8	0.0	1.7	0.0	n/a	n/a	75	70.4	69.0	4 %	4 %	4 %
Jul-20	105	4.1	0.0	1.5	0.0	n/a	n/a	82	39.0	32.0	5 %	5 %	11 %
Aug-20	115	2.1	0.0	0.6	0.0	n/a	n/a	111	61.5	38.0	6 %	6 %	6%
Sep-20	125	2.1	0.0	0.6	0.0	n/a	n/a	128	46.9	36.5	7%	7 %	8%
Oct-20	164	2.2	0.0	1.0	0.0	n/a	n/a	111	38.7	31.0	12 %	12 %	13 %
Nov-20	111	2.1	0.0	0.5	0.0	n/a	n/a	118	39.0	29.0	14 %	12 %	14 %
Dec-20	118	1.5	0.0	0.6	0.0	n/a	n/a	133	46.5	43.0	9 %	11 %	11 %
Jan-21	108	1.7	0.0	0.7	0.0	n/a	n/a	110	55.8	54.0	8 %	8%	9%
Feb-21	131	1.3	0.0	0.4	0.0	n/a	n/a	126	49.1	37.0	14 %	14 %	14 %
Mar-21	121	1.3	0.0	0.3	0.0	n/a	n/a	176	48.9	43.0	9 %	10 %	10 %
Apr-21	132	1.0	0.0	0.4	0.0	40.4	39.0	156	34.8	38.0	12 %	13 %	13 %
May-21	110	0.7	0.0	0.2	0.0	20.7	17.0	108	27.9	28.0	13 %	13 %	15 %

<sup>1</sup>Data before - AUG-2018 is previously reported data from the legacy data systems. Data from AUG-2018 onward, is updated data pulled from the new BHA - Forensic Data System and is based on the number of periods individuals waited for competency services in jail.

<sup>2</sup>Court Orders Signed is the number of court orders signed in the specified month and any additional in-jail stays (i.e., periods of waiting for competency services in jail) starting in the specified month because a class member entered jail from the community while awaiting a court-ordered competency service.

<sup>3<sup>11</sup>Days from order signature to<sup>11</sup> represents the number of days from the beginning of a period of waiting in jail for competency services to the specified timeframe (i.e., hospital receipt of order, hospital receipt of discovery, end of reporting month of incomplete referrals, and completion (or the end of a period of waiting in jail for competency services to the specified timeframe (i.e., hospital receipt of order, hospital receipt of discovery, end of reporting month of incomplete referrals, and completion (or the end of a period of waiting in jail for competency services).</sup>

<sup>4</sup>Court Orders Completed is the number of cases completed in the month specified. Cases are completed if the client is admitted for services, the order is withdrawn or dismissed, or the client is no longer waiting for services in jail. Counts prior to AUG-18 are taken from previously reported classmember populations provided with monthly court report submissions. Counts since AUG-18 are from data recorded in the BHA Forensic Data System.

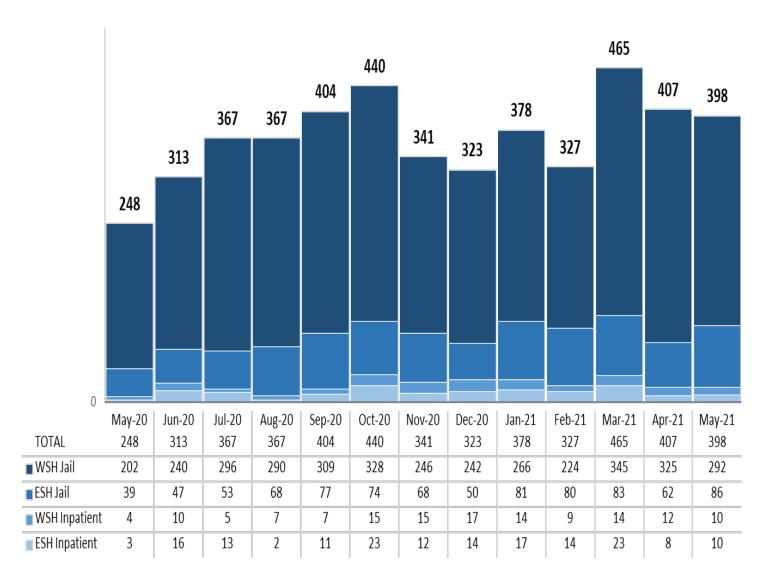
SFrom AUG-2018 onward, the following data elements exclude periods of waiting for competency services in jail that have not yet ended: completion and the percent completed variables. Once the waiting period has ended, those cases will be included in the waittime and percents.

<sup>6</sup>From April 2015 April 2017, the inpatient evaluation and restoration compliance deadline was within 7 days from court order signature date. As of May 2017, DSHS compliance data are calculated and summarized in this table based on the modified deadline for inpatient competency evaluation and restoration services outlined in the order DSHS received on 4/26/2017 adopting the Mediated Settlement Agreement, Dkt. # 389, stating: "DSHS shall complete inpatient competency evaluation and restoration services outlined in the order DSHS received on 4/26/2017 adopting the Mediated Settlement Agreement, Dkt. # 389, stating: "DSHS shall complete inpatient competency evaluation and restoration services outlined in the order DSHS received on 4/26/2017 adopting the Mediated Settlement Agreement, Dkt. # 389, stating: "DSHS shall complete inpatient competency evaluation and restorations within the shorter of either a) 7 days from receipt of order or b) 14 days from signature of order." To comply with the new requirements, this report captures two additional sets of compliance information beginning in May, 2017. The first is percentage of orders completed within 7 days from receipt of order (if the order was received within 0 and 7 days from order signature date) (or 7 days from the beginning or notification of a period of waiting in jail). The second is percentage of all orders completed within either of the two compliance deadlines: 7 days from receipt of order (if the order was received within 0 and 7 days from order signature date) (or 7 days from the beginning or notification of a period of waiting in jail) or 14 days from order signature date (if the order was received after 7 days from order signature date).

#### **CLASS MEMBER STATUS DATA GRAPHS**

The following figures, Figures 1-6, present "first look" May data. The data are subject to change as they mature over a longer time horizon.

#### Figure 1. Signed Evaluation Orders for Trueblood Class Members



On July 1, 2020, OCRP services debuted in two of the three Phase 1 regions of the Trueblood settlement, and on September 1, 2020, services debuted in the Southwest region. This month's report covers events from May 1 – May 31 and earlier. Figures 2, 5, and 6 on the following pages represent the visual presentation of OCRP data in this month's report.

As with any new program or process, it often takes some time to ensure all internal and external parties are functioning correctly within the new environment. As processes have been utilized in real world conditions, the courts, OCR providers, and our agencies have provided education and outreach where needed as well as adjusted processes to reflect lessons learned and actual operational experiences.

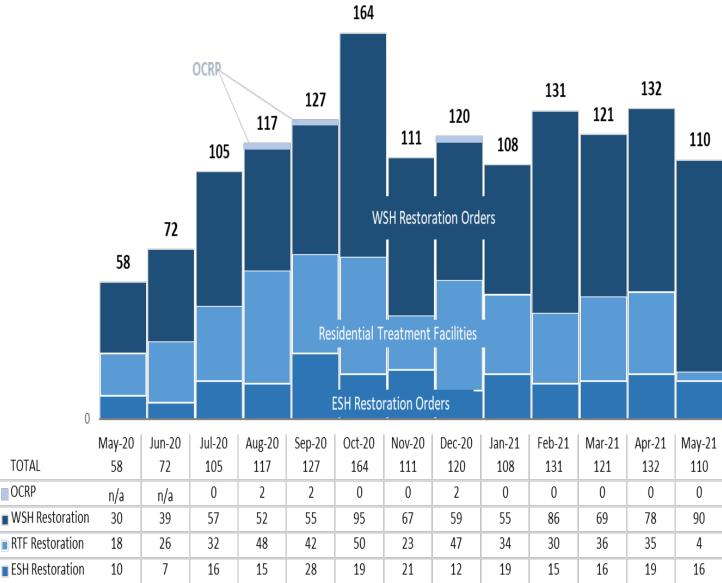


Figure 2. Signed Restoration Orders for Trueblood Class Members

SOURCE: DSHS Facilities, Finance, and Analytics Administration, Research and Data Analysis Division, Forensic Data System, June 2021.

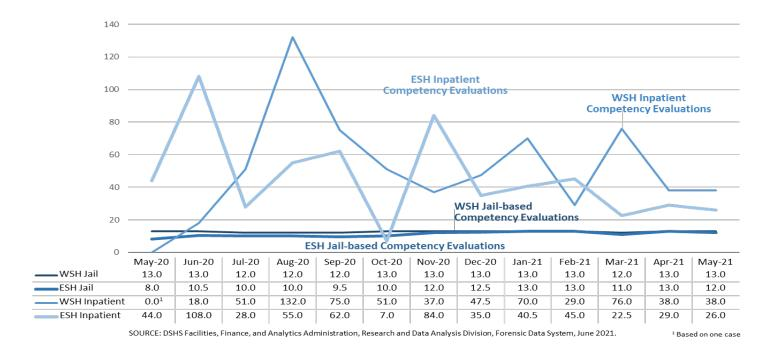
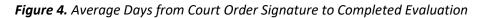
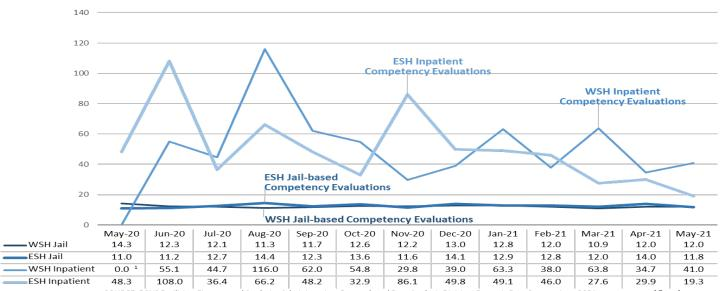


Figure 3. Median Days from Court Order Signature to Completed Evaluation





SOURCE: DSHS Facilities, Finance, and Analytics Administration, Research and Data Analysis Division, Forensic Data System, June 2021.

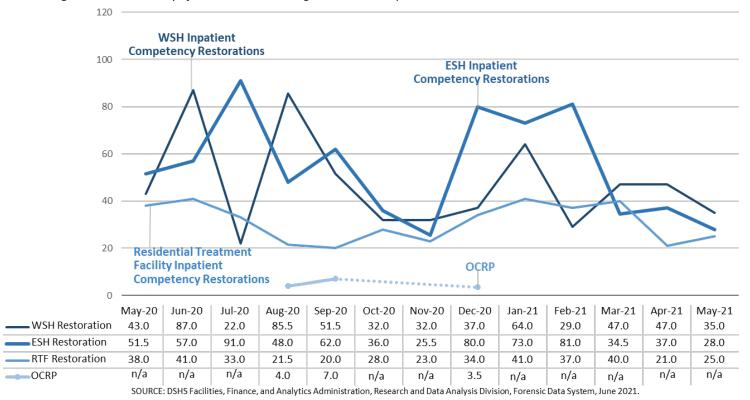
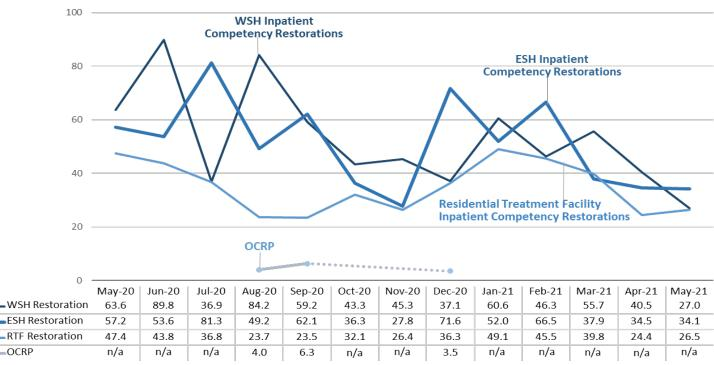


Figure 5. Median Days from Court Order Signature to Completed Restoration

Figure 6. Average Days from Court Order Signature to Completed Restoration



SOURCE: DSHS Facilities, Finance, and Analytics Administration, Research and Data Analysis Division, Forensic Data System, June 2021.

\_

# TABLES 11-14: SUMMARY OF JAIL EVALUATIONS, IN-PATIENT EVALUATIONS, ANDRESTORATIONS BY MONTH SINCE FEBRUARY 2016

The data presented in this section, from Tables 11-14 (percent days or less), are based on the month that the Court Order was signed and will therefore be different from the data shown previously in Tables 2-10, which are based on the month the order packet was completed. <u>May numbers are first look, and percentages may change as many cases</u> (those with orders at the end of the month) <u>will close within the seven or fourteen day window</u>. A rolling thirteen months is displayed in Tables 11-14.

Table 11. Total Completed Jail Evaluation Orders by N	Month Court Order Signed
---	--------------------------

MONTH	Court Orders Signed <sup>2</sup>	14 DAYS OR LESS FROM ORDER SIGNATURE DATE <sup>3</sup>	PERCENT 14 DAYS OR LESS FROM ORDER SIGNATURE DATE <sup>3</sup>	ORDERS COMPLETED WITHIN 14 DAYS FROM RECEIPT OF ORDER <sup>3,4</sup>	PERCENT COMPLETED WITHIN 14 DAYS FROM RECEIPT OF ORDER <sup>3,4</sup>	ORDERS COMPLETED WITHIN 14 DAYS FROM RECEIPT OF ORDER OR WITHIN 21 DAYS FROM ORDER SIGNATURE DATE <sup>3,4</sup>	PERCENT COMPLETED WITHIN 14 DAYS FROM RECEIPT OF ORDER OR WITHIN 21 DAYS FROM ORDER SIGNATURE DATE <sup>3,4</sup>
May-20	241	187	78 %	194	80 %	199	83 %
Jun-20	287	225	78 %	232	81 %	239	83 %
Jul-20	349	290	83 %	296	85 %	312	89 %
Aug-20	358	292	82 %	303	85 %	312	87 %
Sep-20	386	308	80 %	320	83 %	337	87 %
Oct-20	402	324	81 %	337	84 %	349	87 %
Nov-20	314	224	71 %	247	79 %	255	81 %
Dec-20	292	219	75 %	234	80 %	245	84 %
Jan-21	347	282	81 %	296	85 %	300	86 %
Feb-21	304	238	78 %	256	84 %	272	89 %
Mar-21	428	355	83 %	375	88 %	387	90 %
Apr-21	387	326	84 %	342	88 %	352	91 %
May-21	378	225	60 %	231	61 %	234	62 %

#### TABLE 11. TOTAL COMPLETED JAIL EVALUATION ORDERS BY MONTH COURT ORDER SIGNED<sup>1</sup>

<sup>1</sup>Data before - AUG-2018 is previously reported data from the legacy data systems. Data from AUG-2018 onward, is updated data pulled from the new BHA - Forensic Data System and is based on the number of periods individuals waited for competency services in jail.

<sup>2</sup>Court Orders Signed is the number of court orders signed in the specified month and any additional in-jail stays (i.e., periods of waiting for competency services in jail) starting in the specified month because a class member entered jail from the community while awaiting a court-ordered competency service.

<sup>3</sup>From AUG-2018 onward, the following data elements exclude periods of waiting for competency services in jail that have not yet ended: orders completed and percent completed variables. Once the waiting period has ended, those cases will be included in the wait-time and percents.

<sup>4</sup>From April 2015 to June 2016, the in-jail evaluation compliance deadline was within 7 days from court order signature date, and from July 2016 to April 2017, the in-jail evaluation compliance deadline was within 14 days from court order signature date. As of May 2017, DSHS compliance data are calculated and summarized in this table based on the modified deadline for in-jail competency evaluations outlined in the order DSHS received on 4/26/2017 adopting the Mediated Settlement Agreement, Dkt. # 389, stating: "DSHS shall complete in-jail competency evaluations within the shorter of either a) 14 days from receipt of order or b) 21 days from signature of order". To comply with the new requirements, this report captures two additional sets of compliance information beginning in May, 2017. The first is percentage of orders completed within 14 days from receipt of order (if the order was received within 0 and 7 days from order signature date) (or 14 days from the beginning or notification of a period of waiting in jail). The second is percentage of all orders completed within either of the two compliance deadlines: 14 days from receipt of order (if the order was received within 0 and 7 days from order signature date) (or 14 days from the beginning or notification of a period of waiting in jail). The second is percentage of all orders completed within either of the two compliance deadlines: 14 days from receipt of order (if the order was received within 0 and 7 days from order signature date) (or 14 days from the beginning or notification of a period of waiting in jail) or 21 days from order signature date) (or 14 days from the beginning or notification of a period of waiting in jail) or 21 days from order signature date) (if the order was received after 7 days from order signature date). In addition, starting in August 2018, the in-jail evaluation compliance calculations are adjusted based on Good Cause Extensions granted by the court.

	TABLE 12. TOTA	L COMPLETED INI	PATIENT EVALUAT	TION ORDERS BY	MONTH COURT (	ORDER SIGNED <sup>1,2</sup>	
MONTH	Court Orders Signed <sup>1</sup>	7 DAYS OR LESS FROM ORDER SIGNATURE DATE	PERCENT 7 DAYS OR LESS FROM ORDER SIGNATURE DATE	ORDERS COMPLETED WITHIN 7 DAYS FROM RECEIPT OF ORDER <sup>1,2</sup>	PERCENT COMPLETED WITHIN 7 DAYS FROM RECEIPT OF ORDER <sup>1,2</sup>	ORDERS COMPLETED WITHIN 7 DAYS FROM RECEIPT OF ORDER OR WITHIN 14 DAYS FROM ORDER SIGNATURE DATE <sup>1,2</sup>	PERCENT COMPLETED WITHIN 7 DAYS FROM RECEIPT OF ORDER OR WITHIN 14 DAYS FROM ORDER SIGNATURE DATE <sup>1,2</sup>
May-20	7	1	14 %	1	14 %	1	14 %
Jun-20	26	0	0 %	0	0 %	1	4 %
Jul-20	18	1	6 %	1	6 %	1	6 %
Aug-20	9	0	0 %	0	0 %	0	0 %
Sep-20	18	2	11 %	2	11 %	3	17 %
Oct-20	38	4	11 %	5	13 %	9	24 %
Nov-20	27	1	4 %	1	4 %	1	4 %
Dec-20	31	1	3 %	1	3 %	1	3 %
Jan-21	31	1	3 %	1	3 %	2	6 %
Feb-21	23	1	4 %	1	4 %	6	26 %
Mar-21	37	3	8 %	3	8 %	4	11 %
Apr-21	20	0	0 %	0	0 %	2	10 %
May-21	20	1	5 %	1	5 %	2	10 %

#### **Table 12.** Total Completed Inpatient Evaluation Orders by Month Court Order Signed

<sup>1</sup>Data before - AUG-2018 is previously reported data from the legacy data systems. Data from AUG-2018 onward, is updated data pulled from the new BHA - Forensic Data System and is based on the number of periods individuals waited for competency services in jail.

<sup>2</sup>Court Orders Signed is the number of court orders signed in the specified month and any additional in-jail stays (i.e., periods of waiting for competency services in jail) starting in the specified month because a class member entered jail from the community while awaiting a court-ordered competency service.

<sup>3</sup>From AUG-2018 onward, the following data elements exclude periods of waiting for competency services in jail that have not yet ended: orders completed and percent completed variables. Once the waiting period has ended, those cases will be included in the wait-time and percents.

<sup>4</sup>From April 2015 April 2017, the inpatient evaluation and restoration compliance deadline was within 7 days from court order signature date. As of May 2017, DSHS compliance data are calculated and summarized in this table based on the modified deadline for inpatient competency evaluation and restoration services outlined in the order DSHS received on 4/26/2017 adopting the Mediated Settlement Agreement, Dkt. # 389, stating: "DSHS shall complete inpatient competency evaluation and restorations within the shorter of either a) 7 days from receipt of order or b) 14 days from signature of order". To comply with the new requirements, this report captures two additional sets of compliance information beginning in May, 2017. The first is percentage of orders completed within 7 days from receipt of order (if the order was received within 0 and 7 days from order signature date) (or 7 days from the beginning or notification of a period of waiting in jail). The second is percentage of all orders completed within either of the two compliance deadlines: 7 days from receipt of order (if the order was received within 0 and 7 days from order signature date) (or 7 days from receipt of order for days from order signature date) (or 7 days from order signature date) (or 7 days from order signature date) (or 7 days from order signature date).

	TABLE 13.	TOTAL COMPLETE	D RESTORATION	ORDERS BY MON	ITH COURT ORDE	R SIGNED <sup>1,2</sup>	
MONTH	Court Orders Signed <sup>1</sup>	7 DAYS OR LESS FROM ORDER SIGNATURE DATE	PERCENT 7 DAYS OR LESS FROM ORDER SIGNATURE DATE	ORDERS COMPLETED WITHIN 7 DAYS FROM RECEIPT OF ORDER <sup>1,2</sup>	PERCENT COMPLETED WITHIN 7 DAYS FROM RECEIPT OF ORDER <sup>1,2</sup>	ORDERS COMPLETED WITHIN 7 DAYS FROM RECEIPT OF ORDER OR WITHIN 14 DAYS FROM ORDER SIGNATURE DATE <sup>1,2</sup>	PERCENT COMPLETED WITHIN 7 DAYS FROM RECEIPT OF ORDER OR WITHIN 14 DAYS FROM ORDER SIGNATURE DATE <sup>1,2</sup>
May-20	58	1	2 %	1	2 %	1	2 %
Jun-20	72	2	3 %	2	3 %	2	3 %
Jul-20	105	6	6 %	6	6 %	11	10 %
Aug-20	115	6	5 %	6	5 %	6	5 %
Sep-20	125	13	10 %	13	10 %	14	11 %
Oct-20	164	11	7 %	11	7 %	12	7 %
Nov-20	111	13	12 %	11	10 %	13	12 %
Dec-20	118	12	10 %	14	12 %	14	12 %
Jan-21	108	12	11 %	12	11 %	13	12 %
Feb-21	131	15	11 %	16	12 %	16	12 %
Mar-21	121	16	13 %	17	14 %	18	15 %
Apr-21	132	19	14 %	20	15 %	21	16 %
May-21	110	14	13 %	14	13 %	16	15 %

#### **Table 13.** Total Completed Restoration Orders by Month Court Order Signed

<sup>1</sup>Data before - AUG-2018 is previously reported data from the legacy data systems. Data from AUG-2018 onward, is updated data pulled from the new BHA - Forensic Data System and is based on the number of periods individuals waited for competency services in jail.

<sup>2</sup>Court Orders Signed is the number of court orders signed in the specified month and any additional in-jail stays (i.e., periods of waiting for competency services in jail) starting in the specified month because a class member entered jail from the community while awaiting a court-ordered competency service.

<sup>3</sup>From AUG-2018 onward, the following data elements exclude periods of waiting for competency services in jail that have not yet ended: orders completed and percent completed variables. Once the waiting period has ended, those cases will be included in the wait-time and percents.

<sup>4</sup>From April 2015 April 2017, the inpatient evaluation and restoration compliance deadline was within 7 days from court order signature date. As of May 2017, DSHS compliance data are calculated and summarized in this table based on the modified deadline for inpatient competency evaluation and restoration services outlined in the order DSHS received on 4/26/2017 adopting the Mediated Settlement Agreement, Dkt. # 389, stating: "DSHS shall complete inpatient competency evaluation and restorations within the shorter of either a) 7 days from receipt of order or b) 14 days from signature of order". To comply with the new requirements, this report captures two additional sets of compliance information beginning in May, 2017. The first is percentage of orders completed within 7 days from receipt of order (if the order was received within 0 and 7 days from order signature date) (or 7 days from the beginning or notification of a period of waiting in jail). The second is percentage of all orders completed within either of the two compliance deadlines: 7 days from receipt of order (if the order was received within 0 and 7 days from order signature date) (or 7 days from the beginning or notification of a period of waiting in jail) or 14 days from order signature date (if the order was received after 7 days from order signature date).

On July 1, 2020, OCRP services debuted in two of the three Phase 1 regions of the Trueblood settlement, and on September 1, 2020, services debuted in the Southwest region. This month's report covers events from May 1 – May 31 and earlier. Table 14. below is one of two OCRP data tables available in this monthly report.

As with any new program or process, it often takes some time to ensure all internal and external parties are functioning correctly within the new environment. As processes have been utilized in real world conditions, the courts, OCR providers, and our agencies have provided education and outreach where needed as well as adjusted processes to reflect lessons learned and actual operational experiences.

#### Table 14. OCRP Completed Restoration Orders by Month Court Order Signed

#### TABLE 14. OUTPATIENT COMPETENCY RESTORATION PROGRAM COMPLETED RESTORATION ORDERS BY MONTH COURT ORDER SIGNED<sup>1</sup>

			SIGI				
MONTH	Court Orders Signed <sup>1</sup>	7 DAYS OR LESS FROM ORDER SIGNATURE DATE	PERCENT 7 DAYS OR LESS FROM ORDER SIGNATURE DATE	ORDERS COMPLETED WITHIN 7 DAYS FROM RECEIPT OF ORDER <sup>1,2</sup>	PERCENT COMPLETED WITHIN 7 DAYS FROM RECEIPT OF ORDER <sup>1,2</sup>	ORDERS COMPLETED WITHIN 7 DAYS FROM RECEIPT OF ORDER OR WITHIN 14 DAYS FROM ORDER SIGNATURE DATE <sup>1,2</sup>	PERCENT COMPLETED WITHIN 7 DAYS FROM RECEIPT OF ORDER OR WITHIN 14 DAYS FROM ORDER SIGNATURE DATE <sup>1,2</sup>
Jul-20	0	0	n/a	0	n/a	0	n/a
Aug-20	2	2	100 %	2	100 %	2	100 %
Sep-20	2	2	100 %	2	100 %	2	100 %
Oct-20	0	0	n/a	0	n/a	0	n/a
Nov-20	0	0	n/a	0	n/a	0	n/a
Dec-20	2	2	100 %	2	100 %	2	100 %
Jan-21	0	0	n/a	0	n/a	0	n/a
Feb-21	0	0	n/a	0	n/a	0	n/a
Mar-21	0	0	n/a	0	n/a	0	n/a
Apr-21	0	0	n/a	0	n/a	0	n/a
May-21	0	0	n/a	0	n/a	0	n/a

<sup>1</sup>The OCRP was implemented July 1, 2020. The data are pulled from the BHA Forensic Data System and Navigator Case Management System and based on the number of periods individuals waited for competency services in jail.

<sup>2</sup>Court Orders Signed is the number of court orders signed in the specified month and any additional in-jail stays (i.e., periods of waiting for competency services in jail) starting in the specified month because a class member entered jail from the community while awaiting a court-ordered competency service.

<sup>3</sup>The following data elements exclude periods of waiting for competency services in jail that have not yet ended: orders completed and percent completed variables. Once the waiting period has ended, those cases will be included in the wait-time and percents.

<sup>4</sup>According to the Settlement Agreement, "For criminal defendants waiting in jail, an offer of admission to the community outpatient restoration services program will occur within the constitutional timelines for restoration as outlined by the Federal Court." Therefore, this table captures the 3 compliance deadlines captured for inpatient competency restoration: 1) number and percent completed within 7 days from court order signature date (as stipulated from April 2015 to April 2017) and 2) number and percent of orders completed within 7 days from receipt of order (if the order was received within 0 and 7 days from order signature date) (or 7 days from the beginning or notification of a period of waiting in jail) and 3) the number and percent of all orders completed within either of two compliance deadlines: 7 days from receipt of order (if the order was received within 0 and 7 days from order signature date) (or 7 days from receipt of order (if the order was received within 0 and 7 days from order signature date) (or 7 days from receipt of order (if the order was received within 0 and 7 days from order signature date) (or 7 days from receipt of order (if the order was received within 0 and 7 days from order signature date) (or 7 days from the beginning or notification of a period of waiting in jail) or 14 days from order signature date (if the order was received after 7 days from order signature date) (from May 2017 onward as outlined in the order DSHS received on 4/26/2017 adopting the Mediated Settlement Agreement, Dkt. # 389).

#### **RESOURCES REQUIRED TO PROVIDE TIMELY COMPETENCY SERVICES**

#### 2017-2019 BUDGET APPROPRIATIONS

The state's 2017-19 operating budget appropriated \$51 million for implementation of efforts to improve timeliness of competency restoration services pursuant to Chapter 5, Laws of 2015 (SSB 5889). The budget funded an additional 30-bed forensic ward in Fiscal Year (FY) 2019, by converting one 30-bed civil ward. The forensic ward re-opened in May 2018.

On January 25, 2018, Judge Pechman approved contempt fine funds to remodel Building 27. This resulted in the 30-bed FSCRP opening on WSH's campus in August 2019. The state's FY'19 supplemental operating budget provided the funding to operate FSCRP.

The FY 2018 supplemental capital budget included \$6.5 million to renovate ESH's 1N3 and 3N3 wards to provide another 50 forensic beds at ESH. It also included \$10.5 million in the 2017-19 biennium and proposed \$9.6 million in the 2019-21 biennium for predesign, design, and renovation of WSH Building 29 to convert 60 civil beds into 42 additional forensic beds. Forty beds were built to allow seclusion rooms in the wards.

#### 2019-2021 BUDGET APPROPRIATIONS

DSHS, HCA and the Washington State Criminal Justice Training Commission (CJTC) received the funding below that will benefit implementation of the contempt settlement agreement approved in the Trueblood et al. v. DSHS lawsuit. Phase 1 of the settlement's phased agreement covers Pierce, Southwest, and the Spokane regions. This agreement outlines five key areas of investment: competency evaluations, competency restoration, crisis diversion and supports, education and training, and workforce development (all funding below is for the 2019-2021 biennium unless otherwise noted).

- 1. Administration: \$2.5 million for staff at DSHS and HCA to administer the contempt settlement agreement;
- Competency evaluation: \$5 million for 18 competency evaluators at DSHS (13 in FY'20 and 5 in FY'21);
- 3. Competency restoration: \$1.89 million to HCA for OCRP; programs are active in the three Phase 1 regions;
- 4. Crisis services: \$10.23 million to HCA for expanded triage, stabilization, and mobile diversion services;
- 5. Diversion support: \$11 million to HCA to divert individuals with behavioral health issues from the criminal court system for misdemeanor crimes; funding for crisis triage, OCR services, and housing supports;
- 6. Engagement and Outreach: \$4.7 million to HCA for services identified to clients through comprehensive predictive data modeling; allows supportive FPATH outreach teams to connect high utilizers to services;

- 7. Housing supports: \$6.4 million to HCA's FHARPS teams for housing services and transitional housing vouchers for referrals from OCRP, FPATH, other Trueblood services, and transitioning from crisis services.
- 8. Technical assistance to jails and workforce development: \$1.28 million to DSHS for staff to provide technical assistance and training to jails, and to provide dedicated support to workforce development activities;
- 9. \$2.2 million to DSHS to fund nine forensic navigators, a new position/program established in the settlement agreement. Navigators' work began in the Phase 1 regions on July 1, 2020;
- 10. \$400,000 and one position to HCA to develop an enhanced continuing education curriculum for certified peer counselors covering the criminal court system; focuses on curriculum development, training materials, and training costs;
- 11. \$899,000 for the CJTC to provide crisis intervention training to law enforcement agencies; \$4 million to CJTC to fund the Washington Association of Sheriffs & Police Chiefs co-responders.

#### 2021-2023 BUDGET APPROPRIATIONS

The COVID-19 pandemic emerged in Washington state in February 2020 and resulted in increased expenditures in response to the pandemic and in emergency budget reductions to partially counteract reduced revenues. Fortunately, as part of the biennial budget process COVID-19's fiscal impacts became less severe and federal resources were made available to DSHS. The funding listed below is for the 2021-2023 biennium unless otherwise noted:

- 1. \$27.4 million for two new 29-bed forensic competency restoration wards at WSH set to open in May 2022 and July 2022;
- 2. \$11.6 million to operate a new 16-bed civil long-term mental health inpatient facility in Grand Mound set to open November 2022;
- 3. \$5.8 million to operate a new 16-bed civil long term mental health inpatient facility in Vancouver set to open in April 2023;
- 4. \$9.3 million to remodel and operate Columbia Cottage at Maple Lane as a 30-bed facility for NGRI patients from WSH;
- 5. \$4.3 million and 20.5 FTEs to support human resources, pharmacy, security, laundry, food services and facilities for two new 25-bed competency restoration wards opened at ESH in fiscal year 2020 and 2021;
- 6. \$3.2 million and 12.0 FTEs for the Forensic Navigator Program to expand in to King County during Phase 2 of the Settlement Agreement;
- 7. \$3.2 million and 11.6 FTEs for Trueblood management support, to include project managers, records staff, research and data analysis support, and IT support;

- 8. \$52.9 million in capital funding for a 16-bed Behavioral Health Residential Treatment Facility at Maple Lane (operating costs listed in number 2 above) and a similar 48-bed facility in Clark County;
- 9. \$51 million for the design of a new 350-bed forensic hospital at WSH.

#### **NEED PROJECTIONS AND BED CAPACITY**

In June 2017, Judge Pechman directed the Court Monitor to have a competency services bed need study conducted to illustrate patient demand and bed need, to ultimately determine the feasibility, timeframe, compliance with court orders, and to measure the impact of community-based competency evaluation on the demand for inpatient competency evaluation and restoration beds. The TriWest Group was selected as the contractor to complete this work. The Court Monitor provided DSHS the draft report on October 3, 2018. DSHS received the finalized report via webinar on December 10, 2018.

#### **TRUEBLOOD KEY ACCOMPLISHMENTS – MAY 2021**

Talent Acquisition program staff Business Managers continue to support hiring needs associated with FSCRP.

#### **RECRUITING**

The recruiting numbers presented below are from May.

Applicants presented to Eastern State Hospital for consideration are indicated below:

- Mental Health Technicians 18 presented
- Psychiatric Security Attendant 10 presented
- Licensed Practical Nurse 6 presented
- Registered Nurses 23 presented
- Psychiatric Security Nurse 1 presented
- Psychiatric Security Nurse 5 presented
- Psychologist 1 presented
- Psychology Associate 9 presented

Applicants presented to Western State Hospital for consideration are indicated below:

- Registered Nurses 43 presented
- Licensed Practical Nurses 15 presented
- Mental Health Technician 89 presented
- Psychiatric Security Attendant 44 presented
- Psychiatric Security Nurse 4 presented
- Psychiatric Social Worker 11 presented
- Psychology Associate 3 presented
- Institution Counselors 74 presented
- Psychologist 3 presented
- Psychiatrist 1 presented

Applicants presented to FSCRP for consideration are indicated below:

• Psychologist – 2 presented

### **RESIDENTIAL TREATMENT FACILITIES (RTF's) DATA**

This section presents monthly data for the current month and the trailing year (13-months), with a year-overyear average comparison. All three RTF's: Yakima, Maple Lane, and FSCRP are presented in their own table, Tables 15-17 in this section of the report.

Data Elements	us (last day of month)					Jul-20	Aug-20	Sep-20	Oct-20	Nov-20	Dec-20	2019 Avg	Jan-21	Feb-21	Mar-21	Apr-21	May-21	2021 Avg
Census (last day of month)				19	20	19	18	20	20	20	19	20.17	14	16	21	20	21	18.40
Total patients admitted				5	8	8	7	7	9	4	6	7.67	3	8	14	9	6	8.00
Completed and found competent (1st Rest	toration) *			4	3	4	5	2	7	2	2	4.42	3	5	5	6	3	4.40
Not likely restorable (transporte	ed back to j	ail)		0	2	1	0	1	0	0	1	0.75	2	1	1	2	0	1.20
Court Order lapsed (Transporte	d back to Ja	ail) **		0	1	0	1	0	0	0	0	0.50	0	1	2	0	0	0.60
Felony patients completed and found not	likely restor	rable (1st	Restoration)	0	0	0	0	0	0	0	2	0.17	0	0	0	0	1	0.20
Misdemeanor patients not restored (no fu	isdemeanor patients not restored (no further treatment by law)						0	0	0	0	0	0.00	0	0	0	0	0	0.00
Total transferred to State Hospital		2	1	3	2	2	1	2	2	2.00	3	0	2	2	2	1.80		
For physical aggression							1	0	1	0	1	0.50	0	0	2	1	0	0.60
For sexually inappropriate beha	ivior			0	0	0	0	0	0	0	0	0.00	0	0	0	0	0	0.00
For medical reasons				0	0	1	0	0	0	1	0	0.42	2	0	0	1	1	0.80
Due to court ordered treatment	t at SH			2	1	1	1	1	0	1	1	0.75	1	0	0	0	0	0.20
Other ***				0	0	1	0	1	0	0	0	0.42	0	0	0	0	1	0.20
Total patients eloped				0	0	0	1	0	0	0	0	0.08	0	0	0	0	0	0.00
Total recommended for early evaluation				2	2	2	2	1	3	0	0	2.00	1	0	0	1	1	0.60
Total recommended for 2nd 90-day order				4	3	3	3	2	5	3	5	3.33	1	2	2	5	2	2.40
Total recommended for 3rd 90-day order	·					0	0	0	0	0	0	0.08	0	1	2	0	0	0.60
* Discharge was for a resident opined comp	d until after	transporti	ng him. Trar	isport was s	cheduled th	e next day fo	or pick up.											
** Patient was transported back to jail for Se	ell hearing. (	Case was (	dismissed and d	lefendant w	as released													
*** Transfer to MLCRP for interpreter servic	ces YCRC wa	is unable t	o provide.															

#### Table 15. Monthly RTF Data for Yakima

Table 16. Monthly RTF Data for Maple Lane

Data Elements	May-20	Jun-20	Jul-20	Aug-20	Sep-20	Oct-20	Nov-20	Dec-20	2020 Avg	Jan-21	Feb-21	Mar-21	Apr-21	May-21	2021 Avg
Census (last day of month)	19	14	20	18	22	22	25	23	21.92	25	22	23	19	21	22.00
Total patients admitted	9	4	16	8	16	12	8	11	10.92	13	9	10	12	1	9.00
Completed and found competent (1st Restoration)	7	6	5	6	5	6	2	11	6.17	3	7	9	6	3	5.60
Not likely restorable (transported back to jail)	1	1	0	0	1	0	1	1	0.83	0	0	1	1	0	0.40
Court Order lapsed (Transported back to Jail)	0	0	0	0	0	1	0	0	0.08	0	0	0	0	0	0.00
Felony patients completed and found not likely restorable (1st Restoration)	0	1	0	0	0	0	0	0	0.17	0	0	0	1	0	0.20
Misdemeanor patients not restored (no further treatment by law)	0	1	0	2	4	0	1	1	0.92	0	1	0	1	1	0.60
Total transferred to State Hospital	1	0	0	1	1	1	0	0	0.50	3	0	0	3	0	1.20
For physical aggression	0	0	0	1	0	1	0	0	0.25	3	0	0	0	0	0.60
For sexually inappropriate behavior	0	0	0	0	0	0	0	0	0.00	0	0	0	1	0	0.20
For medical reasons	0	0	0	0	1	0	0	0	0.17	0	0	0	1	0	0.20
Due to court ordered treatment at SH	0	0	0	0	0	0	0	0	0.00	0	0	0	0	0	0.00
Other	1	0	0	0	0	0	0	0	0.08	0	0	0	1	0	0.20
Total patients eloped	0	0	0	0	0	0	0	0	0.00	0	0	0	1	0	0.20
Total recommended for early evaluation	0	2	0	0	2	2	0	4	1.83	2	3	1	2	0	1.60
Total recommended for 2nd 90-day order	1	2	0	4	0	3	4	3	2.33	4	2	1	3	4	2.80
Total recommended for 3rd 90-day order	0	0	0	0	0	0	0	0	0.00	0	0	0	1	0	0.20

#### Table 17. Monthly RTF Data for Fort Steilacoom

Data Elements	May-20	Jun-20	Jul-20	Aug-20	Sep-20	Oct-20	Nov-20	Dec-20	2019 Avg	Jan-21	Feb-21	Mar-21	Apr-21	May-21	2021 Avg
Census (last day of month)	21	19	19	18	20	25	25	20	20.58	22	22	21	22	19	21.20
Total patients admitted	5	6	7	9	10	11	5	4	7.50	11	9	7	11	5	8.60
Completed and found competent (1st Restoration)	2	6	3	2	2	2	1	3	3.33	1	2	0	4	3	2.00
Not likely restorable (transported back to jail)	0	0	0	0	1	2	1	1	0.67	1	0	0	4	1	1.20
Court Order lapsed (Transported back to Jail)	0	0	0	1	1	0	0	0	0.17	0	0	0	1	0	0.20
Felony patients completed and found not likely restorable (1st Restoration)	0	0	1	1	0	2	1	1	1.00	1	1	0	1	0	0.60
Misdemeanor patients not restored (no further treatment by law)	0	0	1	0	2	0	1	0	0.33	1	1	1	3	1	1.40
Total transferred to State Hospital	1	3	1	1	2	0	2	4	1.92	3	5	3	0	3	2.80
For physical aggression	1	3	1	1	0	0	0	1	1.00	1	3	1	0	1	1.20
For sexually inappropriate behavior	0	0	0	0	0	0	0	0	0.00	0	0	1	0	0	0.20
For medical reasons	0	0	0	0	0	0	0	0	0.08	0	0	0	0	0	0.00
Due to court ordered treatment at SH	0	0	0	0	1	0	2	3	0.50	1	1	0	0	2	0.80
Other	0	0	0	0	1	0	0	0	0.25	0	1	0	0	0	0.20
Total patients eloped	0	0	0	1	1	0	0	0	0.17	0	0	0	0	0	0.00
Total recommended for early evaluation	0	0	1	0	0	1	0	1	0.25	0	0	0	0	1	0.20
Total recommended for 2nd 90-day order	2	3	2	1	1	2	6	2	2.25	4	0	4	1	3	2.40
Total recommended for 3rd 90-day order	2	0	1	0	0	0	0	0	0.25	0	1	0	0	0	0.20

#### **TRUEBLOOD IMPLEMENTATION STEPS TAKEN AND PLANNED – MAY 2021**

The table below shows implementation steps taken and planned and is updated for the current reporting period.

 Table 18.
 Trueblood Implementation Steps

Task	Key Milestones	Status / End Dates	Anticipated Outcome & Assumptions	Results Achieved & Barriers to Completion
Court Appointed M	onitor Coordination			
Monthly reports	Released April report.	Complete	<ul> <li>Maintain compliance with the Court.</li> </ul>	Release of April report to stakeholders completed.
Legislative Coordin	ation		<ul> <li>Use data to review and improve the provision of forensic services.</li> </ul>	
Implement	Apply for funding from the	Complete	<ul> <li>Section 5(2) required OFM</li> </ul>	The Select Committee for Quality Improvement in State
Engrossed Substitute Senate Bill 6656: Funding applications.	Office of Financial Management from the Governor's Behavioral Health Innovation Fund relating to the state hospitals' forensic systems.		to contract with an external consultant to examine the current configuration and financing of the state hospital system and make recommendations on a number of different areas, including identification of the potential costs, benefits, and impacts associated with dividing one or both of the state hospitals into discrete hospitals to serve civil and forensic patients in separate facilities. The	<ul> <li>Hospitals met on October 30, 2017 and on December 15, 2017. During the December 15, 2017 meeting, the Department presented material on the three prosecutorial diversion programs funded in FY '18. Additionally, the Court Monitor provided an overview and update on the eight programs that received Trueblood fine money for diversion services.</li> <li>In 2018, during the months of January, February, March, May, June, August, September, November, and December, no hearings were scheduled. Meetings were held on the following dates: April 18, July 24, and October 18, 2018.</li> <li>In 2019, the first meeting of the year was held on January 7, 2019 with an agenda (and other meeting materials) found here:</li> </ul>

Task	Key Milestones	Status / End Dates	Anticipated Outcome & Assumptions	Results Achieved & Barriers to Completion
			consultant's report was	https://www.governor.wa.gov/issues/issues/health-care-
			due to the Governor and	human-services/select-committee-quality-improvement-
			Legislature by Oct. 1,	state-hospitals
			2016.	
				The committee sunset on July 1, 2019.
			<ul> <li>Section 5(3) required</li> </ul>	
			DSHS to contract for the	The Behavioral Health Recovery System Transformation
			services of an academic or	(BHRST) committee was convened after July 1, 2019,
			independent state	likely conducting similar work as the Select Committee.
			hospital psychiatric clinical	No meetings were scheduled in the months of July or
			care model consultant to	August. The committee first met on September 26, 2019.
			examine the clinical role	A second meeting was held on November 12, 2019.
			of staffing at the state	
			hospitals. The	No meeting was scheduled in December 2019 or January
			consultant's report was	2020 with the Legislative session beginning on January 13,
			due to the Governor and	2020. Additionally, no meetings were scheduled for February through August. A meeting of the BHRST
			Legislature by Oct. 1, 2016.	committee occurred on September 25, 2020 and a follow-
			2010.	up meeting scheduled on October 23, 2020 and a follow-
			<ul> <li>Section 6 created the</li> </ul>	and other meeting materials can be found here for the
			Governor's Behavioral	October 23 <sup>rd</sup> meeting:
			Health Innovation Fund in	octobel 20 meeting.
			the state treasury. Only	https://app.leg.wa.gov/committeeschedules/Home/
			the director of financial	Documents/28006?//29870/01-01-2020/11-15-
			management or designee	2020/Agenda///Bill/
			may authorize	, 0
			expenditures from that	A meeting was not scheduled for November or December
			Fund, which are provided	2020. Additionally, with the legislative session beginning
			solely to improve quality	in January 2021, no meetings were scheduled for the
			of care, patient outcomes,	months of January, February, March, April, or May.
			patient and staff safety,	

Task	Key Milestones	Status / End Dates	Anticipated Outcome & Assumptions	Results Achieved & Barriers to Completion
			and the efficiency of operations at the state hospitals.	
Consult with key partners and stakeholders, including out of state agencies, regarding potential legislation, potential certification of forensic evaluators, and other opportunities to enhance quality assurance.	Consult key partners including out of state agencies.	Ongoing	<ul> <li>Expanded pool of forensic evaluators would help improve timeliness. Licensure would provide quality assurance and create professional standards for forensic evaluators.</li> <li>Develop long-term certification of forensic evaluators, consistent with the Trueblood Court Monitor's recommendations on mid- and long-term performance to implement a forensic certification program to sustain performance.</li> </ul>	Consultation with other states regarding certification of forensic evaluators continues through periodic videoconferences and follow-up contacts with key staff in other states. Information about credentialing from other states was shared with the forensic evaluator supervisors, and it was mentioned briefly in the April meeting. In May, the topic was on the agenda to discuss the next step(s) related to this process. Discussion focused on exploring further a peer review process and what associated training may look like for internal "credentialing." One idea was to look at a forensic risk assessment training pilot to see if this could be a model for future "credentialing."
Labor Coordination		1		
Engage labor leaders and members.	Conduct ongoing bi-monthly meetings with labor leaders.	Ongoing	<ul> <li>Discuss policy, budget and operational changes likely required to comply with the Trueblood requirements.</li> </ul>	DSHS scheduled a demand to bargain on extra-duty pay for the month of October at labor's request. The demand to bargain led to the agreement to form a workgroup to explore wording changes that best fit the work of the forensic evaluators. This workgroup met during the months of December, January, February, March, and April

Task	Key Milestones	Status / End Dates	Anticipated Outcome & Assumptions	Results Achieved & Barriers to Completion
			<ul> <li>Obtain staff necessary to safely support operation of additional forensic and civil beds at the state hospitals.</li> <li>Obtain necessary psychiatrists and physicians to supplement services proved by employees at WSH to safely support the operation of additional forensic and civil beds.</li> </ul>	to produce recommendations for discussion in May 2021. The team met in May to discuss impasses, and it was decided to schedule two additional meetings with a facilitator to help keep the members on task and working on a new approach to extra duty pay. The two follow-up meetings are scheduled in June 2021.
Data Collection and	l Fiscal Modeling			
Monthly report data collection	Identify and obtain needed data.	Complete	<ul> <li>Obtain data for monthly reports and develop standardized reports to inform policy development and implementation.</li> </ul>	Data collection is ongoing. The Forensic Data System (FDS) technical team continues to meet bi-monthly with program (OFMHS) and data (Research and Data Analysis (RDA)). Reporting needs are identified, ran through change control, and implemented as needed. This process is operationalized.
Institute data audit process.	Review data and files of cases with anomalies and identify trends.	Complete	<ul> <li>Ensure completeness and accuracy of wait list data.</li> </ul>	Data validation process is ongoing. IT project team, and RDA analysts, researched data anomalies to determine the cause, impact, and remediation needed.

Task	Key Milestones	Status / End Dates	Anticipated Outcome & Assumptions	Results Achieved & Barriers to Completion
Forensic Data System design/ development	Analyze legacy applications data quality for potential data migration.	Complete	<ul> <li>Integrated forensic system with consistent data entry and tracking of all class members from creation of court order for mental competency evaluation through completion of evaluation and/or restoration.</li> <li>Provided capability for access by evaluators to client status changes, regardless of location, to reduce delays.</li> </ul>	
			<ul> <li>Provided a single platform for quality reporting, eliminating the variability currently inherent in leveraging legacy applications not meant for this purpose.</li> </ul>	
FDS Post- implementation Processes	Data migration clean-up	Complete	<ul> <li>Some migrated data contained historical elements that needed to be cleaned up in the new system.</li> </ul>	Historical data load has been loaded into FDS and is available to approved roles.
	Usability	Complete	<ul> <li>The system contains modules that align with roles of forensic activities</li> </ul>	The IT project team has modified search screens to show a more complete snapshot of the court order which has

Task	Key Milestones	Status / End Dates	Anticipated Outcome & Assumptions	Results Achieved & Barriers to Completion
			<ul> <li>and allows for controlled access by those same user roles. This controlled access prevents users from easily seeing activity for a court order that crosses many modules.</li> <li>Modify search screens to reveal all court orders for individual clients.</li> <li>To streamline the admissions process, create refined report for inpatient movement (Due In/Due Out Report).</li> </ul>	eliminated the barriers resulting from role based access. Roles are still limited in what data may be edited. System now directs users to all court orders for a client, including the client's aliases. The Due In/Due Out Report has been modified to contain the essential fields for the hospital admission coordinators. Additional requirements will be gathered to best meet the needs of admission coordinators.
	System data issues	Complete	<ul> <li>Improve data integrity (date client status effectively changed, Forensic Evaluation Completion, Due In Date and Due Out Date)</li> <li>Resolve missing data (CINs)</li> <li>Built ability to link queues, status start dates and status due dates to changes in client data,</li> </ul>	Client Status History table has been added to the database and user interface, user interface has been updated to capture updated Court Order Due Date for Forensic Evaluation Completion. New Client Identification Number confirmer has been trained, and we are requesting access to additional secondary systems for identifying clients. New structure for capturing client status has been released to users on April 17, 2019.

Task	Key Milestones	Status / End Dates	Anticipated Outcome & Assumptions	Results Achieved & Barriers to Completion
			delay reasons and good cause extensions to changes in client status.	
	RDA reporting issues	Complete	<ul> <li>Ensure RDA is accounting for all/ correct elements when building reports.</li> </ul>	RDA has expertise in the legacy database schemas and the court requirements. The IT project team has expertise in the new FDS schema and will continue to transfer that expertise to RDA.
Human Resources				
Hire OFMHS HQ positions.	Hire and onboard.	Complete	<ul> <li>Provide infrastructure for forensic services system and improve effective and timely provision of competency services.</li> </ul>	For evaluators, all authorized and required positions to enact Phase 1 have been filled
Hire additional hospital ward staff.	Conduct targeted hiring events.	In progress	<ul> <li>Obtain required staff of all classes to safely and appropriately operate additional civil and</li> </ul>	Talent Acquisition recruiting efforts continue. See page 33 for additional details on recruiting.
	Pursue contracting		forensic beds and to meet data collection, analysis and reporting needs.	
Competency Evalu	ation			
Build capacity for out-station sites.	Site agreements	N/A	<ul> <li>Increased capacity at out- station sites will reduce wait time for evaluation.</li> </ul>	Most evaluations at outstation sites and all evaluations at RTFs have been conducted by telehealth to reduce COVID-19 exposure risk for all parties. The system used
	Outstation sites operational	Complete		for the tele-evaluations is able to accommodate interpreter services and attorney requirements to be present. Data regarding the number of tele-evaluations is now more accurate due to improvements in FDS.

Task	Key Milestones	Status / End Dates	Anticipated Outcome & Assumptions	Results Achieved & Barriers to Completion
Coordinate with forensic mental health system partners.	Regular meetings with county stakeholders	Ongoing	<ul> <li>Stakeholder meetings will focus on topics where collaborative work is required to meet the requirements of the Trueblood decision.</li> </ul>	Quarterly meetings continue. Recently, an additional monthly meeting with Pierce County was added to address outpatient restoration and forensic navigator processes. The on-going larger stakeholder meeting in Pierce convened its most recent meeting on May 19. The next meeting will be June 16.
				OFMHS is now partnering with King County's Department of Behavioral Health and Recovery to convene a group to address issues related to Trueblood class members. This group has met monthly since May 2019, with the most recent meeting occurring on May 24, 2021. The next meeting is set for June 28, 2021. Participants include police, behavioral health providers, shelter services, prosecutors, defenders, DRW, DSHS, and more.
Continue current county-conducted evaluation system until 2018.	Establish quality criteria for evaluation reports.	Ongoing	<ul> <li>Obtain data needed from counties in order to meet Court ordered reporting requirements.</li> </ul>	The Quality Assurance (QA) program for competency reports began November 1, 2017. Forensic evaluator supervisors utilize a manual of standards for competency evaluations and audit competency evaluation reports generated by their direct reports. During Q1 2021, 43.7-percent of forensic evaluators had competency evaluation reports audited by supervisors. A total of 42 competency evaluation reports were reviewed in Q1 2021. Q2 2021 data will be available in July 2021.
Explore and pursue triage	Roll out Phase 2.	In progress	<ul> <li>Establish an efficient evaluation to identify individuals who need</li> </ul>	As of May 31, 2021, OFMHS has received 525 triage referrals from jail staff/defense. Of those referrals, 301 were approved, 137 of the referrals were denied,

Task	Key Milestones	Status / End Dates	Anticipated Outcome & Assumptions	Results Achieved & Barriers to Completion
system possibilities. Develop	State-wide implementation	Ongoing	<ul> <li>Inpatient services due to a serious mental health condition; who clearly do not require inpatient evaluation services; or who are clearly competent due to changes in their condition since the issuance of an order for evaluation (i.e., no longer drug affected).</li> <li>Establishing this</li> </ul>	<ul> <li>and 66 of these referrals were withdrawn before placement could be made.</li> <li>On November 2, 2016, OFMHS began calling jails holding in-custody defendants waiting 14 days for a competency evaluation to notify jail staff of the Triage Consultation and Expedited Admissions (TCEA) process. Since tracking began, approximately 2,485 calls have been made including 11 calls to jails in April 2021. There is not currently any additional data to report May.</li> <li>The video-conferencing (VC) system began operations in</li> </ul>
Telehealth video- conferencing systems to assist in the completion of evaluations.	and utilization of technology.		<ul> <li>Establishing this technology in multiple locations around the state (especially in rural areas) will allow OFMHS to conduct more evaluations, thereby helping to meet Court ordered requirements.</li> </ul>	<ul> <li>2018 and is expanding its ongoing operations to include additional partners. OFMHS continues to educate courts and jails on this technology. With the COVID-19 pandemic, video technology is seeing more interest from entities seeking to continue evaluations while maximizing safety of clients and staff.</li> <li>OFMHS has reached out to 45 jails statewide to expand the use of the VC system. Working systems are utilized in the Colville Tribes Corrections Detention Facility and in the following county jails: Benton, Clallam, Ferry, Franklin, Grant, Grays Harbor, Island, Klickitat, Kitsap, Mason, Okanogan, Pacific, Skamania, Snohomish, Spokane, Stevens, Thurston, Wahkiakum, Whatcom, Whitman, and Yakima, and in the following local jails: Aberdeen, Issaquah, Kent, Puyallup, SCORE, and Yakima City jails.</li> </ul>

Task	Key Milestones	Status / End Dates	Anticipated Outcome & Assumptions	Results Achieved & Barriers to Completion
				Court orders have authorized 2,201 telehealth evaluations since August 2018. 1.5% of attempts have been rejected by the client's attorney or by the client resulting in 2,167 completed telehealth evaluations. For the last 12 months, telehealth evaluations have averaged more than 150 evaluations per month. This data is mature through May 2021.
Competency Resto	ration			
SH addition 45 beds	Bed occupancy with forensic patients.	Complete	<ul> <li>Serves overall plan to add beds and expand State Hospital forensic bed capacity to meet Court ordered requirements.</li> </ul>	The Legislature funded this request to operate 45 additional beds in building 27 FSCRP and the South Hall 5 (S5) ward. S5 expanded from 15 beds to 30. S5 reached full patient capacity in fall 2018. FSCRP opened as an RTF on WSH's campus in late August 2019.
WSH addition 40 beds	Bed occupancy with forensic patients.	Complete	<ul> <li>Serves overall plan to add beds and expand State Hospital forensic bed capacity to meet Court ordered requirements.</li> </ul>	In the 2017-19 budget, the Legislature allotted funding for the conversion of 60 beds from civil to 42 forensic beds on two wards at Western State Hospital per the settlement. The final configuration of the two wards will result in 40 new beds instead of 42, in order to accommodate a seclusion room on each ward. COVID-19 limitations caused significant contractor and subcontractor construction delays. The Court granted an extension of time allowing additional time to complete construction and open the new wards to patients.
				E4 started admitting patients on February 8, 2021, and E3 started admitting patients on February 15, 2021.

Task	Key Milestones	Status / End Dates	Anticipated Outcome & Assumptions	Results Achieved & Barriers to Completion
ESH addition of 50 beds	Bed occupancy with forensic patients.	Complete	<ul> <li>Serves overall plan to add beds and expand State Hospital forensic bed capacity to meet Court ordered requirements.</li> </ul>	The legislature funded additional forensic beds in the 2019-2021 biennial budget. Over \$24 million was allocated to DSHS to renovate two 25-bed forensic competency restoration units at ESH. The ongoing COVID-19 emergency impacted construction activities. The Court granted a time extension, which allowed additional time to complete construction and open the new wards to patients. Ward 1N3 opened on June 1, 2020. Ward 3N3 opened on August 3, 2020.
Provide Restoration Treatment at MLCRP.	Restore patients to competency.	Ongoing	<ul> <li>To meet or exceed the restoration rates at both state hospitals.</li> <li>Hard closure date set for June 30, 2024 unless trigger event occurs.</li> </ul>	The quarterly length of commitment data pulled on April 23, 2021 shows that restoration patients on 45-day orders at MLCRP stay 38.7 days, which is comparable to the other two RTF's. This is longer than WSH and shorter than ESH. MLCRP's numbers are comparable with ESH for 90-day orders, and MLCRP has a longer length of stay than both RTF's and WSH. MLCRP's average this quarter for a 90-day order was 73.2 days. <b>Table 16 on page 35</b> <b>provides further details.</b>
Provide Restoration Treatment at YCRP.	Restore patients to competency.	Ongoing	<ul> <li>To meet or exceed the restoration rates at both state hospitals.</li> <li>Hard closure date set for December 31, 2021 unless trigger event occurs.</li> </ul>	The April 23, 2021 quarterly length of stay report shows the Yakima program has the shortest Length of Stay for first 90-day orders compared to the other RTF's and the two State Hospitals. The average length of stay is 43.0 days. As of May 11, the census was at 21. <b>Table 15 on</b> <b>page 34 provides further details.</b>

Task	Key Milestones	Status / End Dates	Anticipated Outcome & Assumptions	Results Achieved & Barriers to Completion
Provide Restoration Treatment at FSCRP.	Open Building 27.	Complete	<ul> <li>Identify alternate facility capacity to meet Trueblood compliance.</li> <li>Collaborate with Court parties to open the facility.</li> </ul>	DSHS Medical Director, Dr. Waiblinger is serving as interim FSCRP Medical Director. As of June 14th, the census was 15. This was due to the ARNP being on annual leave and Dr. Waiblinger covering the civil side of WSH as the interim Medical Director. Due to COVID-19, the census will be capped at 25 to allow social distancing in groups and at meals. The full-time psychiatrist recruiting has been completed. All candidates turned down the position due to the pay
				disparity between FSCRP and WSH. Currently, the program has a Locums psychiatrist, Dr. Yasuda-Free, filling this role. She is doing the position via telehealth and started February 1, 2021. She will begin to work full time hours starting July 1 and remain Locums.
				The Clinical Services Manager was filled on 6/14 by Dr. Bolinger. The program has two Psychologist 4 vacancies, and the Peer Support Position remain vacant. On 5/17 interviews were completed for the Peer Support Position the preferred candidate turned down the position. It is in the process of being re-posted. The Psychologist 4 recruitment remains open with little interest at this time. Leadership is working with the recruitment team on recruitment ideas for both the Psychologist 4 positions and the Chief Medical Officer Position.

Task	Key Milestones	Status / End Dates	Anticipated Outcome & Assumptions	Results Achieved & Barriers to Completion
	Restore patients to competency.	Ongoing	<ul> <li>To meet or exceed the restoration rates at both state hospitals.</li> </ul>	The April 23 quarterly length of stay report indicates FSCRP meets the restoration rates of the other RTF's. FSCRP has the longest length of commitment for RTF's for the second 90-day felony competency orders averaging 89.0 days. Currently, ESH has the longest length of stay for second 90-day orders compared to the other RTF's and WSH. <b>Table 17 on page 35 provides further details.</b>
Implementation of OCRPs	Diversion programs are operational.	Complete	<ul> <li>Development and implementation of OCRP in the Pierce, Spokane, and Southwest regions.</li> </ul>	<ul> <li>OCRP currently has three contracted providers in the Phase 1 regions. They are Frontier Behavioral Health (Spokane Region), Greater Lakes Mental Health (Pierce Region) and Lifeline Connections (Southwest Region).</li> <li>An OCRP workgroup meets monthly to provide oversight and review of the program. OCRP consistently reviews program activities to identify areas of improvement or program efficiencies. Program improvements since go- live have included:         <ul> <li>Participant and stakeholder group publications to ensure accurate messaging occurs</li> <li>OCRP Transition Plan to coordinate element involvement prior to a participant releasing from jail</li> <li>Quality assurance review on all OCRP removals to ensure policy and contract deliverables are being followed and to identify service gaps to inform program development.</li> <li>Reviewing possibility of amending conditional release language and bench warrant language to include Forensic Navigator contact information in order to avoid a person's return to jail.</li> </ul> </li> </ul>

Task	Key Milestones	Status / End Dates	Anticipated Outcome & Assumptions	Results Achieved & Barriers to Completion
				<ul> <li>Quarterly OCRP Breaking Barriers Learning Collaborative for OCRP providers.</li> <li>Training for OCRP Teams on Tribal interaction and communication, substance use symptomology, and virtual observation of group therapy at Fort Steilacoom Competency Restoration Program.</li> <li>Training to jail mental health and transition staff on OCRP.</li> <li>Targeted outreach to Spokane County prosecution and defense, Pierce County Designated Crisis Responders and King County Tribal governments and Urban Indian Organizations.</li> <li>WAC finalization scheduled for August 2021.</li> <li>As of May 11, 2021, 34 individuals have been ordered to receive OCRP services. Ten individuals have completed the program, with seven being restored to competency and three found incompetent to stand trial after reevaluation leading to dismissed charges. Sixteen individuals have been removed or are in process of removal from the program due to non-compliance or death. Reasons for non-compliance include: four (refusal to participate in program intake or other program activities), one (deceased prior to program intake), two (jail new charges), and nine (no longer clinically appropriate for OCRP).</li> </ul>
	Diversion programs are operational.	Phase 2, July 2021 - June 2023	<ul> <li>Development and implementation of OCRP in the King region.</li> </ul>	Since March 2020, both HCA and DSHS have engaged King County in Phase 2 preparation by participating in the King County Competency Continuum workgroup that includes membership from King County law enforcement, defense

Task	Key Milestones	Status / End Dates	Anticipated Outcome & Assumptions	Results Achieved & Barriers to Completion
				counsel, prosecution, judges, county staff, and advocates. HCA and DSHS plan to target court and jail staff community partner groups to begin the stakeholdering process for OCRP.
				As of February 2021, a representative from the King County Prosecuting Attorney's office and a member of the King County Department of Public Defense have joined the OCRP workgroup that will focus on OCRP implementation in King County. In May 2021, a Request for Information (RFI) and WebEx on OCRP was held for agencies interested in contracting for OCRP. One agency has expressed interest in direct contracting with HCA for OCRP services.
County transport of patients	Coordinate with counties to develop transport protocols.	Ongoing	<ul> <li>Ensure timely transport of patients to support delivery of competency services as directed in court order.</li> </ul>	No issues were raised during this reporting period concerning county transport of patients.
Diversion Alternati				
Implement 2E2SSB 5177 (2015) provisions for dismissal of charges & referral to treatment.	Diversion programs are operational.	Ongoing	<ul> <li>Prosecutor can dismiss criminal charges without prejudice &amp; refer to community-based mental health services.</li> </ul>	OFMHS Liaison and Diversion Specialist will continue to monitor the programs and provide technical assistance as needed to address any barriers.

## FEBRUARY 8, 2016 COURT ORDER STATUS REPORT/UPDATES

The status updates pursuant to the February 8, 2016 Court Order are shown in the table below.

#### Table 19. Court Order Status Updates

Tuble 19. Court Order Status Opudies	ube 19. Court Order Status Opdates				
Requirements	Date	Status	Progress Notes		
1. Implement a triage system to sort cle	ass members waiting for i	n-jail evaluations by the o	acuity of their mental illnesses and their current		
manifestations, by the seriousness of their crimes, and by the amount of resources their cases require <sup>1</sup> :					
C. Reporting on the implementation	Beginning April 15,	Ongoing	Refer to 3C. & 4C. below.		
and effectiveness of the triage plan in	2016				
Defendants' monthly reports to the					
Court Monitor (CM).					
2. Eliminate the backlog of class memb	ers currently waiting for in	n-jail evaluations <sup>2</sup> :			
E. Completing evaluations for all	April 15, 2016	Ongoing	Of the 387 jail evaluation orders signed in April, 329 were		
backlog cases (any patient waiting			completed within 14 days, which is 85.0%. This number is		
more than 14 days at the end of the			expected to rise as the data continue to mature.		
month <sup>3</sup> ).					
3. Implement a triage system to sort class members waiting for in-hospital evaluations by the acuity of their mental illnesses and their current					
manifestations, by the seriousness of their crimes, and by the amount of resources their cases require:					
C. Reporting on the implementation	Beginning April 15,	Ongoing	For additional information, review the Task column in		
and effectiveness of the triage plan in	2016		Table 18 labeled "Explore and pursue triage system		
Defendants' monthly reports to CM.			possibilities" on pages 43-44.		
4. Implement a triage system to sort class members waiting for restoration services by the acuity of their mental illnesses and their current					
manifestations, by the seriousness of their crimes, and by the amount of resources their cases require:					
C. Reporting on the implementation	Beginning April 15,	Ongoing	For additional information, review the Task column in		
and effectiveness of the triage plan in	2016		Table 18 labeled: "Explore and pursue triage system		
Defendants' monthly reports to CM.			possibilities" on pages 43-44.		

<sup>&</sup>lt;sup>1</sup> By agreement with the Court Monitor, long completed requirements 1.A. & 1.B. were removed from *Table 19* beginning with the April 2020 report.

2.D. were removed from *Table 19* beginning with the May 2020 report.

<sup>&</sup>lt;sup>2</sup> By agreement with the Court Monitor, long completed requirements 2.A. & 2.B. were removed from *Table 19* beginning with the April 2020 report, and 2.C. &

<sup>&</sup>lt;sup>3</sup> Under a previously completed section of this order, requirement 2.C., a targeted objective to recruit forensic evaluators, was satisfied.

Requirements	Date	Status	Progress Notes	
5. Report on the implementation statu	s of the CMS Plan of Corre	ction:		
B. Reporting on the implementation status in Defendants' monthly reports to the Court Monitor.	Beginning March 15, 2016	Ongoing	<ul> <li>DSHS entered into a second System Improvement Agreement with the Centers for Medicare and Medicaid Services (CMS). This agreement ran from November 2, 2017 to July 2, 2018 and was shared with Dr. Mauch by defense counsel on November 3, 2017. As a result of a Court Order in April, the department worked with Plaintiffs and the Court Monitor in developing a bed capacity/expansion plan.</li> <li>WSH was resurveyed May 2018 and did not meet all the Conditions of Participation (COP) with CMS. WSH was decertified July 9, 2018. WSH continues to work using Functional Work Teams (FWTs) towards CMS certification. ESH remains accredited by The Joint Commission and CMS certified.</li> </ul>	
			The Legislature funded design of a new hospital, which will be required to meet all the COPs for CMS certification. Currently, this project is in the pre-design phase with aspects of the overall plan being developed. A draft design of the new building has been developed. As of late 2020, pre-design work for the new hospital is complete. The department submitted a legislative decision package requesting capital funding to advance the project through the full design phase.	
6. Plan for recruiting and staffing 30 beds at WSH after compliance with CMS's terms of participation is achieved in March:				
C. Reporting on the implementation status of the plan and timeframe in Defendants' monthly reports to the Court Monitor.	Beginning April 15, 2016	Ongoing	DSHS entered into a second System Improvement Agreement with CMS. This agreement ran from November 2, 2017 to July 2, 2018 and was shared with Dr. Mauch by defense counsel on November 3, 2017. As a result of a court order in April, the department worked	

Requirements	Date	Status	Progress Notes
			with Plaintiffs and the Court Monitor in developing a bed
			capacity/expansion plan.
			WSH was resurveyed May 2018 and did not meet all the COP with CMS. WSH was decertified July 9, 2018. WSH continues to work using Functional Work Teams (FWTs) towards CMS certification. PSHB Sec. 204 budgeted for the 30 beds at WSH and was completed prior to CMS decertification. The Legislature funded design of a new hospital, which will
			be required to meet all the COPs for CMS certification.
			Currently, this project is in the pre-design phase with aspects of the overall plan being developed. A draft
			design of the new building has been developed.
			As of late 2020, pre-design work for the new hospital is complete. The department submitted a legislative decision package requesting capital funding to advance the project through the full design phase.
8. Remove barriers to the expenditure	of the \$4.8 million in curre	ently allocated diversion	funds:
D. Executing contracts for implementation by the selected providers.	April 15, 2016	Complete	Prosecutorial diversion was funded for fiscal year 2022 effective July 1, 2021 – June 30, 2022.
10. Develop a reliable and valid client	level data system to supp	ort better management	and accountability of the forensic services system:
E. Implementing revisions to the existing system or initiating development of a new forensic data and management information system.	January 2020	Complete	Project governance has established a normal data / reporting meeting with RDA, OFMHS, and the project technical team.
(The decision was to initiate new system development efforts.)			Data errors now generate RDA errors reports that are sent to OFMHS key personnel. Workflow issues are directed to OFMHS for adoption and technical issues are reviewed by the technical team for design changes.

## JULY 7, 2016 CONTEMPT ORDER STATUS UPDATES

The three status updates required in the July 7, 2016 Court Order are below:

- (1) Monetary sanctions fines are imposed on a per class member, per day basis. On the 15<sup>th</sup> of every month, DSHS is required to submit contempt fines data to the Court. These data were submitted to the Court on August 15, 2016 and will be included in this report, when finalized each month, as Appendices J and K;
- (2) Diversion plans DSHS is ordered to develop, in consultation with the Court Monitor, plans for the expenditure of the contempt fines; and
- (3) Wait time data DSHS shall submit to the Court wait time data in a manner identical to the data submitted on June 17, 2016 in the declaration of Bryan Zolnikov. These data are included in this report in Tables 11-14.

# AUGUST 15, 2016 ORDER MODIFYING PERMANENT INJUCTION AS TO IN JAIL COMPETENCY EVALUATIONS

Pursuant to the August 15, 2016 Court Order, the department must provide in-jail competency evaluations within 14-days of a signed court order. When an in-jail evaluation cannot be completed within 14-days and good cause applies (i.e., delay due to clinical reasons, attorney, interpreter, or defense expert), an extension from the ordering court must be secured or DSHS must immediately admit the individual to a state hospital to finish conducting the evaluation. In order to comply with the reporting requirements of the Court Order, DSHS identified a need to revise both the current process used for seeking extensions from the criminal court as well as the data collected during that process. Since the August 15 Court Order, DSHS identified a series of necessary changes that will enable the department to comply with the Order, including the following:

- (1) Develop a list of data elements needed to comply with the Court Order to include additional delay data;
- (2) Develop a data dictionary to define the data elements needed;
- (3) Develop a process of reporting the information to the courts for the exception requests;
- (4) Identify the cutoff date for seeking an exception;
- (5) Develop a standardized form that can be used for seeking good cause exceptions;
- (6) Develop an operating procedure to guide evaluators through the new good cause process;
- (7) Coordinate with the Attorney General's Office to ensure adequate representation;
- (8) Develop a process for collecting the data to report to the courts for the exceptions and to maintain for monthly reporting;
- (9) Develop a model for the delays and the data pertaining to the delays; and
- (10) Modify the current IT systems or develop a new database in which to maintain the information once all above steps are completed.

DSHS implemented the FDS on August 1, 2018. Included in this design were the data elements needed to report to the courts. Included in the initial release is the implementation of the new forensic algorithm waitlist. Data was migrated from existing systems and provided the starting point for DSHS on August 1. The Project team continues to support the FDS, its users and the RDA unit to provide increased data granularity for reporting out of a new system.

The Forensic Advisory Committee (FAC) meets semi-monthly and provides business process clarification and recommendations to the technical team. The FAC will continue to meet to provide input during system optimization and future enhancements. Recommendations from the FAC may be referred to the Governance Committee when appropriate. The Governance Committee meets at least monthly to monitor status and render final decisions on key topics. Governance also prioritizes the future functionality to ensure that the IT project work aligns with the needs of the Court and other stakeholders.

# APRIL 26, 2017 ORDER ADOPTING THE PARTIES' MEDIATED SETTLEMENT AGREEMENT

As indicated below, the April 26, 2017 order partially adopting the parties' mediated settlement agreement, modified prior Court Orders regarding outreach, deadlines, and notification requirements specific to deadlines for evaluation and restoration services.

Having reviewed the Joint Motion to Adopt the Mediated Settlement Agreement, Dkt. # 389, and discussed the proposed agreement with all Parties at the status hearings held on March 21, 2017 and April 18, 2017, the Court partially adopts the Agreement of the parties, and ORDERS that the prior orders of the Court are MODIFIED in the following manner:

- (1) Outreach: The Parties will jointly generate outreach documents to inform state courts of their statutory obligations to provide orders for competency services within twenty-four hours, as well as to inform the state courts of a summary of the Trueblood litigation and injunction. The Parties will jointly request the opportunity to present to Washington State judicial education programs and other outreach that the Parties jointly deem necessary to ensure third Parties are aware of their obligation to timely provide orders for competency services.
- (2) Deadline for in-jail evaluations: DSHS shall complete in-jail competency evaluations within the shorter of either a) 14 days from receipt of order or b) 21 days from signature of order. Both sets of data will continue to be tracked in DSHS' monthly reports.
- (3) Deadline for in-patient evaluation and restoration services: DSHS shall admit class members for either inpatient competency evaluation or restoration within the shorter of either a) 7 days from receipt of order or b) 14 days from signature of order. Both sets of data will continue to be tracked in DSHS' monthly reports.
- (4) Receipt of Order: When sent electronically, orders are deemed received as of the time they are electronically transmitted to the Department.
- (5) Trigger Point for Notice to Plaintiffs' Counsel: If at any point in the future the percentage of orders received within 3 days of signature drops below the table 1 benchmarks for two consecutive months, the Parties shall meet and confer within 30 days to determine if there are factors within Defendants' control that are causing delays in order transmission that can be changed and/or if there are factors beyond the Defendants' direct control that the Parties can collaborate to influence in the direction of faster transmission of orders.

Table 1. Percentage trigger for orders received within 3 days of signature

Jail-based evaluation orders	<i>93</i>
Inpatient competency orders	85

(6) Data Collection: Defendants will continue to track the data referenced in paragraphs 2, 3, and 5, above, and currently reflected in Appendix A of DSHS' Monthly Reports. Additionally, when DSHS issues its monthly reports, it will simultaneously provide the data from Appendix A in Excel format to Plaintiffs. The Court ORDERS that from this point forward, calculation of compliance with the Court's Injunction, Dkt. #131, calculation of compliance with the Modified Injunction as to In-jail Evaluations, Dkt. #303, calculation of contempt under the Order of Contempt, Dkt. #289, and any other aspect of the Court's prior rulings that are not consistent with the Agreement text set forth above, are MODIFED to be in conformance with this Order.

The enumerated orders above, especially numbers two, three, and five, can be viewed in data presented within the monthly *Trueblood* report or in data displayed in the appendices that follow. For item two, the applicable data can be reviewed in Appendix A, Tables 2, 5, 8. For item number three, the data can be viewed in Appendix A, Tables 3, 4a., 4b., 4c., 6, 7, 9, 10. Item number five's data is viewable in the non-numbered tables available in Appendix H.

## **APPENDICES**

**Appendices A-H:** Data Tables; Class Member Evaluation/Restoration Information; Class Member Restoration Information for the Maple Lane, Yakima, Fort Steilacoom Programs, & Outpatient Competency Restoration Program; and Percent of Court Orders Received Within Three Days

This file is submitted with the DRAFT and FINAL reports and includes data tables as well as order received rate data.

### Appendix I: Outliers and Delay Comments

This file is submitted with the DRAFT and FINAL report and contains the Outlier data and delay comments.

### Appendix J: Calculation of Inpatient Contempt Fines

This file is submitted with the FINAL report only and contains the calculation of inpatient contempt fines data.

### Appendix K: Calculation of Jail-Based Contempt Fines

*This file is submitted with the FINAL report only and contains the calculation of in-jail contempt fines data.* 

#### Appendix L: Good Cause Exceptions

*This file is submitted with the FINAL report only and contains the good cause extension request data.*