Washington State Emergency Domestic Violence Shelter and Advocacy Services

Washington State Department of Social and Health Services

The Department of Social and Health Services (DSHS) domestic violence program provides significant state and federal funding dedicated to providing emergency shelter and supportive services for victims of domestic violence and their dependent children. In state fiscal year 2014, DSHS disbursed \$10,048,972 to 43 emergency domestic violence shelters across the state of Washington, 52 percent of which was from state funds. Local domestic violence programs served 21,807 victims of domestic violence and their children in 2014, 5,855 of whom received emergency shelter. Domestic violence programs consistently report that DSHS funding is critical to keeping their doors open and providing life-saving services to members of their communities.

State Fiscal Year 2014

July 1, 2013 - June 30, 2014

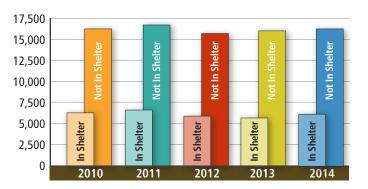
Calls received by the state domestic violence hotline
Crisis hotline and information/referral calls received by emergency domestic violence shelter programs95,232
Adult survivors and children receiving emergency domestic violence shelter
Total bednights for new and returning
Adult survivors and children receiving nonresidential domestic violence advocacy services
Domestic violence programs provided the following:
Hours of individual support and advocacy to adults
Hours of service donated by volunteers

95,232 crisis and information/ referral calls were answered by local domestic violence programs, a 17% increase over the previous year

Washington State Domestic Violence Hotline

1-800-562-6025 (Voice and TTY)

Services Chart - ADULTS AND CHILDREN PROVIDED SHELTER OR NON-SHELTER BASED SERVICES



Meeting Survivors' Needs

Beginning in July 2008, survivors receiving services at domestic violence programs funded by DSHS had the opportunity to provide confidential feedback on the services they received. In response to two questions answered by 6,844 survivors in 2014:

6,381 (93%) responded that as a result of receiving services, they know more ways to plan for their safety

6,186 (90%) responded that as a result of receiving services, they know more about community resources

These outcomes are consistent with the findings from two national multi-state studies that documented the experiences of survivors that received emergency shelter¹ and non-shelter based services² from domestic violence programs.

'Lyon, E., Lane, S., and Menard, A. (2008). Domestic Violence Shelters: Survivors' Experiences. Final report of grant #2007-IJ-CX-K022, submitted to the National Institute of Justice, Washington, D.C. October.

²Lyon, E., Bradshaw, J., and Menard, A. (2011). Non-Residential Domestic Violence Services: Survivors' Experiences. Final report of grant #2009-U-CX-0027, submitted to the National Institute of Justice, Washington D.C. November.

Questions should be directed to the DSHS Program Manager at (206) 923-4910

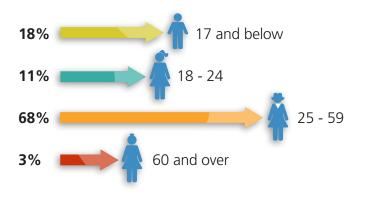
Information about individual agencies can be obtained from: www.dshs.wa.gov/ca/dvservices/index.asp

Washington State Emergency Domestic Violence Shelter and Advocacy Services

Washington State Department of Social and Health Services

Shelter and Supportive Services Local domestic violence programs provide emergency domestic violence shelter to victims of domestic violence and their dependent children. In addition to shelter, residents receive supportive services such as advocacy, legal assistance, access to support groups, and other specialized services based on each person's unique needs. The majority of service recipients, however, receive non-shelter based services such as advocacy, assistance with protection orders and other legal issues, and access to support groups. In 2014, the 43 domestic violence shelter programs provided 201,476 shelter bed nights to victims and their families. The average number of nights a victim stays in shelter increased from 30 in 2010 to 34 in 2014.

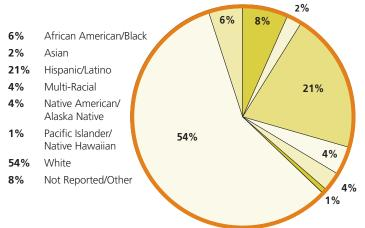
Demographics Chart - AGE



Local domestic violence programs offer community education and training opportunities to organizations and the public about domestic violence. This could be a training or presentation to a local faith based leaders, teachers, 2014 domestic violence programs provided training and presentations to 50,249 individuals.



Demographics Chart - RACE / ETHNICITY



"Because of this funding our agency has continued to effect community change in the way people think about domestic violence, the way law enforcement responds to domestic violence, and the collective responsibility the community has."

— Local domestic violence program



The average shelter stay was 34 nights



Transforming lives

DSHS 22-1451 (Rev. 12/14)

^{*}Data is collected from 43 domestic violence shelter/safe home agencies in 39 counties that contract with the Department of Social and Health Services/Children's Administration. Contractors provide emergency domestic violence shelter and advocacy services.

^{*}Service numbers include all data reported into the statewide InfoNet data collection system during state fiscal year 2014. Data for this report was pulled in November 2014.
*This data reflects only the emergency domestic violence shelter and advocacy services provided by DSHS contracted agencies and does not

reflect the full range of services provided by contractors.

^{*}In August 2012 the state domestic violence hotline reduced its hours of operation.