

# Employment Status of Apple Health Care Clients and Non-Client Individuals with Dependents Who Are Apple Health Care Clients

Statewide Data for Calendar Year 2018
By Firm Detail for January 2019 and April 2019

September 30, 2019

As required by Engrossed Substitute House Bill 3079, Chapter 264, Laws of 2006

## Employment Status of Apple Health Care Clients and Non-Client Individuals with Dependents Who Are Apple Health Care Clients

Statewide Data for Calendar Year 2018
By Firm Detail for January 2019 and April 2019

Data for this report was prepared by:

Department of Social and Health Services Research and Data Analysis Division

David Mancuso, PhD Barbara E.M. Felver, MES, MPA

for the Washington State Health Care Authority and Washington State Employment Security Department

RDA Report Number 9.117





Medicaid Program Operations and Integrity

P.O. Box 45502

Olympia, WA 98504-5204 Phone: (360) 725-1786

Fax: (360) 586-9551

http://hca.wa.gov

Research and Data Analysis Division

P.O. Box 45204

1.0. box 45204

Olympia, WA 98504-5204 Phone: (360) 902-0701

Fax: (360) 902-0705

https://www.dshs.wa.gov/rda

# **Table of Contents**

Introduction	. 3
Key Findings	. 4
Employment Trends for Apple Health Care Clients and Non-Clients with Covered Dependents	. 6
Data Sources and Limitations	. 7
Aggregate Tables	. 9
Employment Status of Apple Health Care Clients and Non-Client Individuals with Dependents Who are Apple Health Clients: Calendar Year 2017	
<b>Table 1A.</b> Total Employed Apple Health Care Clients and Non-Client Individuals with         Dependents Who Are Apple Health Clients: Yearly Average per Quarter	10
<b>Table 1B.</b> Total Employed Apple Health Care Clients and Non-Client Individuals with         Dependents Who Are Apple Health Clients: Annual Profile	11
Table 2A.    Employed Apple Health Care Clients: Yearly Average per Quarter	12
Table 2B.    Employed Apple Health Care Clients: Annual Profile	13
<b>Table 3A.</b> Non-Client Individuals with Dependents Who Are Apple Health Clients: Yearly         Average per Quarter	14
Table 3B. Employed Non-Client Individuals with Dependents Who Are Apple Health Clients:         Annual Profile	15
By-Firm Tables	17
Employment Status of Apple Health Care Clients and Non-Client Individuals with Dependents Who Are Apple Health Clients by Firm: January and April 2018	
<b>Table 4.</b> Rank of Firms by Number of Employed Individuals Associated with Apple         Health Care Clients, High to Low	19
Aggregate Table. Washington State Roll-up	39
Supplemental Tables. Following Rank Order Presented in Table 4Page 40 to E	nd



#### Introduction

There have been longstanding national trends—predating the passage of the Affordable Care Act and implementation of Medicaid Expansion—toward an increasing number of employers faced with rising employee health care costs choosing to (a) drop health care benefits for their employees or (b) pass on to their employees a greater share of coverage costs. As a consequence, there have been trends towards more employees and their dependents applying for health care supported with public funds. In response to these trends, the 2006 State Legislature enacted Engrossed Substitute House Bill (ESHB) 3079. This legislation directed the Department of Social and Health Services (DSHS) and the Health Care Authority (HCA), in coordination with the Employment Security Department (ESD), to report annually on the employment of Medical Assistance clients.

This report provides both aggregate and employer-specific data related to clients covered by the Washington State Health Care Authority's Apple Health Care (AHC) program, and non-client individuals with dependents who have AHC coverage, as specified in the legislation (enacted as Chapter 264, Laws of 2006 and codified in RCW 74.09.053 and RCW 70.47.170). Governor Gregoire signed ESHB 3079, but vetoed the emergency clause included in the bill. The Governor's veto message urged caution when interpreting data provided in this report:

The employer information to be provided by the Health Care Authority (HCA) and the Department of Social and Health Services (DSHS) is not a requirement for enrollment or eligibility. Consequently, data contained in the reports will have been provided on a voluntary basis, and will be unverified. The two reports—an employer specific report and an aggregated report—will originate from separate sources. Therefore, they will not be comparable. The reports will also be based on a point-in-time data collection and will therefore not reflect changes in employment status. These data limitations must be considered when interpreting the reports.

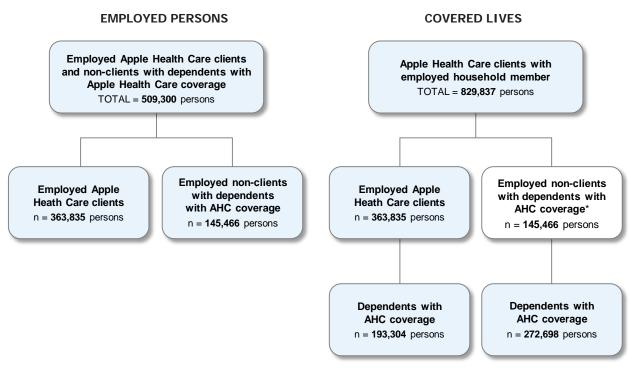
Please see the Data Sources and Limitations section on page 6 for a discussion of additional data limitations associated with this report.

ESHB 3079 directs the provision of two separate sets of information related to AHC clients and non-client individuals with dependents who are AHC clients:

- Aggregate data for calendar year (CY) 2018 by industry, firm size, and public/private ownership type. These data are based on ESD quarterly wage data.
- By-firm data for January and June 2019 for employers associated with 50 or more persons with AHC coverage. These data are derived from the DSHS Automated Client Eligibility System (ACES). Due to the required reporting deadline and data availability limitations, April 2019 data are reported in place of June 2019.

#### **Key Findings**

Figure 1. Overview of Counts of Employed Individuals with Apple Health Care (AHC) Coverage and Covered Dependents of Employed Non-Client Individuals – Average per quarter in CY 2018



\*Does not add to covered lives count.

- 1. In the average quarter in CY 2018, there were 1,837,077 persons with Apple Health Care coverage, excluding clients who received only family planning coverage.
- 2. In the average quarter in CY 2018, there were 363,835 persons with Apple Health Care coverage and ESD-reported earnings in the quarter (see Table 2A "All Firms"). This represents about 20 percent of all persons with Apple Health Care coverage in the average quarter in CY 2018.
- 3. The 363,835 employed Apple Health Care clients had 193,304 dependents with Apple Health Care coverage, for an average quarterly total of 557,139 covered lives (see Table 2B "All Firms"). This is 30 percent of all persons with Apple Health Care coverage in the average quarter in CY 2018.
- 4. We use the term "employed non-client individuals with dependents with Apple Health Care coverage" to refer to employed persons who do not have Apple Health Care coverage, but who have dependents with Apple Health Care coverage. In the average quarter in CY 2018, there were 145,466 employed non-client individuals with dependents with Apple Health

Care coverage (see Table 3A "All Firms"). There were 272,698 dependents with Apple Health Care coverage associated with these employed non-clients (see Table 3B "All Firms"). This represents 15 percent of all persons with Apple Health Care coverage in the average quarter in CY 2018.

- 5. Combining employed Apple Health Care clients and non-clients, there were 509,300 employed Apple Health Care clients or non-client individuals with dependents with Apple Health Care coverage in the average calendar quarter in CY 2018 (see Table 1A "All Firms").
- 6. In the average quarter in CY 2018, there were 829,837 Apple Health Care covered lives associated with the 509,300 employed Apple Health Care clients and non-client individuals with dependents with Apple Health Care coverage (Table 1B "All Firms"). This represents 45 percent of all persons with Apple Health Care coverage in the average quarter in CY 2018.
- 7. The 509,300 employed Apple Health Care clients and non-client individuals with dependents with Apple Health Care coverage in CY 2018 represented a similar number relative to the 522,503 employed clients and non-clients observed in CY 2017.
- 8. In CY 2018, about 63 percent of employed Apple Health Care clients and non-client individuals with dependents with Apple Health Care coverage worked for firms with more than 50 employees (see Table 1A "By Firm Size").
- 9. Employed non-client individuals with dependents with Apple Health Care coverage worked more hours than employed Apple Health Care medical clients. More than half (55 percent) of non-client individuals with dependents with Apple Health Care coverage worked full-time (more than 455 hours) in the quarter (Table 3A "All Firms"), compared to only 22 percent of employed Apple Health Care clients (Table 2A "All Firms").
- 10. There were about 9.5 million months of HCA medical coverage in CY 2018 associated with employed Apple Health Care clients and non-client individuals with dependents with Apple Health Care coverage. About 68 percent of the months were associated with employed Apple Health Care clients (6.5 million coverage months), and about 32 percent were associated with employed non-client individuals with dependents with Apple Health Care coverage (3.1 million coverage months).
- 11. Estimated HCA medical and DSHS mental health expenditures for the months of coverage associated with employed Apple Health Care clients and non-client individuals with dependents with Apple Health Care coverage were \$1.719 billion in CY 2018 (all funds). Of this total, approximately \$541 million were associated with employed Apple Health Care clients, and \$1.178 billion were associated with employed non-client individuals with dependents with Apple Health Care coverage.

- 12. Associated annual Apple Health Care coverage costs were greatest for persons employed in the following industries: Accommodation and Food Services (\$291 million); Retail Trade (\$281 million); and Health and Social Assistance (\$244 million).
- 13. Almost all (92.6 percent) of the annual Apple Health Care coverage costs were associated with private employers (\$1.592 billion), as opposed to public employers (\$127 million).
- 14. Detailed information for the largest employers of Apple Health Care clients and non-client individuals with dependents with Apple Health Care coverage can be found in the supplemental tables at the end of this report.

# Employment Trends for Apple Health Care Clients and Non-Clients with Covered Dependents

The table below provides an overview of the trend in the proportion of HCA medical clients associated with employment from 2005 to 2018, as identified using ESD quarterly earnings data. Some of the year-to-year variation in the table below is the result of slight changes in data processing methods over the reporting period. Since the Basic Health Plan (BHP) has been eliminated, BHP enrollees are excluded and the data only reflects HCA Medicaid trend information.

**Table 1. Employment and Coverage Trends for Apple Health Care Clients and Non-Clients with Covered Dependents** 

	Employed Clients and Non-Clients with Covered Dependents	Average Quarterly Covered Lives Associated with Employment	Average Quarterly Total Apple Health Care Enrollment	Percent of Total Apple Health Care Enrollment Associated with Employment
CY 2005	240,062	425,765	936,860	45%
CY 2006	243,114	427,448	908,870	47%
CY 2007	231,111	404,026	915,322	44%
CY 2008	256,489	440,925	975,218	45%
CY 2009	259,628	453,695	1,054,239	43%
CY 2011	307,202	504,926	1,165,487	43%
CY 2012	308,822	515,264	1,165,942	44%
CY 2013	301,389	484,328	1,166,612	42%
CY 2014	416,521	705,696	1,622,883	43%
CY 2015	489,391	818,539	1,806,243	45%
CY 2016	523,104	859,052	1,869,927	46%
CY 2017	522,503	853,062	1,878,129	45%
CY 2018	509,300	829,837	1,837,077	45%

#### **Data Sources and Limitations**

Aggregate data by industry, firm size, and public/private ownership type are based on ESD quarterly earnings data and monthly medical eligibility data for CY 2018. ESD earnings data do not include self-employment, federal government employment, or unreported earnings.

By-firm data are based on ACES employer name data linked to medical eligibility data for January and April 2019. ACES employer name information does not permit the identification of separately owned franchises operating under the same business name. The employer name information used in this report is self-reported, is not a required element of the application for public assistance and is not independently verified by staff. With the increased use of independent contractors, it is important to note that ACES data does not distinguish between employees and independent contractors who may self-identify as employees. Employer rankings are based on the average monthly number of employed persons associated with HCA medical clients in January and April 2019.

The creation of "households" for these analyses depends on assistance unit information in the ACES data system. From the perspective of creating household units from ACES data, limitations are likely to become more significant for measurement as more covered lives have medical eligibility determined outside of the ACES data system.

The tables report the number of employed Apple Health Care clients and non-clients with covered Dependents, and the associated "member months" by type of coverage. Coverage type was determined based on ProviderOne Recipient Aid Category (RAC) codes.

**The Family Medical / Pregnant Women coverage group** includes persons receiving TANF and related "classic" Medicaid medical coverage, as well as persons enrolled in Medicaid coverage for low-income pregnant women.

The Apple Health for Kids program provides medical coverage to children in families that do not meet Temporary Assistance for Needy Families (TANF) eligibility criteria but have household income below 200 percent of the Federal Poverty Guideline (FPL) through Medicaid funding, 300 percent of FPL through the Children's Health Insurance Program (CHIP) funding, and up to 300 percent of the FPL for non-citizen children through the Children's Health Program (CHP). This coverage group also includes a small number of children enrolled in Foster Care or Adoptions Support coverage.

**The New Adult coverage group** includes adults eligible for expanded Medicaid coverage under the Affordable Care Act.

*The Persons with Disabilities coverage group* includes persons enrolled in Medicaid Disabled or Blind coverage groups.

**The "Other" coverage group** includes a small number of persons receiving HCA medical coverage through programs for refugees and the elderly. Clients who received family planning coverage only were excluded from the analysis.

Employed non-client individuals with dependents with Apple Health Care coverage were counted if they were part of a household with at least one person who received Apple Health Care coverage. To be counted, the employed person had to be identified as the head of household, spouse, or unmarried co-parent of a child in common with the head of household.

Counts of employed clients or non-client individuals with dependents with Apple Health Care coverage were associated with a single "primary employer" in each month. The vast majority of employed clients or non-client individuals with dependents with Apple Health Care coverage had a single employer in the quarter. In cases where the person had more than one employer in the quarter, the primary employer was defined to be the employer from whom the person received the greatest earnings.

To create an unduplicated count of member months and expenditures associated with employed persons, in the cases where a dependent was associated with more than one employed person, we associated the dependent with the person who had the highest earnings. For both the aggregate and by-firm data tables, per-member per-month Apple Health Care expenditure estimates were based on per capita estimates for CY 2018. Per-member per-month mental health and substance use disorder service expenditure estimates were based on statewide average Behavioral Health Organization (BHO) capitation rates for CY 2018.

# **Aggregate Tables**

Employment Status of Apple Health Care Clients and Non-Client Individuals with Dependents Who Are Apple Health Clients

Calendar Year 2018

Table 1A. Total Employed Apple Health Care Clients and Non-Client Individuals with Dependents Who Are Apple Health Clients

CY 2018	Number of Employed Clients or Non-Clients with Dependents Who Are Apple Health Care Clients  Yearly Average per Quarter									ter
	Percent of Total Employed Clients/Persons					B	Y HOURS W	ORKED		
		YEARLY Average per Quarter						IN QUAR	TER	
		QUAR	TER				1	262	Over	Linkaar
	Q1	Q2	Q3	Q4	•	•	to 261	to 455	455	Unknowr
ALL FIRMS	498,523	514,864	520,894	502,920	509,300	100.0%	204,477	147,261	157,519	44
By Industry										
Agriculture (11)	24,013	32,027	33,874	25,400	28,829	5.7%	11,148	6,562	11,110	9
Mining (21)	191	218	222	193	206	0.0%	46	41	119	0
Utilities (22)	423	419	388	387	404	0.1%	105	76	223	0
Construction (23)	26,370	27,981	29,133	27,293	27,694	5.4%	9,622	7,707	10,364	2
Manufacturing (31-33)	29,742	30,532	32,111	31,358	30,936	6.1%	7,122	6,970	16,845	0
Wholesale Trade (42)	14,744	15,158	15,440	15,043	15,096	3.0%	3,854	3,250	7,985	8
Retail Trade (44)	77,091	76,025	77,155	78,614	77,221	15.2%	31,773	25,256	20,192	1
Transportation/Warehousing (48)	16,381	15,955	16,333	17,040	16,427	3.2%	6,104	4,312	6,008	3
Information (51)	4,768	4,870	4,945	4,820	4,851	1.0%	2,098	1,266	1,487	0
Finance and Insurance (52)	8,013	7,873	7,920	7,884	7,923	1.6%	1,699	2,289	3,934	2
Real Estate (53)	8,988	9,440	9,680	8,981	9,272	1.8%	3,047	2,289	3,935	2
Professional/Technical (54)	14,230	14,061	13,768	13,982	14,010	2.8%	5,161	3,665	5,183	3
Management (55)	520	462	479	471	483	0.1%	155	146	183	0
Administrative/Waste (56)	44,538	46,302	47,306	46,764	46,228	9.1%	22,859	11,681	11,686	1
Educational Services (61)	26,190	26,072	23,444	25,837	25,386	5.0%	13,779	7,803	3,801	3
Health Care, Soc. Assistance (62)	76,076	75,476	75,927	74,770	75,562	14.8%	23,069	23,487	29,005	2
Arts and Entertainment (71)	12,649	13,952	14,028	12,818	13,362	2.6%	7,050	3,372	2,941	0
Accommodation and Food (72)	84,414	87,834	87,398	82,176	85,456	16.8%	43,878	28,710	12,865	3
Other Services (81)	19,749	20,135	20,238	19,452	19,894	3.9%	8,879	6,247	4,764	5
Other Government (92)	9,432	10,072	11,104	9,637	10,061	2.0%	3,034	2,135	4,892	1
Unknown	1	0	1	0	1	0.0%	1	0	0	0
By Ownership Type										
Public	40,770	41,449	40,011	40,530	40,690	8.0%	16,320	11,716	12,652	2
Private	457,742	473,411	480,870	462,042	468,516	92.0%	188,132	135,522	144,821	42
Unknown	11	4	13	348	94	0.0%	25	22	47	0
By Firm Size										
1 to 50	185,928	191,683	196,152	188,245	190,502	37.4%	82,132	56,413	51,926	32
51 to 100	44,167	46,408	45,656	43,375	44,902	8.8%	16,306	12,325	16,269	2
101 to 1,000	159,630	165,499	167,705	159,933	163,192	32.0%	61,112	43,913	58,157	11
1,001 to 5,000	70,804	73,497	74,135	73,640	73,019	14.3%	30,852	21,023	21,144	0
Over 5,000	37,457	37,410	36,970	37,184	37,255	7.3%	13,944	13,434	9,877	0
Unknown	537	367	276	543	431	0.1%	132	153	146	0

Prepared by the Washington State Department of Social and Health Services, Research and Data Analysis Division

Table 1B. Total Employed Apple Health Care Clients and Non-Client Individuals with Dependents Who Are Apple Health Clients

	Number of Employed Clients or Non-Clients with Dependents						
Percent of To	tal Employed Cl	ients/Persons	Annual HCA Medical and DSHS Mental Health Costs for Associated HCA Coverage (Estimated)				
Avera	<b>YEARLY</b> ge per Quarter			s of HCA Covera th Employed Cl	0		
	•	•	Average Quarterly Covered Liv with Employed Cl		•	•	
ALL FIRMS	509,300	100.0%		829,837	9,546,376	\$1,719,019,038	
By Industry							
Agriculture (11)	28,829	5.7%		50,431	587,168	\$77,390,808	
Mining (21)	206	0.0%		426	4,831	\$612,386	
Utilities (22)	404	0.1%		813	9,124	\$1,282,512	
Construction (23)	27,694	5.4%		52,274	598,153	\$93,782,495	
Manufacturing (31-33)	30,936	6.1%		57,574	661,030	\$98,569,252	
Wholesale Trade (42)	15,096	3.0%		27,937	320,703	\$48,143,664	
Retail Trade (44)	77,221	15.2%		114,597	1,320,515	\$281,265,577	
Transportation/Warehousing (48)	16,427	3.2%		30,262	347,612	\$56,826,308	
Information (51)	4,851	1.0%		7,521	84,654	\$17,045,395	
Finance and Insurance (52)	7,923	1.6%		14,401	164,366	\$23,333,883	
Real Estate (53)	9,272	1.8%		16,122	185,394	\$30,661,061	
Professional/Technical (54)	14,010	2.8%		22,744	257,841	\$49,029,253	
Management (55)	483	0.1%		851	9,732	\$1,542,357	
Administrative/Waste (56)	46,228	9.1%		73,514	843,890	\$175,753,757	
Educational Services (61)	25,386	5.0%		42,457	489,702	\$81,164,982	
Health Care, Soc. Assistance (62)	75,562	14.8%		133,761	1,543,436	\$244,024,648	
Arts and Entertainment (71)	13,362	2.6%		18,859	216,294	\$46,849,458	
Accommodation and Food (72)	85,456	16.8%		116,224	1,338,196	\$291,334,980	
Other Services (81)	19,894	3.9%		30,945	356,047	\$68,968,469	
Other Government (92)	10,061	2.0%		18,127	207,685	\$31,436,437	
Unknown	1	0.0%		0	3	\$1,355	
By Ownership Type							
Public	40,690	8.0%		72,202	830,846	\$126,989,077	
Private	468,516	92.0%		757,466	8,713,589	\$1,591,757,675	
Unknown	94	0.0%		169	1,941	\$272,286	
By Firm Size							
1 to 50	190,502	37.4%		306,247	3,523,221	\$651,943,696	
51 to 100	44,902	8.8%		74,050	850,838	\$148,331,401	
101 to 1,000	163,192	32.0%		270,046	3,107,690	\$537,979,132	
1,001 to 5,000	73,019	14.3%		119,173	1,372,848	\$247,716,158	
Over 5,000	37,255	7.3%		59,497	682,111	\$131,555,019	
Unknown	431	0.1%		824	9,668	\$1,493,633	
		270			2,220	, ,,,,,,,,,,	

Prepared by the Washington State Department of Social and Health Services, Research and Data Analysis Division

**Table 2A. Employed Apple Health Care Clients** 

CY 2018	CY 2018 Number of Employed Apple Health Care Clients				nts	Yearl	y Average	per Quar	ter	
	Percent of Total Employed Clients						B	Y HOURS W	ORKED	
		1	YEARLY AV	erage per	Quarter		2.	IN QUAR		
		QUAR		0 1	·		1	262	Over	
	Q1	Q2	Q3	Q4	•	•	to 261	to 455	455	Unknow
ALL FIRMS	354,760	368,662	374,339	357,578	363,835	100.0%	176,468	109,103	78,237	28
By Industry										
Agriculture (11)	11,510	18,049	19,541	12,499	15,400	4.2%	7,838	3,622	3,937	4
Mining (21)	89	115	114	92	103	0.0%	38	28	37	0
Utilities (22)	216	224	205	204	212	0.1%	92	54	67	0
Construction (23)	16,304	17,742	18,831	17,114	17,498	4.8%	7,920	5,156	4,421	1
Manufacturing (31-33)	16,782	17,537	19,011	18,296	17,907	4.9%	6,095	4,797	7,015	0
Wholesale Trade (42)	8,618	8,971	9,290	8,878	8,939	2.5%	3,256	2,254	3,426	3
Retail Trade (44)	61,824	60,918	61,972	63,363	62,019	17.0%	28,781	20,884	12,354	1
Transportation/Warehousing (48)	11,373	11,001	11,355	11,961	11,423	3.1%	5,231	3,226	2,965	1
Information (51)	3,472	3,578	3,677	3,578	3,576	1.0%	1,875	954	748	0
Finance and Insurance (52)	4,438	4,354	4,412	4,300	4,376	1.2%	1,373	1,432	1,569	2
Real Estate (53)	5,947	6,311	6,509	5,836	6,151	1.7%	2,572	1,676	1,901	2
Professional/Technical (54)	10,066	9,962	9,708	9,823	9,890	2.7%	4,500	2,751	2,638	2
Management (55)	372	331	356	330	347	0.1%	140	116	91	0
Administrative/Waste (56)	34,935	36,435	37,384	36,857	36,403	10.0%	20,398	9,187	6,817	1
Educational Services (61)	17,383	17,333	15,397	16,927	16,760	4.6%	10,598	4,572	1,588	2
Health Care, Soc. Assistance (62)	51,509	50,739	50,981	49,811	50,760	14.0%	19,281	16,153	15,324	2
Arts and Entertainment (71)	9,655	10,867	10,982	9,850	10,339	2.8%	6,275	2,599	1,465	0
Accommodation and Food (72)	70,183	73,251	72,643	67,873	70,988	19.5%	39,991	23,444	7,550	3
Other Services (81)	14,750	15,029	15,004	14,433	14,804	4.1%	7,556	4,757	2,488	4
Other Government (92)	5,333	5,915	6,966	5,553	5,942	1.6%	2,658	1,443	1,840	1
Unknown	1	-	1	-	1	0.0%	1	0	0	0
By Ownership Type										
Public	24,913	25,600	24,885	24,749	25,037	6.9%	12,868	7,103	5,065	2
Private	329,838	343,060	349,444	332,582	338,731	93.1%	163,577	101,984	73,144	26
Unknown	9	2	10	247	67	0.0%	23	16	28	0
By Firm Size										
1 to 50	135,494	141,117	145,020	137,005	139,659	38.4%	70,439	42,401	26,799	22
51 to 100	30,428	32,436	31,966	29,796	31,157	8.6%	14,158	9,186	7,812	1
101 to 1,000	110,714	115,453	117,196	110,300	113,416	31.2%	52,963	32,208	28,239	6
1,001 to 5,000	50,059	51,909	52,516	52,759	51,811	14.2%	26,474	15,089	10,249	0
Over 5,000	27,647	27,465	27,427	27,316	27,464	7.5%	12,320	10,098	5,047	0
Unknown	418	282	214	402	329	0.1%	116	122	92	0

**Table 2B. Employed Apple Health Care Clients** 

CY 2018	umber of Employed Apple Health Care Clients		Ar	ınual Profi	le	
	Percent of Total Em	ployed Clients	Annual HCA Medical and DSHS Mental Health Costs for Associated HCA Coverage (Estimated)			
A	<b>YEARLY</b> verage per Quarter		Annual Months of with I		nge Associated ients/Persons	
	•	•	Average Quarterly Covered Lives with Emplo		•	•
ALL FIRMS	363,835	100.0%		557,139	6,470,976	\$541,297,735
By Industry						
Agriculture (11)	15,400	4.2%		39,990	469,040	\$36,453,133
Mining (21)	103	0.0%		346	3,959	\$309,746
Utilities (22)	212	0.1%		637	7,186	\$569,901
Construction (23)	17,498	4.8%		37,826	436,695	\$33,137,554
Manufacturing (31-33)	17,907	4.9%		43,543	504,531	\$40,908,368
Wholesale Trade (42)	8,939	2.5%		20,952	242,822	\$19,563,758
Retail Trade (44)	62,019	17.0%		67,224	782,728	\$68,561,293
Transportation/Warehousing (4	11,423	3.1%		21,592	250,219	\$19,668,389
Information (51)	3,576	1.0%		4,638	52,804	\$4,381,601
Finance and Insurance (52)	4,376	1.2%		11,302	130,351	\$11,368,254
Real Estate (53)	6,151	1.7%		11,507	133,671	\$11,253,535
Professional/Technical (54)	9,890	2.7%		14,869	170,640	\$14,705,667
Management (55)	347	0.1%		595	6,890	\$565,491
Administrative/Waste (56)	36,403	10.0%		44,296	514,016	\$42,318,419
Educational Services (61)	16,760	4.6%		29,965	348,157	\$29,104,807
Health Care, Soc. Assistance (62	) 50,760	14.0%		98,731	1,148,731	\$97,523,557
Arts and Entertainment (71)	10,339	2.8%		10,980	127,062	\$11,230,638
Accommodation and Food (72)	70,988	19.5%		64,626	753,003	\$66,264,697
Other Services (81)	14,804	4.1%		19,800	230,111	\$20,522,832
Other Government (92)	5,942	1.6%		13,719	158,360	\$12,886,096
Unknown	1	0.0%		-	-	\$0
By Ownership Type						
Public	25,037	6.9%		53,964	625,232	\$51,653,502
Private	338,731	93.1%		503,052	5,844,316	\$489,543,253
Unknown	67	0.0%		123	1,428	\$100,980
By Firm Size						
1 to 50	139,659	38.4%		200,429	2,329,356	\$198,012,579
51 to 100	31,157	8.6%		50,773	589,362	\$48,808,342
101 to 1,000	113,416	31.2%		186,349	2,164,074	\$178,317,651
1,001 to 5,000	51,811	14.2%		80,407	934,427	\$77,863,198
Over 5,000	27,464	7.5%		38,583	446,721	\$37,772,857
Unknown	329	0.1%		598	7,036	\$523,108

Table 3A. Non-Client Individuals with Dependents Who Are Apple Health Clients

CY 2018	Number of Employed Non-Clients with Dependents Who Are Apple Health Care Clients Yearly Average per Qu								per Quar	ter
		Percen	BY HOURS WORKED							
	YEARLY Average per Quarter							IN QUAR		
		QUAR	TER				1	262	Over	
	Q1	Q2	Q3	Q4	•	•	to 261	to 455	455	Unknowr
ALL FIRMS	143,763	146,202	146,555	145,342	145,466	100.0%	28,010	38,158	79,282	16
By Industry										
Agriculture (11)	12,503	13,978	14,333	12,901	13,429	9.2%	3,310	2,940	7,174	6
Mining (21)	102	103	108	101	104	0.1%	8	13	83	0
Utilities (22)	207	195	183	183	192	0.1%	13	23	157	0
Construction (23)	10,066	10,239	10,302	10,179	10,197	7.0%	1,701	2,551	5,944	1
Manufacturing (31-33)	12,960	12,995	13,100	13,062	13,029	9.0%	1,027	2,173	9,830	0
Wholesale Trade (42)	6,126	6,187	6,150	6,165	6,157	4.2%	598	996	4,559	5
Retail Trade (44)	15,267	15,107	15,183	15,251	15,202	10.5%	2,992	4,372	7,838	0
Transportation/Warehousing (48)	5,008	4,954	4,978	5,079	5,005	3.4%	874	1,086	3,043	2
Information (51)	1,296	1,292	1,268	1,242	1,275	0.9%	223	312	739	0
Finance and Insurance (52)	3,575	3,519	3,508	3,584	3,547	2.4%	326	856	2,364	0
Real Estate (53)	3,041	3,129	3,171	3,145	3,122	2.1%	475	613	2,034	0
Professional/Technical (54)	4,164	4,099	4,060	4,159	4,121	2.8%	661	914	2,545	0
Management (55)	148	131	123	141	136	0.1%	14	30	92	0
Administrative/Waste (56)	9,603	9,867	9,922	9,907	9,825	6.8%	2,461	2,494	4,870	0
Educational Services (61)	8,807	8,739	8,047	8,910	8,626	5.9%	3,181	3,232	2,213	1
Health Care, Soc. Assistance (62)	24,567	24,737	24,946	24,959	24,802	17.1%	3,787	7,334	13,681	0
Arts and Entertainment (71)	2,994	3,085	3,046	2,968	3,023	2.1%	775	772	1,476	0
Accommodation and Food (72)	14,231	14,583	14,755	14,303	14,468	9.9%	3,887	5,267	5,315	0
Other Services (81)	4,999	5,106	5,234	5,019	5,090	3.5%	1,323	1,490	2,276	1
Other Government (92)	4,099	4,157	4,138	4,084	4,120	2.8%	376	692	3,052	0
Unknown	-	-	-	-	-	0.0%	0	0	0	0
By Ownership Type										
Public	15,857	15,849	15,126	15,781	15,653	10.8%	3,453	4,614	7,587	1
Private	127,904	130,351	131,426	129,460	129,785	89.2%	24,555	33,538	71,677	16
Unknown	2	2	3	101	27	0.0%	2	7	19	0
By Firm Size										
1 to 50	50,434	50,566	51,132	51,240	50,843	35.0%	11,693	14,013	25,127	10
51 to 100	13,739	13,972	13,690	13,579	13,745	9.4%	2,148	3,139	8,457	1
101 to 1,000	48,916	50,046	50,509	49,633	49,776	34.2%	8,149	11,705	29,918	5
1,001 to 5,000	20,745	21,588	21,619	20,881	21,208	14.6%	4,379	5,934	10,896	0
Over 5,000	9,810	9,945	9,543	9,868	9,792	6.7%	1,625	3,336	4,831	0
Unknown	119	85	62	141	102	0.1%	16	32	54	0

Table 3B. Non-Client Individuals with Dependents Who Are Apple Health Clients

1.0 .0 .0 .0 .0 .0 .0 .0 .0 .0 .0 .0 .0 .	7 2018 Number of Employed Non-Clients with Dependents		Annual Pi	ofile		
Percent of Total I	Employed Non-O	Client Persons	Annual HCA Medical and DSHS Mental Health Costs for Associated HCA Coverage (Estimated)			
Averaş	<b>YEARLY</b> ge per Quarter		Annual Months of HCA Cov with Employe	erage Associated d Clients/Persons		
	▼	•	Average Quarterly Covered Lives Associated with Employed Non-Client Person		▼	
ALL FIRMS	145,466	100.0%	272,69	3,075,400	\$1,177,721,303	
By Industry						
Agriculture (11)	13,429	9.2%	10,44	118,128	\$40,937,675	
Mining (21)	104	0.1%	8	872	\$302,641	
Utilities (22)	192	0.1%	17	6 1,938	\$712,611	
Construction (23)	10,197	7.0%	14,44	7 161,458	\$60,644,941	
Manufacturing (31-33)	13,029	9.0%	14,00	156,499	\$57,660,884	
Wholesale Trade (42)	6,157	4.2%	6,98	77,881	\$28,579,906	
Retail Trade (44)	15,202	10.5%	47,33	3 537,787	\$212,704,283	
Transportation/Warehousing (48)	5,005	3.4%	8,67	0 97,393	\$37,157,919	
Information (51)	1,275	0.9%	2,88	2 31,850	\$12,663,794	
Finance and Insurance (52)	3,547	2.4%	3,09	9 34,015	\$11,965,629	
Real Estate (53)	3,122	2.1%	4,6	5 51,723	\$19,407,527	
Professional/Technical (54)	4,121	2.8%	7,87	5 87,201	\$34,323,586	
Management (55)	136	0.1%	25	6 2,842	\$976,866	
Administrative/Waste (56)	9,825	6.8%	29,2°	8 329,874	\$133,435,338	
Educational Services (61)	8,626	5.9%	12,49	3 141,545	\$52,060,175	
Health Care, Soc. Assistance (62)	24,802	17.1%	35,02	9 394,705	\$146,501,092	
Arts and Entertainment (71)	3,023	2.1%	7,87	9 89,232	\$35,618,820	
Accommodation and Food (72)	14,468	9.9%	51,59	8 585,193	\$225,070,283	
Other Services (81)	5,090	3.5%	11,14	5 125,936	\$48,445,638	
Other Government (92)	4,120	2.8%	4,40	8 49,325	\$18,550,340	
Unknown	-	0.0%		0 3	\$1,355	
By Ownership Type						
Public	15,653	10.8%	18,23	8 205,614	\$75,335,575	
Private	129,785	89.2%	254,4	4 2,869,273	\$1,102,214,422	
Unknown	27	0.0%		6 513	\$171,306	
By Firm Size						
1 to 50	50,843	35.0%	105,8	9 1,193,865	\$453,931,116	
51 to 100	13,745	9.4%	23,27	7 261,476	\$99,523,059	
101 to 1,000	49,776	34.2%	83,69	943,616	\$359,661,481	
1,001 to 5,000	21,208	14.6%	38,76		\$169,852,960	
Over 5,000	9,792	6.7%	20,9	4 235,390	\$93,782,162	
Unknown	102	0.1%	22	2,632	\$970,525	

### By Firm Tables

Employment Status of Apple Health Care Clients and Non-Client Individuals with Dependents Who Are Apple Health Clients by Firm

January and April 2019

Table 4. Rank of Firms by Number of Employed Individuals Associated with Apple Health Care Coverage, High to Low

Rank	Employer	Worksheet Name
1	WAL-MART STORES INC	walmart
2	MCDONALDS CORPORATION	mcdonalds
3	CERBERUS CAPITAL MANAGEMENT*	cerberus
4	THE KROGER CO	kroger
5	YUM! BRANDS INC	yumbrands
6	UBER INC	uber
7	GOODWILL INDUSTRIES INTERNATIONAL	goodwill
8	AMAZON	amazon
9	EXPRESS PERSONNEL	expresspers
10	DOLLAR TREE STORES INC	dollartree
11	THE HOME DEPOT	homedepot
12	JACK IN THE BOX	jackinbox
13	PUBLIC PARTNERSHIPS LLC	publicpartner
14	3G CAPITAL	3gcap
15	STARBUCKS CORPORATION	starbucks
16	RESCARE HOMECARE	rescare
17	SUBWAY RESTAURANTS	subway
18	TARGET CORPORATION	target
19	ZIRKLE FRUIT COMPANY	zirkle
20	PROVIDENCE HEALTH & SERVICES	providencehlth
21	ROARK CAPITAL GROUP	roarkcap
22	DSHS	dshs
23	YMCA	ymca
24	MULTICARE HEALTH SYSTEM	multicarehealth
25	TRUEBLUE INC	trueblue
26	ROSS STORES INC	rossdress
27	LOWE'S COMPANIES INC	lowes
28	COSTCO WHOLESALE CORPORATION	costco
29	STEMILT GROWERS INC	stemiltgrw
29	UNITED PARCEL SERVICE INC	ups
31	DINE BRANDS GLOBAL INC	dinebrands
32	US POSTAL SERVICE	
33	UNIVERSITY OF WASHINGTON	usps uw
33 34	MACY'S INC	
3 <del>4</del> 35	THE WENDYS COMPANY	macys
	WALGREENS BOOTS ALLIANCE	wendys
36		walgreenboots
37	ALLEGIS GROUP	allegis
38	CORPORATION FOR NATIONAL AND COMMUNITY SERVICE	corpnatlsvc
39	CATHOLIC COMMUNITY SERVICES	cathcommserv
40	ABM INDUSTRIES INCORPORATED	abm
41	HILTON WORLDWIDE	hiltonworldwide
42	TJX COMPANIES INC	tjx
43	BERKSHIRE HATHAWAY	berkhath
44	WASHINGTON STATE UNIVERSITY	wsu
45	FEDEX CORPORATION	fedex
46	WINCO FOODS INC	wincofoods
47	JC PENNEY COMPANY INC	jcpenney
48	RED ROBIN	redrobin
1 1 C -		

<sup>\*</sup>Includes Safeway and Albertson's.

Table 4. Rank of Firms by Number of Employed Individuals Associated with Apple Health Care Coverage, High to Low

		W 1 1 4 N
Rank	Employer	Worksheet Name
49	SEA MAR COMMUNITY HEALTH CENTERS	seamar
50	DARDEN RESTAURANTS INC	dardenrest
51	WASHINGTON FRUIT & PRODUCE	wafruit
52	DOMINO'S PIZZA INC	dominospizza
53	LABOR WORKS	laborworks
54	BORTON & SONS INC	bortonsons
55	SEARS HOLDINGS CORPORATION	sears
56	MTY FOOD GROUP INC	mtyfood
57	BROETJE ORCHARDS	broetje
58	DENNY'S CORPORATION	dennys
59	CHI FRANCISCAN HEALTH	chifranciscan
60	TYSON FOODS INC	tyson
61	RITE AID	riteaid
62	REGIS CORPORATION	regis
63	BEST WESTERN INTERNATIONAL INC	bestwestern
63	CHOICE HOTELS INTERNATIONAL	choicehtl
65	EMBASSY MANAGEMENT LLC	embassymgmt
66	LYFT	lyft
67	PAPA MURPHY'S INTERNATIONAL INC	papamurphys
68	CIRCLE PEAK CAPITAL	circlepeak
69	7-ELEVEN INC	7eleven
70	KINDERCARE EDUCATION	kindercare
71	O'REILLY AUTO PARTS	oreilly
72	CONAGRA BRANDS	conagra
73	CHESTERFIELD SERVICES	chesterfield
74	BOEING	boeing
75	WYNDHAM WORLDWIDE CORPORATION	wyndham
76	CHEVRON CORPORATION	chevron
77	PUYALLUP TRIBE OF INDIANS	puyalluptrb
78	SPOKANE SCHOOL DISTRICT	spokaneschl
79	INTERCONTINENTAL HOTELS GROUP	ihg
79	SEATTLE SCHOOL DISTRICT	seattleschl
81	NORDSTROM INC	nordstrom
82	COMPASS GROUP PLC	compassgrp
83	U.S. BANCORP	usbank
84	TERRA STAFFING GROUP	terrastaff
85	GEBBERS FARMS	gebbers
86	TACOMA SCHOOL DISTRICT	tacomaschl
87	CHELAN FRUIT COOPERATIVE	chelanfruit
88	MARRIOTT INTERNATIONAL INC	marriott
89	KING COUNTY	kingco
90	VIRGINIA MASON	<u> </u>
90 91	SAVERS INC	virginiamason
91 92	KOREAN WOMEN'S ASSOCIATION	savers kwa
92 93	MUCKLESHOOT INDIAN TRIBE	
		mucklesheettribe
94	PASCO SCHOOL DISTRICT	pascoschl
95 06	KOHL'S	kohls
96	SECURITAS AB	securitas

Table 4. Rank of Firms by Number of Employed Individuals Associated with Apple Health Care Coverage, High to Low

Rank	Employer	Worksheet Name
97	ADDUS HEALTHCARE INC	addushealth
97	COMCAST	comcast
99	US ARMY	usarmy
100	GROCERY OUTLET INC	groceryoutlet
100	MCDOUGALL & SONS INC	mcdougallsons
101	SWEDISH HEALTH SERVICES	swedishhealth
102	TULALIP TRIBES	tulaliptrb
103	KALISPEL TRIBE OF INDIANS	kalispeltrb
104	YAKIMA VALLEY FARM WORKERS CLINIC	yvfwc
104	LITTLE CAESARS PIZZA	littlecaesars
107	EVANS FRUIT COMPANY	evansfruit
107	YAKIMA SCHOOL DISTRICT	yakimaschl
109	CITY OF SEATTLE	cityseattle
110	RED LION HOTELS CORPORATION	redlionhotels
111	GREAT CLIPS INC	greatclips
111	KADLEC REGIONAL MEDICAL CENTER	kadlec
113	JAB HOLDING COMPANY	jab
114	KELLY SERVICES INC	kellyserv
115	THE GAP INCORPORATED	gap
116	WASHINGTON BEEF LLC	wabeef
117	SALVATION ARMY	salvationarmy
118	GILBERT ORCHARDS	gilberorch
119	BEST BUY CO INC	bestbuy
120	BARRETT BUSINESS SERVICES	barretbus
121	PANDA EXPRESS	pandaex
122	DAVITA INC	davita
123	BIG LOTS INC	biglots
124	CONDUENT INC	conduent
125	MANPOWER GROUP	manpower
126	ALASKA AIR GROUP	alaskaair
127	BURLINGTON	burlington
128	PEACE HEALTH	peacehealth
129	YAKAMA NATION	yakamanation
130	WELLS FARGO & CO	wellsfargo
131	COMMAND CENTER INC	commandctr
132	EVERGREEN SCHOOL DISTRICT	evergreenschl
133	KAISER PERMANENTE	kaiserperm
134	GOLDEN GATE CAPITAL	goldengatecap
135	BENEFICIAL IN-HOME CARE	beneficialinhome
136	CRUNCH PAK	crunchpak
137	MICHAELS STORES	michaelsstores
138	PAPA JOHNS	papajohns
139	SERVICEMASTER	servicemaster
140	DAVENPORT HOTEL	davenporthot
141	AMBITIONS INC	ambitions
142	EDUCATIONAL SERVICES	educsvcs
142	LOGIC STAFFING	logicstaff
144	MOD PIZZA	modpizza

Table 4. Rank of Firms by Number of Employed Individuals Associated with Apple Health Care Coverage, High to Low

	relage, high to Low	
Rank	Employer	Worksheet Name
145	SHOPKO	shopko
146	DOOR DASH	doordash
147	PRESTIGE CARE	prestigecare
148	AMICABLE HEALTHCARE	amicablehealth
149	RANDSTAD HOLDING	randstad
150	STAFF MARK	staffmark
151	BP PLC	bp
151	STATE FARM INSURANCE	statefarmins
153	YOKE'S FRESH MARKETS	yokes
154	FIRST CHOICE IN-HOME	firstchoiceinhm
155	KENNEWICK SCHOOL DISTRICT	kennewickschl
156	THE FLAT TOP RANCH	flattopranch
157	BLUE BIRD INC	bluebird
158	SKY CHEFS	skychefs
159	BOYS & GIRLS CLUB	boysgirlsclub
160	MONSON FRUIT COMPANY	monsonfruit
160	STAFF PRO	staffpro
162	KENT SCHOOL DISTRICT	kentschl
163	JO-ANN STORES	joannstores
163	WASHINGTON POTATO	wapotato
163	WYCKOFF FARMS INC	wyckofffarms
166	BANK OF AMERICA	bankofam
166	SPOKANE TRIBE OF INDIAN	spokanetribe
168	VISITING ANGELS	visitingangels
169	YELLOW CAB	yellowcab
170	SODEXO INC	sodexho
171	YWCA	ywca
172	AUTO ZONE	autozone
172	PETCO	petco
173	SQUAXIN ISLAND INDIAN TRIBE	squaxintrb
175	NORTHWEST CENTER INDUSTRIES	northwestctrind
175	INSPIRE DEVELOPMENT CENTER	
		inspiredev
177	BETHEL SCHOOL DISTRICT	bethelschl
177	PETSMART	petsmart
179	ZIP'S DRIVE IN	zips
180	SMART TALENT	smarttalent
180	VANCOUVER SCHOOL DISTRICT	vancouverschl
182	OFFICE DEPOT	officedepot
183	ULTA BEAUTY	ultabeauty
184	BROOKDALE SENIOR LIVING	brookdalesrlvng
185	ALORICA	alorica
186	CHIPOTLE MEXICAN GRILL	chipotlemexgrill
186	WHOLE FOODS	wholefoods
188	MATSON FRUIT COMPANY	matsonfruit
189	CIRCLE K	circlek
189	LIFE CARE CENTERS OF AMERICA	lifecarectr
191	CHEHALIS TRIBE	chehalistrb
191	FLYNN RESTAURANT GROUP	flynnrestgrp

Table 4. Rank of Firms by Number of Employed Individuals Associated with Apple Health Care Coverage, High to Low

Rank	Employer	Worksheet Name
191	HYATT HOTELS CORPORATION	hyatt
194	CKE RESTAURANTS INC	ckerest
	FEDERAL WAY SCHOOL DISTRICT	
194		federalwayschl
196	ACE HARDWARE CORPORATION	acehard
196	CONFLUENCE HEALTH	confluencehlth
198	CENTERPLATE	centerplate
199	MOTEL 6	motel6
200	JPMORGAN CHASE & CO	jpmorganchase
201	COMMUNITY HEALTH CARE	commhlthcare
202	CLARK COLLEGE	clarkcol
202	SENIOR LIFE RESOURCES	srliferes
204	ALLAN BROTHERS	allanbros
204	ROYAL DUTCH SHELL PLC	shell
204	SUNNYSIDE SCHOOL DISTRICT	sunnysideschl
207	RENTON SCHOOL DISTRICT	rentonschl
208	ELWOOD STAFFING	elmwoodstaff
209	LES SCHWAB	lesschwab
209	THE SEATTLE TIMES COMPANY	seattletimes
211	JR SIMPLOT COMPANY	jrsimplot
211	NATIONAL GUARD	natlguard
211	ROBERT HALF INTERNATIONAL	roberthalf
211	WA STATE	wastate
215	DOUGLAS FRUIT	douglasfruit
215	EBAY SALES	ebay
217	ARAMARK	aramark
218	REGAL CINEMAS	regalcinemas
219	TRADER JOES	traderjoes
220	EASTERN WASHINGTON UNIVERSITY	ewu
221	HIGHLINE SCHOOL DISTRICT	highlineschl
222	GREAT WOLF LODGE	greatwolf
223	MILLIONAIR CLUB CHARITY	millionairclub
224	THE CONFED TRIBES OF THE COLVILLE RESERVATION	colvilletribe
225	TRIDENT SEAFOODS	tridentseafoods
226	HARBOR FREIGHT TOOLS	harborfreight
226	ROUNDTABLE PIZZA	roundtable
228	JIFFY LUBE	jiffylube
229	ST VINCENT DE PAUL	stvincentdepaul
230	NISQUALLY INDIAN TRIBE	nisquallytrb
231	FOSTER FARMS	fosterfarms
232	ADVANTAGE SALES	advtgsales
232	IVARS	ivars
234	ROSAUERS SUPERMARKETS	rosauers
234	SWISSPORT USA INC	swissport
236	COLUMBIA FRUIT PACKERS INC	columbiafruit
237	DELTA AIRLINES	deltaair
237	FIRSTGROUP PLC	firstgrp
239	PAYLESS SHOE SOURCE	paylessshoe
239	THE SUQUAMISH TRIBE	suquamishtrb

Table 4. Rank of Firms by Number of Employed Individuals Associated with Apple Health Care Coverage, High to Low

Rank	Employer	Worksheet Name
241	SERVICE ALTERNATIVES	servicealternatives
242	AUVIL FRUIT COMPANY	auvilfruit
242	BARTELL DRUGS	bartelldrug
242	CHIAWANA ORCHARDS	chiawanaorch
245	LUMMI NATION	lummination
246	APOLLO GLOBAL MANAGEMENT	apolloglobal
247	GENE JUAREZ SALONS	genejuarez
248	STADELMAN FRUIT	stadelmanfruit
249	T MOBILE	tmobile
249	VOLUNTEERS OF AMERICA	volunteersam
251	QUINAULT INDIAN NATION	quinaultindnat
252	CONGDON PACKING COMPANY LLC	congdonpack
252	EMERITUS CORP	emerituscorp
252	PIONEER HUMAN SERVICES	pioneerhumanserv
252	VANCOUVER CLINIC	vancouverclin
256	ASTRIA SUNNYSIDE HOSPITAL	astriasunnyside
256	THE HOLLAND INC	holland
258	KEY BANK	keybank
258	SUNRISE SERVICES	sunriseserv
260	BARNES & NOBLE	barnesnob
261	GAMESTOP	gamestop
262	CLOVER PARK SCHOOL DISTRICT	cloverparkschl
263	MOSES LAKE SCHOOL DISTRICT	moseslakeschl
263	WAREHOUSE DEMO	warehousedemo
263	WESTERN WASHINGTON UNIVERSITY	wwu
266	CEC ENTERTAINMENT	cec
266	STAR PROTECTION AGENCY	starprot
268	ANTHONYS HOME PORT	anthonyshome
268	AZTECA MEXICAN RESTAURANT	azteca
268	BIG 5 SPORTING GOODS	big5sport
268	HABITAT FOR HUMANITY CENTRAL VALLEY SCHOOL DISTRICT	habitathuman
272		ctrvalleyschl victoriassecret
272	VICTORIA'S SECRET AUBURN SCHOOL DISTRICT	auburnschl
274 274	EDMONDS COMMUNITY COLLEGE	edmondscc
274 274	MANOR CARE	
274	RICHLAND SCHOOL DISTRICT	manorcare richlandschl
274	LABORMAX STAFFING	labormax
278	STAPLES INC	staples
280	HIGHLINE COMMUNITY COLLEGE	highlinecc
280	OTHELLO SCHOOL DISTRICT	othelloschl
280	US DEPT OF DEFENSE	usdeptdef
283	APPLE KING	appleking
283	VALLEY FRUIT	valleyfruit
285	MCGEE AIR SERVICES	mcgeeair
286	COMPASS ONE LLC	compassone
286	EVERGREEN STATE COLLEGE	evergrnstatecol
288	CENTRALIA COLLEGE	centraliacol
		•

Table 4. Rank of Firms by Number of Employed Individuals Associated with Apple Health Care Coverage, High to Low

Davida	F	Western News
Rank	Employer SCHOOL DISTRICT	Worksheet Name
288	EDMONDS SCHOOL DISTRICT	edmondsschl
288	FRANKLIN PIERCE SCHOOL DISTRICT	franklinpierceschl
288	HEALTHPOINT	healthpoint
288	LA FITNESS	lafitness
293	FIRST AND GOAL	firstgoal
293	WENATCHEE SCHOOL DISTRICT	wenatcheeschl
293	WESLEY HOMES DES MOINES	wesleyhomes
296	ADECCO	adecco
296	AUTOGRILL SPA	autogrill
296	FULL LIFE CARE	fulllifecare
299	CPC INTERNATIONAL	cpcinter
299	H & R BLOCK	hrblock
299	KIDS COUNTRY	kidscountry
299	ROCKWOOD CLINIC	rockwoodclin
303	REMEDY	remedy
304	AVALON HEALTH CARE	avalonhealth
304	BATH AND BODY WORKS	bathbodyworks
306	AMERICAN DIRECTIONS GROUP	amdirgrp
306	CUSTOM APPLE PACKERS INC	customapple
306	VOLT INFORMATION SCIENCES INC	volt
309	BAKER PRODUCE INC	bakerproduce
310	ALLIANCE BUILDING	alliancebldg
310	HOP JACKS	hopjacks
310	MERRILL GARDENS	merrillgardens
310	NORTHWEST RESTAURANTS	nwrestaurant
314	AT&T	att
314	TEREX CORPORATION	terex
316	PUYALLUP SCHOOL DISTRICT	puyallupschl
317	THE CHEESECAKE FACTORY	cheesecakefact
318	CENTRAL WASHINGTON UNIVERSITY	cwu
318	OLYMPIC FRUIT	olympicfruit
318	SECURITY INDUSTRY SPECIALISTS INC	securityindspcl
321	SALLY'S BEAUTY SUPPLY	sallysbeauty
322	AVAMERE	avamere
322	PIERCE COLLEGE	piercecol
322	SPORT CLIPS	sportclips
325	SUNRISE STAFFING	sunrisestaff
326	ROY FARMS	royfarms
327	NATIONAL FOOD CORP	nationalfood
327	TAYLOR SHELLFISH	taylorshell
329	BELLINGHAM SCHOOL DISTRICT	bellinghamschl
329	FOREVER 21	forever21
329	LOWER COLUMBIA COLLEGE	lcc
332	DEL MONTE	delmonte
333	BOB'S BURGERS AND BREWS	bobsburgbrew
333	FIRST CHOICE	firstchoice
333	NORTH THURSTON SCHOOL DISTRICT	nothurstonschl
333	ROCHE FRUIT	rochefruit
333	NOOHE I NOH	rochenuit

Table 4. Rank of Firms by Number of Employed Individuals Associated with Apple Health Care Coverage, High to Low

	relage, high to Low	
Rank	Employer	Worksheet Name
337	TRAVIS PATTERN	travispatt
338	IMPERIAL FORCES	imperialforces
338	LIFE WORKS	lifeworks
338	THE CLEANING AUTHORITY	cleanauth
338	TOPPENISH SCHOOL DISTRICT	toppenishschl
338	TOYS 'R' US	toysrus
338	TWIN CITY FOODS INC	twincityfoods
338	U-HAUL	uhaul
345	BUZZ INN STEAKHOUSE	buzzinn
345	YAKIMA COUNTY	yakimaco
347	ENVIRONMENT CONTROL	envcontrol
347	HOME INSTEAD SENIOR CARE	homeinstead
347	TREE TOP	treetop
350	AGRIMACS	agrimacs
350	AIM AEROSPACE	aimaerospace
350	BI-MART	bimart
350	GREEN RIVER COMMUNITY COLLEGE	greenrivcc
350	SELECT STAFFING	selectstaff
350	VERIZON WIRELESS	verizon
356	TRAVIS INDUSTRIES	travisind
357	FIESTA FOODS	fiestafoods
357	PIERCE COUNTY	piercecty
357	TACOMA COMMUNITY COLLEGE	tacomacc
360	AG MANAGEMENT	agmgmt
360	BED BATH & BEYOND	bedbath
360	BELLEVUE COLLEGE	bellevuecol
360	HUNTWOOD INDUSTRIES	huntwoodind
360	LONGVIEW SCHOOL DISTRICT	longviewschl
360	PEPSI	pepsi
360	VALLEY MEDICAL CENTER	valleymedctr
367	BELLEVUE SCHOOL DISTRICT	bellevueschl
367	EMPLOYBRIDGE	employbridge
367	LEADPOINT BUSINESS SERVICES	leadpointbus
370	COLUMBIA REACH PACK	columbiareach
370	EVERGREENHEALTH	evergreenhealth
370	PHILLIPS 66	phillips66
370	SKAGIT VALLEY HOSPITAL	skagitvalleyhosp
374	GATE GOURMET INC	gategourmet
374	KELLERMEYER BERGENSONS SERVICES	kellermeyerberg
374	SPOKESMAN REVIEW	spokesmanrev
374	TRADESMEN INTERNATIONAL	tradesmen
378	ALLIED UNIVERSAL	allieduniv
378	CENTRAL WASHINGTON HOSPITAL	ctrwahosp
378	GREAT AMERICAN GAMING CORP	greatamgaming
381	BANNER BANK	bannerbank
381	FARMER'S INSURANCE	farmersins
381	MENZIES AVIATION	menziesaviation
384	EVERETT SCHOOL DISTRICT	everettschl
JU4	LVENETT GOLIOGE DIGTNIOT	GVCICUSUII

Table 4. Rank of Firms by Number of Employed Individuals Associated with Apple Health Care Coverage, High to Low

Donk	Employer	Werkshoot Name
Rank 384	Employer MAZATLAN RESTAURANT	Worksheet Name mazatlanrest
	BLUE STAR GROWERS	
386 386	OLYMPIC MEDICAL CENTER	bluestar
		olympicmedctr
386	THE ESSENTIAL BAKING CO	essentialbake columbiaorch
389	COLUMBIA ORCHARDS	
389	HOBBY LOBBY	hobbylobby
389	LABCORP HARBORVIEW MEDICAL CENTER	labcorp
392 393	24 HOUR FITNESS	harborviewmed 24hrfit
	UNIVERSAL PROTECTION SERVICES	=
393 395	OLSEN BROTHERS RANCHES INC	univprotserv olsenbros
395 395	SACRED HEART MEDICAL CENTER	sacredheartmed
393	AJP ENTERPRISES	
	OBERTO SAUSAGE CO	ajpent
397 397	THE POLYCLINIC	oberto
	BASTYR UNIVERSITY	polyclin
400	OCTAPHARMA AG	bastyruniv
400 400	POSTMATES	octapharma
400	PRIDE PACKING	postmates pridepack
	US SECURITY HOLDINGS	
400 405	FAMILY HEALTH CENTER	ussecholdings famhlthctr
405 405	OLD COUNTRY BUFFET	
405 405	OLYMPIC COLLEGE	oldcountrybuf
405 405	REI	olympiccol rei
409	EAN HOLDINGS LLC	-
409	WAPATO SCHOOL DISTRICT	eanholdings wapatoschl
411	INSTACART	instacart
411	PINNACLE	pinnacle
411	QUINCY SCHOOL DISTRICT	quincyschl
411	SAAR'S	saars
415	ELMVIEW	elmview
415	FAMOUS DAVES	famousdaves
415	NATIONAL FROZEN FOODS	nationalfrozenfood
415	NORTHSHORE SCHOOL DISTRICT	northshoreschl
415	T.E.A.M.	team
415	WINDERMERE REAL ESTATE	windermere
421	BRIGHTON ENTERPRISES	brightonent
421	CABELAS	cabelas
421	GROW OP FARMS	growupfarms
421	MOLLY MAIDS	mollymaids
421	NORTHWEST STAFFING	nwstaff
426	FULL STEAM STAFFING	fullsteamstaff
426	OLYMPIA SCHOOL DISTRICT	olympiaschl
426	PLANNED PARENTHOOD	plannedparent
426	STARPLEX	starplex
426	US NAVY	usnavy
426	WALLA WALLA SCHOOL DISTRICT	wallawallaschl
426	WASTE MANAGEMENT	wastemanage

Table 4. Rank of Firms by Number of Employed Individuals Associated with Apple Health Care Coverage, High to Low

	relage, high to Low	
Rank	Employer	Worksheet Name
433	CUSTOM ORCHARDS	customorch
433	KINDRED HEALTHCARE	kindredhlth
433	NORTHERN FRUIT	nofruit
433	PASCO PROCESSING	pascoproc
433	VALLEY ROZ	valleyroz
433	WEST VALLEY SCHOOL DISTRICT	wvalleyschl
439	QUINAULT BEACH RESORT AND CASINO	quinaultbeachres
440	ALTERNATIVE NURSING SERVICES	altnurs
440	TAYLOR FARMS	taylorfarms
442	FIVE GUYS	fiveguys
442	GOLDEN CORRAL	goldencorral
442	IKEA	ikea
442	LUTHERAN COMMUNITY SERVICES	luthercommserv
442	MAKAH TRIBAL COUNCIL	makahtrb
442	NEIGHBORCARE HEALTH	neighborcare
442	SCHWARTZ BROTHERS	schwartzbros
449	GRANDVIEW SCHOOL DISTRICT	grandviewschl
450	OUTBACK STEAKHOUSE	outbacksteak
450	TACO DEL MAR	tacodelmar
452	BIOLIFE PLASMA SERVICES	biolife
452	CITY OF SPOKANE	cityspokane
452	EASTERDAY FARMS	easterdayfarms
452	KELSO SCHOOL DISTRICT	kelsoschl
452	MEAD SCHOOL DISTRICT	meadschl
457	ASAP BUSINESS SOLUTIONS	asapbussol
457	DEPT OF CORRECTIONS	deptcorr
457	SKAGIT VALLEY COLLEGE	skagitvalleycol
460	ADAMS TRI-CITIES	adamstri
460	ALPHA SUPPORTED LIVING	alphasupliv
460	BLACK ANGUS	blackangus
460	FASTENAL	fastenal
460	GUARDIAN ANGEL HOMES	guardianangel
460	SAKUMA BROTHERS FARMS	sakumabros
466	PACIFIC SEAFOOD	pacseafod
467	LEGACY FRUIT PACKERS	legacyfruit
467	LIBERTY MUTUAL	libertymut
467	SBM SITE SERVICES	sbmsitesvc
467	SPORTSMANS WAREHOUSE	sportsmansware
467	TOUCHMARK RETIREMENT COMMUNITIES	touchmarkret
472	CDM CAREGIVING SERVICES	cdmcaregivserv
472	MAXIM HEALTH CARE	maximhealth
472	MONEYTREE	moneytree
472	PARTY CITY	partycity
476	BIG FOOT JAVA	bigfootjava
476	CRISTA MINISTRIES	cristamin
476 476	EASTSIDE FOR HIRE	eastsidehire
476 476	EPIC	epic
476 476	GYMBOREE	gymboree
710	O I MIDOINEL	gymboree

Table 4. Rank of Firms by Number of Employed Individuals Associated with Apple Health Care Coverage, High to Low

Rank	Employer	Worksheet Name
476	LINCARE	lincare
476	NIKE	nike
476	RGIS INVENTORY	rgisinv
476	SHERWIN WILLIAMS	sherwinwilliams
485	CHENEY SCHOOL DISTRICT	cheneyschl
485	MARTHA & MARY REHAB	marthmaryrehab
485	MCMENAMINS	mcmenamins
485	UMPQUA BANK	umpquabank
489	ATLAS STAFFING	atlasstaff
489	BATTLE GROUND SCHOOL DISTRICT	battlegroundschl
489	HERTZ	hertz
489	SWIFT TRANSPORTATION	swifttrans
493	G2 SECURE	g2secure
493	PROLIANCE SURGEONS	proliancesurg
495	ARC OF SPOKANE	arcspokane
495	COMFORT KEEPERS	comfortkeep
495	NAPA AUTO PARTS	napaauto
498	ANOTHER OPTION	anotheropt
498	GREEN ACRE FARMS INC	greenacres
498	RENT A CENTER	rentacenter
498	SKOOKUM EDUCATIONAL	skookumeduc
498	SNOQUALMIE CASINO	snoqualmiecasino
503	DAL GLOBAL SERVICES	dalblobal
503	MOUNT VERNON SCHOOL DISTRICT	mtvernonschl
503	SIERRA PACIFIC	sierrapac
506	CINTAS	cintas
506	FOR NORTHWEST LLC	fornw
506	MILGARD MANUFACTURING	milgard
506	WAHLUKE SCHOOL DISTRICT	wahlukeschl
510	MAD ANTHONY'S INC	madanthonys
510	MV TRANSPORTATION	mvtransp
510	SMITH GARDENS	smithgard
513	COLUMBIA DISTRIBUTING	columbiadistr
513	JERSEY MIKES	jerseymikes
513	LYNDEN DOOR INC	lyndendoor
513	PITNEY BOWES	pitneybowes
513	SELECT FAMILY OF STAFFING COMPANIES	selectfamstaff
513	TOTAL CARE	totalcare
513	VARSITY CONTRACTORS	varsitycontr
520	AEGIS LIVING	aegis
520	CHARTER COMMUNICATIONS	chartercomm
520	COLUMBIA HOSPITALITY	columbiahospitality
520	WASHINGTON BULB	wabulb
524	EAST VALLEY SCHOOL DISTRICT	eastvalleyschl
524	MARATHON PETROLEUM	marathonpetrol
526	G4S SECURE SOLUTIONS	g4s
526	LAKELAND VILLAGE	lakelandvil
526	PRICE COLD STORAGE	pricecoldstor

Table 4. Rank of Firms by Number of Employed Individuals Associated with Apple Health Care Coverage, High to Low

	erage, riigh to Low	
Rank	Employer	Worksheet Name
526	SANMAR CORPORATION	sanmar
530	A-1 PERFORMANCE	a1perf
530	AMERICAN EAGLE	ameagle
530	COUNTRY MERCANTILE	countrymerc
530	FAMILY HOME CARE	familyhomecare
530	GRAYS HARBOR COLLEGE	graysharbcol
530	PREMERA BLUE CROSS	premerablue
536	DEJA VU	dejavu
536	FROSTY PACKING	frostypack
536	ILANI CASINO	ilani
536	PLANET FITNESS	planetfit
536	SEATTLE CENTRAL COLLEGE	seattlectrcoll
541	ACCOUNT CONTROL TECHNOLOGY INC	acctcontrol
541	BECU	becu
541	FROSTY RIDGE ORCHARDS	frostridgeorch
541	OVERLAKE HOSPITAL	overlakehosp
541	SHELTON SCHOOL DISTRICT	sheltonschl
541	SOUTH KITSAP SCHOOL DISTRICT	sokitsapschl
547	ABERDEEN SCHOOL DISTRICT	aberdeenschl
547	CHARTWELL STAFFING SOLUTIONS	chartwellstaff
547	EXOTIC METALS FORMING	exoticmetals
547	KLINE GALLAND	klinegal
547	OVERSTOCK.COM	overstock
547	STRAND ORCHARDS	strandorch
547	TRIOS HEALTH	trioshlth
554	FPI MANAGEMENT	fpimgmt
554	LIFE INC	lifeinc
554	MANKE LUMBER	mankelumber
554	NOOKSACK INDIAN TRIBE	nooksacktrb
554	WASTE CONNECTIONS	wasteconn
559	APPLE HOUSE	applehouse
559	APPLE VALLEY DENTAL	applevlydental
559	FIRST AMERICAN	firstam
559	HERITAGE UNIVERSITY	heritageuniv
559	LYNEER STAFFING	lyneerstaff
559	NEIGHBORHOOD HOUSE	neighborhouse
559	NORTH STAR RESTAURANTS INC	northstarrest
559	ONTRAC	ontrac
559	PF CHANGS	pfchangs
559	UNIVERSAL LANGUAGE	univlang
559	WESTSIDE PIZZA	westsidepizza
570	DELIVERY FORCE CORP	deliveryforce
570	GOMEZ NORTHWEST	gomeznw
570	UNDERWOOD FRUIT	underwoodfruit
573	KELLER WILLIAMS REALTY	kellerwilliams
573	METRO PCS	metropcs
573	PIERCE COUNTY SECURITY	piercecosecurity
576	ALL STAR STAFFING	allstarstaff
310	ALLOTALOTALINO	นแงเลเงเลแ

Table 4. Rank of Firms by Number of Employed Individuals Associated with Apple Health Care Coverage, High to Low

Rank	Employer	Worksheet Name
576	AMTECH LLC	amtech
576	BRIGHT HORIZONS	brighthor
576	JAN-PRO CLEANING SYSTEMS	janpro
576	PROSSER SCHOOL DISTRICT	prosserschl
576	QUALFON	qualfon
582	CHILDREN'S HOME SOCIETY	childrenshome
582	KERSHAW FRUIT & COLD STORAGE	kershawfruit
582	LEARNING CARE GROUP INC	learningcare
582	SPOKANE PRODUCE	spokaneprod
582	THE BARBERS	barbers
587	CASCADE CONNECTIONS	cascadeconn
587 587	HIGHLAND FRUIT	highlandfruit
587	PAGLIACCI PIZZA	pagliaccipiz
587 587	SKILLS INC	skillsinc
591	COLUMBIA BANK	columbiabank
591	DRAPER VALLEY FARMS	drapervalley
591	MACAU CASINO	macaucas
591	MARY KAY COSMETICS	marykay
591	PESHASTIN HI-UP	
591	ROCKWOOD RETIREMENT COMMUNITIES	peshastinhiup rockwoodret
591 591	WEST CORPORATION	
591 591		westcorp
	YAKIMA NEIGHBORHOOD HEALTH	yakimaneighhlth chickfila
599 599	CHICK-FIL-A DOUBLE DIAMOND	dbldiamond
599 599	GENESIS HEALTHCARE	
599 599	LANE BRYANT	genesishlth
599 599	LIVING CARE RETIREMENT COMMUNITY	lanebryant livcareretire
599 599	MEMORIAL HOSPITAL	
599 599	RMSI	memorialhosp
599 599	SERVPRO	rmsi
		servpro
599 608	THE RAM AARON'S	ram
		aarons
608	ACOSTA SALES & MARKETING DOLLAR STORE	acosta
608 608	UPPER SKAGIT INDIAN TRIBE	dollarstore
	COMPASS HEALTH	upperskagittrb
612		compasshith
612	CRANE & CRANE	cranecrane
612	MANSON GROWERS COOPERATIVE	mansongrow
612	ROYAL RIDGE FRUIT	royalridgefruit
612	THE CHILDREN'S PLACE	childrensplace
612	YAKIMA FRUIT AND COLD STORAGE	yakimafruit
618	HCSG WEST LLC	hcsgwest
618	JACKSONS FOOD STORES	jacksonfood
618	OPPORTUNITY COUNCIL	opportunitycouncil
618	PEDIATRIC ASSOCIATES	pediatricassoc
618	SKILS'KIN	skilskin
618	WORK-FORCE SOLUTIONS INC	workforcesol
624	DESERT SUN TANNING	desertsun

Table 4. Rank of Firms by Number of Employed Individuals Associated with Apple Health Care Coverage, High to Low

Donk	Employer	Worksheet Name
Rank 624	Employer SHIELDS BAG & PRINTING	
	TAPANI INC	sheildsbag
624 624	TAQUERIA EL RINCONSITO	tapani
624	UNION GOSPEL MISSION	tagelrinconsito
	BONAVENTURE	uniongospelmission bonaventure
629 629		
629	CTS LANGUAGE LINK	ctslang dunkin
	DUNKIN' BRANDS KITSAP MENTAL HEALTH	
629	LA MEXICANA	kitsapmh
629	PUERTO VALLARTA	lamexicana
629 629	SENSKE	puertovall senske
629	SHILO INNS	shiloinn
		valicofffruit
629	VALICOFF FRUIT	
629	WASHINGTON STATE MIGRANT COUNCIL ADVANCE SERVICES INC	wsmc
639		advancesvs wisintl
639	WIS INTERNATIONAL	*********
641	CONFEDERATED TRIBES	confederatedtribes
641	MAR JON LABOR LLC	marjonlabor
641	MAR-JON	marjon
641	NORTHWEST HOSPITAL	nwhosp
641	REMAX VALLEY RESIDENTIAL SERVICES	remax
641 641	WILLOW DRIVE NURSERY	valleyressvc willowdrnurs
648	CASCADE DAFO INC CENTRAL KITSAP SCHOOL DISTRICT	cascadedafo
648 648	DICK'S SPORTING GOODS	ctrkitsapschl
648	HOLLANDER INVESTMENTS	dickssport hollanderinv
648	LA PETITE ACADEMY	lapetiteacad
648	OCEAN BEAUTY SEAFOODS	oceanbeauty
648	PIER 1 IMPORTS	pier1imp
648	QUIZNO'S SUB	quiznos
648	SEATTLE CHILDREN'S HOSPITAL	seattlechildhosp
648	SHORELINE SCHOOL DISTRICT	shorelineschl
648	SKAGIT HORTICULTURE	skagithort
648	SKAMANIA LODGE	skamanialodge
648	WESTPORT SHIPYARD	westportship
661	AMERICAN MEDICAL RESPONSE INC	amr
661	CODY STAFFING	codystaff
661	DURHAM SCHOOL SERVICES	durhamschlsvcs
661	HANNAH MOTORS	hannahmotors
661	HUMANIX	humanix
661	K-L MANUFACTURING CO INC	klmanufact
661	MANAGEMENT SERVICES	mgmtsvc
661	REPUBLIC PARKING	republicpark
661	SELAH SCHOOL DISTRICT	selahschl
661	SUNRISE SENIOR LIVING	sunrisesrliving
661	TRIUMPH TREATMENT	triumphtx
661	WENATCHEE VALLEY COLLEGE	senatchevalcol
501		Jonaton lo valour

Table 4. Rank of Firms by Number of Employed Individuals Associated with Apple Health Care Coverage, High to Low

Rank	Employer	Worksheet Name
673	ALKI BAKERY	alkibakery
673	AMERICAN WORKFORCE GROUP	amworkforce
673	CASH AMERICA	cashamer
673	RIVERSIDE CASINO	riversidecasino
673	SPOKANE COUNTY	spokanecty
673	STANDARD PARKING	standardpark
679	12 TRIBES CASINO	12tribes
679	EVERETT COMMUNITY COLLEGE	everettcommcol
679	OASIS FARMS INC	oasisfarms
679	OLYMPIC MANAGEMENT COMPANY	olympicmgmt
679	SNOHOMISH COUNTY	snohomishcty
684	CARLISLE INTERCONNECT TECHNOLOGIES	carlisleint
684	CARTER'S	carters
684	FANEUIL	faneuil
684	ORANGE CAB	orangecab
684	PORT GAMBLE S'KLALLAM	portgamblesklall
684	RADIO SHACK	radioshack
684	SWINOMISH CASINO	swinomishcas
684	TUMWATER SCHOOL DISTRICT	tumwaterschl
692	COCA COLA	cocacola
692	COLUMBIA BASIN HEALTH	columbiabashlth
692	INNOVATIVE SERVICES	innovsvcs
692	LIBC	libc
692	METROPOLITAN MARKET	metromarket
692	SUMNER SCHOOL DISTRICT	sumnerschl
698	ALLSTATE INSURANCE	allstateins
698	ANDERSON HAY & GRAIN CO	andersonhay
698	C & D ZODIAC INC	cdzodiac
698	CHILDREN'S HOSPITAL	childrenshosp
698	EMPLOYER'S OVERLOAD	employersover
698	ISLAND HOSPITAL	islandhosp
698	PERSONNEL SOURCE	personnelsource
698	PUBLIC STORAGE	publicstorage
698	QUINCY FOODS	quincyfoods
698	WEE CARE DAY CARE	weecare
708	BLACKBEAR DINER	blackbear
708	CASCADE CHRISTIAN	cascadechrist
708	CASINO CARIBBEAN	casinocarib
708	DCYF	dcyf
708	DEPT OF TRANSPORTATION	depttrans
708	MAID BRIGADE	maidbrigade
708	MMP ORCHARDS	mmporch
708	PIEPEL PREMIUM FRUIT	piepelfruit
708	TRIPLE B CORPORATION	tripleb
708	TRUGREEN LAWN CARE	trugreen
708	TSA	tsa
719	ECOVA	ecova
719	JOHN L SCOTT	johnlscott

Table 4. Rank of Firms by Number of Employed Individuals Associated with Apple Health Care Coverage, High to Low

Rank	Employer	Worksheet Name
719	KYLE MATHISON ORCHARDS	kylemathisonorch
719	LAKE WASHINGTON SCHOOL DISTRICT	lakewaschl
719	RIGHT AT HOME	rightathome
719	TRANS OCEAN PRODUCTS	transocean
725	CROSSMARK	crossmark
725	HERITAGE BANK	heritagebank
725	KITSAP TENANT SUPPORT	kitsaptensup
725	NORTH SEATTLE COMMUNITY COLLEGE	noseattlecc
725	TAYLOR ORCHARDS LLC	taylororchards
730	CASCADE LIVING GROUP	cascadeliving
730	CHARLIES PRODUCE	charliesprod
730	CHURCH AND DWIGHT	churchdwight
730	FEAST FOODS LLC	feastfoods
730	HOLLAND AMERICA LINE	hollandamline
730	SUNRISE DENTAL	sunrisedental
736	7 CEDARS CASINO	7cedarscas
736	DISH NETWORK	dishnetwork
736	FERNDALE SCHOOL DISTRICT	ferndaleschl
739	EAGLE BEVERAGE	eaglebev
739	IMPERIAL PARKING	imperialpark
739	LIFE FORCE SERVICES	lifeforcesvcs
739	PACIFIC MARITIME	pacmaritime
739	PAML	paml
739	RESERS FINE FOODS	resers
739	SKAGIT GARDENS	skagitgard
739	STERLING INTERNATIONAL	sterlingintl
747	ARTHUR J DENHOED INC	denhoed
747	CAR TOYS	cartoys
747	ISS FACILITY SERVICES	issfacility
750	CASCADE GASKET	cascadegasket
750	CATHOLIC HEALTH INITIATIVES	cathhlthini
750	DOVEX FRUIT COMPANY	dovexfruit
750	SENECA FOODS	seneca
750	VAN WELL NURSERY	vanwellnurs
750	WASHOUGAL SCHOOL DISTRICT	washougalschl
750	YELM SCHOOL DISTRICT	yelmschl
757	ALLIED BARTON SECURITY	alliedbarton
757	JANICKI INDUSTRIES	janickiind
757	MOLINA HEALTHCARE	molinahlth
757	PROVAIL	provail
757	SCAFCO CORPORATION	scafco
757	SUNOPTA	sunopta
763	COLUMBIA BASIN COLLEGE	columbiabasincol
763	CONCERNED CITIZENS	concernedcit
763	LOURDES HEALTH NETWORK	lourdeshlthnet
763	LOWER ELWHA KLALLAM TRIBE	lowelwhaklallam
763	ODDFELLOWS	oddfellows
763	OXFORD SUITES	oxfordsuites

Table 4. Rank of Firms by Number of Employed Individuals Associated with Apple Health Care Coverage, High to Low

	Employer	Weyleshoot News
Rank	Employer  ADAMS COUNTY	Worksheet Name
769 760	ADAMS COUNTY	addamsco
769 760	CARDINAL GLASS	cardglass
769	MERCER CANYON	mercercanyon
769	SEATTLE CHILDREN'S	seattlechild
769	VEOLIA TRANSPORTATION	veoliatransp
769	WHATCOM COUNTY	whatcomco
775	BJ'S BINGO	bjsbingo
775	BRIGHT NOW DENTAL	brightnowdent
775	CHS INC	chsinc
775	DOUGLAS AG SERVICES	douglasag
775	GESA CREDIT UNION	gesacu
775	LIFELINE CONNECTIONS	lifelineconn
775	SILVER DOLLAR CASINO	silverdollarcas
775	SUMMIT DRYWALL INC	summitdrywall
775	VA HOSPITAL	vahosp
775	WASHINGTON TRUST BANK	watrustbank
775	WILLOW SPRINGS	willowsprings
775	YAKIMA VALLEY SCHOOL DISTRICT	yakimavlyschl
787	BOISE CASCADE	boisecasc
787	COLUMBIA COLSTOR	columbiacolstor
787	ELDORADO STONE LLC	eldoradostone
787	GONZAGA UNIVERSITY	gonzagau
787	PRO BUILD	probuild
787	TEXAS ROADHOUSE	texasroadhouse
793	FARWEST TAXI	farwesttaxi
793	GOLD'S GYM	goldsgym
793	KOKUA	kokua
793	LAKE STEVENS SCHOOL DISTRICT	lakesteventsschl
793	MASON GENERAL HOSPITAL	masongenhosp
793	ORION INDUSTRIES	orionind
793	SKAGIT REGIONAL HEALTH	skagitreghlth
793	WAFERTECH	wafertech
793	WASHINGTON FEDERAL	wafed
802	BATES TECHNICAL COLLEGE	batestech
802	FANCY NAILS	fancynails
802	GREAT FLOORS	greatfloors
802	GRUBHUB	grubhub
802	ICTS INTERNATIONAL	ictsintl
802	NUMERICA CREDIT UNION	numerica
802	RADER FARMS	raderfarms
802	VALLEY MANUFACTURED HOUSING	valleymanuf
810	EMERALD CARE	emeraldcare
810	INLAND IMAGING	inlandimg
810	PUGET SOUND NAVAL SHIPYARD	pugetsoundnaval
810	US DEPT OF AGRICULTURE	usdeptagri
814	BROADWAY CAB	broadwaycab
814	CAMAS SCHOOL DISRICT	camasschl
814	CASCADE WINDOWS	cascasewind
J.,	5. (55. (22 H) (18 6 H) 6	240040011114

Table 4. Rank of Firms by Number of Employed Individuals Associated with Apple Health Care Coverage, High to Low

Rank	Employer	Worksheet Name
814	HOPELINK	hopelink
814	MC CAIN FOODS	mccainfoods
814	SOUND FAMILY MEDICINE	soundfammed
814	SUPERMEX	supermex
814	WORLDWIDE FLIGHT SERVICES	worldwideflight
822	COLUMBIA VALLEY FRUIT	columbiavlyfruit
822	COWICHE GROWERS	cowichegrow
822	PRO SPORTS CLUB	prosportsclub
822	PUGET SOUND SECURITY	pugetsoundsec
822	REAL TIME STAFFING	realtimestaff
822	REGENCY	regency
822	RESTAURANTS UNLIMITED	restaurunlmtd
822	SPRINT	sprint
822	TOMATO STREET	tomatost
822	US HEALTHWORKS	ushealthworks
822	WENATCHEE VALLEY MEDICAL CENTER	wenatcheevalmedctr
833	ADVENTURER LP	adventurer
833	APPLUS+ TECHNOLOGIES	
833	PIONEER CABLE	applustech
833	SAMARITAN HOSPITAL	pioneercable
833	TRI-CITIES RESIDENTIAL SERVICES	samaritanhosp tricitiesres
838	ABHS SPECIALTY SERVICES	abhs
838	CAMBRIDGE MANAGEMENT	
838	CAREER PATH SERVICES	cambridgemgmt
838	CHELAN COUNTY	careerpathsvcs
838	CITY OF YAKIMA	chelancty
838	COAST REAL ESTATE	cityyakima coastrealest
838	COAST REAL ESTATE COAST SEAFOODS	coastseafoods
838	HUMANE SOCIETY	humanesoc
838	JOHN I HAAS INC	
838	KENNEWICK GENERAL HOSPITAL	johnihaas
838	POSTAL EXPRESS	kennewickhosp postalex
838	THE ROCK	rock
838	US DEPT OF VETERANS AFFAIRS	usdeptva
851	FRANZ BAKERY	franzbak
851	YAKIMA VALLEY ORCHARDS	yakimavalorch
853	CASHMERE VALLEY BANK	cashmerevlybank
853	FRONTIER BEHAVIORAL HEALTH	fontierbehavhlth
853	GARDEN VILLAGE	gardenvillage
853	HIGHGATE SENIOR LIVING	highgatesenliv
853	RURAL RESOURCES	ruralres
853	UNITED NATURAL FOODS	unitednatfoods
859	COLUMBIA SPORTSWEAR	
859	EOCF	colubiasportsw eocf
859	PRESTIGE	
859	SEATTLE GOURMET FOODS	prestige
859 859	SEATTLE GOORMET FOODS SEDRO WOOLLEY SCHOOL DISTRICT	seattlegourmet
859	SYNERGY HOME CARE	sedrowoolleyschl
009	STINENGT HOWE CARE	synergy

Table 4. Rank of Firms by Number of Employed Individuals Associated with Apple Health Care Coverage, High to Low

Donk	- Complexes	Warkahaat Nama
Rank	Employer	Worksheet Name
859	THAI BAMBOO	thaibamboo
859	WENATCHEE VALLEY CLINIC	wenatcheevalclin
859	WORLD VISION	worldvision
859	YAKAMA FOREST PRODUCTS	yakamaforest
869	BETHLEHEM CONSTRUCTION	bethlehemconst
869	COLUMBIA BASIN HOSPITAL	columbiabasinhosp
869	EMPLOYMENT SECURITY DEPT	esd
869	HOUSING HOPE	houshope
869	SUN PACIFIC ENERGY	sunpacificenerg
869	TOTAL EMPLOYMENT	totalemp
875	AMERICAN LEGION	amlegion
875	ATKINSON STAFFING	atkinsonstaff
875	CBHA	cbha
875	HOGUE RANCHES INC	hogueranch
875	RIGHT AT SCHOOL	rightatschool
875	STAFFORD HEALTHCARE	staffordhealth
875	TACOMA RESCUE MISSION	tacomarescmis
875	WAVE BROADBAND	wavebroadband
875	YORK BUILDING SERVICES	yorkbldgsvc
884	FIRST BAPTIST CHURCH	firstbaptist
884	JELD-WEN	jeldwen
884	KIDS N US	, kidsnus
884	MID-VALLEY HOSPITAL	midvlyhosp
884	SAMARITAN HEALTHCARE	samaritanhealth
884	US CELLULAR	uscellular
890	BENEFICIAL	beneficial
890	C & O NURSERY	conurs
890	EDWARD JONES	edwardjones
890	IDEAL OPTION	idealopt
890	REGENCY AT THE PARK	regatpark
890	SCHWEITZER ENGINEERING LABORATORIES	schweitzereng
890	WALT'S WHOLESALE MEATS	waltswholemeats
897	ACP	acp
897	FARWEST STEEL	farweststeel
897	RALPHS GREENHOUSE	ralphsgreenh
897	THE MAIDS	maids
901	AMADA SENIOR CARE	amada
901	KITSAP CREDIT UNION	kitsapcu
901	LIBERTY DAIRY	libertydairy
901	MAVERICK	maverick
901	SCI	sci
901	SOUTH BEND PRODUCTS	southbendprod
901	ZIP TRIP	ziptrip
908	CHEWELAH CASINO	chewelahcas
908	FRESENIUS MEDICAL CARE	freseniusmed
908	PARTNERS IN CAREERS	partnerscareer
908	RAILEX	railex
908	YUSEN LOGISTICS	yusenlog
300	I OOLIN LOOKI I I CO	yusernog

Table 4. Rank of Firms by Number of Employed Individuals Associated with Apple Health Care Coverage, High to Low

Rank	Employer	Worksheet Name
913	EQUITY RESIDENTIAL	equityresdntl
913	GENIE MANUFACTURING	geniemanuf
915	LINEAGE LOGISTICS	lineagelog
915	WEYERHAEUSER COMPANY LIMITED	weyerhauser
917	AMERISTAR MEATS INC	ameristarmeats
917	COMMUNITY ACTION	communityaction
917	MAKSU INC	maksu
917	NORTH FRANKLIN SCHOOL	nofranklinschl
917	US AIR FORCE	usairforce
922	COUNTRY MORNING FARMS	countrymornfarm
922	D & L FOUNDRY	dlfoundry
922	MILL BAY CASINO	millbaycas
922	ROTSCHY INC	rotschy
926	CAMERON NURSERY	cameronnurs
926	JB HUNT	jbhunt
926	OCEAN GOLD	oceangold
929	BLUE CASCADE ORCHARDS	bluecascadeorch
929	FRONTIER CONSTRUCTION	frontierconst
929	MAGIC METALS	magicmetals
932	ENGIE NORTH AMERICA	engie
932	PORT OF SEATTLE	portseattle
934	BUILDERS FIRST SOURCE	buildersfirst
934	GOLDEN GATE AMERICA	goldengateam
934	SELCO	selco
937	COYOTE RIDGE CORRECTION	coyoteridgecor
938	PRECISION COUNTER TOPS	preccountertop
939	FLYING FOOD GROUP	flyingfood
939	HOPE HUMAN SERVICES	hopehumsvc
939	NORCO	norco
939	QUALITY FLOORS	qualityfloors
939	SAFE TRANSPORTATION	safetransport
944	VPI QUALITY WINDOWS	vpiqualwindows
945	MOSES LAKE COMMUNITY	moseslakecomm
945	PARR LUMBER	parrlumber
947	PRAIRIE ELECTRIC	prairieelec
948	FOX RENT A CAR	foxrentacar

#### **0. WASHINGTON STATE ROLL-UP**

### Clients and non-clients with dependents with Apple Health Care coverage, by type of coverage

Associated Apple Health Care clients and estimated medical and mental health expenditures PREPARED BY: DSHS Research and Data Analysis Division, September 2019

### Employed Apple Health Care (AHC) clients and their AHC-covered dependents

	January 2019	April 2019
Number of Employed Clients	242,215	235,555
Number Employed 0-91 Days with Firm	12,537	13,403
Number Employed 92-365 Days with Firm	57,300	51,151
Number Employed 366+ Days with Firm	172,378	171,001
Associated Apple Health Care Clients	468,493	456,288
Family Medical/Pregnant Women	51,381	49,363
Children's Medical and SCHIP	214,927	209,909
New Adult	191,204	186,144
Persons with Disabilities	9,370	9,224
Other Coverage	1,611	1,648
Monthly Medical and MH Expenditures - All Funds	\$157,052,030	\$152,831,027
General Fund-Federal	\$119,848,269	\$116,637,418
General Fund-State and Other Sources	\$37,203,761	\$36,193,609

### Non-client individuals with dependents with Apple Health Care coverage

	January 2019	April 2019
Number of Employed Non-Clients	155,269	154,358
Number Employed 0-91 Days with Firm	1,845	2,183
Number Employed 92-365 Days with Firm	11,206	10,006
Number Employed 366+ Days with Firm	142,218	142,169
Associated Apple Health Care Clients	276,647	275,655
Family Medical/Pregnant Women	3,750	3,555
Children's Medical and SCHIP	265,726	265,200
New Adult	6,049	5,787
Persons with Disabilities	726	708
Other Coverage	396	405
Monthly Medical and MH Expenditures - All Funds	\$53,194,389	\$52,909,215
General Fund-Federal	\$28,790,773	\$28,504,978
General Fund-State and Other Sources	\$24,403,617	\$24,404,236

# TOTAL

TOTAL		
	January 2019	April 2019
Number of Employed Clients/Non-Clients	397,484	389,913
Number Employed 0-91 Days with Firm	14,382	15,586
Number Employed 92-365 Days with Firm	68,506	61,157
Number Employed 366+ Days with Firm	314,596	313,170
Associated Apple Health Care Clients	745,140	731,943
Family Medical/Pregnant Women	55,131	52,918
Children's Medical and SCHIP	480,653	475,109
New Adult	197,253	191,931
Persons with Disabilities	10,096	9,932
Other Coverage	2,007	2,053
Monthly Medical and MH Expenditures - All Funds	\$210,246,419	\$205,740,242
General Fund-Federal	\$148,639,041	\$145,142,396
General Fund-State and Other Sources	\$61,607,378	\$60,597,845

#### 1. WAL-MART STORES INC

### Clients and non-clients with dependents with Apple Health Care coverage, by type of coverage

Associated Apple Health Care clients and estimated medical and mental health expenditures PREPARED BY: DSHS Research and Data Analysis Division, September 2019

# Employed Apple Health Care (AHC) clients and their AHC-covered dependents

	January 2019	April 2019
Number of Employed Clients	2,868	2,689
Number Employed 0-91 Days with Firm	135	112
Number Employed 92-365 Days with Firm	778	710
Number Employed 366+ Days with Firm	1,955	1,867
Associated Apple Health Care Clients	5,871	5,508
Family Medical/Pregnant Women	605	547
Children's Medical and SCHIP	2,851	2,659
New Adult	2,234	2,125
Persons with Disabilities	172	170
Other Coverage	9	7
Monthly Medical and MH Expenditures - All Funds	\$1,936,442	\$1,822,208
General Fund-Federal	\$1,451,816	\$1,371,305
General Fund-State and Other Sources	\$484,626	\$450,903

# Non-client individuals with dependents with Apple Health Care coverage

	January 2019	April 2019
Number of Employed Non-Clients	1,328	1,296
Number Employed 0-91 Days with Firm	8	5
Number Employed 92-365 Days with Firm	91	75
Number Employed 366+ Days with Firm	1,229	1,216
Associated Apple Health Care Clients	2,145	2,137
Family Medical/Pregnant Women	20	25
Children's Medical and SCHIP	2,039	2,037
New Adult	66	57
Persons with Disabilities	15	13
Other Coverage	5	5
Monthly Medical and MH Expenditures - All Funds	\$423,769	\$420,513
General Fund-Federal	\$232,582	\$227,796
General Fund-State and Other Sources	\$191,187	\$192,717

# **TOTAL**

	January 2019	April 2019
Number of Employed Clients/Non-Clients	4,196	3,985
Number Employed 0-91 Days with Firm	143	117
Number Employed 92-365 Days with Firm	869	785
Number Employed 366+ Days with Firm	3,184	3,083
Associated Apple Health Care Clients	8,016	7,645
Family Medical/Pregnant Women	625	572
Children's Medical and SCHIP	4,890	4,696
New Adult	2,300	2,182
Persons with Disabilities	187	183
Other Coverage	14	12
Monthly Medical and MH Expenditures - All Funds	\$2,360,211	\$2,242,721
General Fund-Federal	\$1,684,398	\$1,599,101
General Fund-State and Other Sources	\$675,813	\$643,620

#### 2. MCDONALDS CORPORATION

### Clients and non-clients with dependents with Apple Health Care coverage, by type of coverage

Associated Apple Health Care clients and estimated medical and mental health expenditures PREPARED BY: DSHS Research and Data Analysis Division, September 2019

### Employed Apple Health Care (AHC) clients and their AHC-covered dependents

	January 2019	April 2019
Number of Employed Clients	2,596	2,555
Number Employed 0-91 Days with Firm	174	178
Number Employed 92-365 Days with Firm	740	745
Number Employed 366+ Days with Firm	1,682	1,632
Associated Apple Health Care Clients	3,613	3,510
Family Medical/Pregnant Women	398	359
Children's Medical and SCHIP	1,597	1,547
New Adult	1,482	1,463
Persons with Disabilities	131	134
Other Coverage	5	7
Monthly Medical and MH Expenditures - All Funds	\$1,257,115	\$1,224,375
General Fund-Federal	\$949,237	\$928,555
General Fund-State and Other Sources	\$307,878	\$295,820

# Non-client individuals with dependents with Apple Health Care coverage

	January 2019	April 2019
Number of Employed Non-Clients	968	994
Number Employed 0-91 Days with Firm	17	8
Number Employed 92-365 Days with Firm	59	68
Number Employed 366+ Days with Firm	892	918
Associated Apple Health Care Clients	1,437	1,478
Family Medical/Pregnant Women	9	10
Children's Medical and SCHIP	1,418	1,458
New Adult	10	10
Persons with Disabilities	0	0
Other Coverage	0	0
Monthly Medical and MH Expenditures - All Funds	\$265,161	\$272,997
General Fund-Federal	\$135,205	\$139,824
General Fund-State and Other Sources	\$129,956	\$133,173

# **TOTAL**

	January 2019	April 2019
Number of Employed Clients/Non-Clients	3,564	3,549
Number Employed 0-91 Days with Firm	191	186
Number Employed 92-365 Days with Firm	799	813
Number Employed 366+ Days with Firm	2,574	2,550
Associated Apple Health Care Clients	5,050	4,988
Family Medical/Pregnant Women	407	369
Children's Medical and SCHIP	3,015	3,005
New Adult	1,492	1,473
Persons with Disabilities	131	134
Other Coverage	5	7
Monthly Medical and MH Expenditures - All Funds	\$1,522,277	\$1,497,372
General Fund-Federal	\$1,084,443	\$1,068,379
General Fund-State and Other Sources	\$437,834	\$428,993

#### 3. CERBERUS CAPITAL MANAGEMENT

### Clients and non-clients with dependents with Apple Health Care coverage, by type of coverage

Associated Apple Health Care clients and estimated medical and mental health expenditures PREPARED BY: DSHS Research and Data Analysis Division, September 2019

### Employed Apple Health Care (AHC) clients and their AHC-covered dependents

	January 2019	April 2019
Number of Employed Clients	2,373	2,329
Number Employed 0-91 Days with Firm	111	125
Number Employed 92-365 Days with Firm	586	550
Number Employed 366+ Days with Firm	1,676	1,654
Associated Apple Health Care Clients	3,825	3,718
Family Medical/Pregnant Women	397	381
Children's Medical and SCHIP	1,554	1,491
New Adult	1,539	1,505
Persons with Disabilities	329	335
Other Coverage	6	6
Monthly Medical and MH Expenditures - All Funds	\$1,407,519	\$1,378,180
General Fund-Federal	\$1,037,115	\$1,015,160
General Fund-State and Other Sources	\$370,405	\$363,020

# Non-client individuals with dependents with Apple Health Care coverage

	January 2019	April 2019
Number of Employed Non-Clients	933	916
Number Employed 0-91 Days with Firm	5	5
Number Employed 92-365 Days with Firm	44	50
Number Employed 366+ Days with Firm	884	861
Associated Apple Health Care Clients	1,481	1,463
Family Medical/Pregnant Women	16	17
Children's Medical and SCHIP	1,420	1,401
New Adult	37	36
Persons with Disabilities	5	4
Other Coverage	3	5
Monthly Medical and MH Expenditures - All Funds	\$287,727	\$283,970
General Fund-Federal	\$155,634	\$153,263
General Fund-State and Other Sources	\$132,093	\$130,707

# **TOTAL**

	January 2019	April 2019
Number of Employed Clients/Non-Clients	3,306	3,245
Number Employed 0-91 Days with Firm	116	130
Number Employed 92-365 Days with Firm	630	600
Number Employed 366+ Days with Firm	2,560	2,515
Associated Apple Health Care Clients	5,306	5,181
Family Medical/Pregnant Women	413	398
Children's Medical and SCHIP	2,974	2,892
New Adult	1,576	1,541
Persons with Disabilities	334	339
Other Coverage	9	11
Monthly Medical and MH Expenditures - All Funds	\$1,695,247	\$1,662,149
General Fund-Federal	\$1,192,749	\$1,168,423
General Fund-State and Other Sources	\$502,498	\$493,726

#### 4. THE KROGER CO

### Clients and non-clients with dependents with Apple Health Care coverage, by type of coverage

Associated Apple Health Care clients and estimated medical and mental health expenditures PREPARED BY: DSHS Research and Data Analysis Division, September 2019

# Employed Apple Health Care (AHC) clients and their AHC-covered dependents

	January 2019	April 2019
Number of Employed Clients	1,671	1,636
Number Employed 0-91 Days with Firm	116	83
Number Employed 92-365 Days with Firm	411	419
Number Employed 366+ Days with Firm	1,144	1,134
Associated Apple Health Care Clients	2,871	2,806
Family Medical/Pregnant Women	290	290
Children's Medical and SCHIP	1,203	1,179
New Adult	1,215	1,174
Persons with Disabilities	158	157
Other Coverage	5	6
Monthly Medical and MH Expenditures - All Funds	\$1,024,604	\$999,740
General Fund-Federal	\$775,376	\$754,061
General Fund-State and Other Sources	\$249,229	\$245,679

# Non-client individuals with dependents with Apple Health Care coverage

	January 2019	April 2019
Number of Employed Non-Clients	671	671
Number Employed 0-91 Days with Firm	9	10
Number Employed 92-365 Days with Firm	40	34
Number Employed 366+ Days with Firm	622	627
Associated Apple Health Care Clients	1,056	1,038
Family Medical/Pregnant Women	19	15
Children's Medical and SCHIP	1,008	994
New Adult	19	17
Persons with Disabilities	6	9
Other Coverage	4	3
Monthly Medical and MH Expenditures - All Funds	\$206,081	\$202,976
General Fund-Federal	\$109,513	\$107,406
General Fund-State and Other Sources	\$96,568	\$95,570

# **TOTAL**

	January 2019	April 2019
Number of Employed Clients/Non-Clients	2,342	2,307
Number Employed 0-91 Days with Firm	125	93
Number Employed 92-365 Days with Firm	451	453
Number Employed 366+ Days with Firm	1,766	1,761
Associated Apple Health Care Clients	3,927	3,844
Family Medical/Pregnant Women	309	305
Children's Medical and SCHIP	2,211	2,173
New Adult	1,234	1,191
Persons with Disabilities	164	166
Other Coverage	9	9
Monthly Medical and MH Expenditures - All Funds	\$1,230,686	\$1,202,716
General Fund-Federal	\$884,889	\$861,466
General Fund-State and Other Sources	\$345,797	\$341,249

#### 5. YUM! BRANDS INC

### Clients and non-clients with dependents with Apple Health Care coverage, by type of coverage

Associated Apple Health Care clients and estimated medical and mental health expenditures PREPARED BY: DSHS Research and Data Analysis Division, September 2019

# Employed Apple Health Care (AHC) clients and their AHC-covered dependents

	January 2019	April 2019
Number of Employed Clients	1,517	1,469
Number Employed 0-91 Days with Firm	99	85
Number Employed 92-365 Days with Firm	401	414
Number Employed 366+ Days with Firm	1,017	970
Associated Apple Health Care Clients	2,098	2,085
Family Medical/Pregnant Women	241	241
Children's Medical and SCHIP	839	863
New Adult	966	932
Persons with Disabilities	50	46
Other Coverage	2	3
Monthly Medical and MH Expenditures - All Funds	\$743,213	\$729,152
General Fund-Federal	\$580,872	\$566,300
General Fund-State and Other Sources	\$162,340	\$162,853

# Non-client individuals with dependents with Apple Health Care coverage

	January 2019	April 2019
Number of Employed Non-Clients	400	395
Number Employed 0-91 Days with Firm	5	7
Number Employed 92-365 Days with Firm	22	25
Number Employed 366+ Days with Firm	373	363
Associated Apple Health Care Clients	589	590
Family Medical/Pregnant Women	12	11
Children's Medical and SCHIP	566	572
New Adult	11	7
Persons with Disabilities	0	0
Other Coverage	0	0
Monthly Medical and MH Expenditures - All Funds	\$112,685	\$111,570
General Fund-Federal	\$59,318	\$57,762
General Fund-State and Other Sources	\$53,367	\$53,807

# **TOTAL**

	January 2019	April 2019
Number of Employed Clients/Non-Clients	1,917	1,864
Number Employed 0-91 Days with Firm	104	92
Number Employed 92-365 Days with Firm	423	439
Number Employed 366+ Days with Firm	1,390	1,333
Associated Apple Health Care Clients	2,687	2,675
Family Medical/Pregnant Women	253	252
Children's Medical and SCHIP	1,405	1,435
New Adult	977	939
Persons with Disabilities	50	46
Other Coverage	2	3
Monthly Medical and MH Expenditures - All Funds	\$855,897	\$840,722
General Fund-Federal	\$640,190	\$624,062
General Fund-State and Other Sources	\$215,708	\$216,660

#### 6. UBER INC

### Clients and non-clients with dependents with Apple Health Care coverage, by type of coverage

Associated Apple Health Care clients and estimated medical and mental health expenditures PREPARED BY: DSHS Research and Data Analysis Division, September 2019

# Employed Apple Health Care (AHC) clients and their AHC-covered dependents

	January 2019	April 2019
Number of Employed Clients	1,184	1,233
Number Employed 0-91 Days with Firm	69	81
Number Employed 92-365 Days with Firm	376	348
Number Employed 366+ Days with Firm	739	804
Associated Apple Health Care Clients	3,428	3,491
Family Medical/Pregnant Women	408	416
Children's Medical and SCHIP	1,865	1,898
New Adult	1,136	1,157
Persons with Disabilities	15	16
Other Coverage	4	4
Monthly Medical and MH Expenditures - All Funds	\$1,053,304	\$1,073,604
General Fund-Federal	\$772,295	\$786,890
General Fund-State and Other Sources	\$281,009	\$286,714

# Non-client individuals with dependents with Apple Health Care coverage

	January 2019	April 2019
Number of Employed Non-Clients	232	234
Number Employed 0-91 Days with Firm	10	13
Number Employed 92-365 Days with Firm	63	47
Number Employed 366+ Days with Firm	159	174
Associated Apple Health Care Clients	464	462
Family Medical/Pregnant Women	20	23
Children's Medical and SCHIP	409	403
New Adult	33	34
Persons with Disabilities	1	2
Other Coverage	1	0
Monthly Medical and MH Expenditures - All Funds	\$99,576	\$100,852
General Fund-Federal	\$56,857	\$57,705
General Fund-State and Other Sources	\$42,719	\$43,148

# **TOTAL**

	January 2019	April 2019
Number of Employed Clients/Non-Clients	1,416	1,467
Number Employed 0-91 Days with Firm	79	94
Number Employed 92-365 Days with Firm	439	395
Number Employed 366+ Days with Firm	898	978
Associated Apple Health Care Clients	3,892	3,953
Family Medical/Pregnant Women	428	439
Children's Medical and SCHIP	2,274	2,301
New Adult	1,169	1,191
Persons with Disabilities	16	18
Other Coverage	5	4
Monthly Medical and MH Expenditures - All Funds	\$1,152,881	\$1,174,456
General Fund-Federal	\$829,152	\$844,595
General Fund-State and Other Sources	\$323,728	\$329,862

#### 7. GOODWILL INDUSTRIES INTERNATIONAL

### Clients and non-clients with dependents with Apple Health Care coverage, by type of coverage

Associated Apple Health Care clients and estimated medical and mental health expenditures PREPARED BY: DSHS Research and Data Analysis Division, September 2019

### Employed Apple Health Care (AHC) clients and their AHC-covered dependents

	January 2019	April 2019
Number of Employed Clients	1,066	1,048
Number Employed 0-91 Days with Firm	88	72
Number Employed 92-365 Days with Firm	258	280
Number Employed 366+ Days with Firm	720	696
Associated Apple Health Care Clients	1,962	1,917
Family Medical/Pregnant Women	215	206
Children's Medical and SCHIP	855	840
New Adult	636	617
Persons with Disabilities	242	238
Other Coverage	14	16
Monthly Medical and MH Expenditures - All Funds	\$742,268	\$719,667
General Fund-Federal	\$508,059	\$492,353
General Fund-State and Other Sources	\$234,209	\$227,314

# Non-client individuals with dependents with Apple Health Care coverage

	January 2019	April 2019
Number of Employed Non-Clients	377	367
Number Employed 0-91 Days with Firm	9	8
Number Employed 92-365 Days with Firm	33	33
Number Employed 366+ Days with Firm	335	326
Associated Apple Health Care Clients	589	565
Family Medical/Pregnant Women	7	7
Children's Medical and SCHIP	554	536
New Adult	23	19
Persons with Disabilities	5	3
Other Coverage	0	0
Monthly Medical and MH Expenditures - All Funds	\$117,863	\$111,624
General Fund-Federal	\$65,824	\$61,733
General Fund-State and Other Sources	\$52,039	\$49,891

# **TOTAL**

	January 2019	April 2019
Number of Employed Clients/Non-Clients	1,443	1,415
Number Employed 0-91 Days with Firm	97	80
Number Employed 92-365 Days with Firm	291	313
Number Employed 366+ Days with Firm	1,055	1,022
Associated Apple Health Care Clients	2,551	2,482
Family Medical/Pregnant Women	222	213
Children's Medical and SCHIP	1,409	1,376
New Adult	659	636
Persons with Disabilities	247	241
Other Coverage	14	16
Monthly Medical and MH Expenditures - All Funds	\$860,131	\$831,292
General Fund-Federal	\$573,883	\$554,086
General Fund-State and Other Sources	\$286,248	\$277,205

#### 8. AMAZON

### Clients and non-clients with dependents with Apple Health Care coverage, by type of coverage

Associated Apple Health Care clients and estimated medical and mental health expenditures PREPARED BY: DSHS Research and Data Analysis Division, September 2019

# Employed Apple Health Care (AHC) clients and their AHC-covered dependents

	January 2019	April 2019
Number of Employed Clients	1,080	1,023
Number Employed 0-91 Days with Firm	197	50
Number Employed 92-365 Days with Firm	278	398
Number Employed 366+ Days with Firm	605	575
Associated Apple Health Care Clients	2,228	2,184
Family Medical/Pregnant Women	315	298
Children's Medical and SCHIP	1,105	1,101
New Adult	768	741
Persons with Disabilities	38	42
Other Coverage	2	2
Monthly Medical and MH Expenditures - All Funds	\$723,942	\$705,560
General Fund-Federal	\$528,298	\$513,139
General Fund-State and Other Sources	\$195,644	\$192,421

# Non-client individuals with dependents with Apple Health Care coverage

	January 2019	April 2019
Number of Employed Non-Clients	376	377
Number Employed 0-91 Days with Firm	15	4
Number Employed 92-365 Days with Firm	45	57
Number Employed 366+ Days with Firm	316	316
Associated Apple Health Care Clients	620	607
Family Medical/Pregnant Women	8	14
Children's Medical and SCHIP	595	578
New Adult	16	14
Persons with Disabilities	1	1
Other Coverage	0	0
Monthly Medical and MH Expenditures - All Funds	\$120,183	\$118,974
General Fund-Federal	\$64,294	\$63,239
General Fund-State and Other Sources	\$55,890	\$55,735

# **TOTAL**

	January 2019	April 2019
Number of Employed Clients/Non-Clients	1,456	1,400
Number Employed 0-91 Days with Firm	212	54
Number Employed 92-365 Days with Firm	323	455
Number Employed 366+ Days with Firm	921	891
Associated Apple Health Care Clients	2,848	2,791
Family Medical/Pregnant Women	323	312
Children's Medical and SCHIP	1,700	1,679
New Adult	784	755
Persons with Disabilities	39	43
Other Coverage	2	2
Monthly Medical and MH Expenditures - All Funds	\$844,125	\$824,534
General Fund-Federal	\$592,592	\$576,378
General Fund-State and Other Sources	\$251,534	\$248,156

#### 9. EXPRESS PERSONNEL

### Clients and non-clients with dependents with Apple Health Care coverage, by type of coverage

Associated Apple Health Care clients and estimated medical and mental health expenditures PREPARED BY: DSHS Research and Data Analysis Division, September 2019

# Employed Apple Health Care (AHC) clients and their AHC-covered dependents

	January 2019	April 2019
Number of Employed Clients	998	910
Number Employed 0-91 Days with Firm	123	111
Number Employed 92-365 Days with Firm	376	308
Number Employed 366+ Days with Firm	499	491
Associated Apple Health Care Clients	1,668	1,526
Family Medical/Pregnant Women	207	184
Children's Medical and SCHIP	625	578
New Adult	812	749
Persons with Disabilities	21	14
Other Coverage	3	1
Monthly Medical and MH Expenditures - All Funds	\$594,383	\$539,428
General Fund-Federal	\$472,957	\$431,934
General Fund-State and Other Sources	\$121,426	\$107,494

# Non-client individuals with dependents with Apple Health Care coverage

	January 2019	April 2019
Number of Employed Non-Clients	307	319
Number Employed 0-91 Days with Firm	13	19
Number Employed 92-365 Days with Firm	56	55
Number Employed 366+ Days with Firm	238	245
Associated Apple Health Care Clients	507	532
Family Medical/Pregnant Women	13	16
Children's Medical and SCHIP	480	507
New Adult	12	6
Persons with Disabilities	2	2
Other Coverage	0	1
Monthly Medical and MH Expenditures - All Funds	\$100,132	\$104,310
General Fund-Federal	\$53,191	\$54,358
General Fund-State and Other Sources	\$46,942	\$49,952

# **TOTAL**

	January 2019	April 2019
Number of Employed Clients/Non-Clients	1,305	1,229
Number Employed 0-91 Days with Firm	136	130
Number Employed 92-365 Days with Firm	432	363
Number Employed 366+ Days with Firm	737	736
Associated Apple Health Care Clients	2,175	2,058
Family Medical/Pregnant Women	220	200
Children's Medical and SCHIP	1,105	1,085
New Adult	824	755
Persons with Disabilities	23	16
Other Coverage	3	2
Monthly Medical and MH Expenditures - All Funds	\$694,515	\$643,738
General Fund-Federal	\$526,148	\$486,292
General Fund-State and Other Sources	\$168,368	\$157,445

#### 10. DOLLAR TREE STORES INC

### Clients and non-clients with dependents with Apple Health Care coverage, by type of coverage

Associated Apple Health Care clients and estimated medical and mental health expenditures PREPARED BY: DSHS Research and Data Analysis Division, September 2019

### Employed Apple Health Care (AHC) clients and their AHC-covered dependents

	January 2019	April 2019
Number of Employed Clients	981	941
Number Employed 0-91 Days with Firm	96	40
Number Employed 92-365 Days with Firm	311	357
Number Employed 366+ Days with Firm	574	544
Associated Apple Health Care Clients	1,561	1,517
Family Medical/Pregnant Women	216	220
Children's Medical and SCHIP	611	597
New Adult	691	660
Persons with Disabilities	39	36
Other Coverage	4	4
Monthly Medical and MH Expenditures - All Funds	\$555,346	\$537,983
General Fund-Federal	\$427,219	\$411,847
General Fund-State and Other Sources	\$128,126	\$126,136

# Non-client individuals with dependents with Apple Health Care coverage

	January 2019	April 2019
Number of Employed Non-Clients	147	157
Number Employed 0-91 Days with Firm	6	2
Number Employed 92-365 Days with Firm	22	26
Number Employed 366+ Days with Firm	119	129
Associated Apple Health Care Clients	200	230
Family Medical/Pregnant Women	0	0
Children's Medical and SCHIP	189	222
New Adult	11	8
Persons with Disabilities	0	0
Other Coverage	0	0
Monthly Medical and MH Expenditures - All Funds	\$39,517	\$44,252
General Fund-Federal	\$22,660	\$24,247
General Fund-State and Other Sources	\$16,857	\$20,005

# **TOTAL**

	January 2019	April 2019
Number of Employed Clients/Non-Clients	1,128	1,098
Number Employed 0-91 Days with Firm	102	42
Number Employed 92-365 Days with Firm	333	383
Number Employed 366+ Days with Firm	693	673
Associated Apple Health Care Clients	1,761	1,747
Family Medical/Pregnant Women	216	220
Children's Medical and SCHIP	800	819
New Adult	702	668
Persons with Disabilities	39	36
Other Coverage	4	4
Monthly Medical and MH Expenditures - All Funds	\$594,863	\$582,235
General Fund-Federal	\$449,880	\$436,094
General Fund-State and Other Sources	\$144,983	\$146,141

#### 11. THE HOME DEPOT

### Clients and non-clients with dependents with Apple Health Care coverage, by type of coverage

Associated Apple Health Care clients and estimated medical and mental health expenditures PREPARED BY: DSHS Research and Data Analysis Division, September 2019

# Employed Apple Health Care (AHC) clients and their AHC-covered dependents

	January 2019	April 2019
Number of Employed Clients	785	757
Number Employed 0-91 Days with Firm	7	51
Number Employed 92-365 Days with Firm	203	110
Number Employed 366+ Days with Firm	575	596
Associated Apple Health Care Clients	1,399	1,356
Family Medical/Pregnant Women	117	107
Children's Medical and SCHIP	570	553
New Adult	654	639
Persons with Disabilities	56	53
Other Coverage	2	4
Monthly Medical and MH Expenditures - All Funds	\$495,294	\$479,280
General Fund-Federal	\$389,359	\$377,974
General Fund-State and Other Sources	\$105,935	\$101,307

# Non-client individuals with dependents with Apple Health Care coverage

	January 2019	April 2019
Number of Employed Non-Clients	304	314
Number Employed 0-91 Days with Firm	3	1
Number Employed 92-365 Days with Firm	14	14
Number Employed 366+ Days with Firm	287	299
Associated Apple Health Care Clients	481	487
Family Medical/Pregnant Women	11	8
Children's Medical and SCHIP	455	462
New Adult	11	11
Persons with Disabilities	3	3
Other Coverage	1	3
Monthly Medical and MH Expenditures - All Funds	\$95,623	\$96,237
General Fund-Federal	\$51,842	\$52,147
General Fund-State and Other Sources	\$43,782	\$44,090

# **TOTAL**

	January 2019	April 2019
Number of Employed Clients/Non-Clients	1,089	1,071
Number Employed 0-91 Days with Firm	10	52
Number Employed 92-365 Days with Firm	217	124
Number Employed 366+ Days with Firm	862	895
Associated Apple Health Care Clients	1,880	1,843
Family Medical/Pregnant Women	128	115
Children's Medical and SCHIP	1,025	1,015
New Adult	665	650
Persons with Disabilities	59	56
Other Coverage	3	7
Monthly Medical and MH Expenditures - All Funds	\$590,917	\$575,517
General Fund-Federal	\$441,201	\$430,121
General Fund-State and Other Sources	\$149,716	\$145,396

#### 12. JACK IN THE BOX

### Clients and non-clients with dependents with Apple Health Care coverage, by type of coverage

Associated Apple Health Care clients and estimated medical and mental health expenditures PREPARED BY: DSHS Research and Data Analysis Division, September 2019

# Employed Apple Health Care (AHC) clients and their AHC-covered dependents

	January 2019	April 2019
Number of Employed Clients	675	648
Number Employed 0-91 Days with Firm	60	56
Number Employed 92-365 Days with Firm	215	193
Number Employed 366+ Days with Firm	400	399
Associated Apple Health Care Clients	1,009	944
Family Medical/Pregnant Women	118	106
Children's Medical and SCHIP	464	423
New Adult	401	389
Persons with Disabilities	25	25
Other Coverage	1	1
Monthly Medical and MH Expenditures - All Funds	\$341,441	\$323,176
General Fund-Federal	\$257,537	\$245,663
General Fund-State and Other Sources	\$83,904	\$77,513

# Non-client individuals with dependents with Apple Health Care coverage

	January 2019	April 2019
Number of Employed Non-Clients	366	391
Number Employed 0-91 Days with Firm	7	4
Number Employed 92-365 Days with Firm	29	27
Number Employed 366+ Days with Firm	330	360
Associated Apple Health Care Clients	549	593
Family Medical/Pregnant Women	4	4
Children's Medical and SCHIP	537	582
New Adult	8	7
Persons with Disabilities	0	0
Other Coverage	0	0
Monthly Medical and MH Expenditures - All Funds	\$102,416	\$110,264
General Fund-Federal	\$52,597	\$56,657
General Fund-State and Other Sources	\$49,819	\$53,607

# **TOTAL**

	January 2019	April 2019
Number of Employed Clients/Non-Clients	1,041	1,039
Number Employed 0-91 Days with Firm	67	60
Number Employed 92-365 Days with Firm	244	220
Number Employed 366+ Days with Firm	730	759
Associated Apple Health Care Clients	1,558	1,537
Family Medical/Pregnant Women	122	110
Children's Medical and SCHIP	1,001	1,005
New Adult	409	396
Persons with Disabilities	25	25
Other Coverage	1	1
Monthly Medical and MH Expenditures - All Funds	\$443,857	\$433,439
General Fund-Federal	\$310,134	\$302,320
General Fund-State and Other Sources	\$133,723	\$131,120

#### 13. PUBLIC PARTNERSHIPS LLC

### Clients and non-clients with dependents with Apple Health Care coverage, by type of coverage

Associated Apple Health Care clients and estimated medical and mental health expenditures PREPARED BY: DSHS Research and Data Analysis Division, September 2019

# Employed Apple Health Care (AHC) clients and their AHC-covered dependents

	January 2019	April 2019
Number of Employed Clients	832	870
Number Employed 0-91 Days with Firm	21	47
Number Employed 92-365 Days with Firm	215	181
Number Employed 366+ Days with Firm	596	642
Associated Apple Health Care Clients	1,757	1,832
Family Medical/Pregnant Women	200	189
Children's Medical and SCHIP	921	957
New Adult	600	650
Persons with Disabilities	28	29
Other Coverage	8	7
Monthly Medical and MH Expenditures - All Funds	\$554,797	\$579,686
General Fund-Federal	\$406,776	\$430,070
General Fund-State and Other Sources	\$148,021	\$149,615

# Non-client individuals with dependents with Apple Health Care coverage

	January 2019	April 2019
Number of Employed Non-Clients	159	175
Number Employed 0-91 Days with Firm	0	1
Number Employed 92-365 Days with Firm	30	22
Number Employed 366+ Days with Firm	129	152
Associated Apple Health Care Clients	213	244
Family Medical/Pregnant Women	1	0
Children's Medical and SCHIP	191	223
New Adult	14	15
Persons with Disabilities	3	3
Other Coverage	4	3
Monthly Medical and MH Expenditures - All Funds	\$45,605	\$50,748
General Fund-Federal	\$25,672	\$28,531
General Fund-State and Other Sources	\$19,933	\$22,217

# **TOTAL**

	January 2019	April 2019
Number of Employed Clients/Non-Clients	991	1,045
Number Employed 0-91 Days with Firm	21	48
Number Employed 92-365 Days with Firm	245	203
Number Employed 366+ Days with Firm	725	794
Associated Apple Health Care Clients	1,970	2,076
Family Medical/Pregnant Women	201	189
Children's Medical and SCHIP	1,112	1,180
New Adult	614	665
Persons with Disabilities	31	32
Other Coverage	12	10
Monthly Medical and MH Expenditures - All Funds	\$600,401	\$630,434
General Fund-Federal	\$432,447	\$458,601
General Fund-State and Other Sources	\$167,954	\$171,833

### 14. 3G CAPITAL

### Clients and non-clients with dependents with Apple Health Care coverage, by type of coverage

Associated Apple Health Care clients and estimated medical and mental health expenditures PREPARED BY: DSHS Research and Data Analysis Division, September 2019

# Employed Apple Health Care (AHC) clients and their AHC-covered dependents

	January 2019	April 2019
Number of Employed Clients	743	757
Number Employed 0-91 Days with Firm	62	58
Number Employed 92-365 Days with Firm	232	242
Number Employed 366+ Days with Firm	449	457
Associated Apple Health Care Clients	1,058	1,095
Family Medical/Pregnant Women	127	127
Children's Medical and SCHIP	425	456
New Adult	465	475
Persons with Disabilities	40	36
Other Coverage	1	1
Monthly Medical and MH Expenditures - All Funds	\$379,566	\$386,633
General Fund-Federal	\$290,367	\$295,899
General Fund-State and Other Sources	\$89,198	\$90,734

# Non-client individuals with dependents with Apple Health Care coverage

	January 2019	April 2019
Number of Employed Non-Clients	260	246
Number Employed 0-91 Days with Firm	3	4
Number Employed 92-365 Days with Firm	20	15
Number Employed 366+ Days with Firm	237	227
Associated Apple Health Care Clients	373	363
Family Medical/Pregnant Women	3	3
Children's Medical and SCHIP	365	355
New Adult	5	5
Persons with Disabilities	0	0
Other Coverage	0	0
Monthly Medical and MH Expenditures - All Funds	\$69,737	\$68,170
General Fund-Federal	\$36,432	\$35,428
General Fund-State and Other Sources	\$33,304	\$32,742

# **TOTAL**

	January 2019	April 2019
Number of Employed Clients/Non-Clients	1,003	1,003
Number Employed 0-91 Days with Firm	65	62
Number Employed 92-365 Days with Firm	252	257
Number Employed 366+ Days with Firm	686	684
Associated Apple Health Care Clients	1,431	1,458
Family Medical/Pregnant Women	130	130
Children's Medical and SCHIP	790	811
New Adult	470	480
Persons with Disabilities	40	36
Other Coverage	1	1
Monthly Medical and MH Expenditures - All Funds	\$449,302	\$454,802
General Fund-Federal	\$326,799	\$331,327
General Fund-State and Other Sources	\$122,503	\$123,475

#### 15. STARBUCKS CORPORATION

### Clients and non-clients with dependents with Apple Health Care coverage, by type of coverage

Associated Apple Health Care clients and estimated medical and mental health expenditures PREPARED BY: DSHS Research and Data Analysis Division, September 2019

# Employed Apple Health Care (AHC) clients and their AHC-covered dependents

	January 2019	April 2019
Number of Employed Clients	761	752
Number Employed 0-91 Days with Firm	26	23
Number Employed 92-365 Days with Firm	139	152
Number Employed 366+ Days with Firm	596	577
Associated Apple Health Care Clients	1,164	1,154
Family Medical/Pregnant Women	136	137
Children's Medical and SCHIP	460	460
New Adult	523	512
Persons with Disabilities	44	44
Other Coverage	1	1
Monthly Medical and MH Expenditures - All Funds	\$416,670	\$412,747
General Fund-Federal	\$321,661	\$317,341
General Fund-State and Other Sources	\$95,009	\$95,407

# Non-client individuals with dependents with Apple Health Care coverage

	January 2019	April 2019
Number of Employed Non-Clients	236	239
Number Employed 0-91 Days with Firm	1	2
Number Employed 92-365 Days with Firm	12	15
Number Employed 366+ Days with Firm	223	222
Associated Apple Health Care Clients	306	319
Family Medical/Pregnant Women	0	1
Children's Medical and SCHIP	301	314
New Adult	4	3
Persons with Disabilities	1	1
Other Coverage	0	0
Monthly Medical and MH Expenditures - All Funds	\$57,311	\$59,694
General Fund-Federal	\$30,930	\$31,905
General Fund-State and Other Sources	\$26,381	\$27,789

# **TOTAL**

	January 2019	April 2019
Number of Employed Clients/Non-Clients	997	991
Number Employed 0-91 Days with Firm	27	25
Number Employed 92-365 Days with Firm	151	167
Number Employed 366+ Days with Firm	819	799
Associated Apple Health Care Clients	1,470	1,473
Family Medical/Pregnant Women	136	138
Children's Medical and SCHIP	761	774
New Adult	527	515
Persons with Disabilities	45	45
Other Coverage	1	1
Monthly Medical and MH Expenditures - All Funds	\$473,981	\$472,441
General Fund-Federal	\$352,591	\$349,246
General Fund-State and Other Sources	\$121,390	\$123,196

#### 16. RESCARE HOMECARE

### Clients and non-clients with dependents with Apple Health Care coverage, by type of coverage

Associated Apple Health Care clients and estimated medical and mental health expenditures PREPARED BY: DSHS Research and Data Analysis Division, September 2019

### Employed Apple Health Care (AHC) clients and their AHC-covered dependents

	January 2019	April 2019
Number of Employed Clients	673	701
Number Employed 0-91 Days with Firm	22	39
Number Employed 92-365 Days with Firm	166	150
Number Employed 366+ Days with Firm	485	512
Associated Apple Health Care Clients	1,467	1,508
Family Medical/Pregnant Women	146	156
Children's Medical and SCHIP	796	801
New Adult	505	529
Persons with Disabilities	12	14
Other Coverage	8	8
Monthly Medical and MH Expenditures - All Funds	\$452,339	\$470,418
General Fund-Federal	\$335,264	\$349,482
General Fund-State and Other Sources	\$117,075	\$120,937

# Non-client individuals with dependents with Apple Health Care coverage

	January 2019	April 2019
Number of Employed Non-Clients	284	288
Number Employed 0-91 Days with Firm	5	4
Number Employed 92-365 Days with Firm	29	28
Number Employed 366+ Days with Firm	250	256
Associated Apple Health Care Clients	346	366
Family Medical/Pregnant Women	0	1
Children's Medical and SCHIP	330	345
New Adult	9	13
Persons with Disabilities	2	2
Other Coverage	5	5
Monthly Medical and MH Expenditures - All Funds	\$67,192	\$72,663
General Fund-Federal	\$35,692	\$39,356
General Fund-State and Other Sources	\$31,500	\$33,306

# **TOTAL**

	January 2019	April 2019
Number of Employed Clients/Non-Clients	957	989
Number Employed 0-91 Days with Firm	27	43
Number Employed 92-365 Days with Firm	195	178
Number Employed 366+ Days with Firm	735	768
Associated Apple Health Care Clients	1,813	1,874
Family Medical/Pregnant Women	146	157
Children's Medical and SCHIP	1,126	1,146
New Adult	514	542
Persons with Disabilities	14	16
Other Coverage	13	13
Monthly Medical and MH Expenditures - All Funds	\$519,532	\$543,081
General Fund-Federal	\$370,957	\$388,838
General Fund-State and Other Sources	\$148,575	\$154,243

#### 17. SUBWAY RESTAURANTS

### Clients and non-clients with dependents with Apple Health Care coverage, by type of coverage

Associated Apple Health Care clients and estimated medical and mental health expenditures PREPARED BY: DSHS Research and Data Analysis Division, September 2019

# Employed Apple Health Care (AHC) clients and their AHC-covered dependents

	January 2019	April 2019
Number of Employed Clients	748	708
Number Employed 0-91 Days with Firm	47	71
Number Employed 92-365 Days with Firm	222	182
Number Employed 366+ Days with Firm	479	455
Associated Apple Health Care Clients	1,172	1,116
Family Medical/Pregnant Women	153	153
Children's Medical and SCHIP	517	498
New Adult	497	458
Persons with Disabilities	5	7
Other Coverage	0	0
Monthly Medical and MH Expenditures - All Funds	\$393,721	\$374,388
General Fund-Federal	\$304,646	\$286,549
General Fund-State and Other Sources	\$89,075	\$87,839

# Non-client individuals with dependents with Apple Health Care coverage

	January 2019	April 2019
Number of Employed Non-Clients	240	232
Number Employed 0-91 Days with Firm	0	6
Number Employed 92-365 Days with Firm	19	14
Number Employed 366+ Days with Firm	221	212
Associated Apple Health Care Clients	373	348
Family Medical/Pregnant Women	2	1
Children's Medical and SCHIP	365	343
New Adult	6	4
Persons with Disabilities	0	0
Other Coverage	0	0
Monthly Medical and MH Expenditures - All Funds	\$69,792	\$64,356
General Fund-Federal	\$36,173	\$32,990
General Fund-State and Other Sources	\$33,620	\$31,366

# **TOTAL**

	January 2019	April 2019
Number of Employed Clients/Non-Clients	988	940
Number Employed 0-91 Days with Firm	47	77
Number Employed 92-365 Days with Firm	241	196
Number Employed 366+ Days with Firm	700	667
Associated Apple Health Care Clients	1,545	1,464
Family Medical/Pregnant Women	155	154
Children's Medical and SCHIP	882	841
New Adult	503	462
Persons with Disabilities	5	7
Other Coverage	0	0
Monthly Medical and MH Expenditures - All Funds	\$463,513	\$438,744
General Fund-Federal	\$340,818	\$319,539
General Fund-State and Other Sources	\$122,695	\$119,205

#### 18. TARGET CORPORATION

# Clients and non-clients with dependents with Apple Health Care coverage, by type of coverage

Associated Apple Health Care clients and estimated medical and mental health expenditures PREPARED BY: DSHS Research and Data Analysis Division, September 2019

# Employed Apple Health Care (AHC) clients and their AHC-covered dependents

	January 2019	April 2019
Number of Employed Clients	716	667
Number Employed 0-91 Days with Firm	108	16
Number Employed 92-365 Days with Firm	115	180
Number Employed 366+ Days with Firm	493	471
Associated Apple Health Care Clients	1,124	1,039
Family Medical/Pregnant Women	146	133
Children's Medical and SCHIP	433	396
New Adult	509	480
Persons with Disabilities	34	28
Other Coverage	2	2
Monthly Medical and MH Expenditures - All Funds	\$404,570	\$374,203
General Fund-Federal	\$312,561	\$291,116
General Fund-State and Other Sources	\$92,008	\$83,087

# Non-client individuals with dependents with Apple Health Care coverage

	January 2019	April 2019
Number of Employed Non-Clients	222	225
Number Employed 0-91 Days with Firm	5	0
Number Employed 92-365 Days with Firm	6	16
Number Employed 366+ Days with Firm	211	209
Associated Apple Health Care Clients	278	284
Family Medical/Pregnant Women	1	2
Children's Medical and SCHIP	268	269
New Adult	7	10
Persons with Disabilities	1	2
Other Coverage	1	1
Monthly Medical and MH Expenditures - All Funds	\$53,063	\$56,008
General Fund-Federal	\$28,991	\$30,932
General Fund-State and Other Sources	\$24,072	\$25,076

# **TOTAL**

	January 2019	April 2019
Number of Employed Clients/Non-Clients	938	892
Number Employed 0-91 Days with Firm	113	16
Number Employed 92-365 Days with Firm	121	196
Number Employed 366+ Days with Firm	704	680
Associated Apple Health Care Clients	1,402	1,323
Family Medical/Pregnant Women	147	135
Children's Medical and SCHIP	701	665
New Adult	516	490
Persons with Disabilities	35	30
Other Coverage	3	3
Monthly Medical and MH Expenditures - All Funds	\$457,632	\$430,210
General Fund-Federal	\$341,552	\$322,047
General Fund-State and Other Sources	\$116,080	\$108,163

#### 19. ZIRKLE FRUIT COMPANY

### Clients and non-clients with dependents with Apple Health Care coverage, by type of coverage

Associated Apple Health Care clients and estimated medical and mental health expenditures PREPARED BY: DSHS Research and Data Analysis Division, September 2019

### Employed Apple Health Care (AHC) clients and their AHC-covered dependents

	January 2019	April 2019
Number of Employed Clients	212	195
Number Employed 0-91 Days with Firm	6	9
Number Employed 92-365 Days with Firm	55	28
Number Employed 366+ Days with Firm	151	158
Associated Apple Health Care Clients	491	461
Family Medical/Pregnant Women	33	33
Children's Medical and SCHIP	270	253
New Adult	186	174
Persons with Disabilities	2	1
Other Coverage	0	0
Monthly Medical and MH Expenditures - All Funds	\$149,551	\$140,194
General Fund-Federal	\$114,765	\$107,650
General Fund-State and Other Sources	\$34,786	\$32,544

# Non-client individuals with dependents with Apple Health Care coverage

	January 2019	April 2019
Number of Employed Non-Clients	712	710
Number Employed 0-91 Days with Firm	15	16
Number Employed 92-365 Days with Firm	91	51
Number Employed 366+ Days with Firm	606	643
Associated Apple Health Care Clients	1,460	1,451
Family Medical/Pregnant Women	15	14
Children's Medical and SCHIP	1,409	1,400
New Adult	35	36
Persons with Disabilities	0	0
Other Coverage	1	1
Monthly Medical and MH Expenditures - All Funds	\$275,894	\$274,446
General Fund-Federal	\$144,590	\$143,349
General Fund-State and Other Sources	\$131,304	\$131,097

# **TOTAL**

	January 2019	April 2019
Number of Employed Clients/Non-Clients	924	905
Number Employed 0-91 Days with Firm	21	25
Number Employed 92-365 Days with Firm	146	79
Number Employed 366+ Days with Firm	757	801
Associated Apple Health Care Clients	1,951	1,912
Family Medical/Pregnant Women	48	47
Children's Medical and SCHIP	1,679	1,653
New Adult	221	210
Persons with Disabilities	2	1
Other Coverage	1	1
Monthly Medical and MH Expenditures - All Funds	\$425,445	\$414,640
General Fund-Federal	\$259,355	\$250,999
General Fund-State and Other Sources	\$166,089	\$163,641

#### 20. PROVIDENCE HEALTH & SERVICES

### Clients and non-clients with dependents with Apple Health Care coverage, by type of coverage

Associated Apple Health Care clients and estimated medical and mental health expenditures PREPARED BY: DSHS Research and Data Analysis Division, September 2019

### Employed Apple Health Care (AHC) clients and their AHC-covered dependents

	January 2019	April 2019
Number of Employed Clients	372	352
Number Employed 0-91 Days with Firm	14	14
Number Employed 92-365 Days with Firm	64	56
Number Employed 366+ Days with Firm	294	282
Associated Apple Health Care Clients	1,047	972
Family Medical/Pregnant Women	123	105
Children's Medical and SCHIP	644	595
New Adult	273	267
Persons with Disabilities	6	4
Other Coverage	1	1
Monthly Medical and MH Expenditures - All Funds	\$302,125	\$280,668
General Fund-Federal	\$210,264	\$198,100
General Fund-State and Other Sources	\$91,861	\$82,568

# Non-client individuals with dependents with Apple Health Care coverage

	January 2019	April 2019
Number of Employed Non-Clients	509	504
Number Employed 0-91 Days with Firm	3	4
Number Employed 92-365 Days with Firm	42	29
Number Employed 366+ Days with Firm	464	471
Associated Apple Health Care Clients	953	973
Family Medical/Pregnant Women	7	8
Children's Medical and SCHIP	928	949
New Adult	13	11
Persons with Disabilities	5	5
Other Coverage	0	0
Monthly Medical and MH Expenditures - All Funds	\$182,166	\$185,592
General Fund-Federal	\$96,693	\$97,764
General Fund-State and Other Sources	\$85,472	\$87,828

# **TOTAL**

	January 2019	April 2019
Number of Employed Clients/Non-Clients	881	856
Number Employed 0-91 Days with Firm	17	18
Number Employed 92-365 Days with Firm	106	85
Number Employed 366+ Days with Firm	758	753
Associated Apple Health Care Clients	2,000	1,945
Family Medical/Pregnant Women	130	113
Children's Medical and SCHIP	1,572	1,544
New Adult	286	278
Persons with Disabilities	11	9
Other Coverage	1	1
Monthly Medical and MH Expenditures - All Funds	\$484,291	\$466,260
General Fund-Federal	\$306,958	\$295,864
General Fund-State and Other Sources	\$177,333	\$170,396

#### 21. ROARK CAPITAL GROUP

### Clients and non-clients with dependents with Apple Health Care coverage, by type of coverage

Associated Apple Health Care clients and estimated medical and mental health expenditures PREPARED BY: DSHS Research and Data Analysis Division, September 2019

### Employed Apple Health Care (AHC) clients and their AHC-covered dependents

	January 2019	April 2019
Number of Employed Clients	683	659
Number Employed 0-91 Days with Firm	41	49
Number Employed 92-365 Days with Firm	216	197
Number Employed 366+ Days with Firm	426	413
Associated Apple Health Care Clients	1,011	984
Family Medical/Pregnant Women	129	102
Children's Medical and SCHIP	392	381
New Adult	471	478
Persons with Disabilities	19	23
Other Coverage	0	0
Monthly Medical and MH Expenditures - All Funds	\$360,680	\$352,930
General Fund-Federal	\$282,466	\$280,135
General Fund-State and Other Sources	\$78,214	\$72,795

# Non-client individuals with dependents with Apple Health Care coverage

	January 2019	April 2019
Number of Employed Non-Clients	189	184
Number Employed 0-91 Days with Firm	3	4
Number Employed 92-365 Days with Firm	15	16
Number Employed 366+ Days with Firm	171	164
Associated Apple Health Care Clients	259	242
Family Medical/Pregnant Women	5	5
Children's Medical and SCHIP	247	232
New Adult	5	4
Persons with Disabilities	2	1
Other Coverage	0	0
Monthly Medical and MH Expenditures - All Funds	\$51,227	\$47,094
General Fund-Federal	\$27,558	\$25,405
General Fund-State and Other Sources	\$23,669	\$21,689

# **TOTAL**

	January 2019	April 2019
Number of Employed Clients/Non-Clients	872	843
Number Employed 0-91 Days with Firm	44	53
Number Employed 92-365 Days with Firm	231	213
Number Employed 366+ Days with Firm	597	577
Associated Apple Health Care Clients	1,270	1,226
Family Medical/Pregnant Women	134	107
Children's Medical and SCHIP	639	613
New Adult	476	482
Persons with Disabilities	21	24
Other Coverage	0	0
Monthly Medical and MH Expenditures - All Funds	\$411,907	\$400,024
General Fund-Federal	\$310,024	\$305,540
General Fund-State and Other Sources	\$101,883	\$94,484

#### **22. DSHS**

### Clients and non-clients with dependents with Apple Health Care coverage, by type of coverage

Associated Apple Health Care clients and estimated medical and mental health expenditures PREPARED BY: DSHS Research and Data Analysis Division, September 2019

# Employed Apple Health Care (AHC) clients and their AHC-covered dependents

	January 2019	April 2019
Number of Employed Clients	486	458
Number Employed 0-91 Days with Firm	32	29
Number Employed 92-365 Days with Firm	87	76
Number Employed 366+ Days with Firm	367	353
Associated Apple Health Care Clients	922	866
Family Medical/Pregnant Women	95	96
Children's Medical and SCHIP	408	384
New Adult	208	197
Persons with Disabilities	163	145
Other Coverage	48	44
Monthly Medical and MH Expenditures - All Funds	\$355,408	\$329,831
General Fund-Federal	\$219,411	\$204,546
General Fund-State and Other Sources	\$135,997	\$125,284

# Non-client individuals with dependents with Apple Health Care coverage

	January 2019	April 2019
Number of Employed Non-Clients	357	348
Number Employed 0-91 Days with Firm	4	2
Number Employed 92-365 Days with Firm	25	24
Number Employed 366+ Days with Firm	328	322
Associated Apple Health Care Clients	716	703
Family Medical/Pregnant Women	8	9
Children's Medical and SCHIP	680	672
New Adult	18	12
Persons with Disabilities	5	5
Other Coverage	5	5
Monthly Medical and MH Expenditures - All Funds	\$142,053	\$138,380
General Fund-Federal	\$75,292	\$71,951
General Fund-State and Other Sources	\$66,761	\$66,429

# **TOTAL**

	January 2019	April 2019
Number of Employed Clients/Non-Clients	843	806
Number Employed 0-91 Days with Firm	36	31
Number Employed 92-365 Days with Firm	112	100
Number Employed 366+ Days with Firm	695	675
Associated Apple Health Care Clients	1,638	1,569
Family Medical/Pregnant Women	103	105
Children's Medical and SCHIP	1,088	1,056
New Adult	226	209
Persons with Disabilities	168	150
Other Coverage	53	49
Monthly Medical and MH Expenditures - All Funds	\$497,461	\$468,210
General Fund-Federal	\$294,703	\$276,497
General Fund-State and Other Sources	\$202,758	\$191,713

### **23. YMCA**

### Clients and non-clients with dependents with Apple Health Care coverage, by type of coverage

Associated Apple Health Care clients and estimated medical and mental health expenditures PREPARED BY: DSHS Research and Data Analysis Division, September 2019

# Employed Apple Health Care (AHC) clients and their AHC-covered dependents

	January 2019	April 2019
Number of Employed Clients	611	597
Number Employed 0-91 Days with Firm	18	19
Number Employed 92-365 Days with Firm	128	132
Number Employed 366+ Days with Firm	465	446
Associated Apple Health Care Clients	906	870
Family Medical/Pregnant Women	97	101
Children's Medical and SCHIP	351	332
New Adult	407	386
Persons with Disabilities	50	51
Other Coverage	1	0
Monthly Medical and MH Expenditures - All Funds	\$333,359	\$322,159
General Fund-Federal	\$254,910	\$244,776
General Fund-State and Other Sources	\$78,449	\$77,384

# Non-client individuals with dependents with Apple Health Care coverage

	January 2019	April 2019
Number of Employed Non-Clients	144	148
Number Employed 0-91 Days with Firm	3	3
Number Employed 92-365 Days with Firm	17	12
Number Employed 366+ Days with Firm	124	133
Associated Apple Health Care Clients	193	197
Family Medical/Pregnant Women	1	1
Children's Medical and SCHIP	186	189
New Adult	5	6
Persons with Disabilities	0	0
Other Coverage	1	1
Monthly Medical and MH Expenditures - All Funds	\$36,765	\$37,775
General Fund-Federal	\$20,339	\$21,036
General Fund-State and Other Sources	\$16,425	\$16,740

# **TOTAL**

	January 2019	April 2019
Number of Employed Clients/Non-Clients	755	745
Number Employed 0-91 Days with Firm	21	22
Number Employed 92-365 Days with Firm	145	144
Number Employed 366+ Days with Firm	589	579
Associated Apple Health Care Clients	1,099	1,067
Family Medical/Pregnant Women	98	102
Children's Medical and SCHIP	537	521
New Adult	412	392
Persons with Disabilities	50	51
Other Coverage	2	1
Monthly Medical and MH Expenditures - All Funds	\$370,124	\$359,935
General Fund-Federal	\$275,250	\$265,811
General Fund-State and Other Sources	\$94,874	\$94,124

#### 24. MULTICARE HEALTH SYSTEM

### Clients and non-clients with dependents with Apple Health Care coverage, by type of coverage

Associated Apple Health Care clients and estimated medical and mental health expenditures PREPARED BY: DSHS Research and Data Analysis Division, September 2019

### Employed Apple Health Care (AHC) clients and their AHC-covered dependents

	January 2019	April 2019
Number of Employed Clients	313	329
Number Employed 0-91 Days with Firm	26	18
Number Employed 92-365 Days with Firm	75	85
Number Employed 366+ Days with Firm	212	226
Associated Apple Health Care Clients	864	923
Family Medical/Pregnant Women	119	121
Children's Medical and SCHIP	534	571
New Adult	205	225
Persons with Disabilities	6	6
Other Coverage	0	0
Monthly Medical and MH Expenditures - All Funds	\$249,687	\$266,433
General Fund-Federal	\$169,397	\$182,029
General Fund-State and Other Sources	\$80,289	\$84,404

# Non-client individuals with dependents with Apple Health Care coverage

	January 2019	April 2019
Number of Employed Non-Clients	353	346
Number Employed 0-91 Days with Firm	2	4
Number Employed 92-365 Days with Firm	23	26
Number Employed 366+ Days with Firm	328	316
Associated Apple Health Care Clients	622	610
Family Medical/Pregnant Women	4	4
Children's Medical and SCHIP	603	593
New Adult	7	7
Persons with Disabilities	4	4
Other Coverage	4	2
Monthly Medical and MH Expenditures - All Funds	\$119,027	\$116,714
General Fund-Federal	\$64,606	\$62,965
General Fund-State and Other Sources	\$54,421	\$53,748

# **TOTAL**

	January 2019	April 2019
Number of Employed Clients/Non-Clients	666	675
Number Employed 0-91 Days with Firm	28	22
Number Employed 92-365 Days with Firm	98	111
Number Employed 366+ Days with Firm	540	542
Associated Apple Health Care Clients	1,486	1,533
Family Medical/Pregnant Women	123	125
Children's Medical and SCHIP	1,137	1,164
New Adult	212	232
Persons with Disabilities	10	10
Other Coverage	4	2
Monthly Medical and MH Expenditures - All Funds	\$368,713	\$383,146
General Fund-Federal	\$234,003	\$244,994
General Fund-State and Other Sources	\$134,710	\$138,152

#### 25. TRUEBLUE INC

### Clients and non-clients with dependents with Apple Health Care coverage, by type of coverage

Associated Apple Health Care clients and estimated medical and mental health expenditures PREPARED BY: DSHS Research and Data Analysis Division, September 2019

# Employed Apple Health Care (AHC) clients and their AHC-covered dependents

	January 2019	April 2019
Number of Employed Clients	637	556
Number Employed 0-91 Days with Firm	75	55
Number Employed 92-365 Days with Firm	254	213
Number Employed 366+ Days with Firm	308	288
Associated Apple Health Care Clients	792	667
Family Medical/Pregnant Women	61	44
Children's Medical and SCHIP	164	120
New Adult	540	481
Persons with Disabilities	26	21
Other Coverage	1	1
Monthly Medical and MH Expenditures - All Funds	\$324,704	\$278,572
General Fund-Federal	\$279,369	\$243,510
General Fund-State and Other Sources	\$45,335	\$35,062

# Non-client individuals with dependents with Apple Health Care coverage

	January 2019	April 2019
Number of Employed Non-Clients	77	69
Number Employed 0-91 Days with Firm	2	4
Number Employed 92-365 Days with Firm	14	9
Number Employed 366+ Days with Firm	61	56
Associated Apple Health Care Clients	129	117
Family Medical/Pregnant Women	4	1
Children's Medical and SCHIP	123	111
New Adult	2	5
Persons with Disabilities	0	0
Other Coverage	0	0
Monthly Medical and MH Expenditures - All Funds	\$25,160	\$22,956
General Fund-Federal	\$13,248	\$12,797
General Fund-State and Other Sources	\$11,912	\$10,159

# **TOTAL**

	January 2019	April 2019
Number of Employed Clients/Non-Clients	714	625
Number Employed 0-91 Days with Firm	77	59
Number Employed 92-365 Days with Firm	268	222
Number Employed 366+ Days with Firm	369	344
Associated Apple Health Care Clients	921	784
Family Medical/Pregnant Women	65	45
Children's Medical and SCHIP	287	231
New Adult	542	486
Persons with Disabilities	26	21
Other Coverage	1	1
Monthly Medical and MH Expenditures - All Funds	\$349,864	\$301,528
General Fund-Federal	\$292,617	\$256,306
General Fund-State and Other Sources	\$57,247	\$45,221

#### **26. ROSS STORES INC**

### Clients and non-clients with dependents with Apple Health Care coverage, by type of coverage

Associated Apple Health Care clients and estimated medical and mental health expenditures PREPARED BY: DSHS Research and Data Analysis Division, September 2019

# Employed Apple Health Care (AHC) clients and their AHC-covered dependents

	January 2019	April 2019
Number of Employed Clients	546	521
Number Employed 0-91 Days with Firm	45	24
Number Employed 92-365 Days with Firm	110	121
Number Employed 366+ Days with Firm	391	376
Associated Apple Health Care Clients	888	854
Family Medical/Pregnant Women	122	114
Children's Medical and SCHIP	364	359
New Adult	390	368
Persons with Disabilities	9	10
Other Coverage	3	3
Monthly Medical and MH Expenditures - All Funds	\$306,228	\$292,603
General Fund-Federal	\$237,465	\$225,960
General Fund-State and Other Sources	\$68,763	\$66,642

# Non-client individuals with dependents with Apple Health Care coverage

	January 2019	April 2019
Number of Employed Non-Clients	126	124
Number Employed 0-91 Days with Firm	2	1
Number Employed 92-365 Days with Firm	16	15
Number Employed 366+ Days with Firm	108	108
Associated Apple Health Care Clients	160	156
Family Medical/Pregnant Women	0	1
Children's Medical and SCHIP	158	153
New Adult	2	1
Persons with Disabilities	0	1
Other Coverage	0	0
Monthly Medical and MH Expenditures - All Funds	\$29,604	\$29,641
General Fund-Federal	\$15,887	\$15,637
General Fund-State and Other Sources	\$13,717	\$14,004

# **TOTAL**

	January 2019	April 2019
Number of Employed Clients/Non-Clients	672	645
Number Employed 0-91 Days with Firm	47	25
Number Employed 92-365 Days with Firm	126	136
Number Employed 366+ Days with Firm	499	484
Associated Apple Health Care Clients	1,048	1,010
Family Medical/Pregnant Women	122	115
Children's Medical and SCHIP	522	512
New Adult	392	369
Persons with Disabilities	9	11
Other Coverage	3	3
Monthly Medical and MH Expenditures - All Funds	\$335,832	\$322,244
General Fund-Federal	\$253,352	\$241,597
General Fund-State and Other Sources	\$82,480	\$80,647

#### 27. LOWE'S COMPANIES INC

### Clients and non-clients with dependents with Apple Health Care coverage, by type of coverage

Associated Apple Health Care clients and estimated medical and mental health expenditures PREPARED BY: DSHS Research and Data Analysis Division, September 2019

### Employed Apple Health Care (AHC) clients and their AHC-covered dependents

	January 2019	April 2019
Number of Employed Clients	452	429
Number Employed 0-91 Days with Firm	21	29
Number Employed 92-365 Days with Firm	124	88
Number Employed 366+ Days with Firm	307	312
Associated Apple Health Care Clients	876	841
Family Medical/Pregnant Women	85	79
Children's Medical and SCHIP	396	383
New Adult	358	346
Persons with Disabilities	34	31
Other Coverage	3	2
Monthly Medical and MH Expenditures - All Funds	\$296,330	\$283,848
General Fund-Federal	\$225,615	\$216,811
General Fund-State and Other Sources	\$70,716	\$67,037

# Non-client individuals with dependents with Apple Health Care coverage

	January 2019	April 2019
Number of Employed Non-Clients	207	206
Number Employed 0-91 Days with Firm	1	3
Number Employed 92-365 Days with Firm	19	22
Number Employed 366+ Days with Firm	187	181
Associated Apple Health Care Clients	342	346
Family Medical/Pregnant Women	10	10
Children's Medical and SCHIP	320	324
New Adult	10	10
Persons with Disabilities	1	1
Other Coverage	1	1
Monthly Medical and MH Expenditures - All Funds	\$68,290	\$69,200
General Fund-Federal	\$37,937	\$37,897
General Fund-State and Other Sources	\$30,353	\$31,304

# **TOTAL**

	January 2019	April 2019
Number of Employed Clients/Non-Clients	659	635
Number Employed 0-91 Days with Firm	22	32
Number Employed 92-365 Days with Firm	143	110
Number Employed 366+ Days with Firm	494	493
Associated Apple Health Care Clients	1,218	1,187
Family Medical/Pregnant Women	95	89
Children's Medical and SCHIP	716	707
New Adult	368	356
Persons with Disabilities	35	32
Other Coverage	4	3
Monthly Medical and MH Expenditures - All Funds	\$364,620	\$353,048
General Fund-Federal	\$263,551	\$254,707
General Fund-State and Other Sources	\$101,069	\$98,341

#### 28. COSTCO WHOLESALE CORPORATION

### Clients and non-clients with dependents with Apple Health Care coverage, by type of coverage

Associated Apple Health Care clients and estimated medical and mental health expenditures PREPARED BY: DSHS Research and Data Analysis Division, September 2019

### Employed Apple Health Care (AHC) clients and their AHC-covered dependents

	January 2019	April 2019
Number of Employed Clients	363	334
Number Employed 0-91 Days with Firm	45	3
Number Employed 92-365 Days with Firm	74	85
Number Employed 366+ Days with Firm	244	246
Associated Apple Health Care Clients	792	765
Family Medical/Pregnant Women	90	91
Children's Medical and SCHIP	405	406
New Adult	281	252
Persons with Disabilities	16	16
Other Coverage	0	0
Monthly Medical and MH Expenditures - All Funds	\$250,880	\$238,403
General Fund-Federal	\$186,447	\$173,786
General Fund-State and Other Sources	\$64,433	\$64,618

# Non-client individuals with dependents with Apple Health Care coverage

	January 2019	April 2019
Number of Employed Non-Clients	300	287
Number Employed 0-91 Days with Firm	4	0
Number Employed 92-365 Days with Firm	26	16
Number Employed 366+ Days with Firm	270	271
Associated Apple Health Care Clients	615	581
Family Medical/Pregnant Women	10	8
Children's Medical and SCHIP	588	559
New Adult	11	8
Persons with Disabilities	6	6
Other Coverage	0	0
Monthly Medical and MH Expenditures - All Funds	\$121,738	\$114,224
General Fund-Federal	\$64,721	\$60,319
General Fund-State and Other Sources	\$57,017	\$53,906

# **TOTAL**

	January 2019	April 2019
Number of Employed Clients/Non-Clients	663	621
Number Employed 0-91 Days with Firm	49	3
Number Employed 92-365 Days with Firm	100	101
Number Employed 366+ Days with Firm	514	517
Associated Apple Health Care Clients	1,407	1,346
Family Medical/Pregnant Women	100	99
Children's Medical and SCHIP	993	965
New Adult	292	260
Persons with Disabilities	22	22
Other Coverage	0	0
Monthly Medical and MH Expenditures - All Funds	\$372,618	\$352,628
General Fund-Federal	\$251,168	\$234,104
General Fund-State and Other Sources	\$121,450	\$118,523

#### 29. STEMILT GROWERS INC

### Clients and non-clients with dependents with Apple Health Care coverage, by type of coverage

Associated Apple Health Care clients and estimated medical and mental health expenditures PREPARED BY: DSHS Research and Data Analysis Division, September 2019

### Employed Apple Health Care (AHC) clients and their AHC-covered dependents

	January 2019	April 2019
Number of Employed Clients	126	127
Number Employed 0-91 Days with Firm	1	4
Number Employed 92-365 Days with Firm	15	12
Number Employed 366+ Days with Firm	110	111
Associated Apple Health Care Clients	279	292
Family Medical/Pregnant Women	16	13
Children's Medical and SCHIP	163	174
New Adult	97	103
Persons with Disabilities	2	2
Other Coverage	1	0
Monthly Medical and MH Expenditures - All Funds	\$82,924	\$85,810
General Fund-Federal	\$62,279	\$64,924
General Fund-State and Other Sources	\$20,644	\$20,886

# Non-client individuals with dependents with Apple Health Care coverage

	January 2019	April 2019
Number of Employed Non-Clients	498	508
Number Employed 0-91 Days with Firm	5	24
Number Employed 92-365 Days with Firm	29	22
Number Employed 366+ Days with Firm	464	462
Associated Apple Health Care Clients	923	943
Family Medical/Pregnant Women	4	9
Children's Medical and SCHIP	906	922
New Adult	13	12
Persons with Disabilities	0	0
Other Coverage	0	0
Monthly Medical and MH Expenditures - All Funds	\$170,293	\$175,258
General Fund-Federal	\$87,577	\$89,752
General Fund-State and Other Sources	\$82,716	\$85,506

# **TOTAL**

	January 2019	April 2019
Number of Employed Clients/Non-Clients	624	635
Number Employed 0-91 Days with Firm	6	28
Number Employed 92-365 Days with Firm	44	34
Number Employed 366+ Days with Firm	574	573
Associated Apple Health Care Clients	1,202	1,235
Family Medical/Pregnant Women	20	22
Children's Medical and SCHIP	1,069	1,096
New Adult	110	115
Persons with Disabilities	2	2
Other Coverage	1	0
Monthly Medical and MH Expenditures - All Funds	\$253,217	\$261,068
General Fund-Federal	\$149,856	\$154,676
General Fund-State and Other Sources	\$103,361	\$106,392

#### 29. UNITED PARCEL SERVICE INC

### Clients and non-clients with dependents with Apple Health Care coverage, by type of coverage

Associated Apple Health Care clients and estimated medical and mental health expenditures PREPARED BY: DSHS Research and Data Analysis Division, September 2019

### Employed Apple Health Care (AHC) clients and their AHC-covered dependents

	January 2019	April 2019
Number of Employed Clients	527	452
Number Employed 0-91 Days with Firm	152	14
Number Employed 92-365 Days with Firm	103	181
Number Employed 366+ Days with Firm	272	257
Associated Apple Health Care Clients	885	774
Family Medical/Pregnant Women	97	81
Children's Medical and SCHIP	346	309
New Adult	435	378
Persons with Disabilities	7	6
Other Coverage	0	0
Monthly Medical and MH Expenditures - All Funds	\$310,461	\$269,747
General Fund-Federal	\$249,551	\$216,778
General Fund-State and Other Sources	\$60,910	\$52,969

# Non-client individuals with dependents with Apple Health Care coverage

	January 2019	April 2019
Number of Employed Non-Clients	144	136
Number Employed 0-91 Days with Firm	7	2
Number Employed 92-365 Days with Firm	14	19
Number Employed 366+ Days with Firm	123	115
Associated Apple Health Care Clients	230	233
Family Medical/Pregnant Women	10	7
Children's Medical and SCHIP	210	219
New Adult	8	5
Persons with Disabilities	2	2
Other Coverage	0	0
Monthly Medical and MH Expenditures - All Funds	\$48,455	\$47,213
General Fund-Federal	\$26,275	\$24,977
General Fund-State and Other Sources	\$22,180	\$22,236

# **TOTAL**

	January 2019	April 2019
Number of Employed Clients/Non-Clients	671	588
Number Employed 0-91 Days with Firm	159	16
Number Employed 92-365 Days with Firm	117	200
Number Employed 366+ Days with Firm	395	372
Associated Apple Health Care Clients	1,115	1,007
Family Medical/Pregnant Women	107	88
Children's Medical and SCHIP	556	528
New Adult	443	383
Persons with Disabilities	9	8
Other Coverage	0	0
Monthly Medical and MH Expenditures - All Funds	\$358,916	\$316,960
General Fund-Federal	\$275,826	\$241,755
General Fund-State and Other Sources	\$83,090	\$75,205

#### 31. DINE BRANDS GLOBAL INC

### Clients and non-clients with dependents with Apple Health Care coverage, by type of coverage

Associated Apple Health Care clients and estimated medical and mental health expenditures PREPARED BY: DSHS Research and Data Analysis Division, September 2019

### Employed Apple Health Care (AHC) clients and their AHC-covered dependents

	January 2019	April 2019
Number of Employed Clients	377	359
Number Employed 0-91 Days with Firm	26	22
Number Employed 92-365 Days with Firm	80	87
Number Employed 366+ Days with Firm	271	250
Associated Apple Health Care Clients	710	657
Family Medical/Pregnant Women	80	73
Children's Medical and SCHIP	344	309
New Adult	278	266
Persons with Disabilities	8	9
Other Coverage	0	0
Monthly Medical and MH Expenditures - All Funds	\$231,980	\$217,860
General Fund-Federal	\$176,268	\$166,606
General Fund-State and Other Sources	\$55,712	\$51,253

# Non-client individuals with dependents with Apple Health Care coverage

	January 2019	April 2019
Number of Employed Non-Clients	257	257
Number Employed 0-91 Days with Firm	1	5
Number Employed 92-365 Days with Firm	5	8
Number Employed 366+ Days with Firm	251	244
Associated Apple Health Care Clients	451	452
Family Medical/Pregnant Women	4	3
Children's Medical and SCHIP	442	442
New Adult	5	6
Persons with Disabilities	0	1
Other Coverage	0	0
Monthly Medical and MH Expenditures - All Funds	\$83,904	\$85,043
General Fund-Federal	\$44,423	\$44,798
General Fund-State and Other Sources	\$39,480	\$40,246

# **TOTAL**

	January 2019	April 2019
Number of Employed Clients/Non-Clients	634	616
Number Employed 0-91 Days with Firm	27	27
Number Employed 92-365 Days with Firm	85	95
Number Employed 366+ Days with Firm	522	494
Associated Apple Health Care Clients	1,161	1,109
Family Medical/Pregnant Women	84	76
Children's Medical and SCHIP	786	751
New Adult	283	272
Persons with Disabilities	8	10
Other Coverage	0	0
Monthly Medical and MH Expenditures - All Funds	\$315,883	\$302,903
General Fund-Federal	\$220,692	\$211,404
General Fund-State and Other Sources	\$95,192	\$91,499

#### 32. US POSTAL SERVICE

### Clients and non-clients with dependents with Apple Health Care coverage, by type of coverage

Associated Apple Health Care clients and estimated medical and mental health expenditures PREPARED BY: DSHS Research and Data Analysis Division, September 2019

# Employed Apple Health Care (AHC) clients and their AHC-covered dependents

	January 2019	April 2019
Number of Employed Clients	309	285
Number Employed 0-91 Days with Firm	29	17
Number Employed 92-365 Days with Firm	48	59
Number Employed 366+ Days with Firm	232	209
Associated Apple Health Care Clients	917	848
Family Medical/Pregnant Women	106	96
Children's Medical and SCHIP	524	487
New Adult	285	262
Persons with Disabilities	1	2
Other Coverage	1	1
Monthly Medical and MH Expenditures - All Funds	\$274,008	\$253,191
General Fund-Federal	\$198,673	\$183,277
General Fund-State and Other Sources	\$75,335	\$69,914

# Non-client individuals with dependents with Apple Health Care coverage

	January 2019	April 2019
Number of Employed Non-Clients	303	320
Number Employed 0-91 Days with Firm	2	4
Number Employed 92-365 Days with Firm	21	21
Number Employed 366+ Days with Firm	280	295
Associated Apple Health Care Clients	635	669
Family Medical/Pregnant Women	6	7
Children's Medical and SCHIP	614	645
New Adult	12	14
Persons with Disabilities	2	2
Other Coverage	1	1
Monthly Medical and MH Expenditures - All Funds	\$121,700	\$128,734
General Fund-Federal	\$66,035	\$69,986
General Fund-State and Other Sources	\$55,665	\$58,748

# **TOTAL**

	January 2019	April 2019
Number of Employed Clients/Non-Clients	612	605
Number Employed 0-91 Days with Firm	31	21
Number Employed 92-365 Days with Firm	69	80
Number Employed 366+ Days with Firm	512	504
Associated Apple Health Care Clients	1,552	1,517
Family Medical/Pregnant Women	112	103
Children's Medical and SCHIP	1,138	1,132
New Adult	297	276
Persons with Disabilities	3	4
Other Coverage	2	2
Monthly Medical and MH Expenditures - All Funds	\$395,708	\$381,926
General Fund-Federal	\$264,708	\$253,263
General Fund-State and Other Sources	\$131,000	\$128,662

#### 33. UNIVERSITY OF WASHINGTON

### Clients and non-clients with dependents with Apple Health Care coverage, by type of coverage

Associated Apple Health Care clients and estimated medical and mental health expenditures PREPARED BY: DSHS Research and Data Analysis Division, September 2019

### Employed Apple Health Care (AHC) clients and their AHC-covered dependents

	January 2019	April 2019
Number of Employed Clients	368	364
Number Employed 0-91 Days with Firm	13	11
Number Employed 92-365 Days with Firm	63	60
Number Employed 366+ Days with Firm	292	293
Associated Apple Health Care Clients	602	621
Family Medical/Pregnant Women	66	71
Children's Medical and SCHIP	212	225
New Adult	308	310
Persons with Disabilities	15	14
Other Coverage	1	1
Monthly Medical and MH Expenditures - All Funds	\$216,142	\$220,817
General Fund-Federal	\$174,809	\$177,555
General Fund-State and Other Sources	\$41,332	\$43,262

# Non-client individuals with dependents with Apple Health Care coverage

	January 2019	April 2019
Number of Employed Non-Clients	234	226
Number Employed 0-91 Days with Firm	2	2
Number Employed 92-365 Days with Firm	15	17
Number Employed 366+ Days with Firm	217	207
Associated Apple Health Care Clients	414	410
Family Medical/Pregnant Women	4	3
Children's Medical and SCHIP	395	390
New Adult	9	9
Persons with Disabilities	5	5
Other Coverage	1	3
Monthly Medical and MH Expenditures - All Funds	\$82,451	\$81,921
General Fund-Federal	\$43,626	\$43,364
General Fund-State and Other Sources	\$38,825	\$38,557

# **TOTAL**

	January 2019	April 2019
Number of Employed Clients/Non-Clients	602	590
Number Employed 0-91 Days with Firm	15	13
Number Employed 92-365 Days with Firm	78	77
Number Employed 366+ Days with Firm	509	500
Associated Apple Health Care Clients	1,016	1,031
Family Medical/Pregnant Women	70	74
Children's Medical and SCHIP	607	615
New Adult	317	319
Persons with Disabilities	20	19
Other Coverage	2	4
Monthly Medical and MH Expenditures - All Funds	\$298,592	\$302,738
General Fund-Federal	\$218,435	\$220,919
General Fund-State and Other Sources	\$80,157	\$81,820

#### 34. MACY'S INC

### Clients and non-clients with dependents with Apple Health Care coverage, by type of coverage

Associated Apple Health Care clients and estimated medical and mental health expenditures PREPARED BY: DSHS Research and Data Analysis Division, September 2019

# Employed Apple Health Care (AHC) clients and their AHC-covered dependents

	January 2019	April 2019
Number of Employed Clients	412	403
Number Employed 0-91 Days with Firm	37	15
Number Employed 92-365 Days with Firm	50	83
Number Employed 366+ Days with Firm	325	305
Associated Apple Health Care Clients	614	635
Family Medical/Pregnant Women	50	61
Children's Medical and SCHIP	219	244
New Adult	326	314
Persons with Disabilities	18	14
Other Coverage	1	2
Monthly Medical and MH Expenditures - All Funds	\$223,932	\$225,070
General Fund-Federal	\$182,525	\$180,421
General Fund-State and Other Sources	\$41,407	\$44,649

# Non-client individuals with dependents with Apple Health Care coverage

	January 2019	April 2019
Number of Employed Non-Clients	180	174
Number Employed 0-91 Days with Firm	1	2
Number Employed 92-365 Days with Firm	5	4
Number Employed 366+ Days with Firm	174	168
Associated Apple Health Care Clients	240	238
Family Medical/Pregnant Women	3	3
Children's Medical and SCHIP	229	229
New Adult	5	4
Persons with Disabilities	2	2
Other Coverage	1	0
Monthly Medical and MH Expenditures - All Funds	\$47,243	\$46,436
General Fund-Federal	\$25,626	\$25,149
General Fund-State and Other Sources	\$21,617	\$21,287

# **TOTAL**

	January 2019	April 2019
Number of Employed Clients/Non-Clients	592	577
Number Employed 0-91 Days with Firm	38	17
Number Employed 92-365 Days with Firm	55	87
Number Employed 366+ Days with Firm	499	473
Associated Apple Health Care Clients	854	873
Family Medical/Pregnant Women	53	64
Children's Medical and SCHIP	448	473
New Adult	331	318
Persons with Disabilities	20	16
Other Coverage	2	2
Monthly Medical and MH Expenditures - All Funds	\$271,174	\$271,506
General Fund-Federal	\$208,150	\$205,570
General Fund-State and Other Sources	\$63,024	\$65,935

#### 35. THE WENDYS COMPANY

### Clients and non-clients with dependents with Apple Health Care coverage, by type of coverage

Associated Apple Health Care clients and estimated medical and mental health expenditures PREPARED BY: DSHS Research and Data Analysis Division, September 2019

# Employed Apple Health Care (AHC) clients and their AHC-covered dependents

	January 2019	April 2019
Number of Employed Clients	396	393
Number Employed 0-91 Days with Firm	33	32
Number Employed 92-365 Days with Firm	120	124
Number Employed 366+ Days with Firm	243	237
Associated Apple Health Care Clients	581	562
Family Medical/Pregnant Women	71	61
Children's Medical and SCHIP	259	246
New Adult	235	239
Persons with Disabilities	16	15
Other Coverage	0	1
Monthly Medical and MH Expenditures - All Funds	\$199,102	\$194,049
General Fund-Federal	\$150,532	\$148,828
General Fund-State and Other Sources	\$48,570	\$45,221

# Non-client individuals with dependents with Apple Health Care coverage

	January 2019	April 2019
Number of Employed Non-Clients	187	189
Number Employed 0-91 Days with Firm	1	3
Number Employed 92-365 Days with Firm	12	11
Number Employed 366+ Days with Firm	174	175
Associated Apple Health Care Clients	259	263
Family Medical/Pregnant Women	1	2
Children's Medical and SCHIP	258	260
New Adult	0	1
Persons with Disabilities	0	0
Other Coverage	0	0
Monthly Medical and MH Expenditures - All Funds	\$46,710	\$47,982
General Fund-Federal	\$23,198	\$24,051
General Fund-State and Other Sources	\$23,512	\$23,931

# **TOTAL**

	January 2019	April 2019
Number of Employed Clients/Non-Clients	583	582
Number Employed 0-91 Days with Firm	34	35
Number Employed 92-365 Days with Firm	132	135
Number Employed 366+ Days with Firm	417	412
Associated Apple Health Care Clients	840	825
Family Medical/Pregnant Women	72	63
Children's Medical and SCHIP	517	506
New Adult	235	240
Persons with Disabilities	16	15
Other Coverage	0	1
Monthly Medical and MH Expenditures - All Funds	\$245,812	\$242,031
General Fund-Federal	\$173,730	\$172,879
General Fund-State and Other Sources	\$72,082	\$69,152

#### **36. WALGREENS BOOTS ALLIANCE**

### Clients and non-clients with dependents with Apple Health Care coverage, by type of coverage

Associated Apple Health Care clients and estimated medical and mental health expenditures PREPARED BY: DSHS Research and Data Analysis Division, September 2019

### Employed Apple Health Care (AHC) clients and their AHC-covered dependents

	January 2019	April 2019
Number of Employed Clients	367	370
Number Employed 0-91 Days with Firm	9	14
Number Employed 92-365 Days with Firm	69	60
Number Employed 366+ Days with Firm	289	296
Associated Apple Health Care Clients	654	670
Family Medical/Pregnant Women	55	64
Children's Medical and SCHIP	294	304
New Adult	250	247
Persons with Disabilities	52	52
Other Coverage	3	3
Monthly Medical and MH Expenditures - All Funds	\$236,484	\$241,044
General Fund-Federal	\$172,315	\$173,945
General Fund-State and Other Sources	\$64,169	\$67,099

# Non-client individuals with dependents with Apple Health Care coverage

	January 2019	April 2019
Number of Employed Non-Clients	205	204
Number Employed 0-91 Days with Firm	1	1
Number Employed 92-365 Days with Firm	5	3
Number Employed 366+ Days with Firm	199	200
Associated Apple Health Care Clients	337	327
Family Medical/Pregnant Women	1	1
Children's Medical and SCHIP	327	316
New Adult	7	6
Persons with Disabilities	2	3
Other Coverage	0	1
Monthly Medical and MH Expenditures - All Funds	\$64,649	\$63,440
General Fund-Federal	\$35,240	\$34,427
General Fund-State and Other Sources	\$29,408	\$29,013

# **TOTAL**

	January 2019	April 2019
Number of Employed Clients/Non-Clients	572	574
Number Employed 0-91 Days with Firm	10	15
Number Employed 92-365 Days with Firm	74	63
Number Employed 366+ Days with Firm	488	496
Associated Apple Health Care Clients	991	997
Family Medical/Pregnant Women	56	65
Children's Medical and SCHIP	621	620
New Adult	257	253
Persons with Disabilities	54	55
Other Coverage	3	4
Monthly Medical and MH Expenditures - All Funds	\$301,133	\$304,484
General Fund-Federal	\$207,556	\$208,371
General Fund-State and Other Sources	\$93,577	\$96,112

#### **37. ALLEGIS GROUP**

### Clients and non-clients with dependents with Apple Health Care coverage, by type of coverage

Associated Apple Health Care clients and estimated medical and mental health expenditures PREPARED BY: DSHS Research and Data Analysis Division, September 2019

# Employed Apple Health Care (AHC) clients and their AHC-covered dependents

	January 2019	April 2019
Number of Employed Clients	348	310
Number Employed 0-91 Days with Firm	49	38
Number Employed 92-365 Days with Firm	152	130
Number Employed 366+ Days with Firm	147	142
Associated Apple Health Care Clients	752	636
Family Medical/Pregnant Women	130	94
Children's Medical and SCHIP	346	283
New Adult	272	255
Persons with Disabilities	4	4
Other Coverage	0	0
Monthly Medical and MH Expenditures - All Funds	\$248,677	\$213,123
General Fund-Federal	\$183,254	\$161,791
General Fund-State and Other Sources	\$65,422	\$51,331

# Non-client individuals with dependents with Apple Health Care coverage

	January 2019	April 2019
Number of Employed Non-Clients	227	233
Number Employed 0-91 Days with Firm	7	5
Number Employed 92-365 Days with Firm	44	46
Number Employed 366+ Days with Firm	176	182
Associated Apple Health Care Clients	410	409
Family Medical/Pregnant Women	9	8
Children's Medical and SCHIP	388	386
New Adult	13	14
Persons with Disabilities	0	1
Other Coverage	0	0
Monthly Medical and MH Expenditures - All Funds	\$80,306	\$80,793
General Fund-Federal	\$44,766	\$45,143
General Fund-State and Other Sources	\$35,541	\$35,650

# **TOTAL**

	January 2019	April 2019
Number of Employed Clients/Non-Clients	575	543
Number Employed 0-91 Days with Firm	56	43
Number Employed 92-365 Days with Firm	196	176
Number Employed 366+ Days with Firm	323	324
Associated Apple Health Care Clients	1,162	1,045
Family Medical/Pregnant Women	139	102
Children's Medical and SCHIP	734	669
New Adult	285	269
Persons with Disabilities	4	5
Other Coverage	0	0
Monthly Medical and MH Expenditures - All Funds	\$328,983	\$293,916
General Fund-Federal	\$228,020	\$206,934
General Fund-State and Other Sources	\$100,963	\$86,981

#### 38. CORPORATION FOR NATIONAL AND COMMUNITY SERVICE

# Clients and non-clients with dependents with Apple Health Care coverage, by type of coverage

Associated Apple Health Care clients and estimated medical and mental health expenditures PREPARED BY: DSHS Research and Data Analysis Division, September 2019

# Employed Apple Health Care (AHC) clients and their AHC-covered dependents

	January 2019	April 2019
Number of Employed Clients	530	503
Number Employed 0-91 Days with Firm	18	16
Number Employed 92-365 Days with Firm	137	138
Number Employed 366+ Days with Firm	375	349
Associated Apple Health Care Clients	621	585
Family Medical/Pregnant Women	40	35
Children's Medical and SCHIP	92	84
New Adult	483	461
Persons with Disabilities	4	4
Other Coverage	2	1
Monthly Medical and MH Expenditures - All Funds	\$257,334	\$243,518
General Fund-Federal	\$233,265	\$221,652
General Fund-State and Other Sources	\$24,070	\$21,867

# Non-client individuals with dependents with Apple Health Care coverage

	January 2019	April 2019
Number of Employed Non-Clients	40	41
Number Employed 0-91 Days with Firm	0	0
Number Employed 92-365 Days with Firm	2	2
Number Employed 366+ Days with Firm	38	39
Associated Apple Health Care Clients	43	46
Family Medical/Pregnant Women	1	2
Children's Medical and SCHIP	40	41
New Adult	2	3
Persons with Disabilities	0	0
Other Coverage	0	0
Monthly Medical and MH Expenditures - All Funds	\$8,570	\$9,678
General Fund-Federal	\$5,032	\$5,750
General Fund-State and Other Sources	\$3,539	\$3,928

# **TOTAL**

	January 2019	April 2019
Number of Employed Clients/Non-Clients	570	544
Number Employed 0-91 Days with Firm	18	16
Number Employed 92-365 Days with Firm	139	140
Number Employed 366+ Days with Firm	413	388
Associated Apple Health Care Clients	664	631
Family Medical/Pregnant Women	41	37
Children's Medical and SCHIP	132	125
New Adult	485	464
Persons with Disabilities	4	4
Other Coverage	2	1
Monthly Medical and MH Expenditures - All Funds	\$265,904	\$253,196
General Fund-Federal	\$238,296	\$227,402
General Fund-State and Other Sources	\$27,608	\$25,794

#### 39. CATHOLIC COMMUNITY SERVICES

### Clients and non-clients with dependents with Apple Health Care coverage, by type of coverage

Associated Apple Health Care clients and estimated medical and mental health expenditures PREPARED BY: DSHS Research and Data Analysis Division, September 2019

### Employed Apple Health Care (AHC) clients and their AHC-covered dependents

	January 2019	April 2019
Number of Employed Clients	347	332
Number Employed 0-91 Days with Firm	19	14
Number Employed 92-365 Days with Firm	78	62
Number Employed 366+ Days with Firm	250	256
Associated Apple Health Care Clients	694	703
Family Medical/Pregnant Women	88	84
Children's Medical and SCHIP	362	375
New Adult	225	224
Persons with Disabilities	13	13
Other Coverage	6	7
Monthly Medical and MH Expenditures - All Funds	\$217,090	\$217,531
General Fund-Federal	\$156,691	\$156,629
General Fund-State and Other Sources	\$60,399	\$60,901

# Non-client individuals with dependents with Apple Health Care coverage

	January 2019	April 2019
Number of Employed Non-Clients	217	211
Number Employed 0-91 Days with Firm	0	1
Number Employed 92-365 Days with Firm	17	9
Number Employed 366+ Days with Firm	200	201
Associated Apple Health Care Clients	329	317
Family Medical/Pregnant Women	2	3
Children's Medical and SCHIP	313	304
New Adult	13	9
Persons with Disabilities	0	0
Other Coverage	1	1
Monthly Medical and MH Expenditures - All Funds	\$63,870	\$60,915
General Fund-Federal	\$36,138	\$33,663
General Fund-State and Other Sources	\$27,732	\$27,252

# **TOTAL**

	January 2019	April 2019
Number of Employed Clients/Non-Clients	564	543
Number Employed 0-91 Days with Firm	19	15
Number Employed 92-365 Days with Firm	95	71
Number Employed 366+ Days with Firm	450	457
Associated Apple Health Care Clients	1,023	1,020
Family Medical/Pregnant Women	90	87
Children's Medical and SCHIP	675	679
New Adult	238	233
Persons with Disabilities	13	13
Other Coverage	7	8
Monthly Medical and MH Expenditures - All Funds	\$280,960	\$278,446
General Fund-Federal	\$192,829	\$190,292
General Fund-State and Other Sources	\$88,131	\$88,154

#### **40. ABM INDUSTRIES INCORPORATED**

### Clients and non-clients with dependents with Apple Health Care coverage, by type of coverage

Associated Apple Health Care clients and estimated medical and mental health expenditures PREPARED BY: DSHS Research and Data Analysis Division, September 2019

### Employed Apple Health Care (AHC) clients and their AHC-covered dependents

	January 2019	April 2019
Number of Employed Clients	303	308
Number Employed 0-91 Days with Firm	16	19
Number Employed 92-365 Days with Firm	84	85
Number Employed 366+ Days with Firm	203	204
Associated Apple Health Care Clients	766	773
Family Medical/Pregnant Women	70	67
Children's Medical and SCHIP	428	430
New Adult	256	264
Persons with Disabilities	12	12
Other Coverage	0	0
Monthly Medical and MH Expenditures - All Funds	\$235,108	\$237,771
General Fund-Federal	\$172,892	\$175,958
General Fund-State and Other Sources	\$62,216	\$61,813

# Non-client individuals with dependents with Apple Health Care coverage

	January 2019	April 2019
Number of Employed Non-Clients	232	239
Number Employed 0-91 Days with Firm	6	6
Number Employed 92-365 Days with Firm	22	33
Number Employed 366+ Days with Firm	204	200
Associated Apple Health Care Clients	410	423
Family Medical/Pregnant Women	12	10
Children's Medical and SCHIP	383	396
New Adult	12	14
Persons with Disabilities	1	1
Other Coverage	2	2
Monthly Medical and MH Expenditures - All Funds	\$81,875	\$84,340
General Fund-Federal	\$44,444	\$45,979
General Fund-State and Other Sources	\$37,430	\$38,361

# **TOTAL**

	January 2019	April 2019
Number of Employed Clients/Non-Clients	535	547
Number Employed 0-91 Days with Firm	22	25
Number Employed 92-365 Days with Firm	106	118
Number Employed 366+ Days with Firm	407	404
Associated Apple Health Care Clients	1,176	1,196
Family Medical/Pregnant Women	82	77
Children's Medical and SCHIP	811	826
New Adult	268	278
Persons with Disabilities	13	13
Other Coverage	2	2
Monthly Medical and MH Expenditures - All Funds	\$316,982	\$322,111
General Fund-Federal	\$217,336	\$221,938
General Fund-State and Other Sources	\$99,646	\$100,173

#### **41. HILTON WORLDWIDE**

# Clients and non-clients with dependents with Apple Health Care coverage, by type of coverage

Associated Apple Health Care clients and estimated medical and mental health expenditures PREPARED BY: DSHS Research and Data Analysis Division, September 2019

# Employed Apple Health Care (AHC) clients and their AHC-covered dependents

	January 2019	April 2019
Number of Employed Clients	279	273
Number Employed 0-91 Days with Firm	17	20
Number Employed 92-365 Days with Firm	95	65
Number Employed 366+ Days with Firm	167	188
Associated Apple Health Care Clients	664	597
Family Medical/Pregnant Women	78	68
Children's Medical and SCHIP	368	317
New Adult	208	199
Persons with Disabilities	9	11
Other Coverage	1	2
Monthly Medical and MH Expenditures - All Funds	\$203,763	\$187,415
General Fund-Federal	\$146,902	\$136,684
General Fund-State and Other Sources	\$56,861	\$50,731

# Non-client individuals with dependents with Apple Health Care coverage

	January 2019	April 2019
Number of Employed Non-Clients	256	260
Number Employed 0-91 Days with Firm	3	4
Number Employed 92-365 Days with Firm	24	23
Number Employed 366+ Days with Firm	229	233
Associated Apple Health Care Clients	403	414
Family Medical/Pregnant Women	4	4
Children's Medical and SCHIP	388	401
New Adult	9	8
Persons with Disabilities	2	0
Other Coverage	0	1
Monthly Medical and MH Expenditures - All Funds	\$77,852	\$78,475
General Fund-Federal	\$40,865	\$41,085
General Fund-State and Other Sources	\$36,987	\$37,390

# **TOTAL**

	January 2019	April 2019
Number of Employed Clients/Non-Clients	535	533
Number Employed 0-91 Days with Firm	20	24
Number Employed 92-365 Days with Firm	119	88
Number Employed 366+ Days with Firm	396	421
Associated Apple Health Care Clients	1,067	1,011
Family Medical/Pregnant Women	82	72
Children's Medical and SCHIP	756	718
New Adult	217	207
Persons with Disabilities	11	11
Other Coverage	1	3
Monthly Medical and MH Expenditures - All Funds	\$281,615	\$265,890
General Fund-Federal	\$187,767	\$177,770
General Fund-State and Other Sources	\$93,848	\$88,120

#### **42. TJX COMPANIES INC**

### Clients and non-clients with dependents with Apple Health Care coverage, by type of coverage

Associated Apple Health Care clients and estimated medical and mental health expenditures PREPARED BY: DSHS Research and Data Analysis Division, September 2019

# Employed Apple Health Care (AHC) clients and their AHC-covered dependents

	January 2019	April 2019
Number of Employed Clients	450	455
Number Employed 0-91 Days with Firm	33	14
Number Employed 92-365 Days with Firm	96	133
Number Employed 366+ Days with Firm	321	308
Associated Apple Health Care Clients	613	621
Family Medical/Pregnant Women	75	70
Children's Medical and SCHIP	209	215
New Adult	276	279
Persons with Disabilities	51	53
Other Coverage	2	4
Monthly Medical and MH Expenditures - All Funds	\$239,751	\$242,398
General Fund-Federal	\$179,579	\$181,464
General Fund-State and Other Sources	\$60,172	\$60,935

# Non-client individuals with dependents with Apple Health Care coverage

	January 2019	April 2019
Number of Employed Non-Clients	77	76
Number Employed 0-91 Days with Firm	0	1
Number Employed 92-365 Days with Firm	5	5
Number Employed 366+ Days with Firm	72	70
Associated Apple Health Care Clients	106	101
Family Medical/Pregnant Women	2	2
Children's Medical and SCHIP	104	99
New Adult	0	0
Persons with Disabilities	0	0
Other Coverage	0	0
Monthly Medical and MH Expenditures - All Funds	\$19,860	\$18,944
General Fund-Federal	\$10,191	\$9,733
General Fund-State and Other Sources	\$9,669	\$9,211

# **TOTAL**

	January 2019	April 2019
Number of Employed Clients/Non-Clients	527	531
Number Employed 0-91 Days with Firm	33	15
Number Employed 92-365 Days with Firm	101	138
Number Employed 366+ Days with Firm	393	378
Associated Apple Health Care Clients	719	722
Family Medical/Pregnant Women	77	72
Children's Medical and SCHIP	313	314
New Adult	276	279
Persons with Disabilities	51	53
Other Coverage	2	4
Monthly Medical and MH Expenditures - All Funds	\$259,611	\$261,342
General Fund-Federal	\$189,769	\$191,196
General Fund-State and Other Sources	\$69,842	\$70,146

#### **43. BERKSHIRE HATHAWAY**

### Clients and non-clients with dependents with Apple Health Care coverage, by type of coverage

Associated Apple Health Care clients and estimated medical and mental health expenditures PREPARED BY: DSHS Research and Data Analysis Division, September 2019

### Employed Apple Health Care (AHC) clients and their AHC-covered dependents

	January 2019	April 2019
Number of Employed Clients	419	398
Number Employed 0-91 Days with Firm	18	29
Number Employed 92-365 Days with Firm	102	85
Number Employed 366+ Days with Firm	299	284
Associated Apple Health Care Clients	556	529
Family Medical/Pregnant Women	67	59
Children's Medical and SCHIP	221	205
New Adult	259	256
Persons with Disabilities	9	9
Other Coverage	0	0
Monthly Medical and MH Expenditures - All Funds	\$195,907	\$187,657
General Fund-Federal	\$153,999	\$149,306
General Fund-State and Other Sources	\$41,908	\$38,351

# Non-client individuals with dependents with Apple Health Care coverage

	January 2019	April 2019
Number of Employed Non-Clients	97	107
Number Employed 0-91 Days with Firm	5	0
Number Employed 92-365 Days with Firm	6	11
Number Employed 366+ Days with Firm	86	96
Associated Apple Health Care Clients	127	141
Family Medical/Pregnant Women	0	2
Children's Medical and SCHIP	124	137
New Adult	3	2
Persons with Disabilities	0	0
Other Coverage	0	0
Monthly Medical and MH Expenditures - All Funds	\$23,730	\$26,599
General Fund-Federal	\$12,758	\$14,058
General Fund-State and Other Sources	\$10,972	\$12,541

# **TOTAL**

	January 2019	April 2019
Number of Employed Clients/Non-Clients	516	505
Number Employed 0-91 Days with Firm	23	29
Number Employed 92-365 Days with Firm	108	96
Number Employed 366+ Days with Firm	385	380
Associated Apple Health Care Clients	683	670
Family Medical/Pregnant Women	67	61
Children's Medical and SCHIP	345	342
New Adult	262	258
Persons with Disabilities	9	9
Other Coverage	0	0
Monthly Medical and MH Expenditures - All Funds	\$219,637	\$214,255
General Fund-Federal	\$166,756	\$163,364
General Fund-State and Other Sources	\$52,881	\$50,892

#### 44. WASHINGTON STATE UNIVERSITY

### Clients and non-clients with dependents with Apple Health Care coverage, by type of coverage

Associated Apple Health Care clients and estimated medical and mental health expenditures PREPARED BY: DSHS Research and Data Analysis Division, September 2019

### Employed Apple Health Care (AHC) clients and their AHC-covered dependents

	January 2019	April 2019
Number of Employed Clients	338	340
Number Employed 0-91 Days with Firm	5	7
Number Employed 92-365 Days with Firm	69	71
Number Employed 366+ Days with Firm	264	262
Associated Apple Health Care Clients	522	542
Family Medical/Pregnant Women	47	58
Children's Medical and SCHIP	162	178
New Adult	301	294
Persons with Disabilities	12	12
Other Coverage	0	0
Monthly Medical and MH Expenditures - All Funds	\$196,408	\$201,149
General Fund-Federal	\$163,469	\$164,374
General Fund-State and Other Sources	\$32,938	\$36,775

# Non-client individuals with dependents with Apple Health Care coverage

	January 2019	April 2019
Number of Employed Non-Clients	167	150
Number Employed 0-91 Days with Firm	1	0
Number Employed 92-365 Days with Firm	14	14
Number Employed 366+ Days with Firm	152	136
Associated Apple Health Care Clients	285	248
Family Medical/Pregnant Women	5	3
Children's Medical and SCHIP	263	232
New Adult	13	10
Persons with Disabilities	2	2
Other Coverage	2	1
Monthly Medical and MH Expenditures - All Funds	\$58,053	\$49,903
General Fund-Federal	\$31,514	\$26,977
General Fund-State and Other Sources	\$26,540	\$22,926

# **TOTAL**

	January 2019	April 2019
Number of Employed Clients/Non-Clients	505	490
Number Employed 0-91 Days with Firm	6	7
Number Employed 92-365 Days with Firm	83	85
Number Employed 366+ Days with Firm	416	398
Associated Apple Health Care Clients	807	790
Family Medical/Pregnant Women	52	61
Children's Medical and SCHIP	425	410
New Adult	314	304
Persons with Disabilities	14	14
Other Coverage	2	1
Monthly Medical and MH Expenditures - All Funds	\$254,461	\$251,051
General Fund-Federal	\$194,983	\$191,351
General Fund-State and Other Sources	\$59,478	\$59,701

#### 45. FEDEX CORPORATION

### Clients and non-clients with dependents with Apple Health Care coverage, by type of coverage

Associated Apple Health Care clients and estimated medical and mental health expenditures PREPARED BY: DSHS Research and Data Analysis Division, September 2019

# Employed Apple Health Care (AHC) clients and their AHC-covered dependents

	January 2019	April 2019
Number of Employed Clients	346	328
Number Employed 0-91 Days with Firm	37	16
Number Employed 92-365 Days with Firm	96	112
Number Employed 366+ Days with Firm	213	200
Associated Apple Health Care Clients	680	630
Family Medical/Pregnant Women	78	66
Children's Medical and SCHIP	320	283
New Adult	265	262
Persons with Disabilities	15	17
Other Coverage	2	2
Monthly Medical and MH Expenditures - All Funds	\$228,068	\$216,033
General Fund-Federal	\$171,404	\$164,633
General Fund-State and Other Sources	\$56,664	\$51,400

# Non-client individuals with dependents with Apple Health Care coverage

	January 2019	April 2019
Number of Employed Non-Clients	150	152
Number Employed 0-91 Days with Firm	5	4
Number Employed 92-365 Days with Firm	12	18
Number Employed 366+ Days with Firm	133	130
Associated Apple Health Care Clients	281	284
Family Medical/Pregnant Women	3	2
Children's Medical and SCHIP	269	274
New Adult	9	8
Persons with Disabilities	0	0
Other Coverage	0	0
Monthly Medical and MH Expenditures - All Funds	\$54,353	\$54,466
General Fund-Federal	\$30,066	\$29,619
General Fund-State and Other Sources	\$24,287	\$24,847

# **TOTAL**

	January 2019	April 2019
Number of Employed Clients/Non-Clients	496	480
Number Employed 0-91 Days with Firm	42	20
Number Employed 92-365 Days with Firm	108	130
Number Employed 366+ Days with Firm	346	330
Associated Apple Health Care Clients	961	914
Family Medical/Pregnant Women	81	68
Children's Medical and SCHIP	589	557
New Adult	274	270
Persons with Disabilities	15	17
Other Coverage	2	2
Monthly Medical and MH Expenditures - All Funds	\$282,421	\$270,499
General Fund-Federal	\$201,471	\$194,252
General Fund-State and Other Sources	\$80,950	\$76,247

#### **46. WINCO FOODS INC**

### Clients and non-clients with dependents with Apple Health Care coverage, by type of coverage

Associated Apple Health Care clients and estimated medical and mental health expenditures PREPARED BY: DSHS Research and Data Analysis Division, September 2019

# Employed Apple Health Care (AHC) clients and their AHC-covered dependents

	January 2019	April 2019
Number of Employed Clients	332	341
Number Employed 0-91 Days with Firm	24	24
Number Employed 92-365 Days with Firm	113	115
Number Employed 366+ Days with Firm	195	202
Associated Apple Health Care Clients	641	642
Family Medical/Pregnant Women	76	70
Children's Medical and SCHIP	299	288
New Adult	250	266
Persons with Disabilities	16	18
Other Coverage	0	0
Monthly Medical and MH Expenditures - All Funds	\$215,534	\$219,798
General Fund-Federal	\$161,974	\$167,576
General Fund-State and Other Sources	\$53,560	\$52,223

# Non-client individuals with dependents with Apple Health Care coverage

	January 2019	April 2019
Number of Employed Non-Clients	148	148
Number Employed 0-91 Days with Firm	1	1
Number Employed 92-365 Days with Firm	14	12
Number Employed 366+ Days with Firm	133	135
Associated Apple Health Care Clients	226	229
Family Medical/Pregnant Women	5	1
Children's Medical and SCHIP	211	216
New Adult	8	10
Persons with Disabilities	1	0
Other Coverage	1	2
Monthly Medical and MH Expenditures - All Funds	\$45,564	\$45,031
General Fund-Federal	\$24,832	\$24,768
General Fund-State and Other Sources	\$20,732	\$20,263

# **TOTAL**

	January 2019	April 2019
Number of Employed Clients/Non-Clients	480	489
Number Employed 0-91 Days with Firm	25	25
Number Employed 92-365 Days with Firm	127	127
Number Employed 366+ Days with Firm	328	337
Associated Apple Health Care Clients	867	871
Family Medical/Pregnant Women	81	71
Children's Medical and SCHIP	510	504
New Adult	258	276
Persons with Disabilities	17	18
Other Coverage	1	2
Monthly Medical and MH Expenditures - All Funds	\$261,098	\$264,829
General Fund-Federal	\$186,807	\$192,343
General Fund-State and Other Sources	\$74,292	\$72,486

#### **47. JC PENNEY COMPANY INC**

### Clients and non-clients with dependents with Apple Health Care coverage, by type of coverage

Associated Apple Health Care clients and estimated medical and mental health expenditures PREPARED BY: DSHS Research and Data Analysis Division, September 2019

### Employed Apple Health Care (AHC) clients and their AHC-covered dependents

	January 2019	April 2019
Number of Employed Clients	381	354
Number Employed 0-91 Days with Firm	27	11
Number Employed 92-365 Days with Firm	60	76
Number Employed 366+ Days with Firm	294	267
Associated Apple Health Care Clients	588	555
Family Medical/Pregnant Women	59	59
Children's Medical and SCHIP	239	233
New Adult	283	256
Persons with Disabilities	5	6
Other Coverage	2	1
Monthly Medical and MH Expenditures - All Funds	\$203,065	\$190,326
General Fund-Federal	\$162,697	\$150,652
General Fund-State and Other Sources	\$40,368	\$39,673

# Non-client individuals with dependents with Apple Health Care coverage

	January 2019	April 2019
Number of Employed Non-Clients	114	115
Number Employed 0-91 Days with Firm	4	1
Number Employed 92-365 Days with Firm	4	6
Number Employed 366+ Days with Firm	106	108
Associated Apple Health Care Clients	134	136
Family Medical/Pregnant Women	1	3
Children's Medical and SCHIP	133	130
New Adult	0	0
Persons with Disabilities	0	0
Other Coverage	0	3
Monthly Medical and MH Expenditures - All Funds	\$24,544	\$26,024
General Fund-Federal	\$12,841	\$13,301
General Fund-State and Other Sources	\$11,703	\$12,724

# **TOTAL**

	January 2019	April 2019
Number of Employed Clients/Non-Clients	495	469
Number Employed 0-91 Days with Firm	31	12
Number Employed 92-365 Days with Firm	64	82
Number Employed 366+ Days with Firm	400	375
Associated Apple Health Care Clients	722	691
Family Medical/Pregnant Women	60	62
Children's Medical and SCHIP	372	363
New Adult	283	256
Persons with Disabilities	5	6
Other Coverage	2	4
Monthly Medical and MH Expenditures - All Funds	\$227,609	\$216,350
General Fund-Federal	\$175,538	\$163,953
General Fund-State and Other Sources	\$52,072	\$52,397

#### 48. RED ROBIN

### Clients and non-clients with dependents with Apple Health Care coverage, by type of coverage

Associated Apple Health Care clients and estimated medical and mental health expenditures PREPARED BY: DSHS Research and Data Analysis Division, September 2019

# Employed Apple Health Care (AHC) clients and their AHC-covered dependents

	January 2019	April 2019
Number of Employed Clients	302	301
Number Employed 0-91 Days with Firm	21	17
Number Employed 92-365 Days with Firm	66	68
Number Employed 366+ Days with Firm	215	216
Associated Apple Health Care Clients	543	566
Family Medical/Pregnant Women	64	56
Children's Medical and SCHIP	241	263
New Adult	230	239
Persons with Disabilities	8	8
Other Coverage	0	0
Monthly Medical and MH Expenditures - All Funds	\$184,356	\$188,637
General Fund-Federal	\$142,049	\$146,141
General Fund-State and Other Sources	\$42,307	\$42,496

# Non-client individuals with dependents with Apple Health Care coverage

	January 2019	April 2019
Number of Employed Non-Clients	168	166
Number Employed 0-91 Days with Firm	0	2
Number Employed 92-365 Days with Firm	10	10
Number Employed 366+ Days with Firm	158	154
Associated Apple Health Care Clients	263	253
Family Medical/Pregnant Women	1	1
Children's Medical and SCHIP	261	249
New Adult	1	3
Persons with Disabilities	0	0
Other Coverage	0	0
Monthly Medical and MH Expenditures - All Funds	\$47,897	\$46,603
General Fund-Federal	\$25,550	\$25,336
General Fund-State and Other Sources	\$22,347	\$21,267

# **TOTAL**

	January 2019	April 2019
Number of Employed Clients/Non-Clients	470	467
Number Employed 0-91 Days with Firm	21	19
Number Employed 92-365 Days with Firm	76	78
Number Employed 366+ Days with Firm	373	370
Associated Apple Health Care Clients	806	819
Family Medical/Pregnant Women	65	57
Children's Medical and SCHIP	502	512
New Adult	231	242
Persons with Disabilities	8	8
Other Coverage	0	0
Monthly Medical and MH Expenditures - All Funds	\$232,253	\$235,240
General Fund-Federal	\$167,599	\$171,477
General Fund-State and Other Sources	\$64,655	\$63,763

#### 49. SEA MAR COMMUNITY HEALTH CENTERS

# Clients and non-clients with dependents with Apple Health Care coverage, by type of coverage

Associated Apple Health Care clients and estimated medical and mental health expenditures PREPARED BY: DSHS Research and Data Analysis Division, September 2019

### Employed Apple Health Care (AHC) clients and their AHC-covered dependents

	January 2019	April 2019
Number of Employed Clients	181	164
Number Employed 0-91 Days with Firm	13	5
Number Employed 92-365 Days with Firm	29	33
Number Employed 366+ Days with Firm	139	126
Associated Apple Health Care Clients	492	444
Family Medical/Pregnant Women	57	59
Children's Medical and SCHIP	330	292
New Adult	102	91
Persons with Disabilities	2	2
Other Coverage	1	0
Monthly Medical and MH Expenditures - All Funds	\$133,834	\$122,502
General Fund-Federal	\$88,984	\$81,060
General Fund-State and Other Sources	\$44,850	\$41,441

# Non-client individuals with dependents with Apple Health Care coverage

	January 2019	April 2019
Number of Employed Non-Clients	280	280
Number Employed 0-91 Days with Firm	4	1
Number Employed 92-365 Days with Firm	13	18
Number Employed 366+ Days with Firm	263	261
Associated Apple Health Care Clients	478	488
Family Medical/Pregnant Women	2	1
Children's Medical and SCHIP	471	484
New Adult	5	3
Persons with Disabilities	0	0
Other Coverage	0	0
Monthly Medical and MH Expenditures - All Funds	\$88,232	\$89,239
General Fund-Federal	\$47,653	\$47,427
General Fund-State and Other Sources	\$40,579	\$41,812

# **TOTAL**

	January 2019	April 2019
Number of Employed Clients/Non-Clients	461	444
Number Employed 0-91 Days with Firm	17	6
Number Employed 92-365 Days with Firm	42	51
Number Employed 366+ Days with Firm	402	387
Associated Apple Health Care Clients	970	932
Family Medical/Pregnant Women	59	60
Children's Medical and SCHIP	801	776
New Adult	107	94
Persons with Disabilities	2	2
Other Coverage	1	0
Monthly Medical and MH Expenditures - All Funds	\$222,066	\$211,740
General Fund-Federal	\$136,638	\$128,487
General Fund-State and Other Sources	\$85,429	\$83,253

#### **50. DARDEN RESTAURANTS INC**

### Clients and non-clients with dependents with Apple Health Care coverage, by type of coverage

Associated Apple Health Care clients and estimated medical and mental health expenditures PREPARED BY: DSHS Research and Data Analysis Division, September 2019

### Employed Apple Health Care (AHC) clients and their AHC-covered dependents

	January 2019	April 2019
Number of Employed Clients	286	292
Number Employed 0-91 Days with Firm	17	12
Number Employed 92-365 Days with Firm	62	69
Number Employed 366+ Days with Firm	207	211
Associated Apple Health Care Clients	531	529
Family Medical/Pregnant Women	63	64
Children's Medical and SCHIP	246	248
New Adult	209	203
Persons with Disabilities	11	12
Other Coverage	2	2
Monthly Medical and MH Expenditures - All Funds	\$178,038	\$177,016
General Fund-Federal	\$134,190	\$132,430
General Fund-State and Other Sources	\$43,848	\$44,586

# Non-client individuals with dependents with Apple Health Care coverage

	January 2019	April 2019
Number of Employed Non-Clients	159	152
Number Employed 0-91 Days with Firm	3	0
Number Employed 92-365 Days with Firm	7	13
Number Employed 366+ Days with Firm	149	139
Associated Apple Health Care Clients	264	253
Family Medical/Pregnant Women	0	1
Children's Medical and SCHIP	256	249
New Adult	7	3
Persons with Disabilities	0	0
Other Coverage	1	0
Monthly Medical and MH Expenditures - All Funds	\$49,822	\$46,761
General Fund-Federal	\$26,930	\$24,463
General Fund-State and Other Sources	\$22,892	\$22,298

# **TOTAL**

	January 2019	April 2019
Number of Employed Clients/Non-Clients	445	444
Number Employed 0-91 Days with Firm	20	12
Number Employed 92-365 Days with Firm	69	82
Number Employed 366+ Days with Firm	356	350
Associated Apple Health Care Clients	795	782
Family Medical/Pregnant Women	63	65
Children's Medical and SCHIP	502	497
New Adult	216	206
Persons with Disabilities	11	12
Other Coverage	3	2
Monthly Medical and MH Expenditures - All Funds	\$227,860	\$223,776
General Fund-Federal	\$161,120	\$156,893
General Fund-State and Other Sources	\$66,740	\$66,883

#### 51. WASHINGTON FRUIT & PRODUCE

### Clients and non-clients with dependents with Apple Health Care coverage, by type of coverage

Associated Apple Health Care clients and estimated medical and mental health expenditures PREPARED BY: DSHS Research and Data Analysis Division, September 2019

### Employed Apple Health Care (AHC) clients and their AHC-covered dependents

	January 2019	April 2019
Number of Employed Clients	127	120
Number Employed 0-91 Days with Firm	9	5
Number Employed 92-365 Days with Firm	32	22
Number Employed 366+ Days with Firm	86	93
Associated Apple Health Care Clients	324	313
Family Medical/Pregnant Women	25	23
Children's Medical and SCHIP	197	189
New Adult	101	100
Persons with Disabilities	1	1
Other Coverage	0	0
Monthly Medical and MH Expenditures - All Funds	\$93,852	\$91,027
General Fund-Federal	\$68,712	\$67,083
General Fund-State and Other Sources	\$25,140	\$23,944

# Non-client individuals with dependents with Apple Health Care coverage

	January 2019	April 2019
Number of Employed Non-Clients	303	329
Number Employed 0-91 Days with Firm	7	20
Number Employed 92-365 Days with Firm	46	45
Number Employed 366+ Days with Firm	250	264
Associated Apple Health Care Clients	665	716
Family Medical/Pregnant Women	7	9
Children's Medical and SCHIP	650	698
New Adult	8	8
Persons with Disabilities	0	1
Other Coverage	0	0
Monthly Medical and MH Expenditures - All Funds	\$123,971	\$134,238
General Fund-Federal	\$62,881	\$67,723
General Fund-State and Other Sources	\$61,090	\$66,515

# **TOTAL**

	January 2019	April 2019
Number of Employed Clients/Non-Clients	430	449
Number Employed 0-91 Days with Firm	16	25
Number Employed 92-365 Days with Firm	78	67
Number Employed 366+ Days with Firm	336	357
Associated Apple Health Care Clients	989	1,029
Family Medical/Pregnant Women	32	32
Children's Medical and SCHIP	847	887
New Adult	109	108
Persons with Disabilities	1	2
Other Coverage	0	0
Monthly Medical and MH Expenditures - All Funds	\$217,822	\$225,265
General Fund-Federal	\$131,593	\$134,806
General Fund-State and Other Sources	\$86,229	\$90,459

#### **52. DOMINO'S PIZZA INC**

### Clients and non-clients with dependents with Apple Health Care coverage, by type of coverage

Associated Apple Health Care clients and estimated medical and mental health expenditures PREPARED BY: DSHS Research and Data Analysis Division, September 2019

# Employed Apple Health Care (AHC) clients and their AHC-covered dependents

	January 2019	April 2019
Number of Employed Clients	344	331
Number Employed 0-91 Days with Firm	22	20
Number Employed 92-365 Days with Firm	90	89
Number Employed 366+ Days with Firm	232	222
Associated Apple Health Care Clients	537	523
Family Medical/Pregnant Women	45	40
Children's Medical and SCHIP	208	211
New Adult	275	264
Persons with Disabilities	9	8
Other Coverage	0	0
Monthly Medical and MH Expenditures - All Funds	\$190,639	\$183,063
General Fund-Federal	\$154,834	\$148,661
General Fund-State and Other Sources	\$35,805	\$34,402

# Non-client individuals with dependents with Apple Health Care coverage

	January 2019	April 2019
Number of Employed Non-Clients	100	102
Number Employed 0-91 Days with Firm	3	1
Number Employed 92-365 Days with Firm	14	16
Number Employed 366+ Days with Firm	83	85
Associated Apple Health Care Clients	135	143
Family Medical/Pregnant Women	5	4
Children's Medical and SCHIP	122	133
New Adult	8	6
Persons with Disabilities	0	0
Other Coverage	0	0
Monthly Medical and MH Expenditures - All Funds	\$28,034	\$28,704
General Fund-Federal	\$16,112	\$16,148
General Fund-State and Other Sources	\$11,922	\$12,556

# **TOTAL**

	January 2019	April 2019
Number of Employed Clients/Non-Clients	444	433
Number Employed 0-91 Days with Firm	25	21
Number Employed 92-365 Days with Firm	104	105
Number Employed 366+ Days with Firm	315	307
Associated Apple Health Care Clients	672	666
Family Medical/Pregnant Women	50	44
Children's Medical and SCHIP	330	344
New Adult	283	270
Persons with Disabilities	9	8
Other Coverage	0	0
Monthly Medical and MH Expenditures - All Funds	\$218,673	\$211,768
General Fund-Federal	\$170,946	\$164,809
General Fund-State and Other Sources	\$47,727	\$46,958

#### **53. LABOR WORKS**

### Clients and non-clients with dependents with Apple Health Care coverage, by type of coverage

Associated Apple Health Care clients and estimated medical and mental health expenditures PREPARED BY: DSHS Research and Data Analysis Division, September 2019

# Employed Apple Health Care (AHC) clients and their AHC-covered dependents

	January 2019	April 2019
Number of Employed Clients	418	390
Number Employed 0-91 Days with Firm	37	54
Number Employed 92-365 Days with Firm	149	126
Number Employed 366+ Days with Firm	232	210
Associated Apple Health Care Clients	508	463
Family Medical/Pregnant Women	31	24
Children's Medical and SCHIP	102	82
New Adult	361	345
Persons with Disabilities	13	11
Other Coverage	1	1
Monthly Medical and MH Expenditures - All Funds	\$207,429	\$191,588
General Fund-Federal	\$181,862	\$170,473
General Fund-State and Other Sources	\$25,567	\$21,116

# Non-client individuals with dependents with Apple Health Care coverage

	January 2019	April 2019
Number of Employed Non-Clients	28	23
Number Employed 0-91 Days with Firm	0	1
Number Employed 92-365 Days with Firm	10	8
Number Employed 366+ Days with Firm	18	14
Associated Apple Health Care Clients	37	34
Family Medical/Pregnant Women	0	0
Children's Medical and SCHIP	34	33
New Adult	3	1
Persons with Disabilities	0	0
Other Coverage	0	0
Monthly Medical and MH Expenditures - All Funds	\$7,430	\$6,403
General Fund-Federal	\$4,273	\$3,331
General Fund-State and Other Sources	\$3,156	\$3,072

# **TOTAL**

	January 2019	April 2019
Number of Employed Clients/Non-Clients	446	413
Number Employed 0-91 Days with Firm	37	55
Number Employed 92-365 Days with Firm	159	134
Number Employed 366+ Days with Firm	250	224
Associated Apple Health Care Clients	545	497
Family Medical/Pregnant Women	31	24
Children's Medical and SCHIP	136	115
New Adult	364	346
Persons with Disabilities	13	11
Other Coverage	1	1
Monthly Medical and MH Expenditures - All Funds	\$214,859	\$197,991
General Fund-Federal	\$186,136	\$173,804
General Fund-State and Other Sources	\$28,723	\$24,188

#### **54. BORTON & SONS INC**

### Clients and non-clients with dependents with Apple Health Care coverage, by type of coverage

Associated Apple Health Care clients and estimated medical and mental health expenditures PREPARED BY: DSHS Research and Data Analysis Division, September 2019

# Employed Apple Health Care (AHC) clients and their AHC-covered dependents

	January 2019	April 2019
Number of Employed Clients	80	78
Number Employed 0-91 Days with Firm	4	4
Number Employed 92-365 Days with Firm	20	18
Number Employed 366+ Days with Firm	56	56
Associated Apple Health Care Clients	161	167
Family Medical/Pregnant Women	9	9
Children's Medical and SCHIP	93	94
New Adult	58	63
Persons with Disabilities	1	1
Other Coverage	0	0
Monthly Medical and MH Expenditures - All Funds	\$48,143	\$50,585
General Fund-Federal	\$36,643	\$38,948
General Fund-State and Other Sources	\$11,500	\$11,637

# Non-client individuals with dependents with Apple Health Care coverage

	January 2019	April 2019
Number of Employed Non-Clients	349	345
Number Employed 0-91 Days with Firm	12	9
Number Employed 92-365 Days with Firm	48	48
Number Employed 366+ Days with Firm	289	288
Associated Apple Health Care Clients	713	702
Family Medical/Pregnant Women	10	9
Children's Medical and SCHIP	693	681
New Adult	10	12
Persons with Disabilities	0	0
Other Coverage	0	0
Monthly Medical and MH Expenditures - All Funds	\$133,602	\$131,942
General Fund-Federal	\$67,314	\$66,844
General Fund-State and Other Sources	\$66,288	\$65,098

# **TOTAL**

	January 2019	April 2019
Number of Employed Clients/Non-Clients	429	423
Number Employed 0-91 Days with Firm	16	13
Number Employed 92-365 Days with Firm	68	66
Number Employed 366+ Days with Firm	345	344
Associated Apple Health Care Clients	874	869
Family Medical/Pregnant Women	19	18
Children's Medical and SCHIP	786	775
New Adult	68	75
Persons with Disabilities	1	1
Other Coverage	0	0
Monthly Medical and MH Expenditures - All Funds	\$181,745	\$182,527
General Fund-Federal	\$103,957	\$105,792
General Fund-State and Other Sources	\$77,788	\$76,734

### 55. SEARS HOLDINGS CORPORATION

### Clients and non-clients with dependents with Apple Health Care coverage, by type of coverage

Associated Apple Health Care clients and estimated medical and mental health expenditures PREPARED BY: DSHS Research and Data Analysis Division, September 2019

### Employed Apple Health Care (AHC) clients and their AHC-covered dependents

	January 2019	April 2019
Number of Employed Clients	292	286
Number Employed 0-91 Days with Firm	17	17
Number Employed 92-365 Days with Firm	41	45
Number Employed 366+ Days with Firm	234	224
Associated Apple Health Care Clients	463	457
Family Medical/Pregnant Women	46	55
Children's Medical and SCHIP	173	172
New Adult	238	226
Persons with Disabilities	6	4
Other Coverage	0	0
Monthly Medical and MH Expenditures - All Funds	\$164,944	\$162,224
General Fund-Federal	\$134,155	\$130,272
General Fund-State and Other Sources	\$30,789	\$31,952

# Non-client individuals with dependents with Apple Health Care coverage

	January 2019	April 2019
Number of Employed Non-Clients	126	118
Number Employed 0-91 Days with Firm	2	0
Number Employed 92-365 Days with Firm	5	5
Number Employed 366+ Days with Firm	119	113
Associated Apple Health Care Clients	175	164
Family Medical/Pregnant Women	2	2
Children's Medical and SCHIP	169	160
New Adult	4	2
Persons with Disabilities	0	0
Other Coverage	0	0
Monthly Medical and MH Expenditures - All Funds	\$33,201	\$30,659
General Fund-Federal	\$18,584	\$16,853
General Fund-State and Other Sources	\$14,617	\$13,806

# **TOTAL**

	January 2019	April 2019
Number of Employed Clients/Non-Clients	418	404
Number Employed 0-91 Days with Firm	19	17
Number Employed 92-365 Days with Firm	46	50
Number Employed 366+ Days with Firm	353	337
Associated Apple Health Care Clients	638	621
Family Medical/Pregnant Women	48	57
Children's Medical and SCHIP	342	332
New Adult	242	228
Persons with Disabilities	6	4
Other Coverage	0	0
Monthly Medical and MH Expenditures - All Funds	\$198,145	\$192,883
General Fund-Federal	\$152,739	\$147,125
General Fund-State and Other Sources	\$45,406	\$45,758

#### **56. MTY FOOD GROUP INC**

### Clients and non-clients with dependents with Apple Health Care coverage, by type of coverage

Associated Apple Health Care clients and estimated medical and mental health expenditures PREPARED BY: DSHS Research and Data Analysis Division, September 2019

### Employed Apple Health Care (AHC) clients and their AHC-covered dependents

	January 2019	April 2019
Number of Employed Clients	287	276
Number Employed 0-91 Days with Firm	22	20
Number Employed 92-365 Days with Firm	77	74
Number Employed 366+ Days with Firm	188	182
Associated Apple Health Care Clients	424	402
Family Medical/Pregnant Women	60	55
Children's Medical and SCHIP	199	188
New Adult	154	146
Persons with Disabilities	11	13
Other Coverage	0	0
Monthly Medical and MH Expenditures - All Funds	\$141,557	\$135,415
General Fund-Federal	\$104,170	\$99,417
General Fund-State and Other Sources	\$37,387	\$35,998

# Non-client individuals with dependents with Apple Health Care coverage

	January 2019	April 2019
Number of Employed Non-Clients	121	128
Number Employed 0-91 Days with Firm	1	2
Number Employed 92-365 Days with Firm	1	5
Number Employed 366+ Days with Firm	119	121
Associated Apple Health Care Clients	167	172
Family Medical/Pregnant Women	1	0
Children's Medical and SCHIP	163	171
New Adult	2	0
Persons with Disabilities	1	1
Other Coverage	0	0
Monthly Medical and MH Expenditures - All Funds	\$31,797	\$31,937
General Fund-Federal	\$16,818	\$16,537
General Fund-State and Other Sources	\$14,979	\$15,400

# **TOTAL**

	January 2019	April 2019
Number of Employed Clients/Non-Clients	408	404
Number Employed 0-91 Days with Firm	23	22
Number Employed 92-365 Days with Firm	78	79
Number Employed 366+ Days with Firm	307	303
Associated Apple Health Care Clients	591	574
Family Medical/Pregnant Women	61	55
Children's Medical and SCHIP	362	359
New Adult	156	146
Persons with Disabilities	12	14
Other Coverage	0	0
Monthly Medical and MH Expenditures - All Funds	\$173,354	\$167,352
General Fund-Federal	\$120,988	\$115,954
General Fund-State and Other Sources	\$52,366	\$51,398

#### **57. BROETJE ORCHARDS**

### Clients and non-clients with dependents with Apple Health Care coverage, by type of coverage

Associated Apple Health Care clients and estimated medical and mental health expenditures PREPARED BY: DSHS Research and Data Analysis Division, September 2019

# Employed Apple Health Care (AHC) clients and their AHC-covered dependents

	January 2019	April 2019
Number of Employed Clients	60	49
Number Employed 0-91 Days with Firm	1	2
Number Employed 92-365 Days with Firm	17	5
Number Employed 366+ Days with Firm	42	42
Associated Apple Health Care Clients	160	128
Family Medical/Pregnant Women	13	6
Children's Medical and SCHIP	92	73
New Adult	55	49
Persons with Disabilities	0	0
Other Coverage	0	0
Monthly Medical and MH Expenditures - All Funds	\$47,387	\$38,185
General Fund-Federal	\$35,335	\$29,660
General Fund-State and Other Sources	\$12,051	\$8,525

# Non-client individuals with dependents with Apple Health Care coverage

	January 2019	April 2019
Number of Employed Non-Clients	366	333
Number Employed 0-91 Days with Firm	5	4
Number Employed 92-365 Days with Firm	40	23
Number Employed 366+ Days with Firm	321	306
Associated Apple Health Care Clients	672	617
Family Medical/Pregnant Women	2	1
Children's Medical and SCHIP	655	600
New Adult	14	14
Persons with Disabilities	0	1
Other Coverage	1	1
Monthly Medical and MH Expenditures - All Funds	\$125,190	\$115,764
General Fund-Federal	\$65,058	\$60,094
General Fund-State and Other Sources	\$60,132	\$55,671

# **TOTAL**

	January 2019	April 2019
Number of Employed Clients/Non-Clients	426	382
Number Employed 0-91 Days with Firm	6	6
Number Employed 92-365 Days with Firm	57	28
Number Employed 366+ Days with Firm	363	348
Associated Apple Health Care Clients	832	745
Family Medical/Pregnant Women	15	7
Children's Medical and SCHIP	747	673
New Adult	69	63
Persons with Disabilities	0	1
Other Coverage	1	1
Monthly Medical and MH Expenditures - All Funds	\$172,576	\$153,949
General Fund-Federal	\$100,393	\$89,754
General Fund-State and Other Sources	\$72,183	\$64,195

#### 58. DENNY'S CORPORATION

### Clients and non-clients with dependents with Apple Health Care coverage, by type of coverage

Associated Apple Health Care clients and estimated medical and mental health expenditures PREPARED BY: DSHS Research and Data Analysis Division, September 2019

# Employed Apple Health Care (AHC) clients and their AHC-covered dependents

	January 2019	April 2019
Number of Employed Clients	273	264
Number Employed 0-91 Days with Firm	21	17
Number Employed 92-365 Days with Firm	76	74
Number Employed 366+ Days with Firm	176	173
Associated Apple Health Care Clients	495	475
Family Medical/Pregnant Women	58	51
Children's Medical and SCHIP	217	210
New Adult	210	205
Persons with Disabilities	8	7
Other Coverage	2	2
Monthly Medical and MH Expenditures - All Funds	\$168,873	\$161,306
General Fund-Federal	\$129,933	\$124,961
General Fund-State and Other Sources	\$38,940	\$36,345

# Non-client individuals with dependents with Apple Health Care coverage

	January 2019	April 2019
Number of Employed Non-Clients	127	124
Number Employed 0-91 Days with Firm	2	0
Number Employed 92-365 Days with Firm	6	8
Number Employed 366+ Days with Firm	119	116
Associated Apple Health Care Clients	212	207
Family Medical/Pregnant Women	4	3
Children's Medical and SCHIP	204	200
New Adult	3	3
Persons with Disabilities	1	1
Other Coverage	0	0
Monthly Medical and MH Expenditures - All Funds	\$40,688	\$39,558
General Fund-Federal	\$21,502	\$20,781
General Fund-State and Other Sources	\$19,186	\$18,777

# **TOTAL**

	January 2019	April 2019
Number of Employed Clients/Non-Clients	400	388
Number Employed 0-91 Days with Firm	23	17
Number Employed 92-365 Days with Firm	82	82
Number Employed 366+ Days with Firm	295	289
Associated Apple Health Care Clients	707	682
Family Medical/Pregnant Women	62	54
Children's Medical and SCHIP	421	410
New Adult	213	208
Persons with Disabilities	9	8
Other Coverage	2	2
Monthly Medical and MH Expenditures - All Funds	\$209,561	\$200,864
General Fund-Federal	\$151,435	\$145,742
General Fund-State and Other Sources	\$58,126	\$55,122

#### 59. CHI FRANCISCAN HEALTH

### Clients and non-clients with dependents with Apple Health Care coverage, by type of coverage

Associated Apple Health Care clients and estimated medical and mental health expenditures PREPARED BY: DSHS Research and Data Analysis Division, September 2019

### Employed Apple Health Care (AHC) clients and their AHC-covered dependents

	January 2019	April 2019
Number of Employed Clients	157	158
Number Employed 0-91 Days with Firm	9	7
Number Employed 92-365 Days with Firm	21	25
Number Employed 366+ Days with Firm	127	126
Associated Apple Health Care Clients	373	376
Family Medical/Pregnant Women	47	52
Children's Medical and SCHIP	214	212
New Adult	103	104
Persons with Disabilities	9	8
Other Coverage	0	0
Monthly Medical and MH Expenditures - All Funds	\$114,594	\$115,736
General Fund-Federal	\$79,682	\$80,352
General Fund-State and Other Sources	\$34,911	\$35,384

# Non-client individuals with dependents with Apple Health Care coverage

	January 2019	April 2019
Number of Employed Non-Clients	237	222
Number Employed 0-91 Days with Firm	0	1
Number Employed 92-365 Days with Firm	7	4
Number Employed 366+ Days with Firm	230	217
Associated Apple Health Care Clients	428	396
Family Medical/Pregnant Women	2	2
Children's Medical and SCHIP	421	390
New Adult	4	4
Persons with Disabilities	1	0
Other Coverage	0	0
Monthly Medical and MH Expenditures - All Funds	\$79,704	\$73,376
General Fund-Federal	\$42,464	\$39,157
General Fund-State and Other Sources	\$37,240	\$34,218

# **TOTAL**

	January 2019	April 2019
Number of Employed Clients/Non-Clients	394	380
Number Employed 0-91 Days with Firm	9	8
Number Employed 92-365 Days with Firm	28	29
Number Employed 366+ Days with Firm	357	343
Associated Apple Health Care Clients	801	772
Family Medical/Pregnant Women	49	54
Children's Medical and SCHIP	635	602
New Adult	107	108
Persons with Disabilities	10	8
Other Coverage	0	0
Monthly Medical and MH Expenditures - All Funds	\$194,298	\$189,111
General Fund-Federal	\$122,146	\$119,509
General Fund-State and Other Sources	\$72,151	\$69,602

#### **60. TYSON FOODS INC**

### Clients and non-clients with dependents with Apple Health Care coverage, by type of coverage

Associated Apple Health Care clients and estimated medical and mental health expenditures PREPARED BY: DSHS Research and Data Analysis Division, September 2019

# Employed Apple Health Care (AHC) clients and their AHC-covered dependents

	January 2019	April 2019
Number of Employed Clients	165	162
Number Employed 0-91 Days with Firm	8	6
Number Employed 92-365 Days with Firm	15	17
Number Employed 366+ Days with Firm	142	139
Associated Apple Health Care Clients	554	558
Family Medical/Pregnant Women	41	43
Children's Medical and SCHIP	330	333
New Adult	181	180
Persons with Disabilities	2	2
Other Coverage	0	0
Monthly Medical and MH Expenditures - All Funds	\$162,536	\$163,583
General Fund-Federal	\$120,457	\$120,821
General Fund-State and Other Sources	\$42,079	\$42,762

# Non-client individuals with dependents with Apple Health Care coverage

	January 2019	April 2019
Number of Employed Non-Clients	226	218
Number Employed 0-91 Days with Firm	0	1
Number Employed 92-365 Days with Firm	2	5
Number Employed 366+ Days with Firm	224	212
Associated Apple Health Care Clients	456	428
Family Medical/Pregnant Women	9	7
Children's Medical and SCHIP	428	407
New Adult	16	12
Persons with Disabilities	2	2
Other Coverage	1	0
Monthly Medical and MH Expenditures - All Funds	\$91,043	\$83,986
General Fund-Federal	\$49,369	\$44,926
General Fund-State and Other Sources	\$41,674	\$39,060

# **TOTAL**

	January 2019	April 2019
Number of Employed Clients/Non-Clients	391	380
Number Employed 0-91 Days with Firm	8	7
Number Employed 92-365 Days with Firm	17	22
Number Employed 366+ Days with Firm	366	351
Associated Apple Health Care Clients	1,010	986
Family Medical/Pregnant Women	50	50
Children's Medical and SCHIP	758	740
New Adult	197	192
Persons with Disabilities	4	4
Other Coverage	1	0
Monthly Medical and MH Expenditures - All Funds	\$253,579	\$247,569
General Fund-Federal	\$169,826	\$165,747
General Fund-State and Other Sources	\$83,753	\$81,822

#### 61. RITE AID

### Clients and non-clients with dependents with Apple Health Care coverage, by type of coverage

Associated Apple Health Care clients and estimated medical and mental health expenditures PREPARED BY: DSHS Research and Data Analysis Division, September 2019

# Employed Apple Health Care (AHC) clients and their AHC-covered dependents

	January 2019	April 2019
Number of Employed Clients	270	268
Number Employed 0-91 Days with Firm	15	15
Number Employed 92-365 Days with Firm	62	62
Number Employed 366+ Days with Firm	193	191
Associated Apple Health Care Clients	561	554
Family Medical/Pregnant Women	59	54
Children's Medical and SCHIP	280	273
New Adult	199	204
Persons with Disabilities	23	23
Other Coverage	0	0
Monthly Medical and MH Expenditures - All Funds	\$184,540	\$183,431
General Fund-Federal	\$135,471	\$136,001
General Fund-State and Other Sources	\$49,069	\$47,430

# Non-client individuals with dependents with Apple Health Care coverage

	January 2019	April 2019
Number of Employed Non-Clients	119	109
Number Employed 0-91 Days with Firm	0	0
Number Employed 92-365 Days with Firm	6	6
Number Employed 366+ Days with Firm	113	103
Associated Apple Health Care Clients	174	159
Family Medical/Pregnant Women	1	1
Children's Medical and SCHIP	172	157
New Adult	1	1
Persons with Disabilities	0	0
Other Coverage	0	0
Monthly Medical and MH Expenditures - All Funds	\$32,073	\$29,438
General Fund-Federal	\$17,004	\$15,374
General Fund-State and Other Sources	\$15,068	\$14,064

# **TOTAL**

	January 2019	April 2019
Number of Employed Clients/Non-Clients	389	377
Number Employed 0-91 Days with Firm	15	15
Number Employed 92-365 Days with Firm	68	68
Number Employed 366+ Days with Firm	306	294
Associated Apple Health Care Clients	735	713
Family Medical/Pregnant Women	60	55
Children's Medical and SCHIP	452	430
New Adult	200	205
Persons with Disabilities	23	23
Other Coverage	0	0
Monthly Medical and MH Expenditures - All Funds	\$216,613	\$212,870
General Fund-Federal	\$152,476	\$151,375
General Fund-State and Other Sources	\$64,138	\$61,494

#### **62. REGIS CORPORATION**

### Clients and non-clients with dependents with Apple Health Care coverage, by type of coverage

Associated Apple Health Care clients and estimated medical and mental health expenditures PREPARED BY: DSHS Research and Data Analysis Division, September 2019

# Employed Apple Health Care (AHC) clients and their AHC-covered dependents

	January 2019	April 2019
Number of Employed Clients	264	253
Number Employed 0-91 Days with Firm	13	9
Number Employed 92-365 Days with Firm	44	42
Number Employed 366+ Days with Firm	207	202
Associated Apple Health Care Clients	529	503
Family Medical/Pregnant Women	55	54
Children's Medical and SCHIP	265	253
New Adult	207	193
Persons with Disabilities	2	3
Other Coverage	0	0
Monthly Medical and MH Expenditures - All Funds	\$168,886	\$160,445
General Fund-Federal	\$129,348	\$122,066
General Fund-State and Other Sources	\$39,538	\$38,379

# Non-client individuals with dependents with Apple Health Care coverage

	January 2019	April 2019
Number of Employed Non-Clients	124	122
Number Employed 0-91 Days with Firm	1	0
Number Employed 92-365 Days with Firm	3	6
Number Employed 366+ Days with Firm	120	116
Associated Apple Health Care Clients	149	144
Family Medical/Pregnant Women	1	1
Children's Medical and SCHIP	147	142
New Adult	0	0
Persons with Disabilities	1	1
Other Coverage	0	0
Monthly Medical and MH Expenditures - All Funds	\$28,027	\$27,140
General Fund-Federal	\$14,665	\$14,143
General Fund-State and Other Sources	\$13,362	\$12,996

# **TOTAL**

	January 2019	April 2019
Number of Employed Clients/Non-Clients	388	375
Number Employed 0-91 Days with Firm	14	9
Number Employed 92-365 Days with Firm	47	48
Number Employed 366+ Days with Firm	327	318
Associated Apple Health Care Clients	678	647
Family Medical/Pregnant Women	56	55
Children's Medical and SCHIP	412	395
New Adult	207	193
Persons with Disabilities	3	4
Other Coverage	0	0
Monthly Medical and MH Expenditures - All Funds	\$196,913	\$187,585
General Fund-Federal	\$144,013	\$136,209
General Fund-State and Other Sources	\$52,900	\$51,376

#### **63. BEST WESTERN INTERNATIONAL INC**

### Clients and non-clients with dependents with Apple Health Care coverage, by type of coverage

Associated Apple Health Care clients and estimated medical and mental health expenditures PREPARED BY: DSHS Research and Data Analysis Division, September 2019

### Employed Apple Health Care (AHC) clients and their AHC-covered dependents

	January 2019	April 2019
Number of Employed Clients	214	220
Number Employed 0-91 Days with Firm	14	24
Number Employed 92-365 Days with Firm	64	68
Number Employed 366+ Days with Firm	136	128
Associated Apple Health Care Clients	439	430
Family Medical/Pregnant Women	52	52
Children's Medical and SCHIP	227	216
New Adult	155	157
Persons with Disabilities	5	4
Other Coverage	0	1
Monthly Medical and MH Expenditures - All Funds	\$139,521	\$137,964
General Fund-Federal	\$103,495	\$103,006
General Fund-State and Other Sources	\$36,026	\$34,959

# Non-client individuals with dependents with Apple Health Care coverage

	January 2019	April 2019
Number of Employed Non-Clients	164	163
Number Employed 0-91 Days with Firm	2	3
Number Employed 92-365 Days with Firm	18	12
Number Employed 366+ Days with Firm	144	148
Associated Apple Health Care Clients	255	247
Family Medical/Pregnant Women	4	5
Children's Medical and SCHIP	245	237
New Adult	6	5
Persons with Disabilities	0	0
Other Coverage	0	0
Monthly Medical and MH Expenditures - All Funds	\$48,752	\$47,343
General Fund-Federal	\$25,574	\$24,845
General Fund-State and Other Sources	\$23,178	\$22,499

# **TOTAL**

	January 2019	April 2019
Number of Employed Clients/Non-Clients	378	383
Number Employed 0-91 Days with Firm	16	27
Number Employed 92-365 Days with Firm	82	80
Number Employed 366+ Days with Firm	280	276
Associated Apple Health Care Clients	694	677
Family Medical/Pregnant Women	56	57
Children's Medical and SCHIP	472	453
New Adult	161	162
Persons with Disabilities	5	4
Other Coverage	0	1
Monthly Medical and MH Expenditures - All Funds	\$188,273	\$185,308
General Fund-Federal	\$129,069	\$127,850
General Fund-State and Other Sources	\$59,204	\$57,457

#### **63. CHOICE HOTELS INTERNATIONAL**

### Clients and non-clients with dependents with Apple Health Care coverage, by type of coverage

Associated Apple Health Care clients and estimated medical and mental health expenditures PREPARED BY: DSHS Research and Data Analysis Division, September 2019

### Employed Apple Health Care (AHC) clients and their AHC-covered dependents

	January 2019	April 2019
Number of Employed Clients	229	222
Number Employed 0-91 Days with Firm	15	19
Number Employed 92-365 Days with Firm	85	72
Number Employed 366+ Days with Firm	129	131
Associated Apple Health Care Clients	472	482
Family Medical/Pregnant Women	63	68
Children's Medical and SCHIP	241	262
New Adult	164	148
Persons with Disabilities	3	3
Other Coverage	1	1
Monthly Medical and MH Expenditures - All Funds	\$149,222	\$148,109
General Fund-Federal	\$110,100	\$106,074
General Fund-State and Other Sources	\$39,122	\$42,035

# Non-client individuals with dependents with Apple Health Care coverage

	January 2019	April 2019
Number of Employed Non-Clients	158	152
Number Employed 0-91 Days with Firm	4	7
Number Employed 92-365 Days with Firm	21	19
Number Employed 366+ Days with Firm	133	126
Associated Apple Health Care Clients	226	213
Family Medical/Pregnant Women	1	0
Children's Medical and SCHIP	221	212
New Adult	2	1
Persons with Disabilities	2	0
Other Coverage	0	0
Monthly Medical and MH Expenditures - All Funds	\$43,003	\$38,485
General Fund-Federal	\$21,672	\$18,916
General Fund-State and Other Sources	\$21,332	\$19,568

# **TOTAL**

	January 2019	April 2019
Number of Employed Clients/Non-Clients	387	374
Number Employed 0-91 Days with Firm	19	26
Number Employed 92-365 Days with Firm	106	91
Number Employed 366+ Days with Firm	262	257
Associated Apple Health Care Clients	698	695
Family Medical/Pregnant Women	64	68
Children's Medical and SCHIP	462	474
New Adult	166	149
Persons with Disabilities	5	3
Other Coverage	1	1
Monthly Medical and MH Expenditures - All Funds	\$192,225	\$186,594
General Fund-Federal	\$131,772	\$124,991
General Fund-State and Other Sources	\$60,454	\$61,603

#### **65. EMBASSY MANAGEMENT LLC**

### Clients and non-clients with dependents with Apple Health Care coverage, by type of coverage

Associated Apple Health Care clients and estimated medical and mental health expenditures PREPARED BY: DSHS Research and Data Analysis Division, September 2019

# Employed Apple Health Care (AHC) clients and their AHC-covered dependents

	January 2019	April 2019
Number of Employed Clients	251	244
Number Employed 0-91 Days with Firm	14	9
Number Employed 92-365 Days with Firm	62	53
Number Employed 366+ Days with Firm	175	182
Associated Apple Health Care Clients	602	554
Family Medical/Pregnant Women	70	54
Children's Medical and SCHIP	333	300
New Adult	188	188
Persons with Disabilities	8	9
Other Coverage	3	3
Monthly Medical and MH Expenditures - All Funds	\$185,571	\$173,509
General Fund-Federal	\$133,224	\$127,162
General Fund-State and Other Sources	\$52,347	\$46,347

# Non-client individuals with dependents with Apple Health Care coverage

	January 2019	April 2019
Number of Employed Non-Clients	127	125
Number Employed 0-91 Days with Firm	1	0
Number Employed 92-365 Days with Firm	7	11
Number Employed 366+ Days with Firm	119	114
Associated Apple Health Care Clients	206	203
Family Medical/Pregnant Women	0	3
Children's Medical and SCHIP	200	195
New Adult	6	4
Persons with Disabilities	0	1
Other Coverage	0	0
Monthly Medical and MH Expenditures - All Funds	\$38,810	\$39,416
General Fund-Federal	\$21,657	\$21,379
General Fund-State and Other Sources	\$17,154	\$18,037

# **TOTAL**

	January 2019	April 2019
Number of Employed Clients/Non-Clients	378	369
Number Employed 0-91 Days with Firm	15	9
Number Employed 92-365 Days with Firm	69	64
Number Employed 366+ Days with Firm	294	296
Associated Apple Health Care Clients	808	757
Family Medical/Pregnant Women	70	57
Children's Medical and SCHIP	533	495
New Adult	194	192
Persons with Disabilities	8	10
Other Coverage	3	3
Monthly Medical and MH Expenditures - All Funds	\$224,382	\$212,925
General Fund-Federal	\$154,881	\$148,541
General Fund-State and Other Sources	\$69,501	\$64,384

### 66. LYFT

### Clients and non-clients with dependents with Apple Health Care coverage, by type of coverage

Associated Apple Health Care clients and estimated medical and mental health expenditures PREPARED BY: DSHS Research and Data Analysis Division, September 2019

# Employed Apple Health Care (AHC) clients and their AHC-covered dependents

	January 2019	April 2019
Number of Employed Clients	284	319
Number Employed 0-91 Days with Firm	24	32
Number Employed 92-365 Days with Firm	137	120
Number Employed 366+ Days with Firm	123	167
Associated Apple Health Care Clients	809	890
Family Medical/Pregnant Women	123	126
Children's Medical and SCHIP	433	475
New Adult	247	285
Persons with Disabilities	4	2
Other Coverage	2	2
Monthly Medical and MH Expenditures - All Funds	\$249,892	\$274,865
General Fund-Federal	\$178,392	\$198,979
General Fund-State and Other Sources	\$71,499	\$75,886

# Non-client individuals with dependents with Apple Health Care coverage

	January 2019	April 2019
Number of Employed Non-Clients	61	68
Number Employed 0-91 Days with Firm	3	3
Number Employed 92-365 Days with Firm	25	23
Number Employed 366+ Days with Firm	33	42
Associated Apple Health Care Clients	107	132
Family Medical/Pregnant Women	8	9
Children's Medical and SCHIP	97	118
New Adult	2	5
Persons with Disabilities	0	0
Other Coverage	0	0
Monthly Medical and MH Expenditures - All Funds	\$22,041	\$27,677
General Fund-Federal	\$11,140	\$14,660
General Fund-State and Other Sources	\$10,901	\$13,017

# **TOTAL**

	January 2019	April 2019
Number of Employed Clients/Non-Clients	345	387
Number Employed 0-91 Days with Firm	27	35
Number Employed 92-365 Days with Firm	162	143
Number Employed 366+ Days with Firm	156	209
Associated Apple Health Care Clients	916	1,022
Family Medical/Pregnant Women	131	135
Children's Medical and SCHIP	530	593
New Adult	249	290
Persons with Disabilities	4	2
Other Coverage	2	2
Monthly Medical and MH Expenditures - All Funds	\$271,933	\$302,542
General Fund-Federal	\$189,532	\$213,639
General Fund-State and Other Sources	\$82,400	\$88,902

#### **67. PAPA MURPHY'S INTERNATIONAL INC**

# Clients and non-clients with dependents with Apple Health Care coverage, by type of coverage

Associated Apple Health Care clients and estimated medical and mental health expenditures PREPARED BY: DSHS Research and Data Analysis Division, September 2019

### Employed Apple Health Care (AHC) clients and their AHC-covered dependents

	January 2019	April 2019
Number of Employed Clients	317	296
Number Employed 0-91 Days with Firm	14	9
Number Employed 92-365 Days with Firm	87	77
Number Employed 366+ Days with Firm	216	210
Associated Apple Health Care Clients	364	350
Family Medical/Pregnant Women	41	39
Children's Medical and SCHIP	104	112
New Adult	199	180
Persons with Disabilities	20	19
Other Coverage	0	0
Monthly Medical and MH Expenditures - All Funds	\$144,266	\$135,720
General Fund-Federal	\$115,282	\$106,889
General Fund-State and Other Sources	\$28,984	\$28,831

# Non-client individuals with dependents with Apple Health Care coverage

	January 2019	April 2019
Number of Employed Non-Clients	54	52
Number Employed 0-91 Days with Firm	0	0
Number Employed 92-365 Days with Firm	1	2
Number Employed 366+ Days with Firm	53	50
Associated Apple Health Care Clients	82	76
Family Medical/Pregnant Women	1	1
Children's Medical and SCHIP	79	74
New Adult	1	1
Persons with Disabilities	1	0
Other Coverage	0	0
Monthly Medical and MH Expenditures - All Funds	\$16,223	\$14,411
General Fund-Federal	\$8,432	\$7,552
General Fund-State and Other Sources	\$7,790	\$6,858

# **TOTAL**

	January 2019	April 2019
Number of Employed Clients/Non-Clients	371	348
Number Employed 0-91 Days with Firm	14	9
Number Employed 92-365 Days with Firm	88	79
Number Employed 366+ Days with Firm	269	260
Associated Apple Health Care Clients	446	426
Family Medical/Pregnant Women	42	40
Children's Medical and SCHIP	183	186
New Adult	200	181
Persons with Disabilities	21	19
Other Coverage	0	0
Monthly Medical and MH Expenditures - All Funds	\$160,489	\$150,131
General Fund-Federal	\$123,714	\$114,442
General Fund-State and Other Sources	\$36,774	\$35,689

#### **68. CIRCLE PEAK CAPITAL**

## Clients and non-clients with dependents with Apple Health Care coverage, by type of coverage

Associated Apple Health Care clients and estimated medical and mental health expenditures PREPARED BY: DSHS Research and Data Analysis Division, September 2019

# Employed Apple Health Care (AHC) clients and their AHC-covered dependents

	January 2019	April 2019
Number of Employed Clients	261	251
Number Employed 0-91 Days with Firm	13	10
Number Employed 92-365 Days with Firm	64	66
Number Employed 366+ Days with Firm	184	175
Associated Apple Health Care Clients	496	458
Family Medical/Pregnant Women	38	33
Children's Medical and SCHIP	226	195
New Adult	224	223
Persons with Disabilities	8	7
Other Coverage	0	0
Monthly Medical and MH Expenditures - All Funds	\$167,053	\$157,796
General Fund-Federal	\$132,226	\$127,303
General Fund-State and Other Sources	\$34,826	\$30,493

# Non-client individuals with dependents with Apple Health Care coverage

	January 2019	April 2019
Number of Employed Non-Clients	100	106
Number Employed 0-91 Days with Firm	0	0
Number Employed 92-365 Days with Firm	3	4
Number Employed 366+ Days with Firm	97	102
Associated Apple Health Care Clients	139	145
Family Medical/Pregnant Women	0	0
Children's Medical and SCHIP	133	140
New Adult	6	4
Persons with Disabilities	0	1
Other Coverage	0	0
Monthly Medical and MH Expenditures - All Funds	\$26,880	\$28,143
General Fund-Federal	\$15,262	\$15,591
General Fund-State and Other Sources	\$11,618	\$12,553

# **TOTAL**

	January 2019	April 2019
Number of Employed Clients/Non-Clients	361	357
Number Employed 0-91 Days with Firm	13	10
Number Employed 92-365 Days with Firm	67	70
Number Employed 366+ Days with Firm	281	277
Associated Apple Health Care Clients	635	603
Family Medical/Pregnant Women	38	33
Children's Medical and SCHIP	359	335
New Adult	230	227
Persons with Disabilities	8	8
Other Coverage	0	0
Monthly Medical and MH Expenditures - All Funds	\$193,932	\$185,939
General Fund-Federal	\$147,488	\$142,893
General Fund-State and Other Sources	\$46,444	\$43,046

#### 69. 7-ELEVEN INC

## Clients and non-clients with dependents with Apple Health Care coverage, by type of coverage

Associated Apple Health Care clients and estimated medical and mental health expenditures PREPARED BY: DSHS Research and Data Analysis Division, September 2019

# Employed Apple Health Care (AHC) clients and their AHC-covered dependents

	January 2019	April 2019
Number of Employed Clients	262	250
Number Employed 0-91 Days with Firm	18	27
Number Employed 92-365 Days with Firm	81	71
Number Employed 366+ Days with Firm	163	152
Associated Apple Health Care Clients	547	508
Family Medical/Pregnant Women	54	46
Children's Medical and SCHIP	244	222
New Adult	237	228
Persons with Disabilities	7	6
Other Coverage	5	6
Monthly Medical and MH Expenditures - All Funds	\$183,530	\$170,655
General Fund-Federal	\$142,754	\$134,232
General Fund-State and Other Sources	\$40,776	\$36,423

# Non-client individuals with dependents with Apple Health Care coverage

	January 2019	April 2019
Number of Employed Non-Clients	97	103
Number Employed 0-91 Days with Firm	2	3
Number Employed 92-365 Days with Firm	9	10
Number Employed 366+ Days with Firm	86	90
Associated Apple Health Care Clients	154	153
Family Medical/Pregnant Women	4	3
Children's Medical and SCHIP	147	145
New Adult	3	5
Persons with Disabilities	0	0
Other Coverage	0	0
Monthly Medical and MH Expenditures - All Funds	\$29,876	\$30,015
General Fund-Federal	\$16,188	\$16,535
General Fund-State and Other Sources	\$13,688	\$13,480

# **TOTAL**

	January 2019	April 2019
Number of Employed Clients/Non-Clients	359	353
Number Employed 0-91 Days with Firm	20	30
Number Employed 92-365 Days with Firm	90	81
Number Employed 366+ Days with Firm	249	242
Associated Apple Health Care Clients	701	661
Family Medical/Pregnant Women	58	49
Children's Medical and SCHIP	391	367
New Adult	240	233
Persons with Disabilities	7	6
Other Coverage	5	6
Monthly Medical and MH Expenditures - All Funds	\$213,406	\$200,670
General Fund-Federal	\$158,942	\$150,767
General Fund-State and Other Sources	\$54,464	\$49,903

#### **70. KINDERCARE EDUCATION**

# Clients and non-clients with dependents with Apple Health Care coverage, by type of coverage

Associated Apple Health Care clients and estimated medical and mental health expenditures PREPARED BY: DSHS Research and Data Analysis Division, September 2019

### Employed Apple Health Care (AHC) clients and their AHC-covered dependents

	January 2019	April 2019
Number of Employed Clients	226	231
Number Employed 0-91 Days with Firm	14	20
Number Employed 92-365 Days with Firm	58	62
Number Employed 366+ Days with Firm	154	149
Associated Apple Health Care Clients	521	522
Family Medical/Pregnant Women	59	67
Children's Medical and SCHIP	293	297
New Adult	168	157
Persons with Disabilities	0	0
Other Coverage	1	1
Monthly Medical and MH Expenditures - All Funds	\$156,810	\$156,030
General Fund-Federal	\$114,731	\$111,930
General Fund-State and Other Sources	\$42,079	\$44,100

# Non-client individuals with dependents with Apple Health Care coverage

	January 2019	April 2019
Number of Employed Non-Clients	122	122
Number Employed 0-91 Days with Firm	1	1
Number Employed 92-365 Days with Firm	13	11
Number Employed 366+ Days with Firm	108	110
Associated Apple Health Care Clients	154	164
Family Medical/Pregnant Women	0	1
Children's Medical and SCHIP	151	161
New Adult	1	1
Persons with Disabilities	2	1
Other Coverage	0	0
Monthly Medical and MH Expenditures - All Funds	\$29,692	\$31,039
General Fund-Federal	\$15,584	\$16,227
General Fund-State and Other Sources	\$14,108	\$14,812

# **TOTAL**

	January 2019	April 2019
Number of Employed Clients/Non-Clients	348	353
Number Employed 0-91 Days with Firm	15	21
Number Employed 92-365 Days with Firm	71	73
Number Employed 366+ Days with Firm	262	259
Associated Apple Health Care Clients	675	686
Family Medical/Pregnant Women	59	68
Children's Medical and SCHIP	444	458
New Adult	169	158
Persons with Disabilities	2	1
Other Coverage	1	1
Monthly Medical and MH Expenditures - All Funds	\$186,501	\$187,069
General Fund-Federal	\$130,315	\$128,157
General Fund-State and Other Sources	\$56,187	\$58,912

#### 71. O'REILLY AUTO PARTS

# Clients and non-clients with dependents with Apple Health Care coverage, by type of coverage

Associated Apple Health Care clients and estimated medical and mental health expenditures PREPARED BY: DSHS Research and Data Analysis Division, September 2019

# Employed Apple Health Care (AHC) clients and their AHC-covered dependents

	January 2019	April 2019
Number of Employed Clients	213	181
Number Employed 0-91 Days with Firm	5	6
Number Employed 92-365 Days with Firm	54	44
Number Employed 366+ Days with Firm	154	131
Associated Apple Health Care Clients	438	382
Family Medical/Pregnant Women	49	45
Children's Medical and SCHIP	202	175
New Adult	183	157
Persons with Disabilities	4	5
Other Coverage	0	0
Monthly Medical and MH Expenditures - All Funds	\$144,905	\$126,502
General Fund-Federal	\$112,132	\$97,293
General Fund-State and Other Sources	\$32,773	\$29,209

# Non-client individuals with dependents with Apple Health Care coverage

	January 2019	April 2019
Number of Employed Non-Clients	135	146
Number Employed 0-91 Days with Firm	0	2
Number Employed 92-365 Days with Firm	8	9
Number Employed 366+ Days with Firm	127	135
Associated Apple Health Care Clients	225	250
Family Medical/Pregnant Women	5	7
Children's Medical and SCHIP	214	234
New Adult	6	7
Persons with Disabilities	0	1
Other Coverage	0	1
Monthly Medical and MH Expenditures - All Funds	\$43,964	\$50,255
General Fund-Federal	\$23,856	\$27,070
General Fund-State and Other Sources	\$20,108	\$23,185

# **TOTAL**

	January 2019	April 2019
Number of Employed Clients/Non-Clients	348	327
Number Employed 0-91 Days with Firm	5	8
Number Employed 92-365 Days with Firm	62	53
Number Employed 366+ Days with Firm	281	266
Associated Apple Health Care Clients	663	632
Family Medical/Pregnant Women	54	52
Children's Medical and SCHIP	416	409
New Adult	189	164
Persons with Disabilities	4	6
Other Coverage	0	1
Monthly Medical and MH Expenditures - All Funds	\$188,869	\$176,757
General Fund-Federal	\$135,988	\$124,363
General Fund-State and Other Sources	\$52,880	\$52,394

#### **72. CONAGRA BRANDS**

## Clients and non-clients with dependents with Apple Health Care coverage, by type of coverage

Associated Apple Health Care clients and estimated medical and mental health expenditures PREPARED BY: DSHS Research and Data Analysis Division, September 2019

# Employed Apple Health Care (AHC) clients and their AHC-covered dependents

	January 2019	April 2019
Number of Employed Clients	114	104
Number Employed 0-91 Days with Firm	3	5
Number Employed 92-365 Days with Firm	22	17
Number Employed 366+ Days with Firm	89	82
Associated Apple Health Care Clients	397	372
Family Medical/Pregnant Women	42	31
Children's Medical and SCHIP	261	245
New Adult	94	96
Persons with Disabilities	0	0
Other Coverage	0	0
Monthly Medical and MH Expenditures - All Funds	\$109,233	\$102,233
General Fund-Federal	\$75,072	\$71,953
General Fund-State and Other Sources	\$34,161	\$30,279

# Non-client individuals with dependents with Apple Health Care coverage

	January 2019	April 2019
Number of Employed Non-Clients	224	218
Number Employed 0-91 Days with Firm	0	3
Number Employed 92-365 Days with Firm	7	6
Number Employed 366+ Days with Firm	217	209
Associated Apple Health Care Clients	513	497
Family Medical/Pregnant Women	9	9
Children's Medical and SCHIP	494	476
New Adult	9	11
Persons with Disabilities	1	1
Other Coverage	0	0
Monthly Medical and MH Expenditures - All Funds	\$98,405	\$96,284
General Fund-Federal	\$54,042	\$52,660
General Fund-State and Other Sources	\$44,362	\$43,624

# **TOTAL**

	January 2019	April 2019
Number of Employed Clients/Non-Clients	338	322
Number Employed 0-91 Days with Firm	3	8
Number Employed 92-365 Days with Firm	29	23
Number Employed 366+ Days with Firm	306	291
Associated Apple Health Care Clients	910	869
Family Medical/Pregnant Women	51	40
Children's Medical and SCHIP	755	721
New Adult	103	107
Persons with Disabilities	1	1
Other Coverage	0	0
Monthly Medical and MH Expenditures - All Funds	\$207,637	\$198,516
General Fund-Federal	\$129,114	\$124,613
General Fund-State and Other Sources	\$78,523	\$73,903

#### 73. CHESTERFIELD SERVICES

## Clients and non-clients with dependents with Apple Health Care coverage, by type of coverage

Associated Apple Health Care clients and estimated medical and mental health expenditures PREPARED BY: DSHS Research and Data Analysis Division, September 2019

# Employed Apple Health Care (AHC) clients and their AHC-covered dependents

	January 2019	April 2019
Number of Employed Clients	218	209
Number Employed 0-91 Days with Firm	10	7
Number Employed 92-365 Days with Firm	33	46
Number Employed 366+ Days with Firm	175	156
Associated Apple Health Care Clients	424	406
Family Medical/Pregnant Women	57	59
Children's Medical and SCHIP	224	223
New Adult	134	115
Persons with Disabilities	3	3
Other Coverage	6	6
Monthly Medical and MH Expenditures - All Funds	\$131,548	\$123,689
General Fund-Federal	\$94,415	\$86,366
General Fund-State and Other Sources	\$37,132	\$37,323

# Non-client individuals with dependents with Apple Health Care coverage

	January 2019	April 2019
Number of Employed Non-Clients	110	118
Number Employed 0-91 Days with Firm	1	1
Number Employed 92-365 Days with Firm	6	7
Number Employed 366+ Days with Firm	103	110
Associated Apple Health Care Clients	126	146
Family Medical/Pregnant Women	3	3
Children's Medical and SCHIP	120	138
New Adult	3	5
Persons with Disabilities	0	0
Other Coverage	0	0
Monthly Medical and MH Expenditures - All Funds	\$24,494	\$28,596
General Fund-Federal	\$12,936	\$15,520
General Fund-State and Other Sources	\$11,558	\$13,076

# **TOTAL**

	January 2019	April 2019
Number of Employed Clients/Non-Clients	328	327
Number Employed 0-91 Days with Firm	11	8
Number Employed 92-365 Days with Firm	39	53
Number Employed 366+ Days with Firm	278	266
Associated Apple Health Care Clients	550	552
Family Medical/Pregnant Women	60	62
Children's Medical and SCHIP	344	361
New Adult	137	120
Persons with Disabilities	3	3
Other Coverage	6	6
Monthly Medical and MH Expenditures - All Funds	\$156,042	\$152,286
General Fund-Federal	\$107,351	\$101,887
General Fund-State and Other Sources	\$48,690	\$50,399

### 74. BOEING

## Clients and non-clients with dependents with Apple Health Care coverage, by type of coverage

Associated Apple Health Care clients and estimated medical and mental health expenditures PREPARED BY: DSHS Research and Data Analysis Division, September 2019

# Employed Apple Health Care (AHC) clients and their AHC-covered dependents

	January 2019	April 2019
Number of Employed Clients	117	138
Number Employed 0-91 Days with Firm	10	16
Number Employed 92-365 Days with Firm	53	49
Number Employed 366+ Days with Firm	54	73
Associated Apple Health Care Clients	389	455
Family Medical/Pregnant Women	51	64
Children's Medical and SCHIP	229	267
New Adult	107	122
Persons with Disabilities	2	2
Other Coverage	0	0
Monthly Medical and MH Expenditures - All Funds	\$114,589	\$134,196
General Fund-Federal	\$80,495	\$93,629
General Fund-State and Other Sources	\$34,094	\$40,567

# Non-client individuals with dependents with Apple Health Care coverage

	January 2019	April 2019
Number of Employed Non-Clients	202	196
Number Employed 0-91 Days with Firm	9	3
Number Employed 92-365 Days with Firm	50	38
Number Employed 366+ Days with Firm	143	155
Associated Apple Health Care Clients	507	488
Family Medical/Pregnant Women	14	15
Children's Medical and SCHIP	469	454
New Adult	12	8
Persons with Disabilities	8	8
Other Coverage	4	3
Monthly Medical and MH Expenditures - All Funds	\$105,510	\$101,132
General Fund-Federal	\$56,852	\$53,658
General Fund-State and Other Sources	\$48,658	\$47,474

# **TOTAL**

	January 2019	April 2019
Number of Employed Clients/Non-Clients	319	334
Number Employed 0-91 Days with Firm	19	19
Number Employed 92-365 Days with Firm	103	87
Number Employed 366+ Days with Firm	197	228
Associated Apple Health Care Clients	896	943
Family Medical/Pregnant Women	65	79
Children's Medical and SCHIP	698	721
New Adult	119	130
Persons with Disabilities	10	10
Other Coverage	4	3
Monthly Medical and MH Expenditures - All Funds	\$220,100	\$235,328
General Fund-Federal	\$137,347	\$147,287
General Fund-State and Other Sources	\$82,752	\$88,041

#### 75. WYNDHAM WORLDWIDE CORPORATION

### Clients and non-clients with dependents with Apple Health Care coverage, by type of coverage

Associated Apple Health Care clients and estimated medical and mental health expenditures PREPARED BY: DSHS Research and Data Analysis Division, September 2019

### Employed Apple Health Care (AHC) clients and their AHC-covered dependents

	January 2019	April 2019
Number of Employed Clients	188	181
Number Employed 0-91 Days with Firm	17	22
Number Employed 92-365 Days with Firm	60	59
Number Employed 366+ Days with Firm	111	100
Associated Apple Health Care Clients	352	352
Family Medical/Pregnant Women	45	51
Children's Medical and SCHIP	171	178
New Adult	128	112
Persons with Disabilities	4	7
Other Coverage	4	4
Monthly Medical and MH Expenditures - All Funds	\$114,521	\$113,918
General Fund-Federal	\$84,732	\$80,904
General Fund-State and Other Sources	\$29,789	\$33,013

# Non-client individuals with dependents with Apple Health Care coverage

	January 2019	April 2019
Number of Employed Non-Clients	136	136
Number Employed 0-91 Days with Firm	2	1
Number Employed 92-365 Days with Firm	12	13
Number Employed 366+ Days with Firm	122	122
Associated Apple Health Care Clients	218	207
Family Medical/Pregnant Women	2	0
Children's Medical and SCHIP	214	206
New Adult	1	0
Persons with Disabilities	1	1
Other Coverage	0	0
Monthly Medical and MH Expenditures - All Funds	\$40,814	\$37,930
General Fund-Federal	\$20,251	\$18,587
General Fund-State and Other Sources	\$20,563	\$19,342

# **TOTAL**

	January 2019	April 2019
Number of Employed Clients/Non-Clients	324	317
Number Employed 0-91 Days with Firm	19	23
Number Employed 92-365 Days with Firm	72	72
Number Employed 366+ Days with Firm	233	222
Associated Apple Health Care Clients	570	559
Family Medical/Pregnant Women	47	51
Children's Medical and SCHIP	385	384
New Adult	129	112
Persons with Disabilities	5	8
Other Coverage	4	4
Monthly Medical and MH Expenditures - All Funds	\$155,335	\$151,847
General Fund-Federal	\$104,983	\$99,492
General Fund-State and Other Sources	\$50,352	\$52,356

#### **76. CHEVRON CORPORATION**

## Clients and non-clients with dependents with Apple Health Care coverage, by type of coverage

Associated Apple Health Care clients and estimated medical and mental health expenditures PREPARED BY: DSHS Research and Data Analysis Division, September 2019

### Employed Apple Health Care (AHC) clients and their AHC-covered dependents

	January 2019	April 2019
Number of Employed Clients	237	219
Number Employed 0-91 Days with Firm	20	23
Number Employed 92-365 Days with Firm	78	54
Number Employed 366+ Days with Firm	139	142
Associated Apple Health Care Clients	469	439
Family Medical/Pregnant Women	62	53
Children's Medical and SCHIP	231	217
New Adult	173	165
Persons with Disabilities	2	3
Other Coverage	1	1
Monthly Medical and MH Expenditures - All Funds	\$150,900	\$141,525
General Fund-Federal	\$112,891	\$106,469
General Fund-State and Other Sources	\$38,009	\$35,056

# Non-client individuals with dependents with Apple Health Care coverage

	January 2019	April 2019
Number of Employed Non-Clients	92	92
Number Employed 0-91 Days with Firm	2	2
Number Employed 92-365 Days with Firm	15	12
Number Employed 366+ Days with Firm	75	78
Associated Apple Health Care Clients	141	152
Family Medical/Pregnant Women	3	5
Children's Medical and SCHIP	137	146
New Adult	1	1
Persons with Disabilities	0	0
Other Coverage	0	0
Monthly Medical and MH Expenditures - All Funds	\$26,693	\$29,267
General Fund-Federal	\$13,976	\$15,211
General Fund-State and Other Sources	\$12,717	\$14,056

# **TOTAL**

	January 2019	April 2019
Number of Employed Clients/Non-Clients	329	311
Number Employed 0-91 Days with Firm	22	25
Number Employed 92-365 Days with Firm	93	66
Number Employed 366+ Days with Firm	214	220
Associated Apple Health Care Clients	610	591
Family Medical/Pregnant Women	65	58
Children's Medical and SCHIP	368	363
New Adult	174	166
Persons with Disabilities	2	3
Other Coverage	1	1
Monthly Medical and MH Expenditures - All Funds	\$177,593	\$170,792
General Fund-Federal	\$126,866	\$121,679
General Fund-State and Other Sources	\$50,726	\$49,113

#### 77. PUYALLUP TRIBE OF INDIANS

### Clients and non-clients with dependents with Apple Health Care coverage, by type of coverage

Associated Apple Health Care clients and estimated medical and mental health expenditures PREPARED BY: DSHS Research and Data Analysis Division, September 2019

### Employed Apple Health Care (AHC) clients and their AHC-covered dependents

	January 2019	April 2019
Number of Employed Clients	113	111
Number Employed 0-91 Days with Firm	6	9
Number Employed 92-365 Days with Firm	25	19
Number Employed 366+ Days with Firm	82	83
Associated Apple Health Care Clients	231	228
Family Medical/Pregnant Women	19	18
Children's Medical and SCHIP	109	112
New Adult	83	78
Persons with Disabilities	20	20
Other Coverage	0	0
Monthly Medical and MH Expenditures - All Funds	\$79,789	\$77,585
General Fund-Federal	\$57,891	\$55,648
General Fund-State and Other Sources	\$21,898	\$21,936

# Non-client individuals with dependents with Apple Health Care coverage

	January 2019	April 2019
Number of Employed Non-Clients	202	205
Number Employed 0-91 Days with Firm	1	0
Number Employed 92-365 Days with Firm	13	10
Number Employed 366+ Days with Firm	188	195
Associated Apple Health Care Clients	359	363
Family Medical/Pregnant Women	2	2
Children's Medical and SCHIP	342	346
New Adult	9	9
Persons with Disabilities	4	4
Other Coverage	2	2
Monthly Medical and MH Expenditures - All Funds	\$70,857	\$71,646
General Fund-Federal	\$40,028	\$40,266
General Fund-State and Other Sources	\$30,830	\$31,380

# **TOTAL**

	January 2019	April 2019
Number of Employed Clients/Non-Clients	315	316
Number Employed 0-91 Days with Firm	7	9
Number Employed 92-365 Days with Firm	38	29
Number Employed 366+ Days with Firm	270	278
Associated Apple Health Care Clients	590	591
Family Medical/Pregnant Women	21	20
Children's Medical and SCHIP	451	458
New Adult	92	87
Persons with Disabilities	24	24
Other Coverage	2	2
Monthly Medical and MH Expenditures - All Funds	\$150,646	\$149,230
General Fund-Federal	\$97,919	\$95,914
General Fund-State and Other Sources	\$52,727	\$53,317

#### 78. SPOKANE SCHOOL DISTRICT

### Clients and non-clients with dependents with Apple Health Care coverage, by type of coverage

Associated Apple Health Care clients and estimated medical and mental health expenditures PREPARED BY: DSHS Research and Data Analysis Division, September 2019

# Employed Apple Health Care (AHC) clients and their AHC-covered dependents

	January 2019	April 2019
Number of Employed Clients	177	190
Number Employed 0-91 Days with Firm	1	9
Number Employed 92-365 Days with Firm	37	46
Number Employed 366+ Days with Firm	139	135
Associated Apple Health Care Clients	373	404
Family Medical/Pregnant Women	37	45
Children's Medical and SCHIP	191	211
New Adult	132	135
Persons with Disabilities	13	13
Other Coverage	0	0
Monthly Medical and MH Expenditures - All Funds	\$122,603	\$131,216
General Fund-Federal	\$89,949	\$94,880
General Fund-State and Other Sources	\$32,654	\$36,336

# Non-client individuals with dependents with Apple Health Care coverage

	January 2019	April 2019
Number of Employed Non-Clients	126	131
Number Employed 0-91 Days with Firm	1	1
Number Employed 92-365 Days with Firm	1	1
Number Employed 366+ Days with Firm	124	129
Associated Apple Health Care Clients	199	199
Family Medical/Pregnant Women	1	0
Children's Medical and SCHIP	193	194
New Adult	4	4
Persons with Disabilities	1	1
Other Coverage	0	0
Monthly Medical and MH Expenditures - All Funds	\$37,977	\$37,772
General Fund-Federal	\$21,289	\$21,004
General Fund-State and Other Sources	\$16,688	\$16,768

# **TOTAL**

	January 2019	April 2019
Number of Employed Clients/Non-Clients	303	321
Number Employed 0-91 Days with Firm	2	10
Number Employed 92-365 Days with Firm	38	47
Number Employed 366+ Days with Firm	263	264
Associated Apple Health Care Clients	572	603
Family Medical/Pregnant Women	38	45
Children's Medical and SCHIP	384	405
New Adult	136	139
Persons with Disabilities	14	14
Other Coverage	0	0
Monthly Medical and MH Expenditures - All Funds	\$160,580	\$168,988
General Fund-Federal	\$111,238	\$115,884
General Fund-State and Other Sources	\$49,342	\$53,104

#### 79. INTERCONTINENTAL HOTELS GROUP

# Clients and non-clients with dependents with Apple Health Care coverage, by type of coverage

Associated Apple Health Care clients and estimated medical and mental health expenditures PREPARED BY: DSHS Research and Data Analysis Division, September 2019

### Employed Apple Health Care (AHC) clients and their AHC-covered dependents

	January 2019	April 2019
Number of Employed Clients	181	187
Number Employed 0-91 Days with Firm	10	15
Number Employed 92-365 Days with Firm	68	60
Number Employed 366+ Days with Firm	103	112
Associated Apple Health Care Clients	336	365
Family Medical/Pregnant Women	38	47
Children's Medical and SCHIP	163	182
New Adult	125	127
Persons with Disabilities	9	8
Other Coverage	1	1
Monthly Medical and MH Expenditures - All Funds	\$111,625	\$119,225
General Fund-Federal	\$82,950	\$87,131
General Fund-State and Other Sources	\$28,676	\$32,094

# Non-client individuals with dependents with Apple Health Care coverage

	January 2019	April 2019
Number of Employed Non-Clients	125	123
Number Employed 0-91 Days with Firm	1	1
Number Employed 92-365 Days with Firm	14	11
Number Employed 366+ Days with Firm	110	111
Associated Apple Health Care Clients	191	196
Family Medical/Pregnant Women	1	0
Children's Medical and SCHIP	188	193
New Adult	2	3
Persons with Disabilities	0	0
Other Coverage	0	0
Monthly Medical and MH Expenditures - All Funds	\$35,387	\$36,231
General Fund-Federal	\$18,552	\$19,212
General Fund-State and Other Sources	\$16,835	\$17,019

# **TOTAL**

	January 2019	April 2019
Number of Employed Clients/Non-Clients	306	310
Number Employed 0-91 Days with Firm	11	16
Number Employed 92-365 Days with Firm	82	71
Number Employed 366+ Days with Firm	213	223
Associated Apple Health Care Clients	527	561
Family Medical/Pregnant Women	39	47
Children's Medical and SCHIP	351	375
New Adult	127	130
Persons with Disabilities	9	8
Other Coverage	1	1
Monthly Medical and MH Expenditures - All Funds	\$147,013	\$155,456
General Fund-Federal	\$101,502	\$106,343
General Fund-State and Other Sources	\$45,511	\$49,113

#### 79. SEATTLE SCHOOL DISTRICT

## Clients and non-clients with dependents with Apple Health Care coverage, by type of coverage

Associated Apple Health Care clients and estimated medical and mental health expenditures PREPARED BY: DSHS Research and Data Analysis Division, September 2019

# Employed Apple Health Care (AHC) clients and their AHC-covered dependents

	January 2019	April 2019
Number of Employed Clients	180	193
Number Employed 0-91 Days with Firm	3	5
Number Employed 92-365 Days with Firm	33	43
Number Employed 366+ Days with Firm	144	145
Associated Apple Health Care Clients	374	432
Family Medical/Pregnant Women	49	60
Children's Medical and SCHIP	191	235
New Adult	128	130
Persons with Disabilities	5	6
Other Coverage	1	1
Monthly Medical and MH Expenditures - All Funds	\$117,659	\$132,499
General Fund-Federal	\$86,513	\$94,367
General Fund-State and Other Sources	\$31,146	\$38,132

# Non-client individuals with dependents with Apple Health Care coverage

	January 2019	April 2019
Number of Employed Non-Clients	121	122
Number Employed 0-91 Days with Firm	0	0
Number Employed 92-365 Days with Firm	5	3
Number Employed 366+ Days with Firm	116	119
Associated Apple Health Care Clients	253	252
Family Medical/Pregnant Women	4	3
Children's Medical and SCHIP	238	239
New Adult	6	4
Persons with Disabilities	2	2
Other Coverage	3	4
Monthly Medical and MH Expenditures - All Funds	\$50,278	\$49,345
General Fund-Federal	\$27,570	\$26,329
General Fund-State and Other Sources	\$22,709	\$23,015

# **TOTAL**

	January 2019	April 2019
Number of Employed Clients/Non-Clients	301	315
Number Employed 0-91 Days with Firm	3	5
Number Employed 92-365 Days with Firm	38	46
Number Employed 366+ Days with Firm	260	264
Associated Apple Health Care Clients	627	684
Family Medical/Pregnant Women	53	63
Children's Medical and SCHIP	429	474
New Adult	134	134
Persons with Disabilities	7	8
Other Coverage	4	5
Monthly Medical and MH Expenditures - All Funds	\$167,937	\$181,844
General Fund-Federal	\$114,082	\$120,696
General Fund-State and Other Sources	\$53,855	\$61,148

#### **81. NORDSTROM INC**

## Clients and non-clients with dependents with Apple Health Care coverage, by type of coverage

Associated Apple Health Care clients and estimated medical and mental health expenditures PREPARED BY: DSHS Research and Data Analysis Division, September 2019

# Employed Apple Health Care (AHC) clients and their AHC-covered dependents

	January 2019	April 2019
Number of Employed Clients	181	175
Number Employed 0-91 Days with Firm	6	5
Number Employed 92-365 Days with Firm	33	26
Number Employed 366+ Days with Firm	142	144
Associated Apple Health Care Clients	299	313
Family Medical/Pregnant Women	38	40
Children's Medical and SCHIP	126	137
New Adult	132	133
Persons with Disabilities	3	3
Other Coverage	0	0
Monthly Medical and MH Expenditures - All Funds	\$102,190	\$105,564
General Fund-Federal	\$79,717	\$81,620
General Fund-State and Other Sources	\$22,474	\$23,944

# Non-client individuals with dependents with Apple Health Care coverage

	January 2019	April 2019
Number of Employed Non-Clients	133	122
Number Employed 0-91 Days with Firm	1	0
Number Employed 92-365 Days with Firm	6	5
Number Employed 366+ Days with Firm	126	117
Associated Apple Health Care Clients	215	191
Family Medical/Pregnant Women	3	3
Children's Medical and SCHIP	211	185
New Adult	1	3
Persons with Disabilities	0	0
Other Coverage	0	0
Monthly Medical and MH Expenditures - All Funds	\$39,875	\$36,152
General Fund-Federal	\$21,422	\$19,791
General Fund-State and Other Sources	\$18,453	\$16,362

# **TOTAL**

	January 2019	April 2019
Number of Employed Clients/Non-Clients	314	297
Number Employed 0-91 Days with Firm	7	5
Number Employed 92-365 Days with Firm	39	31
Number Employed 366+ Days with Firm	268	261
Associated Apple Health Care Clients	514	504
Family Medical/Pregnant Women	41	43
Children's Medical and SCHIP	337	322
New Adult	133	136
Persons with Disabilities	3	3
Other Coverage	0	0
Monthly Medical and MH Expenditures - All Funds	\$142,065	\$141,716
General Fund-Federal	\$101,139	\$101,411
General Fund-State and Other Sources	\$40,927	\$40,305

#### 82. COMPASS GROUP PLC

# Clients and non-clients with dependents with Apple Health Care coverage, by type of coverage

Associated Apple Health Care clients and estimated medical and mental health expenditures PREPARED BY: DSHS Research and Data Analysis Division, September 2019

# Employed Apple Health Care (AHC) clients and their AHC-covered dependents

	January 2019	April 2019
Number of Employed Clients	175	188
Number Employed 0-91 Days with Firm	6	9
Number Employed 92-365 Days with Firm	35	42
Number Employed 366+ Days with Firm	134	137
Associated Apple Health Care Clients	309	335
Family Medical/Pregnant Women	24	33
Children's Medical and SCHIP	137	151
New Adult	104	106
Persons with Disabilities	42	42
Other Coverage	2	3
Monthly Medical and MH Expenditures - All Funds	\$113,600	\$122,107
General Fund-Federal	\$79,148	\$83,764
General Fund-State and Other Sources	\$34,453	\$38,343

# Non-client individuals with dependents with Apple Health Care coverage

	January 2019	April 2019
Number of Employed Non-Clients	124	121
Number Employed 0-91 Days with Firm	1	1
Number Employed 92-365 Days with Firm	13	7
Number Employed 366+ Days with Firm	110	113
Associated Apple Health Care Clients	233	229
Family Medical/Pregnant Women	3	1
Children's Medical and SCHIP	224	222
New Adult	5	4
Persons with Disabilities	1	1
Other Coverage	0	1
Monthly Medical and MH Expenditures - All Funds	\$44,873	\$43,510
General Fund-Federal	\$24,488	\$23,493
General Fund-State and Other Sources	\$20,385	\$20,017

# **TOTAL**

	January 2019	April 2019
Number of Employed Clients/Non-Clients	299	309
Number Employed 0-91 Days with Firm	7	10
Number Employed 92-365 Days with Firm	48	49
Number Employed 366+ Days with Firm	244	250
Associated Apple Health Care Clients	542	564
Family Medical/Pregnant Women	27	34
Children's Medical and SCHIP	361	373
New Adult	109	110
Persons with Disabilities	43	43
Other Coverage	2	4
Monthly Medical and MH Expenditures - All Funds	\$158,473	\$165,617
General Fund-Federal	\$103,636	\$107,257
General Fund-State and Other Sources	\$54,838	\$58,360

#### 83. U.S. BANCORP

### Clients and non-clients with dependents with Apple Health Care coverage, by type of coverage

Associated Apple Health Care clients and estimated medical and mental health expenditures PREPARED BY: DSHS Research and Data Analysis Division, September 2019

# Employed Apple Health Care (AHC) clients and their AHC-covered dependents

	January 2019	April 2019
Number of Employed Clients	156	133
Number Employed 0-91 Days with Firm	1	3
Number Employed 92-365 Days with Firm	32	14
Number Employed 366+ Days with Firm	123	116
Associated Apple Health Care Clients	375	316
Family Medical/Pregnant Women	38	28
Children's Medical and SCHIP	218	185
New Adult	119	103
Persons with Disabilities	0	0
Other Coverage	0	0
Monthly Medical and MH Expenditures - All Funds	\$111,098	\$93,288
General Fund-Federal	\$81,377	\$69,004
General Fund-State and Other Sources	\$29,720	\$24,285

# Non-client individuals with dependents with Apple Health Care coverage

	January 2019	April 2019
Number of Employed Non-Clients	156	157
Number Employed 0-91 Days with Firm	2	1
Number Employed 92-365 Days with Firm	5	7
Number Employed 366+ Days with Firm	149	149
Associated Apple Health Care Clients	276	280
Family Medical/Pregnant Women	1	1
Children's Medical and SCHIP	274	278
New Adult	1	1
Persons with Disabilities	0	0
Other Coverage	0	0
Monthly Medical and MH Expenditures - All Funds	\$50,494	\$51,283
General Fund-Federal	\$27,106	\$27,344
General Fund-State and Other Sources	\$23,388	\$23,939

# **TOTAL**

	January 2019	April 2019
Number of Employed Clients/Non-Clients	312	290
Number Employed 0-91 Days with Firm	3	4
Number Employed 92-365 Days with Firm	37	21
Number Employed 366+ Days with Firm	272	265
Associated Apple Health Care Clients	651	596
Family Medical/Pregnant Women	39	29
Children's Medical and SCHIP	492	463
New Adult	120	104
Persons with Disabilities	0	0
Other Coverage	0	0
Monthly Medical and MH Expenditures - All Funds	\$161,591	\$144,571
General Fund-Federal	\$108,483	\$96,347
General Fund-State and Other Sources	\$53,108	\$48,224

#### 84. TERRA STAFFING GROUP

### Clients and non-clients with dependents with Apple Health Care coverage, by type of coverage

Associated Apple Health Care clients and estimated medical and mental health expenditures PREPARED BY: DSHS Research and Data Analysis Division, September 2019

# Employed Apple Health Care (AHC) clients and their AHC-covered dependents

	January 2019	April 2019
Number of Employed Clients	242	211
Number Employed 0-91 Days with Firm	46	25
Number Employed 92-365 Days with Firm	104	94
Number Employed 366+ Days with Firm	92	92
Associated Apple Health Care Clients	403	355
Family Medical/Pregnant Women	45	39
Children's Medical and SCHIP	152	135
New Adult	197	174
Persons with Disabilities	8	5
Other Coverage	1	2
Monthly Medical and MH Expenditures - All Funds	\$144,171	\$125,679
General Fund-Federal	\$114,503	\$100,256
General Fund-State and Other Sources	\$29,668	\$25,423

# Non-client individuals with dependents with Apple Health Care coverage

	January 2019	April 2019
Number of Employed Non-Clients	75	70
Number Employed 0-91 Days with Firm	5	8
Number Employed 92-365 Days with Firm	26	19
Number Employed 366+ Days with Firm	44	43
Associated Apple Health Care Clients	138	113
Family Medical/Pregnant Women	5	4
Children's Medical and SCHIP	130	106
New Adult	2	2
Persons with Disabilities	0	0
Other Coverage	1	1
Monthly Medical and MH Expenditures - All Funds	\$27,129	\$22,304
General Fund-Federal	\$14,153	\$11,501
General Fund-State and Other Sources	\$12,976	\$10,803

# **TOTAL**

	January 2019	April 2019
Number of Employed Clients/Non-Clients	317	281
Number Employed 0-91 Days with Firm	51	33
Number Employed 92-365 Days with Firm	130	113
Number Employed 366+ Days with Firm	136	135
Associated Apple Health Care Clients	541	468
Family Medical/Pregnant Women	50	43
Children's Medical and SCHIP	282	241
New Adult	199	176
Persons with Disabilities	8	5
Other Coverage	2	3
Monthly Medical and MH Expenditures - All Funds	\$171,300	\$147,984
General Fund-Federal	\$128,656	\$111,757
General Fund-State and Other Sources	\$42,644	\$36,226

#### **85. GEBBERS FARMS**

## Clients and non-clients with dependents with Apple Health Care coverage, by type of coverage

Associated Apple Health Care clients and estimated medical and mental health expenditures PREPARED BY: DSHS Research and Data Analysis Division, September 2019

# Employed Apple Health Care (AHC) clients and their AHC-covered dependents

	January 2019	April 2019
Number of Employed Clients	96	92
Number Employed 0-91 Days with Firm	0	0
Number Employed 92-365 Days with Firm	13	5
Number Employed 366+ Days with Firm	83	87
Associated Apple Health Care Clients	214	233
Family Medical/Pregnant Women	19	17
Children's Medical and SCHIP	111	130
New Adult	84	84
Persons with Disabilities	0	1
Other Coverage	0	1
Monthly Medical and MH Expenditures - All Funds	\$66,813	\$70,607
General Fund-Federal	\$51,507	\$53,385
General Fund-State and Other Sources	\$15,306	\$17,222

# Non-client individuals with dependents with Apple Health Care coverage

	January 2019	April 2019
Number of Employed Non-Clients	205	202
Number Employed 0-91 Days with Firm	2	1
Number Employed 92-365 Days with Firm	9	7
Number Employed 366+ Days with Firm	194	194
Associated Apple Health Care Clients	363	353
Family Medical/Pregnant Women	3	2
Children's Medical and SCHIP	351	342
New Adult	9	9
Persons with Disabilities	0	0
Other Coverage	0	0
Monthly Medical and MH Expenditures - All Funds	\$68,285	\$66,217
General Fund-Federal	\$35,931	\$34,632
General Fund-State and Other Sources	\$32,354	\$31,585

# **TOTAL**

	January 2019	April 2019
Number of Employed Clients/Non-Clients	301	294
Number Employed 0-91 Days with Firm	2	1
Number Employed 92-365 Days with Firm	22	12
Number Employed 366+ Days with Firm	277	281
Associated Apple Health Care Clients	577	586
Family Medical/Pregnant Women	22	19
Children's Medical and SCHIP	462	472
New Adult	93	93
Persons with Disabilities	0	1
Other Coverage	0	1
Monthly Medical and MH Expenditures - All Funds	\$135,098	\$136,823
General Fund-Federal	\$87,438	\$88,017
General Fund-State and Other Sources	\$47,660	\$48,807

#### 86. TACOMA SCHOOL DISTRICT

## Clients and non-clients with dependents with Apple Health Care coverage, by type of coverage

Associated Apple Health Care clients and estimated medical and mental health expenditures PREPARED BY: DSHS Research and Data Analysis Division, September 2019

### Employed Apple Health Care (AHC) clients and their AHC-covered dependents

	January 2019	April 2019
Number of Employed Clients	181	184
Number Employed 0-91 Days with Firm	5	7
Number Employed 92-365 Days with Firm	36	45
Number Employed 366+ Days with Firm	140	132
Associated Apple Health Care Clients	375	399
Family Medical/Pregnant Women	46	52
Children's Medical and SCHIP	192	215
New Adult	125	122
Persons with Disabilities	11	9
Other Coverage	1	1
Monthly Medical and MH Expenditures - All Funds	\$122,012	\$125,777
General Fund-Federal	\$88,039	\$89,214
General Fund-State and Other Sources	\$33,973	\$36,563

# Non-client individuals with dependents with Apple Health Care coverage

	January 2019	April 2019
Number of Employed Non-Clients	101	100
Number Employed 0-91 Days with Firm	1	0
Number Employed 92-365 Days with Firm	6	6
Number Employed 366+ Days with Firm	94	94
Associated Apple Health Care Clients	141	121
Family Medical/Pregnant Women	1	1
Children's Medical and SCHIP	137	117
New Adult	2	2
Persons with Disabilities	1	0
Other Coverage	0	1
Monthly Medical and MH Expenditures - All Funds	\$27,071	\$22,941
General Fund-Federal	\$14,699	\$12,381
General Fund-State and Other Sources	\$12,372	\$10,560

# **TOTAL**

	January 2019	April 2019
Number of Employed Clients/Non-Clients	282	284
Number Employed 0-91 Days with Firm	6	7
Number Employed 92-365 Days with Firm	42	51
Number Employed 366+ Days with Firm	234	226
Associated Apple Health Care Clients	516	520
Family Medical/Pregnant Women	47	53
Children's Medical and SCHIP	329	332
New Adult	127	124
Persons with Disabilities	12	9
Other Coverage	1	2
Monthly Medical and MH Expenditures - All Funds	\$149,083	\$148,717
General Fund-Federal	\$102,738	\$101,595
General Fund-State and Other Sources	\$46,345	\$47,123

#### 87. CHELAN FRUIT COOPERATIVE

## Clients and non-clients with dependents with Apple Health Care coverage, by type of coverage

Associated Apple Health Care clients and estimated medical and mental health expenditures PREPARED BY: DSHS Research and Data Analysis Division, September 2019

# Employed Apple Health Care (AHC) clients and their AHC-covered dependents

	January 2019	April 2019
Number of Employed Clients	49	51
Number Employed 0-91 Days with Firm	3	1
Number Employed 92-365 Days with Firm	6	8
Number Employed 366+ Days with Firm	40	42
Associated Apple Health Care Clients	100	108
Family Medical/Pregnant Women	4	4
Children's Medical and SCHIP	60	66
New Adult	36	36
Persons with Disabilities	0	0
Other Coverage	0	2
Monthly Medical and MH Expenditures - All Funds	\$29,005	\$30,634
General Fund-Federal	\$22,304	\$22,817
General Fund-State and Other Sources	\$6,702	\$7,817

# Non-client individuals with dependents with Apple Health Care coverage

	January 2019	April 2019
Number of Employed Non-Clients	233	229
Number Employed 0-91 Days with Firm	4	0
Number Employed 92-365 Days with Firm	15	11
Number Employed 366+ Days with Firm	214	218
Associated Apple Health Care Clients	390	377
Family Medical/Pregnant Women	1	2
Children's Medical and SCHIP	383	369
New Adult	6	6
Persons with Disabilities	0	0
Other Coverage	0	0
Monthly Medical and MH Expenditures - All Funds	\$71,905	\$70,026
General Fund-Federal	\$37,200	\$36,305
General Fund-State and Other Sources	\$34,706	\$33,721

# **TOTAL**

	January 2019	April 2019
Number of Employed Clients/Non-Clients	282	280
Number Employed 0-91 Days with Firm	7	1
Number Employed 92-365 Days with Firm	21	19
Number Employed 366+ Days with Firm	254	260
Associated Apple Health Care Clients	490	485
Family Medical/Pregnant Women	5	6
Children's Medical and SCHIP	443	435
New Adult	42	42
Persons with Disabilities	0	0
Other Coverage	0	2
Monthly Medical and MH Expenditures - All Funds	\$100,911	\$100,660
General Fund-Federal	\$59,504	\$59,122
General Fund-State and Other Sources	\$41,407	\$41,538

#### 88. MARRIOTT INTERNATIONAL INC

## Clients and non-clients with dependents with Apple Health Care coverage, by type of coverage

Associated Apple Health Care clients and estimated medical and mental health expenditures PREPARED BY: DSHS Research and Data Analysis Division, September 2019

### Employed Apple Health Care (AHC) clients and their AHC-covered dependents

	January 2019	April 2019
Number of Employed Clients	123	127
Number Employed 0-91 Days with Firm	3	8
Number Employed 92-365 Days with Firm	35	28
Number Employed 366+ Days with Firm	85	91
Associated Apple Health Care Clients	295	335
Family Medical/Pregnant Women	24	30
Children's Medical and SCHIP	149	180
New Adult	116	119
Persons with Disabilities	3	3
Other Coverage	3	3
Monthly Medical and MH Expenditures - All Funds	\$94,483	\$104,176
General Fund-Federal	\$72,182	\$77,715
General Fund-State and Other Sources	\$22,302	\$26,461

# Non-client individuals with dependents with Apple Health Care coverage

	January 2019	April 2019
Number of Employed Non-Clients	158	152
Number Employed 0-91 Days with Firm	1	3
Number Employed 92-365 Days with Firm	13	8
Number Employed 366+ Days with Firm	144	141
Associated Apple Health Care Clients	250	237
Family Medical/Pregnant Women	3	3
Children's Medical and SCHIP	240	228
New Adult	6	5
Persons with Disabilities	1	1
Other Coverage	0	0
Monthly Medical and MH Expenditures - All Funds	\$48,266	\$45,624
General Fund-Federal	\$26,027	\$24,811
General Fund-State and Other Sources	\$22,239	\$20,813

# **TOTAL**

	January 2019	April 2019
Number of Employed Clients/Non-Clients	281	279
Number Employed 0-91 Days with Firm	4	11
Number Employed 92-365 Days with Firm	48	36
Number Employed 366+ Days with Firm	229	232
Associated Apple Health Care Clients	545	572
Family Medical/Pregnant Women	27	33
Children's Medical and SCHIP	389	408
New Adult	122	124
Persons with Disabilities	4	4
Other Coverage	3	3
Monthly Medical and MH Expenditures - All Funds	\$142,749	\$149,800
General Fund-Federal	\$98,209	\$102,527
General Fund-State and Other Sources	\$44,540	\$47,273

#### 89. KING COUNTY

## Clients and non-clients with dependents with Apple Health Care coverage, by type of coverage

Associated Apple Health Care clients and estimated medical and mental health expenditures PREPARED BY: DSHS Research and Data Analysis Division, September 2019

# Employed Apple Health Care (AHC) clients and their AHC-covered dependents

	January 2019	April 2019
Number of Employed Clients	169	157
Number Employed 0-91 Days with Firm	10	7
Number Employed 92-365 Days with Firm	37	32
Number Employed 366+ Days with Firm	122	118
Associated Apple Health Care Clients	363	340
Family Medical/Pregnant Women	42	37
Children's Medical and SCHIP	179	168
New Adult	109	103
Persons with Disabilities	30	30
Other Coverage	3	2
Monthly Medical and MH Expenditures - All Funds	\$115,471	\$106,961
General Fund-Federal	\$81,101	\$75,672
General Fund-State and Other Sources	\$34,370	\$31,288

# Non-client individuals with dependents with Apple Health Care coverage

	January 2019	April 2019
Number of Employed Non-Clients	117	114
Number Employed 0-91 Days with Firm	1	4
Number Employed 92-365 Days with Firm	9	6
Number Employed 366+ Days with Firm	107	104
Associated Apple Health Care Clients	258	252
Family Medical/Pregnant Women	4	5
Children's Medical and SCHIP	247	242
New Adult	6	4
Persons with Disabilities	0	0
Other Coverage	1	1
Monthly Medical and MH Expenditures - All Funds	\$49,744	\$48,472
General Fund-Federal	\$26,958	\$25,628
General Fund-State and Other Sources	\$22,786	\$22,845

# **TOTAL**

	January 2019	April 2019
Number of Employed Clients/Non-Clients	286	271
Number Employed 0-91 Days with Firm	11	11
Number Employed 92-365 Days with Firm	46	38
Number Employed 366+ Days with Firm	229	222
Associated Apple Health Care Clients	621	592
Family Medical/Pregnant Women	46	42
Children's Medical and SCHIP	426	410
New Adult	115	107
Persons with Disabilities	30	30
Other Coverage	4	3
Monthly Medical and MH Expenditures - All Funds	\$165,214	\$155,433
General Fund-Federal	\$108,059	\$101,300
General Fund-State and Other Sources	\$57,156	\$54,133

#### 90. VIRGINIA MASON

## Clients and non-clients with dependents with Apple Health Care coverage, by type of coverage

Associated Apple Health Care clients and estimated medical and mental health expenditures PREPARED BY: DSHS Research and Data Analysis Division, September 2019

# Employed Apple Health Care (AHC) clients and their AHC-covered dependents

	January 2019	April 2019
Number of Employed Clients	119	111
Number Employed 0-91 Days with Firm	6	5
Number Employed 92-365 Days with Firm	19	21
Number Employed 366+ Days with Firm	94	85
Associated Apple Health Care Clients	309	290
Family Medical/Pregnant Women	33	32
Children's Medical and SCHIP	194	182
New Adult	79	73
Persons with Disabilities	3	3
Other Coverage	0	0
Monthly Medical and MH Expenditures - All Funds	\$87,648	\$82,286
General Fund-Federal	\$60,953	\$56,972
General Fund-State and Other Sources	\$26,695	\$25,315

# Non-client individuals with dependents with Apple Health Care coverage

	January 2019	April 2019
Number of Employed Non-Clients	162	164
Number Employed 0-91 Days with Firm	3	2
Number Employed 92-365 Days with Firm	8	4
Number Employed 366+ Days with Firm	151	158
Associated Apple Health Care Clients	297	305
Family Medical/Pregnant Women	1	0
Children's Medical and SCHIP	295	304
New Adult	1	1
Persons with Disabilities	0	0
Other Coverage	0	0
Monthly Medical and MH Expenditures - All Funds	\$54,180	\$55,431
General Fund-Federal	\$29,392	\$29,861
General Fund-State and Other Sources	\$24,788	\$25,570

# **TOTAL**

	January 2019	April 2019
Number of Employed Clients/Non-Clients	281	275
Number Employed 0-91 Days with Firm	9	7
Number Employed 92-365 Days with Firm	27	25
Number Employed 366+ Days with Firm	245	243
Associated Apple Health Care Clients	606	595
Family Medical/Pregnant Women	34	32
Children's Medical and SCHIP	489	486
New Adult	80	74
Persons with Disabilities	3	3
Other Coverage	0	0
Monthly Medical and MH Expenditures - All Funds	\$141,828	\$137,717
General Fund-Federal	\$90,346	\$86,833
General Fund-State and Other Sources	\$51,483	\$50,885

#### 91. SAVERS INC

## Clients and non-clients with dependents with Apple Health Care coverage, by type of coverage

Associated Apple Health Care clients and estimated medical and mental health expenditures PREPARED BY: DSHS Research and Data Analysis Division, September 2019

# Employed Apple Health Care (AHC) clients and their AHC-covered dependents

	January 2019	April 2019
Number of Employed Clients	206	204
Number Employed 0-91 Days with Firm	19	10
Number Employed 92-365 Days with Firm	57	69
Number Employed 366+ Days with Firm	130	125
Associated Apple Health Care Clients	320	337
Family Medical/Pregnant Women	33	39
Children's Medical and SCHIP	126	138
New Adult	142	141
Persons with Disabilities	19	19
Other Coverage	0	0
Monthly Medical and MH Expenditures - All Funds	\$117,244	\$121,535
General Fund-Federal	\$89,412	\$91,340
General Fund-State and Other Sources	\$27,832	\$30,195

# Non-client individuals with dependents with Apple Health Care coverage

	January 2019	April 2019
Number of Employed Non-Clients	71	71
Number Employed 0-91 Days with Firm	2	0
Number Employed 92-365 Days with Firm	3	4
Number Employed 366+ Days with Firm	66	67
Associated Apple Health Care Clients	107	105
Family Medical/Pregnant Women	0	0
Children's Medical and SCHIP	102	101
New Adult	4	3
Persons with Disabilities	1	1
Other Coverage	0	0
Monthly Medical and MH Expenditures - All Funds	\$21,196	\$20,598
General Fund-Federal	\$11,960	\$11,341
General Fund-State and Other Sources	\$9,235	\$9,258

# **TOTAL**

	January 2019	April 2019
Number of Employed Clients/Non-Clients	277	275
Number Employed 0-91 Days with Firm	21	10
Number Employed 92-365 Days with Firm	60	73
Number Employed 366+ Days with Firm	196	192
Associated Apple Health Care Clients	427	442
Family Medical/Pregnant Women	33	39
Children's Medical and SCHIP	228	239
New Adult	146	144
Persons with Disabilities	20	20
Other Coverage	0	0
Monthly Medical and MH Expenditures - All Funds	\$138,440	\$142,133
General Fund-Federal	\$101,372	\$102,681
General Fund-State and Other Sources	\$37,068	\$39,452

#### 92. KOREAN WOMEN'S ASSOCIATION

## Clients and non-clients with dependents with Apple Health Care coverage, by type of coverage

Associated Apple Health Care clients and estimated medical and mental health expenditures PREPARED BY: DSHS Research and Data Analysis Division, September 2019

### Employed Apple Health Care (AHC) clients and their AHC-covered dependents

	January 2019	April 2019
Number of Employed Clients	194	179
Number Employed 0-91 Days with Firm	11	13
Number Employed 92-365 Days with Firm	49	41
Number Employed 366+ Days with Firm	134	125
Associated Apple Health Care Clients	403	365
Family Medical/Pregnant Women	53	47
Children's Medical and SCHIP	206	183
New Adult	138	132
Persons with Disabilities	4	3
Other Coverage	2	0
Monthly Medical and MH Expenditures - All Funds	\$128,136	\$117,498
General Fund-Federal	\$93,849	\$87,370
General Fund-State and Other Sources	\$34,287	\$30,128

# Non-client individuals with dependents with Apple Health Care coverage

	January 2019	April 2019
Number of Employed Non-Clients	82	94
Number Employed 0-91 Days with Firm	1	1
Number Employed 92-365 Days with Firm	6	10
Number Employed 366+ Days with Firm	75	83
Associated Apple Health Care Clients	87	108
Family Medical/Pregnant Women	0	0
Children's Medical and SCHIP	79	99
New Adult	4	6
Persons with Disabilities	1	1
Other Coverage	3	2
Monthly Medical and MH Expenditures - All Funds	\$18,051	\$22,300
General Fund-Federal	\$9,916	\$12,513
General Fund-State and Other Sources	\$8,135	\$9,786

# **TOTAL**

	January 2019	April 2019
Number of Employed Clients/Non-Clients	276	273
Number Employed 0-91 Days with Firm	12	14
Number Employed 92-365 Days with Firm	55	51
Number Employed 366+ Days with Firm	209	208
Associated Apple Health Care Clients	490	473
Family Medical/Pregnant Women	53	47
Children's Medical and SCHIP	285	282
New Adult	142	138
Persons with Disabilities	5	4
Other Coverage	5	2
Monthly Medical and MH Expenditures - All Funds	\$146,187	\$139,798
General Fund-Federal	\$103,765	\$99,884
General Fund-State and Other Sources	\$42,422	\$39,914

#### 93. MUCKLESHOOT INDIAN TRIBE

## Clients and non-clients with dependents with Apple Health Care coverage, by type of coverage

Associated Apple Health Care clients and estimated medical and mental health expenditures PREPARED BY: DSHS Research and Data Analysis Division, September 2019

### Employed Apple Health Care (AHC) clients and their AHC-covered dependents

	January 2019	April 2019
Number of Employed Clients	100	88
Number Employed 0-91 Days with Firm	6	4
Number Employed 92-365 Days with Firm	29	21
Number Employed 366+ Days with Firm	65	63
Associated Apple Health Care Clients	245	209
Family Medical/Pregnant Women	35	23
Children's Medical and SCHIP	144	120
New Adult	64	64
Persons with Disabilities	2	2
Other Coverage	0	0
Monthly Medical and MH Expenditures - All Funds	\$73,306	\$63,455
General Fund-Federal	\$50,530	\$45,631
General Fund-State and Other Sources	\$22,776	\$17,825

# Non-client individuals with dependents with Apple Health Care coverage

	January 2019	April 2019
Number of Employed Non-Clients	181	179
Number Employed 0-91 Days with Firm	0	2
Number Employed 92-365 Days with Firm	9	9
Number Employed 366+ Days with Firm	172	168
Associated Apple Health Care Clients	378	366
Family Medical/Pregnant Women	5	5
Children's Medical and SCHIP	368	355
New Adult	4	4
Persons with Disabilities	1	1
Other Coverage	0	1
Monthly Medical and MH Expenditures - All Funds	\$71,247	\$69,287
General Fund-Federal	\$39,405	\$37,824
General Fund-State and Other Sources	\$31,841	\$31,463

# **TOTAL**

	January 2019	April 2019
Number of Employed Clients/Non-Clients	281	267
Number Employed 0-91 Days with Firm	6	6
Number Employed 92-365 Days with Firm	38	30
Number Employed 366+ Days with Firm	237	231
Associated Apple Health Care Clients	623	575
Family Medical/Pregnant Women	40	28
Children's Medical and SCHIP	512	475
New Adult	68	68
Persons with Disabilities	3	3
Other Coverage	0	1
Monthly Medical and MH Expenditures - All Funds	\$144,552	\$132,742
General Fund-Federal	\$89,935	\$83,455
General Fund-State and Other Sources	\$54,617	\$49,287

#### 94. PASCO SCHOOL DISTRICT

## Clients and non-clients with dependents with Apple Health Care coverage, by type of coverage

Associated Apple Health Care clients and estimated medical and mental health expenditures PREPARED BY: DSHS Research and Data Analysis Division, September 2019

### Employed Apple Health Care (AHC) clients and their AHC-covered dependents

	January 2019	April 2019
Number of Employed Clients	132	140
Number Employed 0-91 Days with Firm	1	3
Number Employed 92-365 Days with Firm	25	24
Number Employed 366+ Days with Firm	106	113
Associated Apple Health Care Clients	310	329
Family Medical/Pregnant Women	30	29
Children's Medical and SCHIP	189	197
New Adult	86	98
Persons with Disabilities	5	5
Other Coverage	0	0
Monthly Medical and MH Expenditures - All Funds	\$90,307	\$96,137
General Fund-Federal	\$63,801	\$69,318
General Fund-State and Other Sources	\$26,506	\$26,819

# Non-client individuals with dependents with Apple Health Care coverage

	January 2019	April 2019
Number of Employed Non-Clients	135	139
Number Employed 0-91 Days with Firm	0	0
Number Employed 92-365 Days with Firm	3	3
Number Employed 366+ Days with Firm	132	136
Associated Apple Health Care Clients	264	264
Family Medical/Pregnant Women	1	1
Children's Medical and SCHIP	258	258
New Adult	4	5
Persons with Disabilities	1	0
Other Coverage	0	0
Monthly Medical and MH Expenditures - All Funds	\$49,956	\$49,577
General Fund-Federal	\$27,070	\$26,941
General Fund-State and Other Sources	\$22,886	\$22,636

# **TOTAL**

	January 2019	April 2019
Number of Employed Clients/Non-Clients	267	279
Number Employed 0-91 Days with Firm	1	3
Number Employed 92-365 Days with Firm	28	27
Number Employed 366+ Days with Firm	238	249
Associated Apple Health Care Clients	574	593
Family Medical/Pregnant Women	31	30
Children's Medical and SCHIP	447	455
New Adult	90	103
Persons with Disabilities	6	5
Other Coverage	0	0
Monthly Medical and MH Expenditures - All Funds	\$140,263	\$145,714
General Fund-Federal	\$90,871	\$96,259
General Fund-State and Other Sources	\$49,392	\$49,455

#### 95. KOHL'S

### Clients and non-clients with dependents with Apple Health Care coverage, by type of coverage

Associated Apple Health Care clients and estimated medical and mental health expenditures PREPARED BY: DSHS Research and Data Analysis Division, September 2019

# Employed Apple Health Care (AHC) clients and their AHC-covered dependents

	January 2019	April 2019
Number of Employed Clients	218	199
Number Employed 0-91 Days with Firm	21	0
Number Employed 92-365 Days with Firm	31	43
Number Employed 366+ Days with Firm	166	156
Associated Apple Health Care Clients	335	297
Family Medical/Pregnant Women	37	29
Children's Medical and SCHIP	140	122
New Adult	152	138
Persons with Disabilities	6	8
Other Coverage	0	0
Monthly Medical and MH Expenditures - All Funds	\$116,396	\$104,909
General Fund-Federal	\$91,208	\$82,455
General Fund-State and Other Sources	\$25,188	\$22,454

# Non-client individuals with dependents with Apple Health Care coverage

	January 2019	April 2019
Number of Employed Non-Clients	60	59
Number Employed 0-91 Days with Firm	3	0
Number Employed 92-365 Days with Firm	1	3
Number Employed 366+ Days with Firm	56	56
Associated Apple Health Care Clients	82	80
Family Medical/Pregnant Women	2	0
Children's Medical and SCHIP	78	78
New Adult	2	2
Persons with Disabilities	0	0
Other Coverage	0	0
Monthly Medical and MH Expenditures - All Funds	\$15,964	\$15,085
General Fund-Federal	\$8,781	\$8,263
General Fund-State and Other Sources	\$7,184	\$6,822

# **TOTAL**

	January 2019	April 2019
Number of Employed Clients/Non-Clients	278	258
Number Employed 0-91 Days with Firm	24	0
Number Employed 92-365 Days with Firm	32	46
Number Employed 366+ Days with Firm	222	212
Associated Apple Health Care Clients	417	377
Family Medical/Pregnant Women	39	29
Children's Medical and SCHIP	218	200
New Adult	154	140
Persons with Disabilities	6	8
Other Coverage	0	0
Monthly Medical and MH Expenditures - All Funds	\$132,360	\$119,994
General Fund-Federal	\$99,989	\$90,718
General Fund-State and Other Sources	\$32,371	\$29,276

#### 96. SECURITAS AB

### Clients and non-clients with dependents with Apple Health Care coverage, by type of coverage

Associated Apple Health Care clients and estimated medical and mental health expenditures PREPARED BY: DSHS Research and Data Analysis Division, September 2019

# Employed Apple Health Care (AHC) clients and their AHC-covered dependents

	January 2019	April 2019
Number of Employed Clients	184	175
Number Employed 0-91 Days with Firm	17	9
Number Employed 92-365 Days with Firm	55	48
Number Employed 366+ Days with Firm	112	118
Associated Apple Health Care Clients	434	423
Family Medical/Pregnant Women	39	34
Children's Medical and SCHIP	200	195
New Adult	189	186
Persons with Disabilities	6	8
Other Coverage	0	0
Monthly Medical and MH Expenditures - All Funds	\$143,697	\$141,114
General Fund-Federal	\$112,659	\$110,717
General Fund-State and Other Sources	\$31,038	\$30,397

# Non-client individuals with dependents with Apple Health Care coverage

	January 2019	April 2019
Number of Employed Non-Clients	82	80
Number Employed 0-91 Days with Firm	1	3
Number Employed 92-365 Days with Firm	4	4
Number Employed 366+ Days with Firm	77	73
Associated Apple Health Care Clients	140	126
Family Medical/Pregnant Women	2	2
Children's Medical and SCHIP	131	118
New Adult	5	4
Persons with Disabilities	1	1
Other Coverage	1	1
Monthly Medical and MH Expenditures - All Funds	\$28,103	\$25,317
General Fund-Federal	\$15,712	\$13,972
General Fund-State and Other Sources	\$12,391	\$11,345

# **TOTAL**

	January 2019	April 2019
Number of Employed Clients/Non-Clients	266	255
Number Employed 0-91 Days with Firm	18	12
Number Employed 92-365 Days with Firm	59	52
Number Employed 366+ Days with Firm	189	191
Associated Apple Health Care Clients	574	549
Family Medical/Pregnant Women	41	36
Children's Medical and SCHIP	331	313
New Adult	194	190
Persons with Disabilities	7	9
Other Coverage	1	1
Monthly Medical and MH Expenditures - All Funds	\$171,800	\$166,431
General Fund-Federal	\$128,371	\$124,689
General Fund-State and Other Sources	\$43,429	\$41,743

#### 97. ADDUS HEALTHCARE INC

## Clients and non-clients with dependents with Apple Health Care coverage, by type of coverage

Associated Apple Health Care clients and estimated medical and mental health expenditures PREPARED BY: DSHS Research and Data Analysis Division, September 2019

# Employed Apple Health Care (AHC) clients and their AHC-covered dependents

	January 2019	April 2019
Number of Employed Clients	192	205
Number Employed 0-91 Days with Firm	14	20
Number Employed 92-365 Days with Firm	64	66
Number Employed 366+ Days with Firm	114	119
Associated Apple Health Care Clients	387	462
Family Medical/Pregnant Women	38	45
Children's Medical and SCHIP	200	251
New Adult	148	164
Persons with Disabilities	1	2
Other Coverage	0	0
Monthly Medical and MH Expenditures - All Funds	\$121,798	\$142,410
General Fund-Federal	\$92,989	\$106,817
General Fund-State and Other Sources	\$28,808	\$35,593

# Non-client individuals with dependents with Apple Health Care coverage

	January 2019	April 2019
Number of Employed Non-Clients	63	56
Number Employed 0-91 Days with Firm	0	0
Number Employed 92-365 Days with Firm	5	3
Number Employed 366+ Days with Firm	58	53
Associated Apple Health Care Clients	95	86
Family Medical/Pregnant Women	0	0
Children's Medical and SCHIP	92	85
New Adult	2	0
Persons with Disabilities	1	1
Other Coverage	0	0
Monthly Medical and MH Expenditures - All Funds	\$18,545	\$16,388
General Fund-Federal	\$9,967	\$8,376
General Fund-State and Other Sources	\$8,578	\$8,011

# **TOTAL**

	January 2019	April 2019
Number of Employed Clients/Non-Clients	255	261
Number Employed 0-91 Days with Firm	14	20
Number Employed 92-365 Days with Firm	69	69
Number Employed 366+ Days with Firm	172	172
Associated Apple Health Care Clients	482	548
Family Medical/Pregnant Women	38	45
Children's Medical and SCHIP	292	336
New Adult	150	164
Persons with Disabilities	2	3
Other Coverage	0	0
Monthly Medical and MH Expenditures - All Funds	\$140,343	\$158,798
General Fund-Federal	\$102,956	\$115,193
General Fund-State and Other Sources	\$37,386	\$43,605

#### 97. COMCAST

## Clients and non-clients with dependents with Apple Health Care coverage, by type of coverage

Associated Apple Health Care clients and estimated medical and mental health expenditures PREPARED BY: DSHS Research and Data Analysis Division, September 2019

# Employed Apple Health Care (AHC) clients and their AHC-covered dependents

	January 2019	April 2019
Number of Employed Clients	130	115
Number Employed 0-91 Days with Firm	6	5
Number Employed 92-365 Days with Firm	43	37
Number Employed 366+ Days with Firm	81	73
Associated Apple Health Care Clients	407	355
Family Medical/Pregnant Women	61	56
Children's Medical and SCHIP	242	203
New Adult	102	94
Persons with Disabilities	2	2
Other Coverage	0	0
Monthly Medical and MH Expenditures - All Funds	\$119,851	\$106,826
General Fund-Federal	\$82,042	\$73,795
General Fund-State and Other Sources	\$37,809	\$33,031

# Non-client individuals with dependents with Apple Health Care coverage

	January 2019	April 2019
Number of Employed Non-Clients	137	134
Number Employed 0-91 Days with Firm	3	2
Number Employed 92-365 Days with Firm	13	12
Number Employed 366+ Days with Firm	121	120
Associated Apple Health Care Clients	296	300
Family Medical/Pregnant Women	8	10
Children's Medical and SCHIP	284	287
New Adult	3	2
Persons with Disabilities	0	0
Other Coverage	1	1
Monthly Medical and MH Expenditures - All Funds	\$56,933	\$57,995
General Fund-Federal	\$30,032	\$30,190
General Fund-State and Other Sources	\$26,901	\$27,805

# **TOTAL**

	January 2019	April 2019
Number of Employed Clients/Non-Clients	267	249
Number Employed 0-91 Days with Firm	9	7
Number Employed 92-365 Days with Firm	56	49
Number Employed 366+ Days with Firm	202	193
Associated Apple Health Care Clients	703	655
Family Medical/Pregnant Women	69	66
Children's Medical and SCHIP	526	490
New Adult	105	96
Persons with Disabilities	2	2
Other Coverage	1	1
Monthly Medical and MH Expenditures - All Funds	\$176,785	\$164,821
General Fund-Federal	\$112,074	\$103,985
General Fund-State and Other Sources	\$64,710	\$60,836

### 99. US ARMY

### Clients and non-clients with dependents with Apple Health Care coverage, by type of coverage

Associated Apple Health Care clients and estimated medical and mental health expenditures PREPARED BY: DSHS Research and Data Analysis Division, September 2019

### Employed Apple Health Care (AHC) clients and their AHC-covered dependents

	January 2019	April 2019
Number of Employed Clients	94	94
Number Employed 0-91 Days with Firm	0	0
Number Employed 92-365 Days with Firm	7	6
Number Employed 366+ Days with Firm	87	88
Associated Apple Health Care Clients	201	214
Family Medical/Pregnant Women	34	40
Children's Medical and SCHIP	101	107
New Adult	66	67
Persons with Disabilities	0	0
Other Coverage	0	0
Monthly Medical and MH Expenditures - All Funds	\$64,065	\$68,339
General Fund-Federal	\$46,287	\$48,640
General Fund-State and Other Sources	\$17,779	\$19,699

# Non-client individuals with dependents with Apple Health Care coverage

	January 2019	April 2019
Number of Employed Non-Clients	166	157
Number Employed 0-91 Days with Firm	0	0
Number Employed 92-365 Days with Firm	2	2
Number Employed 366+ Days with Firm	164	155
Associated Apple Health Care Clients	331	295
Family Medical/Pregnant Women	13	11
Children's Medical and SCHIP	297	267
New Adult	21	17
Persons with Disabilities	0	0
Other Coverage	0	0
Monthly Medical and MH Expenditures - All Funds	\$69,496	\$61,334
General Fund-Federal	\$40,083	\$35,005
General Fund-State and Other Sources	\$29,413	\$26,329

# **TOTAL**

	January 2019	April 2019
Number of Employed Clients/Non-Clients	260	251
Number Employed 0-91 Days with Firm	0	0
Number Employed 92-365 Days with Firm	9	8
Number Employed 366+ Days with Firm	251	243
Associated Apple Health Care Clients	532	509
Family Medical/Pregnant Women	47	51
Children's Medical and SCHIP	398	374
New Adult	87	84
Persons with Disabilities	0	0
Other Coverage	0	0
Monthly Medical and MH Expenditures - All Funds	\$133,561	\$129,673
General Fund-Federal	\$86,370	\$83,645
General Fund-State and Other Sources	\$47,191	\$46,028

#### 100. GROCERY OUTLET INC

## Clients and non-clients with dependents with Apple Health Care coverage, by type of coverage

Associated Apple Health Care clients and estimated medical and mental health expenditures PREPARED BY: DSHS Research and Data Analysis Division, September 2019

# Employed Apple Health Care (AHC) clients and their AHC-covered dependents

	January 2019	April 2019
Number of Employed Clients	206	203
Number Employed 0-91 Days with Firm	17	20
Number Employed 92-365 Days with Firm	66	64
Number Employed 366+ Days with Firm	123	119
Associated Apple Health Care Clients	364	350
Family Medical/Pregnant Women	41	31
Children's Medical and SCHIP	149	136
New Adult	163	173
Persons with Disabilities	11	10
Other Coverage	0	0
Monthly Medical and MH Expenditures - All Funds	\$128,221	\$124,932
General Fund-Federal	\$99,397	\$99,921
General Fund-State and Other Sources	\$28,824	\$25,011

# Non-client individuals with dependents with Apple Health Care coverage

	January 2019	April 2019
Number of Employed Non-Clients	49	50
Number Employed 0-91 Days with Firm	0	2
Number Employed 92-365 Days with Firm	5	8
Number Employed 366+ Days with Firm	44	40
Associated Apple Health Care Clients	70	73
Family Medical/Pregnant Women	1	1
Children's Medical and SCHIP	65	69
New Adult	4	3
Persons with Disabilities	0	0
Other Coverage	0	0
Monthly Medical and MH Expenditures - All Funds	\$14,071	\$14,370
General Fund-Federal	\$8,163	\$8,044
General Fund-State and Other Sources	\$5,907	\$6,326

# **TOTAL**

	January 2019	April 2019
Number of Employed Clients/Non-Clients	255	253
Number Employed 0-91 Days with Firm	17	22
Number Employed 92-365 Days with Firm	71	72
Number Employed 366+ Days with Firm	167	159
Associated Apple Health Care Clients	434	423
Family Medical/Pregnant Women	42	32
Children's Medical and SCHIP	214	205
New Adult	167	176
Persons with Disabilities	11	10
Other Coverage	0	0
Monthly Medical and MH Expenditures - All Funds	\$142,291	\$139,302
General Fund-Federal	\$107,560	\$107,965
General Fund-State and Other Sources	\$34,731	\$31,337

#### 101. MCDOUGALL & SONS INC

## Clients and non-clients with dependents with Apple Health Care coverage, by type of coverage

Associated Apple Health Care clients and estimated medical and mental health expenditures PREPARED BY: DSHS Research and Data Analysis Division, September 2019

### Employed Apple Health Care (AHC) clients and their AHC-covered dependents

	January 2019	April 2019
Number of Employed Clients	55	57
Number Employed 0-91 Days with Firm	3	1
Number Employed 92-365 Days with Firm	8	10
Number Employed 366+ Days with Firm	44	46
Associated Apple Health Care Clients	131	139
Family Medical/Pregnant Women	7	8
Children's Medical and SCHIP	76	87
New Adult	48	44
Persons with Disabilities	0	0
Other Coverage	0	0
Monthly Medical and MH Expenditures - All Funds	\$38,695	\$39,357
General Fund-Federal	\$29,642	\$29,105
General Fund-State and Other Sources	\$9,053	\$10,251

# Non-client individuals with dependents with Apple Health Care coverage

	January 2019	April 2019
Number of Employed Non-Clients	195	197
Number Employed 0-91 Days with Firm	1	1
Number Employed 92-365 Days with Firm	3	3
Number Employed 366+ Days with Firm	191	193
Associated Apple Health Care Clients	298	300
Family Medical/Pregnant Women	1	0
Children's Medical and SCHIP	293	295
New Adult	4	5
Persons with Disabilities	0	0
Other Coverage	0	0
Monthly Medical and MH Expenditures - All Funds	\$54,884	\$55,370
General Fund-Federal	\$29,301	\$29,422
General Fund-State and Other Sources	\$25,583	\$25,948

# **TOTAL**

	January 2019	April 2019
Number of Employed Clients/Non-Clients	250	254
Number Employed 0-91 Days with Firm	4	2
Number Employed 92-365 Days with Firm	11	13
Number Employed 366+ Days with Firm	235	239
Associated Apple Health Care Clients	429	439
Family Medical/Pregnant Women	8	8
Children's Medical and SCHIP	369	382
New Adult	52	49
Persons with Disabilities	0	0
Other Coverage	0	0
Monthly Medical and MH Expenditures - All Funds	\$93,579	\$94,727
General Fund-Federal	\$58,943	\$58,527
General Fund-State and Other Sources	\$34,636	\$36,199

#### 102. SWEDISH HEALTH SERVICES

## Clients and non-clients with dependents with Apple Health Care coverage, by type of coverage

Associated Apple Health Care clients and estimated medical and mental health expenditures PREPARED BY: DSHS Research and Data Analysis Division, September 2019

### Employed Apple Health Care (AHC) clients and their AHC-covered dependents

	January 2019	April 2019
Number of Employed Clients	100	92
Number Employed 0-91 Days with Firm	4	6
Number Employed 92-365 Days with Firm	28	24
Number Employed 366+ Days with Firm	68	62
Associated Apple Health Care Clients	275	251
Family Medical/Pregnant Women	35	31
Children's Medical and SCHIP	173	152
New Adult	65	66
Persons with Disabilities	2	2
Other Coverage	0	0
Monthly Medical and MH Expenditures - All Funds	\$78,661	\$73,451
General Fund-Federal	\$53,368	\$50,980
General Fund-State and Other Sources	\$25,293	\$22,472

# Non-client individuals with dependents with Apple Health Care coverage

	January 2019	April 2019
Number of Employed Non-Clients	152	154
Number Employed 0-91 Days with Firm	0	1
Number Employed 92-365 Days with Firm	13	9
Number Employed 366+ Days with Firm	139	144
Associated Apple Health Care Clients	337	347
Family Medical/Pregnant Women	2	2
Children's Medical and SCHIP	329	339
New Adult	5	5
Persons with Disabilities	1	1
Other Coverage	0	0
Monthly Medical and MH Expenditures - All Funds	\$63,703	\$65,542
General Fund-Federal	\$34,095	\$35,336
General Fund-State and Other Sources	\$29,608	\$30,206

# **TOTAL**

	January 2019	April 2019
Number of Employed Clients/Non-Clients	252	246
Number Employed 0-91 Days with Firm	4	7
Number Employed 92-365 Days with Firm	41	33
Number Employed 366+ Days with Firm	207	206
Associated Apple Health Care Clients	612	598
Family Medical/Pregnant Women	37	33
Children's Medical and SCHIP	502	491
New Adult	70	71
Persons with Disabilities	3	3
Other Coverage	0	0
Monthly Medical and MH Expenditures - All Funds	\$142,364	\$138,993
General Fund-Federal	\$87,462	\$86,316
General Fund-State and Other Sources	\$54,901	\$52,677

#### **103. TULALIP TRIBES**

### Clients and non-clients with dependents with Apple Health Care coverage, by type of coverage

Associated Apple Health Care clients and estimated medical and mental health expenditures PREPARED BY: DSHS Research and Data Analysis Division, September 2019

# Employed Apple Health Care (AHC) clients and their AHC-covered dependents

	January 2019	April 2019
Number of Employed Clients	107	104
Number Employed 0-91 Days with Firm	3	4
Number Employed 92-365 Days with Firm	16	17
Number Employed 366+ Days with Firm	88	83
Associated Apple Health Care Clients	238	214
Family Medical/Pregnant Women	25	23
Children's Medical and SCHIP	128	108
New Adult	85	82
Persons with Disabilities	0	1
Other Coverage	0	0
Monthly Medical and MH Expenditures - All Funds	\$73,348	\$68,287
General Fund-Federal	\$55,156	\$51,867
General Fund-State and Other Sources	\$18,191	\$16,420

# Non-client individuals with dependents with Apple Health Care coverage

	January 2019	April 2019
Number of Employed Non-Clients	138	139
Number Employed 0-91 Days with Firm	0	1
Number Employed 92-365 Days with Firm	4	2
Number Employed 366+ Days with Firm	134	136
Associated Apple Health Care Clients	262	272
Family Medical/Pregnant Women	4	5
Children's Medical and SCHIP	253	262
New Adult	3	3
Persons with Disabilities	2	2
Other Coverage	0	0
Monthly Medical and MH Expenditures - All Funds	\$50,575	\$52,705
General Fund-Federal	\$27,893	\$28,879
General Fund-State and Other Sources	\$22,682	\$23,825

# **TOTAL**

	January 2019	April 2019
Number of Employed Clients/Non-Clients	245	243
Number Employed 0-91 Days with Firm	3	5
Number Employed 92-365 Days with Firm	20	19
Number Employed 366+ Days with Firm	222	219
Associated Apple Health Care Clients	500	486
Family Medical/Pregnant Women	29	28
Children's Medical and SCHIP	381	370
New Adult	88	85
Persons with Disabilities	2	3
Other Coverage	0	0
Monthly Medical and MH Expenditures - All Funds	\$123,922	\$120,991
General Fund-Federal	\$83,049	\$80,746
General Fund-State and Other Sources	\$40,873	\$40,245

#### 104. KALISPEL TRIBE OF INDIANS

### Clients and non-clients with dependents with Apple Health Care coverage, by type of coverage

Associated Apple Health Care clients and estimated medical and mental health expenditures PREPARED BY: DSHS Research and Data Analysis Division, September 2019

# Employed Apple Health Care (AHC) clients and their AHC-covered dependents

	January 2019	April 2019
Number of Employed Clients	111	115
Number Employed 0-91 Days with Firm	8	7
Number Employed 92-365 Days with Firm	20	32
Number Employed 366+ Days with Firm	83	76
Associated Apple Health Care Clients	283	269
Family Medical/Pregnant Women	30	26
Children's Medical and SCHIP	164	148
New Adult	83	90
Persons with Disabilities	6	5
Other Coverage	0	0
Monthly Medical and MH Expenditures - All Funds	\$85,242	\$82,648
General Fund-Federal	\$60,670	\$60,720
General Fund-State and Other Sources	\$24,572	\$21,927

# Non-client individuals with dependents with Apple Health Care coverage

	January 2019	April 2019
Number of Employed Non-Clients	122	126
Number Employed 0-91 Days with Firm	0	0
Number Employed 92-365 Days with Firm	4	3
Number Employed 366+ Days with Firm	118	123
Associated Apple Health Care Clients	195	221
Family Medical/Pregnant Women	1	2
Children's Medical and SCHIP	190	212
New Adult	4	6
Persons with Disabilities	0	1
Other Coverage	0	0
Monthly Medical and MH Expenditures - All Funds	\$36,616	\$42,917
General Fund-Federal	\$20,400	\$23,906
General Fund-State and Other Sources	\$16,216	\$19,011

# **TOTAL**

	January 2019	April 2019
Number of Employed Clients/Non-Clients	233	241
Number Employed 0-91 Days with Firm	8	7
Number Employed 92-365 Days with Firm	24	35
Number Employed 366+ Days with Firm	201	199
Associated Apple Health Care Clients	478	490
Family Medical/Pregnant Women	31	28
Children's Medical and SCHIP	354	360
New Adult	87	96
Persons with Disabilities	6	6
Other Coverage	0	0
Monthly Medical and MH Expenditures - All Funds	\$121,857	\$125,565
General Fund-Federal	\$81,070	\$84,627
General Fund-State and Other Sources	\$40,788	\$40,938

#### 104. YAKIMA VALLEY FARM WORKERS CLINIC

### Clients and non-clients with dependents with Apple Health Care coverage, by type of coverage

Associated Apple Health Care clients and estimated medical and mental health expenditures PREPARED BY: DSHS Research and Data Analysis Division, September 2019

### Employed Apple Health Care (AHC) clients and their AHC-covered dependents

	January 2019	April 2019
Number of Employed Clients	82	84
Number Employed 0-91 Days with Firm	4	3
Number Employed 92-365 Days with Firm	10	12
Number Employed 366+ Days with Firm	68	69
Associated Apple Health Care Clients	276	274
Family Medical/Pregnant Women	26	30
Children's Medical and SCHIP	191	190
New Adult	58	52
Persons with Disabilities	1	2
Other Coverage	0	0
Monthly Medical and MH Expenditures - All Funds	\$73,809	\$73,608
General Fund-Federal	\$49,637	\$48,262
General Fund-State and Other Sources	\$24,172	\$25,347

# Non-client individuals with dependents with Apple Health Care coverage

	January 2019	April 2019
Number of Employed Non-Clients	156	152
Number Employed 0-91 Days with Firm	1	0
Number Employed 92-365 Days with Firm	3	5
Number Employed 366+ Days with Firm	152	147
Associated Apple Health Care Clients	297	288
Family Medical/Pregnant Women	0	0
Children's Medical and SCHIP	295	287
New Adult	2	1
Persons with Disabilities	0	0
Other Coverage	0	0
Monthly Medical and MH Expenditures - All Funds	\$54,141	\$52,290
General Fund-Federal	\$29,693	\$28,369
General Fund-State and Other Sources	\$24,447	\$23,921

# **TOTAL**

	January 2019	April 2019
Number of Employed Clients/Non-Clients	238	236
Number Employed 0-91 Days with Firm	5	3
Number Employed 92-365 Days with Firm	13	17
Number Employed 366+ Days with Firm	220	216
Associated Apple Health Care Clients	573	562
Family Medical/Pregnant Women	26	30
Children's Medical and SCHIP	486	477
New Adult	60	53
Persons with Disabilities	1	2
Other Coverage	0	0
Monthly Medical and MH Expenditures - All Funds	\$127,950	\$125,898
General Fund-Federal	\$79,330	\$76,630
General Fund-State and Other Sources	\$48,619	\$49,268

#### 106. LITTLE CAESARS PIZZA

# Clients and non-clients with dependents with Apple Health Care coverage, by type of coverage

Associated Apple Health Care clients and estimated medical and mental health expenditures PREPARED BY: DSHS Research and Data Analysis Division, September 2019

# Employed Apple Health Care (AHC) clients and their AHC-covered dependents

	January 2019	April 2019
Number of Employed Clients	207	213
Number Employed 0-91 Days with Firm	14	25
Number Employed 92-365 Days with Firm	56	64
Number Employed 366+ Days with Firm	137	124
Associated Apple Health Care Clients	231	253
Family Medical/Pregnant Women	31	36
Children's Medical and SCHIP	69	78
New Adult	121	128
Persons with Disabilities	8	9
Other Coverage	2	2
Monthly Medical and MH Expenditures - All Funds	\$89,487	\$97,261
General Fund-Federal	\$70,896	\$76,327
General Fund-State and Other Sources	\$18,591	\$20,934

# Non-client individuals with dependents with Apple Health Care coverage

	January 2019	April 2019
Number of Employed Non-Clients	24	25
Number Employed 0-91 Days with Firm	1	0
Number Employed 92-365 Days with Firm	2	3
Number Employed 366+ Days with Firm	21	22
Associated Apple Health Care Clients	36	32
Family Medical/Pregnant Women	2	1
Children's Medical and SCHIP	33	31
New Adult	1	0
Persons with Disabilities	0	0
Other Coverage	0	0
Monthly Medical and MH Expenditures - All Funds	\$7,292	\$5,992
General Fund-Federal	\$3,828	\$3,039
General Fund-State and Other Sources	\$3,465	\$2,953

# **TOTAL**

	January 2019	April 2019
Number of Employed Clients/Non-Clients	231	238
Number Employed 0-91 Days with Firm	15	25
Number Employed 92-365 Days with Firm	58	67
Number Employed 366+ Days with Firm	158	146
Associated Apple Health Care Clients	267	285
Family Medical/Pregnant Women	33	37
Children's Medical and SCHIP	102	109
New Adult	122	128
Persons with Disabilities	8	9
Other Coverage	2	2
Monthly Medical and MH Expenditures - All Funds	\$96,780	\$103,253
General Fund-Federal	\$74,724	\$79,366
General Fund-State and Other Sources	\$22,056	\$23,888

#### 107. EVANS FRUIT COMPANY

### Clients and non-clients with dependents with Apple Health Care coverage, by type of coverage

Associated Apple Health Care clients and estimated medical and mental health expenditures PREPARED BY: DSHS Research and Data Analysis Division, September 2019

# Employed Apple Health Care (AHC) clients and their AHC-covered dependents

	January 2019	April 2019
Number of Employed Clients	69	62
Number Employed 0-91 Days with Firm	2	3
Number Employed 92-365 Days with Firm	16	13
Number Employed 366+ Days with Firm	51	46
Associated Apple Health Care Clients	178	161
Family Medical/Pregnant Women	17	18
Children's Medical and SCHIP	110	97
New Adult	51	46
Persons with Disabilities	0	0
Other Coverage	0	0
Monthly Medical and MH Expenditures - All Funds	\$50,856	\$46,712
General Fund-Federal	\$36,430	\$33,330
General Fund-State and Other Sources	\$14,427	\$13,382

# Non-client individuals with dependents with Apple Health Care coverage

	January 2019	April 2019
Number of Employed Non-Clients	166	170
Number Employed 0-91 Days with Firm	7	2
Number Employed 92-365 Days with Firm	8	14
Number Employed 366+ Days with Firm	151	154
Associated Apple Health Care Clients	327	328
Family Medical/Pregnant Women	1	2
Children's Medical and SCHIP	312	315
New Adult	14	11
Persons with Disabilities	0	0
Other Coverage	0	0
Monthly Medical and MH Expenditures - All Funds	\$62,895	\$62,619
General Fund-Federal	\$34,405	\$33,407
General Fund-State and Other Sources	\$28,491	\$29,211

# **TOTAL**

	January 2019	April 2019
Number of Employed Clients/Non-Clients	235	232
Number Employed 0-91 Days with Firm	9	5
Number Employed 92-365 Days with Firm	24	27
Number Employed 366+ Days with Firm	202	200
Associated Apple Health Care Clients	505	489
Family Medical/Pregnant Women	18	20
Children's Medical and SCHIP	422	412
New Adult	65	57
Persons with Disabilities	0	0
Other Coverage	0	0
Monthly Medical and MH Expenditures - All Funds	\$113,752	\$109,331
General Fund-Federal	\$70,835	\$66,738
General Fund-State and Other Sources	\$42,917	\$42,593

#### 107. YAKIMA SCHOOL DISTRICT

### Clients and non-clients with dependents with Apple Health Care coverage, by type of coverage

Associated Apple Health Care clients and estimated medical and mental health expenditures PREPARED BY: DSHS Research and Data Analysis Division, September 2019

# Employed Apple Health Care (AHC) clients and their AHC-covered dependents

	January 2019	April 2019
Number of Employed Clients	116	113
Number Employed 0-91 Days with Firm	6	2
Number Employed 92-365 Days with Firm	18	24
Number Employed 366+ Days with Firm	92	87
Associated Apple Health Care Clients	303	298
Family Medical/Pregnant Women	30	35
Children's Medical and SCHIP	188	182
New Adult	83	78
Persons with Disabilities	2	3
Other Coverage	0	0
Monthly Medical and MH Expenditures - All Funds	\$86,640	\$86,467
General Fund-Federal	\$61,338	\$60,089
General Fund-State and Other Sources	\$25,302	\$26,377

# Non-client individuals with dependents with Apple Health Care coverage

	January 2019	April 2019
Number of Employed Non-Clients	118	120
Number Employed 0-91 Days with Firm	0	0
Number Employed 92-365 Days with Firm	3	4
Number Employed 366+ Days with Firm	115	116
Associated Apple Health Care Clients	224	220
Family Medical/Pregnant Women	3	1
Children's Medical and SCHIP	216	214
New Adult	4	4
Persons with Disabilities	1	1
Other Coverage	0	0
Monthly Medical and MH Expenditures - All Funds	\$43,209	\$41,964
General Fund-Federal	\$23,593	\$22,892
General Fund-State and Other Sources	\$19,617	\$19,072

# **TOTAL**

	January 2019	April 2019
Number of Employed Clients/Non-Clients	234	233
Number Employed 0-91 Days with Firm	6	2
Number Employed 92-365 Days with Firm	21	28
Number Employed 366+ Days with Firm	207	203
Associated Apple Health Care Clients	527	518
Family Medical/Pregnant Women	33	36
Children's Medical and SCHIP	404	396
New Adult	87	82
Persons with Disabilities	3	4
Other Coverage	0	0
Monthly Medical and MH Expenditures - All Funds	\$129,849	\$128,430
General Fund-Federal	\$84,931	\$82,981
General Fund-State and Other Sources	\$44,918	\$45,449

#### 109. CITY OF SEATTLE

### Clients and non-clients with dependents with Apple Health Care coverage, by type of coverage

Associated Apple Health Care clients and estimated medical and mental health expenditures PREPARED BY: DSHS Research and Data Analysis Division, September 2019

# Employed Apple Health Care (AHC) clients and their AHC-covered dependents

	January 2019	April 2019
Number of Employed Clients	196	179
Number Employed 0-91 Days with Firm	0	3
Number Employed 92-365 Days with Firm	29	21
Number Employed 366+ Days with Firm	167	155
Associated Apple Health Care Clients	262	233
Family Medical/Pregnant Women	18	15
Children's Medical and SCHIP	72	56
New Adult	97	91
Persons with Disabilities	72	69
Other Coverage	3	2
Monthly Medical and MH Expenditures - All Funds	\$104,222	\$95,409
General Fund-Federal	\$72,931	\$67,295
General Fund-State and Other Sources	\$31,291	\$28,115

# Non-client individuals with dependents with Apple Health Care coverage

	January 2019	April 2019
Number of Employed Non-Clients	43	45
Number Employed 0-91 Days with Firm	0	1
Number Employed 92-365 Days with Firm	2	1
Number Employed 366+ Days with Firm	41	43
Associated Apple Health Care Clients	93	89
Family Medical/Pregnant Women	1	1
Children's Medical and SCHIP	90	85
New Adult	1	2
Persons with Disabilities	1	1
Other Coverage	0	0
Monthly Medical and MH Expenditures - All Funds	\$18,097	\$17,680
General Fund-Federal	\$9,760	\$9,638
General Fund-State and Other Sources	\$8,336	\$8,041

# **TOTAL**

	January 2019	April 2019
Number of Employed Clients/Non-Clients	239	224
Number Employed 0-91 Days with Firm	0	4
Number Employed 92-365 Days with Firm	31	22
Number Employed 366+ Days with Firm	208	198
Associated Apple Health Care Clients	355	322
Family Medical/Pregnant Women	19	16
Children's Medical and SCHIP	162	141
New Adult	98	93
Persons with Disabilities	73	70
Other Coverage	3	2
Monthly Medical and MH Expenditures - All Funds	\$122,319	\$113,089
General Fund-Federal	\$82,692	\$76,933
General Fund-State and Other Sources	\$39,627	\$36,156

#### 110. RED LION HOTELS CORPORATION

### Clients and non-clients with dependents with Apple Health Care coverage, by type of coverage

Associated Apple Health Care clients and estimated medical and mental health expenditures PREPARED BY: DSHS Research and Data Analysis Division, September 2019

# Employed Apple Health Care (AHC) clients and their AHC-covered dependents

	January 2019	April 2019
Number of Employed Clients	142	127
Number Employed 0-91 Days with Firm	6	12
Number Employed 92-365 Days with Firm	54	37
Number Employed 366+ Days with Firm	82	78
Associated Apple Health Care Clients	300	261
Family Medical/Pregnant Women	26	26
Children's Medical and SCHIP	149	125
New Adult	119	103
Persons with Disabilities	6	7
Other Coverage	0	0
Monthly Medical and MH Expenditures - All Funds	\$97,562	\$87,000
General Fund-Federal	\$74,584	\$65,859
General Fund-State and Other Sources	\$22,978	\$21,141

# Non-client individuals with dependents with Apple Health Care coverage

	January 2019	April 2019
Number of Employed Non-Clients	95	95
Number Employed 0-91 Days with Firm	1	2
Number Employed 92-365 Days with Firm	11	4
Number Employed 366+ Days with Firm	83	89
Associated Apple Health Care Clients	148	141
Family Medical/Pregnant Women	1	1
Children's Medical and SCHIP	144	138
New Adult	1	1
Persons with Disabilities	0	0
Other Coverage	2	1
Monthly Medical and MH Expenditures - All Funds	\$27,672	\$26,170
General Fund-Federal	\$14,263	\$13,551
General Fund-State and Other Sources	\$13,410	\$12,618

# **TOTAL**

	January 2019	April 2019
Number of Employed Clients/Non-Clients	237	222
Number Employed 0-91 Days with Firm	7	14
Number Employed 92-365 Days with Firm	65	41
Number Employed 366+ Days with Firm	165	167
Associated Apple Health Care Clients	448	402
Family Medical/Pregnant Women	27	27
Children's Medical and SCHIP	293	263
New Adult	120	104
Persons with Disabilities	6	7
Other Coverage	2	1
Monthly Medical and MH Expenditures - All Funds	\$125,235	\$113,170
General Fund-Federal	\$88,846	\$79,411
General Fund-State and Other Sources	\$36,388	\$33,759

#### 111. GREAT CLIPS INC

### Clients and non-clients with dependents with Apple Health Care coverage, by type of coverage

Associated Apple Health Care clients and estimated medical and mental health expenditures PREPARED BY: DSHS Research and Data Analysis Division, September 2019

# Employed Apple Health Care (AHC) clients and their AHC-covered dependents

	January 2019	April 2019
Number of Employed Clients	161	153
Number Employed 0-91 Days with Firm	8	6
Number Employed 92-365 Days with Firm	32	30
Number Employed 366+ Days with Firm	121	117
Associated Apple Health Care Clients	344	340
Family Medical/Pregnant Women	42	39
Children's Medical and SCHIP	182	184
New Adult	118	115
Persons with Disabilities	2	2
Other Coverage	0	0
Monthly Medical and MH Expenditures - All Funds	\$106,867	\$104,516
General Fund-Federal	\$79,019	\$77,193
General Fund-State and Other Sources	\$27,848	\$27,323

# Non-client individuals with dependents with Apple Health Care coverage

	January 2019	April 2019
Number of Employed Non-Clients	73	71
Number Employed 0-91 Days with Firm	0	0
Number Employed 92-365 Days with Firm	4	1
Number Employed 366+ Days with Firm	69	70
Associated Apple Health Care Clients	99	90
Family Medical/Pregnant Women	0	0
Children's Medical and SCHIP	99	90
New Adult	0	0
Persons with Disabilities	0	0
Other Coverage	0	0
Monthly Medical and MH Expenditures - All Funds	\$17,980	\$16,342
General Fund-Federal	\$9,407	\$8,562
General Fund-State and Other Sources	\$8,573	\$7,780

# **TOTAL**

	January 2019	April 2019
Number of Employed Clients/Non-Clients	234	224
Number Employed 0-91 Days with Firm	8	6
Number Employed 92-365 Days with Firm	36	31
Number Employed 366+ Days with Firm	190	187
Associated Apple Health Care Clients	443	430
Family Medical/Pregnant Women	42	39
Children's Medical and SCHIP	281	274
New Adult	118	115
Persons with Disabilities	2	2
Other Coverage	0	0
Monthly Medical and MH Expenditures - All Funds	\$124,847	\$120,858
General Fund-Federal	\$88,426	\$85,755
General Fund-State and Other Sources	\$36,421	\$35,103

#### 111. KADLEC REGIONAL MEDICAL CENTER

### Clients and non-clients with dependents with Apple Health Care coverage, by type of coverage

Associated Apple Health Care clients and estimated medical and mental health expenditures PREPARED BY: DSHS Research and Data Analysis Division, September 2019

### Employed Apple Health Care (AHC) clients and their AHC-covered dependents

	January 2019	April 2019
Number of Employed Clients	111	115
Number Employed 0-91 Days with Firm	2	5
Number Employed 92-365 Days with Firm	31	33
Number Employed 366+ Days with Firm	78	77
Associated Apple Health Care Clients	310	315
Family Medical/Pregnant Women	38	37
Children's Medical and SCHIP	198	203
New Adult	74	75
Persons with Disabilities	0	0
Other Coverage	0	0
Monthly Medical and MH Expenditures - All Funds	\$86,933	\$87,847
General Fund-Federal	\$59,512	\$60,186
General Fund-State and Other Sources	\$27,421	\$27,661

# Non-client individuals with dependents with Apple Health Care coverage

	January 2019	April 2019
Number of Employed Non-Clients	117	115
Number Employed 0-91 Days with Firm	1	0
Number Employed 92-365 Days with Firm	5	6
Number Employed 366+ Days with Firm	111	109
Associated Apple Health Care Clients	219	217
Family Medical/Pregnant Women	0	0
Children's Medical and SCHIP	218	216
New Adult	1	0
Persons with Disabilities	0	1
Other Coverage	0	0
Monthly Medical and MH Expenditures - All Funds	\$40,141	\$40,210
General Fund-Federal	\$20,939	\$20,756
General Fund-State and Other Sources	\$19,202	\$19,453

# **TOTAL**

	January 2019	April 2019
	January 2019	April 2019
Number of Employed Clients/Non-Clients	228	230
Number Employed 0-91 Days with Firm	3	5
Number Employed 92-365 Days with Firm	36	39
Number Employed 366+ Days with Firm	189	186
Associated Apple Health Care Clients	529	532
Family Medical/Pregnant Women	38	37
Children's Medical and SCHIP	416	419
New Adult	75	75
Persons with Disabilities	0	1
Other Coverage	0	0
Monthly Medical and MH Expenditures - All Funds	\$127,074	\$128,057
General Fund-Federal	\$80,451	\$80,942
General Fund-State and Other Sources	\$46,623	\$47,115

#### 113. JAB HOLDING COMPANY

### Clients and non-clients with dependents with Apple Health Care coverage, by type of coverage

Associated Apple Health Care clients and estimated medical and mental health expenditures PREPARED BY: DSHS Research and Data Analysis Division, September 2019

# Employed Apple Health Care (AHC) clients and their AHC-covered dependents

	January 2019	April 2019
Number of Employed Clients	175	170
Number Employed 0-91 Days with Firm	10	13
Number Employed 92-365 Days with Firm	38	35
Number Employed 366+ Days with Firm	127	122
Associated Apple Health Care Clients	272	262
Family Medical/Pregnant Women	32	31
Children's Medical and SCHIP	116	108
New Adult	107	106
Persons with Disabilities	16	16
Other Coverage	1	1
Monthly Medical and MH Expenditures - All Funds	\$97,683	\$95,857
General Fund-Federal	\$71,972	\$70,842
General Fund-State and Other Sources	\$25,712	\$25,015

# Non-client individuals with dependents with Apple Health Care coverage

	January 2019	April 2019
Number of Employed Non-Clients	54	58
Number Employed 0-91 Days with Firm	0	0
Number Employed 92-365 Days with Firm	2	2
Number Employed 366+ Days with Firm	52	56
Associated Apple Health Care Clients	90	98
Family Medical/Pregnant Women	0	0
Children's Medical and SCHIP	87	95
New Adult	2	2
Persons with Disabilities	1	1
Other Coverage	0	0
Monthly Medical and MH Expenditures - All Funds	\$17,523	\$19,035
General Fund-Federal	\$9,581	\$10,207
General Fund-State and Other Sources	\$7,941	\$8,828

# **TOTAL**

	January 2019	April 2019
Number of Employed Clients/Non-Clients	229	228
Number Employed 0-91 Days with Firm	10	13
Number Employed 92-365 Days with Firm	40	37
Number Employed 366+ Days with Firm	179	178
Associated Apple Health Care Clients	362	360
Family Medical/Pregnant Women	32	31
Children's Medical and SCHIP	203	203
New Adult	109	108
Persons with Disabilities	17	17
Other Coverage	1	1
Monthly Medical and MH Expenditures - All Funds	\$115,206	\$114,892
General Fund-Federal	\$81,553	\$81,049
General Fund-State and Other Sources	\$33,653	\$33,843

#### 114. KELLY SERVICES INC

### Clients and non-clients with dependents with Apple Health Care coverage, by type of coverage

Associated Apple Health Care clients and estimated medical and mental health expenditures PREPARED BY: DSHS Research and Data Analysis Division, September 2019

# Employed Apple Health Care (AHC) clients and their AHC-covered dependents

	January 2019	April 2019
Number of Employed Clients	143	157
Number Employed 0-91 Days with Firm	14	18
Number Employed 92-365 Days with Firm	50	45
Number Employed 366+ Days with Firm	79	94
Associated Apple Health Care Clients	258	244
Family Medical/Pregnant Women	38	26
Children's Medical and SCHIP	100	77
New Adult	118	138
Persons with Disabilities	2	3
Other Coverage	0	0
Monthly Medical and MH Expenditures - All Funds	\$90,275	\$90,539
General Fund-Federal	\$70,723	\$75,192
General Fund-State and Other Sources	\$19,552	\$15,347

# Non-client individuals with dependents with Apple Health Care coverage

	January 2019	April 2019
Number of Employed Non-Clients	79	74
Number Employed 0-91 Days with Firm	2	1
Number Employed 92-365 Days with Firm	11	11
Number Employed 366+ Days with Firm	66	62
Associated Apple Health Care Clients	127	115
Family Medical/Pregnant Women	2	1
Children's Medical and SCHIP	123	112
New Adult	2	2
Persons with Disabilities	0	0
Other Coverage	0	0
Monthly Medical and MH Expenditures - All Funds	\$24,074	\$21,700
General Fund-Federal	\$13,201	\$11,753
General Fund-State and Other Sources	\$10,874	\$9,947

# **TOTAL**

	January 2019	April 2019
Number of Employed Clients/Non-Clients	222	231
Number Employed 0-91 Days with Firm	16	19
Number Employed 92-365 Days with Firm	61	56
Number Employed 366+ Days with Firm	145	156
Associated Apple Health Care Clients	385	359
Family Medical/Pregnant Women	40	27
Children's Medical and SCHIP	223	189
New Adult	120	140
Persons with Disabilities	2	3
Other Coverage	0	0
Monthly Medical and MH Expenditures - All Funds	\$114,349	\$112,238
General Fund-Federal	\$83,924	\$86,944
General Fund-State and Other Sources	\$30,425	\$25,294

#### 115. THE GAP INCORPORATED

### Clients and non-clients with dependents with Apple Health Care coverage, by type of coverage

Associated Apple Health Care clients and estimated medical and mental health expenditures PREPARED BY: DSHS Research and Data Analysis Division, September 2019

# Employed Apple Health Care (AHC) clients and their AHC-covered dependents

	January 2019	April 2019
Number of Employed Clients	207	199
Number Employed 0-91 Days with Firm	18	7
Number Employed 92-365 Days with Firm	37	50
Number Employed 366+ Days with Firm	152	142
Associated Apple Health Care Clients	265	255
Family Medical/Pregnant Women	28	28
Children's Medical and SCHIP	85	84
New Adult	141	132
Persons with Disabilities	11	11
Other Coverage	0	0
Monthly Medical and MH Expenditures - All Funds	\$101,442	\$97,184
General Fund-Federal	\$81,424	\$77,370
General Fund-State and Other Sources	\$20,018	\$19,814

# Non-client individuals with dependents with Apple Health Care coverage

	January 2019	April 2019
Number of Employed Non-Clients	24	21
Number Employed 0-91 Days with Firm	0	0
Number Employed 92-365 Days with Firm	2	1
Number Employed 366+ Days with Firm	22	20
Associated Apple Health Care Clients	23	23
Family Medical/Pregnant Women	0	0
Children's Medical and SCHIP	23	23
New Adult	0	0
Persons with Disabilities	0	0
Other Coverage	0	0
Monthly Medical and MH Expenditures - All Funds	\$4,184	\$4,203
General Fund-Federal	\$2,170	\$2,127
General Fund-State and Other Sources	\$2,014	\$2,075

# **TOTAL**

	January 2019	April 2019
Number of Employed Clients/Non-Clients	231	220
Number Employed 0-91 Days with Firm	18	7
Number Employed 92-365 Days with Firm	39	51
Number Employed 366+ Days with Firm	174	162
Associated Apple Health Care Clients	288	278
Family Medical/Pregnant Women	28	28
Children's Medical and SCHIP	108	107
New Adult	141	132
Persons with Disabilities	11	11
Other Coverage	0	0
Monthly Medical and MH Expenditures - All Funds	\$105,626	\$101,386
General Fund-Federal	\$83,594	\$79,497
General Fund-State and Other Sources	\$22,031	\$21,889

#### 116. WASHINGTON BEEF LLC

# Clients and non-clients with dependents with Apple Health Care coverage, by type of coverage

Associated Apple Health Care clients and estimated medical and mental health expenditures PREPARED BY: DSHS Research and Data Analysis Division, September 2019

### Employed Apple Health Care (AHC) clients and their AHC-covered dependents

	January 2019	April 2019
Number of Employed Clients	77	62
Number Employed 0-91 Days with Firm	12	5
Number Employed 92-365 Days with Firm	15	16
Number Employed 366+ Days with Firm	50	41
Associated Apple Health Care Clients	232	185
Family Medical/Pregnant Women	19	19
Children's Medical and SCHIP	141	111
New Adult	72	55
Persons with Disabilities	0	0
Other Coverage	0	0
Monthly Medical and MH Expenditures - All Funds	\$66,941	\$53,795
General Fund-Federal	\$49,160	\$38,823
General Fund-State and Other Sources	\$17,780	\$14,972

# Non-client individuals with dependents with Apple Health Care coverage

	January 2019	April 2019
Number of Employed Non-Clients	157	154
Number Employed 0-91 Days with Firm	1	1
Number Employed 92-365 Days with Firm	2	2
Number Employed 366+ Days with Firm	154	151
Associated Apple Health Care Clients	297	298
Family Medical/Pregnant Women	3	5
Children's Medical and SCHIP	287	286
New Adult	7	7
Persons with Disabilities	0	0
Other Coverage	0	0
Monthly Medical and MH Expenditures - All Funds	\$56,461	\$57,335
General Fund-Federal	\$31,307	\$31,328
General Fund-State and Other Sources	\$25,153	\$26,008

# **TOTAL**

	January 2019	April 2019
Number of Employed Clients/Non-Clients	234	216
Number Employed 0-91 Days with Firm	13	6
Number Employed 92-365 Days with Firm	17	18
Number Employed 366+ Days with Firm	204	192
Associated Apple Health Care Clients	529	483
Family Medical/Pregnant Women	22	24
Children's Medical and SCHIP	428	397
New Adult	79	62
Persons with Disabilities	0	0
Other Coverage	0	0
Monthly Medical and MH Expenditures - All Funds	\$123,401	\$111,131
General Fund-Federal	\$80,468	\$70,151
General Fund-State and Other Sources	\$42,934	\$40,980

#### 117. SALVATION ARMY

# Clients and non-clients with dependents with Apple Health Care coverage, by type of coverage

Associated Apple Health Care clients and estimated medical and mental health expenditures PREPARED BY: DSHS Research and Data Analysis Division, September 2019

# Employed Apple Health Care (AHC) clients and their AHC-covered dependents

	January 2019	April 2019
Number of Employed Clients	167	167
Number Employed 0-91 Days with Firm	44	39
Number Employed 92-365 Days with Firm	39	41
Number Employed 366+ Days with Firm	84	87
Associated Apple Health Care Clients	361	375
Family Medical/Pregnant Women	69	71
Children's Medical and SCHIP	188	199
New Adult	96	100
Persons with Disabilities	7	4
Other Coverage	1	1
Monthly Medical and MH Expenditures - All Funds	\$115,671	\$117,739
General Fund-Federal	\$78,580	\$80,482
General Fund-State and Other Sources	\$37,091	\$37,257

# Non-client individuals with dependents with Apple Health Care coverage

	January 2019	April 2019
Number of Employed Non-Clients	54	53
Number Employed 0-91 Days with Firm	2	6
Number Employed 92-365 Days with Firm	9	6
Number Employed 366+ Days with Firm	43	41
Associated Apple Health Care Clients	81	82
Family Medical/Pregnant Women	0	1
Children's Medical and SCHIP	76	77
New Adult	4	3
Persons with Disabilities	1	1
Other Coverage	0	0
Monthly Medical and MH Expenditures - All Funds	\$16,537	\$16,713
General Fund-Federal	\$9,344	\$9,242
General Fund-State and Other Sources	\$7,193	\$7,471

# **TOTAL**

	January 2019	April 2019
Number of Employed Clients/Non-Clients	221	220
Number Employed 0-91 Days with Firm	46	45
Number Employed 92-365 Days with Firm	48	47
Number Employed 366+ Days with Firm	127	128
Associated Apple Health Care Clients	442	457
Family Medical/Pregnant Women	69	72
Children's Medical and SCHIP	264	276
New Adult	100	103
Persons with Disabilities	8	5
Other Coverage	1	1
Monthly Medical and MH Expenditures - All Funds	\$132,208	\$134,452
General Fund-Federal	\$87,925	\$89,723
General Fund-State and Other Sources	\$44,283	\$44,729

#### 118. GILBERT ORCHARDS

### Clients and non-clients with dependents with Apple Health Care coverage, by type of coverage

Associated Apple Health Care clients and estimated medical and mental health expenditures PREPARED BY: DSHS Research and Data Analysis Division, September 2019

# Employed Apple Health Care (AHC) clients and their AHC-covered dependents

	January 2019	April 2019
Number of Employed Clients	47	43
Number Employed 0-91 Days with Firm	1	0
Number Employed 92-365 Days with Firm	11	5
Number Employed 366+ Days with Firm	35	38
Associated Apple Health Care Clients	104	102
Family Medical/Pregnant Women	7	7
Children's Medical and SCHIP	59	58
New Adult	38	37
Persons with Disabilities	0	0
Other Coverage	0	0
Monthly Medical and MH Expenditures - All Funds	\$30,817	\$30,223
General Fund-Federal	\$23,194	\$22,737
General Fund-State and Other Sources	\$7,623	\$7,486

# Non-client individuals with dependents with Apple Health Care coverage

	January 2019	April 2019
Number of Employed Non-Clients	173	174
Number Employed 0-91 Days with Firm	3	3
Number Employed 92-365 Days with Firm	27	17
Number Employed 366+ Days with Firm	143	154
Associated Apple Health Care Clients	361	350
Family Medical/Pregnant Women	4	3
Children's Medical and SCHIP	347	336
New Adult	10	11
Persons with Disabilities	0	0
Other Coverage	0	0
Monthly Medical and MH Expenditures - All Funds	\$68,214	\$66,263
General Fund-Federal	\$35,076	\$34,135
General Fund-State and Other Sources	\$33,138	\$32,128

# **TOTAL**

	January 2019	April 2019
Number of Employed Clients/Non-Clients	220	217
Number Employed 0-91 Days with Firm	4	3
Number Employed 92-365 Days with Firm	38	22
Number Employed 366+ Days with Firm	178	192
Associated Apple Health Care Clients	465	452
Family Medical/Pregnant Women	11	10
Children's Medical and SCHIP	406	394
New Adult	48	48
Persons with Disabilities	0	0
Other Coverage	0	0
Monthly Medical and MH Expenditures - All Funds	\$99,031	\$96,487
General Fund-Federal	\$58,270	\$56,872
General Fund-State and Other Sources	\$40,761	\$39,615

#### 119. BEST BUY CO INC

### Clients and non-clients with dependents with Apple Health Care coverage, by type of coverage

Associated Apple Health Care clients and estimated medical and mental health expenditures PREPARED BY: DSHS Research and Data Analysis Division, September 2019

# Employed Apple Health Care (AHC) clients and their AHC-covered dependents

	January 2019	April 2019
Number of Employed Clients	158	157
Number Employed 0-91 Days with Firm	10	2
Number Employed 92-365 Days with Firm	24	35
Number Employed 366+ Days with Firm	124	120
Associated Apple Health Care Clients	253	255
Family Medical/Pregnant Women	28	25
Children's Medical and SCHIP	84	86
New Adult	134	137
Persons with Disabilities	7	7
Other Coverage	0	0
Monthly Medical and MH Expenditures - All Funds	\$94,412	\$94,170
General Fund-Federal	\$76,261	\$76,791
General Fund-State and Other Sources	\$18,151	\$17,380

# Non-client individuals with dependents with Apple Health Care coverage

	January 2019	April 2019
Number of Employed Non-Clients	62	57
Number Employed 0-91 Days with Firm	0	0
Number Employed 92-365 Days with Firm	2	2
Number Employed 366+ Days with Firm	60	55
Associated Apple Health Care Clients	92	87
Family Medical/Pregnant Women	2	2
Children's Medical and SCHIP	88	84
New Adult	2	1
Persons with Disabilities	0	0
Other Coverage	0	0
Monthly Medical and MH Expenditures - All Funds	\$17,711	\$16,546
General Fund-Federal	\$9,889	\$9,037
General Fund-State and Other Sources	\$7,823	\$7,509

# **TOTAL**

	January 2019	April 2019
Number of Employed Clients/Non-Clients	220	214
Number Employed 0-91 Days with Firm	10	2
Number Employed 92-365 Days with Firm	26	37
Number Employed 366+ Days with Firm	184	175
Associated Apple Health Care Clients	345	342
Family Medical/Pregnant Women	30	27
Children's Medical and SCHIP	172	170
New Adult	136	138
Persons with Disabilities	7	7
Other Coverage	0	0
Monthly Medical and MH Expenditures - All Funds	\$112,123	\$110,716
General Fund-Federal	\$86,150	\$85,828
General Fund-State and Other Sources	\$25,974	\$24,888

#### 120. BARRETT BUSINESS SERVICES

### Clients and non-clients with dependents with Apple Health Care coverage, by type of coverage

Associated Apple Health Care clients and estimated medical and mental health expenditures PREPARED BY: DSHS Research and Data Analysis Division, September 2019

### Employed Apple Health Care (AHC) clients and their AHC-covered dependents

	January 2019	April 2019
Number of Employed Clients	132	131
Number Employed 0-91 Days with Firm	12	10
Number Employed 92-365 Days with Firm	39	35
Number Employed 366+ Days with Firm	81	86
Associated Apple Health Care Clients	286	274
Family Medical/Pregnant Women	38	35
Children's Medical and SCHIP	150	142
New Adult	97	95
Persons with Disabilities	1	1
Other Coverage	0	1
Monthly Medical and MH Expenditures - All Funds	\$89,420	\$86,002
General Fund-Federal	\$65,742	\$63,472
General Fund-State and Other Sources	\$23,677	\$22,530

# Non-client individuals with dependents with Apple Health Care coverage

	January 2019	April 2019
Number of Employed Non-Clients	88	81
Number Employed 0-91 Days with Firm	2	0
Number Employed 92-365 Days with Firm	13	9
Number Employed 366+ Days with Firm	73	72
Associated Apple Health Care Clients	144	129
Family Medical/Pregnant Women	7	4
Children's Medical and SCHIP	133	122
New Adult	3	2
Persons with Disabilities	0	0
Other Coverage	1	1
Monthly Medical and MH Expenditures - All Funds	\$29,079	\$25,293
General Fund-Federal	\$15,401	\$13,348
General Fund-State and Other Sources	\$13,678	\$11,945

# **TOTAL**

	January 2019	April 2019
Number of Employed Clients/Non-Clients	220	212
Number Employed 0-91 Days with Firm	14	10
Number Employed 92-365 Days with Firm	52	44
Number Employed 366+ Days with Firm	154	158
Associated Apple Health Care Clients	430	403
Family Medical/Pregnant Women	45	39
Children's Medical and SCHIP	283	264
New Adult	100	97
Persons with Disabilities	1	1
Other Coverage	1	2
Monthly Medical and MH Expenditures - All Funds	\$118,499	\$111,295
General Fund-Federal	\$81,144	\$76,820
General Fund-State and Other Sources	\$37,355	\$34,474

#### 121. PANDA EXPRESS

### Clients and non-clients with dependents with Apple Health Care coverage, by type of coverage

Associated Apple Health Care clients and estimated medical and mental health expenditures PREPARED BY: DSHS Research and Data Analysis Division, September 2019

# Employed Apple Health Care (AHC) clients and their AHC-covered dependents

	January 2019	April 2019
Number of Employed Clients	146	146
Number Employed 0-91 Days with Firm	7	3
Number Employed 92-365 Days with Firm	56	51
Number Employed 366+ Days with Firm	83	92
Associated Apple Health Care Clients	223	225
Family Medical/Pregnant Women	28	33
Children's Medical and SCHIP	102	103
New Adult	92	88
Persons with Disabilities	1	1
Other Coverage	0	0
Monthly Medical and MH Expenditures - All Funds	\$73,832	\$74,478
General Fund-Federal	\$56,864	\$56,320
General Fund-State and Other Sources	\$16,968	\$18,158

# Non-client individuals with dependents with Apple Health Care coverage

	January 2019	April 2019
Number of Employed Non-Clients	69	69
Number Employed 0-91 Days with Firm	1	2
Number Employed 92-365 Days with Firm	4	3
Number Employed 366+ Days with Firm	64	64
Associated Apple Health Care Clients	126	127
Family Medical/Pregnant Women	3	2
Children's Medical and SCHIP	117	119
New Adult	5	5
Persons with Disabilities	0	0
Other Coverage	1	1
Monthly Medical and MH Expenditures - All Funds	\$25,247	\$25,131
General Fund-Federal	\$13,893	\$13,913
General Fund-State and Other Sources	\$11,354	\$11,218

# **TOTAL**

	January 2019	April 2019
Number of Employed Clients/Non-Clients	215	215
Number Employed 0-91 Days with Firm	8	5
Number Employed 92-365 Days with Firm	60	54
Number Employed 366+ Days with Firm	147	156
Associated Apple Health Care Clients	349	352
Family Medical/Pregnant Women	31	35
Children's Medical and SCHIP	219	222
New Adult	97	93
Persons with Disabilities	1	1
Other Coverage	1	1
Monthly Medical and MH Expenditures - All Funds	\$99,079	\$99,609
General Fund-Federal	\$70,757	\$70,233
General Fund-State and Other Sources	\$28,322	\$29,376

#### 122. DAVITA INC

### Clients and non-clients with dependents with Apple Health Care coverage, by type of coverage

Associated Apple Health Care clients and estimated medical and mental health expenditures PREPARED BY: DSHS Research and Data Analysis Division, September 2019

# Employed Apple Health Care (AHC) clients and their AHC-covered dependents

	January 2019	April 2019
Number of Employed Clients	76	77
Number Employed 0-91 Days with Firm	5	6
Number Employed 92-365 Days with Firm	24	23
Number Employed 366+ Days with Firm	47	48
Associated Apple Health Care Clients	235	233
Family Medical/Pregnant Women	32	34
Children's Medical and SCHIP	155	151
New Adult	47	47
Persons with Disabilities	1	1
Other Coverage	0	0
Monthly Medical and MH Expenditures - All Funds	\$64,979	\$65,154
General Fund-Federal	\$42,811	\$42,898
General Fund-State and Other Sources	\$22,168	\$22,256

# Non-client individuals with dependents with Apple Health Care coverage

	January 2019	April 2019
Number of Employed Non-Clients	141	134
Number Employed 0-91 Days with Firm	1	2
Number Employed 92-365 Days with Firm	9	8
Number Employed 366+ Days with Firm	131	124
Associated Apple Health Care Clients	255	242
Family Medical/Pregnant Women	1	1
Children's Medical and SCHIP	253	240
New Adult	1	1
Persons with Disabilities	0	0
Other Coverage	0	0
Monthly Medical and MH Expenditures - All Funds	\$46,714	\$44,305
General Fund-Federal	\$25,033	\$23,907
General Fund-State and Other Sources	\$21,680	\$20,398

# **TOTAL**

	January 2019	April 2019
Number of Employed Clients/Non-Clients	217	211
Number Employed 0-91 Days with Firm	6	8
Number Employed 92-365 Days with Firm	33	31
Number Employed 366+ Days with Firm	178	172
Associated Apple Health Care Clients	490	475
Family Medical/Pregnant Women	33	35
Children's Medical and SCHIP	408	391
New Adult	48	48
Persons with Disabilities	1	1
Other Coverage	0	0
Monthly Medical and MH Expenditures - All Funds	\$111,693	\$109,459
General Fund-Federal	\$67,844	\$66,805
General Fund-State and Other Sources	\$43,849	\$42,654

#### 123. BIG LOTS INC

### Clients and non-clients with dependents with Apple Health Care coverage, by type of coverage

Associated Apple Health Care clients and estimated medical and mental health expenditures PREPARED BY: DSHS Research and Data Analysis Division, September 2019

# Employed Apple Health Care (AHC) clients and their AHC-covered dependents

	January 2019	April 2019
Number of Employed Clients	182	178
Number Employed 0-91 Days with Firm	13	8
Number Employed 92-365 Days with Firm	45	46
Number Employed 366+ Days with Firm	124	124
Associated Apple Health Care Clients	273	262
Family Medical/Pregnant Women	31	31
Children's Medical and SCHIP	97	89
New Adult	135	131
Persons with Disabilities	10	11
Other Coverage	0	0
Monthly Medical and MH Expenditures - All Funds	\$101,267	\$98,882
General Fund-Federal	\$79,905	\$77,846
General Fund-State and Other Sources	\$21,362	\$21,037

# Non-client individuals with dependents with Apple Health Care coverage

	January 2019	April 2019
Number of Employed Non-Clients	35	32
Number Employed 0-91 Days with Firm	0	1
Number Employed 92-365 Days with Firm	2	0
Number Employed 366+ Days with Firm	33	31
Associated Apple Health Care Clients	46	48
Family Medical/Pregnant Women	0	0
Children's Medical and SCHIP	46	47
New Adult	0	1
Persons with Disabilities	0	0
Other Coverage	0	0
Monthly Medical and MH Expenditures - All Funds	\$8,405	\$9,050
General Fund-Federal	\$4,255	\$4,768
General Fund-State and Other Sources	\$4,151	\$4,282

# **TOTAL**

	January 2019	April 2019
Number of Employed Clients/Non-Clients	217	210
Number Employed 0-91 Days with Firm	13	9
Number Employed 92-365 Days with Firm	47	46
Number Employed 366+ Days with Firm	157	155
Associated Apple Health Care Clients	319	310
Family Medical/Pregnant Women	31	31
Children's Medical and SCHIP	143	136
New Adult	135	132
Persons with Disabilities	10	11
Other Coverage	0	0
Monthly Medical and MH Expenditures - All Funds	\$109,673	\$107,932
General Fund-Federal	\$84,160	\$82,613
General Fund-State and Other Sources	\$25,512	\$25,318

#### **124. CONDUENT INC**

### Clients and non-clients with dependents with Apple Health Care coverage, by type of coverage

Associated Apple Health Care clients and estimated medical and mental health expenditures PREPARED BY: DSHS Research and Data Analysis Division, September 2019

# Employed Apple Health Care (AHC) clients and their AHC-covered dependents

	January 2019	April 2019
Number of Employed Clients	141	127
Number Employed 0-91 Days with Firm	10	5
Number Employed 92-365 Days with Firm	19	20
Number Employed 366+ Days with Firm	112	102
Associated Apple Health Care Clients	286	251
Family Medical/Pregnant Women	27	21
Children's Medical and SCHIP	131	112
New Adult	127	117
Persons with Disabilities	1	1
Other Coverage	0	0
Monthly Medical and MH Expenditures - All Funds	\$94,500	\$83,963
General Fund-Federal	\$74,787	\$67,351
General Fund-State and Other Sources	\$19,713	\$16,613

# Non-client individuals with dependents with Apple Health Care coverage

	January 2019	April 2019
Number of Employed Non-Clients	86	72
Number Employed 0-91 Days with Firm	0	0
Number Employed 92-365 Days with Firm	1	3
Number Employed 366+ Days with Firm	85	69
Associated Apple Health Care Clients	109	99
Family Medical/Pregnant Women	1	3
Children's Medical and SCHIP	106	94
New Adult	2	2
Persons with Disabilities	0	0
Other Coverage	0	0
Monthly Medical and MH Expenditures - All Funds	\$20,685	\$19,367
General Fund-Federal	\$11,011	\$10,430
General Fund-State and Other Sources	\$9,674	\$8,937

# **TOTAL**

	January 2019	April 2019
Number of Employed Clients/Non-Clients	227	199
Number Employed 0-91 Days with Firm	10	5
Number Employed 92-365 Days with Firm	20	23
Number Employed 366+ Days with Firm	197	171
Associated Apple Health Care Clients	395	350
Family Medical/Pregnant Women	28	24
Children's Medical and SCHIP	237	206
New Adult	129	119
Persons with Disabilities	1	1
Other Coverage	0	0
Monthly Medical and MH Expenditures - All Funds	\$115,185	\$103,330
General Fund-Federal	\$85,798	\$77,781
General Fund-State and Other Sources	\$29,387	\$25,550

#### 125. MANPOWER GROUP

### Clients and non-clients with dependents with Apple Health Care coverage, by type of coverage

Associated Apple Health Care clients and estimated medical and mental health expenditures PREPARED BY: DSHS Research and Data Analysis Division, September 2019

# Employed Apple Health Care (AHC) clients and their AHC-covered dependents

	January 2019	April 2019
Number of Employed Clients	143	138
Number Employed 0-91 Days with Firm	26	28
Number Employed 92-365 Days with Firm	47	41
Number Employed 366+ Days with Firm	70	69
Associated Apple Health Care Clients	253	248
Family Medical/Pregnant Women	38	38
Children's Medical and SCHIP	102	108
New Adult	111	101
Persons with Disabilities	1	0
Other Coverage	1	1
Monthly Medical and MH Expenditures - All Funds	\$86,861	\$82,975
General Fund-Federal	\$67,433	\$63,322
General Fund-State and Other Sources	\$19,428	\$19,653

# Non-client individuals with dependents with Apple Health Care coverage

	January 2019	April 2019
Number of Employed Non-Clients	74	70
Number Employed 0-91 Days with Firm	6	3
Number Employed 92-365 Days with Firm	10	10
Number Employed 366+ Days with Firm	58	57
Associated Apple Health Care Clients	108	114
Family Medical/Pregnant Women	4	2
Children's Medical and SCHIP	102	109
New Adult	2	3
Persons with Disabilities	0	0
Other Coverage	0	0
Monthly Medical and MH Expenditures - All Funds	\$21,157	\$22,014
General Fund-Federal	\$11,342	\$12,070
General Fund-State and Other Sources	\$9,815	\$9,944

# **TOTAL**

	January 2019	April 2019
Number of Employed Clients/Non-Clients	217	208
Number Employed 0-91 Days with Firm	32	31
Number Employed 92-365 Days with Firm	57	51
Number Employed 366+ Days with Firm	128	126
Associated Apple Health Care Clients	361	362
Family Medical/Pregnant Women	42	40
Children's Medical and SCHIP	204	217
New Adult	113	104
Persons with Disabilities	1	0
Other Coverage	1	1
Monthly Medical and MH Expenditures - All Funds	\$108,018	\$104,989
General Fund-Federal	\$78,775	\$75,392
General Fund-State and Other Sources	\$29,243	\$29,597

#### 126. ALASKA AIR GROUP

### Clients and non-clients with dependents with Apple Health Care coverage, by type of coverage

Associated Apple Health Care clients and estimated medical and mental health expenditures PREPARED BY: DSHS Research and Data Analysis Division, September 2019

# Employed Apple Health Care (AHC) clients and their AHC-covered dependents

	January 2019	April 2019
Number of Employed Clients	112	110
Number Employed 0-91 Days with Firm	6	2
Number Employed 92-365 Days with Firm	30	30
Number Employed 366+ Days with Firm	76	78
Associated Apple Health Care Clients	296	284
Family Medical/Pregnant Women	33	34
Children's Medical and SCHIP	174	165
New Adult	86	82
Persons with Disabilities	3	3
Other Coverage	0	0
Monthly Medical and MH Expenditures - All Funds	\$87,749	\$84,748
General Fund-Federal	\$62,522	\$60,154
General Fund-State and Other Sources	\$25,227	\$24,594

# Non-client individuals with dependents with Apple Health Care coverage

	January 2019	April 2019
Number of Employed Non-Clients	95	96
Number Employed 0-91 Days with Firm	1	0
Number Employed 92-365 Days with Firm	7	6
Number Employed 366+ Days with Firm	87	90
Associated Apple Health Care Clients	163	165
Family Medical/Pregnant Women	1	0
Children's Medical and SCHIP	158	160
New Adult	3	4
Persons with Disabilities	0	0
Other Coverage	1	1
Monthly Medical and MH Expenditures - All Funds	\$30,852	\$31,274
General Fund-Federal	\$16,449	\$16,955
General Fund-State and Other Sources	\$14,402	\$14,319

# **TOTAL**

	January 2019	April 2019
Number of Employed Clients/Non-Clients	207	206
Number Employed 0-91 Days with Firm	7	2
Number Employed 92-365 Days with Firm	37	36
Number Employed 366+ Days with Firm	163	168
Associated Apple Health Care Clients	459	449
Family Medical/Pregnant Women	34	34
Children's Medical and SCHIP	332	325
New Adult	89	86
Persons with Disabilities	3	3
Other Coverage	1	1
Monthly Medical and MH Expenditures - All Funds	\$118,601	\$116,022
General Fund-Federal	\$78,971	\$77,109
General Fund-State and Other Sources	\$39,630	\$38,913

#### 127. BURLINGTON

### Clients and non-clients with dependents with Apple Health Care coverage, by type of coverage

Associated Apple Health Care clients and estimated medical and mental health expenditures PREPARED BY: DSHS Research and Data Analysis Division, September 2019

# Employed Apple Health Care (AHC) clients and their AHC-covered dependents

	January 2019	April 2019
Number of Employed Clients	172	154
Number Employed 0-91 Days with Firm	17	6
Number Employed 92-365 Days with Firm	51	45
Number Employed 366+ Days with Firm	104	103
Associated Apple Health Care Clients	283	249
Family Medical/Pregnant Women	45	37
Children's Medical and SCHIP	111	95
New Adult	120	109
Persons with Disabilities	7	7
Other Coverage	0	1
Monthly Medical and MH Expenditures - All Funds	\$101,349	\$90,173
General Fund-Federal	\$76,694	\$68,650
General Fund-State and Other Sources	\$24,655	\$21,523

# Non-client individuals with dependents with Apple Health Care coverage

	January 2019	April 2019
Number of Employed Non-Clients	42	42
Number Employed 0-91 Days with Firm	2	0
Number Employed 92-365 Days with Firm	1	6
Number Employed 366+ Days with Firm	39	36
Associated Apple Health Care Clients	50	52
Family Medical/Pregnant Women	0	0
Children's Medical and SCHIP	50	52
New Adult	0	0
Persons with Disabilities	0	0
Other Coverage	0	0
Monthly Medical and MH Expenditures - All Funds	\$9,091	\$9,476
General Fund-Federal	\$4,728	\$4,868
General Fund-State and Other Sources	\$4,363	\$4,608

# **TOTAL**

	January 2019	April 2019
Number of Employed Clients/Non-Clients	214	196
Number Employed 0-91 Days with Firm	19	6
Number Employed 92-365 Days with Firm	52	51
Number Employed 366+ Days with Firm	143	139
Associated Apple Health Care Clients	333	301
Family Medical/Pregnant Women	45	37
Children's Medical and SCHIP	161	147
New Adult	120	109
Persons with Disabilities	7	7
Other Coverage	0	1
Monthly Medical and MH Expenditures - All Funds	\$110,440	\$99,649
General Fund-Federal	\$81,422	\$73,518
General Fund-State and Other Sources	\$29,018	\$26,131

#### 128. PEACE HEALTH

### Clients and non-clients with dependents with Apple Health Care coverage, by type of coverage

Associated Apple Health Care clients and estimated medical and mental health expenditures PREPARED BY: DSHS Research and Data Analysis Division, September 2019

# Employed Apple Health Care (AHC) clients and their AHC-covered dependents

	January 2019	April 2019
Number of Employed Clients	98	97
Number Employed 0-91 Days with Firm	5	4
Number Employed 92-365 Days with Firm	24	23
Number Employed 366+ Days with Firm	69	70
Associated Apple Health Care Clients	252	234
Family Medical/Pregnant Women	24	22
Children's Medical and SCHIP	142	127
New Adult	81	80
Persons with Disabilities	5	5
Other Coverage	0	0
Monthly Medical and MH Expenditures - All Funds	\$77,320	\$73,204
General Fund-Federal	\$56,223	\$53,974
General Fund-State and Other Sources	\$21,097	\$19,230

# Non-client individuals with dependents with Apple Health Care coverage

	January 2019	April 2019
Number of Employed Non-Clients	107	105
Number Employed 0-91 Days with Firm	1	1
Number Employed 92-365 Days with Firm	8	10
Number Employed 366+ Days with Firm	98	94
Associated Apple Health Care Clients	198	191
Family Medical/Pregnant Women	1	1
Children's Medical and SCHIP	191	184
New Adult	3	3
Persons with Disabilities	2	2
Other Coverage	1	1
Monthly Medical and MH Expenditures - All Funds	\$38,574	\$37,405
General Fund-Federal	\$20,644	\$19,747
General Fund-State and Other Sources	\$17,930	\$17,658

# **TOTAL**

	January 2019	April 2019
Number of Employed Clients/Non-Clients	205	202
Number Employed 0-91 Days with Firm	6	5
Number Employed 92-365 Days with Firm	32	33
Number Employed 366+ Days with Firm	167	164
Associated Apple Health Care Clients	450	425
Family Medical/Pregnant Women	25	23
Children's Medical and SCHIP	333	311
New Adult	84	83
Persons with Disabilities	7	7
Other Coverage	1	1
Monthly Medical and MH Expenditures - All Funds	\$115,894	\$110,609
General Fund-Federal	\$76,867	\$73,721
General Fund-State and Other Sources	\$39,027	\$36,888

#### 129. YAKAMA NATION

### Clients and non-clients with dependents with Apple Health Care coverage, by type of coverage

Associated Apple Health Care clients and estimated medical and mental health expenditures PREPARED BY: DSHS Research and Data Analysis Division, September 2019

# Employed Apple Health Care (AHC) clients and their AHC-covered dependents

	January 2019	April 2019
Number of Employed Clients	104	87
Number Employed 0-91 Days with Firm	4	5
Number Employed 92-365 Days with Firm	30	29
Number Employed 366+ Days with Firm	70	53
Associated Apple Health Care Clients	281	233
Family Medical/Pregnant Women	39	28
Children's Medical and SCHIP	173	145
New Adult	68	59
Persons with Disabilities	1	1
Other Coverage	0	0
Monthly Medical and MH Expenditures - All Funds	\$80,986	\$66,800
General Fund-Federal	\$55,237	\$46,193
General Fund-State and Other Sources	\$25,748	\$20,607

# Non-client individuals with dependents with Apple Health Care coverage

	January 2019	April 2019
Number of Employed Non-Clients	104	108
Number Employed 0-91 Days with Firm	1	0
Number Employed 92-365 Days with Firm	7	6
Number Employed 366+ Days with Firm	96	102
Associated Apple Health Care Clients	212	230
Family Medical/Pregnant Women	1	1
Children's Medical and SCHIP	209	226
New Adult	2	2
Persons with Disabilities	0	1
Other Coverage	0	0
Monthly Medical and MH Expenditures - All Funds	\$39,445	\$43,490
General Fund-Federal	\$20,677	\$22,700
General Fund-State and Other Sources	\$18,768	\$20,790

# **TOTAL**

	January 2019	April 2019
Number of Employed Clients/Non-Clients	208	195
Number Employed 0-91 Days with Firm	5	5
Number Employed 92-365 Days with Firm	37	35
Number Employed 366+ Days with Firm	166	155
Associated Apple Health Care Clients	493	463
Family Medical/Pregnant Women	40	29
Children's Medical and SCHIP	382	371
New Adult	70	61
Persons with Disabilities	1	2
Other Coverage	0	0
Monthly Medical and MH Expenditures - All Funds	\$120,430	\$110,290
General Fund-Federal	\$75,915	\$68,893
General Fund-State and Other Sources	\$44,516	\$41,397

#### 130. WELLS FARGO & CO

### Clients and non-clients with dependents with Apple Health Care coverage, by type of coverage

Associated Apple Health Care clients and estimated medical and mental health expenditures PREPARED BY: DSHS Research and Data Analysis Division, September 2019

# Employed Apple Health Care (AHC) clients and their AHC-covered dependents

	January 2019	April 2019
Number of Employed Clients	83	78
Number Employed 0-91 Days with Firm	4	3
Number Employed 92-365 Days with Firm	15	16
Number Employed 366+ Days with Firm	64	59
Associated Apple Health Care Clients	210	196
Family Medical/Pregnant Women	26	25
Children's Medical and SCHIP	123	113
New Adult	60	57
Persons with Disabilities	1	1
Other Coverage	0	0
Monthly Medical and MH Expenditures - All Funds	\$62,315	\$58,675
General Fund-Federal	\$44,167	\$41,697
General Fund-State and Other Sources	\$18,148	\$16,978

# Non-client individuals with dependents with Apple Health Care coverage

	January 2019	April 2019
Number of Employed Non-Clients	121	119
Number Employed 0-91 Days with Firm	1	1
Number Employed 92-365 Days with Firm	3	4
Number Employed 366+ Days with Firm	117	114
Associated Apple Health Care Clients	200	202
Family Medical/Pregnant Women	2	1
Children's Medical and SCHIP	197	199
New Adult	1	2
Persons with Disabilities	0	0
Other Coverage	0	0
Monthly Medical and MH Expenditures - All Funds	\$36,955	\$37,435
General Fund-Federal	\$19,863	\$20,168
General Fund-State and Other Sources	\$17,092	\$17,268

# **TOTAL**

	January 2019	April 2019
Number of Employed Clients/Non-Clients	204	197
Number Employed 0-91 Days with Firm	5	4
Number Employed 92-365 Days with Firm	18	20
Number Employed 366+ Days with Firm	181	173
Associated Apple Health Care Clients	410	398
Family Medical/Pregnant Women	28	26
Children's Medical and SCHIP	320	312
New Adult	61	59
Persons with Disabilities	1	1
Other Coverage	0	0
Monthly Medical and MH Expenditures - All Funds	\$99,270	\$96,111
General Fund-Federal	\$64,030	\$61,865
General Fund-State and Other Sources	\$35,240	\$34,246

#### 131. COMMAND CENTER INC

### Clients and non-clients with dependents with Apple Health Care coverage, by type of coverage

Associated Apple Health Care clients and estimated medical and mental health expenditures PREPARED BY: DSHS Research and Data Analysis Division, September 2019

# Employed Apple Health Care (AHC) clients and their AHC-covered dependents

	January 2019	April 2019
Number of Employed Clients	197	173
Number Employed 0-91 Days with Firm	23	17
Number Employed 92-365 Days with Firm	80	55
Number Employed 366+ Days with Firm	94	101
Associated Apple Health Care Clients	234	209
Family Medical/Pregnant Women	19	14
Children's Medical and SCHIP	42	41
New Adult	165	149
Persons with Disabilities	8	5
Other Coverage	0	0
Monthly Medical and MH Expenditures - All Funds	\$97,527	\$85,787
General Fund-Federal	\$84,540	\$75,201
General Fund-State and Other Sources	\$12,987	\$10,586

# Non-client individuals with dependents with Apple Health Care coverage

	January 2019	April 2019
Number of Employed Non-Clients	12	16
Number Employed 0-91 Days with Firm	0	0
Number Employed 92-365 Days with Firm	3	5
Number Employed 366+ Days with Firm	9	11
Associated Apple Health Care Clients	7	12
Family Medical/Pregnant Women	0	0
Children's Medical and SCHIP	6	11
New Adult	1	1
Persons with Disabilities	0	0
Other Coverage	0	0
Monthly Medical and MH Expenditures - All Funds	\$1,541	\$2,416
General Fund-Federal	\$1,013	\$1,394
General Fund-State and Other Sources	\$528	\$1,022

# **TOTAL**

	January 2019	April 2019
Number of Employed Clients/Non-Clients	209	189
Number Employed 0-91 Days with Firm	23	17
Number Employed 92-365 Days with Firm	83	60
Number Employed 366+ Days with Firm	103	112
Associated Apple Health Care Clients	241	221
Family Medical/Pregnant Women	19	14
Children's Medical and SCHIP	48	52
New Adult	166	150
Persons with Disabilities	8	5
Other Coverage	0	0
Monthly Medical and MH Expenditures - All Funds	\$99,068	\$88,203
General Fund-Federal	\$85,553	\$76,595
General Fund-State and Other Sources	\$13,514	\$11,608

#### 132. EVERGREEN SCHOOL DISTRICT

### Clients and non-clients with dependents with Apple Health Care coverage, by type of coverage

Associated Apple Health Care clients and estimated medical and mental health expenditures PREPARED BY: DSHS Research and Data Analysis Division, September 2019

# Employed Apple Health Care (AHC) clients and their AHC-covered dependents

	January 2019	April 2019
Number of Employed Clients	110	119
Number Employed 0-91 Days with Firm	2	7
Number Employed 92-365 Days with Firm	17	22
Number Employed 366+ Days with Firm	91	90
Associated Apple Health Care Clients	244	275
Family Medical/Pregnant Women	26	37
Children's Medical and SCHIP	130	149
New Adult	86	87
Persons with Disabilities	2	2
Other Coverage	0	0
Monthly Medical and MH Expenditures - All Funds	\$76,229	\$85,197
General Fund-Federal	\$56,762	\$61,463
General Fund-State and Other Sources	\$19,467	\$23,735

# Non-client individuals with dependents with Apple Health Care coverage

	January 2019	April 2019
Number of Employed Non-Clients	84	80
Number Employed 0-91 Days with Firm	1	0
Number Employed 92-365 Days with Firm	4	6
Number Employed 366+ Days with Firm	79	74
Associated Apple Health Care Clients	114	106
Family Medical/Pregnant Women	1	0
Children's Medical and SCHIP	110	102
New Adult	2	3
Persons with Disabilities	0	0
Other Coverage	1	1
Monthly Medical and MH Expenditures - All Funds	\$21,631	\$20,192
General Fund-Federal	\$11,804	\$11,223
General Fund-State and Other Sources	\$9,827	\$8,969

# **TOTAL**

	January 2019	April 2019
Number of Employed Clients/Non-Clients	194	199
Number Employed 0-91 Days with Firm	3	7
Number Employed 92-365 Days with Firm	21	28
Number Employed 366+ Days with Firm	170	164
Associated Apple Health Care Clients	358	381
Family Medical/Pregnant Women	27	37
Children's Medical and SCHIP	240	251
New Adult	88	90
Persons with Disabilities	2	2
Other Coverage	1	1
Monthly Medical and MH Expenditures - All Funds	\$97,860	\$105,389
General Fund-Federal	\$68,566	\$72,686
General Fund-State and Other Sources	\$29,294	\$32,703

#### **133. KAISER PERMANENTE**

### Clients and non-clients with dependents with Apple Health Care coverage, by type of coverage

Associated Apple Health Care clients and estimated medical and mental health expenditures PREPARED BY: DSHS Research and Data Analysis Division, September 2019

# Employed Apple Health Care (AHC) clients and their AHC-covered dependents

	January 2019	April 2019
Number of Employed Clients	81	83
Number Employed 0-91 Days with Firm	14	4
Number Employed 92-365 Days with Firm	20	32
Number Employed 366+ Days with Firm	47	47
Associated Apple Health Care Clients	233	235
Family Medical/Pregnant Women	39	34
Children's Medical and SCHIP	141	139
New Adult	52	61
Persons with Disabilities	1	1
Other Coverage	0	0
Monthly Medical and MH Expenditures - All Funds	\$67,277	\$68,726
General Fund-Federal	\$44,966	\$47,590
General Fund-State and Other Sources	\$22,311	\$21,136

# Non-client individuals with dependents with Apple Health Care coverage

	January 2019	April 2019
Number of Employed Non-Clients	116	111
Number Employed 0-91 Days with Firm	2	0
Number Employed 92-365 Days with Firm	8	7
Number Employed 366+ Days with Firm	106	104
Associated Apple Health Care Clients	241	225
Family Medical/Pregnant Women	0	0
Children's Medical and SCHIP	237	222
New Adult	3	2
Persons with Disabilities	1	1
Other Coverage	0	0
Monthly Medical and MH Expenditures - All Funds	\$45,392	\$42,240
General Fund-Federal	\$24,050	\$22,127
General Fund-State and Other Sources	\$21,342	\$20,113

# **TOTAL**

	January 2019	April 2019
Number of Employed Clients/Non-Clients	197	194
Number Employed 0-91 Days with Firm	16	4
Number Employed 92-365 Days with Firm	28	39
Number Employed 366+ Days with Firm	153	151
Associated Apple Health Care Clients	474	460
Family Medical/Pregnant Women	39	34
Children's Medical and SCHIP	378	361
New Adult	55	63
Persons with Disabilities	2	2
Other Coverage	0	0
Monthly Medical and MH Expenditures - All Funds	\$112,669	\$110,966
General Fund-Federal	\$69,016	\$69,717
General Fund-State and Other Sources	\$43,653	\$41,249

#### 134. GOLDEN GATE CAPITAL

### Clients and non-clients with dependents with Apple Health Care coverage, by type of coverage

Associated Apple Health Care clients and estimated medical and mental health expenditures PREPARED BY: DSHS Research and Data Analysis Division, September 2019

# Employed Apple Health Care (AHC) clients and their AHC-covered dependents

	January 2019	April 2019
Number of Employed Clients	134	136
Number Employed 0-91 Days with Firm	6	6
Number Employed 92-365 Days with Firm	34	30
Number Employed 366+ Days with Firm	94	100
Associated Apple Health Care Clients	228	221
Family Medical/Pregnant Women	21	19
Children's Medical and SCHIP	97	92
New Adult	102	102
Persons with Disabilities	8	8
Other Coverage	0	0
Monthly Medical and MH Expenditures - All Funds	\$79,865	\$78,032
General Fund-Federal	\$62,049	\$61,159
General Fund-State and Other Sources	\$17,816	\$16,873

# Non-client individuals with dependents with Apple Health Care coverage

	January 2019	April 2019
Number of Employed Non-Clients	61	59
Number Employed 0-91 Days with Firm	0	0
Number Employed 92-365 Days with Firm	2	0
Number Employed 366+ Days with Firm	59	59
Associated Apple Health Care Clients	94	91
Family Medical/Pregnant Women	0	0
Children's Medical and SCHIP	93	89
New Adult	1	2
Persons with Disabilities	0	0
Other Coverage	0	0
Monthly Medical and MH Expenditures - All Funds	\$17,339	\$17,030
General Fund-Federal	\$9,116	\$9,257
General Fund-State and Other Sources	\$8,223	\$7,773

# **TOTAL**

	January 2019	April 2019
Number of Employed Clients/Non-Clients	195	195
Number Employed 0-91 Days with Firm	6	6
Number Employed 92-365 Days with Firm	36	30
Number Employed 366+ Days with Firm	153	159
Associated Apple Health Care Clients	322	312
Family Medical/Pregnant Women	21	19
Children's Medical and SCHIP	190	181
New Adult	103	104
Persons with Disabilities	8	8
Other Coverage	0	0
Monthly Medical and MH Expenditures - All Funds	\$97,204	\$95,062
General Fund-Federal	\$71,165	\$70,415
General Fund-State and Other Sources	\$26,038	\$24,647

#### 135. BENEFICIAL IN-HOME CARE

# Clients and non-clients with dependents with Apple Health Care coverage, by type of coverage

Associated Apple Health Care clients and estimated medical and mental health expenditures PREPARED BY: DSHS Research and Data Analysis Division, September 2019

# Employed Apple Health Care (AHC) clients and their AHC-covered dependents

	January 2019	April 2019
Number of Employed Clients	136	139
Number Employed 0-91 Days with Firm	7	7
Number Employed 92-365 Days with Firm	48	45
Number Employed 366+ Days with Firm	81	87
Associated Apple Health Care Clients	272	278
Family Medical/Pregnant Women	34	32
Children's Medical and SCHIP	144	143
New Adult	91	101
Persons with Disabilities	3	2
Other Coverage	0	0
Monthly Medical and MH Expenditures - All Funds	\$85,208	\$88,109
General Fund-Federal	\$62,335	\$65,954
General Fund-State and Other Sources	\$22,873	\$22,155

# Non-client individuals with dependents with Apple Health Care coverage

	January 2019	April 2019
Number of Employed Non-Clients	57	56
Number Employed 0-91 Days with Firm	0	1
Number Employed 92-365 Days with Firm	6	3
Number Employed 366+ Days with Firm	51	52
Associated Apple Health Care Clients	95	93
Family Medical/Pregnant Women	0	0
Children's Medical and SCHIP	93	91
New Adult	1	1
Persons with Disabilities	0	0
Other Coverage	1	1
Monthly Medical and MH Expenditures - All Funds	\$17,739	\$17,350
General Fund-Federal	\$9,115	\$8,812
General Fund-State and Other Sources	\$8,624	\$8,538

# **TOTAL**

	January 2019	April 2019
Number of Employed Clients/Non-Clients	193	195
Number Employed 0-91 Days with Firm	7	8
Number Employed 92-365 Days with Firm	54	48
Number Employed 366+ Days with Firm	132	139
Associated Apple Health Care Clients	367	371
Family Medical/Pregnant Women	34	32
Children's Medical and SCHIP	237	234
New Adult	92	102
Persons with Disabilities	3	2
Other Coverage	1	1
Monthly Medical and MH Expenditures - All Funds	\$102,947	\$105,459
General Fund-Federal	\$71,451	\$74,766
General Fund-State and Other Sources	\$31,496	\$30,693

#### 136. CRUNCH PAK

### Clients and non-clients with dependents with Apple Health Care coverage, by type of coverage

Associated Apple Health Care clients and estimated medical and mental health expenditures PREPARED BY: DSHS Research and Data Analysis Division, September 2019

# Employed Apple Health Care (AHC) clients and their AHC-covered dependents

	January 2019	April 2019
Number of Employed Clients	73	66
Number Employed 0-91 Days with Firm	1	2
Number Employed 92-365 Days with Firm	11	8
Number Employed 366+ Days with Firm	61	56
Associated Apple Health Care Clients	158	150
Family Medical/Pregnant Women	15	12
Children's Medical and SCHIP	84	84
New Adult	59	54
Persons with Disabilities	0	0
Other Coverage	0	0
Monthly Medical and MH Expenditures - All Funds	\$48,842	\$45,222
General Fund-Federal	\$37,214	\$34,320
General Fund-State and Other Sources	\$11,628	\$10,902

# Non-client individuals with dependents with Apple Health Care coverage

	January 2019	April 2019
Number of Employed Non-Clients	125	119
Number Employed 0-91 Days with Firm	0	0
Number Employed 92-365 Days with Firm	3	1
Number Employed 366+ Days with Firm	122	118
Associated Apple Health Care Clients	193	179
Family Medical/Pregnant Women	2	2
Children's Medical and SCHIP	187	174
New Adult	3	2
Persons with Disabilities	0	0
Other Coverage	1	1
Monthly Medical and MH Expenditures - All Funds	\$36,225	\$33,499
General Fund-Federal	\$18,750	\$17,045
General Fund-State and Other Sources	\$17,474	\$16,454

# **TOTAL**

	January 2019	April 2019
Number of Employed Clients/Non-Clients	198	185
Number Employed 0-91 Days with Firm	1	2
Number Employed 92-365 Days with Firm	14	9
Number Employed 366+ Days with Firm	183	174
Associated Apple Health Care Clients	351	329
Family Medical/Pregnant Women	17	14
Children's Medical and SCHIP	271	258
New Adult	62	56
Persons with Disabilities	0	0
Other Coverage	1	1
Monthly Medical and MH Expenditures - All Funds	\$85,067	\$78,721
General Fund-Federal	\$55,964	\$51,365
General Fund-State and Other Sources	\$29,103	\$27,357

#### 137. MICHAELS STORES

### Clients and non-clients with dependents with Apple Health Care coverage, by type of coverage

Associated Apple Health Care clients and estimated medical and mental health expenditures PREPARED BY: DSHS Research and Data Analysis Division, September 2019

# Employed Apple Health Care (AHC) clients and their AHC-covered dependents

	January 2019	April 2019
Number of Employed Clients	144	140
Number Employed 0-91 Days with Firm	11	3
Number Employed 92-365 Days with Firm	29	34
Number Employed 366+ Days with Firm	104	103
Associated Apple Health Care Clients	228	223
Family Medical/Pregnant Women	29	21
Children's Medical and SCHIP	89	82
New Adult	103	116
Persons with Disabilities	6	4
Other Coverage	1	0
Monthly Medical and MH Expenditures - All Funds	\$81,635	\$80,679
General Fund-Federal	\$63,158	\$65,491
General Fund-State and Other Sources	\$18,477	\$15,187

# Non-client individuals with dependents with Apple Health Care coverage

	January 2019	April 2019
Number of Employed Non-Clients	49	49
Number Employed 0-91 Days with Firm	0	1
Number Employed 92-365 Days with Firm	4	2
Number Employed 366+ Days with Firm	45	46
Associated Apple Health Care Clients	65	67
Family Medical/Pregnant Women	1	1
Children's Medical and SCHIP	63	65
New Adult	1	0
Persons with Disabilities	0	0
Other Coverage	0	1
Monthly Medical and MH Expenditures - All Funds	\$12,368	\$12,628
General Fund-Federal	\$6,609	\$6,405
General Fund-State and Other Sources	\$5,759	\$6,223

# **TOTAL**

	January 2019	April 2019
Number of Employed Clients/Non-Clients	193	189
Number Employed 0-91 Days with Firm	11	4
Number Employed 92-365 Days with Firm	33	36
Number Employed 366+ Days with Firm	149	149
Associated Apple Health Care Clients	293	290
Family Medical/Pregnant Women	30	22
Children's Medical and SCHIP	152	147
New Adult	104	116
Persons with Disabilities	6	4
Other Coverage	1	1
Monthly Medical and MH Expenditures - All Funds	\$94,003	\$93,307
General Fund-Federal	\$69,768	\$71,897
General Fund-State and Other Sources	\$24,235	\$21,410

#### 138. PAPA JOHNS

### Clients and non-clients with dependents with Apple Health Care coverage, by type of coverage

Associated Apple Health Care clients and estimated medical and mental health expenditures PREPARED BY: DSHS Research and Data Analysis Division, September 2019

# Employed Apple Health Care (AHC) clients and their AHC-covered dependents

	January 2019	April 2019
Number of Employed Clients	156	153
Number Employed 0-91 Days with Firm	9	9
Number Employed 92-365 Days with Firm	37	35
Number Employed 366+ Days with Firm	110	109
Associated Apple Health Care Clients	232	214
Family Medical/Pregnant Women	22	26
Children's Medical and SCHIP	85	68
New Adult	108	104
Persons with Disabilities	17	16
Other Coverage	0	0
Monthly Medical and MH Expenditures - All Funds	\$89,364	\$84,587
General Fund-Federal	\$68,099	\$64,844
General Fund-State and Other Sources	\$21,265	\$19,743

# Non-client individuals with dependents with Apple Health Care coverage

	January 2019	April 2019
Number of Employed Non-Clients	35	37
Number Employed 0-91 Days with Firm	1	0
Number Employed 92-365 Days with Firm	2	4
Number Employed 366+ Days with Firm	32	33
Associated Apple Health Care Clients	67	73
Family Medical/Pregnant Women	2	2
Children's Medical and SCHIP	64	70
New Adult	1	1
Persons with Disabilities	0	0
Other Coverage	0	0
Monthly Medical and MH Expenditures - All Funds	\$12,921	\$14,038
General Fund-Federal	\$7,120	\$7,627
General Fund-State and Other Sources	\$5,800	\$6,411

# **TOTAL**

	January 2019	April 2019
Number of Employed Clients/Non-Clients	191	190
Number Employed 0-91 Days with Firm	10	9
Number Employed 92-365 Days with Firm	39	39
Number Employed 366+ Days with Firm	142	142
Associated Apple Health Care Clients	299	287
Family Medical/Pregnant Women	24	28
Children's Medical and SCHIP	149	138
New Adult	109	105
Persons with Disabilities	17	16
Other Coverage	0	0
Monthly Medical and MH Expenditures - All Funds	\$102,285	\$98,625
General Fund-Federal	\$75,220	\$72,471
General Fund-State and Other Sources	\$27,065	\$26,155

#### 139. SERVICEMASTER

### Clients and non-clients with dependents with Apple Health Care coverage, by type of coverage

Associated Apple Health Care clients and estimated medical and mental health expenditures PREPARED BY: DSHS Research and Data Analysis Division, September 2019

# Employed Apple Health Care (AHC) clients and their AHC-covered dependents

	January 2019	April 2019
Number of Employed Clients	107	108
Number Employed 0-91 Days with Firm	4	6
Number Employed 92-365 Days with Firm	26	18
Number Employed 366+ Days with Firm	77	84
Associated Apple Health Care Clients	249	242
Family Medical/Pregnant Women	30	31
Children's Medical and SCHIP	140	137
New Adult	77	72
Persons with Disabilities	2	2
Other Coverage	0	0
Monthly Medical and MH Expenditures - All Funds	\$75,209	\$72,813
General Fund-Federal	\$54,300	\$51,961
General Fund-State and Other Sources	\$20,908	\$20,852

# Non-client individuals with dependents with Apple Health Care coverage

	January 2019	April 2019
Number of Employed Non-Clients	81	81
Number Employed 0-91 Days with Firm	0	2
Number Employed 92-365 Days with Firm	12	12
Number Employed 366+ Days with Firm	69	67
Associated Apple Health Care Clients	127	130
Family Medical/Pregnant Women	1	0
Children's Medical and SCHIP	124	128
New Adult	1	1
Persons with Disabilities	1	1
Other Coverage	0	0
Monthly Medical and MH Expenditures - All Funds	\$24,139	\$24,474
General Fund-Federal	\$12,607	\$12,618
General Fund-State and Other Sources	\$11,532	\$11,856

# **TOTAL**

	January 2019	April 2019
Number of Employed Clients/Non-Clients	188	189
Number Employed 0-91 Days with Firm	4	8
Number Employed 92-365 Days with Firm	38	30
Number Employed 366+ Days with Firm	146	151
Associated Apple Health Care Clients	376	372
Family Medical/Pregnant Women	31	31
Children's Medical and SCHIP	264	265
New Adult	78	73
Persons with Disabilities	3	3
Other Coverage	0	0
Monthly Medical and MH Expenditures - All Funds	\$99,348	\$97,287
General Fund-Federal	\$66,907	\$64,579
General Fund-State and Other Sources	\$32,441	\$32,708

#### 140. DAVENPORT HOTEL

### Clients and non-clients with dependents with Apple Health Care coverage, by type of coverage

Associated Apple Health Care clients and estimated medical and mental health expenditures PREPARED BY: DSHS Research and Data Analysis Division, September 2019

## Employed Apple Health Care (AHC) clients and their AHC-covered dependents

	January 2019	April 2019
Number of Employed Clients	118	117
Number Employed 0-91 Days with Firm	4	10
Number Employed 92-365 Days with Firm	33	27
Number Employed 366+ Days with Firm	81	80
Associated Apple Health Care Clients	286	277
Family Medical/Pregnant Women	46	45
Children's Medical and SCHIP	138	132
New Adult	96	94
Persons with Disabilities	6	6
Other Coverage	0	0
Monthly Medical and MH Expenditures - All Funds	\$94,234	\$91,778
General Fund-Federal	\$67,933	\$66,271
General Fund-State and Other Sources	\$26,302	\$25,507

# Non-client individuals with dependents with Apple Health Care coverage

	January 2019	April 2019
Number of Employed Non-Clients	68	73
Number Employed 0-91 Days with Firm	0	0
Number Employed 92-365 Days with Firm	5	6
Number Employed 366+ Days with Firm	63	67
Associated Apple Health Care Clients	113	122
Family Medical/Pregnant Women	2	3
Children's Medical and SCHIP	107	115
New Adult	4	4
Persons with Disabilities	0	0
Other Coverage	0	0
Monthly Medical and MH Expenditures - All Funds	\$22,160	\$24,069
General Fund-Federal	\$12,364	\$13,345
General Fund-State and Other Sources	\$9,796	\$10,724

## **TOTAL**

	January 2019	April 2019
Number of Employed Clients/Non-Clients	186	190
Number Employed 0-91 Days with Firm	4	10
Number Employed 92-365 Days with Firm	38	33
Number Employed 366+ Days with Firm	144	147
Associated Apple Health Care Clients	399	399
Family Medical/Pregnant Women	48	48
Children's Medical and SCHIP	245	247
New Adult	100	98
Persons with Disabilities	6	6
Other Coverage	0	0
Monthly Medical and MH Expenditures - All Funds	\$116,394	\$115,848
General Fund-Federal	\$80,297	\$79,616
General Fund-State and Other Sources	\$36,097	\$36,232

#### 141. AMBITIONS INC

### Clients and non-clients with dependents with Apple Health Care coverage, by type of coverage

Associated Apple Health Care clients and estimated medical and mental health expenditures PREPARED BY: DSHS Research and Data Analysis Division, September 2019

## Employed Apple Health Care (AHC) clients and their AHC-covered dependents

	January 2019	April 2019
Number of Employed Clients	102	102
Number Employed 0-91 Days with Firm	9	3
Number Employed 92-365 Days with Firm	20	21
Number Employed 366+ Days with Firm	73	78
Associated Apple Health Care Clients	275	257
Family Medical/Pregnant Women	28	23
Children's Medical and SCHIP	167	152
New Adult	78	80
Persons with Disabilities	2	2
Other Coverage	0	0
Monthly Medical and MH Expenditures - All Funds	\$80,299	\$76,186
General Fund-Federal	\$57,062	\$55,439
General Fund-State and Other Sources	\$23,237	\$20,747

# Non-client individuals with dependents with Apple Health Care coverage

	January 2019	April 2019
Number of Employed Non-Clients	82	84
Number Employed 0-91 Days with Firm	1	2
Number Employed 92-365 Days with Firm	3	6
Number Employed 366+ Days with Firm	78	76
Associated Apple Health Care Clients	137	143
Family Medical/Pregnant Women	1	1
Children's Medical and SCHIP	133	140
New Adult	3	2
Persons with Disabilities	0	0
Other Coverage	0	0
Monthly Medical and MH Expenditures - All Funds	\$25,932	\$26,685
General Fund-Federal	\$14,268	\$14,127
General Fund-State and Other Sources	\$11,664	\$12,558

## **TOTAL**

	January 2019	April 2019
Number of Employed Clients/Non-Clients	184	186
Number Employed 0-91 Days with Firm	10	5
Number Employed 92-365 Days with Firm	23	27
Number Employed 366+ Days with Firm	151	154
Associated Apple Health Care Clients	412	400
Family Medical/Pregnant Women	29	24
Children's Medical and SCHIP	300	292
New Adult	81	82
Persons with Disabilities	2	2
Other Coverage	0	0
Monthly Medical and MH Expenditures - All Funds	\$106,231	\$102,871
General Fund-Federal	\$71,330	\$69,567
General Fund-State and Other Sources	\$34,901	\$33,305

#### 142. EDUCATIONAL SERVICES

### Clients and non-clients with dependents with Apple Health Care coverage, by type of coverage

Associated Apple Health Care clients and estimated medical and mental health expenditures PREPARED BY: DSHS Research and Data Analysis Division, September 2019

### Employed Apple Health Care (AHC) clients and their AHC-covered dependents

	January 2019	April 2019
Number of Employed Clients	117	110
Number Employed 0-91 Days with Firm	5	4
Number Employed 92-365 Days with Firm	31	25
Number Employed 366+ Days with Firm	81	81
Associated Apple Health Care Clients	242	220
Family Medical/Pregnant Women	35	32
Children's Medical and SCHIP	130	117
New Adult	76	70
Persons with Disabilities	1	1
Other Coverage	0	0
Monthly Medical and MH Expenditures - All Funds	\$74,909	\$68,457
General Fund-Federal	\$53,934	\$49,406
General Fund-State and Other Sources	\$20,976	\$19,050

# Non-client individuals with dependents with Apple Health Care coverage

	January 2019	April 2019
Number of Employed Non-Clients	68	67
Number Employed 0-91 Days with Firm	0	1
Number Employed 92-365 Days with Firm	3	2
Number Employed 366+ Days with Firm	65	64
Associated Apple Health Care Clients	106	113
Family Medical/Pregnant Women	1	0
Children's Medical and SCHIP	104	112
New Adult	1	1
Persons with Disabilities	0	0
Other Coverage	0	0
Monthly Medical and MH Expenditures - All Funds	\$19,661	\$20,663
General Fund-Federal	\$10,855	\$11,382
General Fund-State and Other Sources	\$8,806	\$9,281

## **TOTAL**

	January 2019	April 2019
Number of Employed Clients/Non-Clients	185	177
Number Employed 0-91 Days with Firm	5	5
Number Employed 92-365 Days with Firm	34	27
Number Employed 366+ Days with Firm	146	145
Associated Apple Health Care Clients	348	333
Family Medical/Pregnant Women	36	32
Children's Medical and SCHIP	234	229
New Adult	77	71
Persons with Disabilities	1	1
Other Coverage	0	0
Monthly Medical and MH Expenditures - All Funds	\$94,570	\$89,120
General Fund-Federal	\$64,789	\$60,789
General Fund-State and Other Sources	\$29,781	\$28,331

#### 142. LOGIC STAFFING

### Clients and non-clients with dependents with Apple Health Care coverage, by type of coverage

Associated Apple Health Care clients and estimated medical and mental health expenditures PREPARED BY: DSHS Research and Data Analysis Division, September 2019

## Employed Apple Health Care (AHC) clients and their AHC-covered dependents

	January 2019	April 2019
Number of Employed Clients	145	121
Number Employed 0-91 Days with Firm	34	20
Number Employed 92-365 Days with Firm	73	64
Number Employed 366+ Days with Firm	38	37
Associated Apple Health Care Clients	293	238
Family Medical/Pregnant Women	51	46
Children's Medical and SCHIP	146	114
New Adult	93	77
Persons with Disabilities	3	1
Other Coverage	0	0
Monthly Medical and MH Expenditures - All Funds	\$94,554	\$77,382
General Fund-Federal	\$67,442	\$55,330
General Fund-State and Other Sources	\$27,112	\$22,052

# Non-client individuals with dependents with Apple Health Care coverage

	January 2019	April 2019
Number of Employed Non-Clients	48	48
Number Employed 0-91 Days with Firm	2	3
Number Employed 92-365 Days with Firm	15	12
Number Employed 366+ Days with Firm	31	33
Associated Apple Health Care Clients	78	74
Family Medical/Pregnant Women	1	2
Children's Medical and SCHIP	74	71
New Adult	3	1
Persons with Disabilities	0	0
Other Coverage	0	0
Monthly Medical and MH Expenditures - All Funds	\$15,190	\$14,172
General Fund-Federal	\$8,206	\$7,315
General Fund-State and Other Sources	\$6,985	\$6,857

## **TOTAL**

	January 2019	April 2019
Number of Employed Clients/Non-Clients	193	169
Number Employed 0-91 Days with Firm	36	23
Number Employed 92-365 Days with Firm	88	76
Number Employed 366+ Days with Firm	69	70
Associated Apple Health Care Clients	371	312
Family Medical/Pregnant Women	52	48
Children's Medical and SCHIP	220	185
New Adult	96	78
Persons with Disabilities	3	1
Other Coverage	0	0
Monthly Medical and MH Expenditures - All Funds	\$109,744	\$91,554
General Fund-Federal	\$75,648	\$62,645
General Fund-State and Other Sources	\$34,096	\$28,909

#### 144. MOD PIZZA

### Clients and non-clients with dependents with Apple Health Care coverage, by type of coverage

Associated Apple Health Care clients and estimated medical and mental health expenditures PREPARED BY: DSHS Research and Data Analysis Division, September 2019

## Employed Apple Health Care (AHC) clients and their AHC-covered dependents

	January 2019	April 2019
Number of Employed Clients	159	165
Number Employed 0-91 Days with Firm	9	13
Number Employed 92-365 Days with Firm	60	59
Number Employed 366+ Days with Firm	90	93
Associated Apple Health Care Clients	223	227
Family Medical/Pregnant Women	22	24
Children's Medical and SCHIP	66	67
New Adult	88	86
Persons with Disabilities	47	50
Other Coverage	0	0
Monthly Medical and MH Expenditures - All Funds	\$103,278	\$105,724
General Fund-Federal	\$70,720	\$71,452
General Fund-State and Other Sources	\$32,558	\$34,271

# Non-client individuals with dependents with Apple Health Care coverage

	January 2019	April 2019
Number of Employed Non-Clients	17	20
Number Employed 0-91 Days with Firm	0	0
Number Employed 92-365 Days with Firm	1	2
Number Employed 366+ Days with Firm	16	18
Associated Apple Health Care Clients	20	22
Family Medical/Pregnant Women	0	0
Children's Medical and SCHIP	20	22
New Adult	0	0
Persons with Disabilities	0	0
Other Coverage	0	0
Monthly Medical and MH Expenditures - All Funds	\$3,588	\$3,973
General Fund-Federal	\$2,002	\$2,143
General Fund-State and Other Sources	\$1,585	\$1,830

## **TOTAL**

	January 2019	April 2019
Number of Employed Clients/Non-Clients	176	185
Number Employed 0-91 Days with Firm	9	13
Number Employed 92-365 Days with Firm	61	61
Number Employed 366+ Days with Firm	106	111
Associated Apple Health Care Clients	243	249
Family Medical/Pregnant Women	22	24
Children's Medical and SCHIP	86	89
New Adult	88	86
Persons with Disabilities	47	50
Other Coverage	0	0
Monthly Medical and MH Expenditures - All Funds	\$106,865	\$109,696
General Fund-Federal	\$72,722	\$73,595
General Fund-State and Other Sources	\$34,143	\$36,101

#### **145. SHOPKO**

### Clients and non-clients with dependents with Apple Health Care coverage, by type of coverage

Associated Apple Health Care clients and estimated medical and mental health expenditures PREPARED BY: DSHS Research and Data Analysis Division, September 2019

## Employed Apple Health Care (AHC) clients and their AHC-covered dependents

	January 2019	April 2019
Number of Employed Clients	142	131
Number Employed 0-91 Days with Firm	14	0
Number Employed 92-365 Days with Firm	27	33
Number Employed 366+ Days with Firm	101	98
Associated Apple Health Care Clients	229	208
Family Medical/Pregnant Women	24	18
Children's Medical and SCHIP	105	96
New Adult	97	91
Persons with Disabilities	3	3
Other Coverage	0	0
Monthly Medical and MH Expenditures - All Funds	\$76,229	\$69,156
General Fund-Federal	\$59,173	\$54,310
General Fund-State and Other Sources	\$17,056	\$14,847

# Non-client individuals with dependents with Apple Health Care coverage

	January 2019	April 2019
Number of Employed Non-Clients	42	43
Number Employed 0-91 Days with Firm	0	1
Number Employed 92-365 Days with Firm	1	2
Number Employed 366+ Days with Firm	41	40
Associated Apple Health Care Clients	62	61
Family Medical/Pregnant Women	1	0
Children's Medical and SCHIP	61	61
New Adult	0	0
Persons with Disabilities	0	0
Other Coverage	0	0
Monthly Medical and MH Expenditures - All Funds	\$11,466	\$11,031
General Fund-Federal	\$6,176	\$5,906
General Fund-State and Other Sources	\$5,290	\$5,124

## **TOTAL**

	January 2019	April 2019
Number of Employed Clients/Non-Clients	184	174
Number Employed 0-91 Days with Firm	14	1
Number Employed 92-365 Days with Firm	28	35
Number Employed 366+ Days with Firm	142	138
Associated Apple Health Care Clients	291	269
Family Medical/Pregnant Women	25	18
Children's Medical and SCHIP	166	157
New Adult	97	91
Persons with Disabilities	3	3
Other Coverage	0	0
Monthly Medical and MH Expenditures - All Funds	\$87,694	\$80,187
General Fund-Federal	\$65,349	\$60,216
General Fund-State and Other Sources	\$22,346	\$19,971

#### 146. DOOR DASH

### Clients and non-clients with dependents with Apple Health Care coverage, by type of coverage

Associated Apple Health Care clients and estimated medical and mental health expenditures PREPARED BY: DSHS Research and Data Analysis Division, September 2019

## Employed Apple Health Care (AHC) clients and their AHC-covered dependents

	January 2019	April 2019
Number of Employed Clients	115	198
Number Employed 0-91 Days with Firm	39	45
Number Employed 92-365 Days with Firm	59	117
Number Employed 366+ Days with Firm	17	36
Associated Apple Health Care Clients	211	357
Family Medical/Pregnant Women	35	57
Children's Medical and SCHIP	90	156
New Adult	83	141
Persons with Disabilities	3	3
Other Coverage	0	0
Monthly Medical and MH Expenditures - All Funds	\$72,520	\$120,750
General Fund-Federal	\$54,257	\$90,891
General Fund-State and Other Sources	\$18,263	\$29,859

# Non-client individuals with dependents with Apple Health Care coverage

	January 2019	April 2019
Number of Employed Non-Clients	15	25
Number Employed 0-91 Days with Firm	1	7
Number Employed 92-365 Days with Firm	8	10
Number Employed 366+ Days with Firm	6	8
Associated Apple Health Care Clients	16	26
Family Medical/Pregnant Women	0	0
Children's Medical and SCHIP	14	23
New Adult	2	1
Persons with Disabilities	0	1
Other Coverage	0	1
Monthly Medical and MH Expenditures - All Funds	\$3,449	\$5,878
General Fund-Federal	\$2,210	\$3,090
General Fund-State and Other Sources	\$1,239	\$2,787

## **TOTAL**

	January 2019	April 2019
Number of Employed Clients/Non-Clients	130	223
Number Employed 0-91 Days with Firm	40	52
Number Employed 92-365 Days with Firm	67	127
Number Employed 366+ Days with Firm	23	44
Associated Apple Health Care Clients	227	383
Family Medical/Pregnant Women	35	57
Children's Medical and SCHIP	104	179
New Adult	85	142
Persons with Disabilities	3	4
Other Coverage	0	1
Monthly Medical and MH Expenditures - All Funds	\$75,969	\$126,627
General Fund-Federal	\$56,467	\$93,981
General Fund-State and Other Sources	\$19,502	\$32,646

#### 147. PRESTIGE CARE

### Clients and non-clients with dependents with Apple Health Care coverage, by type of coverage

Associated Apple Health Care clients and estimated medical and mental health expenditures PREPARED BY: DSHS Research and Data Analysis Division, September 2019

## Employed Apple Health Care (AHC) clients and their AHC-covered dependents

	January 2019	April 2019
Number of Employed Clients	112	106
Number Employed 0-91 Days with Firm	7	5
Number Employed 92-365 Days with Firm	24	23
Number Employed 366+ Days with Firm	81	78
Associated Apple Health Care Clients	251	254
Family Medical/Pregnant Women	20	24
Children's Medical and SCHIP	143	145
New Adult	85	82
Persons with Disabilities	3	3
Other Coverage	0	0
Monthly Medical and MH Expenditures - All Funds	\$75,904	\$76,730
General Fund-Federal	\$56,382	\$56,145
General Fund-State and Other Sources	\$19,521	\$20,585

# Non-client individuals with dependents with Apple Health Care coverage

	January 2019	April 2019
Number of Employed Non-Clients	65	65
Number Employed 0-91 Days with Firm	0	2
Number Employed 92-365 Days with Firm	5	3
Number Employed 366+ Days with Firm	60	60
Associated Apple Health Care Clients	124	125
Family Medical/Pregnant Women	0	0
Children's Medical and SCHIP	122	123
New Adult	2	1
Persons with Disabilities	0	0
Other Coverage	0	1
Monthly Medical and MH Expenditures - All Funds	\$22,953	\$23,019
General Fund-Federal	\$12,209	\$12,007
General Fund-State and Other Sources	\$10,744	\$11,012

## **TOTAL**

	January 2019	April 2019
Number of Employed Clients/Non-Clients	177	171
Number Employed 0-91 Days with Firm	7	7
Number Employed 92-365 Days with Firm	29	26
Number Employed 366+ Days with Firm	141	138
Associated Apple Health Care Clients	375	379
Family Medical/Pregnant Women	20	24
Children's Medical and SCHIP	265	268
New Adult	87	83
Persons with Disabilities	3	3
Other Coverage	0	1
Monthly Medical and MH Expenditures - All Funds	\$98,857	\$99,750
General Fund-Federal	\$68,592	\$68,152
General Fund-State and Other Sources	\$30,266	\$31,598

#### 148. AMICABLE HEALTHCARE

# Clients and non-clients with dependents with Apple Health Care coverage, by type of coverage

Associated Apple Health Care clients and estimated medical and mental health expenditures PREPARED BY: DSHS Research and Data Analysis Division, September 2019

## Employed Apple Health Care (AHC) clients and their AHC-covered dependents

	January 2019	April 2019
Number of Employed Clients	141	145
Number Employed 0-91 Days with Firm	7	10
Number Employed 92-365 Days with Firm	35	38
Number Employed 366+ Days with Firm	99	97
Associated Apple Health Care Clients	430	420
Family Medical/Pregnant Women	39	45
Children's Medical and SCHIP	300	291
New Adult	88	81
Persons with Disabilities	3	3
Other Coverage	0	0
Monthly Medical and MH Expenditures - All Funds	\$115,052	\$112,965
General Fund-Federal	\$76,607	\$74,046
General Fund-State and Other Sources	\$38,445	\$38,919

# Non-client individuals with dependents with Apple Health Care coverage

	January 2019	April 2019
Number of Employed Non-Clients	29	32
Number Employed 0-91 Days with Firm	0	2
Number Employed 92-365 Days with Firm	0	1
Number Employed 366+ Days with Firm	29	29
Associated Apple Health Care Clients	52	67
Family Medical/Pregnant Women	0	0
Children's Medical and SCHIP	48	65
New Adult	2	2
Persons with Disabilities	1	0
Other Coverage	1	0
Monthly Medical and MH Expenditures - All Funds	\$10,878	\$12,732
General Fund-Federal	\$5,958	\$7,008
General Fund-State and Other Sources	\$4,920	\$5,724

## **TOTAL**

	January 2019	April 2019
Number of Employed Clients/Non-Clients	170	177
Number Employed 0-91 Days with Firm	7	12
Number Employed 92-365 Days with Firm	35	39
Number Employed 366+ Days with Firm	128	126
Associated Apple Health Care Clients	482	487
Family Medical/Pregnant Women	39	45
Children's Medical and SCHIP	348	356
New Adult	90	83
Persons with Disabilities	4	3
Other Coverage	1	0
Monthly Medical and MH Expenditures - All Funds	\$125,930	\$125,697
General Fund-Federal	\$82,565	\$81,054
General Fund-State and Other Sources	\$43,365	\$44,643

#### 149. RANDSTAD HOLDING

### Clients and non-clients with dependents with Apple Health Care coverage, by type of coverage

Associated Apple Health Care clients and estimated medical and mental health expenditures PREPARED BY: DSHS Research and Data Analysis Division, September 2019

### Employed Apple Health Care (AHC) clients and their AHC-covered dependents

	January 2019	April 2019
Number of Employed Clients	119	111
Number Employed 0-91 Days with Firm	16	8
Number Employed 92-365 Days with Firm	40	37
Number Employed 366+ Days with Firm	63	66
Associated Apple Health Care Clients	205	181
Family Medical/Pregnant Women	32	27
Children's Medical and SCHIP	81	70
New Adult	91	84
Persons with Disabilities	1	0
Other Coverage	0	0
Monthly Medical and MH Expenditures - All Funds	\$71,341	\$63,008
General Fund-Federal	\$55,428	\$49,744
General Fund-State and Other Sources	\$15,913	\$13,264

# Non-client individuals with dependents with Apple Health Care coverage

	January 2019	April 2019
Number of Employed Non-Clients	54	58
Number Employed 0-91 Days with Firm	5	3
Number Employed 92-365 Days with Firm	10	12
Number Employed 366+ Days with Firm	39	43
Associated Apple Health Care Clients	83	97
Family Medical/Pregnant Women	2	1
Children's Medical and SCHIP	78	92
New Adult	2	3
Persons with Disabilities	0	0
Other Coverage	1	1
Monthly Medical and MH Expenditures - All Funds	\$16,327	\$18,889
General Fund-Federal	\$8,865	\$10,363
General Fund-State and Other Sources	\$7,462	\$8,526

## **TOTAL**

	January 2019	April 2019
Number of Employed Clients/Non-Clients	173	169
Number Employed 0-91 Days with Firm	21	11
Number Employed 92-365 Days with Firm	50	49
Number Employed 366+ Days with Firm	102	109
Associated Apple Health Care Clients	288	278
Family Medical/Pregnant Women	34	28
Children's Medical and SCHIP	159	162
New Adult	93	87
Persons with Disabilities	1	0
Other Coverage	1	1
Monthly Medical and MH Expenditures - All Funds	\$87,668	\$81,897
General Fund-Federal	\$64,293	\$60,107
General Fund-State and Other Sources	\$23,375	\$21,790

#### 150. STAFF MARK

### Clients and non-clients with dependents with Apple Health Care coverage, by type of coverage

Associated Apple Health Care clients and estimated medical and mental health expenditures PREPARED BY: DSHS Research and Data Analysis Division, September 2019

## Employed Apple Health Care (AHC) clients and their AHC-covered dependents

	January 2019	April 2019
Number of Employed Clients	130	133
Number Employed 0-91 Days with Firm	22	15
Number Employed 92-365 Days with Firm	58	65
Number Employed 366+ Days with Firm	50	53
Associated Apple Health Care Clients	219	229
Family Medical/Pregnant Women	35	32
Children's Medical and SCHIP	84	90
New Adult	99	106
Persons with Disabilities	1	1
Other Coverage	0	0
Monthly Medical and MH Expenditures - All Funds	\$76,875	\$79,774
General Fund-Federal	\$59,903	\$62,871
General Fund-State and Other Sources	\$16,971	\$16,903

# Non-client individuals with dependents with Apple Health Care coverage

	January 2019	April 2019
Number of Employed Non-Clients	40	38
Number Employed 0-91 Days with Firm	4	1
Number Employed 92-365 Days with Firm	8	8
Number Employed 366+ Days with Firm	28	29
Associated Apple Health Care Clients	72	64
Family Medical/Pregnant Women	5	5
Children's Medical and SCHIP	64	58
New Adult	3	1
Persons with Disabilities	0	0
Other Coverage	0	0
Monthly Medical and MH Expenditures - All Funds	\$15,234	\$13,324
General Fund-Federal	\$8,232	\$6,931
General Fund-State and Other Sources	\$7,002	\$6,393

## **TOTAL**

	January 2019	April 2019
Number of Employed Clients/Non-Clients	170	171
Number Employed 0-91 Days with Firm	26	16
Number Employed 92-365 Days with Firm	66	73
Number Employed 366+ Days with Firm	78	82
Associated Apple Health Care Clients	291	293
Family Medical/Pregnant Women	40	37
Children's Medical and SCHIP	148	148
New Adult	102	107
Persons with Disabilities	1	1
Other Coverage	0	0
Monthly Medical and MH Expenditures - All Funds	\$92,109	\$93,098
General Fund-Federal	\$68,136	\$69,802
General Fund-State and Other Sources	\$23,973	\$23,296

## 151. BP PLC

### Clients and non-clients with dependents with Apple Health Care coverage, by type of coverage

Associated Apple Health Care clients and estimated medical and mental health expenditures PREPARED BY: DSHS Research and Data Analysis Division, September 2019

## Employed Apple Health Care (AHC) clients and their AHC-covered dependents

	January 2019	April 2019
Number of Employed Clients	129	125
Number Employed 0-91 Days with Firm	19	18
Number Employed 92-365 Days with Firm	53	46
Number Employed 366+ Days with Firm	57	61
Associated Apple Health Care Clients	262	246
Family Medical/Pregnant Women	30	33
Children's Medical and SCHIP	131	119
New Adult	100	93
Persons with Disabilities	1	1
Other Coverage	0	0
Monthly Medical and MH Expenditures - All Funds	\$83,665	\$79,667
General Fund-Federal	\$63,515	\$59,998
General Fund-State and Other Sources	\$20,150	\$19,668

# Non-client individuals with dependents with Apple Health Care coverage

	January 2019	April 2019
Number of Employed Non-Clients	43	43
Number Employed 0-91 Days with Firm	1	1
Number Employed 92-365 Days with Firm	4	4
Number Employed 366+ Days with Firm	38	38
Associated Apple Health Care Clients	56	61
Family Medical/Pregnant Women	1	2
Children's Medical and SCHIP	53	57
New Adult	2	2
Persons with Disabilities	0	0
Other Coverage	0	0
Monthly Medical and MH Expenditures - All Funds	\$11,045	\$12,240
General Fund-Federal	\$6,008	\$6,580
General Fund-State and Other Sources	\$5,037	\$5,660

## **TOTAL**

	January 2019	April 2019
Number of Employed Clients/Non-Clients	172	168
Number Employed 0-91 Days with Firm	20	19
Number Employed 92-365 Days with Firm	57	50
Number Employed 366+ Days with Firm	95	99
Associated Apple Health Care Clients	318	307
Family Medical/Pregnant Women	31	35
Children's Medical and SCHIP	184	176
New Adult	102	95
Persons with Disabilities	1	1
Other Coverage	0	0
Monthly Medical and MH Expenditures - All Funds	\$94,709	\$91,907
General Fund-Federal	\$69,523	\$66,578
General Fund-State and Other Sources	\$25,186	\$25,329

#### 151. STATE FARM INSURANCE

### Clients and non-clients with dependents with Apple Health Care coverage, by type of coverage

Associated Apple Health Care clients and estimated medical and mental health expenditures PREPARED BY: DSHS Research and Data Analysis Division, September 2019

### Employed Apple Health Care (AHC) clients and their AHC-covered dependents

	January 2019	April 2019
Number of Employed Clients	73	76
Number Employed 0-91 Days with Firm	3	9
Number Employed 92-365 Days with Firm	9	10
Number Employed 366+ Days with Firm	61	57
Associated Apple Health Care Clients	211	219
Family Medical/Pregnant Women	22	29
Children's Medical and SCHIP	133	137
New Adult	53	50
Persons with Disabilities	3	3
Other Coverage	0	0
Monthly Medical and MH Expenditures - All Funds	\$60,943	\$63,488
General Fund-Federal	\$41,964	\$42,612
General Fund-State and Other Sources	\$18,980	\$20,877

# Non-client individuals with dependents with Apple Health Care coverage

	January 2019	April 2019
Number of Employed Non-Clients	98	93
Number Employed 0-91 Days with Firm	1	0
Number Employed 92-365 Days with Firm	4	3
Number Employed 366+ Days with Firm	93	90
Associated Apple Health Care Clients	175	167
Family Medical/Pregnant Women	2	2
Children's Medical and SCHIP	172	164
New Adult	1	1
Persons with Disabilities	0	0
Other Coverage	0	0
Monthly Medical and MH Expenditures - All Funds	\$32,455	\$31,047
General Fund-Federal	\$17,565	\$16,705
General Fund-State and Other Sources	\$14,890	\$14,342

## **TOTAL**

	January 2019	April 2019
Number of Employed Clients/Non-Clients	171	169
Number Employed 0-91 Days with Firm	4	9
Number Employed 92-365 Days with Firm	13	13
Number Employed 366+ Days with Firm	154	147
Associated Apple Health Care Clients	386	386
Family Medical/Pregnant Women	24	31
Children's Medical and SCHIP	305	301
New Adult	54	51
Persons with Disabilities	3	3
Other Coverage	0	0
Monthly Medical and MH Expenditures - All Funds	\$93,399	\$94,535
General Fund-Federal	\$59,529	\$59,316
General Fund-State and Other Sources	\$33,870	\$35,219

#### 153. YOKE'S FRESH MARKETS

### Clients and non-clients with dependents with Apple Health Care coverage, by type of coverage

Associated Apple Health Care clients and estimated medical and mental health expenditures PREPARED BY: DSHS Research and Data Analysis Division, September 2019

### Employed Apple Health Care (AHC) clients and their AHC-covered dependents

	January 2019	April 2019
Number of Employed Clients	130	125
Number Employed 0-91 Days with Firm	4	7
Number Employed 92-365 Days with Firm	26	26
Number Employed 366+ Days with Firm	100	92
Associated Apple Health Care Clients	279	272
Family Medical/Pregnant Women	21	22
Children's Medical and SCHIP	141	134
New Adult	101	100
Persons with Disabilities	16	16
Other Coverage	0	0
Monthly Medical and MH Expenditures - All Funds	\$94,750	\$93,470
General Fund-Federal	\$69,275	\$68,418
General Fund-State and Other Sources	\$25,475	\$25,052

# Non-client individuals with dependents with Apple Health Care coverage

	January 2019	April 2019
Number of Employed Non-Clients	43	41
Number Employed 0-91 Days with Firm	0	0
Number Employed 92-365 Days with Firm	1	1
Number Employed 366+ Days with Firm	42	40
Associated Apple Health Care Clients	71	67
Family Medical/Pregnant Women	1	0
Children's Medical and SCHIP	69	67
New Adult	1	0
Persons with Disabilities	0	0
Other Coverage	0	0
Monthly Medical and MH Expenditures - All Funds	\$13,439	\$12,195
General Fund-Federal	\$7,223	\$6,306
General Fund-State and Other Sources	\$6,216	\$5,889

## **TOTAL**

	January 2019	April 2019
Number of Employed Clients/Non-Clients	173	166
Number Employed 0-91 Days with Firm	4	7
Number Employed 92-365 Days with Firm	27	27
Number Employed 366+ Days with Firm	142	132
Associated Apple Health Care Clients	350	339
Family Medical/Pregnant Women	22	22
Children's Medical and SCHIP	210	201
New Adult	102	100
Persons with Disabilities	16	16
Other Coverage	0	0
Monthly Medical and MH Expenditures - All Funds	\$108,189	\$105,666
General Fund-Federal	\$76,498	\$74,724
General Fund-State and Other Sources	\$31,691	\$30,941

#### 154. FIRST CHOICE IN-HOME

### Clients and non-clients with dependents with Apple Health Care coverage, by type of coverage

Associated Apple Health Care clients and estimated medical and mental health expenditures PREPARED BY: DSHS Research and Data Analysis Division, September 2019

## Employed Apple Health Care (AHC) clients and their AHC-covered dependents

	January 2019	April 2019
Number of Employed Clients	125	136
Number Employed 0-91 Days with Firm	9	10
Number Employed 92-365 Days with Firm	34	50
Number Employed 366+ Days with Firm	82	76
Associated Apple Health Care Clients	218	244
Family Medical/Pregnant Women	30	47
Children's Medical and SCHIP	99	118
New Adult	82	75
Persons with Disabilities	4	3
Other Coverage	3	1
Monthly Medical and MH Expenditures - All Funds	\$72,766	\$79,824
General Fund-Federal	\$53,956	\$56,129
General Fund-State and Other Sources	\$18,810	\$23,694

# Non-client individuals with dependents with Apple Health Care coverage

	January 2019	April 2019
Number of Employed Non-Clients	38	38
Number Employed 0-91 Days with Firm	4	2
Number Employed 92-365 Days with Firm	4	5
Number Employed 366+ Days with Firm	30	31
Associated Apple Health Care Clients	51	56
Family Medical/Pregnant Women	0	0
Children's Medical and SCHIP	51	56
New Adult	0	0
Persons with Disabilities	0	0
Other Coverage	0	0
Monthly Medical and MH Expenditures - All Funds	\$9,229	\$10,145
General Fund-Federal	\$4,579	\$5,037
General Fund-State and Other Sources	\$4,650	\$5,108

## **TOTAL**

	January 2019	April 2019
Number of Employed Clients/Non-Clients	163	174
Number Employed 0-91 Days with Firm	13	12
Number Employed 92-365 Days with Firm	38	55
Number Employed 366+ Days with Firm	112	107
Associated Apple Health Care Clients	269	300
Family Medical/Pregnant Women	30	47
Children's Medical and SCHIP	150	174
New Adult	82	75
Persons with Disabilities	4	3
Other Coverage	3	1
Monthly Medical and MH Expenditures - All Funds	\$81,996	\$89,969
General Fund-Federal	\$58,536	\$61,167
General Fund-State and Other Sources	\$23,460	\$28,802

#### 155. KENNEWICK SCHOOL DISTRICT

### Clients and non-clients with dependents with Apple Health Care coverage, by type of coverage

Associated Apple Health Care clients and estimated medical and mental health expenditures PREPARED BY: DSHS Research and Data Analysis Division, September 2019

## Employed Apple Health Care (AHC) clients and their AHC-covered dependents

	January 2019	April 2019
Number of Employed Clients	110	114
Number Employed 0-91 Days with Firm	4	2
Number Employed 92-365 Days with Firm	26	30
Number Employed 366+ Days with Firm	80	82
Associated Apple Health Care Clients	241	244
Family Medical/Pregnant Women	27	25
Children's Medical and SCHIP	129	131
New Adult	84	85
Persons with Disabilities	1	3
Other Coverage	0	0
Monthly Medical and MH Expenditures - All Funds	\$74,098	\$75,431
General Fund-Federal	\$55,289	\$56,146
General Fund-State and Other Sources	\$18,809	\$19,285

# Non-client individuals with dependents with Apple Health Care coverage

	January 2019	April 2019
Number of Employed Non-Clients	53	56
Number Employed 0-91 Days with Firm	0	0
Number Employed 92-365 Days with Firm	4	2
Number Employed 366+ Days with Firm	49	54
Associated Apple Health Care Clients	94	102
Family Medical/Pregnant Women	0	1
Children's Medical and SCHIP	87	97
New Adult	4	3
Persons with Disabilities	3	1
Other Coverage	0	0
Monthly Medical and MH Expenditures - All Funds	\$20,324	\$20,282
General Fund-Federal	\$11,368	\$11,287
General Fund-State and Other Sources	\$8,956	\$8,995

## **TOTAL**

	January 2019	April 2019
Number of Employed Clients/Non-Clients	163	170
Number Employed 0-91 Days with Firm	4	2
Number Employed 92-365 Days with Firm	30	32
Number Employed 366+ Days with Firm	129	136
Associated Apple Health Care Clients	335	346
Family Medical/Pregnant Women	27	26
Children's Medical and SCHIP	216	228
New Adult	88	88
Persons with Disabilities	4	4
Other Coverage	0	0
Monthly Medical and MH Expenditures - All Funds	\$94,422	\$95,713
General Fund-Federal	\$66,657	\$67,432
General Fund-State and Other Sources	\$27,765	\$28,280

#### 156. THE FLAT TOP RANCH

## Clients and non-clients with dependents with Apple Health Care coverage, by type of coverage

Associated Apple Health Care clients and estimated medical and mental health expenditures PREPARED BY: DSHS Research and Data Analysis Division, September 2019

### Employed Apple Health Care (AHC) clients and their AHC-covered dependents

	January 2019	April 2019
Number of Employed Clients	18	18
Number Employed 0-91 Days with Firm	1	1
Number Employed 92-365 Days with Firm	4	2
Number Employed 366+ Days with Firm	13	15
Associated Apple Health Care Clients	42	36
Family Medical/Pregnant Women	4	2
Children's Medical and SCHIP	27	23
New Adult	11	11
Persons with Disabilities	0	0
Other Coverage	0	0
Monthly Medical and MH Expenditures - All Funds	\$11,729	\$10,089
General Fund-Federal	\$8,250	\$7,429
General Fund-State and Other Sources	\$3,479	\$2,659

# Non-client individuals with dependents with Apple Health Care coverage

	January 2019	April 2019
Number of Employed Non-Clients	145	151
Number Employed 0-91 Days with Firm	9	5
Number Employed 92-365 Days with Firm	27	29
Number Employed 366+ Days with Firm	109	117
Associated Apple Health Care Clients	342	351
Family Medical/Pregnant Women	5	3
Children's Medical and SCHIP	327	340
New Adult	9	7
Persons with Disabilities	1	1
Other Coverage	0	0
Monthly Medical and MH Expenditures - All Funds	\$65,731	\$66,352
General Fund-Federal	\$33,667	\$33,574
General Fund-State and Other Sources	\$32,064	\$32,778

## **TOTAL**

	January 2019	April 2019
Number of Employed Clients/Non-Clients	163	169
Number Employed 0-91 Days with Firm	10	6
Number Employed 92-365 Days with Firm	31	31
Number Employed 366+ Days with Firm	122	132
Associated Apple Health Care Clients	384	387
Family Medical/Pregnant Women	9	5
Children's Medical and SCHIP	354	363
New Adult	20	18
Persons with Disabilities	1	1
Other Coverage	0	0
Monthly Medical and MH Expenditures - All Funds	\$77,460	\$76,440
General Fund-Federal	\$41,916	\$41,004
General Fund-State and Other Sources	\$35,544	\$35,437

#### 157. BLUE BIRD INC

### Clients and non-clients with dependents with Apple Health Care coverage, by type of coverage

Associated Apple Health Care clients and estimated medical and mental health expenditures PREPARED BY: DSHS Research and Data Analysis Division, September 2019

## Employed Apple Health Care (AHC) clients and their AHC-covered dependents

	January 2019	April 2019
Number of Employed Clients	44	40
Number Employed 0-91 Days with Firm	5	1
Number Employed 92-365 Days with Firm	5	7
Number Employed 366+ Days with Firm	34	32
Associated Apple Health Care Clients	103	104
Family Medical/Pregnant Women	5	3
Children's Medical and SCHIP	58	62
New Adult	40	39
Persons with Disabilities	0	0
Other Coverage	0	0
Monthly Medical and MH Expenditures - All Funds	\$30,919	\$30,292
General Fund-Federal	\$24,076	\$23,545
General Fund-State and Other Sources	\$6,843	\$6,746

# Non-client individuals with dependents with Apple Health Care coverage

	January 2019	April 2019
Number of Employed Non-Clients	120	127
Number Employed 0-91 Days with Firm	2	4
Number Employed 92-365 Days with Firm	12	14
Number Employed 366+ Days with Firm	106	109
Associated Apple Health Care Clients	236	247
Family Medical/Pregnant Women	4	3
Children's Medical and SCHIP	227	238
New Adult	5	6
Persons with Disabilities	0	0
Other Coverage	0	0
Monthly Medical and MH Expenditures - All Funds	\$44,970	\$46,964
General Fund-Federal	\$23,732	\$24,997
General Fund-State and Other Sources	\$21,239	\$21,966

## **TOTAL**

	January 2019	April 2019
Number of Employed Clients/Non-Clients	164	167
Number Employed 0-91 Days with Firm	7	5
Number Employed 92-365 Days with Firm	17	21
Number Employed 366+ Days with Firm	140	141
Associated Apple Health Care Clients	339	351
Family Medical/Pregnant Women	9	6
Children's Medical and SCHIP	285	300
New Adult	45	45
Persons with Disabilities	0	0
Other Coverage	0	0
Monthly Medical and MH Expenditures - All Funds	\$75,889	\$77,256
General Fund-Federal	\$47,807	\$48,543
General Fund-State and Other Sources	\$28,081	\$28,713

#### 158. SKY CHEFS

### Clients and non-clients with dependents with Apple Health Care coverage, by type of coverage

Associated Apple Health Care clients and estimated medical and mental health expenditures PREPARED BY: DSHS Research and Data Analysis Division, September 2019

## Employed Apple Health Care (AHC) clients and their AHC-covered dependents

	January 2019	April 2019
Number of Employed Clients	84	86
Number Employed 0-91 Days with Firm	4	9
Number Employed 92-365 Days with Firm	29	23
Number Employed 366+ Days with Firm	51	54
Associated Apple Health Care Clients	215	192
Family Medical/Pregnant Women	33	27
Children's Medical and SCHIP	107	86
New Adult	71	75
Persons with Disabilities	3	3
Other Coverage	1	1
Monthly Medical and MH Expenditures - All Funds	\$68,989	\$64,478
General Fund-Federal	\$49,767	\$48,430
General Fund-State and Other Sources	\$19,222	\$16,048

# Non-client individuals with dependents with Apple Health Care coverage

	January 2019	April 2019
Number of Employed Non-Clients	80	77
Number Employed 0-91 Days with Firm	3	5
Number Employed 92-365 Days with Firm	22	16
Number Employed 366+ Days with Firm	55	56
Associated Apple Health Care Clients	163	160
Family Medical/Pregnant Women	5	8
Children's Medical and SCHIP	155	148
New Adult	2	3
Persons with Disabilities	1	1
Other Coverage	0	0
Monthly Medical and MH Expenditures - All Funds	\$32,006	\$32,588
General Fund-Federal	\$16,457	\$16,995
General Fund-State and Other Sources	\$15,550	\$15,593

## **TOTAL**

	January 2019	April 2019
Number of Employed Clients/Non-Clients	164	163
Number Employed 0-91 Days with Firm	7	14
Number Employed 92-365 Days with Firm	51	39
Number Employed 366+ Days with Firm	106	110
Associated Apple Health Care Clients	378	352
Family Medical/Pregnant Women	38	35
Children's Medical and SCHIP	262	234
New Adult	73	78
Persons with Disabilities	4	4
Other Coverage	1	1
Monthly Medical and MH Expenditures - All Funds	\$100,995	\$97,066
General Fund-Federal	\$66,224	\$65,426
General Fund-State and Other Sources	\$34,771	\$31,641

#### 159. BOYS & GIRLS CLUB

## Clients and non-clients with dependents with Apple Health Care coverage, by type of coverage

Associated Apple Health Care clients and estimated medical and mental health expenditures PREPARED BY: DSHS Research and Data Analysis Division, September 2019

## Employed Apple Health Care (AHC) clients and their AHC-covered dependents

	January 2019	April 2019
Number of Employed Clients	122	124
Number Employed 0-91 Days with Firm	10	10
Number Employed 92-365 Days with Firm	27	37
Number Employed 366+ Days with Firm	85	77
Associated Apple Health Care Clients	166	177
Family Medical/Pregnant Women	18	17
Children's Medical and SCHIP	59	67
New Adult	83	87
Persons with Disabilities	6	6
Other Coverage	0	0
Monthly Medical and MH Expenditures - All Funds	\$61,789	\$64,607
General Fund-Federal	\$48,891	\$51,168
General Fund-State and Other Sources	\$12,898	\$13,440

# Non-client individuals with dependents with Apple Health Care coverage

	January 2019	April 2019
Number of Employed Non-Clients	40	39
Number Employed 0-91 Days with Firm	1	0
Number Employed 92-365 Days with Firm	3	2
Number Employed 366+ Days with Firm	36	37
Associated Apple Health Care Clients	57	55
Family Medical/Pregnant Women	0	0
Children's Medical and SCHIP	57	54
New Adult	0	1
Persons with Disabilities	0	0
Other Coverage	0	0
Monthly Medical and MH Expenditures - All Funds	\$10,345	\$10,219
General Fund-Federal	\$5,433	\$5,665
General Fund-State and Other Sources	\$4,912	\$4,554

## **TOTAL**

	January 2019	April 2019
Number of Employed Clients/Non-Clients	162	163
Number Employed 0-91 Days with Firm	11	10
Number Employed 92-365 Days with Firm	30	39
Number Employed 366+ Days with Firm	121	114
Associated Apple Health Care Clients	223	232
Family Medical/Pregnant Women	18	17
Children's Medical and SCHIP	116	121
New Adult	83	88
Persons with Disabilities	6	6
Other Coverage	0	0
Monthly Medical and MH Expenditures - All Funds	\$72,134	\$74,826
General Fund-Federal	\$54,324	\$56,833
General Fund-State and Other Sources	\$17,810	\$17,993

#### 160. MONSON FRUIT COMPANY

### Clients and non-clients with dependents with Apple Health Care coverage, by type of coverage

Associated Apple Health Care clients and estimated medical and mental health expenditures PREPARED BY: DSHS Research and Data Analysis Division, September 2019

### Employed Apple Health Care (AHC) clients and their AHC-covered dependents

	January 2019	April 2019
Number of Employed Clients	42	41
Number Employed 0-91 Days with Firm	3	1
Number Employed 92-365 Days with Firm	13	11
Number Employed 366+ Days with Firm	26	29
Associated Apple Health Care Clients	74	72
Family Medical/Pregnant Women	8	8
Children's Medical and SCHIP	40	39
New Adult	25	25
Persons with Disabilities	0	0
Other Coverage	1	0
Monthly Medical and MH Expenditures - All Funds	\$22,535	\$22,025
General Fund-Federal	\$16,566	\$16,376
General Fund-State and Other Sources	\$5,969	\$5,648

# Non-client individuals with dependents with Apple Health Care coverage

	January 2019	April 2019
Number of Employed Non-Clients	119	119
Number Employed 0-91 Days with Firm	3	0
Number Employed 92-365 Days with Firm	8	11
Number Employed 366+ Days with Firm	108	108
Associated Apple Health Care Clients	217	211
Family Medical/Pregnant Women	2	0
Children's Medical and SCHIP	211	207
New Adult	4	4
Persons with Disabilities	0	0
Other Coverage	0	0
Monthly Medical and MH Expenditures - All Funds	\$40,332	\$38,808
General Fund-Federal	\$20,794	\$19,880
General Fund-State and Other Sources	\$19,538	\$18,928

## **TOTAL**

	January 2019	April 2019
Number of Employed Clients/Non-Clients	161	160
Number Employed 0-91 Days with Firm	6	1
Number Employed 92-365 Days with Firm	21	22
Number Employed 366+ Days with Firm	134	137
Associated Apple Health Care Clients	291	283
Family Medical/Pregnant Women	10	8
Children's Medical and SCHIP	251	246
New Adult	29	29
Persons with Disabilities	0	0
Other Coverage	1	0
Monthly Medical and MH Expenditures - All Funds	\$62,866	\$60,832
General Fund-Federal	\$37,360	\$36,256
General Fund-State and Other Sources	\$25,507	\$24,576

#### 160. STAFF PRO

### Clients and non-clients with dependents with Apple Health Care coverage, by type of coverage

Associated Apple Health Care clients and estimated medical and mental health expenditures PREPARED BY: DSHS Research and Data Analysis Division, September 2019

## Employed Apple Health Care (AHC) clients and their AHC-covered dependents

	January 2019	April 2019
Number of Employed Clients	151	133
Number Employed 0-91 Days with Firm	9	4
Number Employed 92-365 Days with Firm	55	41
Number Employed 366+ Days with Firm	87	88
Associated Apple Health Care Clients	204	178
Family Medical/Pregnant Women	21	19
Children's Medical and SCHIP	59	48
New Adult	109	97
Persons with Disabilities	13	12
Other Coverage	2	2
Monthly Medical and MH Expenditures - All Funds	\$80,764	\$72,163
General Fund-Federal	\$63,880	\$56,973
General Fund-State and Other Sources	\$16,884	\$15,191

# Non-client individuals with dependents with Apple Health Care coverage

	January 2019	April 2019
Number of Employed Non-Clients	18	19
Number Employed 0-91 Days with Firm	0	0
Number Employed 92-365 Days with Firm	1	1
Number Employed 366+ Days with Firm	17	18
Associated Apple Health Care Clients	16	20
Family Medical/Pregnant Women	0	0
Children's Medical and SCHIP	15	20
New Adult	1	0
Persons with Disabilities	0	0
Other Coverage	0	0
Monthly Medical and MH Expenditures - All Funds	\$3,199	\$3,663
General Fund-Federal	\$1,816	\$1,831
General Fund-State and Other Sources	\$1,383	\$1,831

## **TOTAL**

	January 2019	April 2019
Number of Employed Clients/Non-Clients	169	152
Number Employed 0-91 Days with Firm	9	4
Number Employed 92-365 Days with Firm	56	42
Number Employed 366+ Days with Firm	104	106
Associated Apple Health Care Clients	220	198
Family Medical/Pregnant Women	21	19
Children's Medical and SCHIP	74	68
New Adult	110	97
Persons with Disabilities	13	12
Other Coverage	2	2
Monthly Medical and MH Expenditures - All Funds	\$83,963	\$75,826
General Fund-Federal	\$65,697	\$58,804
General Fund-State and Other Sources	\$18,266	\$17,022

#### 162. KENT SCHOOL DISTRICT

### Clients and non-clients with dependents with Apple Health Care coverage, by type of coverage

Associated Apple Health Care clients and estimated medical and mental health expenditures PREPARED BY: DSHS Research and Data Analysis Division, September 2019

## Employed Apple Health Care (AHC) clients and their AHC-covered dependents

	January 2019	April 2019
Number of Employed Clients	78	84
Number Employed 0-91 Days with Firm	2	1
Number Employed 92-365 Days with Firm	15	20
Number Employed 366+ Days with Firm	61	63
Associated Apple Health Care Clients	163	180
Family Medical/Pregnant Women	15	15
Children's Medical and SCHIP	86	96
New Adult	59	65
Persons with Disabilities	3	4
Other Coverage	0	0
Monthly Medical and MH Expenditures - All Funds	\$51,870	\$56,937
General Fund-Federal	\$38,728	\$42,562
General Fund-State and Other Sources	\$13,142	\$14,375

# Non-client individuals with dependents with Apple Health Care coverage

	January 2019	April 2019
Number of Employed Non-Clients	80	77
Number Employed 0-91 Days with Firm	0	0
Number Employed 92-365 Days with Firm	3	0
Number Employed 366+ Days with Firm	77	77
Associated Apple Health Care Clients	103	105
Family Medical/Pregnant Women	1	2
Children's Medical and SCHIP	100	100
New Adult	2	3
Persons with Disabilities	0	0
Other Coverage	0	0
Monthly Medical and MH Expenditures - All Funds	\$19,408	\$20,276
General Fund-Federal	\$10,868	\$11,623
General Fund-State and Other Sources	\$8,541	\$8,654

## **TOTAL**

	January 2019	April 2019
Number of Employed Clients/Non-Clients	158	161
Number Employed 0-91 Days with Firm	2	1
Number Employed 92-365 Days with Firm	18	20
Number Employed 366+ Days with Firm	138	140
Associated Apple Health Care Clients	266	285
Family Medical/Pregnant Women	16	17
Children's Medical and SCHIP	186	196
New Adult	61	68
Persons with Disabilities	3	4
Other Coverage	0	0
Monthly Medical and MH Expenditures - All Funds	\$71,278	\$77,213
General Fund-Federal	\$49,595	\$54,185
General Fund-State and Other Sources	\$21,683	\$23,028

#### 163. JO-ANN STORES

### Clients and non-clients with dependents with Apple Health Care coverage, by type of coverage

Associated Apple Health Care clients and estimated medical and mental health expenditures PREPARED BY: DSHS Research and Data Analysis Division, September 2019

## Employed Apple Health Care (AHC) clients and their AHC-covered dependents

	January 2019	April 2019
Number of Employed Clients	142	130
Number Employed 0-91 Days with Firm	10	1
Number Employed 92-365 Days with Firm	26	40
Number Employed 366+ Days with Firm	106	89
Associated Apple Health Care Clients	191	186
Family Medical/Pregnant Women	24	23
Children's Medical and SCHIP	54	57
New Adult	102	95
Persons with Disabilities	11	11
Other Coverage	0	0
Monthly Medical and MH Expenditures - All Funds	\$74,631	\$71,926
General Fund-Federal	\$59,432	\$56,562
General Fund-State and Other Sources	\$15,199	\$15,364

# Non-client individuals with dependents with Apple Health Care coverage

	January 2019	April 2019
Number of Employed Non-Clients	21	23
Number Employed 0-91 Days with Firm	0	1
Number Employed 92-365 Days with Firm	1	0
Number Employed 366+ Days with Firm	20	22
Associated Apple Health Care Clients	22	24
Family Medical/Pregnant Women	0	0
Children's Medical and SCHIP	20	23
New Adult	2	1
Persons with Disabilities	0	0
Other Coverage	0	0
Monthly Medical and MH Expenditures - All Funds	\$4,501	\$4,589
General Fund-Federal	\$2,866	\$2,720
General Fund-State and Other Sources	\$1,634	\$1,869

## **TOTAL**

	January 2019	April 2019
Number of Employed Clients/Non-Clients	163	153
Number Employed 0-91 Days with Firm	10	2
Number Employed 92-365 Days with Firm	27	40
Number Employed 366+ Days with Firm	126	111
Associated Apple Health Care Clients	213	210
Family Medical/Pregnant Women	24	23
Children's Medical and SCHIP	74	80
New Adult	104	96
Persons with Disabilities	11	11
Other Coverage	0	0
Monthly Medical and MH Expenditures - All Funds	\$79,131	\$76,514
General Fund-Federal	\$62,298	\$59,281
General Fund-State and Other Sources	\$16,833	\$17,233

#### 163. WASHINGTON POTATO

### Clients and non-clients with dependents with Apple Health Care coverage, by type of coverage

Associated Apple Health Care clients and estimated medical and mental health expenditures PREPARED BY: DSHS Research and Data Analysis Division, September 2019

## Employed Apple Health Care (AHC) clients and their AHC-covered dependents

	January 2019	April 2019
Number of Employed Clients	88	71
Number Employed 0-91 Days with Firm	3	2
Number Employed 92-365 Days with Firm	14	3
Number Employed 366+ Days with Firm	71	66
Associated Apple Health Care Clients	213	170
Family Medical/Pregnant Women	19	14
Children's Medical and SCHIP	115	92
New Adult	77	64
Persons with Disabilities	2	0
Other Coverage	0	0
Monthly Medical and MH Expenditures - All Funds	\$66,240	\$52,112
General Fund-Federal	\$49,816	\$39,933
General Fund-State and Other Sources	\$16,424	\$12,179

# Non-client individuals with dependents with Apple Health Care coverage

	January 2019	April 2019
Number of Employed Non-Clients	80	77
Number Employed 0-91 Days with Firm	1	0
Number Employed 92-365 Days with Firm	2	5
Number Employed 366+ Days with Firm	77	72
Associated Apple Health Care Clients	136	132
Family Medical/Pregnant Women	1	1
Children's Medical and SCHIP	132	128
New Adult	3	3
Persons with Disabilities	0	0
Other Coverage	0	0
Monthly Medical and MH Expenditures - All Funds	\$25,572	\$24,915
General Fund-Federal	\$14,235	\$13,698
General Fund-State and Other Sources	\$11,337	\$11,217

## **TOTAL**

	January 2019	April 2019
Number of Employed Clients/Non-Clients	168	148
Number Employed 0-91 Days with Firm	4	2
Number Employed 92-365 Days with Firm	16	8
Number Employed 366+ Days with Firm	148	138
Associated Apple Health Care Clients	349	302
Family Medical/Pregnant Women	20	15
Children's Medical and SCHIP	247	220
New Adult	80	67
Persons with Disabilities	2	0
Other Coverage	0	0
Monthly Medical and MH Expenditures - All Funds	\$91,812	\$77,027
General Fund-Federal	\$64,051	\$53,631
General Fund-State and Other Sources	\$27,761	\$23,396

#### 163. WYCKOFF FARMS INC

## Clients and non-clients with dependents with Apple Health Care coverage, by type of coverage

Associated Apple Health Care clients and estimated medical and mental health expenditures PREPARED BY: DSHS Research and Data Analysis Division, September 2019

## Employed Apple Health Care (AHC) clients and their AHC-covered dependents

	January 2019	April 2019
Number of Employed Clients	41	40
Number Employed 0-91 Days with Firm	0	3
Number Employed 92-365 Days with Firm	11	5
Number Employed 366+ Days with Firm	30	32
Associated Apple Health Care Clients	87	88
Family Medical/Pregnant Women	13	9
Children's Medical and SCHIP	44	47
New Adult	30	32
Persons with Disabilities	0	0
Other Coverage	0	0
Monthly Medical and MH Expenditures - All Funds	\$27,468	\$27,106
General Fund-Federal	\$20,182	\$20,435
General Fund-State and Other Sources	\$7,286	\$6,671

# Non-client individuals with dependents with Apple Health Care coverage

	January 2019	April 2019
Number of Employed Non-Clients	116	119
Number Employed 0-91 Days with Firm	4	13
Number Employed 92-365 Days with Firm	18	10
Number Employed 366+ Days with Firm	94	96
Associated Apple Health Care Clients	231	231
Family Medical/Pregnant Women	1	2
Children's Medical and SCHIP	221	220
New Adult	8	8
Persons with Disabilities	1	1
Other Coverage	0	0
Monthly Medical and MH Expenditures - All Funds	\$44,576	\$44,995
General Fund-Federal	\$23,475	\$23,615
General Fund-State and Other Sources	\$21,101	\$21,379

## **TOTAL**

	January 2019	April 2019
Number of Employed Clients/Non-Clients	157	159
Number Employed 0-91 Days with Firm	4	16
Number Employed 92-365 Days with Firm	29	15
Number Employed 366+ Days with Firm	124	128
Associated Apple Health Care Clients	318	319
Family Medical/Pregnant Women	14	11
Children's Medical and SCHIP	265	267
New Adult	38	40
Persons with Disabilities	1	1
Other Coverage	0	0
Monthly Medical and MH Expenditures - All Funds	\$72,044	\$72,100
General Fund-Federal	\$43,657	\$44,050
General Fund-State and Other Sources	\$28,387	\$28,050

#### 166. BANK OF AMERICA

### Clients and non-clients with dependents with Apple Health Care coverage, by type of coverage

Associated Apple Health Care clients and estimated medical and mental health expenditures PREPARED BY: DSHS Research and Data Analysis Division, September 2019

## Employed Apple Health Care (AHC) clients and their AHC-covered dependents

	January 2019	April 2019
Number of Employed Clients	59	49
Number Employed 0-91 Days with Firm	1	1
Number Employed 92-365 Days with Firm	6	4
Number Employed 366+ Days with Firm	52	44
Associated Apple Health Care Clients	140	116
Family Medical/Pregnant Women	21	15
Children's Medical and SCHIP	74	61
New Adult	45	39
Persons with Disabilities	0	1
Other Coverage	0	0
Monthly Medical and MH Expenditures - All Funds	\$43,400	\$36,483
General Fund-Federal	\$31,484	\$26,698
General Fund-State and Other Sources	\$11,917	\$9,785

# Non-client individuals with dependents with Apple Health Care coverage

	January 2019	April 2019
Number of Employed Non-Clients	106	101
Number Employed 0-91 Days with Firm	1	2
Number Employed 92-365 Days with Firm	3	3
Number Employed 366+ Days with Firm	102	96
Associated Apple Health Care Clients	190	181
Family Medical/Pregnant Women	3	3
Children's Medical and SCHIP	183	174
New Adult	4	4
Persons with Disabilities	0	0
Other Coverage	0	0
Monthly Medical and MH Expenditures - All Funds	\$36,251	\$34,659
General Fund-Federal	\$20,192	\$19,239
General Fund-State and Other Sources	\$16,059	\$15,420

## **TOTAL**

	January 2019	April 2019
Number of Employed Clients/Non-Clients	165	150
Number Employed 0-91 Days with Firm	2	3
Number Employed 92-365 Days with Firm	9	7
Number Employed 366+ Days with Firm	154	140
Associated Apple Health Care Clients	330	297
Family Medical/Pregnant Women	24	18
Children's Medical and SCHIP	257	235
New Adult	49	43
Persons with Disabilities	0	1
Other Coverage	0	0
Monthly Medical and MH Expenditures - All Funds	\$79,651	\$71,142
General Fund-Federal	\$51,675	\$45,937
General Fund-State and Other Sources	\$27,976	\$25,205

### 166. SPOKANE TRIBE OF INDIAN

### Clients and non-clients with dependents with Apple Health Care coverage, by type of coverage

Associated Apple Health Care clients and estimated medical and mental health expenditures PREPARED BY: DSHS Research and Data Analysis Division, September 2019

### Employed Apple Health Care (AHC) clients and their AHC-covered dependents

	January 2019	April 2019
Number of Employed Clients	77	84
Number Employed 0-91 Days with Firm	4	3
Number Employed 92-365 Days with Firm	30	23
Number Employed 366+ Days with Firm	43	58
Associated Apple Health Care Clients	224	225
Family Medical/Pregnant Women	33	29
Children's Medical and SCHIP	134	132
New Adult	53	60
Persons with Disabilities	4	4
Other Coverage	0	0
Monthly Medical and MH Expenditures - All Funds	\$66,840	\$68,169
General Fund-Federal	\$44,685	\$47,094
General Fund-State and Other Sources	\$22,155	\$21,075

# Non-client individuals with dependents with Apple Health Care coverage

	January 2019	April 2019
Number of Employed Non-Clients	77	77
Number Employed 0-91 Days with Firm	1	1
Number Employed 92-365 Days with Firm	5	4
Number Employed 366+ Days with Firm	71	72
Associated Apple Health Care Clients	164	164
Family Medical/Pregnant Women	0	0
Children's Medical and SCHIP	160	160
New Adult	4	4
Persons with Disabilities	0	0
Other Coverage	0	0
Monthly Medical and MH Expenditures - All Funds	\$30,743	\$30,521
General Fund-Federal	\$17,255	\$17,074
General Fund-State and Other Sources	\$13,488	\$13,448

## **TOTAL**

	January 2019	April 2019
Number of Employed Clients/Non-Clients	154	161
Number Employed 0-91 Days with Firm	5	4
Number Employed 92-365 Days with Firm	35	27
Number Employed 366+ Days with Firm	114	130
Associated Apple Health Care Clients	388	389
Family Medical/Pregnant Women	33	29
Children's Medical and SCHIP	294	292
New Adult	57	64
Persons with Disabilities	4	4
Other Coverage	0	0
Monthly Medical and MH Expenditures - All Funds	\$97,583	\$98,691
General Fund-Federal	\$61,940	\$64,168
General Fund-State and Other Sources	\$35,643	\$34,522

#### 168. VISITING ANGELS

### Clients and non-clients with dependents with Apple Health Care coverage, by type of coverage

Associated Apple Health Care clients and estimated medical and mental health expenditures PREPARED BY: DSHS Research and Data Analysis Division, September 2019

## Employed Apple Health Care (AHC) clients and their AHC-covered dependents

	January 2019	April 2019
Number of Employed Clients	126	130
Number Employed 0-91 Days with Firm	3	10
Number Employed 92-365 Days with Firm	29	22
Number Employed 366+ Days with Firm	94	98
Associated Apple Health Care Clients	226	237
Family Medical/Pregnant Women	32	24
Children's Medical and SCHIP	105	109
New Adult	87	102
Persons with Disabilities	2	2
Other Coverage	0	0
Monthly Medical and MH Expenditures - All Funds	\$74,825	\$78,685
General Fund-Federal	\$56,277	\$61,511
General Fund-State and Other Sources	\$18,549	\$17,174

# Non-client individuals with dependents with Apple Health Care coverage

	January 2019	April 2019
Number of Employed Non-Clients	31	27
Number Employed 0-91 Days with Firm	0	0
Number Employed 92-365 Days with Firm	3	1
Number Employed 366+ Days with Firm	28	26
Associated Apple Health Care Clients	46	34
Family Medical/Pregnant Women	0	0
Children's Medical and SCHIP	45	32
New Adult	1	2
Persons with Disabilities	0	0
Other Coverage	0	0
Monthly Medical and MH Expenditures - All Funds	\$8,655	\$6,726
General Fund-Federal	\$4,649	\$3,901
General Fund-State and Other Sources	\$4,007	\$2,825

## **TOTAL**

	January 2019	April 2019
Number of Employed Clients/Non-Clients	157	157
Number Employed 0-91 Days with Firm	3	10
Number Employed 92-365 Days with Firm	32	23
Number Employed 366+ Days with Firm	122	124
Associated Apple Health Care Clients	272	271
Family Medical/Pregnant Women	32	24
Children's Medical and SCHIP	150	141
New Adult	88	104
Persons with Disabilities	2	2
Other Coverage	0	0
Monthly Medical and MH Expenditures - All Funds	\$83,481	\$85,411
General Fund-Federal	\$60,926	\$65,412
General Fund-State and Other Sources	\$22,555	\$19,999

#### 169. YELLOW CAB

### Clients and non-clients with dependents with Apple Health Care coverage, by type of coverage

Associated Apple Health Care clients and estimated medical and mental health expenditures PREPARED BY: DSHS Research and Data Analysis Division, September 2019

## Employed Apple Health Care (AHC) clients and their AHC-covered dependents


	January 2019	April 2019
Number of Employed Clients	129	127
Number Employed 0-91 Days with Firm	0	2
Number Employed 92-365 Days with Firm	9	7
Number Employed 366+ Days with Firm	120	118
Associated Apple Health Care Clients	427	418
Family Medical/Pregnant Women	32	28
Children's Medical and SCHIP	230	227
New Adult	164	162
Persons with Disabilities	1	1
Other Coverage	0	0
Monthly Medical and MH Expenditures - All Funds	\$130,970	\$127,619
General Fund-Federal	\$100,988	\$98,766
General Fund-State and Other Sources	\$29,982	\$28,854

# Non-client individuals with dependents with Apple Health Care coverage

	January 2019	April 2019
Number of Employed Non-Clients	27	29
Number Employed 0-91 Days with Firm	0	0
Number Employed 92-365 Days with Firm	2	3
Number Employed 366+ Days with Firm	25	26
Associated Apple Health Care Clients	46	56
Family Medical/Pregnant Women	0	0
Children's Medical and SCHIP	43	54
New Adult	3	2
Persons with Disabilities	0	0
Other Coverage	0	0
Monthly Medical and MH Expenditures - All Funds	\$9,146	\$10,699
General Fund-Federal	\$5,458	\$6,044
General Fund-State and Other Sources	\$3,688	\$4,655

## **TOTAL**

	January 2019	April 2019
Number of Employed Clients/Non-Clients	156	156
Number Employed 0-91 Days with Firm	0	2
Number Employed 92-365 Days with Firm	11	10
Number Employed 366+ Days with Firm	145	144
Associated Apple Health Care Clients	473	474
Family Medical/Pregnant Women	32	28
Children's Medical and SCHIP	273	281
New Adult	167	164
Persons with Disabilities	1	1
Other Coverage	0	0
Monthly Medical and MH Expenditures - All Funds	\$140,116	\$138,318
General Fund-Federal	\$106,446	\$104,810
General Fund-State and Other Sources	\$33,670	\$33,509





#### 170. SODEXO INC

### Clients and non-clients with dependents with Apple Health Care coverage, by type of coverage

Associated Apple Health Care clients and estimated medical and mental health expenditures PREPARED BY: DSHS Research and Data Analysis Division, September 2019

## Employed Apple Health Care (AHC) clients and their AHC-covered dependents

	January 2019	April 2019
Number of Employed Clients	120	124
Number Employed 0-91 Days with Firm	9	5
Number Employed 92-365 Days with Firm	37	43
Number Employed 366+ Days with Firm	74	76
Associated Apple Health Care Clients	210	238
Family Medical/Pregnant Women	24	24
Children's Medical and SCHIP	81	99
New Adult	84	95
Persons with Disabilities	21	20
Other Coverage	0	0
Monthly Medical and MH Expenditures - All Funds	\$79,289	\$86,668
General Fund-Federal	\$57,858	\$63,933
General Fund-State and Other Sources	\$21,431	\$22,735

# Non-client individuals with dependents with Apple Health Care coverage

	January 2019	April 2019
Number of Employed Non-Clients	31	35
Number Employed 0-91 Days with Firm	1	0
Number Employed 92-365 Days with Firm	7	9
Number Employed 366+ Days with Firm	23	26
Associated Apple Health Care Clients	30	33
Family Medical/Pregnant Women	2	2
Children's Medical and SCHIP	26	29
New Adult	1	1
Persons with Disabilities	0	1
Other Coverage	1	0
Monthly Medical and MH Expenditures - All Funds	\$6,456	\$7,520
General Fund-Federal	\$3,426	\$4,081
General Fund-State and Other Sources	\$3,030	\$3,439

## **TOTAL**

	January 2019	April 2019
Number of Employed Clients/Non-Clients	151	159
Number Employed 0-91 Days with Firm	10	5
Number Employed 92-365 Days with Firm	44	52
Number Employed 366+ Days with Firm	97	102
Associated Apple Health Care Clients	240	271
Family Medical/Pregnant Women	26	26
Children's Medical and SCHIP	107	128
New Adult	85	96
Persons with Disabilities	21	21
Other Coverage	1	0
Monthly Medical and MH Expenditures - All Funds	\$85,745	\$94,187
General Fund-Federal	\$61,284	\$68,014
General Fund-State and Other Sources	\$24,461	\$26,174

#### 171. YWCA

### Clients and non-clients with dependents with Apple Health Care coverage, by type of coverage

Associated Apple Health Care clients and estimated medical and mental health expenditures PREPARED BY: DSHS Research and Data Analysis Division, September 2019

## Employed Apple Health Care (AHC) clients and their AHC-covered dependents

	January 2019	April 2019
Number of Employed Clients	95	104
Number Employed 0-91 Days with Firm	8	16
Number Employed 92-365 Days with Firm	28	32
Number Employed 366+ Days with Firm	59	56
Associated Apple Health Care Clients	208	229
Family Medical/Pregnant Women	32	42
Children's Medical and SCHIP	112	126
New Adult	58	56
Persons with Disabilities	5	3
Other Coverage	1	2
Monthly Medical and MH Expenditures - All Funds	\$64,809	\$69,596
General Fund-Federal	\$44,936	\$46,799
General Fund-State and Other Sources	\$19,873	\$22,797

# Non-client individuals with dependents with Apple Health Care coverage

	January 2019	April 2019
Number of Employed Non-Clients	52	57
Number Employed 0-91 Days with Firm	1	3
Number Employed 92-365 Days with Firm	0	4
Number Employed 366+ Days with Firm	51	50
Associated Apple Health Care Clients	97	105
Family Medical/Pregnant Women	0	1
Children's Medical and SCHIP	95	101
New Adult	0	0
Persons with Disabilities	1	1
Other Coverage	1	2
Monthly Medical and MH Expenditures - All Funds	\$18,366	\$20,338
General Fund-Federal	\$9,868	\$10,601
General Fund-State and Other Sources	\$8,498	\$9,737

## **TOTAL**

	January 2019	April 2019
Number of Employed Clients/Non-Clients	147	161
Number Employed 0-91 Days with Firm	9	19
Number Employed 92-365 Days with Firm	28	36
Number Employed 366+ Days with Firm	110	106
Associated Apple Health Care Clients	305	334
Family Medical/Pregnant Women	32	43
Children's Medical and SCHIP	207	227
New Adult	58	56
Persons with Disabilities	6	4
Other Coverage	2	4
Monthly Medical and MH Expenditures - All Funds	\$83,175	\$89,934
General Fund-Federal	\$54,804	\$57,400
General Fund-State and Other Sources	\$28,371	\$32,534

#### 172. AUTO ZONE

### Clients and non-clients with dependents with Apple Health Care coverage, by type of coverage

Associated Apple Health Care clients and estimated medical and mental health expenditures PREPARED BY: DSHS Research and Data Analysis Division, September 2019

## Employed Apple Health Care (AHC) clients and their AHC-covered dependents

	January 2019	April 2019
Number of Employed Clients	103	96
Number Employed 0-91 Days with Firm	8	7
Number Employed 92-365 Days with Firm	31	27
Number Employed 366+ Days with Firm	64	62
Associated Apple Health Care Clients	231	206
Family Medical/Pregnant Women	26	21
Children's Medical and SCHIP	111	95
New Adult	91	89
Persons with Disabilities	3	1
Other Coverage	0	0
Monthly Medical and MH Expenditures - All Funds	\$75,294	\$67,417
General Fund-Federal	\$57,378	\$53,006
General Fund-State and Other Sources	\$17,915	\$14,411

# Non-client individuals with dependents with Apple Health Care coverage

	January 2019	April 2019
Number of Employed Non-Clients	54	53
Number Employed 0-91 Days with Firm	2	0
Number Employed 92-365 Days with Firm	6	6
Number Employed 366+ Days with Firm	46	47
Associated Apple Health Care Clients	99	97
Family Medical/Pregnant Women	6	3
Children's Medical and SCHIP	89	90
New Adult	4	4
Persons with Disabilities	0	0
Other Coverage	0	0
Monthly Medical and MH Expenditures - All Funds	\$20,698	\$19,557
General Fund-Federal	\$11,581	\$10,906
General Fund-State and Other Sources	\$9,117	\$8,650

## **TOTAL**

	January 2019	April 2019
Number of Employed Clients/Non-Clients	157	149
Number Employed 0-91 Days with Firm	10	7
Number Employed 92-365 Days with Firm	37	33
Number Employed 366+ Days with Firm	110	109
Associated Apple Health Care Clients	330	303
Family Medical/Pregnant Women	32	24
Children's Medical and SCHIP	200	185
New Adult	95	93
Persons with Disabilities	3	1
Other Coverage	0	0
Monthly Medical and MH Expenditures - All Funds	\$95,991	\$86,974
General Fund-Federal	\$68,959	\$63,912
General Fund-State and Other Sources	\$27,032	\$23,061

#### 173. PETCO

### Clients and non-clients with dependents with Apple Health Care coverage, by type of coverage

Associated Apple Health Care clients and estimated medical and mental health expenditures PREPARED BY: DSHS Research and Data Analysis Division, September 2019

## Employed Apple Health Care (AHC) clients and their AHC-covered dependents

	January 2019	April 2019
Number of Employed Clients	122	112
Number Employed 0-91 Days with Firm	7	3
Number Employed 92-365 Days with Firm	26	28
Number Employed 366+ Days with Firm	89	81
Associated Apple Health Care Clients	203	183
Family Medical/Pregnant Women	22	23
Children's Medical and SCHIP	79	72
New Adult	97	85
Persons with Disabilities	5	3
Other Coverage	0	0
Monthly Medical and MH Expenditures - All Funds	\$71,741	\$64,681
General Fund-Federal	\$56,903	\$50,771
General Fund-State and Other Sources	\$14,838	\$13,910

# Non-client individuals with dependents with Apple Health Care coverage

	January 2019	April 2019
Number of Employed Non-Clients	35	35
Number Employed 0-91 Days with Firm	0	1
Number Employed 92-365 Days with Firm	1	2
Number Employed 366+ Days with Firm	34	32
Associated Apple Health Care Clients	47	48
Family Medical/Pregnant Women	1	0
Children's Medical and SCHIP	46	47
New Adult	0	1
Persons with Disabilities	0	0
Other Coverage	0	0
Monthly Medical and MH Expenditures - All Funds	\$8,803	\$8,993
General Fund-Federal	\$4,610	\$4,896
General Fund-State and Other Sources	\$4,193	\$4,097

## **TOTAL**

	January 2019	April 2019
Number of Employed Clients/Non-Clients	157	147
Number Employed 0-91 Days with Firm	7	4
Number Employed 92-365 Days with Firm	27	30
Number Employed 366+ Days with Firm	123	113
Associated Apple Health Care Clients	250	231
Family Medical/Pregnant Women	23	23
Children's Medical and SCHIP	125	119
New Adult	97	86
Persons with Disabilities	5	3
Other Coverage	0	0
Monthly Medical and MH Expenditures - All Funds	\$80,544	\$73,675
General Fund-Federal	\$61,513	\$55,667
General Fund-State and Other Sources	\$19,031	\$18,008

#### 174. SQUAXIN ISLAND INDIAN TRIBE

### Clients and non-clients with dependents with Apple Health Care coverage, by type of coverage

Associated Apple Health Care clients and estimated medical and mental health expenditures PREPARED BY: DSHS Research and Data Analysis Division, September 2019

### Employed Apple Health Care (AHC) clients and their AHC-covered dependents

	January 2019	April 2019
Number of Employed Clients	78	75
Number Employed 0-91 Days with Firm	7	0
Number Employed 92-365 Days with Firm	29	30
Number Employed 366+ Days with Firm	42	45
Associated Apple Health Care Clients	181	173
Family Medical/Pregnant Women	25	22
Children's Medical and SCHIP	91	89
New Adult	62	60
Persons with Disabilities	3	2
Other Coverage	0	0
Monthly Medical and MH Expenditures - All Funds	\$58,862	\$55,344
General Fund-Federal	\$42,874	\$40,682
General Fund-State and Other Sources	\$15,988	\$14,662

# Non-client individuals with dependents with Apple Health Care coverage

	January 2019	April 2019
Number of Employed Non-Clients	75	74
Number Employed 0-91 Days with Firm	0	0
Number Employed 92-365 Days with Firm	3	4
Number Employed 366+ Days with Firm	72	70
Associated Apple Health Care Clients	133	133
Family Medical/Pregnant Women	1	1
Children's Medical and SCHIP	129	129
New Adult	3	3
Persons with Disabilities	0	0
Other Coverage	0	0
Monthly Medical and MH Expenditures - All Funds	\$25,186	\$25,158
General Fund-Federal	\$13,760	\$13,824
General Fund-State and Other Sources	\$11,426	\$11,334

## **TOTAL**

	January 2019	April 2019
Number of Employed Clients/Non-Clients	153	149
Number Employed 0-91 Days with Firm	7	0
Number Employed 92-365 Days with Firm	32	34
Number Employed 366+ Days with Firm	114	115
Associated Apple Health Care Clients	314	306
Family Medical/Pregnant Women	26	23
Children's Medical and SCHIP	220	218
New Adult	65	63
Persons with Disabilities	3	2
Other Coverage	0	0
Monthly Medical and MH Expenditures - All Funds	\$84,048	\$80,501
General Fund-Federal	\$56,634	\$54,506
General Fund-State and Other Sources	\$27,413	\$25,996

#### 175. NORTHWEST CENTER INDUSTRIES

### Clients and non-clients with dependents with Apple Health Care coverage, by type of coverage

Associated Apple Health Care clients and estimated medical and mental health expenditures PREPARED BY: DSHS Research and Data Analysis Division, September 2019

## Employed Apple Health Care (AHC) clients and their AHC-covered dependents

	January 2019	April 2019
Number of Employed Clients	136	127
Number Employed 0-91 Days with Firm	2	2
Number Employed 92-365 Days with Firm	12	10
Number Employed 366+ Days with Firm	122	115
Associated Apple Health Care Clients	173	156
Family Medical/Pregnant Women	3	2
Children's Medical and SCHIP	36	31
New Adult	29	25
Persons with Disabilities	95	88
Other Coverage	10	10
Monthly Medical and MH Expenditures - All Funds	\$97,423	\$89,843
General Fund-Federal	\$54,293	\$49,635
General Fund-State and Other Sources	\$43,130	\$40,208

# Non-client individuals with dependents with Apple Health Care coverage

	January 2019	April 2019
Number of Employed Non-Clients	17	19
Number Employed 0-91 Days with Firm	0	0
Number Employed 92-365 Days with Firm	0	0
Number Employed 366+ Days with Firm	17	19
Associated Apple Health Care Clients	26	30
Family Medical/Pregnant Women	0	1
Children's Medical and SCHIP	24	29
New Adult	1	0
Persons with Disabilities	0	0
Other Coverage	1	0
Monthly Medical and MH Expenditures - All Funds	\$5,200	\$5,765
General Fund-Federal	\$2,746	\$2,882
General Fund-State and Other Sources	\$2,454	\$2,882

## **TOTAL**

	January 2019	April 2019
Number of Employed Clients/Non-Clients	153	146
Number Employed 0-91 Days with Firm	2	2
Number Employed 92-365 Days with Firm	12	10
Number Employed 366+ Days with Firm	139	134
Associated Apple Health Care Clients	199	186
Family Medical/Pregnant Women	3	3
Children's Medical and SCHIP	60	60
New Adult	30	25
Persons with Disabilities	95	88
Other Coverage	11	10
Monthly Medical and MH Expenditures - All Funds	\$102,623	\$95,608
General Fund-Federal	\$57,039	\$52,518
General Fund-State and Other Sources	\$45,584	\$43,090

#### 176. INSPIRE DEVELOPMENT CENTER

### Clients and non-clients with dependents with Apple Health Care coverage, by type of coverage

Associated Apple Health Care clients and estimated medical and mental health expenditures PREPARED BY: DSHS Research and Data Analysis Division, September 2019

### Employed Apple Health Care (AHC) clients and their AHC-covered dependents

	January 2019	April 2019
Number of Employed Clients	89	85
Number Employed 0-91 Days with Firm	2	4
Number Employed 92-365 Days with Firm	25	20
Number Employed 366+ Days with Firm	62	61
Associated Apple Health Care Clients	239	235
Family Medical/Pregnant Women	18	10
Children's Medical and SCHIP	146	147
New Adult	74	77
Persons with Disabilities	1	1
Other Coverage	0	0
Monthly Medical and MH Expenditures - All Funds	\$68,818	\$66,726
General Fund-Federal	\$50,398	\$50,002
General Fund-State and Other Sources	\$18,421	\$16,724

# Non-client individuals with dependents with Apple Health Care coverage

	January 2019	April 2019
Number of Employed Non-Clients	62	62
Number Employed 0-91 Days with Firm	0	0
Number Employed 92-365 Days with Firm	3	5
Number Employed 366+ Days with Firm	59	57
Associated Apple Health Care Clients	108	117
Family Medical/Pregnant Women	0	0
Children's Medical and SCHIP	107	116
New Adult	1	1
Persons with Disabilities	0	0
Other Coverage	0	0
Monthly Medical and MH Expenditures - All Funds	\$19,897	\$21,545
General Fund-Federal	\$10,582	\$11,407
General Fund-State and Other Sources	\$9,315	\$10,139

# **TOTAL**

	January 2019	April 2019
Number of Employed Clients/Non-Clients	151	147
Number Employed 0-91 Days with Firm	2	4
Number Employed 92-365 Days with Firm	28	25
Number Employed 366+ Days with Firm	121	118
Associated Apple Health Care Clients	347	352
Family Medical/Pregnant Women	18	10
Children's Medical and SCHIP	253	263
New Adult	75	78
Persons with Disabilities	1	1
Other Coverage	0	0
Monthly Medical and MH Expenditures - All Funds	\$88,716	\$88,272
General Fund-Federal	\$60,980	\$61,409
General Fund-State and Other Sources	\$27,735	\$26,863

#### 177. BETHEL SCHOOL DISTRICT

### Clients and non-clients with dependents with Apple Health Care coverage, by type of coverage

Associated Apple Health Care clients and estimated medical and mental health expenditures PREPARED BY: DSHS Research and Data Analysis Division, September 2019

### Employed Apple Health Care (AHC) clients and their AHC-covered dependents

	January 2019	April 2019
Number of Employed Clients	77	80
Number Employed 0-91 Days with Firm	5	2
Number Employed 92-365 Days with Firm	13	18
Number Employed 366+ Days with Firm	59	60
Associated Apple Health Care Clients	202	217
Family Medical/Pregnant Women	25	25
Children's Medical and SCHIP	116	124
New Adult	59	66
Persons with Disabilities	2	2
Other Coverage	0	0
Monthly Medical and MH Expenditures - All Funds	\$61,015	\$65,642
General Fund-Federal	\$43,300	\$47,132
General Fund-State and Other Sources	\$17,715	\$18,510

# Non-client individuals with dependents with Apple Health Care coverage

	January 2019	April 2019
Number of Employed Non-Clients	72	67
Number Employed 0-91 Days with Firm	1	0
Number Employed 92-365 Days with Firm	3	3
Number Employed 366+ Days with Firm	68	64
Associated Apple Health Care Clients	98	88
Family Medical/Pregnant Women	1	1
Children's Medical and SCHIP	95	84
New Adult	1	1
Persons with Disabilities	1	2
Other Coverage	0	0
Monthly Medical and MH Expenditures - All Funds	\$18,585	\$17,533
General Fund-Federal	\$10,187	\$9,452
General Fund-State and Other Sources	\$8,398	\$8,080

# **TOTAL**

	January 2019	April 2019
Number of Employed Clients/Non-Clients	149	147
Number Employed 0-91 Days with Firm	6	2
Number Employed 92-365 Days with Firm	16	21
Number Employed 366+ Days with Firm	127	124
Associated Apple Health Care Clients	300	305
Family Medical/Pregnant Women	26	26
Children's Medical and SCHIP	211	208
New Adult	60	67
Persons with Disabilities	3	4
Other Coverage	0	0
Monthly Medical and MH Expenditures - All Funds	\$79,600	\$83,175
General Fund-Federal	\$53,487	\$56,584
General Fund-State and Other Sources	\$26,113	\$26,591

#### 177. PETSMART

### Clients and non-clients with dependents with Apple Health Care coverage, by type of coverage

Associated Apple Health Care clients and estimated medical and mental health expenditures PREPARED BY: DSHS Research and Data Analysis Division, September 2019

# Employed Apple Health Care (AHC) clients and their AHC-covered dependents

	January 2019	April 2019
Number of Employed Clients	119	121
Number Employed 0-91 Days with Firm	1	7
Number Employed 92-365 Days with Firm	28	22
Number Employed 366+ Days with Firm	90	92
Associated Apple Health Care Clients	170	171
Family Medical/Pregnant Women	15	14
Children's Medical and SCHIP	55	54
New Adult	95	98
Persons with Disabilities	5	5
Other Coverage	0	0
Monthly Medical and MH Expenditures - All Funds	\$63,627	\$64,345
General Fund-Federal	\$52,412	\$53,422
General Fund-State and Other Sources	\$11,215	\$10,923

# Non-client individuals with dependents with Apple Health Care coverage

	January 2019	April 2019
Number of Employed Non-Clients	30	26
Number Employed 0-91 Days with Firm	0	0
Number Employed 92-365 Days with Firm	4	1
Number Employed 366+ Days with Firm	26	25
Associated Apple Health Care Clients	40	37
Family Medical/Pregnant Women	0	0
Children's Medical and SCHIP	39	35
New Adult	0	1
Persons with Disabilities	1	1
Other Coverage	0	0
Monthly Medical and MH Expenditures - All Funds	\$7,917	\$7,645
General Fund-Federal	\$4,271	\$4,326
General Fund-State and Other Sources	\$3,646	\$3,319

# **TOTAL**

	January 2019	April 2019
Number of Employed Clients/Non-Clients	149	147
Number Employed 0-91 Days with Firm	1	7
Number Employed 92-365 Days with Firm	32	23
Number Employed 366+ Days with Firm	116	117
Associated Apple Health Care Clients	210	208
Family Medical/Pregnant Women	15	14
Children's Medical and SCHIP	94	89
New Adult	95	99
Persons with Disabilities	6	6
Other Coverage	0	0
Monthly Medical and MH Expenditures - All Funds	\$71,544	\$71,991
General Fund-Federal	\$56,683	\$57,748
General Fund-State and Other Sources	\$14,860	\$14,243

#### 179. ZIP'S DRIVE IN

### Clients and non-clients with dependents with Apple Health Care coverage, by type of coverage

Associated Apple Health Care clients and estimated medical and mental health expenditures PREPARED BY: DSHS Research and Data Analysis Division, September 2019

# Employed Apple Health Care (AHC) clients and their AHC-covered dependents

	January 2019	April 2019
Number of Employed Clients	131	115
Number Employed 0-91 Days with Firm	5	7
Number Employed 92-365 Days with Firm	37	30
Number Employed 366+ Days with Firm	89	78
Associated Apple Health Care Clients	190	175
Family Medical/Pregnant Women	16	13
Children's Medical and SCHIP	71	68
New Adult	98	89
Persons with Disabilities	5	5
Other Coverage	0	0
Monthly Medical and MH Expenditures - All Funds	\$69,325	\$63,348
General Fund-Federal	\$55,938	\$50,998
General Fund-State and Other Sources	\$13,387	\$12,350

# Non-client individuals with dependents with Apple Health Care coverage

	January 2019	April 2019
Number of Employed Non-Clients	23	23
Number Employed 0-91 Days with Firm	0	0
Number Employed 92-365 Days with Firm	2	1
Number Employed 366+ Days with Firm	21	22
Associated Apple Health Care Clients	29	27
Family Medical/Pregnant Women	0	0
Children's Medical and SCHIP	29	27
New Adult	0	0
Persons with Disabilities	0	0
Other Coverage	0	0
Monthly Medical and MH Expenditures - All Funds	\$5,264	\$4,907
General Fund-Federal	\$2,762	\$2,558
General Fund-State and Other Sources	\$2,502	\$2,349

# **TOTAL**

	January 2019	April 2019
Number of Employed Clients/Non-Clients	154	138
Number Employed 0-91 Days with Firm	5	7
Number Employed 92-365 Days with Firm	39	31
Number Employed 366+ Days with Firm	110	100
Associated Apple Health Care Clients	219	202
Family Medical/Pregnant Women	16	13
Children's Medical and SCHIP	100	95
New Adult	98	89
Persons with Disabilities	5	5
Other Coverage	0	0
Monthly Medical and MH Expenditures - All Funds	\$74,589	\$68,256
General Fund-Federal	\$58,700	\$53,556
General Fund-State and Other Sources	\$15,889	\$14,700

#### 180. SMART TALENT

### Clients and non-clients with dependents with Apple Health Care coverage, by type of coverage

Associated Apple Health Care clients and estimated medical and mental health expenditures PREPARED BY: DSHS Research and Data Analysis Division, September 2019

# Employed Apple Health Care (AHC) clients and their AHC-covered dependents

	January 2019	April 2019
Number of Employed Clients	118	113
Number Employed 0-91 Days with Firm	8	16
Number Employed 92-365 Days with Firm	49	41
Number Employed 366+ Days with Firm	61	56
Associated Apple Health Care Clients	207	200
Family Medical/Pregnant Women	22	30
Children's Medical and SCHIP	89	91
New Adult	95	78
Persons with Disabilities	1	1
Other Coverage	0	0
Monthly Medical and MH Expenditures - All Funds	\$70,084	\$66,401
General Fund-Federal	\$55,641	\$50,113
General Fund-State and Other Sources	\$14,443	\$16,288

# Non-client individuals with dependents with Apple Health Care coverage

	January 2019	April 2019
Number of Employed Non-Clients	30	28
Number Employed 0-91 Days with Firm	0	2
Number Employed 92-365 Days with Firm	7	5
Number Employed 366+ Days with Firm	23	21
Associated Apple Health Care Clients	37	42
Family Medical/Pregnant Women	1	1
Children's Medical and SCHIP	36	40
New Adult	0	1
Persons with Disabilities	0	0
Other Coverage	0	0
Monthly Medical and MH Expenditures - All Funds	\$6,981	\$8,147
General Fund-Federal	\$3,673	\$4,525
General Fund-State and Other Sources	\$3,308	\$3,622

# **TOTAL**

	January 2019	April 2019
Number of Employed Clients/Non-Clients	148	141
Number Employed 0-91 Days with Firm	8	18
Number Employed 92-365 Days with Firm	56	46
Number Employed 366+ Days with Firm	84	77
Associated Apple Health Care Clients	244	242
Family Medical/Pregnant Women	23	31
Children's Medical and SCHIP	125	131
New Adult	95	79
Persons with Disabilities	1	1
Other Coverage	0	0
Monthly Medical and MH Expenditures - All Funds	\$77,065	\$74,548
General Fund-Federal	\$59,314	\$54,638
General Fund-State and Other Sources	\$17,751	\$19,910

#### 180. VANCOUVER SCHOOL DISTRICT

### Clients and non-clients with dependents with Apple Health Care coverage, by type of coverage

Associated Apple Health Care clients and estimated medical and mental health expenditures PREPARED BY: DSHS Research and Data Analysis Division, September 2019

### Employed Apple Health Care (AHC) clients and their AHC-covered dependents

	January 2019	April 2019
Number of Employed Clients	81	82
Number Employed 0-91 Days with Firm	4	2
Number Employed 92-365 Days with Firm	13	16
Number Employed 366+ Days with Firm	64	64
Associated Apple Health Care Clients	188	194
Family Medical/Pregnant Women	13	16
Children's Medical and SCHIP	106	108
New Adult	67	69
Persons with Disabilities	1	0
Other Coverage	1	1
Monthly Medical and MH Expenditures - All Funds	\$56,818	\$58,562
General Fund-Federal	\$42,866	\$44,172
General Fund-State and Other Sources	\$13,952	\$14,391

# Non-client individuals with dependents with Apple Health Care coverage

	January 2019	April 2019
Number of Employed Non-Clients	65	61
Number Employed 0-91 Days with Firm	0	0
Number Employed 92-365 Days with Firm	4	3
Number Employed 366+ Days with Firm	61	58
Associated Apple Health Care Clients	103	98
Family Medical/Pregnant Women	2	1
Children's Medical and SCHIP	99	95
New Adult	2	2
Persons with Disabilities	0	0
Other Coverage	0	0
Monthly Medical and MH Expenditures - All Funds	\$19,726	\$18,493
General Fund-Federal	\$10,896	\$10,410
General Fund-State and Other Sources	\$8,830	\$8,083

# **TOTAL**

	January 2019	April 2019
Number of Employed Clients/Non-Clients	146	143
Number Employed 0-91 Days with Firm	4	2
Number Employed 92-365 Days with Firm	17	19
Number Employed 366+ Days with Firm	125	122
Associated Apple Health Care Clients	291	292
Family Medical/Pregnant Women	15	17
Children's Medical and SCHIP	205	203
New Adult	69	71
Persons with Disabilities	1	0
Other Coverage	1	1
Monthly Medical and MH Expenditures - All Funds	\$76,544	\$77,055
General Fund-Federal	\$53,762	\$54,581
General Fund-State and Other Sources	\$22,782	\$22,473

#### 182. OFFICE DEPOT

### Clients and non-clients with dependents with Apple Health Care coverage, by type of coverage

Associated Apple Health Care clients and estimated medical and mental health expenditures PREPARED BY: DSHS Research and Data Analysis Division, September 2019

# Employed Apple Health Care (AHC) clients and their AHC-covered dependents

	January 2019	April 2019
Number of Employed Clients	112	110
Number Employed 0-91 Days with Firm	2	2
Number Employed 92-365 Days with Firm	22	23
Number Employed 366+ Days with Firm	88	85
Associated Apple Health Care Clients	186	177
Family Medical/Pregnant Women	11	15
Children's Medical and SCHIP	73	62
New Adult	97	95
Persons with Disabilities	5	5
Other Coverage	0	0
Monthly Medical and MH Expenditures - All Funds	\$66,613	\$65,511
General Fund-Federal	\$54,339	\$53,354
General Fund-State and Other Sources	\$12,274	\$12,157

# Non-client individuals with dependents with Apple Health Care coverage

	January 2019	April 2019
Number of Employed Non-Clients	34	32
Number Employed 0-91 Days with Firm	0	0
Number Employed 92-365 Days with Firm	2	2
Number Employed 366+ Days with Firm	32	30
Associated Apple Health Care Clients	54	52
Family Medical/Pregnant Women	1	1
Children's Medical and SCHIP	52	51
New Adult	1	0
Persons with Disabilities	0	0
Other Coverage	0	0
Monthly Medical and MH Expenditures - All Funds	\$10,335	\$9,737
General Fund-Federal	\$5,645	\$5,025
General Fund-State and Other Sources	\$4,690	\$4,712

# **TOTAL**

	January 2019	April 2019
Number of Employed Clients/Non-Clients	146	142
Number Employed 0-91 Days with Firm	2	2
Number Employed 92-365 Days with Firm	24	25
Number Employed 366+ Days with Firm	120	115
Associated Apple Health Care Clients	240	229
Family Medical/Pregnant Women	12	16
Children's Medical and SCHIP	125	113
New Adult	98	95
Persons with Disabilities	5	5
Other Coverage	0	0
Monthly Medical and MH Expenditures - All Funds	\$76,948	\$75,248
General Fund-Federal	\$59,984	\$58,379
General Fund-State and Other Sources	\$16,964	\$16,869

#### **183. ULTA BEAUTY**

### Clients and non-clients with dependents with Apple Health Care coverage, by type of coverage

Associated Apple Health Care clients and estimated medical and mental health expenditures PREPARED BY: DSHS Research and Data Analysis Division, September 2019

# Employed Apple Health Care (AHC) clients and their AHC-covered dependents

	January 2019	April 2019
Number of Employed Clients	119	121
Number Employed 0-91 Days with Firm	14	8
Number Employed 92-365 Days with Firm	43	50
Number Employed 366+ Days with Firm	62	63
Associated Apple Health Care Clients	220	218
Family Medical/Pregnant Women	41	33
Children's Medical and SCHIP	101	99
New Adult	78	86
Persons with Disabilities	0	0
Other Coverage	0	0
Monthly Medical and MH Expenditures - All Funds	\$72,319	\$71,936
General Fund-Federal	\$53,124	\$54,667
General Fund-State and Other Sources	\$19,195	\$17,269

# Non-client individuals with dependents with Apple Health Care coverage

	January 2019	April 2019
Number of Employed Non-Clients	23	24
Number Employed 0-91 Days with Firm	1	0
Number Employed 92-365 Days with Firm	5	2
Number Employed 366+ Days with Firm	17	22
Associated Apple Health Care Clients	24	32
Family Medical/Pregnant Women	0	0
Children's Medical and SCHIP	24	32
New Adult	0	0
Persons with Disabilities	0	0
Other Coverage	0	0
Monthly Medical and MH Expenditures - All Funds	\$4,339	\$5,813
General Fund-Federal	\$2,326	\$3,037
General Fund-State and Other Sources	\$2,013	\$2,776

# **TOTAL**

	January 2019	April 2019
Number of Employed Clients/Non-Clients	142	145
Number Employed 0-91 Days with Firm	15	8
Number Employed 92-365 Days with Firm	48	52
Number Employed 366+ Days with Firm	79	85
Associated Apple Health Care Clients	244	250
Family Medical/Pregnant Women	41	33
Children's Medical and SCHIP	125	131
New Adult	78	86
Persons with Disabilities	0	0
Other Coverage	0	0
Monthly Medical and MH Expenditures - All Funds	\$76,658	\$77,749
General Fund-Federal	\$55,450	\$57,704
General Fund-State and Other Sources	\$21,208	\$20,045

#### 184. BROOKDALE SENIOR LIVING

### Clients and non-clients with dependents with Apple Health Care coverage, by type of coverage

Associated Apple Health Care clients and estimated medical and mental health expenditures PREPARED BY: DSHS Research and Data Analysis Division, September 2019

### Employed Apple Health Care (AHC) clients and their AHC-covered dependents

	January 2019	April 2019
Number of Employed Clients	112	90
Number Employed 0-91 Days with Firm	12	4
Number Employed 92-365 Days with Firm	29	24
Number Employed 366+ Days with Firm	71	62
Associated Apple Health Care Clients	245	190
Family Medical/Pregnant Women	35	27
Children's Medical and SCHIP	133	99
New Adult	75	62
Persons with Disabilities	2	2
Other Coverage	0	0
Monthly Medical and MH Expenditures - All Funds	\$75,292	\$59,563
General Fund-Federal	\$53,908	\$43,225
General Fund-State and Other Sources	\$21,384	\$16,338

# Non-client individuals with dependents with Apple Health Care coverage

	January 2019	April 2019
Number of Employed Non-Clients	43	41
Number Employed 0-91 Days with Firm	1	1
Number Employed 92-365 Days with Firm	4	4
Number Employed 366+ Days with Firm	38	36
Associated Apple Health Care Clients	72	66
Family Medical/Pregnant Women	1	1
Children's Medical and SCHIP	70	64
New Adult	1	1
Persons with Disabilities	0	0
Other Coverage	0	0
Monthly Medical and MH Expenditures - All Funds	\$13,631	\$12,551
General Fund-Federal	\$7,293	\$6,701
General Fund-State and Other Sources	\$6,338	\$5,850

# **TOTAL**

	January 2019	April 2019
Number of Employed Clients/Non-Clients	155	131
Number Employed 0-91 Days with Firm	13	5
Number Employed 92-365 Days with Firm	33	28
Number Employed 366+ Days with Firm	109	98
Associated Apple Health Care Clients	317	256
Family Medical/Pregnant Women	36	28
Children's Medical and SCHIP	203	163
New Adult	76	63
Persons with Disabilities	2	2
Other Coverage	0	0
Monthly Medical and MH Expenditures - All Funds	\$88,923	\$72,114
General Fund-Federal	\$61,201	\$49,926
General Fund-State and Other Sources	\$27,722	\$22,188

#### 185. ALORICA

### Clients and non-clients with dependents with Apple Health Care coverage, by type of coverage

Associated Apple Health Care clients and estimated medical and mental health expenditures PREPARED BY: DSHS Research and Data Analysis Division, September 2019

# Employed Apple Health Care (AHC) clients and their AHC-covered dependents

	January 2019	April 2019
Number of Employed Clients	114	105
Number Employed 0-91 Days with Firm	11	5
Number Employed 92-365 Days with Firm	36	31
Number Employed 366+ Days with Firm	67	69
Associated Apple Health Care Clients	247	222
Family Medical/Pregnant Women	29	21
Children's Medical and SCHIP	121	117
New Adult	94	82
Persons with Disabilities	2	2
Other Coverage	1	0
Monthly Medical and MH Expenditures - All Funds	\$79,910	\$69,773
General Fund-Federal	\$60,266	\$52,666
General Fund-State and Other Sources	\$19,644	\$17,106

# Non-client individuals with dependents with Apple Health Care coverage

	January 2019	April 2019
Number of Employed Non-Clients	31	34
Number Employed 0-91 Days with Firm	2	1
Number Employed 92-365 Days with Firm	2	3
Number Employed 366+ Days with Firm	27	30
Associated Apple Health Care Clients	43	50
Family Medical/Pregnant Women	0	1
Children's Medical and SCHIP	41	46
New Adult	2	3
Persons with Disabilities	0	0
Other Coverage	0	0
Monthly Medical and MH Expenditures - All Funds	\$8,412	\$10,205
General Fund-Federal	\$4,640	\$5,831
General Fund-State and Other Sources	\$3,772	\$4,374

# **TOTAL**

	January 2019	April 2019
Number of Employed Clients/Non-Clients	145	139
Number Employed 0-91 Days with Firm	13	6
Number Employed 92-365 Days with Firm	38	34
Number Employed 366+ Days with Firm	94	99
Associated Apple Health Care Clients	290	272
Family Medical/Pregnant Women	29	22
Children's Medical and SCHIP	162	163
New Adult	96	85
Persons with Disabilities	2	2
Other Coverage	1	0
Monthly Medical and MH Expenditures - All Funds	\$88,322	\$79,978
General Fund-Federal	\$64,906	\$58,497
General Fund-State and Other Sources	\$23,416	\$21,480

#### 186. CHIPOTLE MEXICAN GRILL

### Clients and non-clients with dependents with Apple Health Care coverage, by type of coverage

Associated Apple Health Care clients and estimated medical and mental health expenditures PREPARED BY: DSHS Research and Data Analysis Division, September 2019

### Employed Apple Health Care (AHC) clients and their AHC-covered dependents

	January 2019	April 2019
Number of Employed Clients	112	106
Number Employed 0-91 Days with Firm	13	6
Number Employed 92-365 Days with Firm	35	35
Number Employed 366+ Days with Firm	64	65
Associated Apple Health Care Clients	116	122
Family Medical/Pregnant Women	11	16
Children's Medical and SCHIP	33	41
New Adult	70	64
Persons with Disabilities	2	1
Other Coverage	0	0
Monthly Medical and MH Expenditures - All Funds	\$44,430	\$44,526
General Fund-Federal	\$37,393	\$36,083
General Fund-State and Other Sources	\$7,037	\$8,443

# Non-client individuals with dependents with Apple Health Care coverage

	January 2019	April 2019
Number of Employed Non-Clients	33	32
Number Employed 0-91 Days with Firm	1	0
Number Employed 92-365 Days with Firm	4	5
Number Employed 366+ Days with Firm	28	27
Associated Apple Health Care Clients	47	42
Family Medical/Pregnant Women	0	0
Children's Medical and SCHIP	45	40
New Adult	1	1
Persons with Disabilities	1	1
Other Coverage	0	0
Monthly Medical and MH Expenditures - All Funds	\$9,473	\$8,580
General Fund-Federal	\$5,079	\$4,741
General Fund-State and Other Sources	\$4,394	\$3,838

# **TOTAL**

	January 2019	April 2019
Number of Employed Clients/Non-Clients	145	138
Number Employed 0-91 Days with Firm	14	6
Number Employed 92-365 Days with Firm	39	40
Number Employed 366+ Days with Firm	92	92
Associated Apple Health Care Clients	163	164
Family Medical/Pregnant Women	11	16
Children's Medical and SCHIP	78	81
New Adult	71	65
Persons with Disabilities	3	2
Other Coverage	0	0
Monthly Medical and MH Expenditures - All Funds	\$53,903	\$53,106
General Fund-Federal	\$42,472	\$40,824
General Fund-State and Other Sources	\$11,431	\$12,281

#### 186. WHOLE FOODS

### Clients and non-clients with dependents with Apple Health Care coverage, by type of coverage

Associated Apple Health Care clients and estimated medical and mental health expenditures PREPARED BY: DSHS Research and Data Analysis Division, September 2019

# Employed Apple Health Care (AHC) clients and their AHC-covered dependents

	January 2019	April 2019
Number of Employed Clients	93	92
Number Employed 0-91 Days with Firm	12	0
Number Employed 92-365 Days with Firm	24	35
Number Employed 366+ Days with Firm	57	57
Associated Apple Health Care Clients	178	174
Family Medical/Pregnant Women	24	21
Children's Medical and SCHIP	77	76
New Adult	76	76
Persons with Disabilities	1	1
Other Coverage	0	0
Monthly Medical and MH Expenditures - All Funds	\$60,211	\$58,667
General Fund-Federal	\$46,585	\$45,812
General Fund-State and Other Sources	\$13,627	\$12,854

# Non-client individuals with dependents with Apple Health Care coverage

	January 2019	April 2019
Number of Employed Non-Clients	52	46
Number Employed 0-91 Days with Firm	2	0
Number Employed 92-365 Days with Firm	4	6
Number Employed 366+ Days with Firm	46	40
Associated Apple Health Care Clients	86	78
Family Medical/Pregnant Women	4	2
Children's Medical and SCHIP	81	75
New Adult	1	1
Persons with Disabilities	0	0
Other Coverage	0	0
Monthly Medical and MH Expenditures - All Funds	\$16,928	\$14,982
General Fund-Federal	\$8,989	\$8,021
General Fund-State and Other Sources	\$7,939	\$6,961

# **TOTAL**

	January 2019	April 2019
Number of Employed Clients/Non-Clients	145	138
Number Employed 0-91 Days with Firm	14	0
Number Employed 92-365 Days with Firm	28	41
Number Employed 366+ Days with Firm	103	97
Associated Apple Health Care Clients	264	252
Family Medical/Pregnant Women	28	23
Children's Medical and SCHIP	158	151
New Adult	77	77
Persons with Disabilities	1	1
Other Coverage	0	0
Monthly Medical and MH Expenditures - All Funds	\$77,140	\$73,649
General Fund-Federal	\$55,574	\$53,833
General Fund-State and Other Sources	\$21,566	\$19,816

#### 188. MATSON FRUIT COMPANY

### Clients and non-clients with dependents with Apple Health Care coverage, by type of coverage

Associated Apple Health Care clients and estimated medical and mental health expenditures PREPARED BY: DSHS Research and Data Analysis Division, September 2019

# Employed Apple Health Care (AHC) clients and their AHC-covered dependents

	January 2019	April 2019
Number of Employed Clients	68	62
Number Employed 0-91 Days with Firm	8	1
Number Employed 92-365 Days with Firm	15	20
Number Employed 366+ Days with Firm	45	41
Associated Apple Health Care Clients	145	138
Family Medical/Pregnant Women	18	13
Children's Medical and SCHIP	77	74
New Adult	49	50
Persons with Disabilities	1	1
Other Coverage	0	0
Monthly Medical and MH Expenditures - All Funds	\$45,076	\$42,842
General Fund-Federal	\$32,905	\$32,149
General Fund-State and Other Sources	\$12,171	\$10,693

# Non-client individuals with dependents with Apple Health Care coverage

	January 2019	April 2019
Number of Employed Non-Clients	78	72
Number Employed 0-91 Days with Firm	3	2
Number Employed 92-365 Days with Firm	4	7
Number Employed 366+ Days with Firm	71	63
Associated Apple Health Care Clients	131	123
Family Medical/Pregnant Women	3	2
Children's Medical and SCHIP	126	120
New Adult	2	1
Persons with Disabilities	0	0
Other Coverage	0	0
Monthly Medical and MH Expenditures - All Funds	\$25,000	\$23,043
General Fund-Federal	\$13,363	\$12,037
General Fund-State and Other Sources	\$11,637	\$11,006

# **TOTAL**

	January 2019	April 2019
Number of Employed Clients/Non-Clients	146	134
Number Employed 0-91 Days with Firm	11	3
Number Employed 92-365 Days with Firm	19	27
Number Employed 366+ Days with Firm	116	104
Associated Apple Health Care Clients	276	261
Family Medical/Pregnant Women	21	15
Children's Medical and SCHIP	203	194
New Adult	51	51
Persons with Disabilities	1	1
Other Coverage	0	0
Monthly Medical and MH Expenditures - All Funds	\$70,076	\$65,885
General Fund-Federal	\$46,268	\$44,186
General Fund-State and Other Sources	\$23,808	\$21,699

#### **189. CIRCLE K**

### Clients and non-clients with dependents with Apple Health Care coverage, by type of coverage

Associated Apple Health Care clients and estimated medical and mental health expenditures PREPARED BY: DSHS Research and Data Analysis Division, September 2019

# Employed Apple Health Care (AHC) clients and their AHC-covered dependents

	January 2019	April 2019
Number of Employed Clients	117	98
Number Employed 0-91 Days with Firm	9	7
Number Employed 92-365 Days with Firm	52	32
Number Employed 366+ Days with Firm	56	59
Associated Apple Health Care Clients	246	221
Family Medical/Pregnant Women	25	23
Children's Medical and SCHIP	118	110
New Adult	103	86
Persons with Disabilities	0	0
Other Coverage	0	2
Monthly Medical and MH Expenditures - All Funds	\$79,666	\$70,138
General Fund-Federal	\$62,166	\$53,575
General Fund-State and Other Sources	\$17,500	\$16,563

# Non-client individuals with dependents with Apple Health Care coverage

	January 2019	April 2019
Number of Employed Non-Clients	30	33
Number Employed 0-91 Days with Firm	0	1
Number Employed 92-365 Days with Firm	5	6
Number Employed 366+ Days with Firm	25	26
Associated Apple Health Care Clients	44	48
Family Medical/Pregnant Women	0	0
Children's Medical and SCHIP	39	43
New Adult	5	5
Persons with Disabilities	0	0
Other Coverage	0	0
Monthly Medical and MH Expenditures - All Funds	\$9,345	\$10,077
General Fund-Federal	\$5,913	\$6,279
General Fund-State and Other Sources	\$3,432	\$3,798

# **TOTAL**

	January 2019	April 2019
Number of Employed Clients/Non-Clients	147	131
Number Employed 0-91 Days with Firm	9	8
Number Employed 92-365 Days with Firm	57	38
Number Employed 366+ Days with Firm	81	85
Associated Apple Health Care Clients	290	269
Family Medical/Pregnant Women	25	23
Children's Medical and SCHIP	157	153
New Adult	108	91
Persons with Disabilities	0	0
Other Coverage	0	2
Monthly Medical and MH Expenditures - All Funds	\$89,011	\$80,215
General Fund-Federal	\$68,079	\$59,854
General Fund-State and Other Sources	\$20,932	\$20,361

#### 189. LIFE CARE CENTERS OF AMERICA

### Clients and non-clients with dependents with Apple Health Care coverage, by type of coverage

Associated Apple Health Care clients and estimated medical and mental health expenditures PREPARED BY: DSHS Research and Data Analysis Division, September 2019

### Employed Apple Health Care (AHC) clients and their AHC-covered dependents

	January 2019	April 2019
Number of Employed Clients	81	81
Number Employed 0-91 Days with Firm	2	4
Number Employed 92-365 Days with Firm	28	21
Number Employed 366+ Days with Firm	51	56
Associated Apple Health Care Clients	188	191
Family Medical/Pregnant Women	19	18
Children's Medical and SCHIP	103	106
New Adult	62	63
Persons with Disabilities	4	4
Other Coverage	0	0
Monthly Medical and MH Expenditures - All Funds	\$58,439	\$58,986
General Fund-Federal	\$42,663	\$43,153
General Fund-State and Other Sources	\$15,776	\$15,833

# Non-client individuals with dependents with Apple Health Care coverage

	January 2019	April 2019
Number of Employed Non-Clients	55	61
Number Employed 0-91 Days with Firm	1	1
Number Employed 92-365 Days with Firm	7	6
Number Employed 366+ Days with Firm	47	54
Associated Apple Health Care Clients	87	93
Family Medical/Pregnant Women	3	1
Children's Medical and SCHIP	81	90
New Adult	3	2
Persons with Disabilities	0	0
Other Coverage	0	0
Monthly Medical and MH Expenditures - All Funds	\$17,419	\$17,699
General Fund-Federal	\$9,725	\$9,674
General Fund-State and Other Sources	\$7,694	\$8,025

# **TOTAL**

	January 2019	April 2019
Number of Employed Clients/Non-Clients	136	142
Number Employed 0-91 Days with Firm	3	5
Number Employed 92-365 Days with Firm	35	27
Number Employed 366+ Days with Firm	98	110
Associated Apple Health Care Clients	275	284
Family Medical/Pregnant Women	22	19
Children's Medical and SCHIP	184	196
New Adult	65	65
Persons with Disabilities	4	4
Other Coverage	0	0
Monthly Medical and MH Expenditures - All Funds	\$75,858	\$76,685
General Fund-Federal	\$52,388	\$52,827
General Fund-State and Other Sources	\$23,470	\$23,858

#### 191. CHEHALIS TRIBE

### Clients and non-clients with dependents with Apple Health Care coverage, by type of coverage

Associated Apple Health Care clients and estimated medical and mental health expenditures PREPARED BY: DSHS Research and Data Analysis Division, September 2019

# Employed Apple Health Care (AHC) clients and their AHC-covered dependents

	January 2019	April 2019
Number of Employed Clients	63	62
Number Employed 0-91 Days with Firm	2	2
Number Employed 92-365 Days with Firm	26	20
Number Employed 366+ Days with Firm	35	40
Associated Apple Health Care Clients	141	144
Family Medical/Pregnant Women	17	14
Children's Medical and SCHIP	79	78
New Adult	41	48
Persons with Disabilities	4	4
Other Coverage	0	0
Monthly Medical and MH Expenditures - All Funds	\$43,650	\$45,267
General Fund-Federal	\$30,715	\$33,041
General Fund-State and Other Sources	\$12,935	\$12,226

# Non-client individuals with dependents with Apple Health Care coverage

	January 2019	April 2019
Number of Employed Non-Clients	79	73
Number Employed 0-91 Days with Firm	0	0
Number Employed 92-365 Days with Firm	4	4
Number Employed 366+ Days with Firm	75	69
Associated Apple Health Care Clients	141	130
Family Medical/Pregnant Women	3	3
Children's Medical and SCHIP	134	125
New Adult	3	1
Persons with Disabilities	0	0
Other Coverage	1	1
Monthly Medical and MH Expenditures - All Funds	\$27,348	\$24,768
General Fund-Federal	\$14,983	\$13,338
General Fund-State and Other Sources	\$12,364	\$11,430

# **TOTAL**

	January 2019	April 2019
Number of Employed Clients/Non-Clients	142	135
Number Employed 0-91 Days with Firm	2	2
Number Employed 92-365 Days with Firm	30	24
Number Employed 366+ Days with Firm	110	109
Associated Apple Health Care Clients	282	274
Family Medical/Pregnant Women	20	17
Children's Medical and SCHIP	213	203
New Adult	44	49
Persons with Disabilities	4	4
Other Coverage	1	1
Monthly Medical and MH Expenditures - All Funds	\$70,997	\$70,035
General Fund-Federal	\$45,698	\$46,379
General Fund-State and Other Sources	\$25,299	\$23,656

#### 191. FLYNN RESTAURANT GROUP

### Clients and non-clients with dependents with Apple Health Care coverage, by type of coverage

Associated Apple Health Care clients and estimated medical and mental health expenditures PREPARED BY: DSHS Research and Data Analysis Division, September 2019

### Employed Apple Health Care (AHC) clients and their AHC-covered dependents

	January 2019	April 2019
Number of Employed Clients	101	102
Number Employed 0-91 Days with Firm	5	8
Number Employed 92-365 Days with Firm	34	27
Number Employed 366+ Days with Firm	62	67
Associated Apple Health Care Clients	174	175
Family Medical/Pregnant Women	18	22
Children's Medical and SCHIP	83	81
New Adult	66	65
Persons with Disabilities	7	7
Other Coverage	0	0
Monthly Medical and MH Expenditures - All Funds	\$59,575	\$60,572
General Fund-Federal	\$44,098	\$44,380
General Fund-State and Other Sources	\$15,477	\$16,192

# Non-client individuals with dependents with Apple Health Care coverage

	January 2019	April 2019
Number of Employed Non-Clients	36	38
Number Employed 0-91 Days with Firm	2	1
Number Employed 92-365 Days with Firm	4	6
Number Employed 366+ Days with Firm	30	31
Associated Apple Health Care Clients	61	64
Family Medical/Pregnant Women	0	0
Children's Medical and SCHIP	60	63
New Adult	1	1
Persons with Disabilities	0	0
Other Coverage	0	0
Monthly Medical and MH Expenditures - All Funds	\$11,361	\$11,914
General Fund-Federal	\$5,945	\$6,382
General Fund-State and Other Sources	\$5,416	\$5,532

# **TOTAL**

	January 2019	April 2019
Number of Employed Clients/Non-Clients	137	140
Number Employed 0-91 Days with Firm	7	9
Number Employed 92-365 Days with Firm	38	33
Number Employed 366+ Days with Firm	92	98
Associated Apple Health Care Clients	235	239
Family Medical/Pregnant Women	18	22
Children's Medical and SCHIP	143	144
New Adult	67	66
Persons with Disabilities	7	7
Other Coverage	0	0
Monthly Medical and MH Expenditures - All Funds	\$70,936	\$72,487
General Fund-Federal	\$50,043	\$50,763
General Fund-State and Other Sources	\$20,893	\$21,724

#### 191. HYATT HOTELS CORPORATION

### Clients and non-clients with dependents with Apple Health Care coverage, by type of coverage

Associated Apple Health Care clients and estimated medical and mental health expenditures PREPARED BY: DSHS Research and Data Analysis Division, September 2019

### Employed Apple Health Care (AHC) clients and their AHC-covered dependents

	January 2019	April 2019
Number of Employed Clients	60	72
Number Employed 0-91 Days with Firm	5	10
Number Employed 92-365 Days with Firm	13	21
Number Employed 366+ Days with Firm	42	41
Associated Apple Health Care Clients	156	161
Family Medical/Pregnant Women	14	23
Children's Medical and SCHIP	88	86
New Adult	51	49
Persons with Disabilities	3	3
Other Coverage	0	0
Monthly Medical and MH Expenditures - All Funds	\$47,567	\$50,372
General Fund-Federal	\$34,842	\$35,837
General Fund-State and Other Sources	\$12,725	\$14,535

# Non-client individuals with dependents with Apple Health Care coverage

	January 2019	April 2019
Number of Employed Non-Clients	72	73
Number Employed 0-91 Days with Firm	0	1
Number Employed 92-365 Days with Firm	6	4
Number Employed 366+ Days with Firm	66	68
Associated Apple Health Care Clients	110	116
Family Medical/Pregnant Women	0	1
Children's Medical and SCHIP	107	113
New Adult	1	0
Persons with Disabilities	1	1
Other Coverage	1	1
Monthly Medical and MH Expenditures - All Funds	\$20,877	\$22,043
General Fund-Federal	\$11,383	\$11,567
General Fund-State and Other Sources	\$9,494	\$10,476

# **TOTAL**

	January 2019	April 2019
Number of Employed Clients/Non-Clients	132	145
Number Employed 0-91 Days with Firm	5	11
Number Employed 92-365 Days with Firm	19	25
Number Employed 366+ Days with Firm	108	109
Associated Apple Health Care Clients	266	277
Family Medical/Pregnant Women	14	24
Children's Medical and SCHIP	195	199
New Adult	52	49
Persons with Disabilities	4	4
Other Coverage	1	1
Monthly Medical and MH Expenditures - All Funds	\$68,444	\$72,415
General Fund-Federal	\$46,225	\$47,404
General Fund-State and Other Sources	\$22,219	\$25,011

#### 194. CKE RESTAURANTS INC

### Clients and non-clients with dependents with Apple Health Care coverage, by type of coverage

Associated Apple Health Care clients and estimated medical and mental health expenditures PREPARED BY: DSHS Research and Data Analysis Division, September 2019

# Employed Apple Health Care (AHC) clients and their AHC-covered dependents

	January 2019	April 2019
Number of Employed Clients	107	95
Number Employed 0-91 Days with Firm	15	12
Number Employed 92-365 Days with Firm	38	38
Number Employed 366+ Days with Firm	54	45
Associated Apple Health Care Clients	153	137
Family Medical/Pregnant Women	24	21
Children's Medical and SCHIP	62	60
New Adult	66	54
Persons with Disabilities	1	2
Other Coverage	0	0
Monthly Medical and MH Expenditures - All Funds	\$53,089	\$47,010
General Fund-Federal	\$40,798	\$35,157
General Fund-State and Other Sources	\$12,290	\$11,853

# Non-client individuals with dependents with Apple Health Care coverage

	January 2019	April 2019
Number of Employed Non-Clients	37	37
Number Employed 0-91 Days with Firm	2	0
Number Employed 92-365 Days with Firm	2	4
Number Employed 366+ Days with Firm	33	33
Associated Apple Health Care Clients	48	49
Family Medical/Pregnant Women	1	1
Children's Medical and SCHIP	45	47
New Adult	2	1
Persons with Disabilities	0	0
Other Coverage	0	0
Monthly Medical and MH Expenditures - All Funds	\$9,538	\$9,453
General Fund-Federal	\$5,198	\$4,939
General Fund-State and Other Sources	\$4,340	\$4,514

# **TOTAL**

	January 2019	April 2019
Number of Employed Clients/Non-Clients	144	132
Number Employed 0-91 Days with Firm	17	12
Number Employed 92-365 Days with Firm	40	42
Number Employed 366+ Days with Firm	87	78
Associated Apple Health Care Clients	201	186
Family Medical/Pregnant Women	25	22
Children's Medical and SCHIP	107	107
New Adult	68	55
Persons with Disabilities	1	2
Other Coverage	0	0
Monthly Medical and MH Expenditures - All Funds	\$62,627	\$56,463
General Fund-Federal	\$45,997	\$40,096
General Fund-State and Other Sources	\$16,631	\$16,367

#### 194. FEDERAL WAY SCHOOL DISTRICT

### Clients and non-clients with dependents with Apple Health Care coverage, by type of coverage

Associated Apple Health Care clients and estimated medical and mental health expenditures PREPARED BY: DSHS Research and Data Analysis Division, September 2019

### Employed Apple Health Care (AHC) clients and their AHC-covered dependents

	January 2019	April 2019
Number of Employed Clients	84	81
Number Employed 0-91 Days with Firm	3	0
Number Employed 92-365 Days with Firm	17	13
Number Employed 366+ Days with Firm	64	68
Associated Apple Health Care Clients	184	188
Family Medical/Pregnant Women	16	17
Children's Medical and SCHIP	102	104
New Adult	63	64
Persons with Disabilities	3	3
Other Coverage	0	0
Monthly Medical and MH Expenditures - All Funds	\$57,019	\$58,291
General Fund-Federal	\$42,113	\$42,966
General Fund-State and Other Sources	\$14,906	\$15,325

# Non-client individuals with dependents with Apple Health Care coverage

	January 2019	April 2019
Number of Employed Non-Clients	54	57
Number Employed 0-91 Days with Firm	1	0
Number Employed 92-365 Days with Firm	3	4
Number Employed 366+ Days with Firm	50	53
Associated Apple Health Care Clients	80	80
Family Medical/Pregnant Women	0	1
Children's Medical and SCHIP	74	73
New Adult	6	6
Persons with Disabilities	0	0
Other Coverage	0	0
Monthly Medical and MH Expenditures - All Funds	\$16,075	\$16,336
General Fund-Federal	\$9,860	\$10,016
General Fund-State and Other Sources	\$6,215	\$6,320

# **TOTAL**

	January 2019	April 2019
Number of Employed Clients/Non-Clients	138	138
Number Employed 0-91 Days with Firm	4	0
Number Employed 92-365 Days with Firm	20	17
Number Employed 366+ Days with Firm	114	121
Associated Apple Health Care Clients	264	268
Family Medical/Pregnant Women	16	18
Children's Medical and SCHIP	176	177
New Adult	69	70
Persons with Disabilities	3	3
Other Coverage	0	0
Monthly Medical and MH Expenditures - All Funds	\$73,094	\$74,627
General Fund-Federal	\$51,973	\$52,982
General Fund-State and Other Sources	\$21,121	\$21,645

#### 196. ACE HARDWARE CORPORATION

### Clients and non-clients with dependents with Apple Health Care coverage, by type of coverage

Associated Apple Health Care clients and estimated medical and mental health expenditures PREPARED BY: DSHS Research and Data Analysis Division, September 2019

### Employed Apple Health Care (AHC) clients and their AHC-covered dependents

	January 2019	April 2019
Number of Employed Clients	90	90
Number Employed 0-91 Days with Firm	10	9
Number Employed 92-365 Days with Firm	24	22
Number Employed 366+ Days with Firm	56	59
Associated Apple Health Care Clients	173	169
Family Medical/Pregnant Women	21	21
Children's Medical and SCHIP	77	73
New Adult	71	72
Persons with Disabilities	4	3
Other Coverage	0	0
Monthly Medical and MH Expenditures - All Funds	\$59,297	\$58,084
General Fund-Federal	\$45,043	\$44,654
General Fund-State and Other Sources	\$14,254	\$13,431

# Non-client individuals with dependents with Apple Health Care coverage

	January 2019	April 2019
Number of Employed Non-Clients	48	45
Number Employed 0-91 Days with Firm	0	0
Number Employed 92-365 Days with Firm	3	2
Number Employed 366+ Days with Firm	45	43
Associated Apple Health Care Clients	93	90
Family Medical/Pregnant Women	1	1
Children's Medical and SCHIP	86	86
New Adult	6	3
Persons with Disabilities	0	0
Other Coverage	0	0
Monthly Medical and MH Expenditures - All Funds	\$18,698	\$17,409
General Fund-Federal	\$11,250	\$9,772
General Fund-State and Other Sources	\$7,449	\$7,637

# **TOTAL**

	January 2019	April 2019
Number of Employed Clients/Non-Clients	138	135
Number Employed 0-91 Days with Firm	10	9
Number Employed 92-365 Days with Firm	27	24
Number Employed 366+ Days with Firm	101	102
Associated Apple Health Care Clients	266	259
Family Medical/Pregnant Women	22	22
Children's Medical and SCHIP	163	159
New Adult	77	75
Persons with Disabilities	4	3
Other Coverage	0	0
Monthly Medical and MH Expenditures - All Funds	\$77,995	\$75,493
General Fund-Federal	\$56,293	\$54,426
General Fund-State and Other Sources	\$21,702	\$21,067

#### 196. CONFLUENCE HEALTH

# Clients and non-clients with dependents with Apple Health Care coverage, by type of coverage

Associated Apple Health Care clients and estimated medical and mental health expenditures PREPARED BY: DSHS Research and Data Analysis Division, September 2019

# Employed Apple Health Care (AHC) clients and their AHC-covered dependents

	January 2019	April 2019
Number of Employed Clients	53	58
Number Employed 0-91 Days with Firm	2	3
Number Employed 92-365 Days with Firm	8	7
Number Employed 366+ Days with Firm	43	48
Associated Apple Health Care Clients	144	157
Family Medical/Pregnant Women	16	15
Children's Medical and SCHIP	91	99
New Adult	37	43
Persons with Disabilities	0	0
Other Coverage	0	0
Monthly Medical and MH Expenditures - All Funds	\$40,631	\$44,362
General Fund-Federal	\$28,364	\$31,505
General Fund-State and Other Sources	\$12,267	\$12,857

# Non-client individuals with dependents with Apple Health Care coverage

	January 2019	April 2019
Number of Employed Non-Clients	81	81
Number Employed 0-91 Days with Firm	0	2
Number Employed 92-365 Days with Firm	4	3
Number Employed 366+ Days with Firm	77	76
Associated Apple Health Care Clients	137	132
Family Medical/Pregnant Women	0	0
Children's Medical and SCHIP	136	131
New Adult	1	1
Persons with Disabilities	0	0
Other Coverage	0	0
Monthly Medical and MH Expenditures - All Funds	\$25,105	\$24,208
General Fund-Federal	\$13,473	\$12,972
General Fund-State and Other Sources	\$11,632	\$11,236

# **TOTAL**

	January 2019	April 2019
Number of Employed Clients/Non-Clients	134	139
Number Employed 0-91 Days with Firm	2	5
Number Employed 92-365 Days with Firm	12	10
Number Employed 366+ Days with Firm	120	124
Associated Apple Health Care Clients	281	289
Family Medical/Pregnant Women	16	15
Children's Medical and SCHIP	227	230
New Adult	38	44
Persons with Disabilities	0	0
Other Coverage	0	0
Monthly Medical and MH Expenditures - All Funds	\$65,736	\$68,570
General Fund-Federal	\$41,837	\$44,477
General Fund-State and Other Sources	\$23,899	\$24,093

#### 198. CENTERPLATE

### Clients and non-clients with dependents with Apple Health Care coverage, by type of coverage

Associated Apple Health Care clients and estimated medical and mental health expenditures PREPARED BY: DSHS Research and Data Analysis Division, September 2019

# Employed Apple Health Care (AHC) clients and their AHC-covered dependents

	January 2019	April 2019
Number of Employed Clients	114	106
Number Employed 0-91 Days with Firm	7	9
Number Employed 92-365 Days with Firm	45	32
Number Employed 366+ Days with Firm	62	65
Associated Apple Health Care Clients	176	152
Family Medical/Pregnant Women	23	19
Children's Medical and SCHIP	66	50
New Adult	83	79
Persons with Disabilities	4	4
Other Coverage	0	0
Monthly Medical and MH Expenditures - All Funds	\$63,147	\$56,595
General Fund-Federal	\$49,570	\$45,427
General Fund-State and Other Sources	\$13,577	\$11,168

# Non-client individuals with dependents with Apple Health Care coverage

	January 2019	April 2019
Number of Employed Non-Clients	24	27
Number Employed 0-91 Days with Firm	0	1
Number Employed 92-365 Days with Firm	5	3
Number Employed 366+ Days with Firm	19	23
Associated Apple Health Care Clients	37	44
Family Medical/Pregnant Women	1	1
Children's Medical and SCHIP	34	41
New Adult	1	1
Persons with Disabilities	1	1
Other Coverage	0	0
Monthly Medical and MH Expenditures - All Funds	\$8,010	\$9,264
General Fund-Federal	\$4,248	\$4,953
General Fund-State and Other Sources	\$3,762	\$4,311

# **TOTAL**

	January 2019	April 2019
Number of Employed Clients/Non-Clients	138	133
Number Employed 0-91 Days with Firm	7	10
Number Employed 92-365 Days with Firm	50	35
Number Employed 366+ Days with Firm	81	88
Associated Apple Health Care Clients	213	196
Family Medical/Pregnant Women	24	20
Children's Medical and SCHIP	100	91
New Adult	84	80
Persons with Disabilities	5	5
Other Coverage	0	0
Monthly Medical and MH Expenditures - All Funds	\$71,157	\$65,859
General Fund-Federal	\$53,818	\$50,380
General Fund-State and Other Sources	\$17,339	\$15,479

#### 199. MOTEL 6

### Clients and non-clients with dependents with Apple Health Care coverage, by type of coverage

Associated Apple Health Care clients and estimated medical and mental health expenditures PREPARED BY: DSHS Research and Data Analysis Division, September 2019

# Employed Apple Health Care (AHC) clients and their AHC-covered dependents

	January 2019	April 2019
Number of Employed Clients	85	84
Number Employed 0-91 Days with Firm	11	17
Number Employed 92-365 Days with Firm	29	20
Number Employed 366+ Days with Firm	45	47
Associated Apple Health Care Clients	183	179
Family Medical/Pregnant Women	29	28
Children's Medical and SCHIP	100	97
New Adult	54	54
Persons with Disabilities	0	0
Other Coverage	0	0
Monthly Medical and MH Expenditures - All Funds	\$55,867	\$54,864
General Fund-Federal	\$39,642	\$39,141
General Fund-State and Other Sources	\$16,225	\$15,723

# Non-client individuals with dependents with Apple Health Care coverage

	January 2019	April 2019
Number of Employed Non-Clients	50	51
Number Employed 0-91 Days with Firm	0	0
Number Employed 92-365 Days with Firm	6	6
Number Employed 366+ Days with Firm	44	45
Associated Apple Health Care Clients	87	91
Family Medical/Pregnant Women	0	0
Children's Medical and SCHIP	85	89
New Adult	2	2
Persons with Disabilities	0	0
Other Coverage	0	0
Monthly Medical and MH Expenditures - All Funds	\$16,245	\$16,987
General Fund-Federal	\$8,324	\$8,669
General Fund-State and Other Sources	\$7,920	\$8,317

# **TOTAL**

	January 2019	April 2019
Number of Employed Clients/Non-Clients	135	135
Number Employed 0-91 Days with Firm	11	17
Number Employed 92-365 Days with Firm	35	26
Number Employed 366+ Days with Firm	89	92
Associated Apple Health Care Clients	270	270
Family Medical/Pregnant Women	29	28
Children's Medical and SCHIP	185	186
New Adult	56	56
Persons with Disabilities	0	0
Other Coverage	0	0
Monthly Medical and MH Expenditures - All Funds	\$72,112	\$71,851
General Fund-Federal	\$47,967	\$47,810
General Fund-State and Other Sources	\$24,145	\$24,041

#### 200. JPMORGAN CHASE & CO

### Clients and non-clients with dependents with Apple Health Care coverage, by type of coverage

Associated Apple Health Care clients and estimated medical and mental health expenditures PREPARED BY: DSHS Research and Data Analysis Division, September 2019

### Employed Apple Health Care (AHC) clients and their AHC-covered dependents

	January 2019	April 2019
Number of Employed Clients	59	48
Number Employed 0-91 Days with Firm	1	2
Number Employed 92-365 Days with Firm	8	7
Number Employed 366+ Days with Firm	50	39
Associated Apple Health Care Clients	136	107
Family Medical/Pregnant Women	20	11
Children's Medical and SCHIP	71	56
New Adult	45	40
Persons with Disabilities	0	0
Other Coverage	0	0
Monthly Medical and MH Expenditures - All Funds	\$42,369	\$33,279
General Fund-Federal	\$31,046	\$25,417
General Fund-State and Other Sources	\$11,323	\$7,862

# Non-client individuals with dependents with Apple Health Care coverage

	January 2019	April 2019
Number of Employed Non-Clients	74	84
Number Employed 0-91 Days with Firm	0	0
Number Employed 92-365 Days with Firm	0	2
Number Employed 366+ Days with Firm	74	82
Associated Apple Health Care Clients	121	139
Family Medical/Pregnant Women	1	1
Children's Medical and SCHIP	118	135
New Adult	2	3
Persons with Disabilities	0	0
Other Coverage	0	0
Monthly Medical and MH Expenditures - All Funds	\$22,808	\$26,288
General Fund-Federal	\$12,281	\$14,472
General Fund-State and Other Sources	\$10,527	\$11,816

# **TOTAL**

	January 2019	April 2019
Number of Employed Clients/Non-Clients	133	132
Number Employed 0-91 Days with Firm	1	2
Number Employed 92-365 Days with Firm	8	9
Number Employed 366+ Days with Firm	124	121
Associated Apple Health Care Clients	257	246
Family Medical/Pregnant Women	21	12
Children's Medical and SCHIP	189	191
New Adult	47	43
Persons with Disabilities	0	0
Other Coverage	0	0
Monthly Medical and MH Expenditures - All Funds	\$65,177	\$59,568
General Fund-Federal	\$43,327	\$39,889
General Fund-State and Other Sources	\$21,850	\$19,678

#### 201. COMMUNITY HEALTH CARE

### Clients and non-clients with dependents with Apple Health Care coverage, by type of coverage

Associated Apple Health Care clients and estimated medical and mental health expenditures PREPARED BY: DSHS Research and Data Analysis Division, September 2019

### Employed Apple Health Care (AHC) clients and their AHC-covered dependents

	January 2019	April 2019
Number of Employed Clients	48	49
Number Employed 0-91 Days with Firm	2	5
Number Employed 92-365 Days with Firm	18	11
Number Employed 366+ Days with Firm	28	33
Associated Apple Health Care Clients	144	146
Family Medical/Pregnant Women	21	21
Children's Medical and SCHIP	98	98
New Adult	25	27
Persons with Disabilities	0	0
Other Coverage	0	0
Monthly Medical and MH Expenditures - All Funds	\$38,770	\$39,674
General Fund-Federal	\$24,806	\$25,691
General Fund-State and Other Sources	\$13,965	\$13,983

# Non-client individuals with dependents with Apple Health Care coverage

	January 2019	April 2019
Number of Employed Non-Clients	79	81
Number Employed 0-91 Days with Firm	0	0
Number Employed 92-365 Days with Firm	5	5
Number Employed 366+ Days with Firm	74	76
Associated Apple Health Care Clients	151	157
Family Medical/Pregnant Women	0	0
Children's Medical and SCHIP	150	156
New Adult	1	1
Persons with Disabilities	0	0
Other Coverage	0	0
Monthly Medical and MH Expenditures - All Funds	\$27,678	\$28,805
General Fund-Federal	\$14,734	\$15,219
General Fund-State and Other Sources	\$12,945	\$13,586

# **TOTAL**

	January 2019	April 2019
Number of Employed Clients/Non-Clients	127	130
Number Employed 0-91 Days with Firm	2	5
Number Employed 92-365 Days with Firm	23	16
Number Employed 366+ Days with Firm	102	109
Associated Apple Health Care Clients	295	303
Family Medical/Pregnant Women	21	21
Children's Medical and SCHIP	248	254
New Adult	26	28
Persons with Disabilities	0	0
Other Coverage	0	0
Monthly Medical and MH Expenditures - All Funds	\$66,449	\$68,479
General Fund-Federal	\$39,540	\$40,910
General Fund-State and Other Sources	\$26,909	\$27,569

#### **202. CLARK COLLEGE**

### Clients and non-clients with dependents with Apple Health Care coverage, by type of coverage

Associated Apple Health Care clients and estimated medical and mental health expenditures PREPARED BY: DSHS Research and Data Analysis Division, September 2019

# Employed Apple Health Care (AHC) clients and their AHC-covered dependents

	January 2019	April 2019
Number of Employed Clients	104	108
Number Employed 0-91 Days with Firm	9	4
Number Employed 92-365 Days with Firm	29	30
Number Employed 366+ Days with Firm	66	74
Associated Apple Health Care Clients	133	135
Family Medical/Pregnant Women	16	19
Children's Medical and SCHIP	33	34
New Adult	81	79
Persons with Disabilities	3	3
Other Coverage	0	0
Monthly Medical and MH Expenditures - All Funds	\$52,555	\$53,197
General Fund-Federal	\$43,841	\$43,728
General Fund-State and Other Sources	\$8,715	\$9,469

# Non-client individuals with dependents with Apple Health Care coverage

	January 2019	April 2019
Number of Employed Non-Clients	21	20
Number Employed 0-91 Days with Firm	0	1
Number Employed 92-365 Days with Firm	2	0
Number Employed 366+ Days with Firm	19	19
Associated Apple Health Care Clients	35	31
Family Medical/Pregnant Women	1	0
Children's Medical and SCHIP	34	31
New Adult	0	0
Persons with Disabilities	0	0
Other Coverage	0	0
Monthly Medical and MH Expenditures - All Funds	\$6,624	\$5,658
General Fund-Federal	\$3,468	\$2,881
General Fund-State and Other Sources	\$3,156	\$2,777

# **TOTAL**

	January 2019	April 2019
Number of Employed Clients/Non-Clients	125	128
Number Employed 0-91 Days with Firm	9	5
Number Employed 92-365 Days with Firm	31	30
Number Employed 366+ Days with Firm	85	93
Associated Apple Health Care Clients	168	166
Family Medical/Pregnant Women	17	19
Children's Medical and SCHIP	67	65
New Adult	81	79
Persons with Disabilities	3	3
Other Coverage	0	0
Monthly Medical and MH Expenditures - All Funds	\$59,180	\$58,855
General Fund-Federal	\$47,309	\$46,609
General Fund-State and Other Sources	\$11,870	\$12,246

#### 202. SENIOR LIFE RESOURCES

### Clients and non-clients with dependents with Apple Health Care coverage, by type of coverage

Associated Apple Health Care clients and estimated medical and mental health expenditures PREPARED BY: DSHS Research and Data Analysis Division, September 2019

# Employed Apple Health Care (AHC) clients and their AHC-covered dependents

	January 2019	April 2019
Number of Employed Clients	73	78
Number Employed 0-91 Days with Firm	2	6
Number Employed 92-365 Days with Firm	11	8
Number Employed 366+ Days with Firm	60	64
Associated Apple Health Care Clients	147	170
Family Medical/Pregnant Women	11	11
Children's Medical and SCHIP	80	92
New Adult	55	65
Persons with Disabilities	1	2
Other Coverage	0	0
Monthly Medical and MH Expenditures - All Funds	\$45,375	\$52,375
General Fund-Federal	\$34,613	\$40,281
General Fund-State and Other Sources	\$10,762	\$12,094

# Non-client individuals with dependents with Apple Health Care coverage

	January 2019	April 2019
Number of Employed Non-Clients	48	54
Number Employed 0-91 Days with Firm	0	1
Number Employed 92-365 Days with Firm	4	5
Number Employed 366+ Days with Firm	44	48
Associated Apple Health Care Clients	60	70
Family Medical/Pregnant Women	1	0
Children's Medical and SCHIP	57	67
New Adult	2	3
Persons with Disabilities	0	0
Other Coverage	0	0
Monthly Medical and MH Expenditures - All Funds	\$11,740	\$13,560
General Fund-Federal	\$6,460	\$7,613
General Fund-State and Other Sources	\$5,280	\$5,947

# **TOTAL**

	January 2019	April 2019
Number of Employed Clients/Non-Clients	121	132
Number Employed 0-91 Days with Firm	2	7
Number Employed 92-365 Days with Firm	15	13
Number Employed 366+ Days with Firm	104	112
Associated Apple Health Care Clients	207	240
Family Medical/Pregnant Women	12	11
Children's Medical and SCHIP	137	159
New Adult	57	68
Persons with Disabilities	1	2
Other Coverage	0	0
Monthly Medical and MH Expenditures - All Funds	\$57,114	\$65,934
General Fund-Federal	\$41,073	\$47,894
General Fund-State and Other Sources	\$16,042	\$18,040

#### **204. ALLAN BROTHERS**

### Clients and non-clients with dependents with Apple Health Care coverage, by type of coverage

Associated Apple Health Care clients and estimated medical and mental health expenditures PREPARED BY: DSHS Research and Data Analysis Division, September 2019

# Employed Apple Health Care (AHC) clients and their AHC-covered dependents

	January 2019	April 2019
Number of Employed Clients	52	47
Number Employed 0-91 Days with Firm	4	5
Number Employed 92-365 Days with Firm	13	9
Number Employed 366+ Days with Firm	35	33
Associated Apple Health Care Clients	121	108
Family Medical/Pregnant Women	13	15
Children's Medical and SCHIP	70	61
New Adult	38	32
Persons with Disabilities	0	0
Other Coverage	0	0
Monthly Medical and MH Expenditures - All Funds	\$35,843	\$32,392
General Fund-Federal	\$26,104	\$23,078
General Fund-State and Other Sources	\$9,739	\$9,314

# Non-client individuals with dependents with Apple Health Care coverage

	January 2019	April 2019
Number of Employed Non-Clients	78	73
Number Employed 0-91 Days with Firm	0	0
Number Employed 92-365 Days with Firm	4	3
Number Employed 366+ Days with Firm	74	70
Associated Apple Health Care Clients	132	126
Family Medical/Pregnant Women	1	1
Children's Medical and SCHIP	130	124
New Adult	1	1
Persons with Disabilities	0	0
Other Coverage	0	0
Monthly Medical and MH Expenditures - All Funds	\$24,197	\$23,183
General Fund-Federal	\$12,892	\$12,150
General Fund-State and Other Sources	\$11,305	\$11,033

# **TOTAL**

	January 2019	April 2019
Number of Employed Clients/Non-Clients	130	120
Number Employed 0-91 Days with Firm	4	5
Number Employed 92-365 Days with Firm	17	12
Number Employed 366+ Days with Firm	109	103
Associated Apple Health Care Clients	253	234
Family Medical/Pregnant Women	14	16
Children's Medical and SCHIP	200	185
New Adult	39	33
Persons with Disabilities	0	0
Other Coverage	0	0
Monthly Medical and MH Expenditures - All Funds	\$60,041	\$55,575
General Fund-Federal	\$38,996	\$35,228
General Fund-State and Other Sources	\$21,044	\$20,347

#### 204. ROYAL DUTCH SHELL PLC

### Clients and non-clients with dependents with Apple Health Care coverage, by type of coverage

Associated Apple Health Care clients and estimated medical and mental health expenditures PREPARED BY: DSHS Research and Data Analysis Division, September 2019

### Employed Apple Health Care (AHC) clients and their AHC-covered dependents

	January 2019	April 2019
Number of Employed Clients	97	82
Number Employed 0-91 Days with Firm	6	6
Number Employed 92-365 Days with Firm	26	24
Number Employed 366+ Days with Firm	65	52
Associated Apple Health Care Clients	186	177
Family Medical/Pregnant Women	16	17
Children's Medical and SCHIP	88	87
New Adult	80	71
Persons with Disabilities	2	2
Other Coverage	0	0
Monthly Medical and MH Expenditures - All Funds	\$61,655	\$57,677
General Fund-Federal	\$48,174	\$44,234
General Fund-State and Other Sources	\$13,481	\$13,444

# Non-client individuals with dependents with Apple Health Care coverage

	January 2019	April 2019
Number of Employed Non-Clients	36	35
Number Employed 0-91 Days with Firm	1	0
Number Employed 92-365 Days with Firm	6	5
Number Employed 366+ Days with Firm	29	30
Associated Apple Health Care Clients	52	46
Family Medical/Pregnant Women	1	1
Children's Medical and SCHIP	50	45
New Adult	1	0
Persons with Disabilities	0	0
Other Coverage	0	0
Monthly Medical and MH Expenditures - All Funds	\$9,931	\$8,573
General Fund-Federal	\$5,547	\$4,625
General Fund-State and Other Sources	\$4,384	\$3,948

# **TOTAL**

	January 2019	April 2019
Number of Employed Clients/Non-Clients	133	117
Number Employed 0-91 Days with Firm	7	6
Number Employed 92-365 Days with Firm	32	29
Number Employed 366+ Days with Firm	94	82
Associated Apple Health Care Clients	238	223
Family Medical/Pregnant Women	17	18
Children's Medical and SCHIP	138	132
New Adult	81	71
Persons with Disabilities	2	2
Other Coverage	0	0
Monthly Medical and MH Expenditures - All Funds	\$71,586	\$66,250
General Fund-Federal	\$53,721	\$48,859
General Fund-State and Other Sources	\$17,865	\$17,392

#### 204. SUNNYSIDE SCHOOL DISTRICT

### Clients and non-clients with dependents with Apple Health Care coverage, by type of coverage

Associated Apple Health Care clients and estimated medical and mental health expenditures PREPARED BY: DSHS Research and Data Analysis Division, September 2019

# Employed Apple Health Care (AHC) clients and their AHC-covered dependents

	January 2019	April 2019
Number of Employed Clients	58	62
Number Employed 0-91 Days with Firm	5	1
Number Employed 92-365 Days with Firm	11	15
Number Employed 366+ Days with Firm	42	46
Associated Apple Health Care Clients	136	154
Family Medical/Pregnant Women	10	12
Children's Medical and SCHIP	82	92
New Adult	44	50
Persons with Disabilities	0	0
Other Coverage	0	0
Monthly Medical and MH Expenditures - All Funds	\$39,431	\$44,881
General Fund-Federal	\$29,256	\$33,282
General Fund-State and Other Sources	\$10,175	\$11,599

# Non-client individuals with dependents with Apple Health Care coverage

	January 2019	April 2019
Number of Employed Non-Clients	67	63
Number Employed 0-91 Days with Firm	0	1
Number Employed 92-365 Days with Firm	3	2
Number Employed 366+ Days with Firm	64	60
Associated Apple Health Care Clients	117	105
Family Medical/Pregnant Women	0	0
Children's Medical and SCHIP	114	104
New Adult	3	1
Persons with Disabilities	0	0
Other Coverage	0	0
Monthly Medical and MH Expenditures - All Funds	\$22,111	\$19,338
General Fund-Federal	\$12,045	\$10,329
General Fund-State and Other Sources	\$10,066	\$9,009

# **TOTAL**

	January 2019	April 2019
Number of Employed Clients/Non-Clients	125	125
Number Employed 0-91 Days with Firm	5	2
Number Employed 92-365 Days with Firm	14	17
Number Employed 366+ Days with Firm	106	106
Associated Apple Health Care Clients	253	259
Family Medical/Pregnant Women	10	12
Children's Medical and SCHIP	196	196
New Adult	47	51
Persons with Disabilities	0	0
Other Coverage	0	0
Monthly Medical and MH Expenditures - All Funds	\$61,542	\$64,219
General Fund-Federal	\$41,301	\$43,611
General Fund-State and Other Sources	\$20,241	\$20,608

#### 207. RENTON SCHOOL DISTRICT

### Clients and non-clients with dependents with Apple Health Care coverage, by type of coverage

Associated Apple Health Care clients and estimated medical and mental health expenditures PREPARED BY: DSHS Research and Data Analysis Division, September 2019

# Employed Apple Health Care (AHC) clients and their AHC-covered dependents

	January 2019	April 2019
Number of Employed Clients	62	64
Number Employed 0-91 Days with Firm	4	3
Number Employed 92-365 Days with Firm	10	10
Number Employed 366+ Days with Firm	48	51
Associated Apple Health Care Clients	139	143
Family Medical/Pregnant Women	15	13
Children's Medical and SCHIP	76	79
New Adult	46	49
Persons with Disabilities	2	2
Other Coverage	0	0
Monthly Medical and MH Expenditures - All Funds	\$42,677	\$43,674
General Fund-Federal	\$31,313	\$32,462
General Fund-State and Other Sources	\$11,364	\$11,212

# Non-client individuals with dependents with Apple Health Care coverage

	January 2019	April 2019
Number of Employed Non-Clients	61	62
Number Employed 0-91 Days with Firm	1	1
Number Employed 92-365 Days with Firm	3	3
Number Employed 366+ Days with Firm	57	58
Associated Apple Health Care Clients	91	90
Family Medical/Pregnant Women	1	2
Children's Medical and SCHIP	87	86
New Adult	2	1
Persons with Disabilities	1	0
Other Coverage	0	1
Monthly Medical and MH Expenditures - All Funds	\$18,083	\$17,331
General Fund-Federal	\$9,736	\$9,177
General Fund-State and Other Sources	\$8,347	\$8,155

# **TOTAL**

	January 2019	April 2019
Number of Employed Clients/Non-Clients	123	126
Number Employed 0-91 Days with Firm	5	4
Number Employed 92-365 Days with Firm	13	13
Number Employed 366+ Days with Firm	105	109
Associated Apple Health Care Clients	230	233
Family Medical/Pregnant Women	16	15
Children's Medical and SCHIP	163	165
New Adult	48	50
Persons with Disabilities	3	2
Other Coverage	0	1
Monthly Medical and MH Expenditures - All Funds	\$60,760	\$61,005
General Fund-Federal	\$41,049	\$41,638
General Fund-State and Other Sources	\$19,712	\$19,367

#### 208. ELWOOD STAFFING

### Clients and non-clients with dependents with Apple Health Care coverage, by type of coverage

Associated Apple Health Care clients and estimated medical and mental health expenditures PREPARED BY: DSHS Research and Data Analysis Division, September 2019

# Employed Apple Health Care (AHC) clients and their AHC-covered dependents

	January 2019	April 2019
Number of Employed Clients	93	85
Number Employed 0-91 Days with Firm	12	16
Number Employed 92-365 Days with Firm	47	35
Number Employed 366+ Days with Firm	34	34
Associated Apple Health Care Clients	177	171
Family Medical/Pregnant Women	26	25
Children's Medical and SCHIP	84	85
New Adult	67	60
Persons with Disabilities	0	1
Other Coverage	0	0
Monthly Medical and MH Expenditures - All Funds	\$57,324	\$54,861
General Fund-Federal	\$43,019	\$40,384
General Fund-State and Other Sources	\$14,305	\$14,478

# Non-client individuals with dependents with Apple Health Care coverage

	January 2019	April 2019
Number of Employed Non-Clients	34	36
Number Employed 0-91 Days with Firm	3	0
Number Employed 92-365 Days with Firm	10	16
Number Employed 366+ Days with Firm	21	20
Associated Apple Health Care Clients	64	67
Family Medical/Pregnant Women	0	0
Children's Medical and SCHIP	63	66
New Adult	1	1
Persons with Disabilities	0	0
Other Coverage	0	0
Monthly Medical and MH Expenditures - All Funds	\$11,907	\$12,387
General Fund-Federal	\$6,057	\$6,318
General Fund-State and Other Sources	\$5,850	\$6,069

# **TOTAL**

	January 2019	April 2019
Number of Employed Clients/Non-Clients	127	121
Number Employed 0-91 Days with Firm	15	16
Number Employed 92-365 Days with Firm	57	51
Number Employed 366+ Days with Firm	55	54
Associated Apple Health Care Clients	241	238
Family Medical/Pregnant Women	26	25
Children's Medical and SCHIP	147	151
New Adult	68	61
Persons with Disabilities	0	1
Other Coverage	0	0
Monthly Medical and MH Expenditures - All Funds	\$69,231	\$67,248
General Fund-Federal	\$49,076	\$46,702
General Fund-State and Other Sources	\$20,155	\$20,546

#### 209. LES SCHWAB

### Clients and non-clients with dependents with Apple Health Care coverage, by type of coverage

Associated Apple Health Care clients and estimated medical and mental health expenditures PREPARED BY: DSHS Research and Data Analysis Division, September 2019

# Employed Apple Health Care (AHC) clients and their AHC-covered dependents

	January 2019	April 2019
Number of Employed Clients	45	40
Number Employed 0-91 Days with Firm	2	2
Number Employed 92-365 Days with Firm	17	11
Number Employed 366+ Days with Firm	26	27
Associated Apple Health Care Clients	105	86
Family Medical/Pregnant Women	18	15
Children's Medical and SCHIP	57	45
New Adult	29	26
Persons with Disabilities	1	0
Other Coverage	0	0
Monthly Medical and MH Expenditures - All Funds	\$32,585	\$26,784
General Fund-Federal	\$22,607	\$19,056
General Fund-State and Other Sources	\$9,978	\$7,728

# Non-client individuals with dependents with Apple Health Care coverage

	January 2019	April 2019
Number of Employed Non-Clients	79	81
Number Employed 0-91 Days with Firm	2	0
Number Employed 92-365 Days with Firm	7	8
Number Employed 366+ Days with Firm	70	73
Associated Apple Health Care Clients	178	182
Family Medical/Pregnant Women	6	4
Children's Medical and SCHIP	167	174
New Adult	5	4
Persons with Disabilities	0	0
Other Coverage	0	0
Monthly Medical and MH Expenditures - All Funds	\$35,318	\$35,240
General Fund-Federal	\$19,260	\$19,004
General Fund-State and Other Sources	\$16,058	\$16,236

# **TOTAL**

	January 2019	April 2019
Number of Employed Clients/Non-Clients	124	121
Number Employed 0-91 Days with Firm	4	2
Number Employed 92-365 Days with Firm	24	19
Number Employed 366+ Days with Firm	96	100
Associated Apple Health Care Clients	283	268
Family Medical/Pregnant Women	24	19
Children's Medical and SCHIP	224	219
New Adult	34	30
Persons with Disabilities	1	0
Other Coverage	0	0
Monthly Medical and MH Expenditures - All Funds	\$67,903	\$62,024
General Fund-Federal	\$41,866	\$38,060
General Fund-State and Other Sources	\$26,036	\$23,964

#### 209. THE SEATTLE TIMES COMPANY

### Clients and non-clients with dependents with Apple Health Care coverage, by type of coverage

Associated Apple Health Care clients and estimated medical and mental health expenditures PREPARED BY: DSHS Research and Data Analysis Division, September 2019

# Employed Apple Health Care (AHC) clients and their AHC-covered dependents

	January 2019	April 2019
Number of Employed Clients	63	60
Number Employed 0-91 Days with Firm	0	0
Number Employed 92-365 Days with Firm	2	1
Number Employed 366+ Days with Firm	61	59
Associated Apple Health Care Clients	113	112
Family Medical/Pregnant Women	6	4
Children's Medical and SCHIP	51	53
New Adult	51	50
Persons with Disabilities	3	3
Other Coverage	2	2
Monthly Medical and MH Expenditures - All Funds	\$37,840	\$36,806
General Fund-Federal	\$29,842	\$29,052
General Fund-State and Other Sources	\$7,998	\$7,754

# Non-client individuals with dependents with Apple Health Care coverage

	January 2019	April 2019
Number of Employed Non-Clients	65	57
Number Employed 0-91 Days with Firm	1	1
Number Employed 92-365 Days with Firm	0	0
Number Employed 366+ Days with Firm	64	56
Associated Apple Health Care Clients	82	71
Family Medical/Pregnant Women	0	0
Children's Medical and SCHIP	79	68
New Adult	2	2
Persons with Disabilities	1	1
Other Coverage	0	0
Monthly Medical and MH Expenditures - All Funds	\$15,917	\$13,943
General Fund-Federal	\$8,312	\$7,382
General Fund-State and Other Sources	\$7,604	\$6,561

# **TOTAL**

	January 2019	April 2019
Number of Employed Clients/Non-Clients	128	117
Number Employed 0-91 Days with Firm	1	1
Number Employed 92-365 Days with Firm	2	1
Number Employed 366+ Days with Firm	125	115
Associated Apple Health Care Clients	195	183
Family Medical/Pregnant Women	6	4
Children's Medical and SCHIP	130	121
New Adult	53	52
Persons with Disabilities	4	4
Other Coverage	2	2
Monthly Medical and MH Expenditures - All Funds	\$53,757	\$50,749
General Fund-Federal	\$38,155	\$36,434
General Fund-State and Other Sources	\$15,602	\$14,315

#### 211. JR SIMPLOT COMPANY

### Clients and non-clients with dependents with Apple Health Care coverage, by type of coverage

Associated Apple Health Care clients and estimated medical and mental health expenditures PREPARED BY: DSHS Research and Data Analysis Division, September 2019

# Employed Apple Health Care (AHC) clients and their AHC-covered dependents

	January 2019	April 2019
Number of Employed Clients	33	38
Number Employed 0-91 Days with Firm	1	3
Number Employed 92-365 Days with Firm	13	10
Number Employed 366+ Days with Firm	19	25
Associated Apple Health Care Clients	90	106
Family Medical/Pregnant Women	7	7
Children's Medical and SCHIP	54	64
New Adult	29	35
Persons with Disabilities	0	0
Other Coverage	0	0
Monthly Medical and MH Expenditures - All Funds	\$26,138	\$30,680
General Fund-Federal	\$19,435	\$23,007
General Fund-State and Other Sources	\$6,703	\$7,673

# Non-client individuals with dependents with Apple Health Care coverage

	January 2019	April 2019
Number of Employed Non-Clients	92	81
Number Employed 0-91 Days with Firm	1	0
Number Employed 92-365 Days with Firm	12	9
Number Employed 366+ Days with Firm	79	72
Associated Apple Health Care Clients	232	204
Family Medical/Pregnant Women	2	3
Children's Medical and SCHIP	226	197
New Adult	4	4
Persons with Disabilities	0	0
Other Coverage	0	0
Monthly Medical and MH Expenditures - All Funds	\$43,614	\$38,897
General Fund-Federal	\$23,520	\$20,771
General Fund-State and Other Sources	\$20,093	\$18,126

# **TOTAL**

	January 2019	April 2019
Number of Employed Clients/Non-Clients	125	119
Number Employed 0-91 Days with Firm	2	3
Number Employed 92-365 Days with Firm	25	19
Number Employed 366+ Days with Firm	98	97
Associated Apple Health Care Clients	322	310
Family Medical/Pregnant Women	9	10
Children's Medical and SCHIP	280	261
New Adult	33	39
Persons with Disabilities	0	0
Other Coverage	0	0
Monthly Medical and MH Expenditures - All Funds	\$69,751	\$69,577
General Fund-Federal	\$42,956	\$43,778
General Fund-State and Other Sources	\$26,796	\$25,799

#### 211. NATIONAL GUARD

### Clients and non-clients with dependents with Apple Health Care coverage, by type of coverage

Associated Apple Health Care clients and estimated medical and mental health expenditures PREPARED BY: DSHS Research and Data Analysis Division, September 2019

# Employed Apple Health Care (AHC) clients and their AHC-covered dependents

	January 2019	April 2019
Number of Employed Clients	74	68
Number Employed 0-91 Days with Firm	0	0
Number Employed 92-365 Days with Firm	7	2
Number Employed 366+ Days with Firm	67	66
Associated Apple Health Care Clients	97	108
Family Medical/Pregnant Women	18	24
Children's Medical and SCHIP	30	39
New Adult	49	45
Persons with Disabilities	0	0
Other Coverage	0	0
Monthly Medical and MH Expenditures - All Funds	\$35,797	\$38,361
General Fund-Federal	\$28,523	\$28,938
General Fund-State and Other Sources	\$7,274	\$9,423

# Non-client individuals with dependents with Apple Health Care coverage

	January 2019	April 2019
Number of Employed Non-Clients	50	52
Number Employed 0-91 Days with Firm	0	2
Number Employed 92-365 Days with Firm	1	1
Number Employed 366+ Days with Firm	49	49
Associated Apple Health Care Clients	63	69
Family Medical/Pregnant Women	3	3
Children's Medical and SCHIP	58	64
New Adult	2	2
Persons with Disabilities	0	0
Other Coverage	0	0
Monthly Medical and MH Expenditures - All Funds	\$12,840	\$13,901
General Fund-Federal	\$6,984	\$7,619
General Fund-State and Other Sources	\$5,856	\$6,282

# **TOTAL**

	January 2019	April 2019
Number of Employed Clients/Non-Clients	124	120
Number Employed 0-91 Days with Firm	0	2
Number Employed 92-365 Days with Firm	8	3
Number Employed 366+ Days with Firm	116	115
Associated Apple Health Care Clients	160	177
Family Medical/Pregnant Women	21	27
Children's Medical and SCHIP	88	103
New Adult	51	47
Persons with Disabilities	0	0
Other Coverage	0	0
Monthly Medical and MH Expenditures - All Funds	\$48,637	\$52,263
General Fund-Federal	\$35,507	\$36,557
General Fund-State and Other Sources	\$13,130	\$15,706

#### 211. ROBERT HALF INTERNATIONAL

### Clients and non-clients with dependents with Apple Health Care coverage, by type of coverage

Associated Apple Health Care clients and estimated medical and mental health expenditures PREPARED BY: DSHS Research and Data Analysis Division, September 2019

### Employed Apple Health Care (AHC) clients and their AHC-covered dependents

	January 2019	April 2019
Number of Employed Clients	91	92
Number Employed 0-91 Days with Firm	13	16
Number Employed 92-365 Days with Firm	36	25
Number Employed 366+ Days with Firm	42	51
Associated Apple Health Care Clients	164	160
Family Medical/Pregnant Women	23	21
Children's Medical and SCHIP	68	65
New Adult	71	71
Persons with Disabilities	2	3
Other Coverage	0	0
Monthly Medical and MH Expenditures - All Funds	\$56,728	\$55,756
General Fund-Federal	\$43,785	\$43,242
General Fund-State and Other Sources	\$12,943	\$12,514

# Non-client individuals with dependents with Apple Health Care coverage

	January 2019	April 2019
Number of Employed Non-Clients	34	27
Number Employed 0-91 Days with Firm	0	0
Number Employed 92-365 Days with Firm	6	3
Number Employed 366+ Days with Firm	28	24
Associated Apple Health Care Clients	47	45
Family Medical/Pregnant Women	0	0
Children's Medical and SCHIP	44	43
New Adult	2	1
Persons with Disabilities	0	0
Other Coverage	1	1
Monthly Medical and MH Expenditures - All Funds	\$9,221	\$8,567
General Fund-Federal	\$5,234	\$4,743
General Fund-State and Other Sources	\$3,987	\$3,825

# **TOTAL**

	January 2019	April 2019
Number of Employed Clients/Non-Clients	125	119
Number Employed 0-91 Days with Firm	13	16
Number Employed 92-365 Days with Firm	42	28
Number Employed 366+ Days with Firm	70	75
Associated Apple Health Care Clients	211	205
Family Medical/Pregnant Women	23	21
Children's Medical and SCHIP	112	108
New Adult	73	72
Persons with Disabilities	2	3
Other Coverage	1	1
Monthly Medical and MH Expenditures - All Funds	\$65,949	\$64,323
General Fund-Federal	\$49,019	\$47,985
General Fund-State and Other Sources	\$16,930	\$16,338

#### **211. WA STATE**

### Clients and non-clients with dependents with Apple Health Care coverage, by type of coverage

Associated Apple Health Care clients and estimated medical and mental health expenditures PREPARED BY: DSHS Research and Data Analysis Division, September 2019

# Employed Apple Health Care (AHC) clients and their AHC-covered dependents

	January 2019	April 2019
Number of Employed Clients	66	58
Number Employed 0-91 Days with Firm	2	2
Number Employed 92-365 Days with Firm	10	7
Number Employed 366+ Days with Firm	54	49
Associated Apple Health Care Clients	132	122
Family Medical/Pregnant Women	10	10
Children's Medical and SCHIP	60	56
New Adult	52	48
Persons with Disabilities	9	7
Other Coverage	1	1
Monthly Medical and MH Expenditures - All Funds	\$44,344	\$40,632
General Fund-Federal	\$33,376	\$30,653
General Fund-State and Other Sources	\$10,968	\$9,979

# Non-client individuals with dependents with Apple Health Care coverage

	January 2019	April 2019
Number of Employed Non-Clients	61	59
Number Employed 0-91 Days with Firm	1	1
Number Employed 92-365 Days with Firm	2	1
Number Employed 366+ Days with Firm	58	57
Associated Apple Health Care Clients	132	123
Family Medical/Pregnant Women	1	0
Children's Medical and SCHIP	127	119
New Adult	2	2
Persons with Disabilities	1	1
Other Coverage	1	1
Monthly Medical and MH Expenditures - All Funds	\$25,781	\$23,928
General Fund-Federal	\$13,462	\$12,353
General Fund-State and Other Sources	\$12,319	\$11,575

# **TOTAL**

	January 2019	April 2019
Number of Employed Clients/Non-Clients	127	117
Number Employed 0-91 Days with Firm	3	3
Number Employed 92-365 Days with Firm	12	8
Number Employed 366+ Days with Firm	112	106
Associated Apple Health Care Clients	264	245
Family Medical/Pregnant Women	11	10
Children's Medical and SCHIP	187	175
New Adult	54	50
Persons with Disabilities	10	8
Other Coverage	2	2
Monthly Medical and MH Expenditures - All Funds	\$70,125	\$64,560
General Fund-Federal	\$46,838	\$43,006
General Fund-State and Other Sources	\$23,286	\$21,554

#### 215. DOUGLAS FRUIT

### Clients and non-clients with dependents with Apple Health Care coverage, by type of coverage

Associated Apple Health Care clients and estimated medical and mental health expenditures PREPARED BY: DSHS Research and Data Analysis Division, September 2019

# Employed Apple Health Care (AHC) clients and their AHC-covered dependents

	January 2019	April 2019
Number of Employed Clients	23	22
Number Employed 0-91 Days with Firm	1	3
Number Employed 92-365 Days with Firm	4	3
Number Employed 366+ Days with Firm	18	16
Associated Apple Health Care Clients	52	52
Family Medical/Pregnant Women	0	1
Children's Medical and SCHIP	34	34
New Adult	18	17
Persons with Disabilities	0	0
Other Coverage	0	0
Monthly Medical and MH Expenditures - All Funds	\$14,358	\$14,360
General Fund-Federal	\$11,082	\$10,866
General Fund-State and Other Sources	\$3,276	\$3,494

# Non-client individuals with dependents with Apple Health Care coverage

	January 2019	April 2019
Number of Employed Non-Clients	97	100
Number Employed 0-91 Days with Firm	2	5
Number Employed 92-365 Days with Firm	9	10
Number Employed 366+ Days with Firm	86	85
Associated Apple Health Care Clients	172	182
Family Medical/Pregnant Women	0	1
Children's Medical and SCHIP	172	181
New Adult	0	0
Persons with Disabilities	0	0
Other Coverage	0	0
Monthly Medical and MH Expenditures - All Funds	\$30,918	\$33,140
General Fund-Federal	\$15,361	\$16,481
General Fund-State and Other Sources	\$15,557	\$16,659

# **TOTAL**

	January 2019	April 2019
Number of Employed Clients/Non-Clients	120	122
Number Employed 0-91 Days with Firm	3	8
Number Employed 92-365 Days with Firm	13	13
Number Employed 366+ Days with Firm	104	101
Associated Apple Health Care Clients	224	234
Family Medical/Pregnant Women	0	2
Children's Medical and SCHIP	206	215
New Adult	18	17
Persons with Disabilities	0	0
Other Coverage	0	0
Monthly Medical and MH Expenditures - All Funds	\$45,275	\$47,499
General Fund-Federal	\$26,442	\$27,347
General Fund-State and Other Sources	\$18,833	\$20,153

#### 215. EBAY SALES

### Clients and non-clients with dependents with Apple Health Care coverage, by type of coverage

Associated Apple Health Care clients and estimated medical and mental health expenditures PREPARED BY: DSHS Research and Data Analysis Division, September 2019

# Employed Apple Health Care (AHC) clients and their AHC-covered dependents

	January 2019	April 2019
Number of Employed Clients	106	105
Number Employed 0-91 Days with Firm	1	1
Number Employed 92-365 Days with Firm	14	8
Number Employed 366+ Days with Firm	91	96
Associated Apple Health Care Clients	177	180
Family Medical/Pregnant Women	17	15
Children's Medical and SCHIP	64	65
New Adult	90	94
Persons with Disabilities	2	2
Other Coverage	4	4
Monthly Medical and MH Expenditures - All Funds	\$63,279	\$64,293
General Fund-Federal	\$50,871	\$52,194
General Fund-State and Other Sources	\$12,407	\$12,099

# Non-client individuals with dependents with Apple Health Care coverage

	January 2019	April 2019
Number of Employed Non-Clients	14	17
Number Employed 0-91 Days with Firm	0	0
Number Employed 92-365 Days with Firm	1	2
Number Employed 366+ Days with Firm	13	15
Associated Apple Health Care Clients	16	24
Family Medical/Pregnant Women	0	1
Children's Medical and SCHIP	15	21
New Adult	1	2
Persons with Disabilities	0	0
Other Coverage	0	0
Monthly Medical and MH Expenditures - All Funds	\$3,199	\$5,203
General Fund-Federal	\$1,816	\$3,035
General Fund-State and Other Sources	\$1,383	\$2,168

# **TOTAL**

	January 2019	April 2019
Number of Employed Clients/Non-Clients	120	122
Number Employed 0-91 Days with Firm	1	1
Number Employed 92-365 Days with Firm	15	10
Number Employed 366+ Days with Firm	104	111
Associated Apple Health Care Clients	193	204
Family Medical/Pregnant Women	17	16
Children's Medical and SCHIP	79	86
New Adult	91	96
Persons with Disabilities	2	2
Other Coverage	4	4
Monthly Medical and MH Expenditures - All Funds	\$66,477	\$69,496
General Fund-Federal	\$52,687	\$55,229
General Fund-State and Other Sources	\$13,790	\$14,267

#### 217. ARAMARK

### Clients and non-clients with dependents with Apple Health Care coverage, by type of coverage

Associated Apple Health Care clients and estimated medical and mental health expenditures PREPARED BY: DSHS Research and Data Analysis Division, September 2019

# Employed Apple Health Care (AHC) clients and their AHC-covered dependents

	January 2019	April 2019
Number of Employed Clients	104	86
Number Employed 0-91 Days with Firm	2	4
Number Employed 92-365 Days with Firm	22	9
Number Employed 366+ Days with Firm	80	73
Associated Apple Health Care Clients	170	129
Family Medical/Pregnant Women	17	14
Children's Medical and SCHIP	57	39
New Adult	83	66
Persons with Disabilities	12	10
Other Coverage	1	0
Monthly Medical and MH Expenditures - All Funds	\$64,996	\$50,558
General Fund-Federal	\$50,429	\$39,590
General Fund-State and Other Sources	\$14,566	\$10,968

# Non-client individuals with dependents with Apple Health Care coverage

	January 2019	April 2019
Number of Employed Non-Clients	24	26
Number Employed 0-91 Days with Firm	0	1
Number Employed 92-365 Days with Firm	1	1
Number Employed 366+ Days with Firm	23	24
Associated Apple Health Care Clients	43	48
Family Medical/Pregnant Women	0	0
Children's Medical and SCHIP	42	47
New Adult	1	1
Persons with Disabilities	0	0
Other Coverage	0	0
Monthly Medical and MH Expenditures - All Funds	\$8,087	\$8,993
General Fund-Federal	\$4,417	\$4,896
General Fund-State and Other Sources	\$3,670	\$4,097

# **TOTAL**

	January 2019	April 2019
Number of Employed Clients/Non-Clients	128	112
Number Employed 0-91 Days with Firm	2	5
Number Employed 92-365 Days with Firm	23	10
Number Employed 366+ Days with Firm	103	97
Associated Apple Health Care Clients	213	177
Family Medical/Pregnant Women	17	14
Children's Medical and SCHIP	99	86
New Adult	84	67
Persons with Disabilities	12	10
Other Coverage	1	0
Monthly Medical and MH Expenditures - All Funds	\$73,083	\$59,551
General Fund-Federal	\$54,846	\$44,486
General Fund-State and Other Sources	\$18,237	\$15,066

#### 218. REGAL CINEMAS

### Clients and non-clients with dependents with Apple Health Care coverage, by type of coverage

Associated Apple Health Care clients and estimated medical and mental health expenditures PREPARED BY: DSHS Research and Data Analysis Division, September 2019

# Employed Apple Health Care (AHC) clients and their AHC-covered dependents

	January 2019	April 2019
Number of Employed Clients	108	110
Number Employed 0-91 Days with Firm	4	3
Number Employed 92-365 Days with Firm	11	12
Number Employed 366+ Days with Firm	93	95
Associated Apple Health Care Clients	122	119
Family Medical/Pregnant Women	7	7
Children's Medical and SCHIP	23	18
New Adult	77	79
Persons with Disabilities	14	14
Other Coverage	1	1
Monthly Medical and MH Expenditures - All Funds	\$54,525	\$54,330
General Fund-Federal	\$43,888	\$44,224
General Fund-State and Other Sources	\$10,637	\$10,106

# Non-client individuals with dependents with Apple Health Care coverage

	January 2019	April 2019
Number of Employed Non-Clients	9	9
Number Employed 0-91 Days with Firm	0	0
Number Employed 92-365 Days with Firm	1	0
Number Employed 366+ Days with Firm	8	9
Associated Apple Health Care Clients	16	17
Family Medical/Pregnant Women	1	1
Children's Medical and SCHIP	15	16
New Adult	0	0
Persons with Disabilities	0	0
Other Coverage	0	0
Monthly Medical and MH Expenditures - All Funds	\$3,182	\$3,375
General Fund-Federal	\$1,643	\$1,713
General Fund-State and Other Sources	\$1,539	\$1,661

# **TOTAL**

	January 2019	April 2019
Number of Employed Clients/Non-Clients	117	119
Number Employed 0-91 Days with Firm	4	3
Number Employed 92-365 Days with Firm	12	12
Number Employed 366+ Days with Firm	101	104
Associated Apple Health Care Clients	138	136
Family Medical/Pregnant Women	8	8
Children's Medical and SCHIP	38	34
New Adult	77	79
Persons with Disabilities	14	14
Other Coverage	1	1
Monthly Medical and MH Expenditures - All Funds	\$57,707	\$57,704
General Fund-Federal	\$45,531	\$45,937
General Fund-State and Other Sources	\$12,176	\$11,767

#### 219. TRADER JOES

### Clients and non-clients with dependents with Apple Health Care coverage, by type of coverage

Associated Apple Health Care clients and estimated medical and mental health expenditures PREPARED BY: DSHS Research and Data Analysis Division, September 2019

# Employed Apple Health Care (AHC) clients and their AHC-covered dependents

	January 2019	April 2019
Number of Employed Clients	87	89
Number Employed 0-91 Days with Firm	4	2
Number Employed 92-365 Days with Firm	10	11
Number Employed 366+ Days with Firm	73	76
Associated Apple Health Care Clients	134	142
Family Medical/Pregnant Women	4	7
Children's Medical and SCHIP	40	45
New Adult	62	63
Persons with Disabilities	28	27
Other Coverage	0	0
Monthly Medical and MH Expenditures - All Funds	\$55,365	\$57,809
General Fund-Federal	\$41,126	\$42,565
General Fund-State and Other Sources	\$14,239	\$15,244

# Non-client individuals with dependents with Apple Health Care coverage

	January 2019	April 2019
Number of Employed Non-Clients	33	26
Number Employed 0-91 Days with Firm	0	0
Number Employed 92-365 Days with Firm	3	1
Number Employed 366+ Days with Firm	30	25
Associated Apple Health Care Clients	44	37
Family Medical/Pregnant Women	0	0
Children's Medical and SCHIP	42	36
New Adult	2	1
Persons with Disabilities	0	0
Other Coverage	0	0
Monthly Medical and MH Expenditures - All Funds	\$8,548	\$6,998
General Fund-Federal	\$4,838	\$3,846
General Fund-State and Other Sources	\$3,710	\$3,152

# **TOTAL**

	January 2019	April 2019
Number of Employed Clients/Non-Clients	120	115
Number Employed 0-91 Days with Firm	4	2
Number Employed 92-365 Days with Firm	13	12
Number Employed 366+ Days with Firm	103	101
Associated Apple Health Care Clients	178	179
Family Medical/Pregnant Women	4	7
Children's Medical and SCHIP	82	81
New Adult	64	64
Persons with Disabilities	28	27
Other Coverage	0	0
Monthly Medical and MH Expenditures - All Funds	\$63,913	\$64,806
General Fund-Federal	\$45,964	\$46,411
General Fund-State and Other Sources	\$17,949	\$18,396

#### 220. EASTERN WASHINGTON UNIVERSITY

# Clients and non-clients with dependents with Apple Health Care coverage, by type of coverage

Associated Apple Health Care clients and estimated medical and mental health expenditures PREPARED BY: DSHS Research and Data Analysis Division, September 2019

### Employed Apple Health Care (AHC) clients and their AHC-covered dependents

	January 2019	April 2019
Number of Employed Clients	94	84
Number Employed 0-91 Days with Firm	6	2
Number Employed 92-365 Days with Firm	21	21
Number Employed 366+ Days with Firm	67	61
Associated Apple Health Care Clients	128	124
Family Medical/Pregnant Women	11	17
Children's Medical and SCHIP	34	37
New Adult	79	67
Persons with Disabilities	4	3
Other Coverage	0	0
Monthly Medical and MH Expenditures - All Funds	\$49,433	\$46,397
General Fund-Federal	\$41,846	\$37,726
General Fund-State and Other Sources	\$7,587	\$8,671

# Non-client individuals with dependents with Apple Health Care coverage

	January 2019	April 2019
Number of Employed Non-Clients	31	25
Number Employed 0-91 Days with Firm	0	0
Number Employed 92-365 Days with Firm	0	0
Number Employed 366+ Days with Firm	31	25
Associated Apple Health Care Clients	53	43
Family Medical/Pregnant Women	2	1
Children's Medical and SCHIP	50	42
New Adult	1	0
Persons with Disabilities	0	0
Other Coverage	0	0
Monthly Medical and MH Expenditures - All Funds	\$10,450	\$8,070
General Fund-Federal	\$5,625	\$4,244
General Fund-State and Other Sources	\$4,826	\$3,827

# **TOTAL**

	January 2019	April 2019
Number of Employed Clients/Non-Clients	125	109
Number Employed 0-91 Days with Firm	6	2
Number Employed 92-365 Days with Firm	21	21
Number Employed 366+ Days with Firm	98	86
Associated Apple Health Care Clients	181	167
Family Medical/Pregnant Women	13	18
Children's Medical and SCHIP	84	79
New Adult	80	67
Persons with Disabilities	4	3
Other Coverage	0	0
Monthly Medical and MH Expenditures - All Funds	\$59,883	\$54,468
General Fund-Federal	\$47,470	\$41,970
General Fund-State and Other Sources	\$12,413	\$12,498

#### 221. HIGHLINE SCHOOL DISTRICT

### Clients and non-clients with dependents with Apple Health Care coverage, by type of coverage

Associated Apple Health Care clients and estimated medical and mental health expenditures PREPARED BY: DSHS Research and Data Analysis Division, September 2019

### Employed Apple Health Care (AHC) clients and their AHC-covered dependents

	January 2019	April 2019
Number of Employed Clients	68	68
Number Employed 0-91 Days with Firm	3	1
Number Employed 92-365 Days with Firm	10	10
Number Employed 366+ Days with Firm	55	57
Associated Apple Health Care Clients	146	139
Family Medical/Pregnant Women	10	12
Children's Medical and SCHIP	82	78
New Adult	54	49
Persons with Disabilities	0	0
Other Coverage	0	0
Monthly Medical and MH Expenditures - All Funds	\$43,866	\$41,782
General Fund-Federal	\$33,528	\$31,402
General Fund-State and Other Sources	\$10,338	\$10,380

# Non-client individuals with dependents with Apple Health Care coverage

	January 2019	April 2019
Number of Employed Non-Clients	48	48
Number Employed 0-91 Days with Firm	0	0
Number Employed 92-365 Days with Firm	1	1
Number Employed 366+ Days with Firm	47	47
Associated Apple Health Care Clients	78	73
Family Medical/Pregnant Women	0	0
Children's Medical and SCHIP	77	73
New Adult	1	0
Persons with Disabilities	0	0
Other Coverage	0	0
Monthly Medical and MH Expenditures - All Funds	\$14,375	\$13,266
General Fund-Federal	\$7,900	\$6,920
General Fund-State and Other Sources	\$6,475	\$6,346

# **TOTAL**

	January 2019	April 2019
Number of Employed Clients/Non-Clients	116	116
Number Employed 0-91 Days with Firm	3	1
Number Employed 92-365 Days with Firm	11	11
Number Employed 366+ Days with Firm	102	104
Associated Apple Health Care Clients	224	212
Family Medical/Pregnant Women	10	12
Children's Medical and SCHIP	159	151
New Adult	55	49
Persons with Disabilities	0	0
Other Coverage	0	0
Monthly Medical and MH Expenditures - All Funds	\$58,241	\$55,048
General Fund-Federal	\$41,428	\$38,322
General Fund-State and Other Sources	\$16,813	\$16,726

#### 222. GREAT WOLF LODGE

# Clients and non-clients with dependents with Apple Health Care coverage, by type of coverage

Associated Apple Health Care clients and estimated medical and mental health expenditures PREPARED BY: DSHS Research and Data Analysis Division, September 2019

# Employed Apple Health Care (AHC) clients and their AHC-covered dependents

	January 2019	April 2019
Number of Employed Clients	82	85
Number Employed 0-91 Days with Firm	3	8
Number Employed 92-365 Days with Firm	21	16
Number Employed 366+ Days with Firm	58	61
Associated Apple Health Care Clients	130	139
Family Medical/Pregnant Women	20	22
Children's Medical and SCHIP	55	58
New Adult	54	58
Persons with Disabilities	1	1
Other Coverage	0	0
Monthly Medical and MH Expenditures - All Funds	\$44,429	\$47,693
General Fund-Federal	\$33,923	\$36,423
General Fund-State and Other Sources	\$10,506	\$11,270

# Non-client individuals with dependents with Apple Health Care coverage

	January 2019	April 2019
Number of Employed Non-Clients	33	30
Number Employed 0-91 Days with Firm	0	1
Number Employed 92-365 Days with Firm	1	1
Number Employed 366+ Days with Firm	32	28
Associated Apple Health Care Clients	43	39
Family Medical/Pregnant Women	1	1
Children's Medical and SCHIP	40	36
New Adult	1	1
Persons with Disabilities	1	1
Other Coverage	0	0
Monthly Medical and MH Expenditures - All Funds	\$8,998	\$8,265
General Fund-Federal	\$4,707	\$4,340
General Fund-State and Other Sources	\$4,291	\$3,925

# **TOTAL**

	January 2019	April 2019
Number of Employed Clients/Non-Clients	115	115
Number Employed 0-91 Days with Firm	3	9
Number Employed 92-365 Days with Firm	22	17
Number Employed 366+ Days with Firm	90	89
Associated Apple Health Care Clients	173	178
Family Medical/Pregnant Women	21	23
Children's Medical and SCHIP	95	94
New Adult	55	59
Persons with Disabilities	2	2
Other Coverage	0	0
Monthly Medical and MH Expenditures - All Funds	\$53,427	\$55,958
General Fund-Federal	\$38,630	\$40,763
General Fund-State and Other Sources	\$14,797	\$15,195

#### 223. MILLIONAIR CLUB CHARITY

### Clients and non-clients with dependents with Apple Health Care coverage, by type of coverage

Associated Apple Health Care clients and estimated medical and mental health expenditures PREPARED BY: DSHS Research and Data Analysis Division, September 2019

### Employed Apple Health Care (AHC) clients and their AHC-covered dependents

	January 2019	April 2019
Number of Employed Clients	122	102
Number Employed 0-91 Days with Firm	4	6
Number Employed 92-365 Days with Firm	43	26
Number Employed 366+ Days with Firm	75	70
Associated Apple Health Care Clients	130	106
Family Medical/Pregnant Women	4	3
Children's Medical and SCHIP	15	11
New Adult	97	82
Persons with Disabilities	10	6
Other Coverage	4	4
Monthly Medical and MH Expenditures - All Funds	\$58,302	\$46,190
General Fund-Federal	\$49,901	\$40,592
General Fund-State and Other Sources	\$8,402	\$5,598

# Non-client individuals with dependents with Apple Health Care coverage

	January 2019	April 2019
Number of Employed Non-Clients	2	2
Number Employed 0-91 Days with Firm	0	0
Number Employed 92-365 Days with Firm	0	1
Number Employed 366+ Days with Firm	2	1
Associated Apple Health Care Clients	2	2
Family Medical/Pregnant Women	0	0
Children's Medical and SCHIP	0	1
New Adult	1	0
Persons with Disabilities	0	0
Other Coverage	1	1
Monthly Medical and MH Expenditures - All Funds	\$805	\$537
General Fund-Federal	\$549	\$198
General Fund-State and Other Sources	\$256	\$339

# **TOTAL**

	January 2019	April 2019
Number of Employed Clients/Non-Clients	124	104
Number Employed 0-91 Days with Firm	4	6
Number Employed 92-365 Days with Firm	43	27
Number Employed 366+ Days with Firm	77	71
Associated Apple Health Care Clients	132	108
Family Medical/Pregnant Women	4	3
Children's Medical and SCHIP	15	12
New Adult	98	82
Persons with Disabilities	10	6
Other Coverage	5	5
Monthly Medical and MH Expenditures - All Funds	\$59,108	\$46,727
General Fund-Federal	\$50,450	\$40,790
General Fund-State and Other Sources	\$8,658	\$5,937

#### 224. THE CONFED TRIBES OF THE COLVILLE RESERVATION

### Clients and non-clients with dependents with Apple Health Care coverage, by type of coverage

Associated Apple Health Care clients and estimated medical and mental health expenditures PREPARED BY: DSHS Research and Data Analysis Division, September 2019

### Employed Apple Health Care (AHC) clients and their AHC-covered dependents

	January 2019	April 2019
Number of Employed Clients	46	48
Number Employed 0-91 Days with Firm	4	1
Number Employed 92-365 Days with Firm	13	11
Number Employed 366+ Days with Firm	29	36
Associated Apple Health Care Clients	127	135
Family Medical/Pregnant Women	14	14
Children's Medical and SCHIP	77	83
New Adult	32	34
Persons with Disabilities	4	4
Other Coverage	0	0
Monthly Medical and MH Expenditures - All Funds	\$37,856	\$39,859
General Fund-Federal	\$25,867	\$27,301
General Fund-State and Other Sources	\$11,990	\$12,557

# Non-client individuals with dependents with Apple Health Care coverage

	January 2019	April 2019
Number of Employed Non-Clients	69	64
Number Employed 0-91 Days with Firm	0	0
Number Employed 92-365 Days with Firm	2	2
Number Employed 366+ Days with Firm	67	62
Associated Apple Health Care Clients	118	118
Family Medical/Pregnant Women	2	2
Children's Medical and SCHIP	114	114
New Adult	2	2
Persons with Disabilities	0	0
Other Coverage	0	0
Monthly Medical and MH Expenditures - All Funds	\$22,379	\$22,370
General Fund-Federal	\$12,483	\$12,505
General Fund-State and Other Sources	\$9,896	\$9,865

# **TOTAL**

	January 2019	April 2019
Number of Employed Clients/Non-Clients	115	112
Number Employed 0-91 Days with Firm	4	1
Number Employed 92-365 Days with Firm	15	13
Number Employed 366+ Days with Firm	96	98
Associated Apple Health Care Clients	245	253
Family Medical/Pregnant Women	16	16
Children's Medical and SCHIP	191	197
New Adult	34	36
Persons with Disabilities	4	4
Other Coverage	0	0
Monthly Medical and MH Expenditures - All Funds	\$60,235	\$62,228
General Fund-Federal	\$38,350	\$39,806
General Fund-State and Other Sources	\$21,885	\$22,422

#### 225. TRIDENT SEAFOODS

# Clients and non-clients with dependents with Apple Health Care coverage, by type of coverage

Associated Apple Health Care clients and estimated medical and mental health expenditures PREPARED BY: DSHS Research and Data Analysis Division, September 2019

# Employed Apple Health Care (AHC) clients and their AHC-covered dependents

	January 2019	April 2019
Number of Employed Clients	42	50
Number Employed 0-91 Days with Firm	2	11
Number Employed 92-365 Days with Firm	8	9
Number Employed 366+ Days with Firm	32	30
Associated Apple Health Care Clients	130	133
Family Medical/Pregnant Women	16	16
Children's Medical and SCHIP	76	70
New Adult	38	47
Persons with Disabilities	0	0
Other Coverage	0	0
Monthly Medical and MH Expenditures - All Funds	\$38,345	\$41,312
General Fund-Federal	\$27,412	\$30,847
General Fund-State and Other Sources	\$10,933	\$10,465

# Non-client individuals with dependents with Apple Health Care coverage

	January 2019	April 2019
Number of Employed Non-Clients	65	69
Number Employed 0-91 Days with Firm	0	1
Number Employed 92-365 Days with Firm	3	3
Number Employed 366+ Days with Firm	62	65
Associated Apple Health Care Clients	106	114
Family Medical/Pregnant Women	1	3
Children's Medical and SCHIP	105	111
New Adult	0	0
Persons with Disabilities	0	0
Other Coverage	0	0
Monthly Medical and MH Expenditures - All Funds	\$19,426	\$21,410
General Fund-Federal	\$10,256	\$11,139
General Fund-State and Other Sources	\$9,170	\$10,271

# **TOTAL**

	January 2019	April 2019
Number of Employed Clients/Non-Clients	107	119
Number Employed 0-91 Days with Firm	2	12
Number Employed 92-365 Days with Firm	11	12
Number Employed 366+ Days with Firm	94	95
Associated Apple Health Care Clients	236	247
Family Medical/Pregnant Women	17	19
Children's Medical and SCHIP	181	181
New Adult	38	47
Persons with Disabilities	0	0
Other Coverage	0	0
Monthly Medical and MH Expenditures - All Funds	\$57,771	\$62,722
General Fund-Federal	\$37,668	\$41,986
General Fund-State and Other Sources	\$20,103	\$20,736

#### 226. HARBOR FREIGHT TOOLS

### Clients and non-clients with dependents with Apple Health Care coverage, by type of coverage

Associated Apple Health Care clients and estimated medical and mental health expenditures PREPARED BY: DSHS Research and Data Analysis Division, September 2019

### Employed Apple Health Care (AHC) clients and their AHC-covered dependents

	January 2019	April 2019
Number of Employed Clients	94	91
Number Employed 0-91 Days with Firm	5	2
Number Employed 92-365 Days with Firm	28	26
Number Employed 366+ Days with Firm	61	63
Associated Apple Health Care Clients	157	149
Family Medical/Pregnant Women	25	25
Children's Medical and SCHIP	61	57
New Adult	68	64
Persons with Disabilities	3	3
Other Coverage	0	0
Monthly Medical and MH Expenditures - All Funds	\$55,895	\$53,356
General Fund-Federal	\$42,692	\$40,555
General Fund-State and Other Sources	\$13,203	\$12,801

# Non-client individuals with dependents with Apple Health Care coverage

	January 2019	April 2019
Number of Employed Non-Clients	20	20
Number Employed 0-91 Days with Firm	0	0
Number Employed 92-365 Days with Firm	3	2
Number Employed 366+ Days with Firm	17	18
Associated Apple Health Care Clients	29	33
Family Medical/Pregnant Women	0	0
Children's Medical and SCHIP	28	32
New Adult	1	1
Persons with Disabilities	0	0
Other Coverage	0	0
Monthly Medical and MH Expenditures - All Funds	\$5,533	\$6,275
General Fund-Federal	\$3,113	\$3,458
General Fund-State and Other Sources	\$2,419	\$2,816

# **TOTAL**

	January 2019	April 2019
Number of Employed Clients/Non-Clients	114	111
Number Employed 0-91 Days with Firm	5	2
Number Employed 92-365 Days with Firm	31	28
Number Employed 366+ Days with Firm	78	81
Associated Apple Health Care Clients	186	182
Family Medical/Pregnant Women	25	25
Children's Medical and SCHIP	89	89
New Adult	69	65
Persons with Disabilities	3	3
Other Coverage	0	0
Monthly Medical and MH Expenditures - All Funds	\$61,428	\$59,630
General Fund-Federal	\$45,805	\$44,013
General Fund-State and Other Sources	\$15,622	\$15,617

#### 226. ROUNDTABLE PIZZA

### Clients and non-clients with dependents with Apple Health Care coverage, by type of coverage

Associated Apple Health Care clients and estimated medical and mental health expenditures PREPARED BY: DSHS Research and Data Analysis Division, September 2019

# Employed Apple Health Care (AHC) clients and their AHC-covered dependents

	January 2019	April 2019
Number of Employed Clients	94	86
Number Employed 0-91 Days with Firm	4	2
Number Employed 92-365 Days with Firm	28	26
Number Employed 366+ Days with Firm	62	58
Associated Apple Health Care Clients	132	120
Family Medical/Pregnant Women	14	12
Children's Medical and SCHIP	42	39
New Adult	71	65
Persons with Disabilities	5	4
Other Coverage	0	0
Monthly Medical and MH Expenditures - All Funds	\$50,134	\$45,682
General Fund-Federal	\$40,462	\$36,935
General Fund-State and Other Sources	\$9,672	\$8,747

# Non-client individuals with dependents with Apple Health Care coverage

	January 2019	April 2019
Number of Employed Non-Clients	21	24
Number Employed 0-91 Days with Firm	1	0
Number Employed 92-365 Days with Firm	2	3
Number Employed 366+ Days with Firm	18	21
Associated Apple Health Care Clients	23	27
Family Medical/Pregnant Women	1	1
Children's Medical and SCHIP	21	25
New Adult	1	1
Persons with Disabilities	0	0
Other Coverage	0	0
Monthly Medical and MH Expenditures - All Funds	\$4,733	\$5,484
General Fund-Federal	\$2,635	\$2,959
General Fund-State and Other Sources	\$2,097	\$2,525

# **TOTAL**

	January 2019	April 2019
Number of Employed Clients/Non-Clients	115	110
Number Employed 0-91 Days with Firm	5	2
Number Employed 92-365 Days with Firm	30	29
Number Employed 366+ Days with Firm	80	79
Associated Apple Health Care Clients	155	147
Family Medical/Pregnant Women	15	13
Children's Medical and SCHIP	63	64
New Adult	72	66
Persons with Disabilities	5	4
Other Coverage	0	0
Monthly Medical and MH Expenditures - All Funds	\$54,867	\$51,165
General Fund-Federal	\$43,097	\$39,893
General Fund-State and Other Sources	\$11,770	\$11,272

#### 228. JIFFY LUBE

### Clients and non-clients with dependents with Apple Health Care coverage, by type of coverage

Associated Apple Health Care clients and estimated medical and mental health expenditures PREPARED BY: DSHS Research and Data Analysis Division, September 2019

# Employed Apple Health Care (AHC) clients and their AHC-covered dependents

	January 2019	April 2019
Number of Employed Clients	91	78
Number Employed 0-91 Days with Firm	5	4
Number Employed 92-365 Days with Firm	23	19
Number Employed 366+ Days with Firm	63	55
Associated Apple Health Care Clients	162	141
Family Medical/Pregnant Women	29	24
Children's Medical and SCHIP	64	58
New Adult	67	58
Persons with Disabilities	2	1
Other Coverage	0	0
Monthly Medical and MH Expenditures - All Funds	\$56,461	\$48,784
General Fund-Federal	\$42,701	\$36,968
General Fund-State and Other Sources	\$13,760	\$11,816

# Non-client individuals with dependents with Apple Health Care coverage

	January 2019	April 2019
Number of Employed Non-Clients	28	25
Number Employed 0-91 Days with Firm	2	0
Number Employed 92-365 Days with Firm	1	1
Number Employed 366+ Days with Firm	25	24
Associated Apple Health Care Clients	42	39
Family Medical/Pregnant Women	0	0
Children's Medical and SCHIP	40	39
New Adult	2	0
Persons with Disabilities	0	0
Other Coverage	0	0
Monthly Medical and MH Expenditures - All Funds	\$8,060	\$6,895
General Fund-Federal	\$4,933	\$3,964
General Fund-State and Other Sources	\$3,127	\$2,931

# **TOTAL**

	January 2019	April 2019
Number of Employed Clients/Non-Clients	119	103
Number Employed 0-91 Days with Firm	7	4
Number Employed 92-365 Days with Firm	24	20
Number Employed 366+ Days with Firm	88	79
Associated Apple Health Care Clients	204	180
Family Medical/Pregnant Women	29	24
Children's Medical and SCHIP	104	97
New Adult	69	58
Persons with Disabilities	2	1
Other Coverage	0	0
Monthly Medical and MH Expenditures - All Funds	\$64,521	\$55,678
General Fund-Federal	\$47,634	\$40,932
General Fund-State and Other Sources	\$16,887	\$14,746

#### 229. ST VINCENT DE PAUL

### Clients and non-clients with dependents with Apple Health Care coverage, by type of coverage

Associated Apple Health Care clients and estimated medical and mental health expenditures PREPARED BY: DSHS Research and Data Analysis Division, September 2019

# Employed Apple Health Care (AHC) clients and their AHC-covered dependents

	January 2019	April 2019
Number of Employed Clients	80	83
Number Employed 0-91 Days with Firm	11	8
Number Employed 92-365 Days with Firm	17	18
Number Employed 366+ Days with Firm	52	57
Associated Apple Health Care Clients	165	167
Family Medical/Pregnant Women	28	28
Children's Medical and SCHIP	76	77
New Adult	55	56
Persons with Disabilities	5	6
Other Coverage	1	0
Monthly Medical and MH Expenditures - All Funds	\$56,442	\$57,610
General Fund-Federal	\$40,076	\$40,947
General Fund-State and Other Sources	\$16,366	\$16,663

# Non-client individuals with dependents with Apple Health Care coverage

	January 2019	April 2019
Number of Employed Non-Clients	30	28
Number Employed 0-91 Days with Firm	1	1
Number Employed 92-365 Days with Firm	2	3
Number Employed 366+ Days with Firm	27	24
Associated Apple Health Care Clients	41	39
Family Medical/Pregnant Women	0	0
Children's Medical and SCHIP	40	38
New Adult	1	1
Persons with Disabilities	0	0
Other Coverage	0	0
Monthly Medical and MH Expenditures - All Funds	\$7,680	\$7,313
General Fund-Federal	\$4,156	\$3,973
General Fund-State and Other Sources	\$3,523	\$3,340

# **TOTAL**

	January 2019	April 2019
Number of Employed Clients/Non-Clients	110	111
Number Employed 0-91 Days with Firm	12	9
Number Employed 92-365 Days with Firm	19	21
Number Employed 366+ Days with Firm	79	81
Associated Apple Health Care Clients	206	206
Family Medical/Pregnant Women	28	28
Children's Medical and SCHIP	116	115
New Adult	56	57
Persons with Disabilities	5	6
Other Coverage	1	0
Monthly Medical and MH Expenditures - All Funds	\$64,121	\$64,924
General Fund-Federal	\$44,232	\$44,921
General Fund-State and Other Sources	\$19,889	\$20,003

#### 230. NISQUALLY INDIAN TRIBE

### Clients and non-clients with dependents with Apple Health Care coverage, by type of coverage

Associated Apple Health Care clients and estimated medical and mental health expenditures PREPARED BY: DSHS Research and Data Analysis Division, September 2019

### Employed Apple Health Care (AHC) clients and their AHC-covered dependents

	January 2019	April 2019
Number of Employed Clients	32	32
Number Employed 0-91 Days with Firm	5	1
Number Employed 92-365 Days with Firm	6	10
Number Employed 366+ Days with Firm	21	21
Associated Apple Health Care Clients	89	80
Family Medical/Pregnant Women	8	7
Children's Medical and SCHIP	56	48
New Adult	25	25
Persons with Disabilities	0	0
Other Coverage	0	0
Monthly Medical and MH Expenditures - All Funds	\$25,151	\$23,251
General Fund-Federal	\$18,074	\$17,072
General Fund-State and Other Sources	\$7,077	\$6,179

# Non-client individuals with dependents with Apple Health Care coverage

	January 2019	April 2019
Number of Employed Non-Clients	78	78
Number Employed 0-91 Days with Firm	1	1
Number Employed 92-365 Days with Firm	4	4
Number Employed 366+ Days with Firm	73	73
Associated Apple Health Care Clients	145	142
Family Medical/Pregnant Women	5	3
Children's Medical and SCHIP	136	134
New Adult	3	4
Persons with Disabilities	0	0
Other Coverage	1	1
Monthly Medical and MH Expenditures - All Funds	\$28,458	\$27,646
General Fund-Federal	\$15,821	\$15,605
General Fund-State and Other Sources	\$12,638	\$12,040

# **TOTAL**

	January 2019	April 2019
Number of Employed Clients/Non-Clients	110	110
Number Employed 0-91 Days with Firm	6	2
Number Employed 92-365 Days with Firm	10	14
Number Employed 366+ Days with Firm	94	94
Associated Apple Health Care Clients	234	222
Family Medical/Pregnant Women	13	10
Children's Medical and SCHIP	192	182
New Adult	28	29
Persons with Disabilities	0	0
Other Coverage	1	1
Monthly Medical and MH Expenditures - All Funds	\$53,609	\$50,897
General Fund-Federal	\$33,895	\$32,677
General Fund-State and Other Sources	\$19,714	\$18,219

#### 231. FOSTER FARMS

### Clients and non-clients with dependents with Apple Health Care coverage, by type of coverage

Associated Apple Health Care clients and estimated medical and mental health expenditures PREPARED BY: DSHS Research and Data Analysis Division, September 2019

# Employed Apple Health Care (AHC) clients and their AHC-covered dependents

	January 2019	April 2019
Number of Employed Clients	28	32
Number Employed 0-91 Days with Firm	2	4
Number Employed 92-365 Days with Firm	7	8
Number Employed 366+ Days with Firm	19	20
Associated Apple Health Care Clients	73	83
Family Medical/Pregnant Women	4	11
Children's Medical and SCHIP	39	43
New Adult	30	29
Persons with Disabilities	0	0
Other Coverage	0	0
Monthly Medical and MH Expenditures - All Funds	\$22,509	\$25,967
General Fund-Federal	\$17,760	\$19,271
General Fund-State and Other Sources	\$4,750	\$6,695

# Non-client individuals with dependents with Apple Health Care coverage

	January 2019	April 2019
Number of Employed Non-Clients	79	80
Number Employed 0-91 Days with Firm	2	4
Number Employed 92-365 Days with Firm	9	6
Number Employed 366+ Days with Firm	68	70
Associated Apple Health Care Clients	149	157
Family Medical/Pregnant Women	2	2
Children's Medical and SCHIP	143	151
New Adult	3	3
Persons with Disabilities	1	1
Other Coverage	0	0
Monthly Medical and MH Expenditures - All Funds	\$29,167	\$30,522
General Fund-Federal	\$15,194	\$15,836
General Fund-State and Other Sources	\$13,973	\$14,686

# **TOTAL**

	January 2019	April 2019
Number of Employed Clients/Non-Clients	107	112
Number Employed 0-91 Days with Firm	4	8
Number Employed 92-365 Days with Firm	16	14
Number Employed 366+ Days with Firm	87	90
Associated Apple Health Care Clients	222	240
Family Medical/Pregnant Women	6	13
Children's Medical and SCHIP	182	194
New Adult	33	32
Persons with Disabilities	1	1
Other Coverage	0	0
Monthly Medical and MH Expenditures - All Funds	\$51,677	\$56,489
General Fund-Federal	\$32,954	\$35,108
General Fund-State and Other Sources	\$18,723	\$21,381

#### 232. ADVANTAGE SALES

### Clients and non-clients with dependents with Apple Health Care coverage, by type of coverage

Associated Apple Health Care clients and estimated medical and mental health expenditures PREPARED BY: DSHS Research and Data Analysis Division, September 2019

# Employed Apple Health Care (AHC) clients and their AHC-covered dependents

	January 2019	April 2019
Number of Employed Clients	89	106
Number Employed 0-91 Days with Firm	5	9
Number Employed 92-365 Days with Firm	22	33
Number Employed 366+ Days with Firm	62	64
Associated Apple Health Care Clients	102	115
Family Medical/Pregnant Women	7	11
Children's Medical and SCHIP	22	25
New Adult	63	69
Persons with Disabilities	8	8
Other Coverage	2	2
Monthly Medical and MH Expenditures - All Funds	\$42,866	\$47,941
General Fund-Federal	\$34,952	\$38,790
General Fund-State and Other Sources	\$7,914	\$9,151

# Non-client individuals with dependents with Apple Health Care coverage

	January 2019	April 2019
Number of Employed Non-Clients	9	11
Number Employed 0-91 Days with Firm	2	0
Number Employed 92-365 Days with Firm	2	5
Number Employed 366+ Days with Firm	5	6
Associated Apple Health Care Clients	9	10
Family Medical/Pregnant Women	0	0
Children's Medical and SCHIP	8	7
New Adult	1	2
Persons with Disabilities	0	0
Other Coverage	0	1
Monthly Medical and MH Expenditures - All Funds	\$1,917	\$2,539
General Fund-Federal	\$1,175	\$1,632
General Fund-State and Other Sources	\$742	\$906

# **TOTAL**

	January 2019	April 2019
Number of Employed Clients/Non-Clients	98	117
Number Employed 0-91 Days with Firm	7	9
Number Employed 92-365 Days with Firm	24	38
Number Employed 366+ Days with Firm	67	70
Associated Apple Health Care Clients	111	125
Family Medical/Pregnant Women	7	11
Children's Medical and SCHIP	30	32
New Adult	64	71
Persons with Disabilities	8	8
Other Coverage	2	3
Monthly Medical and MH Expenditures - All Funds	\$44,783	\$50,480
General Fund-Federal	\$36,127	\$40,423
General Fund-State and Other Sources	\$8,656	\$10,057

#### **232. IVARS**

### Clients and non-clients with dependents with Apple Health Care coverage, by type of coverage

Associated Apple Health Care clients and estimated medical and mental health expenditures PREPARED BY: DSHS Research and Data Analysis Division, September 2019

# Employed Apple Health Care (AHC) clients and their AHC-covered dependents

	January 2019	April 2019
Number of Employed Clients	74	70
Number Employed 0-91 Days with Firm	1	4
Number Employed 92-365 Days with Firm	31	22
Number Employed 366+ Days with Firm	42	44
Associated Apple Health Care Clients	102	95
Family Medical/Pregnant Women	8	6
Children's Medical and SCHIP	42	32
New Adult	50	54
Persons with Disabilities	2	3
Other Coverage	0	0
Monthly Medical and MH Expenditures - All Funds	\$35,683	\$35,638
General Fund-Federal	\$28,683	\$29,528
General Fund-State and Other Sources	\$7,000	\$6,110

# Non-client individuals with dependents with Apple Health Care coverage

	January 2019	April 2019
Number of Employed Non-Clients	36	35
Number Employed 0-91 Days with Firm	0	0
Number Employed 92-365 Days with Firm	1	0
Number Employed 366+ Days with Firm	35	35
Associated Apple Health Care Clients	55	54
Family Medical/Pregnant Women	1	1
Children's Medical and SCHIP	54	53
New Adult	0	0
Persons with Disabilities	0	0
Other Coverage	0	0
Monthly Medical and MH Expenditures - All Funds	\$10,071	\$9,907
General Fund-Federal	\$4,934	\$4,800
General Fund-State and Other Sources	\$5,137	\$5,107

# **TOTAL**

	January 2019	April 2019
Number of Employed Clients/Non-Clients	110	105
Number Employed 0-91 Days with Firm	1	4
Number Employed 92-365 Days with Firm	32	22
Number Employed 366+ Days with Firm	77	79
Associated Apple Health Care Clients	157	149
Family Medical/Pregnant Women	9	7
Children's Medical and SCHIP	96	85
New Adult	50	54
Persons with Disabilities	2	3
Other Coverage	0	0
Monthly Medical and MH Expenditures - All Funds	\$45,754	\$45,544
General Fund-Federal	\$33,617	\$34,327
General Fund-State and Other Sources	\$12,137	\$11,217

#### 234. ROSAUERS SUPERMARKETS

### Clients and non-clients with dependents with Apple Health Care coverage, by type of coverage

Associated Apple Health Care clients and estimated medical and mental health expenditures PREPARED BY: DSHS Research and Data Analysis Division, September 2019

### Employed Apple Health Care (AHC) clients and their AHC-covered dependents

	January 2019	April 2019
Number of Employed Clients	78	83
Number Employed 0-91 Days with Firm	0	1
Number Employed 92-365 Days with Firm	23	22
Number Employed 366+ Days with Firm	55	60
Associated Apple Health Care Clients	119	121
Family Medical/Pregnant Women	8	8
Children's Medical and SCHIP	46	42
New Adult	53	59
Persons with Disabilities	12	11
Other Coverage	0	1
Monthly Medical and MH Expenditures - All Funds	\$44,192	\$45,678
General Fund-Federal	\$33,531	\$35,561
General Fund-State and Other Sources	\$10,661	\$10,117

# Non-client individuals with dependents with Apple Health Care coverage

	January 2019	April 2019
Number of Employed Non-Clients	26	26
Number Employed 0-91 Days with Firm	1	0
Number Employed 92-365 Days with Firm	1	2
Number Employed 366+ Days with Firm	24	24
Associated Apple Health Care Clients	36	43
Family Medical/Pregnant Women	0	0
Children's Medical and SCHIP	36	43
New Adult	0	0
Persons with Disabilities	0	0
Other Coverage	0	0
Monthly Medical and MH Expenditures - All Funds	\$6,546	\$7,828
General Fund-Federal	\$3,403	\$4,044
General Fund-State and Other Sources	\$3,143	\$3,784

# **TOTAL**

	January 2019	April 2019
Number of Employed Clients/Non-Clients	104	109
Number Employed 0-91 Days with Firm	1	1
Number Employed 92-365 Days with Firm	24	24
Number Employed 366+ Days with Firm	79	84
Associated Apple Health Care Clients	155	164
Family Medical/Pregnant Women	8	8
Children's Medical and SCHIP	82	85
New Adult	53	59
Persons with Disabilities	12	11
Other Coverage	0	1
Monthly Medical and MH Expenditures - All Funds	\$50,738	\$53,506
General Fund-Federal	\$36,935	\$39,605
General Fund-State and Other Sources	\$13,804	\$13,900

#### 234. SWISSPORT USA INC

# Clients and non-clients with dependents with Apple Health Care coverage, by type of coverage

Associated Apple Health Care clients and estimated medical and mental health expenditures PREPARED BY: DSHS Research and Data Analysis Division, September 2019

# Employed Apple Health Care (AHC) clients and their AHC-covered dependents

	January 2019	April 2019
Number of Employed Clients	68	61
Number Employed 0-91 Days with Firm	2	3
Number Employed 92-365 Days with Firm	17	13
Number Employed 366+ Days with Firm	49	45
Associated Apple Health Care Clients	212	184
Family Medical/Pregnant Women	33	26
Children's Medical and SCHIP	118	100
New Adult	58	55
Persons with Disabilities	3	3
Other Coverage	0	0
Monthly Medical and MH Expenditures - All Funds	\$64,804	\$56,976
General Fund-Federal	\$44,921	\$40,357
General Fund-State and Other Sources	\$19,883	\$16,619

# Non-client individuals with dependents with Apple Health Care coverage

	January 2019	April 2019
Number of Employed Non-Clients	43	41
Number Employed 0-91 Days with Firm	0	0
Number Employed 92-365 Days with Firm	4	3
Number Employed 366+ Days with Firm	39	38
Associated Apple Health Care Clients	81	70
Family Medical/Pregnant Women	6	3
Children's Medical and SCHIP	74	65
New Adult	1	2
Persons with Disabilities	0	0
Other Coverage	0	0
Monthly Medical and MH Expenditures - All Funds	\$16,530	\$14,000
General Fund-Federal	\$9,029	\$7,903
General Fund-State and Other Sources	\$7,501	\$6,097

# **TOTAL**

	January 2019	April 2019
Number of Employed Clients/Non-Clients	111	102
Number Employed 0-91 Days with Firm	2	3
Number Employed 92-365 Days with Firm	21	16
Number Employed 366+ Days with Firm	88	83
Associated Apple Health Care Clients	293	254
Family Medical/Pregnant Women	39	29
Children's Medical and SCHIP	192	165
New Adult	59	57
Persons with Disabilities	3	3
Other Coverage	0	0
Monthly Medical and MH Expenditures - All Funds	\$81,334	\$70,976
General Fund-Federal	\$53,950	\$48,259
General Fund-State and Other Sources	\$27,383	\$22,716

#### 236. COLUMBIA FRUIT PACKERS INC

### Clients and non-clients with dependents with Apple Health Care coverage, by type of coverage

Associated Apple Health Care clients and estimated medical and mental health expenditures PREPARED BY: DSHS Research and Data Analysis Division, September 2019

### Employed Apple Health Care (AHC) clients and their AHC-covered dependents

	January 2019	April 2019
Number of Employed Clients	18	17
Number Employed 0-91 Days with Firm	0	0
Number Employed 92-365 Days with Firm	8	4
Number Employed 366+ Days with Firm	10	13
Associated Apple Health Care Clients	43	43
Family Medical/Pregnant Women	3	2
Children's Medical and SCHIP	29	30
New Adult	10	10
Persons with Disabilities	1	1
Other Coverage	0	0
Monthly Medical and MH Expenditures - All Funds	\$12,077	\$11,806
General Fund-Federal	\$8,207	\$8,071
General Fund-State and Other Sources	\$3,870	\$3,735

# Non-client individuals with dependents with Apple Health Care coverage

	January 2019	April 2019
Number of Employed Non-Clients	92	85
Number Employed 0-91 Days with Firm	0	0
Number Employed 92-365 Days with Firm	9	9
Number Employed 366+ Days with Firm	83	76
Associated Apple Health Care Clients	148	137
Family Medical/Pregnant Women	1	0
Children's Medical and SCHIP	146	135
New Adult	1	2
Persons with Disabilities	0	0
Other Coverage	0	0
Monthly Medical and MH Expenditures - All Funds	\$27,262	\$25,349
General Fund-Federal	\$14,221	\$13,194
General Fund-State and Other Sources	\$13,042	\$12,155

# **TOTAL**

	January 2019	April 2019
Number of Employed Clients/Non-Clients	110	102
Number Employed 0-91 Days with Firm	0	0
Number Employed 92-365 Days with Firm	17	13
Number Employed 366+ Days with Firm	93	89
Associated Apple Health Care Clients	191	180
Family Medical/Pregnant Women	4	2
Children's Medical and SCHIP	175	165
New Adult	11	12
Persons with Disabilities	1	1
Other Coverage	0	0
Monthly Medical and MH Expenditures - All Funds	\$39,339	\$37,155
General Fund-Federal	\$22,427	\$21,265
General Fund-State and Other Sources	\$16,912	\$15,890

#### 237. DELTA AIRLINES

### Clients and non-clients with dependents with Apple Health Care coverage, by type of coverage

Associated Apple Health Care clients and estimated medical and mental health expenditures PREPARED BY: DSHS Research and Data Analysis Division, September 2019

# Employed Apple Health Care (AHC) clients and their AHC-covered dependents

	January 2019	April 2019
Number of Employed Clients	62	64
Number Employed 0-91 Days with Firm	1	2
Number Employed 92-365 Days with Firm	10	12
Number Employed 366+ Days with Firm	51	50
Associated Apple Health Care Clients	127	130
Family Medical/Pregnant Women	13	12
Children's Medical and SCHIP	60	60
New Adult	53	57
Persons with Disabilities	1	1
Other Coverage	0	0
Monthly Medical and MH Expenditures - All Funds	\$41,716	\$43,069
General Fund-Federal	\$32,350	\$33,894
General Fund-State and Other Sources	\$9,366	\$9,175

# Non-client individuals with dependents with Apple Health Care coverage

	January 2019	April 2019
Number of Employed Non-Clients	42	43
Number Employed 0-91 Days with Firm	1	1
Number Employed 92-365 Days with Firm	1	1
Number Employed 366+ Days with Firm	40	41
Associated Apple Health Care Clients	97	95
Family Medical/Pregnant Women	3	3
Children's Medical and SCHIP	90	89
New Adult	4	3
Persons with Disabilities	0	0
Other Coverage	0	0
Monthly Medical and MH Expenditures - All Funds	\$19,431	\$18,796
General Fund-Federal	\$11,021	\$10,487
General Fund-State and Other Sources	\$8,410	\$8,309

# **TOTAL**

	January 2019	April 2019
Number of Employed Clients/Non-Clients	104	107
Number Employed 0-91 Days with Firm	2	3
Number Employed 92-365 Days with Firm	11	13
Number Employed 366+ Days with Firm	91	91
Associated Apple Health Care Clients	224	225
Family Medical/Pregnant Women	16	15
Children's Medical and SCHIP	150	149
New Adult	57	60
Persons with Disabilities	1	1
Other Coverage	0	0
Monthly Medical and MH Expenditures - All Funds	\$61,147	\$61,866
General Fund-Federal	\$43,371	\$44,381
General Fund-State and Other Sources	\$17,776	\$17,485

#### 237. FIRSTGROUP PLC

### Clients and non-clients with dependents with Apple Health Care coverage, by type of coverage

Associated Apple Health Care clients and estimated medical and mental health expenditures PREPARED BY: DSHS Research and Data Analysis Division, September 2019

# Employed Apple Health Care (AHC) clients and their AHC-covered dependents

	January 2019	April 2019
Number of Employed Clients	57	61
Number Employed 0-91 Days with Firm	7	4
Number Employed 92-365 Days with Firm	8	16
Number Employed 366+ Days with Firm	42	41
Associated Apple Health Care Clients	126	143
Family Medical/Pregnant Women	15	22
Children's Medical and SCHIP	64	75
New Adult	44	43
Persons with Disabilities	3	3
Other Coverage	0	0
Monthly Medical and MH Expenditures - All Funds	\$40,463	\$45,203
General Fund-Federal	\$29,772	\$31,925
General Fund-State and Other Sources	\$10,691	\$13,278

# Non-client individuals with dependents with Apple Health Care coverage

	January 2019	April 2019
Number of Employed Non-Clients	45	48
Number Employed 0-91 Days with Firm	0	1
Number Employed 92-365 Days with Firm	7	6
Number Employed 366+ Days with Firm	38	41
Associated Apple Health Care Clients	75	75
Family Medical/Pregnant Women	0	0
Children's Medical and SCHIP	70	71
New Adult	4	3
Persons with Disabilities	1	1
Other Coverage	0	0
Monthly Medical and MH Expenditures - All Funds	\$15,363	\$15,114
General Fund-Federal	\$8,966	\$8,572
General Fund-State and Other Sources	\$6,397	\$6,541

# **TOTAL**

	January 2019	April 2019
Number of Employed Clients/Non-Clients	102	109
Number Employed 0-91 Days with Firm	7	5
Number Employed 92-365 Days with Firm	15	22
Number Employed 366+ Days with Firm	80	82
Associated Apple Health Care Clients	201	218
Family Medical/Pregnant Women	15	22
Children's Medical and SCHIP	134	146
New Adult	48	46
Persons with Disabilities	4	4
Other Coverage	0	0
Monthly Medical and MH Expenditures - All Funds	\$55,827	\$60,316
General Fund-Federal	\$38,738	\$40,497
General Fund-State and Other Sources	\$17,088	\$19,819

#### 239. PAYLESS SHOE SOURCE

# Clients and non-clients with dependents with Apple Health Care coverage, by type of coverage

Associated Apple Health Care clients and estimated medical and mental health expenditures PREPARED BY: DSHS Research and Data Analysis Division, September 2019

# Employed Apple Health Care (AHC) clients and their AHC-covered dependents

	January 2019	April 2019
Number of Employed Clients	86	84
Number Employed 0-91 Days with Firm	8	4
Number Employed 92-365 Days with Firm	19	23
Number Employed 366+ Days with Firm	59	57
Associated Apple Health Care Clients	137	126
Family Medical/Pregnant Women	20	16
Children's Medical and SCHIP	60	50
New Adult	57	60
Persons with Disabilities	0	0
Other Coverage	0	0
Monthly Medical and MH Expenditures - All Funds	\$46,160	\$43,888
General Fund-Federal	\$35,492	\$34,954
General Fund-State and Other Sources	\$10,669	\$8,934

# Non-client individuals with dependents with Apple Health Care coverage

	January 2019	April 2019
Number of Employed Non-Clients	20	20
Number Employed 0-91 Days with Firm	0	0
Number Employed 92-365 Days with Firm	2	2
Number Employed 366+ Days with Firm	18	18
Associated Apple Health Care Clients	34	33
Family Medical/Pregnant Women	0	0
Children's Medical and SCHIP	34	33
New Adult	0	0
Persons with Disabilities	0	0
Other Coverage	0	0
Monthly Medical and MH Expenditures - All Funds	\$6,180	\$6,006
General Fund-Federal	\$3,220	\$3,107
General Fund-State and Other Sources	\$2,960	\$2,899

# **TOTAL**

	January 2019	April 2019
Number of Employed Clients/Non-Clients	106	104
Number Employed 0-91 Days with Firm	8	4
Number Employed 92-365 Days with Firm	21	25
Number Employed 366+ Days with Firm	77	75
Associated Apple Health Care Clients	171	159
Family Medical/Pregnant Women	20	16
Children's Medical and SCHIP	94	83
New Adult	57	60
Persons with Disabilities	0	0
Other Coverage	0	0
Monthly Medical and MH Expenditures - All Funds	\$52,340	\$49,894
General Fund-Federal	\$38,712	\$38,061
General Fund-State and Other Sources	\$13,628	\$11,833

#### 239. THE SUQUAMISH TRIBE

### Clients and non-clients with dependents with Apple Health Care coverage, by type of coverage

Associated Apple Health Care clients and estimated medical and mental health expenditures PREPARED BY: DSHS Research and Data Analysis Division, September 2019

# Employed Apple Health Care (AHC) clients and their AHC-covered dependents

	January 2019	April 2019
Number of Employed Clients	37	36
Number Employed 0-91 Days with Firm	4	1
Number Employed 92-365 Days with Firm	9	12
Number Employed 366+ Days with Firm	24	23
Associated Apple Health Care Clients	65	75
Family Medical/Pregnant Women	9	12
Children's Medical and SCHIP	32	42
New Adult	24	20
Persons with Disabilities	0	1
Other Coverage	0	0
Monthly Medical and MH Expenditures - All Funds	\$20,941	\$23,031
General Fund-Federal	\$15,753	\$15,930
General Fund-State and Other Sources	\$5,188	\$7,101

# Non-client individuals with dependents with Apple Health Care coverage

	January 2019	April 2019
Number of Employed Non-Clients	70	67
Number Employed 0-91 Days with Firm	0	1
Number Employed 92-365 Days with Firm	3	2
Number Employed 366+ Days with Firm	67	64
Associated Apple Health Care Clients	123	119
Family Medical/Pregnant Women	1	0
Children's Medical and SCHIP	120	115
New Adult	2	3
Persons with Disabilities	0	0
Other Coverage	0	1
Monthly Medical and MH Expenditures - All Funds	\$22,956	\$22,337
General Fund-Federal	\$12,445	\$12,366
General Fund-State and Other Sources	\$10,511	\$9,972

# **TOTAL**

	January 2019	April 2019
Number of Employed Clients/Non-Clients	107	103
Number Employed 0-91 Days with Firm	4	2
Number Employed 92-365 Days with Firm	12	14
Number Employed 366+ Days with Firm	91	87
Associated Apple Health Care Clients	188	194
Family Medical/Pregnant Women	10	12
Children's Medical and SCHIP	152	157
New Adult	26	23
Persons with Disabilities	0	1
Other Coverage	0	1
Monthly Medical and MH Expenditures - All Funds	\$43,898	\$45,368
General Fund-Federal	\$28,198	\$28,296
General Fund-State and Other Sources	\$15,700	\$17,073

#### 241. SERVICE ALTERNATIVES

### Clients and non-clients with dependents with Apple Health Care coverage, by type of coverage

Associated Apple Health Care clients and estimated medical and mental health expenditures PREPARED BY: DSHS Research and Data Analysis Division, September 2019

# Employed Apple Health Care (AHC) clients and their AHC-covered dependents

	January 2019	April 2019
Number of Employed Clients	70	71
Number Employed 0-91 Days with Firm	6	10
Number Employed 92-365 Days with Firm	16	11
Number Employed 366+ Days with Firm	48	50
Associated Apple Health Care Clients	145	152
Family Medical/Pregnant Women	20	25
Children's Medical and SCHIP	73	79
New Adult	48	44
Persons with Disabilities	4	4
Other Coverage	0	0
Monthly Medical and MH Expenditures - All Funds	\$47,676	\$49,237
General Fund-Federal	\$34,246	\$34,159
General Fund-State and Other Sources	\$13,430	\$15,078

# Non-client individuals with dependents with Apple Health Care coverage

	January 2019	April 2019
Number of Employed Non-Clients	33	35
Number Employed 0-91 Days with Firm	0	2
Number Employed 92-365 Days with Firm	0	1
Number Employed 366+ Days with Firm	33	32
Associated Apple Health Care Clients	57	55
Family Medical/Pregnant Women	1	1
Children's Medical and SCHIP	55	54
New Adult	1	0
Persons with Disabilities	0	0
Other Coverage	0	0
Monthly Medical and MH Expenditures - All Funds	\$10,912	\$10,287
General Fund-Federal	\$5,855	\$5,300
General Fund-State and Other Sources	\$5,057	\$4,987

# **TOTAL**

	January 2019	April 2019
Number of Employed Clients/Non-Clients	103	106
Number Employed 0-91 Days with Firm	6	12
Number Employed 92-365 Days with Firm	16	12
Number Employed 366+ Days with Firm	81	82
Associated Apple Health Care Clients	202	207
Family Medical/Pregnant Women	21	26
Children's Medical and SCHIP	128	133
New Adult	49	44
Persons with Disabilities	4	4
Other Coverage	0	0
Monthly Medical and MH Expenditures - All Funds	\$58,588	\$59,524
General Fund-Federal	\$40,101	\$39,459
General Fund-State and Other Sources	\$18,487	\$20,065

#### 242. AUVIL FRUIT COMPANY

### Clients and non-clients with dependents with Apple Health Care coverage, by type of coverage

Associated Apple Health Care clients and estimated medical and mental health expenditures PREPARED BY: DSHS Research and Data Analysis Division, September 2019

### Employed Apple Health Care (AHC) clients and their AHC-covered dependents

	January 2019	April 2019
Number of Employed Clients	19	17
Number Employed 0-91 Days with Firm	0	0
Number Employed 92-365 Days with Firm	5	5
Number Employed 366+ Days with Firm	14	12
Associated Apple Health Care Clients	56	48
Family Medical/Pregnant Women	2	2
Children's Medical and SCHIP	33	28
New Adult	21	18
Persons with Disabilities	0	0
Other Coverage	0	0
Monthly Medical and MH Expenditures - All Funds	\$16,396	\$14,166
General Fund-Federal	\$12,695	\$10,986
General Fund-State and Other Sources	\$3,701	\$3,180

# Non-client individuals with dependents with Apple Health Care coverage

	January 2019	April 2019
Number of Employed Non-Clients	88	84
Number Employed 0-91 Days with Firm	0	3
Number Employed 92-365 Days with Firm	8	1
Number Employed 366+ Days with Firm	80	80
Associated Apple Health Care Clients	169	155
Family Medical/Pregnant Women	2	1
Children's Medical and SCHIP	164	152
New Adult	3	2
Persons with Disabilities	0	0
Other Coverage	0	0
Monthly Medical and MH Expenditures - All Funds	\$31,757	\$28,700
General Fund-Federal	\$16,487	\$14,612
General Fund-State and Other Sources	\$15,269	\$14,088

# **TOTAL**

	January 2019	April 2019
Number of Employed Clients/Non-Clients	107	101
Number Employed 0-91 Days with Firm	0	3
Number Employed 92-365 Days with Firm	13	6
Number Employed 366+ Days with Firm	94	92
Associated Apple Health Care Clients	225	203
Family Medical/Pregnant Women	4	3
Children's Medical and SCHIP	197	180
New Adult	24	20
Persons with Disabilities	0	0
Other Coverage	0	0
Monthly Medical and MH Expenditures - All Funds	\$48,153	\$42,867
General Fund-Federal	\$29,182	\$25,598
General Fund-State and Other Sources	\$18,971	\$17,269

#### 242. BARTELL DRUGS

### Clients and non-clients with dependents with Apple Health Care coverage, by type of coverage

Associated Apple Health Care clients and estimated medical and mental health expenditures PREPARED BY: DSHS Research and Data Analysis Division, September 2019

# Employed Apple Health Care (AHC) clients and their AHC-covered dependents

	January 2019	April 2019
Number of Employed Clients	59	53
Number Employed 0-91 Days with Firm	3	1
Number Employed 92-365 Days with Firm	7	8
Number Employed 366+ Days with Firm	49	44
Associated Apple Health Care Clients	109	99
Family Medical/Pregnant Women	12	9
Children's Medical and SCHIP	54	47
New Adult	41	42
Persons with Disabilities	1	0
Other Coverage	1	1
Monthly Medical and MH Expenditures - All Funds	\$35,087	\$32,018
General Fund-Federal	\$26,389	\$25,045
General Fund-State and Other Sources	\$8,698	\$6,973

# Non-client individuals with dependents with Apple Health Care coverage

	January 2019	April 2019
Number of Employed Non-Clients	50	46
Number Employed 0-91 Days with Firm	0	1
Number Employed 92-365 Days with Firm	2	1
Number Employed 366+ Days with Firm	48	44
Associated Apple Health Care Clients	79	73
Family Medical/Pregnant Women	1	1
Children's Medical and SCHIP	74	69
New Adult	1	0
Persons with Disabilities	1	1
Other Coverage	2	2
Monthly Medical and MH Expenditures - All Funds	\$15,930	\$14,600
General Fund-Federal	\$8,379	\$7,393
General Fund-State and Other Sources	\$7,550	\$7,207

# **TOTAL**

	January 2019	April 2019
Number of Employed Clients/Non-Clients	109	99
Number Employed 0-91 Days with Firm	3	2
Number Employed 92-365 Days with Firm	9	9
Number Employed 366+ Days with Firm	97	88
Associated Apple Health Care Clients	188	172
Family Medical/Pregnant Women	13	10
Children's Medical and SCHIP	128	116
New Adult	42	42
Persons with Disabilities	2	1
Other Coverage	3	3
Monthly Medical and MH Expenditures - All Funds	\$51,016	\$46,617
General Fund-Federal	\$34,768	\$32,438
General Fund-State and Other Sources	\$16,249	\$14,179

#### 242. CHIAWANA ORCHARDS

### Clients and non-clients with dependents with Apple Health Care coverage, by type of coverage

Associated Apple Health Care clients and estimated medical and mental health expenditures PREPARED BY: DSHS Research and Data Analysis Division, September 2019

### Employed Apple Health Care (AHC) clients and their AHC-covered dependents

	January 2019	April 2019
Number of Employed Clients	11	15
Number Employed 0-91 Days with Firm	0	4
Number Employed 92-365 Days with Firm	7	4
Number Employed 366+ Days with Firm	4	7
Associated Apple Health Care Clients	23	34
Family Medical/Pregnant Women	2	4
Children's Medical and SCHIP	15	22
New Adult	6	8
Persons with Disabilities	0	0
Other Coverage	0	0
Monthly Medical and MH Expenditures - All Funds	\$6,365	\$9,407
General Fund-Federal	\$4,483	\$6,408
General Fund-State and Other Sources	\$1,882	\$3,000

# Non-client individuals with dependents with Apple Health Care coverage

	January 2019	April 2019
Number of Employed Non-Clients	92	90
Number Employed 0-91 Days with Firm	1	8
Number Employed 92-365 Days with Firm	23	10
Number Employed 366+ Days with Firm	68	72
Associated Apple Health Care Clients	187	181
Family Medical/Pregnant Women	2	0
Children's Medical and SCHIP	180	177
New Adult	5	4
Persons with Disabilities	0	0
Other Coverage	0	0
Monthly Medical and MH Expenditures - All Funds	\$35,219	\$33,306
General Fund-Federal	\$18,141	\$16,807
General Fund-State and Other Sources	\$17,077	\$16,499

# **TOTAL**

	January 2019	April 2019
Number of Employed Clients/Non-Clients	103	105
Number Employed 0-91 Days with Firm	1	12
Number Employed 92-365 Days with Firm	30	14
Number Employed 366+ Days with Firm	72	79
Associated Apple Health Care Clients	210	215
Family Medical/Pregnant Women	4	4
Children's Medical and SCHIP	195	199
New Adult	11	12
Persons with Disabilities	0	0
Other Coverage	0	0
Monthly Medical and MH Expenditures - All Funds	\$41,584	\$42,713
General Fund-Federal	\$22,625	\$23,215
General Fund-State and Other Sources	\$18,959	\$19,499

#### 245. LUMMI NATION

### Clients and non-clients with dependents with Apple Health Care coverage, by type of coverage

Associated Apple Health Care clients and estimated medical and mental health expenditures PREPARED BY: DSHS Research and Data Analysis Division, September 2019

# Employed Apple Health Care (AHC) clients and their AHC-covered dependents

	January 2019	April 2019
Number of Employed Clients	53	49
Number Employed 0-91 Days with Firm	2	0
Number Employed 92-365 Days with Firm	12	14
Number Employed 366+ Days with Firm	39	35
Associated Apple Health Care Clients	135	123
Family Medical/Pregnant Women	23	17
Children's Medical and SCHIP	70	64
New Adult	42	42
Persons with Disabilities	0	0
Other Coverage	0	0
Monthly Medical and MH Expenditures - All Funds	\$42,230	\$38,408
General Fund-Federal	\$30,222	\$28,311
General Fund-State and Other Sources	\$12,008	\$10,097

# Non-client individuals with dependents with Apple Health Care coverage

	January 2019	April 2019
Number of Employed Non-Clients	53	51
Number Employed 0-91 Days with Firm	0	0
Number Employed 92-365 Days with Firm	2	1
Number Employed 366+ Days with Firm	51	50
Associated Apple Health Care Clients	85	84
Family Medical/Pregnant Women	0	0
Children's Medical and SCHIP	81	80
New Adult	4	4
Persons with Disabilities	0	0
Other Coverage	0	0
Monthly Medical and MH Expenditures - All Funds	\$16,393	\$16,289
General Fund-Federal	\$9,581	\$9,481
General Fund-State and Other Sources	\$6,813	\$6,808

# **TOTAL**

	January 2019	April 2019
Number of Employed Clients/Non-Clients	106	100
Number Employed 0-91 Days with Firm	2	0
Number Employed 92-365 Days with Firm	14	15
Number Employed 366+ Days with Firm	90	85
Associated Apple Health Care Clients	220	207
Family Medical/Pregnant Women	23	17
Children's Medical and SCHIP	151	144
New Adult	46	46
Persons with Disabilities	0	0
Other Coverage	0	0
Monthly Medical and MH Expenditures - All Funds	\$58,623	\$54,697
General Fund-Federal	\$39,802	\$37,792
General Fund-State and Other Sources	\$18,821	\$16,905

#### 246. APOLLO GLOBAL MANAGEMENT

# Clients and non-clients with dependents with Apple Health Care coverage, by type of coverage

Associated Apple Health Care clients and estimated medical and mental health expenditures PREPARED BY: DSHS Research and Data Analysis Division, September 2019

### Employed Apple Health Care (AHC) clients and their AHC-covered dependents


	January 2019	April 2019
Number of Employed Clients	66	75
Number Employed 0-91 Days with Firm	4	6
Number Employed 92-365 Days with Firm	25	24
Number Employed 366+ Days with Firm	37	45
Associated Apple Health Care Clients	90	110
Family Medical/Pregnant Women	11	20
Children's Medical and SCHIP	41	50
New Adult	38	40
Persons with Disabilities	0	0
Other Coverage	0	0
Monthly Medical and MH Expenditures - All Funds	\$29,666	\$36,302
General Fund-Federal	\$23,073	\$26,824
General Fund-State and Other Sources	\$6,594	\$9,478

# Non-client individuals with dependents with Apple Health Care coverage

	January 2019	April 2019
Number of Employed Non-Clients	31	33
Number Employed 0-91 Days with Firm	0	1
Number Employed 92-365 Days with Firm	0	0
Number Employed 366+ Days with Firm	31	32
Associated Apple Health Care Clients	48	54
Family Medical/Pregnant Women	1	0
Children's Medical and SCHIP	47	54
New Adult	0	0
Persons with Disabilities	0	0
Other Coverage	0	0
Monthly Medical and MH Expenditures - All Funds	\$8,992	\$9,811
General Fund-Federal	\$4,517	\$4,953
General Fund-State and Other Sources	\$4,474	\$4,858

# **TOTAL**

	January 2019	April 2019
Number of Employed Clients/Non-Clients	97	108
Number Employed 0-91 Days with Firm	4	7
Number Employed 92-365 Days with Firm	25	24
Number Employed 366+ Days with Firm	68	77
Associated Apple Health Care Clients	138	164
Family Medical/Pregnant Women	12	20
Children's Medical and SCHIP	88	104
New Adult	38	40
Persons with Disabilities	0	0
Other Coverage	0	0
Monthly Medical and MH Expenditures - All Funds	\$38,658	\$46,113
General Fund-Federal	\$27,590	\$31,777
General Fund-State and Other Sources	\$11,068	\$14,336



#### **247. GENE JUAREZ SALONS**

# Clients and non-clients with dependents with Apple Health Care coverage, by type of coverage

Associated Apple Health Care clients and estimated medical and mental health expenditures PREPARED BY: DSHS Research and Data Analysis Division, September 2019

# Employed Apple Health Care (AHC) clients and their AHC-covered dependents

	January 2019	April 2019
Number of Employed Clients	54	49
Number Employed 0-91 Days with Firm	2	1
Number Employed 92-365 Days with Firm	8	8
Number Employed 366+ Days with Firm	44	40
Associated Apple Health Care Clients	106	97
Family Medical/Pregnant Women	8	8
Children's Medical and SCHIP	51	48
New Adult	46	40
Persons with Disabilities	1	1
Other Coverage	0	0
Monthly Medical and MH Expenditures - All Funds	\$34,035	\$30,949
General Fund-Federal	\$26,992	\$24,174
General Fund-State and Other Sources	\$7,043	\$6,775

# Non-client individuals with dependents with Apple Health Care coverage

	January 2019	April 2019
Number of Employed Non-Clients	50	50
Number Employed 0-91 Days with Firm	0	0
Number Employed 92-365 Days with Firm	1	1
Number Employed 366+ Days with Firm	49	49
Associated Apple Health Care Clients	74	75
Family Medical/Pregnant Women	0	0
Children's Medical and SCHIP	73	74
New Adult	1	1
Persons with Disabilities	0	0
Other Coverage	0	0
Monthly Medical and MH Expenditures - All Funds	\$13,577	\$13,788
General Fund-Federal	\$7,683	\$7,710
General Fund-State and Other Sources	\$5,894	\$6,078

# **TOTAL**

	January 2019	April 2019
Number of Employed Clients/Non-Clients	104	99
Number Employed 0-91 Days with Firm	2	1
Number Employed 92-365 Days with Firm	9	9
Number Employed 366+ Days with Firm	93	89
Associated Apple Health Care Clients	180	172
Family Medical/Pregnant Women	8	8
Children's Medical and SCHIP	124	122
New Adult	47	41
Persons with Disabilities	1	1
Other Coverage	0	0
Monthly Medical and MH Expenditures - All Funds	\$47,612	\$44,737
General Fund-Federal	\$34,675	\$31,884
General Fund-State and Other Sources	\$12,937	\$12,853

#### 248. STADELMAN FRUIT

### Clients and non-clients with dependents with Apple Health Care coverage, by type of coverage

Associated Apple Health Care clients and estimated medical and mental health expenditures PREPARED BY: DSHS Research and Data Analysis Division, September 2019

# Employed Apple Health Care (AHC) clients and their AHC-covered dependents

	January 2019	April 2019
Number of Employed Clients	48	44
Number Employed 0-91 Days with Firm	1	2
Number Employed 92-365 Days with Firm	12	9
Number Employed 366+ Days with Firm	35	33
Associated Apple Health Care Clients	99	90
Family Medical/Pregnant Women	11	9
Children's Medical and SCHIP	48	46
New Adult	40	35
Persons with Disabilities	0	0
Other Coverage	0	0
Monthly Medical and MH Expenditures - All Funds	\$31,851	\$28,310
General Fund-Federal	\$24,599	\$21,770
General Fund-State and Other Sources	\$7,253	\$6,540

# Non-client individuals with dependents with Apple Health Care coverage

	January 2019	April 2019
Number of Employed Non-Clients	50	60
Number Employed 0-91 Days with Firm	3	9
Number Employed 92-365 Days with Firm	9	8
Number Employed 366+ Days with Firm	38	43
Associated Apple Health Care Clients	84	111
Family Medical/Pregnant Women	1	0
Children's Medical and SCHIP	83	111
New Adult	0	0
Persons with Disabilities	0	0
Other Coverage	0	0
Monthly Medical and MH Expenditures - All Funds	\$15,511	\$20,093
General Fund-Federal	\$7,638	\$9,841
General Fund-State and Other Sources	\$7,874	\$10,252

# **TOTAL**

	January 2019	April 2019
Number of Employed Clients/Non-Clients	98	104
Number Employed 0-91 Days with Firm	4	11
Number Employed 92-365 Days with Firm	21	17
Number Employed 366+ Days with Firm	73	76
Associated Apple Health Care Clients	183	201
Family Medical/Pregnant Women	12	9
Children's Medical and SCHIP	131	157
New Adult	40	35
Persons with Disabilities	0	0
Other Coverage	0	0
Monthly Medical and MH Expenditures - All Funds	\$47,363	\$48,403
General Fund-Federal	\$32,236	\$31,611
General Fund-State and Other Sources	\$15,126	\$16,792

#### 249. T MOBILE

### Clients and non-clients with dependents with Apple Health Care coverage, by type of coverage

Associated Apple Health Care clients and estimated medical and mental health expenditures PREPARED BY: DSHS Research and Data Analysis Division, September 2019

# Employed Apple Health Care (AHC) clients and their AHC-covered dependents


	January 2019	April 2019
Number of Employed Clients	53	49
Number Employed 0-91 Days with Firm	7	4
Number Employed 92-365 Days with Firm	16	17
Number Employed 366+ Days with Firm	30	28
Associated Apple Health Care Clients	122	99
Family Medical/Pregnant Women	23	18
Children's Medical and SCHIP	62	49
New Adult	36	32
Persons with Disabilities	1	0
Other Coverage	0	0
Monthly Medical and MH Expenditures - All Funds	\$38,941	\$31,598
General Fund-Federal	\$27,276	\$22,737
General Fund-State and Other Sources	\$11,665	\$8,860

# Non-client individuals with dependents with Apple Health Care coverage

	January 2019	April 2019
Number of Employed Non-Clients	49	49
Number Employed 0-91 Days with Firm	3	1
Number Employed 92-365 Days with Firm	2	4
Number Employed 366+ Days with Firm	44	44
Associated Apple Health Care Clients	95	95
Family Medical/Pregnant Women	1	0
Children's Medical and SCHIP	93	94
New Adult	1	1
Persons with Disabilities	0	0
Other Coverage	0	0
Monthly Medical and MH Expenditures - All Funds	\$17,834	\$17,610
General Fund-Federal	\$9,421	\$9,178
General Fund-State and Other Sources	\$8,413	\$8,432

# **TOTAL**

	January 2019	April 2019
Number of Employed Clients/Non-Clients	102	98
Number Employed 0-91 Days with Firm	10	5
Number Employed 92-365 Days with Firm	18	21
Number Employed 366+ Days with Firm	74	72
Associated Apple Health Care Clients	217	194
Family Medical/Pregnant Women	24	18
Children's Medical and SCHIP	155	143
New Adult	37	33
Persons with Disabilities	1	0
Other Coverage	0	0
Monthly Medical and MH Expenditures - All Funds	\$56,775	\$49,208
General Fund-Federal	\$36,697	\$31,916
General Fund-State and Other Sources	\$20,078	\$17,292





#### 249. VOLUNTEERS OF AMERICA

### Clients and non-clients with dependents with Apple Health Care coverage, by type of coverage

Associated Apple Health Care clients and estimated medical and mental health expenditures PREPARED BY: DSHS Research and Data Analysis Division, September 2019

### Employed Apple Health Care (AHC) clients and their AHC-covered dependents

	January 2019	April 2019
Number of Employed Clients	57	60
Number Employed 0-91 Days with Firm	5	3
Number Employed 92-365 Days with Firm	9	10
Number Employed 366+ Days with Firm	43	47
Associated Apple Health Care Clients	126	129
Family Medical/Pregnant Women	17	17
Children's Medical and SCHIP	67	65
New Adult	39	43
Persons with Disabilities	3	4
Other Coverage	0	0
Monthly Medical and MH Expenditures - All Funds	\$40,263	\$42,230
General Fund-Federal	\$28,588	\$30,438
General Fund-State and Other Sources	\$11,675	\$11,791

# Non-client individuals with dependents with Apple Health Care coverage

	January 2019	April 2019
Number of Employed Non-Clients	40	43
Number Employed 0-91 Days with Firm	0	2
Number Employed 92-365 Days with Firm	1	1
Number Employed 366+ Days with Firm	39	40
Associated Apple Health Care Clients	65	65
Family Medical/Pregnant Women	2	0
Children's Medical and SCHIP	61	64
New Adult	1	0
Persons with Disabilities	1	1
Other Coverage	0	0
Monthly Medical and MH Expenditures - All Funds	\$13,352	\$12,458
General Fund-Federal	\$7,075	\$6,646
General Fund-State and Other Sources	\$6,277	\$5,812

# **TOTAL**

	January 2019	April 2019
Number of Employed Clients/Non-Clients	97	103
Number Employed 0-91 Days with Firm	5	5
Number Employed 92-365 Days with Firm	10	11
Number Employed 366+ Days with Firm	82	87
Associated Apple Health Care Clients	191	194
Family Medical/Pregnant Women	19	17
Children's Medical and SCHIP	128	129
New Adult	40	43
Persons with Disabilities	4	5
Other Coverage	0	0
Monthly Medical and MH Expenditures - All Funds	\$53,615	\$54,687
General Fund-Federal	\$35,663	\$37,084
General Fund-State and Other Sources	\$17,952	\$17,603

#### 251. QUINAULT INDIAN NATION

### Clients and non-clients with dependents with Apple Health Care coverage, by type of coverage

Associated Apple Health Care clients and estimated medical and mental health expenditures PREPARED BY: DSHS Research and Data Analysis Division, September 2019

# Employed Apple Health Care (AHC) clients and their AHC-covered dependents

	January 2019	April 2019
Number of Employed Clients	44	50
Number Employed 0-91 Days with Firm	1	1
Number Employed 92-365 Days with Firm	4	5
Number Employed 366+ Days with Firm	39	44
Associated Apple Health Care Clients	98	132
Family Medical/Pregnant Women	8	9
Children's Medical and SCHIP	54	78
New Adult	36	44
Persons with Disabilities	0	1
Other Coverage	0	0
Monthly Medical and MH Expenditures - All Funds	\$29,782	\$39,177
General Fund-Federal	\$22,697	\$29,129
General Fund-State and Other Sources	\$7,085	\$10,048

# Non-client individuals with dependents with Apple Health Care coverage

	January 2019	April 2019
Number of Employed Non-Clients	53	52
Number Employed 0-91 Days with Firm	1	0
Number Employed 92-365 Days with Firm	1	1
Number Employed 366+ Days with Firm	51	51
Associated Apple Health Care Clients	98	89
Family Medical/Pregnant Women	0	0
Children's Medical and SCHIP	97	87
New Adult	1	2
Persons with Disabilities	0	0
Other Coverage	0	0
Monthly Medical and MH Expenditures - All Funds	\$18,028	\$16,649
General Fund-Federal	\$9,752	\$9,279
General Fund-State and Other Sources	\$8,276	\$7,369

# **TOTAL**

	January 2019	April 2019
Number of Employed Clients/Non-Clients	97	102
Number Employed 0-91 Days with Firm	2	1
Number Employed 92-365 Days with Firm	5	6
Number Employed 366+ Days with Firm	90	95
Associated Apple Health Care Clients	196	221
Family Medical/Pregnant Women	8	9
Children's Medical and SCHIP	151	165
New Adult	37	46
Persons with Disabilities	0	1
Other Coverage	0	0
Monthly Medical and MH Expenditures - All Funds	\$47,810	\$55,825
General Fund-Federal	\$32,449	\$38,408
General Fund-State and Other Sources	\$15,361	\$17,417

#### 252. CONGDON PACKING COMPANY LLC

### Clients and non-clients with dependents with Apple Health Care coverage, by type of coverage

Associated Apple Health Care clients and estimated medical and mental health expenditures PREPARED BY: DSHS Research and Data Analysis Division, September 2019

### Employed Apple Health Care (AHC) clients and their AHC-covered dependents

	January 2019	April 2019
Number of Employed Clients	26	30
Number Employed 0-91 Days with Firm	1	1
Number Employed 92-365 Days with Firm	10	10
Number Employed 366+ Days with Firm	15	19
Associated Apple Health Care Clients	39	64
Family Medical/Pregnant Women	1	2
Children's Medical and SCHIP	19	33
New Adult	18	28
Persons with Disabilities	1	1
Other Coverage	0	0
Monthly Medical and MH Expenditures - All Funds	\$12,910	\$20,445
General Fund-Federal	\$10,301	\$16,237
General Fund-State and Other Sources	\$2,609	\$4,208

# Non-client individuals with dependents with Apple Health Care coverage

	January 2019	April 2019
Number of Employed Non-Clients	70	72
Number Employed 0-91 Days with Firm	1	1
Number Employed 92-365 Days with Firm	13	11
Number Employed 366+ Days with Firm	56	60
Associated Apple Health Care Clients	136	146
Family Medical/Pregnant Women	1	2
Children's Medical and SCHIP	134	143
New Adult	1	1
Persons with Disabilities	0	0
Other Coverage	0	0
Monthly Medical and MH Expenditures - All Funds	\$24,755	\$26,857
General Fund-Federal	\$12,113	\$13,164
General Fund-State and Other Sources	\$12,642	\$13,693

# **TOTAL**

	January 2019	April 2019
Number of Employed Clients/Non-Clients	96	102
Number Employed 0-91 Days with Firm	2	2
Number Employed 92-365 Days with Firm	23	21
Number Employed 366+ Days with Firm	71	79
Associated Apple Health Care Clients	175	210
Family Medical/Pregnant Women	2	4
Children's Medical and SCHIP	153	176
New Adult	19	29
Persons with Disabilities	1	1
Other Coverage	0	0
Monthly Medical and MH Expenditures - All Funds	\$37,665	\$47,302
General Fund-Federal	\$22,414	\$29,401
General Fund-State and Other Sources	\$15,251	\$17,901

#### 252. EMERITUS CORP

### Clients and non-clients with dependents with Apple Health Care coverage, by type of coverage

Associated Apple Health Care clients and estimated medical and mental health expenditures PREPARED BY: DSHS Research and Data Analysis Division, September 2019

# Employed Apple Health Care (AHC) clients and their AHC-covered dependents

	January 2019	April 2019
Number of Employed Clients	57	55
Number Employed 0-91 Days with Firm	0	1
Number Employed 92-365 Days with Firm	3	2
Number Employed 366+ Days with Firm	54	52
Associated Apple Health Care Clients	116	111
Family Medical/Pregnant Women	15	13
Children's Medical and SCHIP	52	52
New Adult	45	42
Persons with Disabilities	4	4
Other Coverage	0	0
Monthly Medical and MH Expenditures - All Funds	\$38,993	\$36,740
General Fund-Federal	\$29,280	\$27,477
General Fund-State and Other Sources	\$9,713	\$9,263

# Non-client individuals with dependents with Apple Health Care coverage

	January 2019	April 2019
Number of Employed Non-Clients	44	42
Number Employed 0-91 Days with Firm	0	0
Number Employed 92-365 Days with Firm	3	2
Number Employed 366+ Days with Firm	41	40
Associated Apple Health Care Clients	66	65
Family Medical/Pregnant Women	2	2
Children's Medical and SCHIP	62	61
New Adult	2	2
Persons with Disabilities	0	0
Other Coverage	0	0
Monthly Medical and MH Expenditures - All Funds	\$13,053	\$12,889
General Fund-Federal	\$7,273	\$7,139
General Fund-State and Other Sources	\$5,780	\$5,750

# **TOTAL**

	January 2019	April 2019
Number of Employed Clients/Non-Clients	101	97
Number Employed 0-91 Days with Firm	0	1
Number Employed 92-365 Days with Firm	6	4
Number Employed 366+ Days with Firm	95	92
Associated Apple Health Care Clients	182	176
Family Medical/Pregnant Women	17	15
Children's Medical and SCHIP	114	113
New Adult	47	44
Persons with Disabilities	4	4
Other Coverage	0	0
Monthly Medical and MH Expenditures - All Funds	\$52,046	\$49,628
General Fund-Federal	\$36,553	\$34,615
General Fund-State and Other Sources	\$15,493	\$15,013

#### 252. PIONEER HUMAN SERVICES

### Clients and non-clients with dependents with Apple Health Care coverage, by type of coverage

Associated Apple Health Care clients and estimated medical and mental health expenditures PREPARED BY: DSHS Research and Data Analysis Division, September 2019

# Employed Apple Health Care (AHC) clients and their AHC-covered dependents

	January 2019	April 2019
Number of Employed Clients	60	58
Number Employed 0-91 Days with Firm	7	7
Number Employed 92-365 Days with Firm	15	21
Number Employed 366+ Days with Firm	38	30
Associated Apple Health Care Clients	146	121
Family Medical/Pregnant Women	19	16
Children's Medical and SCHIP	77	59
New Adult	50	46
Persons with Disabilities	0	0
Other Coverage	0	0
Monthly Medical and MH Expenditures - All Funds	\$45,310	\$38,845
General Fund-Federal	\$33,497	\$29,397
General Fund-State and Other Sources	\$11,814	\$9,449

# Non-client individuals with dependents with Apple Health Care coverage

	January 2019	April 2019
Number of Employed Non-Clients	37	43
Number Employed 0-91 Days with Firm	1	0
Number Employed 92-365 Days with Firm	5	5
Number Employed 366+ Days with Firm	31	38
Associated Apple Health Care Clients	58	70
Family Medical/Pregnant Women	2	4
Children's Medical and SCHIP	56	66
New Adult	0	0
Persons with Disabilities	0	0
Other Coverage	0	0
Monthly Medical and MH Expenditures - All Funds	\$11,116	\$13,865
General Fund-Federal	\$5,688	\$7,037
General Fund-State and Other Sources	\$5,428	\$6,828

# **TOTAL**

	January 2019	April 2019
Number of Employed Clients/Non-Clients	97	101
Number Employed 0-91 Days with Firm	8	7
Number Employed 92-365 Days with Firm	20	26
Number Employed 366+ Days with Firm	69	68
Associated Apple Health Care Clients	204	191
Family Medical/Pregnant Women	21	20
Children's Medical and SCHIP	133	125
New Adult	50	46
Persons with Disabilities	0	0
Other Coverage	0	0
Monthly Medical and MH Expenditures - All Funds	\$56,426	\$52,710
General Fund-Federal	\$39,185	\$36,433
General Fund-State and Other Sources	\$17,241	\$16,277

#### 252. VANCOUVER CLINIC

### Clients and non-clients with dependents with Apple Health Care coverage, by type of coverage

Associated Apple Health Care clients and estimated medical and mental health expenditures PREPARED BY: DSHS Research and Data Analysis Division, September 2019

# Employed Apple Health Care (AHC) clients and their AHC-covered dependents

	January 2019	April 2019
Number of Employed Clients	27	27
Number Employed 0-91 Days with Firm	2	1
Number Employed 92-365 Days with Firm	5	7
Number Employed 366+ Days with Firm	20	19
Associated Apple Health Care Clients	82	83
Family Medical/Pregnant Women	7	8
Children's Medical and SCHIP	46	48
New Adult	29	27
Persons with Disabilities	0	0
Other Coverage	0	0
Monthly Medical and MH Expenditures - All Funds	\$24,692	\$24,608
General Fund-Federal	\$18,660	\$18,185
General Fund-State and Other Sources	\$6,032	\$6,424

# Non-client individuals with dependents with Apple Health Care coverage

	January 2019	April 2019
Number of Employed Non-Clients	73	71
Number Employed 0-91 Days with Firm	1	1
Number Employed 92-365 Days with Firm	5	6
Number Employed 366+ Days with Firm	67	64
Associated Apple Health Care Clients	122	120
Family Medical/Pregnant Women	0	0
Children's Medical and SCHIP	122	120
New Adult	0	0
Persons with Disabilities	0	0
Other Coverage	0	0
Monthly Medical and MH Expenditures - All Funds	\$22,011	\$21,719
General Fund-Federal	\$11,757	\$11,402
General Fund-State and Other Sources	\$10,254	\$10,317

# **TOTAL**

	January 2019	April 2019
Number of Employed Clients/Non-Clients	100	98
Number Employed 0-91 Days with Firm	3	2
Number Employed 92-365 Days with Firm	10	13
Number Employed 366+ Days with Firm	87	83
Associated Apple Health Care Clients	204	203
Family Medical/Pregnant Women	7	8
Children's Medical and SCHIP	168	168
New Adult	29	27
Persons with Disabilities	0	0
Other Coverage	0	0
Monthly Medical and MH Expenditures - All Funds	\$46,702	\$46,328
General Fund-Federal	\$30,416	\$29,587
General Fund-State and Other Sources	\$16,286	\$16,741

#### 256. ASTRIA SUNNYSIDE HOSPITAL

### Clients and non-clients with dependents with Apple Health Care coverage, by type of coverage

Associated Apple Health Care clients and estimated medical and mental health expenditures PREPARED BY: DSHS Research and Data Analysis Division, September 2019

### Employed Apple Health Care (AHC) clients and their AHC-covered dependents

	January 2019	April 2019
Number of Employed Clients	51	49
Number Employed 0-91 Days with Firm	1	1
Number Employed 92-365 Days with Firm	11	9
Number Employed 366+ Days with Firm	39	39
Associated Apple Health Care Clients	165	155
Family Medical/Pregnant Women	15	13
Children's Medical and SCHIP	116	106
New Adult	34	36
Persons with Disabilities	0	0
Other Coverage	0	0
Monthly Medical and MH Expenditures - All Funds	\$43,410	\$41,574
General Fund-Federal	\$29,077	\$28,593
General Fund-State and Other Sources	\$14,333	\$12,981

# Non-client individuals with dependents with Apple Health Care coverage

	January 2019	April 2019
Number of Employed Non-Clients	47	50
Number Employed 0-91 Days with Firm	0	0
Number Employed 92-365 Days with Firm	3	4
Number Employed 366+ Days with Firm	44	46
Associated Apple Health Care Clients	100	108
Family Medical/Pregnant Women	0	0
Children's Medical and SCHIP	97	105
New Adult	2	2
Persons with Disabilities	0	0
Other Coverage	1	1
Monthly Medical and MH Expenditures - All Funds	\$18,918	\$20,374
General Fund-Federal	\$10,109	\$10,863
General Fund-State and Other Sources	\$8,809	\$9,511

# **TOTAL**

	January 2019	April 2019
Number of Employed Clients/Non-Clients	98	99
Number Employed 0-91 Days with Firm	1	1
Number Employed 92-365 Days with Firm	14	13
Number Employed 366+ Days with Firm	83	85
Associated Apple Health Care Clients	265	263
Family Medical/Pregnant Women	15	13
Children's Medical and SCHIP	213	211
New Adult	36	38
Persons with Disabilities	0	0
Other Coverage	1	1
Monthly Medical and MH Expenditures - All Funds	\$62,327	\$61,948
General Fund-Federal	\$39,186	\$39,455
General Fund-State and Other Sources	\$23,142	\$22,492

#### 256. THE HOLLAND INC

### Clients and non-clients with dependents with Apple Health Care coverage, by type of coverage

Associated Apple Health Care clients and estimated medical and mental health expenditures PREPARED BY: DSHS Research and Data Analysis Division, September 2019

# Employed Apple Health Care (AHC) clients and their AHC-covered dependents

	January 2019	April 2019
Number of Employed Clients	85	82
Number Employed 0-91 Days with Firm	3	5
Number Employed 92-365 Days with Firm	18	22
Number Employed 366+ Days with Firm	64	55
Associated Apple Health Care Clients	120	113
Family Medical/Pregnant Women	12	11
Children's Medical and SCHIP	39	38
New Adult	62	58
Persons with Disabilities	7	6
Other Coverage	0	0
Monthly Medical and MH Expenditures - All Funds	\$46,987	\$43,657
General Fund-Federal	\$36,937	\$34,404
General Fund-State and Other Sources	\$10,050	\$9,252

# Non-client individuals with dependents with Apple Health Care coverage

	January 2019	April 2019
Number of Employed Non-Clients	15	15
Number Employed 0-91 Days with Firm	2	1
Number Employed 92-365 Days with Firm	1	1
Number Employed 366+ Days with Firm	12	13
Associated Apple Health Care Clients	25	22
Family Medical/Pregnant Women	1	1
Children's Medical and SCHIP	23	20
New Adult	1	1
Persons with Disabilities	0	0
Other Coverage	0	0
Monthly Medical and MH Expenditures - All Funds	\$5,118	\$4,559
General Fund-Federal	\$2,776	\$2,522
General Fund-State and Other Sources	\$2,342	\$2,037

# **TOTAL**

	January 2019	April 2019
Number of Employed Clients/Non-Clients	100	97
Number Employed 0-91 Days with Firm	5	6
Number Employed 92-365 Days with Firm	19	23
Number Employed 366+ Days with Firm	76	68
Associated Apple Health Care Clients	145	135
Family Medical/Pregnant Women	13	12
Children's Medical and SCHIP	62	58
New Adult	63	59
Persons with Disabilities	7	6
Other Coverage	0	0
Monthly Medical and MH Expenditures - All Funds	\$52,105	\$48,215
General Fund-Federal	\$39,713	\$36,927
General Fund-State and Other Sources	\$12,392	\$11,289

#### **258. KEY BANK**

### Clients and non-clients with dependents with Apple Health Care coverage, by type of coverage

Associated Apple Health Care clients and estimated medical and mental health expenditures PREPARED BY: DSHS Research and Data Analysis Division, September 2019

# Employed Apple Health Care (AHC) clients and their AHC-covered dependents

	January 2019	April 2019
Number of Employed Clients	44	41
Number Employed 0-91 Days with Firm	0	2
Number Employed 92-365 Days with Firm	12	6
Number Employed 366+ Days with Firm	32	33
Associated Apple Health Care Clients	112	110
Family Medical/Pregnant Women	8	9
Children's Medical and SCHIP	65	65
New Adult	38	35
Persons with Disabilities	1	1
Other Coverage	0	0
Monthly Medical and MH Expenditures - All Funds	\$33,587	\$32,686
General Fund-Federal	\$25,033	\$23,932
General Fund-State and Other Sources	\$8,554	\$8,754

# Non-client individuals with dependents with Apple Health Care coverage

	January 2019	April 2019
Number of Employed Non-Clients	58	52
Number Employed 0-91 Days with Firm	0	0
Number Employed 92-365 Days with Firm	6	3
Number Employed 366+ Days with Firm	52	49
Associated Apple Health Care Clients	91	88
Family Medical/Pregnant Women	0	0
Children's Medical and SCHIP	91	88
New Adult	0	0
Persons with Disabilities	0	0
Other Coverage	0	0
Monthly Medical and MH Expenditures - All Funds	\$16,455	\$15,887
General Fund-Federal	\$8,640	\$8,408
General Fund-State and Other Sources	\$7,815	\$7,479

# **TOTAL**

	January 2019	April 2019
Number of Employed Clients/Non-Clients	102	93
Number Employed 0-91 Days with Firm	0	2
Number Employed 92-365 Days with Firm	18	9
Number Employed 366+ Days with Firm	84	82
Associated Apple Health Care Clients	203	198
Family Medical/Pregnant Women	8	9
Children's Medical and SCHIP	156	153
New Adult	38	35
Persons with Disabilities	1	1
Other Coverage	0	0
Monthly Medical and MH Expenditures - All Funds	\$50,042	\$48,573
General Fund-Federal	\$33,673	\$32,340
General Fund-State and Other Sources	\$16,369	\$16,233

#### **258. SUNRISE SERVICES**

### Clients and non-clients with dependents with Apple Health Care coverage, by type of coverage

Associated Apple Health Care clients and estimated medical and mental health expenditures PREPARED BY: DSHS Research and Data Analysis Division, September 2019

# Employed Apple Health Care (AHC) clients and their AHC-covered dependents

	January 2019	April 2019
Number of Employed Clients	56	53
Number Employed 0-91 Days with Firm	2	4
Number Employed 92-365 Days with Firm	8	5
Number Employed 366+ Days with Firm	46	44
Associated Apple Health Care Clients	117	116
Family Medical/Pregnant Women	11	13
Children's Medical and SCHIP	54	57
New Adult	48	42
Persons with Disabilities	3	3
Other Coverage	1	1
Monthly Medical and MH Expenditures - All Funds	\$39,579	\$38,325
General Fund-Federal	\$30,126	\$28,199
General Fund-State and Other Sources	\$9,452	\$10,127

# Non-client individuals with dependents with Apple Health Care coverage

	January 2019	April 2019
Number of Employed Non-Clients	43	43
Number Employed 0-91 Days with Firm	0	2
Number Employed 92-365 Days with Firm	1	1
Number Employed 366+ Days with Firm	42	40
Associated Apple Health Care Clients	60	57
Family Medical/Pregnant Women	0	0
Children's Medical and SCHIP	60	57
New Adult	0	0
Persons with Disabilities	0	0
Other Coverage	0	0
Monthly Medical and MH Expenditures - All Funds	\$10,838	\$10,307
General Fund-Federal	\$5,836	\$5,519
General Fund-State and Other Sources	\$5,002	\$4,789

# **TOTAL**

	January 2019	April 2019
Number of Employed Clients/Non-Clients	99	96
Number Employed 0-91 Days with Firm	2	6
Number Employed 92-365 Days with Firm	9	6
Number Employed 366+ Days with Firm	88	84
Associated Apple Health Care Clients	177	173
Family Medical/Pregnant Women	11	13
Children's Medical and SCHIP	114	114
New Adult	48	42
Persons with Disabilities	3	3
Other Coverage	1	1
Monthly Medical and MH Expenditures - All Funds	\$50,417	\$48,633
General Fund-Federal	\$35,962	\$33,717
General Fund-State and Other Sources	\$14,454	\$14,915

#### **260. BARNES & NOBLE**

### Clients and non-clients with dependents with Apple Health Care coverage, by type of coverage

Associated Apple Health Care clients and estimated medical and mental health expenditures PREPARED BY: DSHS Research and Data Analysis Division, September 2019

# Employed Apple Health Care (AHC) clients and their AHC-covered dependents

	January 2019	April 2019
Number of Employed Clients	85	75
Number Employed 0-91 Days with Firm	8	1
Number Employed 92-365 Days with Firm	12	16
Number Employed 366+ Days with Firm	65	58
Associated Apple Health Care Clients	113	98
Family Medical/Pregnant Women	14	13
Children's Medical and SCHIP	29	24
New Adult	67	58
Persons with Disabilities	3	3
Other Coverage	0	0
Monthly Medical and MH Expenditures - All Funds	\$43,989	\$38,554
General Fund-Federal	\$36,522	\$31,853
General Fund-State and Other Sources	\$7,467	\$6,701

# Non-client individuals with dependents with Apple Health Care coverage

	January 2019	April 2019
Number of Employed Non-Clients	15	18
Number Employed 0-91 Days with Firm	1	0
Number Employed 92-365 Days with Firm	0	2
Number Employed 366+ Days with Firm	14	16
Associated Apple Health Care Clients	27	31
Family Medical/Pregnant Women	0	0
Children's Medical and SCHIP	27	31
New Adult	0	0
Persons with Disabilities	0	0
Other Coverage	0	0
Monthly Medical and MH Expenditures - All Funds	\$4,898	\$5,593
General Fund-Federal	\$2,579	\$3,031
General Fund-State and Other Sources	\$2,319	\$2,562

# **TOTAL**

	January 2019	April 2019
Number of Employed Clients/Non-Clients	100	93
Number Employed 0-91 Days with Firm	9	1
Number Employed 92-365 Days with Firm	12	18
Number Employed 366+ Days with Firm	79	74
Associated Apple Health Care Clients	140	129
Family Medical/Pregnant Women	14	13
Children's Medical and SCHIP	56	55
New Adult	67	58
Persons with Disabilities	3	3
Other Coverage	0	0
Monthly Medical and MH Expenditures - All Funds	\$48,887	\$44,147
General Fund-Federal	\$39,101	\$34,884
General Fund-State and Other Sources	\$9,786	\$9,263

#### 261. GAMESTOP

### Clients and non-clients with dependents with Apple Health Care coverage, by type of coverage

Associated Apple Health Care clients and estimated medical and mental health expenditures PREPARED BY: DSHS Research and Data Analysis Division, September 2019

# Employed Apple Health Care (AHC) clients and their AHC-covered dependents

	January 2019	April 2019
Number of Employed Clients	80	83
Number Employed 0-91 Days with Firm	17	1
Number Employed 92-365 Days with Firm	13	32
Number Employed 366+ Days with Firm	50	50
Associated Apple Health Care Clients	109	103
Family Medical/Pregnant Women	12	8
Children's Medical and SCHIP	29	23
New Adult	66	69
Persons with Disabilities	2	3
Other Coverage	0	0
Monthly Medical and MH Expenditures - All Funds	\$42,345	\$41,673
General Fund-Federal	\$35,483	\$35,798
General Fund-State and Other Sources	\$6,862	\$5,875

# Non-client individuals with dependents with Apple Health Care coverage

	January 2019	April 2019
Number of Employed Non-Clients	14	14
Number Employed 0-91 Days with Firm	0	0
Number Employed 92-365 Days with Firm	2	2
Number Employed 366+ Days with Firm	12	12
Associated Apple Health Care Clients	18	16
Family Medical/Pregnant Women	1	1
Children's Medical and SCHIP	17	15
New Adult	0	0
Persons with Disabilities	0	0
Other Coverage	0	0
Monthly Medical and MH Expenditures - All Funds	\$3,558	\$3,191
General Fund-Federal	\$1,805	\$1,622
General Fund-State and Other Sources	\$1,753	\$1,570

# **TOTAL**

	January 2019	April 2019
Number of Employed Clients/Non-Clients	94	97
Number Employed 0-91 Days with Firm	17	1
Number Employed 92-365 Days with Firm	15	34
Number Employed 366+ Days with Firm	62	62
Associated Apple Health Care Clients	127	119
Family Medical/Pregnant Women	13	9
Children's Medical and SCHIP	46	38
New Adult	66	69
Persons with Disabilities	2	3
Other Coverage	0	0
Monthly Medical and MH Expenditures - All Funds	\$45,902	\$44,864
General Fund-Federal	\$37,288	\$37,419
General Fund-State and Other Sources	\$8,614	\$7,445

#### 262. CLOVER PARK SCHOOL DISTRICT

### Clients and non-clients with dependents with Apple Health Care coverage, by type of coverage

Associated Apple Health Care clients and estimated medical and mental health expenditures PREPARED BY: DSHS Research and Data Analysis Division, September 2019

### Employed Apple Health Care (AHC) clients and their AHC-covered dependents

	January 2019	April 2019
Number of Employed Clients	41	46
Number Employed 0-91 Days with Firm	1	6
Number Employed 92-365 Days with Firm	15	11
Number Employed 366+ Days with Firm	25	29
Associated Apple Health Care Clients	87	96
Family Medical/Pregnant Women	6	7
Children's Medical and SCHIP	47	53
New Adult	33	35
Persons with Disabilities	1	1
Other Coverage	0	0
Monthly Medical and MH Expenditures - All Funds	\$26,522	\$28,979
General Fund-Federal	\$20,417	\$22,078
General Fund-State and Other Sources	\$6,106	\$6,900

# Non-client individuals with dependents with Apple Health Care coverage

	January 2019	April 2019
Number of Employed Non-Clients	52	50
Number Employed 0-91 Days with Firm	0	0
Number Employed 92-365 Days with Firm	6	3
Number Employed 366+ Days with Firm	46	47
Associated Apple Health Care Clients	74	73
Family Medical/Pregnant Women	0	0
Children's Medical and SCHIP	73	71
New Adult	1	1
Persons with Disabilities	0	0
Other Coverage	0	1
Monthly Medical and MH Expenditures - All Funds	\$13,661	\$13,639
General Fund-Federal	\$7,491	\$7,435
General Fund-State and Other Sources	\$6,171	\$6,204

# **TOTAL**

	January 2019	April 2019
Number of Employed Clients/Non-Clients	93	96
Number Employed 0-91 Days with Firm	1	6
Number Employed 92-365 Days with Firm	21	14
Number Employed 366+ Days with Firm	71	76
Associated Apple Health Care Clients	161	169
Family Medical/Pregnant Women	6	7
Children's Medical and SCHIP	120	124
New Adult	34	36
Persons with Disabilities	1	1
Other Coverage	0	1
Monthly Medical and MH Expenditures - All Funds	\$40,184	\$42,618
General Fund-Federal	\$27,907	\$29,513
General Fund-State and Other Sources	\$12,277	\$13,104

### 263. MOSES LAKE SCHOOL DISTRICT

### Clients and non-clients with dependents with Apple Health Care coverage, by type of coverage

Associated Apple Health Care clients and estimated medical and mental health expenditures PREPARED BY: DSHS Research and Data Analysis Division, September 2019

### Employed Apple Health Care (AHC) clients and their AHC-covered dependents

	January 2019	April 2019
Number of Employed Clients	56	51
Number Employed 0-91 Days with Firm	1	2
Number Employed 92-365 Days with Firm	9	7
Number Employed 366+ Days with Firm	46	42
Associated Apple Health Care Clients	124	122
Family Medical/Pregnant Women	13	10
Children's Medical and SCHIP	60	62
New Adult	51	50
Persons with Disabilities	0	0
Other Coverage	0	0
Monthly Medical and MH Expenditures - All Funds	\$39,926	\$38,479
General Fund-Federal	\$31,021	\$30,081
General Fund-State and Other Sources	\$8,905	\$8,398

# Non-client individuals with dependents with Apple Health Care coverage

	January 2019	April 2019
Number of Employed Non-Clients	43	36
Number Employed 0-91 Days with Firm	0	0
Number Employed 92-365 Days with Firm	1	1
Number Employed 366+ Days with Firm	42	35
Associated Apple Health Care Clients	75	57
Family Medical/Pregnant Women	2	1
Children's Medical and SCHIP	68	52
New Adult	4	3
Persons with Disabilities	0	0
Other Coverage	1	1
Monthly Medical and MH Expenditures - All Funds	\$15,330	\$11,522
General Fund-Federal	\$8,822	\$6,623
General Fund-State and Other Sources	\$6,508	\$4,899

# **TOTAL**

	January 2019	April 2019
Number of Employed Clients/Non-Clients	99	87
Number Employed 0-91 Days with Firm	1	2
Number Employed 92-365 Days with Firm	10	8
Number Employed 366+ Days with Firm	88	77
Associated Apple Health Care Clients	199	179
Family Medical/Pregnant Women	15	11
Children's Medical and SCHIP	128	114
New Adult	55	53
Persons with Disabilities	0	0
Other Coverage	1	1
Monthly Medical and MH Expenditures - All Funds	\$55,256	\$50,001
General Fund-Federal	\$39,843	\$36,704
General Fund-State and Other Sources	\$15,413	\$13,297

#### **263. WAREHOUSE DEMO**

# Clients and non-clients with dependents with Apple Health Care coverage, by type of coverage

Associated Apple Health Care clients and estimated medical and mental health expenditures PREPARED BY: DSHS Research and Data Analysis Division, September 2019

# Employed Apple Health Care (AHC) clients and their AHC-covered dependents

	January 2019	April 2019
Number of Employed Clients	88	72
Number Employed 0-91 Days with Firm	0	0
Number Employed 92-365 Days with Firm	5	1
Number Employed 366+ Days with Firm	83	71
Associated Apple Health Care Clients	94	77
Family Medical/Pregnant Women	6	2
Children's Medical and SCHIP	12	11
New Adult	54	43
Persons with Disabilities	20	20
Other Coverage	2	1
Monthly Medical and MH Expenditures - All Funds	\$45,354	\$37,432
General Fund-Federal	\$34,244	\$27,969
General Fund-State and Other Sources	\$11,110	\$9,463

# Non-client individuals with dependents with Apple Health Care coverage

	January 2019	April 2019
Number of Employed Non-Clients	14	12
Number Employed 0-91 Days with Firm	0	0
Number Employed 92-365 Days with Firm	0	0
Number Employed 366+ Days with Firm	14	12
Associated Apple Health Care Clients	11	12
Family Medical/Pregnant Women	0	0
Children's Medical and SCHIP	9	10
New Adult	0	0
Persons with Disabilities	1	1
Other Coverage	1	1
Monthly Medical and MH Expenditures - All Funds	\$2,870	\$3,053
General Fund-Federal	\$1,416	\$1,508
General Fund-State and Other Sources	\$1,454	\$1,545

# **TOTAL**

	January 2019	April 2019
Number of Employed Clients/Non-Clients	102	84
Number Employed 0-91 Days with Firm	0	0
Number Employed 92-365 Days with Firm	5	1
Number Employed 366+ Days with Firm	97	83
Associated Apple Health Care Clients	105	89
Family Medical/Pregnant Women	6	2
Children's Medical and SCHIP	21	21
New Adult	54	43
Persons with Disabilities	21	21
Other Coverage	3	2
Monthly Medical and MH Expenditures - All Funds	\$48,224	\$40,485
General Fund-Federal	\$35,661	\$29,477
General Fund-State and Other Sources	\$12,563	\$11,008

#### 263. WESTERN WASHINGTON UNIVERSITY

# Clients and non-clients with dependents with Apple Health Care coverage, by type of coverage

Associated Apple Health Care clients and estimated medical and mental health expenditures PREPARED BY: DSHS Research and Data Analysis Division, September 2019

### Employed Apple Health Care (AHC) clients and their AHC-covered dependents

	January 2019	April 2019
Number of Employed Clients	73	77
Number Employed 0-91 Days with Firm	3	4
Number Employed 92-365 Days with Firm	15	16
Number Employed 366+ Days with Firm	55	57
Associated Apple Health Care Clients	83	83
Family Medical/Pregnant Women	7	6
Children's Medical and SCHIP	10	8
New Adult	62	65
Persons with Disabilities	4	4
Other Coverage	0	0
Monthly Medical and MH Expenditures - All Funds	\$36,145	\$36,680
General Fund-Federal	\$31,516	\$32,434
General Fund-State and Other Sources	\$4,629	\$4,246

# Non-client individuals with dependents with Apple Health Care coverage

	January 2019	April 2019
Number of Employed Non-Clients	18	18
Number Employed 0-91 Days with Firm	0	0
Number Employed 92-365 Days with Firm	1	0
Number Employed 366+ Days with Firm	17	18
Associated Apple Health Care Clients	29	31
Family Medical/Pregnant Women	1	0
Children's Medical and SCHIP	26	29
New Adult	1	1
Persons with Disabilities	1	1
Other Coverage	0	0
Monthly Medical and MH Expenditures - All Funds	\$6,526	\$6,622
General Fund-Federal	\$3,558	\$3,606
General Fund-State and Other Sources	\$2,968	\$3,016

# **TOTAL**

	January 2019	April 2019
Number of Employed Clients/Non-Clients	91	95
Number Employed 0-91 Days with Firm	3	4
Number Employed 92-365 Days with Firm	16	16
Number Employed 366+ Days with Firm	72	75
Associated Apple Health Care Clients	112	114
Family Medical/Pregnant Women	8	6
Children's Medical and SCHIP	36	37
New Adult	63	66
Persons with Disabilities	5	5
Other Coverage	0	0
Monthly Medical and MH Expenditures - All Funds	\$42,671	\$43,301
General Fund-Federal	\$35,074	\$36,039
General Fund-State and Other Sources	\$7,597	\$7,262

#### **266. CEC ENTERTAINMENT**

### Clients and non-clients with dependents with Apple Health Care coverage, by type of coverage

Associated Apple Health Care clients and estimated medical and mental health expenditures PREPARED BY: DSHS Research and Data Analysis Division, September 2019

# Employed Apple Health Care (AHC) clients and their AHC-covered dependents

	January 2019	April 2019
Number of Employed Clients	77	87
Number Employed 0-91 Days with Firm	5	3
Number Employed 92-365 Days with Firm	14	23
Number Employed 366+ Days with Firm	58	61
Associated Apple Health Care Clients	52	58
Family Medical/Pregnant Women	5	4
Children's Medical and SCHIP	15	12
New Adult	28	36
Persons with Disabilities	4	6
Other Coverage	0	0
Monthly Medical and MH Expenditures - All Funds	\$21,213	\$25,597
General Fund-Federal	\$16,677	\$20,604
General Fund-State and Other Sources	\$4,535	\$4,993

# Non-client individuals with dependents with Apple Health Care coverage

	January 2019	April 2019
Number of Employed Non-Clients	10	11
Number Employed 0-91 Days with Firm	0	0
Number Employed 92-365 Days with Firm	0	0
Number Employed 366+ Days with Firm	10	11
Associated Apple Health Care Clients	18	18
Family Medical/Pregnant Women	0	0
Children's Medical and SCHIP	17	18
New Adult	1	0
Persons with Disabilities	0	0
Other Coverage	0	0
Monthly Medical and MH Expenditures - All Funds	\$3,518	\$3,212
General Fund-Federal	\$2,106	\$1,841
General Fund-State and Other Sources	\$1,412	\$1,371

# **TOTAL**

	January 2019	April 2019
Number of Employed Clients/Non-Clients	87	98
Number Employed 0-91 Days with Firm	5	3
Number Employed 92-365 Days with Firm	14	23
Number Employed 366+ Days with Firm	68	72
Associated Apple Health Care Clients	70	76
Family Medical/Pregnant Women	5	4
Children's Medical and SCHIP	32	30
New Adult	29	36
Persons with Disabilities	4	6
Other Coverage	0	0
Monthly Medical and MH Expenditures - All Funds	\$24,731	\$28,809
General Fund-Federal	\$18,784	\$22,445
General Fund-State and Other Sources	\$5,947	\$6,364

#### 266. STAR PROTECTION AGENCY

### Clients and non-clients with dependents with Apple Health Care coverage, by type of coverage

Associated Apple Health Care clients and estimated medical and mental health expenditures PREPARED BY: DSHS Research and Data Analysis Division, September 2019

### Employed Apple Health Care (AHC) clients and their AHC-covered dependents

	January 2019	April 2019
Number of Employed Clients	67	69
Number Employed 0-91 Days with Firm	2	6
Number Employed 92-365 Days with Firm	28	20
Number Employed 366+ Days with Firm	37	43
Associated Apple Health Care Clients	236	243
Family Medical/Pregnant Women	46	43
Children's Medical and SCHIP	127	133
New Adult	63	66
Persons with Disabilities	0	1
Other Coverage	0	0
Monthly Medical and MH Expenditures - All Funds	\$72,551	\$74,531
General Fund-Federal	\$49,879	\$51,519
General Fund-State and Other Sources	\$22,672	\$23,011

# Non-client individuals with dependents with Apple Health Care coverage

	January 2019	April 2019
Number of Employed Non-Clients	24	25
Number Employed 0-91 Days with Firm	0	2
Number Employed 92-365 Days with Firm	4	2
Number Employed 366+ Days with Firm	20	21
Associated Apple Health Care Clients	36	34
Family Medical/Pregnant Women	1	1
Children's Medical and SCHIP	33	31
New Adult	2	2
Persons with Disabilities	0	0
Other Coverage	0	0
Monthly Medical and MH Expenditures - All Funds	\$7,335	\$6,969
General Fund-Federal	\$4,284	\$4,101
General Fund-State and Other Sources	\$3,051	\$2,868

# **TOTAL**

	January 2019	April 2019
Number of Employed Clients/Non-Clients	91	94
Number Employed 0-91 Days with Firm	2	8
Number Employed 92-365 Days with Firm	32	22
Number Employed 366+ Days with Firm	57	64
Associated Apple Health Care Clients	272	277
Family Medical/Pregnant Women	47	44
Children's Medical and SCHIP	160	164
New Adult	65	68
Persons with Disabilities	0	1
Other Coverage	0	0
Monthly Medical and MH Expenditures - All Funds	\$79,886	\$81,499
General Fund-Federal	\$54,163	\$55,620
General Fund-State and Other Sources	\$25,724	\$25,880

#### **268. ANTHONYS HOME PORT**

### Clients and non-clients with dependents with Apple Health Care coverage, by type of coverage

Associated Apple Health Care clients and estimated medical and mental health expenditures PREPARED BY: DSHS Research and Data Analysis Division, September 2019

# Employed Apple Health Care (AHC) clients and their AHC-covered dependents

	January 2019	April 2019
Number of Employed Clients	71	69
Number Employed 0-91 Days with Firm	4	2
Number Employed 92-365 Days with Firm	19	17
Number Employed 366+ Days with Firm	48	50
Associated Apple Health Care Clients	112	102
Family Medical/Pregnant Women	7	6
Children's Medical and SCHIP	50	45
New Adult	54	50
Persons with Disabilities	1	1
Other Coverage	0	0
Monthly Medical and MH Expenditures - All Funds	\$37,586	\$34,409
General Fund-Federal	\$30,580	\$28,124
General Fund-State and Other Sources	\$7,006	\$6,285

# Non-client individuals with dependents with Apple Health Care coverage

	January 2019	April 2019
Number of Employed Non-Clients	22	22
Number Employed 0-91 Days with Firm	0	0
Number Employed 92-365 Days with Firm	0	0
Number Employed 366+ Days with Firm	22	22
Associated Apple Health Care Clients	38	37
Family Medical/Pregnant Women	0	0
Children's Medical and SCHIP	38	37
New Adult	0	0
Persons with Disabilities	0	0
Other Coverage	0	0
Monthly Medical and MH Expenditures - All Funds	\$6,912	\$6,738
General Fund-Federal	\$3,586	\$3,474
General Fund-State and Other Sources	\$3,326	\$3,265

# **TOTAL**

	January 2019	April 2019
Number of Employed Clients/Non-Clients	93	91
Number Employed 0-91 Days with Firm	4	2
Number Employed 92-365 Days with Firm	19	17
Number Employed 366+ Days with Firm	70	72
Associated Apple Health Care Clients	150	139
Family Medical/Pregnant Women	7	6
Children's Medical and SCHIP	88	82
New Adult	54	50
Persons with Disabilities	1	1
Other Coverage	0	0
Monthly Medical and MH Expenditures - All Funds	\$44,498	\$41,148
General Fund-Federal	\$34,166	\$31,598
General Fund-State and Other Sources	\$10,332	\$9,550

#### **268. AZTECA MEXICAN RESTAURANT**

### Clients and non-clients with dependents with Apple Health Care coverage, by type of coverage

Associated Apple Health Care clients and estimated medical and mental health expenditures PREPARED BY: DSHS Research and Data Analysis Division, September 2019

### Employed Apple Health Care (AHC) clients and their AHC-covered dependents


	January 2019	April 2019
Number of Employed Clients	34	32
Number Employed 0-91 Days with Firm	0	1
Number Employed 92-365 Days with Firm	4	4
Number Employed 366+ Days with Firm	30	27
Associated Apple Health Care Clients	76	65
Family Medical/Pregnant Women	3	3
Children's Medical and SCHIP	46	38
New Adult	26	23
Persons with Disabilities	1	1
Other Coverage	0	0
Monthly Medical and MH Expenditures - All Funds	\$22,418	\$19,597
General Fund-Federal	\$16,846	\$14,786
General Fund-State and Other Sources	\$5,571	\$4,812

# Non-client individuals with dependents with Apple Health Care coverage

	January 2019	April 2019
Number of Employed Non-Clients	58	60
Number Employed 0-91 Days with Firm	1	0
Number Employed 92-365 Days with Firm	2	3
Number Employed 366+ Days with Firm	55	57
Associated Apple Health Care Clients	88	91
Family Medical/Pregnant Women	3	2
Children's Medical and SCHIP	85	89
New Adult	0	0
Persons with Disabilities	0	0
Other Coverage	0	0
Monthly Medical and MH Expenditures - All Funds	\$16,714	\$17,017
General Fund-Federal	\$8,608	\$8,521
General Fund-State and Other Sources	\$8,106	\$8,496

# **TOTAL**

	January 2019	April 2019
Number of Employed Clients/Non-Clients	92	92
Number Employed 0-91 Days with Firm	1	1
Number Employed 92-365 Days with Firm	6	7
Number Employed 366+ Days with Firm	85	84
Associated Apple Health Care Clients	164	156
Family Medical/Pregnant Women	6	5
Children's Medical and SCHIP	131	127
New Adult	26	23
Persons with Disabilities	1	1
Other Coverage	0	0
Monthly Medical and MH Expenditures - All Funds	\$39,132	\$36,614
General Fund-Federal	\$25,455	\$23,307
General Fund-State and Other Sources	\$13,677	\$13,308



#### 268. BIG 5 SPORTING GOODS

### Clients and non-clients with dependents with Apple Health Care coverage, by type of coverage

Associated Apple Health Care clients and estimated medical and mental health expenditures PREPARED BY: DSHS Research and Data Analysis Division, September 2019

### Employed Apple Health Care (AHC) clients and their AHC-covered dependents

	January 2019	April 2019
Number of Employed Clients	78	73
Number Employed 0-91 Days with Firm	2	1
Number Employed 92-365 Days with Firm	13	9
Number Employed 366+ Days with Firm	63	63
Associated Apple Health Care Clients	120	112
Family Medical/Pregnant Women	17	15
Children's Medical and SCHIP	42	37
New Adult	60	60
Persons with Disabilities	1	0
Other Coverage	0	0
Monthly Medical and MH Expenditures - All Funds	\$43,552	\$40,842
General Fund-Federal	\$34,864	\$33,509
General Fund-State and Other Sources	\$8,688	\$7,333

# Non-client individuals with dependents with Apple Health Care coverage

	January 2019	April 2019
Number of Employed Non-Clients	14	19
Number Employed 0-91 Days with Firm	0	0
Number Employed 92-365 Days with Firm	0	2
Number Employed 366+ Days with Firm	14	17
Associated Apple Health Care Clients	23	36
Family Medical/Pregnant Women	0	0
Children's Medical and SCHIP	23	35
New Adult	0	1
Persons with Disabilities	0	0
Other Coverage	0	0
Monthly Medical and MH Expenditures - All Funds	\$4,203	\$6,843
General Fund-Federal	\$2,127	\$3,690
General Fund-State and Other Sources	\$2,075	\$3,152

# **TOTAL**

	January 2019	April 2019
Number of Employed Clients/Non-Clients	92	92
Number Employed 0-91 Days with Firm	2	1
Number Employed 92-365 Days with Firm	13	11
Number Employed 366+ Days with Firm	77	80
Associated Apple Health Care Clients	143	148
Family Medical/Pregnant Women	17	15
Children's Medical and SCHIP	65	72
New Adult	60	61
Persons with Disabilities	1	0
Other Coverage	0	0
Monthly Medical and MH Expenditures - All Funds	\$47,755	\$47,684
General Fund-Federal	\$36,991	\$37,199
General Fund-State and Other Sources	\$10,763	\$10,485

#### **268. HABITAT FOR HUMANITY**

### Clients and non-clients with dependents with Apple Health Care coverage, by type of coverage

Associated Apple Health Care clients and estimated medical and mental health expenditures PREPARED BY: DSHS Research and Data Analysis Division, September 2019

### Employed Apple Health Care (AHC) clients and their AHC-covered dependents

	January 2019	April 2019
Number of Employed Clients	73	70
Number Employed 0-91 Days with Firm	21	14
Number Employed 92-365 Days with Firm	21	28
Number Employed 366+ Days with Firm	31	28
Associated Apple Health Care Clients	119	123
Family Medical/Pregnant Women	21	26
Children's Medical and SCHIP	48	56
New Adult	43	34
Persons with Disabilities	7	7
Other Coverage	0	0
Monthly Medical and MH Expenditures - All Funds	\$43,954	\$43,623
General Fund-Federal	\$31,301	\$29,183
General Fund-State and Other Sources	\$12,653	\$14,439

# Non-client individuals with dependents with Apple Health Care coverage

	January 2019	April 2019
Number of Employed Non-Clients	20	21
Number Employed 0-91 Days with Firm	0	1
Number Employed 92-365 Days with Firm	2	1
Number Employed 366+ Days with Firm	18	19
Associated Apple Health Care Clients	22	24
Family Medical/Pregnant Women	0	0
Children's Medical and SCHIP	21	24
New Adult	1	0
Persons with Disabilities	0	0
Other Coverage	0	0
Monthly Medical and MH Expenditures - All Funds	\$4,260	\$4,358
General Fund-Federal	\$2,451	\$2,283
General Fund-State and Other Sources	\$1,809	\$2,075

# **TOTAL**

	January 2019	April 2019
Number of Employed Clients/Non-Clients	93	91
Number Employed 0-91 Days with Firm	21	15
Number Employed 92-365 Days with Firm	23	29
Number Employed 366+ Days with Firm	49	47
Associated Apple Health Care Clients	141	147
Family Medical/Pregnant Women	21	26
Children's Medical and SCHIP	69	80
New Adult	44	34
Persons with Disabilities	7	7
Other Coverage	0	0
Monthly Medical and MH Expenditures - All Funds	\$48,214	\$47,980
General Fund-Federal	\$33,752	\$31,467
General Fund-State and Other Sources	\$14,462	\$16,514

#### 272. CENTRAL VALLEY SCHOOL DISTRICT

# Clients and non-clients with dependents with Apple Health Care coverage, by type of coverage

Associated Apple Health Care clients and estimated medical and mental health expenditures PREPARED BY: DSHS Research and Data Analysis Division, September 2019

### Employed Apple Health Care (AHC) clients and their AHC-covered dependents

	January 2019	April 2019
Number of Employed Clients	47	56
Number Employed 0-91 Days with Firm	2	1
Number Employed 92-365 Days with Firm	5	13
Number Employed 366+ Days with Firm	40	42
Associated Apple Health Care Clients	108	133
Family Medical/Pregnant Women	8	11
Children's Medical and SCHIP	60	75
New Adult	39	45
Persons with Disabilities	1	2
Other Coverage	0	0
Monthly Medical and MH Expenditures - All Funds	\$32,704	\$40,410
General Fund-Federal	\$24,808	\$29,962
General Fund-State and Other Sources	\$7,896	\$10,448

# Non-client individuals with dependents with Apple Health Care coverage

	January 2019	April 2019
Number of Employed Non-Clients	40	40
Number Employed 0-91 Days with Firm	0	0
Number Employed 92-365 Days with Firm	1	1
Number Employed 366+ Days with Firm	39	39
Associated Apple Health Care Clients	65	62
Family Medical/Pregnant Women	0	0
Children's Medical and SCHIP	60	58
New Adult	5	4
Persons with Disabilities	0	0
Other Coverage	0	0
Monthly Medical and MH Expenditures - All Funds	\$13,106	\$12,288
General Fund-Federal	\$8,028	\$7,402
General Fund-State and Other Sources	\$5,078	\$4,886

# **TOTAL**

	January 2019	April 2019
Number of Employed Clients/Non-Clients	87	96
Number Employed 0-91 Days with Firm	2	1
Number Employed 92-365 Days with Firm	6	14
Number Employed 366+ Days with Firm	79	81
Associated Apple Health Care Clients	173	195
Family Medical/Pregnant Women	8	11
Children's Medical and SCHIP	120	133
New Adult	44	49
Persons with Disabilities	1	2
Other Coverage	0	0
Monthly Medical and MH Expenditures - All Funds	\$45,810	\$52,698
General Fund-Federal	\$32,837	\$37,365
General Fund-State and Other Sources	\$12,974	\$15,334

#### 272. VICTORIA'S SECRET

### Clients and non-clients with dependents with Apple Health Care coverage, by type of coverage

Associated Apple Health Care clients and estimated medical and mental health expenditures PREPARED BY: DSHS Research and Data Analysis Division, September 2019

# Employed Apple Health Care (AHC) clients and their AHC-covered dependents

	January 2019	April 2019
Number of Employed Clients	78	72
Number Employed 0-91 Days with Firm	14	0
Number Employed 92-365 Days with Firm	12	22
Number Employed 366+ Days with Firm	52	50
Associated Apple Health Care Clients	121	112
Family Medical/Pregnant Women	18	15
Children's Medical and SCHIP	47	44
New Adult	56	53
Persons with Disabilities	0	0
Other Coverage	0	0
Monthly Medical and MH Expenditures - All Funds	\$42,073	\$38,807
General Fund-Federal	\$33,179	\$30,895
General Fund-State and Other Sources	\$8,894	\$7,911

# Non-client individuals with dependents with Apple Health Care coverage

	January 2019	April 2019
Number of Employed Non-Clients	15	18
Number Employed 0-91 Days with Firm	1	0
Number Employed 92-365 Days with Firm	1	3
Number Employed 366+ Days with Firm	13	15
Associated Apple Health Care Clients	23	27
Family Medical/Pregnant Women	0	1
Children's Medical and SCHIP	23	26
New Adult	0	0
Persons with Disabilities	0	0
Other Coverage	0	0
Monthly Medical and MH Expenditures - All Funds	\$4,203	\$5,197
General Fund-Federal	\$2,127	\$2,650
General Fund-State and Other Sources	\$2,075	\$2,546

# **TOTAL**

	January 2019	April 2019
Number of Employed Clients/Non-Clients	93	90
Number Employed 0-91 Days with Firm	15	0
Number Employed 92-365 Days with Firm	13	25
Number Employed 366+ Days with Firm	65	65
Associated Apple Health Care Clients	144	139
Family Medical/Pregnant Women	18	16
Children's Medical and SCHIP	70	70
New Adult	56	53
Persons with Disabilities	0	0
Other Coverage	0	0
Monthly Medical and MH Expenditures - All Funds	\$46,275	\$44,003
General Fund-Federal	\$35,306	\$33,546
General Fund-State and Other Sources	\$10,969	\$10,458

#### 274. AUBURN SCHOOL DISTRICT

### Clients and non-clients with dependents with Apple Health Care coverage, by type of coverage

Associated Apple Health Care clients and estimated medical and mental health expenditures PREPARED BY: DSHS Research and Data Analysis Division, September 2019

### Employed Apple Health Care (AHC) clients and their AHC-covered dependents

	January 2019	April 2019
Number of Employed Clients	52	54
Number Employed 0-91 Days with Firm	1	2
Number Employed 92-365 Days with Firm	2	6
Number Employed 366+ Days with Firm	49	46
Associated Apple Health Care Clients	120	121
Family Medical/Pregnant Women	6	9
Children's Medical and SCHIP	70	69
New Adult	43	42
Persons with Disabilities	1	1
Other Coverage	0	0
Monthly Medical and MH Expenditures - All Funds	\$35,252	\$35,978
General Fund-Federal	\$26,950	\$27,096
General Fund-State and Other Sources	\$8,302	\$8,882

# Non-client individuals with dependents with Apple Health Care coverage

	January 2019	April 2019
Number of Employed Non-Clients	37	39
Number Employed 0-91 Days with Firm	0	2
Number Employed 92-365 Days with Firm	4	2
Number Employed 366+ Days with Firm	33	35
Associated Apple Health Care Clients	62	63
Family Medical/Pregnant Women	0	0
Children's Medical and SCHIP	61	63
New Adult	1	0
Persons with Disabilities	0	0
Other Coverage	0	0
Monthly Medical and MH Expenditures - All Funds	\$11,557	\$11,462
General Fund-Federal	\$6,178	\$5,940
General Fund-State and Other Sources	\$5,379	\$5,523

# **TOTAL**

	January 2019	April 2019
Number of Employed Clients/Non-Clients	89	93
Number Employed 0-91 Days with Firm	1	4
Number Employed 92-365 Days with Firm	6	8
Number Employed 366+ Days with Firm	82	81
Associated Apple Health Care Clients	182	184
Family Medical/Pregnant Women	6	9
Children's Medical and SCHIP	131	132
New Adult	44	42
Persons with Disabilities	1	1
Other Coverage	0	0
Monthly Medical and MH Expenditures - All Funds	\$46,809	\$47,441
General Fund-Federal	\$33,127	\$33,036
General Fund-State and Other Sources	\$13,682	\$14,405

#### 274. EDMONDS COMMUNITY COLLEGE

### Clients and non-clients with dependents with Apple Health Care coverage, by type of coverage

Associated Apple Health Care clients and estimated medical and mental health expenditures PREPARED BY: DSHS Research and Data Analysis Division, September 2019

# Employed Apple Health Care (AHC) clients and their AHC-covered dependents

	January 2019	April 2019
Number of Employed Clients	71	76
Number Employed 0-91 Days with Firm	1	5
Number Employed 92-365 Days with Firm	19	15
Number Employed 366+ Days with Firm	51	56
Associated Apple Health Care Clients	115	132
Family Medical/Pregnant Women	13	18
Children's Medical and SCHIP	46	58
New Adult	52	52
Persons with Disabilities	4	4
Other Coverage	0	0
Monthly Medical and MH Expenditures - All Funds	\$40,760	\$45,227
General Fund-Federal	\$31,655	\$33,888
General Fund-State and Other Sources	\$9,105	\$11,338

# Non-client individuals with dependents with Apple Health Care coverage

	January 2019	April 2019
Number of Employed Non-Clients	17	18
Number Employed 0-91 Days with Firm	0	0
Number Employed 92-365 Days with Firm	0	0
Number Employed 366+ Days with Firm	17	18
Associated Apple Health Care Clients	20	21
Family Medical/Pregnant Women	0	0
Children's Medical and SCHIP	20	21
New Adult	0	0
Persons with Disabilities	0	0
Other Coverage	0	0
Monthly Medical and MH Expenditures - All Funds	\$3,653	\$3,836
General Fund-Federal	\$1,853	\$1,944
General Fund-State and Other Sources	\$1,801	\$1,892

# **TOTAL**

	January 2019	April 2019
Number of Employed Clients/Non-Clients	88	94
Number Employed 0-91 Days with Firm	1	5
Number Employed 92-365 Days with Firm	19	15
Number Employed 366+ Days with Firm	68	74
Associated Apple Health Care Clients	135	153
Family Medical/Pregnant Women	13	18
Children's Medical and SCHIP	66	79
New Adult	52	52
Persons with Disabilities	4	4
Other Coverage	0	0
Monthly Medical and MH Expenditures - All Funds	\$44,413	\$49,063
General Fund-Federal	\$33,508	\$35,833
General Fund-State and Other Sources	\$10,905	\$13,230

#### **274. MANOR CARE**

### Clients and non-clients with dependents with Apple Health Care coverage, by type of coverage

Associated Apple Health Care clients and estimated medical and mental health expenditures PREPARED BY: DSHS Research and Data Analysis Division, September 2019

# Employed Apple Health Care (AHC) clients and their AHC-covered dependents

	January 2019	April 2019
Number of Employed Clients	65	61
Number Employed 0-91 Days with Firm	4	2
Number Employed 92-365 Days with Firm	17	19
Number Employed 366+ Days with Firm	44	40
Associated Apple Health Care Clients	169	152
Family Medical/Pregnant Women	34	27
Children's Medical and SCHIP	92	84
New Adult	40	39
Persons with Disabilities	3	2
Other Coverage	0	0
Monthly Medical and MH Expenditures - All Funds	\$52,045	\$46,065
General Fund-Federal	\$34,696	\$31,489
General Fund-State and Other Sources	\$17,349	\$14,576

# Non-client individuals with dependents with Apple Health Care coverage

	January 2019	April 2019
Number of Employed Non-Clients	29	27
Number Employed 0-91 Days with Firm	0	1
Number Employed 92-365 Days with Firm	7	3
Number Employed 366+ Days with Firm	22	23
Associated Apple Health Care Clients	52	48
Family Medical/Pregnant Women	0	0
Children's Medical and SCHIP	51	47
New Adult	1	1
Persons with Disabilities	0	0
Other Coverage	0	0
Monthly Medical and MH Expenditures - All Funds	\$9,726	\$9,012
General Fund-Federal	\$5,262	\$4,853
General Fund-State and Other Sources	\$4,464	\$4,159

# **TOTAL**

	January 2019	April 2019
Number of Employed Clients/Non-Clients	94	88
Number Employed 0-91 Days with Firm	4	3
Number Employed 92-365 Days with Firm	24	22
Number Employed 366+ Days with Firm	66	63
Associated Apple Health Care Clients	221	200
Family Medical/Pregnant Women	34	27
Children's Medical and SCHIP	143	131
New Adult	41	40
Persons with Disabilities	3	2
Other Coverage	0	0
Monthly Medical and MH Expenditures - All Funds	\$61,771	\$55,077
General Fund-Federal	\$39,958	\$36,342
General Fund-State and Other Sources	\$21,813	\$18,735

#### 274. RICHLAND SCHOOL DISTRICT

### Clients and non-clients with dependents with Apple Health Care coverage, by type of coverage

Associated Apple Health Care clients and estimated medical and mental health expenditures PREPARED BY: DSHS Research and Data Analysis Division, September 2019

### Employed Apple Health Care (AHC) clients and their AHC-covered dependents

	January 2019	April 2019
Number of Employed Clients	61	58
Number Employed 0-91 Days with Firm	1	0
Number Employed 92-365 Days with Firm	5	3
Number Employed 366+ Days with Firm	55	55
Associated Apple Health Care Clients	129	127
Family Medical/Pregnant Women	10	7
Children's Medical and SCHIP	73	71
New Adult	45	47
Persons with Disabilities	1	2
Other Coverage	0	0
Monthly Medical and MH Expenditures - All Funds	\$39,122	\$39,184
General Fund-Federal	\$29,318	\$29,783
General Fund-State and Other Sources	\$9,804	\$9,401

# Non-client individuals with dependents with Apple Health Care coverage

	January 2019	April 2019
Number of Employed Non-Clients	31	32
Number Employed 0-91 Days with Firm	0	0
Number Employed 92-365 Days with Firm	3	2
Number Employed 366+ Days with Firm	28	30
Associated Apple Health Care Clients	47	47
Family Medical/Pregnant Women	1	0
Children's Medical and SCHIP	43	44
New Adult	3	3
Persons with Disabilities	0	0
Other Coverage	0	0
Monthly Medical and MH Expenditures - All Funds	\$9,609	\$9,347
General Fund-Federal	\$5,663	\$5,507
General Fund-State and Other Sources	\$3,945	\$3,841

# **TOTAL**

	January 2019	April 2019
Number of Employed Clients/Non-Clients	92	90
Number Employed 0-91 Days with Firm	1	0
Number Employed 92-365 Days with Firm	8	5
Number Employed 366+ Days with Firm	83	85
Associated Apple Health Care Clients	176	174
Family Medical/Pregnant Women	11	7
Children's Medical and SCHIP	116	115
New Adult	48	50
Persons with Disabilities	1	2
Other Coverage	0	0
Monthly Medical and MH Expenditures - All Funds	\$48,731	\$48,532
General Fund-Federal	\$34,982	\$35,290
General Fund-State and Other Sources	\$13,749	\$13,242

#### 278. LABORMAX STAFFING

### Clients and non-clients with dependents with Apple Health Care coverage, by type of coverage

Associated Apple Health Care clients and estimated medical and mental health expenditures PREPARED BY: DSHS Research and Data Analysis Division, September 2019

# Employed Apple Health Care (AHC) clients and their AHC-covered dependents

	January 2019	April 2019
Number of Employed Clients	80	83
Number Employed 0-91 Days with Firm	6	12
Number Employed 92-365 Days with Firm	39	35
Number Employed 366+ Days with Firm	35	36
Associated Apple Health Care Clients	115	118
Family Medical/Pregnant Women	6	10
Children's Medical and SCHIP	32	37
New Adult	72	68
Persons with Disabilities	5	3
Other Coverage	0	0
Monthly Medical and MH Expenditures - All Funds	\$45,726	\$44,876
General Fund-Federal	\$38,475	\$37,182
General Fund-State and Other Sources	\$7,251	\$7,694

# Non-client individuals with dependents with Apple Health Care coverage

	January 2019	April 2019
Number of Employed Non-Clients	10	8
Number Employed 0-91 Days with Firm	0	0
Number Employed 92-365 Days with Firm	5	4
Number Employed 366+ Days with Firm	5	4
Associated Apple Health Care Clients	17	16
Family Medical/Pregnant Women	0	0
Children's Medical and SCHIP	17	15
New Adult	0	1
Persons with Disabilities	0	0
Other Coverage	0	0
Monthly Medical and MH Expenditures - All Funds	\$3,072	\$3,157
General Fund-Federal	\$1,479	\$1,739
General Fund-State and Other Sources	\$1,593	\$1,419

# **TOTAL**

	January 2019	April 2019
Number of Employed Clients/Non-Clients	90	91
Number Employed 0-91 Days with Firm	6	12
Number Employed 92-365 Days with Firm	44	39
Number Employed 366+ Days with Firm	40	40
Associated Apple Health Care Clients	132	134
Family Medical/Pregnant Women	6	10
Children's Medical and SCHIP	49	52
New Adult	72	69
Persons with Disabilities	5	3
Other Coverage	0	0
Monthly Medical and MH Expenditures - All Funds	\$48,798	\$48,033
General Fund-Federal	\$39,954	\$38,921
General Fund-State and Other Sources	\$8,844	\$9,112

#### 278. STAPLES INC

### Clients and non-clients with dependents with Apple Health Care coverage, by type of coverage

Associated Apple Health Care clients and estimated medical and mental health expenditures PREPARED BY: DSHS Research and Data Analysis Division, September 2019

# Employed Apple Health Care (AHC) clients and their AHC-covered dependents

	January 2019	April 2019
Number of Employed Clients	61	61
Number Employed 0-91 Days with Firm	3	9
Number Employed 92-365 Days with Firm	11	13
Number Employed 366+ Days with Firm	47	39
Associated Apple Health Care Clients	106	107
Family Medical/Pregnant Women	8	7
Children's Medical and SCHIP	43	45
New Adult	55	55
Persons with Disabilities	0	0
Other Coverage	0	0
Monthly Medical and MH Expenditures - All Funds	\$36,350	\$36,263
General Fund-Federal	\$30,101	\$30,057
General Fund-State and Other Sources	\$6,250	\$6,206

# Non-client individuals with dependents with Apple Health Care coverage

	January 2019	April 2019
Number of Employed Non-Clients	30	29
Number Employed 0-91 Days with Firm	1	0
Number Employed 92-365 Days with Firm	2	1
Number Employed 366+ Days with Firm	27	28
Associated Apple Health Care Clients	41	42
Family Medical/Pregnant Women	2	2
Children's Medical and SCHIP	35	38
New Adult	4	2
Persons with Disabilities	0	0
Other Coverage	0	0
Monthly Medical and MH Expenditures - All Funds	\$9,040	\$8,695
General Fund-Federal	\$5,622	\$4,990
General Fund-State and Other Sources	\$3,418	\$3,705

# **TOTAL**

	January 2019	April 2019
Number of Employed Clients/Non-Clients	91	90
Number Employed 0-91 Days with Firm	4	9
Number Employed 92-365 Days with Firm	13	14
Number Employed 366+ Days with Firm	74	67
Associated Apple Health Care Clients	147	149
Family Medical/Pregnant Women	10	9
Children's Medical and SCHIP	78	83
New Adult	59	57
Persons with Disabilities	0	0
Other Coverage	0	0
Monthly Medical and MH Expenditures - All Funds	\$45,390	\$44,958
General Fund-Federal	\$35,723	\$35,047
General Fund-State and Other Sources	\$9,668	\$9,911

#### 280. HIGHLINE COMMUNITY COLLEGE

### Clients and non-clients with dependents with Apple Health Care coverage, by type of coverage

Associated Apple Health Care clients and estimated medical and mental health expenditures PREPARED BY: DSHS Research and Data Analysis Division, September 2019

# Employed Apple Health Care (AHC) clients and their AHC-covered dependents

	January 2019	April 2019
Number of Employed Clients	70	67
Number Employed 0-91 Days with Firm	2	6
Number Employed 92-365 Days with Firm	18	12
Number Employed 366+ Days with Firm	50	49
Associated Apple Health Care Clients	127	110
Family Medical/Pregnant Women	22	19
Children's Medical and SCHIP	54	42
New Adult	50	47
Persons with Disabilities	1	2
Other Coverage	0	0
Monthly Medical and MH Expenditures - All Funds	\$43,347	\$39,319
General Fund-Federal	\$32,515	\$29,851
General Fund-State and Other Sources	\$10,832	\$9,469

# Non-client individuals with dependents with Apple Health Care coverage

	January 2019	April 2019
Number of Employed Non-Clients	21	22
Number Employed 0-91 Days with Firm	0	0
Number Employed 92-365 Days with Firm	1	0
Number Employed 366+ Days with Firm	20	22
Associated Apple Health Care Clients	35	34
Family Medical/Pregnant Women	0	0
Children's Medical and SCHIP	35	34
New Adult	0	0
Persons with Disabilities	0	0
Other Coverage	0	0
Monthly Medical and MH Expenditures - All Funds	\$6,382	\$6,198
General Fund-Federal	\$3,269	\$3,177
General Fund-State and Other Sources	\$3,113	\$3,021

# **TOTAL**

	January 2019	April 2019
Number of Employed Clients/Non-Clients	91	89
Number Employed 0-91 Days with Firm	2	6
Number Employed 92-365 Days with Firm	19	12
Number Employed 366+ Days with Firm	70	71
Associated Apple Health Care Clients	162	144
Family Medical/Pregnant Women	22	19
Children's Medical and SCHIP	89	76
New Adult	50	47
Persons with Disabilities	1	2
Other Coverage	0	0
Monthly Medical and MH Expenditures - All Funds	\$49,728	\$45,518
General Fund-Federal	\$35,784	\$33,028
General Fund-State and Other Sources	\$13,944	\$12,490

#### 280. OTHELLO SCHOOL DISTRICT

### Clients and non-clients with dependents with Apple Health Care coverage, by type of coverage

Associated Apple Health Care clients and estimated medical and mental health expenditures PREPARED BY: DSHS Research and Data Analysis Division, September 2019

### Employed Apple Health Care (AHC) clients and their AHC-covered dependents

	January 2019	April 2019
Number of Employed Clients	47	46
Number Employed 0-91 Days with Firm	1	0
Number Employed 92-365 Days with Firm	5	8
Number Employed 366+ Days with Firm	41	38
Associated Apple Health Care Clients	96	97
Family Medical/Pregnant Women	7	9
Children's Medical and SCHIP	54	57
New Adult	34	31
Persons with Disabilities	1	0
Other Coverage	0	0
Monthly Medical and MH Expenditures - All Funds	\$29,312	\$28,527
General Fund-Federal	\$22,028	\$20,985
General Fund-State and Other Sources	\$7,284	\$7,542

# Non-client individuals with dependents with Apple Health Care coverage

	January 2019	April 2019
Number of Employed Non-Clients	42	45
Number Employed 0-91 Days with Firm	0	0
Number Employed 92-365 Days with Firm	3	2
Number Employed 366+ Days with Firm	39	43
Associated Apple Health Care Clients	80	83
Family Medical/Pregnant Women	1	0
Children's Medical and SCHIP	78	82
New Adult	1	1
Persons with Disabilities	0	0
Other Coverage	0	0
Monthly Medical and MH Expenditures - All Funds	\$15,012	\$15,244
General Fund-Federal	\$8,218	\$8,464
General Fund-State and Other Sources	\$6,794	\$6,780

# **TOTAL**

	January 2019	April 2019
Number of Employed Clients/Non-Clients	89	91
Number Employed 0-91 Days with Firm	1	0
Number Employed 92-365 Days with Firm	8	10
Number Employed 366+ Days with Firm	80	81
Associated Apple Health Care Clients	176	180
Family Medical/Pregnant Women	8	9
Children's Medical and SCHIP	132	139
New Adult	35	32
Persons with Disabilities	1	0
Other Coverage	0	0
Monthly Medical and MH Expenditures - All Funds	\$44,324	\$43,770
General Fund-Federal	\$30,246	\$29,449
General Fund-State and Other Sources	\$14,078	\$14,321

#### 280. US DEPT OF DEFENSE

### Clients and non-clients with dependents with Apple Health Care coverage, by type of coverage

Associated Apple Health Care clients and estimated medical and mental health expenditures PREPARED BY: DSHS Research and Data Analysis Division, September 2019

# Employed Apple Health Care (AHC) clients and their AHC-covered dependents

	January 2019	April 2019
Number of Employed Clients	28	24
Number Employed 0-91 Days with Firm	0	2
Number Employed 92-365 Days with Firm	4	2
Number Employed 366+ Days with Firm	24	20
Associated Apple Health Care Clients	75	64
Family Medical/Pregnant Women	12	10
Children's Medical and SCHIP	42	36
New Adult	20	17
Persons with Disabilities	1	1
Other Coverage	0	0
Monthly Medical and MH Expenditures - All Funds	\$23,008	\$19,637
General Fund-Federal	\$15,810	\$13,500
General Fund-State and Other Sources	\$7,198	\$6,137

# Non-client individuals with dependents with Apple Health Care coverage

	January 2019	April 2019
Number of Employed Non-Clients	66	62
Number Employed 0-91 Days with Firm	0	0
Number Employed 92-365 Days with Firm	2	2
Number Employed 366+ Days with Firm	64	60
Associated Apple Health Care Clients	171	167
Family Medical/Pregnant Women	3	4
Children's Medical and SCHIP	162	154
New Adult	3	6
Persons with Disabilities	1	1
Other Coverage	2	2
Monthly Medical and MH Expenditures - All Funds	\$33,725	\$34,116
General Fund-Federal	\$18,075	\$18,791
General Fund-State and Other Sources	\$15,650	\$15,325

# **TOTAL**

	January 2019	April 2019
Number of Employed Clients/Non-Clients	94	86
Number Employed 0-91 Days with Firm	0	2
Number Employed 92-365 Days with Firm	6	4
Number Employed 366+ Days with Firm	88	80
Associated Apple Health Care Clients	246	231
Family Medical/Pregnant Women	15	14
Children's Medical and SCHIP	204	190
New Adult	23	23
Persons with Disabilities	2	2
Other Coverage	2	2
Monthly Medical and MH Expenditures - All Funds	\$56,734	\$53,753
General Fund-Federal	\$33,886	\$32,291
General Fund-State and Other Sources	\$22,848	\$21,462

#### 283. APPLE KING

### Clients and non-clients with dependents with Apple Health Care coverage, by type of coverage

Associated Apple Health Care clients and estimated medical and mental health expenditures PREPARED BY: DSHS Research and Data Analysis Division, September 2019

# Employed Apple Health Care (AHC) clients and their AHC-covered dependents

	January 2019	April 2019
Number of Employed Clients	42	45
Number Employed 0-91 Days with Firm	4	5
Number Employed 92-365 Days with Firm	14	13
Number Employed 366+ Days with Firm	24	27
Associated Apple Health Care Clients	85	97
Family Medical/Pregnant Women	7	9
Children's Medical and SCHIP	40	52
New Adult	37	35
Persons with Disabilities	1	1
Other Coverage	0	0
Monthly Medical and MH Expenditures - All Funds	\$28,020	\$30,140
General Fund-Federal	\$21,919	\$22,432
General Fund-State and Other Sources	\$6,101	\$7,708

# Non-client individuals with dependents with Apple Health Care coverage

	January 2019	April 2019
Number of Employed Non-Clients	46	46
Number Employed 0-91 Days with Firm	0	5
Number Employed 92-365 Days with Firm	2	1
Number Employed 366+ Days with Firm	44	40
Associated Apple Health Care Clients	69	64
Family Medical/Pregnant Women	0	1
Children's Medical and SCHIP	69	62
New Adult	0	1
Persons with Disabilities	0	0
Other Coverage	0	0
Monthly Medical and MH Expenditures - All Funds	\$12,317	\$12,001
General Fund-Federal	\$6,188	\$6,251
General Fund-State and Other Sources	\$6,130	\$5,750

# **TOTAL**

	January 2019	April 2019
Number of Employed Clients/Non-Clients	88	91
Number Employed 0-91 Days with Firm	4	10
Number Employed 92-365 Days with Firm	16	14
Number Employed 366+ Days with Firm	68	67
Associated Apple Health Care Clients	154	161
Family Medical/Pregnant Women	7	10
Children's Medical and SCHIP	109	114
New Adult	37	36
Persons with Disabilities	1	1
Other Coverage	0	0
Monthly Medical and MH Expenditures - All Funds	\$40,338	\$42,141
General Fund-Federal	\$28,107	\$28,683
General Fund-State and Other Sources	\$12,231	\$13,458

#### 283. VALLEY FRUIT

## Clients and non-clients with dependents with Apple Health Care coverage, by type of coverage

Associated Apple Health Care clients and estimated medical and mental health expenditures PREPARED BY: DSHS Research and Data Analysis Division, September 2019

# Employed Apple Health Care (AHC) clients and their AHC-covered dependents

	January 2019	April 2019
Number of Employed Clients	27	31
Number Employed 0-91 Days with Firm	0	0
Number Employed 92-365 Days with Firm	2	1
Number Employed 366+ Days with Firm	25	30
Associated Apple Health Care Clients	60	64
Family Medical/Pregnant Women	7	7
Children's Medical and SCHIP	28	32
New Adult	25	25
Persons with Disabilities	0	0
Other Coverage	0	0
Monthly Medical and MH Expenditures - All Funds	\$19,598	\$20,330
General Fund-Federal	\$15,220	\$15,586
General Fund-State and Other Sources	\$4,378	\$4,744

# Non-client individuals with dependents with Apple Health Care coverage

	January 2019	April 2019
Number of Employed Non-Clients	63	58
Number Employed 0-91 Days with Firm	0	0
Number Employed 92-365 Days with Firm	4	1
Number Employed 366+ Days with Firm	59	57
Associated Apple Health Care Clients	109	92
Family Medical/Pregnant Women	0	0
Children's Medical and SCHIP	107	88
New Adult	2	4
Persons with Disabilities	0	0
Other Coverage	0	0
Monthly Medical and MH Expenditures - All Funds	\$20,120	\$17,756
General Fund-Federal	\$10,518	\$9,866
General Fund-State and Other Sources	\$9,602	\$7,890

# **TOTAL**

	January 2019	April 2019
Number of Employed Clients/Non-Clients	90	89
Number Employed 0-91 Days with Firm	0	0
Number Employed 92-365 Days with Firm	6	2
Number Employed 366+ Days with Firm	84	87
Associated Apple Health Care Clients	169	156
Family Medical/Pregnant Women	7	7
Children's Medical and SCHIP	135	120
New Adult	27	29
Persons with Disabilities	0	0
Other Coverage	0	0
Monthly Medical and MH Expenditures - All Funds	\$39,718	\$38,086
General Fund-Federal	\$25,738	\$25,452
General Fund-State and Other Sources	\$13,980	\$12,634

#### 285. MCGEE AIR SERVICES

## Clients and non-clients with dependents with Apple Health Care coverage, by type of coverage

Associated Apple Health Care clients and estimated medical and mental health expenditures PREPARED BY: DSHS Research and Data Analysis Division, September 2019

# Employed Apple Health Care (AHC) clients and their AHC-covered dependents

	January 2019	April 2019
Number of Employed Clients	62	54
Number Employed 0-91 Days with Firm	1	6
Number Employed 92-365 Days with Firm	23	16
Number Employed 366+ Days with Firm	38	32
Associated Apple Health Care Clients	194	167
Family Medical/Pregnant Women	19	16
Children's Medical and SCHIP	116	100
New Adult	59	51
Persons with Disabilities	0	0
Other Coverage	0	0
Monthly Medical and MH Expenditures - All Funds	\$56,701	\$48,796
General Fund-Federal	\$41,143	\$35,456
General Fund-State and Other Sources	\$15,558	\$13,340

# Non-client individuals with dependents with Apple Health Care coverage

	January 2019	April 2019
Number of Employed Non-Clients	30	32
Number Employed 0-91 Days with Firm	2	1
Number Employed 92-365 Days with Firm	5	3
Number Employed 366+ Days with Firm	23	28
Associated Apple Health Care Clients	68	77
Family Medical/Pregnant Women	5	5
Children's Medical and SCHIP	60	71
New Adult	3	1
Persons with Disabilities	0	0
Other Coverage	0	0
Monthly Medical and MH Expenditures - All Funds	\$14,594	\$15,705
General Fund-Federal	\$7,999	\$8,121
General Fund-State and Other Sources	\$6,594	\$7,583

# **TOTAL**

	January 2019	April 2019
Number of Employed Clients/Non-Clients	92	86
Number Employed 0-91 Days with Firm	3	7
Number Employed 92-365 Days with Firm	28	19
Number Employed 366+ Days with Firm	61	60
Associated Apple Health Care Clients	262	244
Family Medical/Pregnant Women	24	21
Children's Medical and SCHIP	176	171
New Adult	62	52
Persons with Disabilities	0	0
Other Coverage	0	0
Monthly Medical and MH Expenditures - All Funds	\$71,295	\$64,500
General Fund-Federal	\$49,143	\$43,577
General Fund-State and Other Sources	\$22,152	\$20,923

#### 286. COMPASS ONE LLC

## Clients and non-clients with dependents with Apple Health Care coverage, by type of coverage

Associated Apple Health Care clients and estimated medical and mental health expenditures PREPARED BY: DSHS Research and Data Analysis Division, September 2019

# Employed Apple Health Care (AHC) clients and their AHC-covered dependents

	January 2019	April 2019
Number of Employed Clients	61	55
Number Employed 0-91 Days with Firm	2	1
Number Employed 92-365 Days with Firm	2	6
Number Employed 366+ Days with Firm	57	48
Associated Apple Health Care Clients	87	82
Family Medical/Pregnant Women	6	6
Children's Medical and SCHIP	23	27
New Adult	15	8
Persons with Disabilities	41	40
Other Coverage	2	1
Monthly Medical and MH Expenditures - All Funds	\$45,370	\$41,700
General Fund-Federal	\$25,796	\$22,514
General Fund-State and Other Sources	\$19,574	\$19,186

# Non-client individuals with dependents with Apple Health Care coverage

	January 2019	April 2019
Number of Employed Non-Clients	30	31
Number Employed 0-91 Days with Firm	0	0
Number Employed 92-365 Days with Firm	0	1
Number Employed 366+ Days with Firm	30	30
Associated Apple Health Care Clients	45	52
Family Medical/Pregnant Women	1	1
Children's Medical and SCHIP	42	48
New Adult	1	2
Persons with Disabilities	0	0
Other Coverage	1	1
Monthly Medical and MH Expenditures - All Funds	\$8,866	\$10,426
General Fund-Federal	\$4,814	\$5,785
General Fund-State and Other Sources	\$4,052	\$4,642

# **TOTAL**

	January 2019	April 2019
Number of Employed Clients/Non-Clients	91	86
Number Employed 0-91 Days with Firm	2	1
Number Employed 92-365 Days with Firm	2	7
Number Employed 366+ Days with Firm	87	78
Associated Apple Health Care Clients	132	134
Family Medical/Pregnant Women	7	7
Children's Medical and SCHIP	65	75
New Adult	16	10
Persons with Disabilities	41	40
Other Coverage	3	2
Monthly Medical and MH Expenditures - All Funds	\$54,236	\$52,126
General Fund-Federal	\$30,610	\$28,299
General Fund-State and Other Sources	\$23,626	\$23,828

#### 286. EVERGREEN STATE COLLEGE

### Clients and non-clients with dependents with Apple Health Care coverage, by type of coverage

Associated Apple Health Care clients and estimated medical and mental health expenditures PREPARED BY: DSHS Research and Data Analysis Division, September 2019

### Employed Apple Health Care (AHC) clients and their AHC-covered dependents

	January 2019	April 2019
Number of Employed Clients	88	77
Number Employed 0-91 Days with Firm	3	1
Number Employed 92-365 Days with Firm	27	23
Number Employed 366+ Days with Firm	58	53
Associated Apple Health Care Clients	102	85
Family Medical/Pregnant Women	8	5
Children's Medical and SCHIP	15	9
New Adult	79	71
Persons with Disabilities	0	0
Other Coverage	0	0
Monthly Medical and MH Expenditures - All Funds	\$42,064	\$35,990
General Fund-Federal	\$38,161	\$33,390
General Fund-State and Other Sources	\$3,902	\$2,600

# Non-client individuals with dependents with Apple Health Care coverage

	January 2019	April 2019
Number of Employed Non-Clients	5	7
Number Employed 0-91 Days with Firm	0	0
Number Employed 92-365 Days with Firm	1	1
Number Employed 366+ Days with Firm	4	6
Associated Apple Health Care Clients	8	11
Family Medical/Pregnant Women	0	0
Children's Medical and SCHIP	8	11
New Adult	0	0
Persons with Disabilities	0	0
Other Coverage	0	0
Monthly Medical and MH Expenditures - All Funds	\$1,465	\$2,014
General Fund-Federal	\$733	\$1,007
General Fund-State and Other Sources	\$733	\$1,007

# **TOTAL**

	January 2019	April 2019
Number of Employed Clients/Non-Clients	93	84
Number Employed 0-91 Days with Firm	3	1
Number Employed 92-365 Days with Firm	28	24
Number Employed 366+ Days with Firm	62	59
Associated Apple Health Care Clients	110	96
Family Medical/Pregnant Women	8	5
Children's Medical and SCHIP	23	20
New Adult	79	71
Persons with Disabilities	0	0
Other Coverage	0	0
Monthly Medical and MH Expenditures - All Funds	\$43,529	\$38,004
General Fund-Federal	\$38,894	\$34,397
General Fund-State and Other Sources	\$4,635	\$3,607

#### 288. CENTRALIA COLLEGE

## Clients and non-clients with dependents with Apple Health Care coverage, by type of coverage

Associated Apple Health Care clients and estimated medical and mental health expenditures PREPARED BY: DSHS Research and Data Analysis Division, September 2019

# Employed Apple Health Care (AHC) clients and their AHC-covered dependents

	January 2019	April 2019
Number of Employed Clients	68	72
Number Employed 0-91 Days with Firm	10	10
Number Employed 92-365 Days with Firm	23	22
Number Employed 366+ Days with Firm	35	40
Associated Apple Health Care Clients	126	138
Family Medical/Pregnant Women	34	39
Children's Medical and SCHIP	55	62
New Adult	34	34
Persons with Disabilities	2	2
Other Coverage	1	1
Monthly Medical and MH Expenditures - All Funds	\$42,988	\$46,539
General Fund-Federal	\$28,796	\$30,571
General Fund-State and Other Sources	\$14,193	\$15,968

# Non-client individuals with dependents with Apple Health Care coverage

	January 2019	April 2019
Number of Employed Non-Clients	19	17
Number Employed 0-91 Days with Firm	0	1
Number Employed 92-365 Days with Firm	3	2
Number Employed 366+ Days with Firm	16	14
Associated Apple Health Care Clients	25	22
Family Medical/Pregnant Women	1	1
Children's Medical and SCHIP	24	21
New Adult	0	0
Persons with Disabilities	0	0
Other Coverage	0	0
Monthly Medical and MH Expenditures - All Funds	\$4,849	\$4,300
General Fund-Federal	\$2,425	\$2,150
General Fund-State and Other Sources	\$2,425	\$2,150

# **TOTAL**

	January 2019	April 2019
Number of Employed Clients/Non-Clients	87	89
Number Employed 0-91 Days with Firm	10	11
Number Employed 92-365 Days with Firm	26	24
Number Employed 366+ Days with Firm	51	54
Associated Apple Health Care Clients	151	160
Family Medical/Pregnant Women	35	40
Children's Medical and SCHIP	79	83
New Adult	34	34
Persons with Disabilities	2	2
Other Coverage	1	1
Monthly Medical and MH Expenditures - All Funds	\$47,837	\$50,839
General Fund-Federal	\$31,220	\$32,721
General Fund-State and Other Sources	\$16,617	\$18,118

#### 288. EDMONDS SCHOOL DISTRICT

### Clients and non-clients with dependents with Apple Health Care coverage, by type of coverage

Associated Apple Health Care clients and estimated medical and mental health expenditures PREPARED BY: DSHS Research and Data Analysis Division, September 2019

### Employed Apple Health Care (AHC) clients and their AHC-covered dependents

	January 2019	April 2019
Number of Employed Clients	57	58
Number Employed 0-91 Days with Firm	3	5
Number Employed 92-365 Days with Firm	12	13
Number Employed 366+ Days with Firm	42	40
Associated Apple Health Care Clients	122	118
Family Medical/Pregnant Women	17	16
Children's Medical and SCHIP	60	60
New Adult	42	41
Persons with Disabilities	3	1
Other Coverage	0	0
Monthly Medical and MH Expenditures - All Funds	\$39,975	\$37,657
General Fund-Federal	\$29,094	\$27,718
General Fund-State and Other Sources	\$10,881	\$9,938

# Non-client individuals with dependents with Apple Health Care coverage

	January 2019	April 2019
Number of Employed Non-Clients	30	31
Number Employed 0-91 Days with Firm	0	0
Number Employed 92-365 Days with Firm	0	1
Number Employed 366+ Days with Firm	30	30
Associated Apple Health Care Clients	44	47
Family Medical/Pregnant Women	0	0
Children's Medical and SCHIP	41	44
New Adult	3	2
Persons with Disabilities	0	1
Other Coverage	0	0
Monthly Medical and MH Expenditures - All Funds	\$8,732	\$9,365
General Fund-Federal	\$5,382	\$5,455
General Fund-State and Other Sources	\$3,351	\$3,910

# **TOTAL**

	January 2019	April 2019
Number of Employed Clients/Non-Clients	87	89
Number Employed 0-91 Days with Firm	3	5
Number Employed 92-365 Days with Firm	12	14
Number Employed 366+ Days with Firm	72	70
Associated Apple Health Care Clients	166	165
Family Medical/Pregnant Women	17	16
Children's Medical and SCHIP	101	104
New Adult	45	43
Persons with Disabilities	3	2
Other Coverage	0	0
Monthly Medical and MH Expenditures - All Funds	\$48,708	\$47,022
General Fund-Federal	\$34,476	\$33,174
General Fund-State and Other Sources	\$14,232	\$13,849

### 288. FRANKLIN PIERCE SCHOOL DISTRICT

# Clients and non-clients with dependents with Apple Health Care coverage, by type of coverage

Associated Apple Health Care clients and estimated medical and mental health expenditures PREPARED BY: DSHS Research and Data Analysis Division, September 2019

### Employed Apple Health Care (AHC) clients and their AHC-covered dependents

	January 2019	April 2019
Number of Employed Clients	53	54
Number Employed 0-91 Days with Firm	3	3
Number Employed 92-365 Days with Firm	15	18
Number Employed 366+ Days with Firm	35	33
Associated Apple Health Care Clients	121	120
Family Medical/Pregnant Women	15	14
Children's Medical and SCHIP	72	68
New Adult	31	34
Persons with Disabilities	3	4
Other Coverage	0	0
Monthly Medical and MH Expenditures - All Funds	\$36,658	\$37,352
General Fund-Federal	\$25,050	\$26,048
General Fund-State and Other Sources	\$11,607	\$11,304

# Non-client individuals with dependents with Apple Health Care coverage

	January 2019	April 2019
Number of Employed Non-Clients	35	34
Number Employed 0-91 Days with Firm	0	0
Number Employed 92-365 Days with Firm	5	4
Number Employed 366+ Days with Firm	30	30
Associated Apple Health Care Clients	57	59
Family Medical/Pregnant Women	2	1
Children's Medical and SCHIP	54	57
New Adult	1	1
Persons with Disabilities	0	0
Other Coverage	0	0
Monthly Medical and MH Expenditures - All Funds	\$11,155	\$11,279
General Fund-Federal	\$6,055	\$6,039
General Fund-State and Other Sources	\$5,100	\$5,240

# **TOTAL**

	January 2019	April 2019
Number of Employed Clients/Non-Clients	88	88
Number Employed 0-91 Days with Firm	3	3
Number Employed 92-365 Days with Firm	20	22
Number Employed 366+ Days with Firm	65	63
Associated Apple Health Care Clients	178	179
Family Medical/Pregnant Women	17	15
Children's Medical and SCHIP	126	125
New Adult	32	35
Persons with Disabilities	3	4
Other Coverage	0	0
Monthly Medical and MH Expenditures - All Funds	\$47,812	\$48,631
General Fund-Federal	\$31,105	\$32,087
General Fund-State and Other Sources	\$16,707	\$16,544

#### 288. HEALTHPOINT

## Clients and non-clients with dependents with Apple Health Care coverage, by type of coverage

Associated Apple Health Care clients and estimated medical and mental health expenditures PREPARED BY: DSHS Research and Data Analysis Division, September 2019

# Employed Apple Health Care (AHC) clients and their AHC-covered dependents

	January 2019	April 2019
Number of Employed Clients	29	31
Number Employed 0-91 Days with Firm	3	2
Number Employed 92-365 Days with Firm	7	11
Number Employed 366+ Days with Firm	19	18
Associated Apple Health Care Clients	69	70
Family Medical/Pregnant Women	12	15
Children's Medical and SCHIP	42	42
New Adult	15	13
Persons with Disabilities	0	0
Other Coverage	0	0
Monthly Medical and MH Expenditures - All Funds	\$19,853	\$20,330
General Fund-Federal	\$13,174	\$12,927
General Fund-State and Other Sources	\$6,679	\$7,403

# Non-client individuals with dependents with Apple Health Care coverage

	January 2019	April 2019
Number of Employed Non-Clients	59	57
Number Employed 0-91 Days with Firm	0	0
Number Employed 92-365 Days with Firm	1	1
Number Employed 366+ Days with Firm	58	56
Associated Apple Health Care Clients	119	113
Family Medical/Pregnant Women	0	0
Children's Medical and SCHIP	118	112
New Adult	1	1
Persons with Disabilities	0	0
Other Coverage	0	0
Monthly Medical and MH Expenditures - All Funds	\$21,752	\$20,663
General Fund-Federal	\$11,953	\$11,382
General Fund-State and Other Sources	\$9,799	\$9,281

# **TOTAL**

	January 2019	April 2019
Number of Employed Clients/Non-Clients	88	88
Number Employed 0-91 Days with Firm	3	2
Number Employed 92-365 Days with Firm	8	12
Number Employed 366+ Days with Firm	77	74
Associated Apple Health Care Clients	188	183
Family Medical/Pregnant Women	12	15
Children's Medical and SCHIP	160	154
New Adult	16	14
Persons with Disabilities	0	0
Other Coverage	0	0
Monthly Medical and MH Expenditures - All Funds	\$41,606	\$40,993
General Fund-Federal	\$25,128	\$24,309
General Fund-State and Other Sources	\$16,478	\$16,684

#### 288. LA FITNESS

## Clients and non-clients with dependents with Apple Health Care coverage, by type of coverage

Associated Apple Health Care clients and estimated medical and mental health expenditures PREPARED BY: DSHS Research and Data Analysis Division, September 2019

# Employed Apple Health Care (AHC) clients and their AHC-covered dependents

	January 2019	April 2019
Number of Employed Clients	68	72
Number Employed 0-91 Days with Firm	6	5
Number Employed 92-365 Days with Firm	16	17
Number Employed 366+ Days with Firm	46	50
Associated Apple Health Care Clients	96	103
Family Medical/Pregnant Women	11	12
Children's Medical and SCHIP	33	34
New Adult	49	52
Persons with Disabilities	3	5
Other Coverage	0	0
Monthly Medical and MH Expenditures - All Funds	\$34,769	\$38,536
General Fund-Federal	\$27,953	\$30,486
General Fund-State and Other Sources	\$6,817	\$8,049

# Non-client individuals with dependents with Apple Health Care coverage

	January 2019	April 2019
Number of Employed Non-Clients	18	18
Number Employed 0-91 Days with Firm	1	1
Number Employed 92-365 Days with Firm	1	2
Number Employed 366+ Days with Firm	16	15
Associated Apple Health Care Clients	28	23
Family Medical/Pregnant Women	0	0
Children's Medical and SCHIP	27	22
New Adult	1	1
Persons with Disabilities	0	0
Other Coverage	0	0
Monthly Medical and MH Expenditures - All Funds	\$5,203	\$4,347
General Fund-Federal	\$2,670	\$2,246
General Fund-State and Other Sources	\$2,533	\$2,101

# **TOTAL**

	January 2019	April 2019
Number of Employed Clients/Non-Clients	86	90
Number Employed 0-91 Days with Firm	7	6
Number Employed 92-365 Days with Firm	17	19
Number Employed 366+ Days with Firm	62	65
Associated Apple Health Care Clients	124	126
Family Medical/Pregnant Women	11	12
Children's Medical and SCHIP	60	56
New Adult	50	53
Persons with Disabilities	3	5
Other Coverage	0	0
Monthly Medical and MH Expenditures - All Funds	\$39,973	\$42,883
General Fund-Federal	\$30,622	\$32,733
General Fund-State and Other Sources	\$9,350	\$10,151

#### 293. FIRST AND GOAL

### Clients and non-clients with dependents with Apple Health Care coverage, by type of coverage

Associated Apple Health Care clients and estimated medical and mental health expenditures PREPARED BY: DSHS Research and Data Analysis Division, September 2019

# Employed Apple Health Care (AHC) clients and their AHC-covered dependents

	January 2019	April 2019
Number of Employed Clients	88	77
Number Employed 0-91 Days with Firm	5	2
Number Employed 92-365 Days with Firm	22	19
Number Employed 366+ Days with Firm	61	56
Associated Apple Health Care Clients	123	106
Family Medical/Pregnant Women	15	13
Children's Medical and SCHIP	43	37
New Adult	56	47
Persons with Disabilities	6	5
Other Coverage	3	4
Monthly Medical and MH Expenditures - All Funds	\$45,759	\$39,756
General Fund-Federal	\$34,810	\$29,786
General Fund-State and Other Sources	\$10,949	\$9,970

# Non-client individuals with dependents with Apple Health Care coverage

	January 2019	April 2019
Number of Employed Non-Clients	5	5
Number Employed 0-91 Days with Firm	0	0
Number Employed 92-365 Days with Firm	4	2
Number Employed 366+ Days with Firm	1	3
Associated Apple Health Care Clients	6	7
Family Medical/Pregnant Women	0	0
Children's Medical and SCHIP	6	7
New Adult	0	0
Persons with Disabilities	0	0
Other Coverage	0	0
Monthly Medical and MH Expenditures - All Funds	\$1,099	\$1,273
General Fund-Federal	\$549	\$662
General Fund-State and Other Sources	\$549	\$610

# **TOTAL**

	January 2019	April 2019
Number of Employed Clients/Non-Clients	93	82
Number Employed 0-91 Days with Firm	5	2
Number Employed 92-365 Days with Firm	26	21
Number Employed 366+ Days with Firm	62	59
Associated Apple Health Care Clients	129	113
Family Medical/Pregnant Women	15	13
Children's Medical and SCHIP	49	44
New Adult	56	47
Persons with Disabilities	6	5
Other Coverage	3	4
Monthly Medical and MH Expenditures - All Funds	\$46,858	\$41,028
General Fund-Federal	\$35,359	\$30,448
General Fund-State and Other Sources	\$11,499	\$10,580

### 293. WENATCHEE SCHOOL DISTRICT

## Clients and non-clients with dependents with Apple Health Care coverage, by type of coverage

Associated Apple Health Care clients and estimated medical and mental health expenditures PREPARED BY: DSHS Research and Data Analysis Division, September 2019

### Employed Apple Health Care (AHC) clients and their AHC-covered dependents

	January 2019	April 2019
Number of Employed Clients	50	55
Number Employed 0-91 Days with Firm	0	2
Number Employed 92-365 Days with Firm	3	8
Number Employed 366+ Days with Firm	47	45
Associated Apple Health Care Clients	95	108
Family Medical/Pregnant Women	8	13
Children's Medical and SCHIP	46	54
New Adult	34	36
Persons with Disabilities	6	4
Other Coverage	1	1
Monthly Medical and MH Expenditures - All Funds	\$32,487	\$35,351
General Fund-Federal	\$23,545	\$25,411
General Fund-State and Other Sources	\$8,942	\$9,940

# Non-client individuals with dependents with Apple Health Care coverage

	January 2019	April 2019
Number of Employed Non-Clients	35	35
Number Employed 0-91 Days with Firm	0	0
Number Employed 92-365 Days with Firm	1	0
Number Employed 366+ Days with Firm	34	35
Associated Apple Health Care Clients	63	59
Family Medical/Pregnant Women	1	2
Children's Medical and SCHIP	60	56
New Adult	2	1
Persons with Disabilities	0	0
Other Coverage	0	0
Monthly Medical and MH Expenditures - All Funds	\$12,317	\$11,587
General Fund-Federal	\$6,670	\$6,088
General Fund-State and Other Sources	\$5,647	\$5,498

# **TOTAL**

	January 2019	April 2019
Number of Employed Clients/Non-Clients	85	90
Number Employed 0-91 Days with Firm	0	2
Number Employed 92-365 Days with Firm	4	8
Number Employed 366+ Days with Firm	81	80
Associated Apple Health Care Clients	158	167
Family Medical/Pregnant Women	9	15
Children's Medical and SCHIP	106	110
New Adult	36	37
Persons with Disabilities	6	4
Other Coverage	1	1
Monthly Medical and MH Expenditures - All Funds	\$44,805	\$46,938
General Fund-Federal	\$30,216	\$31,499
General Fund-State and Other Sources	\$14,589	\$15,439

#### 293. WESLEY HOMES DES MOINES

## Clients and non-clients with dependents with Apple Health Care coverage, by type of coverage

Associated Apple Health Care clients and estimated medical and mental health expenditures PREPARED BY: DSHS Research and Data Analysis Division, September 2019

### Employed Apple Health Care (AHC) clients and their AHC-covered dependents

	January 2019	April 2019
Number of Employed Clients	43	36
Number Employed 0-91 Days with Firm	0	2
Number Employed 92-365 Days with Firm	5	4
Number Employed 366+ Days with Firm	38	30
Associated Apple Health Care Clients	85	70
Family Medical/Pregnant Women	10	8
Children's Medical and SCHIP	46	36
New Adult	27	24
Persons with Disabilities	2	2
Other Coverage	0	0
Monthly Medical and MH Expenditures - All Funds	\$26,933	\$22,839
General Fund-Federal	\$19,321	\$16,623
General Fund-State and Other Sources	\$7,612	\$6,216

# Non-client individuals with dependents with Apple Health Care coverage

	January 2019	April 2019
Number of Employed Non-Clients	49	47
Number Employed 0-91 Days with Firm	0	0
Number Employed 92-365 Days with Firm	1	1
Number Employed 366+ Days with Firm	48	46
Associated Apple Health Care Clients	75	81
Family Medical/Pregnant Women	1	2
Children's Medical and SCHIP	73	77
New Adult	1	2
Persons with Disabilities	0	0
Other Coverage	0	0
Monthly Medical and MH Expenditures - All Funds	\$14,124	\$15,687
General Fund-Federal	\$7,696	\$8,903
General Fund-State and Other Sources	\$6,428	\$6,785

# **TOTAL**

	January 2019	April 2019
Number of Employed Clients/Non-Clients	92	83
Number Employed 0-91 Days with Firm	0	2
Number Employed 92-365 Days with Firm	6	5
Number Employed 366+ Days with Firm	86	76
Associated Apple Health Care Clients	160	151
Family Medical/Pregnant Women	11	10
Children's Medical and SCHIP	119	113
New Adult	28	26
Persons with Disabilities	2	2
Other Coverage	0	0
Monthly Medical and MH Expenditures - All Funds	\$41,057	\$38,526
General Fund-Federal	\$27,017	\$25,526
General Fund-State and Other Sources	\$14,040	\$13,000

#### **296. ADECCO**

## Clients and non-clients with dependents with Apple Health Care coverage, by type of coverage

Associated Apple Health Care clients and estimated medical and mental health expenditures PREPARED BY: DSHS Research and Data Analysis Division, September 2019

# Employed Apple Health Care (AHC) clients and their AHC-covered dependents

	January 2019	April 2019
Number of Employed Clients	57	55
Number Employed 0-91 Days with Firm	10	7
Number Employed 92-365 Days with Firm	21	26
Number Employed 366+ Days with Firm	26	22
Associated Apple Health Care Clients	113	106
Family Medical/Pregnant Women	20	15
Children's Medical and SCHIP	57	50
New Adult	34	39
Persons with Disabilities	2	2
Other Coverage	0	0
Monthly Medical and MH Expenditures - All Funds	\$36,648	\$35,355
General Fund-Federal	\$25,696	\$26,134
General Fund-State and Other Sources	\$10,952	\$9,221

# Non-client individuals with dependents with Apple Health Care coverage

	January 2019	April 2019
Number of Employed Non-Clients	33	28
Number Employed 0-91 Days with Firm	0	2
Number Employed 92-365 Days with Firm	8	2
Number Employed 366+ Days with Firm	25	24
Associated Apple Health Care Clients	51	48
Family Medical/Pregnant Women	3	2
Children's Medical and SCHIP	48	46
New Adult	0	0
Persons with Disabilities	0	0
Other Coverage	0	0
Monthly Medical and MH Expenditures - All Funds	\$10,049	\$9,229
General Fund-Federal	\$5,311	\$4,901
General Fund-State and Other Sources	\$4,738	\$4,328

# **TOTAL**

	January 2019	April 2019
Number of Employed Clients/Non-Clients	90	83
Number Employed 0-91 Days with Firm	10	9
Number Employed 92-365 Days with Firm	29	28
Number Employed 366+ Days with Firm	51	46
Associated Apple Health Care Clients	164	154
Family Medical/Pregnant Women	23	17
Children's Medical and SCHIP	105	96
New Adult	34	39
Persons with Disabilities	2	2
Other Coverage	0	0
Monthly Medical and MH Expenditures - All Funds	\$46,697	\$44,584
General Fund-Federal	\$31,007	\$31,035
General Fund-State and Other Sources	\$15,689	\$13,549

#### 296. AUTOGRILL SPA

### Clients and non-clients with dependents with Apple Health Care coverage, by type of coverage

Associated Apple Health Care clients and estimated medical and mental health expenditures PREPARED BY: DSHS Research and Data Analysis Division, September 2019

# Employed Apple Health Care (AHC) clients and their AHC-covered dependents

	January 2019	April 2019
Number of Employed Clients	34	31
Number Employed 0-91 Days with Firm	2	1
Number Employed 92-365 Days with Firm	5	5
Number Employed 366+ Days with Firm	27	25
Associated Apple Health Care Clients	69	58
Family Medical/Pregnant Women	13	6
Children's Medical and SCHIP	28	25
New Adult	27	26
Persons with Disabilities	1	1
Other Coverage	0	0
Monthly Medical and MH Expenditures - All Funds	\$23,509	\$19,331
General Fund-Federal	\$17,609	\$15,303
General Fund-State and Other Sources	\$5,900	\$4,028

# Non-client individuals with dependents with Apple Health Care coverage

	January 2019	April 2019
Number of Employed Non-Clients	54	54
Number Employed 0-91 Days with Firm	2	0
Number Employed 92-365 Days with Firm	2	5
Number Employed 366+ Days with Firm	50	49
Associated Apple Health Care Clients	76	77
Family Medical/Pregnant Women	1	1
Children's Medical and SCHIP	73	75
New Adult	1	0
Persons with Disabilities	0	0
Other Coverage	1	1
Monthly Medical and MH Expenditures - All Funds	\$14,478	\$14,374
General Fund-Federal	\$7,802	\$7,585
General Fund-State and Other Sources	\$6,676	\$6,788

# **TOTAL**

	January 2019	April 2019
Number of Employed Clients/Non-Clients	88	85
Number Employed 0-91 Days with Firm	4	1
Number Employed 92-365 Days with Firm	7	10
Number Employed 366+ Days with Firm	77	74
Associated Apple Health Care Clients	145	135
Family Medical/Pregnant Women	14	7
Children's Medical and SCHIP	101	100
New Adult	28	26
Persons with Disabilities	1	1
Other Coverage	1	1
Monthly Medical and MH Expenditures - All Funds	\$37,987	\$33,705
General Fund-Federal	\$25,411	\$22,889
General Fund-State and Other Sources	\$12,576	\$10,817

#### 296. FULL LIFE CARE

### Clients and non-clients with dependents with Apple Health Care coverage, by type of coverage

Associated Apple Health Care clients and estimated medical and mental health expenditures PREPARED BY: DSHS Research and Data Analysis Division, September 2019

# Employed Apple Health Care (AHC) clients and their AHC-covered dependents

	January 2019	April 2019
Number of Employed Clients	71	65
Number Employed 0-91 Days with Firm	0	3
Number Employed 92-365 Days with Firm	21	10
Number Employed 366+ Days with Firm	50	52
Associated Apple Health Care Clients	159	158
Family Medical/Pregnant Women	13	15
Children's Medical and SCHIP	97	100
New Adult	45	40
Persons with Disabilities	2	1
Other Coverage	2	2
Monthly Medical and MH Expenditures - All Funds	\$45,871	\$44,784
General Fund-Federal	\$32,551	\$30,924
General Fund-State and Other Sources	\$13,319	\$13,860

# Non-client individuals with dependents with Apple Health Care coverage

	January 2019	April 2019
Number of Employed Non-Clients	17	20
Number Employed 0-91 Days with Firm	0	0
Number Employed 92-365 Days with Firm	0	2
Number Employed 366+ Days with Firm	17	18
Associated Apple Health Care Clients	25	33
Family Medical/Pregnant Women	2	1
Children's Medical and SCHIP	22	32
New Adult	1	0
Persons with Disabilities	0	0
Other Coverage	0	0
Monthly Medical and MH Expenditures - All Funds	\$5,388	\$6,305
General Fund-Federal	\$2,911	\$3,178
General Fund-State and Other Sources	\$2,477	\$3,126

# **TOTAL**

	January 2019	April 2019
Number of Employed Clients/Non-Clients	88	85
Number Employed 0-91 Days with Firm	0	3
Number Employed 92-365 Days with Firm	21	12
Number Employed 366+ Days with Firm	67	70
Associated Apple Health Care Clients	184	191
Family Medical/Pregnant Women	15	16
Children's Medical and SCHIP	119	132
New Adult	46	40
Persons with Disabilities	2	1
Other Coverage	2	2
Monthly Medical and MH Expenditures - All Funds	\$51,259	\$51,088
General Fund-Federal	\$35,462	\$34,102
General Fund-State and Other Sources	\$15,797	\$16,986

#### 299. CPC INTERNATIONAL

## Clients and non-clients with dependents with Apple Health Care coverage, by type of coverage

Associated Apple Health Care clients and estimated medical and mental health expenditures PREPARED BY: DSHS Research and Data Analysis Division, September 2019

### Employed Apple Health Care (AHC) clients and their AHC-covered dependents

	January 2019	April 2019
Number of Employed Clients	37	35
Number Employed 0-91 Days with Firm	1	1
Number Employed 92-365 Days with Firm	9	6
Number Employed 366+ Days with Firm	27	28
Associated Apple Health Care Clients	96	90
Family Medical/Pregnant Women	6	7
Children's Medical and SCHIP	56	52
New Adult	34	31
Persons with Disabilities	0	0
Other Coverage	0	0
Monthly Medical and MH Expenditures - All Funds	\$28,337	\$26,703
General Fund-Federal	\$21,541	\$20,073
General Fund-State and Other Sources	\$6,796	\$6,630

# Non-client individuals with dependents with Apple Health Care coverage

	January 2019	April 2019
Number of Employed Non-Clients	50	49
Number Employed 0-91 Days with Firm	0	1
Number Employed 92-365 Days with Firm	4	1
Number Employed 366+ Days with Firm	46	47
Associated Apple Health Care Clients	73	73
Family Medical/Pregnant Women	1	1
Children's Medical and SCHIP	70	70
New Adult	1	1
Persons with Disabilities	0	0
Other Coverage	1	1
Monthly Medical and MH Expenditures - All Funds	\$13,818	\$13,846
General Fund-Federal	\$7,437	\$7,373
General Fund-State and Other Sources	\$6,381	\$6,473

# **TOTAL**

	January 2019	April 2019
Number of Employed Clients/Non-Clients	87	84
Number Employed 0-91 Days with Firm	1	2
Number Employed 92-365 Days with Firm	13	7
Number Employed 366+ Days with Firm	73	75
Associated Apple Health Care Clients	169	163
Family Medical/Pregnant Women	7	8
Children's Medical and SCHIP	126	122
New Adult	35	32
Persons with Disabilities	0	0
Other Coverage	1	1
Monthly Medical and MH Expenditures - All Funds	\$42,155	\$40,549
General Fund-Federal	\$28,977	\$27,446
General Fund-State and Other Sources	\$13,177	\$13,103

#### 299. H & R BLOCK

## Clients and non-clients with dependents with Apple Health Care coverage, by type of coverage

Associated Apple Health Care clients and estimated medical and mental health expenditures PREPARED BY: DSHS Research and Data Analysis Division, September 2019

# Employed Apple Health Care (AHC) clients and their AHC-covered dependents

	January 2019	April 2019
Number of Employed Clients	48	95
Number Employed 0-91 Days with Firm	13	27
Number Employed 92-365 Days with Firm	7	34
Number Employed 366+ Days with Firm	28	34
Associated Apple Health Care Clients	86	167
Family Medical/Pregnant Women	12	28
Children's Medical and SCHIP	39	74
New Adult	35	65
Persons with Disabilities	0	0
Other Coverage	0	0
Monthly Medical and MH Expenditures - All Funds	\$28,398	\$55,621
General Fund-Federal	\$21,788	\$41,904
General Fund-State and Other Sources	\$6,610	\$13,717

# Non-client individuals with dependents with Apple Health Care coverage

	January 2019	April 2019
Number of Employed Non-Clients	13	15
Number Employed 0-91 Days with Firm	0	3
Number Employed 92-365 Days with Firm	1	1
Number Employed 366+ Days with Firm	12	11
Associated Apple Health Care Clients	15	17
Family Medical/Pregnant Women	1	1
Children's Medical and SCHIP	14	16
New Adult	0	0
Persons with Disabilities	0	0
Other Coverage	0	0
Monthly Medical and MH Expenditures - All Funds	\$2,999	\$3,346
General Fund-Federal	\$1,552	\$1,777
General Fund-State and Other Sources	\$1,447	\$1,569

# **TOTAL**

	January 2019	April 2019
Number of Employed Clients/Non-Clients	61	110
Number Employed 0-91 Days with Firm	13	30
Number Employed 92-365 Days with Firm	8	35
Number Employed 366+ Days with Firm	40	45
Associated Apple Health Care Clients	101	184
Family Medical/Pregnant Women	13	29
Children's Medical and SCHIP	53	90
New Adult	35	65
Persons with Disabilities	0	0
Other Coverage	0	0
Monthly Medical and MH Expenditures - All Funds	\$31,397	\$58,967
General Fund-Federal	\$23,340	\$43,682
General Fund-State and Other Sources	\$8,058	\$15,286

#### 299. KIDS COUNTRY

## Clients and non-clients with dependents with Apple Health Care coverage, by type of coverage

Associated Apple Health Care clients and estimated medical and mental health expenditures PREPARED BY: DSHS Research and Data Analysis Division, September 2019

# Employed Apple Health Care (AHC) clients and their AHC-covered dependents

	January 2019	April 2019
Number of Employed Clients	54	49
Number Employed 0-91 Days with Firm	4	1
Number Employed 92-365 Days with Firm	11	10
Number Employed 366+ Days with Firm	39	38
Associated Apple Health Care Clients	127	103
Family Medical/Pregnant Women	13	11
Children's Medical and SCHIP	73	58
New Adult	38	31
Persons with Disabilities	1	1
Other Coverage	2	2
Monthly Medical and MH Expenditures - All Funds	\$37,863	\$31,211
General Fund-Federal	\$26,803	\$22,186
General Fund-State and Other Sources	\$11,060	\$9,025

# Non-client individuals with dependents with Apple Health Care coverage

	January 2019	April 2019
Number of Employed Non-Clients	33	35
Number Employed 0-91 Days with Firm	1	1
Number Employed 92-365 Days with Firm	6	4
Number Employed 366+ Days with Firm	26	30
Associated Apple Health Care Clients	53	56
Family Medical/Pregnant Women	0	0
Children's Medical and SCHIP	52	55
New Adult	1	1
Persons with Disabilities	0	0
Other Coverage	0	0
Monthly Medical and MH Expenditures - All Funds	\$9,868	\$10,348
General Fund-Federal	\$5,276	\$5,538
General Fund-State and Other Sources	\$4,591	\$4,810

# **TOTAL**

	January 2019	April 2019
Number of Employed Clients/Non-Clients	87	84
Number Employed 0-91 Days with Firm	5	2
Number Employed 92-365 Days with Firm	17	14
Number Employed 366+ Days with Firm	65	68
Associated Apple Health Care Clients	180	159
Family Medical/Pregnant Women	13	11
Children's Medical and SCHIP	125	113
New Adult	39	32
Persons with Disabilities	1	1
Other Coverage	2	2
Monthly Medical and MH Expenditures - All Funds	\$47,731	\$41,559
General Fund-Federal	\$32,079	\$27,724
General Fund-State and Other Sources	\$15,652	\$13,835

#### 299. ROCKWOOD CLINIC

## Clients and non-clients with dependents with Apple Health Care coverage, by type of coverage

Associated Apple Health Care clients and estimated medical and mental health expenditures PREPARED BY: DSHS Research and Data Analysis Division, September 2019

# Employed Apple Health Care (AHC) clients and their AHC-covered dependents

	January 2019	April 2019
Number of Employed Clients	28	29
Number Employed 0-91 Days with Firm	0	1
Number Employed 92-365 Days with Firm	2	2
Number Employed 366+ Days with Firm	26	26
Associated Apple Health Care Clients	79	85
Family Medical/Pregnant Women	5	5
Children's Medical and SCHIP	50	56
New Adult	24	24
Persons with Disabilities	0	0
Other Coverage	0	0
Monthly Medical and MH Expenditures - All Funds	\$22,258	\$23,366
General Fund-Federal	\$16,359	\$16,887
General Fund-State and Other Sources	\$5,899	\$6,479

# Non-client individuals with dependents with Apple Health Care coverage

	January 2019	April 2019
Number of Employed Non-Clients	59	55
Number Employed 0-91 Days with Firm	0	1
Number Employed 92-365 Days with Firm	0	0
Number Employed 366+ Days with Firm	59	54
Associated Apple Health Care Clients	78	75
Family Medical/Pregnant Women	0	1
Children's Medical and SCHIP	76	73
New Adult	2	1
Persons with Disabilities	0	0
Other Coverage	0	0
Monthly Medical and MH Expenditures - All Funds	\$14,681	\$14,106
General Fund-Federal	\$8,165	\$7,739
General Fund-State and Other Sources	\$6,516	\$6,367

# **TOTAL**

	January 2019	April 2019
Number of Employed Clients/Non-Clients	87	84
Number Employed 0-91 Days with Firm	0	2
Number Employed 92-365 Days with Firm	2	2
Number Employed 366+ Days with Firm	85	80
Associated Apple Health Care Clients	157	160
Family Medical/Pregnant Women	5	6
Children's Medical and SCHIP	126	129
New Adult	26	25
Persons with Disabilities	0	0
Other Coverage	0	0
Monthly Medical and MH Expenditures - All Funds	\$36,939	\$37,472
General Fund-Federal	\$24,524	\$24,626
General Fund-State and Other Sources	\$12,415	\$12,846

#### **303. REMEDY**

## Clients and non-clients with dependents with Apple Health Care coverage, by type of coverage

Associated Apple Health Care clients and estimated medical and mental health expenditures PREPARED BY: DSHS Research and Data Analysis Division, September 2019

# Employed Apple Health Care (AHC) clients and their AHC-covered dependents

	January 2019	April 2019
Number of Employed Clients	72	71
Number Employed 0-91 Days with Firm	5	10
Number Employed 92-365 Days with Firm	29	24
Number Employed 366+ Days with Firm	38	37
Associated Apple Health Care Clients	115	119
Family Medical/Pregnant Women	12	14
Children's Medical and SCHIP	41	44
New Adult	59	58
Persons with Disabilities	3	3
Other Coverage	0	0
Monthly Medical and MH Expenditures - All Funds	\$42,267	\$43,273
General Fund-Federal	\$33,927	\$34,212
General Fund-State and Other Sources	\$8,341	\$9,060

# Non-client individuals with dependents with Apple Health Care coverage

	January 2019	April 2019
Number of Employed Non-Clients	14	13
Number Employed 0-91 Days with Firm	1	0
Number Employed 92-365 Days with Firm	4	2
Number Employed 366+ Days with Firm	9	11
Associated Apple Health Care Clients	27	21
Family Medical/Pregnant Women	2	2
Children's Medical and SCHIP	25	19
New Adult	0	0
Persons with Disabilities	0	0
Other Coverage	0	0
Monthly Medical and MH Expenditures - All Funds	\$5,477	\$4,378
General Fund-Federal	\$2,764	\$2,215
General Fund-State and Other Sources	\$2,712	\$2,163

# **TOTAL**

	January 2019	April 2019
Number of Employed Clients/Non-Clients	86	84
Number Employed 0-91 Days with Firm	6	10
Number Employed 92-365 Days with Firm	33	26
Number Employed 366+ Days with Firm	47	48
Associated Apple Health Care Clients	142	140
Family Medical/Pregnant Women	14	16
Children's Medical and SCHIP	66	63
New Adult	59	58
Persons with Disabilities	3	3
Other Coverage	0	0
Monthly Medical and MH Expenditures - All Funds	\$47,744	\$47,650
General Fund-Federal	\$36,691	\$36,427
General Fund-State and Other Sources	\$11,053	\$11,223

#### **304. AVALON HEALTH CARE**

### Clients and non-clients with dependents with Apple Health Care coverage, by type of coverage

Associated Apple Health Care clients and estimated medical and mental health expenditures PREPARED BY: DSHS Research and Data Analysis Division, September 2019

# Employed Apple Health Care (AHC) clients and their AHC-covered dependents

	January 2019	April 2019
Number of Employed Clients	50	45
Number Employed 0-91 Days with Firm	4	0
Number Employed 92-365 Days with Firm	11	14
Number Employed 366+ Days with Firm	35	31
Associated Apple Health Care Clients	128	120
Family Medical/Pregnant Women	10	11
Children's Medical and SCHIP	74	70
New Adult	41	37
Persons with Disabilities	2	1
Other Coverage	1	1
Monthly Medical and MH Expenditures - All Funds	\$38,697	\$35,724
General Fund-Federal	\$28,111	\$25,757
General Fund-State and Other Sources	\$10,586	\$9,967

# Non-client individuals with dependents with Apple Health Care coverage

	January 2019	April 2019
Number of Employed Non-Clients	35	39
Number Employed 0-91 Days with Firm	0	1
Number Employed 92-365 Days with Firm	3	3
Number Employed 366+ Days with Firm	32	35
Associated Apple Health Care Clients	41	55
Family Medical/Pregnant Women	0	0
Children's Medical and SCHIP	41	55
New Adult	0	0
Persons with Disabilities	0	0
Other Coverage	0	0
Monthly Medical and MH Expenditures - All Funds	\$7,452	\$10,007
General Fund-Federal	\$3,883	\$5,186
General Fund-State and Other Sources	\$3,570	\$4,821

# **TOTAL**

	January 2019	April 2019
Number of Employed Clients/Non-Clients	85	84
Number Employed 0-91 Days with Firm	4	1
Number Employed 92-365 Days with Firm	14	17
Number Employed 366+ Days with Firm	67	66
Associated Apple Health Care Clients	169	175
Family Medical/Pregnant Women	10	11
Children's Medical and SCHIP	115	125
New Adult	41	37
Persons with Disabilities	2	1
Other Coverage	1	1
Monthly Medical and MH Expenditures - All Funds	\$46,149	\$45,731
General Fund-Federal	\$31,994	\$30,943
General Fund-State and Other Sources	\$14,156	\$14,788

#### **304. BATH AND BODY WORKS**

## Clients and non-clients with dependents with Apple Health Care coverage, by type of coverage

Associated Apple Health Care clients and estimated medical and mental health expenditures PREPARED BY: DSHS Research and Data Analysis Division, September 2019

# Employed Apple Health Care (AHC) clients and their AHC-covered dependents

	January 2019	April 2019
Number of Employed Clients	69	62
Number Employed 0-91 Days with Firm	14	1
Number Employed 92-365 Days with Firm	19	29
Number Employed 366+ Days with Firm	36	32
Associated Apple Health Care Clients	106	97
Family Medical/Pregnant Women	16	18
Children's Medical and SCHIP	42	41
New Adult	46	37
Persons with Disabilities	2	1
Other Coverage	0	0
Monthly Medical and MH Expenditures - All Funds	\$37,689	\$33,461
General Fund-Federal	\$28,819	\$24,753
General Fund-State and Other Sources	\$8,871	\$8,708

# Non-client individuals with dependents with Apple Health Care coverage

	January 2019	April 2019
Number of Employed Non-Clients	19	19
Number Employed 0-91 Days with Firm	2	0
Number Employed 92-365 Days with Firm	0	0
Number Employed 366+ Days with Firm	17	19
Associated Apple Health Care Clients	20	20
Family Medical/Pregnant Women	0	0
Children's Medical and SCHIP	20	20
New Adult	0	0
Persons with Disabilities	0	0
Other Coverage	0	0
Monthly Medical and MH Expenditures - All Funds	\$3,625	\$3,616
General Fund-Federal	\$1,917	\$1,938
General Fund-State and Other Sources	\$1,708	\$1,678

# **TOTAL**

	January 2019	April 2019
Number of Employed Clients/Non-Clients	88	81
Number Employed 0-91 Days with Firm	16	1
Number Employed 92-365 Days with Firm	19	29
Number Employed 366+ Days with Firm	53	51
Associated Apple Health Care Clients	126	117
Family Medical/Pregnant Women	16	18
Children's Medical and SCHIP	62	61
New Adult	46	37
Persons with Disabilities	2	1
Other Coverage	0	0
Monthly Medical and MH Expenditures - All Funds	\$41,315	\$37,077
General Fund-Federal	\$30,736	\$26,692
General Fund-State and Other Sources	\$10,579	\$10,386

#### 306. AMERICAN DIRECTIONS GROUP

## Clients and non-clients with dependents with Apple Health Care coverage, by type of coverage

Associated Apple Health Care clients and estimated medical and mental health expenditures PREPARED BY: DSHS Research and Data Analysis Division, September 2019

### Employed Apple Health Care (AHC) clients and their AHC-covered dependents

	January 2019	April 2019
Number of Employed Clients	85	77
Number Employed 0-91 Days with Firm	7	4
Number Employed 92-365 Days with Firm	37	31
Number Employed 366+ Days with Firm	41	42
Associated Apple Health Care Clients	99	90
Family Medical/Pregnant Women	12	9
Children's Medical and SCHIP	21	22
New Adult	64	56
Persons with Disabilities	2	3
Other Coverage	0	0
Monthly Medical and MH Expenditures - All Funds	\$39,976	\$36,071
General Fund-Federal	\$33,865	\$30,178
General Fund-State and Other Sources	\$6,111	\$5,893

# Non-client individuals with dependents with Apple Health Care coverage

	January 2019	April 2019
Number of Employed Non-Clients	3	3
Number Employed 0-91 Days with Firm	0	0
Number Employed 92-365 Days with Firm	0	0
Number Employed 366+ Days with Firm	3	3
Associated Apple Health Care Clients	3	3
Family Medical/Pregnant Women	0	0
Children's Medical and SCHIP	3	3
New Adult	0	0
Persons with Disabilities	0	0
Other Coverage	0	0
Monthly Medical and MH Expenditures - All Funds	\$549	\$549
General Fund-Federal	\$275	\$275
General Fund-State and Other Sources	\$275	\$275

# **TOTAL**

	January 2019	April 2019
Number of Employed Clients/Non-Clients	88	80
Number Employed 0-91 Days with Firm	7	4
Number Employed 92-365 Days with Firm	37	31
Number Employed 366+ Days with Firm	44	45
Associated Apple Health Care Clients	102	93
Family Medical/Pregnant Women	12	9
Children's Medical and SCHIP	24	25
New Adult	64	56
Persons with Disabilities	2	3
Other Coverage	0	0
Monthly Medical and MH Expenditures - All Funds	\$40,526	\$36,620
General Fund-Federal	\$34,140	\$30,453
General Fund-State and Other Sources	\$6,386	\$6,168

#### 306. CUSTOM APPLE PACKERS INC

## Clients and non-clients with dependents with Apple Health Care coverage, by type of coverage

Associated Apple Health Care clients and estimated medical and mental health expenditures PREPARED BY: DSHS Research and Data Analysis Division, September 2019

### Employed Apple Health Care (AHC) clients and their AHC-covered dependents

	January 2019	April 2019
Number of Employed Clients	39	37
Number Employed 0-91 Days with Firm	1	0
Number Employed 92-365 Days with Firm	4	7
Number Employed 366+ Days with Firm	34	30
Associated Apple Health Care Clients	77	75
Family Medical/Pregnant Women	7	6
Children's Medical and SCHIP	41	43
New Adult	28	25
Persons with Disabilities	0	0
Other Coverage	1	1
Monthly Medical and MH Expenditures - All Funds	\$23,636	\$22,203
General Fund-Federal	\$17,788	\$16,395
General Fund-State and Other Sources	\$5,848	\$5,808

# Non-client individuals with dependents with Apple Health Care coverage

	January 2019	April 2019
Number of Employed Non-Clients	46	46
Number Employed 0-91 Days with Firm	0	0
Number Employed 92-365 Days with Firm	2	2
Number Employed 366+ Days with Firm	44	44
Associated Apple Health Care Clients	89	88
Family Medical/Pregnant Women	2	2
Children's Medical and SCHIP	87	86
New Adult	0	0
Persons with Disabilities	0	0
Other Coverage	0	0
Monthly Medical and MH Expenditures - All Funds	\$16,557	\$16,374
General Fund-Federal	\$8,551	\$8,460
General Fund-State and Other Sources	\$8,006	\$7,914

# **TOTAL**

	January 2019	April 2019
Number of Employed Clients/Non-Clients	85	83
Number Employed 0-91 Days with Firm	1	0
Number Employed 92-365 Days with Firm	6	9
Number Employed 366+ Days with Firm	78	74
Associated Apple Health Care Clients	166	163
Family Medical/Pregnant Women	9	8
Children's Medical and SCHIP	128	129
New Adult	28	25
Persons with Disabilities	0	0
Other Coverage	1	1
Monthly Medical and MH Expenditures - All Funds	\$40,193	\$38,577
General Fund-Federal	\$26,339	\$24,855
General Fund-State and Other Sources	\$13,854	\$13,722

#### 306. VOLT INFORMATION SCIENCES INC

## Clients and non-clients with dependents with Apple Health Care coverage, by type of coverage

Associated Apple Health Care clients and estimated medical and mental health expenditures PREPARED BY: DSHS Research and Data Analysis Division, September 2019

# Employed Apple Health Care (AHC) clients and their AHC-covered dependents

	January 2019	April 2019
Number of Employed Clients	51	42
Number Employed 0-91 Days with Firm	5	2
Number Employed 92-365 Days with Firm	8	7
Number Employed 366+ Days with Firm	38	33
Associated Apple Health Care Clients	107	83
Family Medical/Pregnant Women	16	13
Children's Medical and SCHIP	50	39
New Adult	41	31
Persons with Disabilities	0	0
Other Coverage	0	0
Monthly Medical and MH Expenditures - All Funds	\$34,939	\$27,045
General Fund-Federal	\$26,359	\$20,244
General Fund-State and Other Sources	\$8,579	\$6,801

# Non-client individuals with dependents with Apple Health Care coverage

	January 2019	April 2019
Number of Employed Non-Clients	42	33
Number Employed 0-91 Days with Firm	2	0
Number Employed 92-365 Days with Firm	5	2
Number Employed 366+ Days with Firm	35	31
Associated Apple Health Care Clients	69	63
Family Medical/Pregnant Women	1	2
Children's Medical and SCHIP	66	59
New Adult	2	2
Persons with Disabilities	0	0
Other Coverage	0	0
Monthly Medical and MH Expenditures - All Funds	\$13,322	\$12,494
General Fund-Federal	\$7,434	\$7,020
General Fund-State and Other Sources	\$5,889	\$5,475

# **TOTAL**

	January 2019	April 2019
Number of Employed Clients/Non-Clients	93	75
Number Employed 0-91 Days with Firm	7	2
Number Employed 92-365 Days with Firm	13	9
Number Employed 366+ Days with Firm	73	64
Associated Apple Health Care Clients	176	146
Family Medical/Pregnant Women	17	15
Children's Medical and SCHIP	116	98
New Adult	43	33
Persons with Disabilities	0	0
Other Coverage	0	0
Monthly Medical and MH Expenditures - All Funds	\$48,261	\$39,540
General Fund-Federal	\$33,793	\$27,264
General Fund-State and Other Sources	\$14,468	\$12,276

#### **309. BAKER PRODUCE INC**

## Clients and non-clients with dependents with Apple Health Care coverage, by type of coverage

Associated Apple Health Care clients and estimated medical and mental health expenditures PREPARED BY: DSHS Research and Data Analysis Division, September 2019

# Employed Apple Health Care (AHC) clients and their AHC-covered dependents

	January 2019	April 2019
Number of Employed Clients	20	23
Number Employed 0-91 Days with Firm	0	1
Number Employed 92-365 Days with Firm	6	5
Number Employed 366+ Days with Firm	14	17
Associated Apple Health Care Clients	39	48
Family Medical/Pregnant Women	8	5
Children's Medical and SCHIP	20	27
New Adult	10	15
Persons with Disabilities	1	1
Other Coverage	0	0
Monthly Medical and MH Expenditures - All Funds	\$12,698	\$14,877
General Fund-Federal	\$8,517	\$10,691
General Fund-State and Other Sources	\$4,180	\$4,186

# Non-client individuals with dependents with Apple Health Care coverage

	January 2019	April 2019
Number of Employed Non-Clients	67	57
Number Employed 0-91 Days with Firm	3	0
Number Employed 92-365 Days with Firm	10	6
Number Employed 366+ Days with Firm	54	51
Associated Apple Health Care Clients	136	115
Family Medical/Pregnant Women	1	1
Children's Medical and SCHIP	129	110
New Adult	5	4
Persons with Disabilities	1	0
Other Coverage	0	0
Monthly Medical and MH Expenditures - All Funds	\$26,572	\$22,073
General Fund-Federal	\$14,321	\$11,798
General Fund-State and Other Sources	\$12,251	\$10,275

# **TOTAL**

	January 2019	April 2019
Number of Employed Clients/Non-Clients	87	80
Number Employed 0-91 Days with Firm	3	1
Number Employed 92-365 Days with Firm	16	11
Number Employed 366+ Days with Firm	68	68
Associated Apple Health Care Clients	175	163
Family Medical/Pregnant Women	9	6
Children's Medical and SCHIP	149	137
New Adult	15	19
Persons with Disabilities	2	1
Other Coverage	0	0
Monthly Medical and MH Expenditures - All Funds	\$39,269	\$36,950
General Fund-Federal	\$22,838	\$22,489
General Fund-State and Other Sources	\$16,431	\$14,461

#### 310. ALLIANCE BUILDING

## Clients and non-clients with dependents with Apple Health Care coverage, by type of coverage

Associated Apple Health Care clients and estimated medical and mental health expenditures PREPARED BY: DSHS Research and Data Analysis Division, September 2019

# Employed Apple Health Care (AHC) clients and their AHC-covered dependents

	January 2019	April 2019
Number of Employed Clients	37	36
Number Employed 0-91 Days with Firm	3	8
Number Employed 92-365 Days with Firm	14	12
Number Employed 366+ Days with Firm	20	16
Associated Apple Health Care Clients	125	131
Family Medical/Pregnant Women	17	19
Children's Medical and SCHIP	79	86
New Adult	28	25
Persons with Disabilities	1	1
Other Coverage	0	0
Monthly Medical and MH Expenditures - All Funds	\$35,718	\$36,552
General Fund-Federal	\$23,930	\$23,697
General Fund-State and Other Sources	\$11,788	\$12,855

# Non-client individuals with dependents with Apple Health Care coverage

	January 2019	April 2019
Number of Employed Non-Clients	46	47
Number Employed 0-91 Days with Firm	0	0
Number Employed 92-365 Days with Firm	5	4
Number Employed 366+ Days with Firm	41	43
Associated Apple Health Care Clients	97	104
Family Medical/Pregnant Women	2	2
Children's Medical and SCHIP	93	102
New Adult	2	0
Persons with Disabilities	0	0
Other Coverage	0	0
Monthly Medical and MH Expenditures - All Funds	\$18,741	\$19,486
General Fund-Federal	\$9,743	\$9,682
General Fund-State and Other Sources	\$8,998	\$9,804

# **TOTAL**

	January 2019	April 2019
Number of Employed Clients/Non-Clients	83	83
Number Employed 0-91 Days with Firm	3	8
Number Employed 92-365 Days with Firm	19	16
Number Employed 366+ Days with Firm	61	59
Associated Apple Health Care Clients	222	235
Family Medical/Pregnant Women	19	21
Children's Medical and SCHIP	172	188
New Adult	30	25
Persons with Disabilities	1	1
Other Coverage	0	0
Monthly Medical and MH Expenditures - All Funds	\$54,459	\$56,038
General Fund-Federal	\$33,673	\$33,379
General Fund-State and Other Sources	\$20,786	\$22,660

#### 310. HOP JACKS

## Clients and non-clients with dependents with Apple Health Care coverage, by type of coverage

Associated Apple Health Care clients and estimated medical and mental health expenditures PREPARED BY: DSHS Research and Data Analysis Division, September 2019

# Employed Apple Health Care (AHC) clients and their AHC-covered dependents


	January 2019	April 2019
Number of Employed Clients	61	54
Number Employed 0-91 Days with Firm	1	1
Number Employed 92-365 Days with Firm	17	11
Number Employed 366+ Days with Firm	43	42
Associated Apple Health Care Clients	132	113
Family Medical/Pregnant Women	21	16
Children's Medical and SCHIP	65	51
New Adult	36	36
Persons with Disabilities	10	10
Other Coverage	0	0
Monthly Medical and MH Expenditures - All Funds	\$45,353	\$40,520
General Fund-Federal	\$30,509	\$28,092
General Fund-State and Other Sources	\$14,845	\$12,428

# Non-client individuals with dependents with Apple Health Care coverage

	January 2019	April 2019
Number of Employed Non-Clients	27	24
Number Employed 0-91 Days with Firm	1	0
Number Employed 92-365 Days with Firm	3	3
Number Employed 366+ Days with Firm	23	21
Associated Apple Health Care Clients	47	41
Family Medical/Pregnant Women	0	1
Children's Medical and SCHIP	47	40
New Adult	0	0
Persons with Disabilities	0	0
Other Coverage	0	0
Monthly Medical and MH Expenditures - All Funds	\$8,547	\$7,719
General Fund-Federal	\$4,269	\$3,855
General Fund-State and Other Sources	\$4,278	\$3,864

# **TOTAL**

	January 2019	April 2019
Number of Employed Clients/Non-Clients	88	78
Number Employed 0-91 Days with Firm	2	1
Number Employed 92-365 Days with Firm	20	14
Number Employed 366+ Days with Firm	66	63
Associated Apple Health Care Clients	179	154
Family Medical/Pregnant Women	21	17
Children's Medical and SCHIP	112	91
New Adult	36	36
Persons with Disabilities	10	10
Other Coverage	0	0
Monthly Medical and MH Expenditures - All Funds	\$53,901	\$48,240
General Fund-Federal	\$34,778	\$31,947
General Fund-State and Other Sources	\$19,123	\$16,293



#### 310. MERRILL GARDENS

## Clients and non-clients with dependents with Apple Health Care coverage, by type of coverage

Associated Apple Health Care clients and estimated medical and mental health expenditures PREPARED BY: DSHS Research and Data Analysis Division, September 2019

# Employed Apple Health Care (AHC) clients and their AHC-covered dependents

	January 2019	April 2019
Number of Employed Clients	42	51
Number Employed 0-91 Days with Firm	3	3
Number Employed 92-365 Days with Firm	8	8
Number Employed 366+ Days with Firm	31	40
Associated Apple Health Care Clients	91	116
Family Medical/Pregnant Women	10	12
Children's Medical and SCHIP	49	65
New Adult	31	38
Persons with Disabilities	1	1
Other Coverage	0	0
Monthly Medical and MH Expenditures - All Funds	\$28,282	\$35,323
General Fund-Federal	\$20,854	\$25,949
General Fund-State and Other Sources	\$7,429	\$9,375

# Non-client individuals with dependents with Apple Health Care coverage

	January 2019	April 2019
Number of Employed Non-Clients	39	34
Number Employed 0-91 Days with Firm	0	0
Number Employed 92-365 Days with Firm	1	1
Number Employed 366+ Days with Firm	38	33
Associated Apple Health Care Clients	56	52
Family Medical/Pregnant Women	1	0
Children's Medical and SCHIP	54	51
New Adult	1	1
Persons with Disabilities	0	0
Other Coverage	0	0
Monthly Medical and MH Expenditures - All Funds	\$10,720	\$9,647
General Fund-Federal	\$5,785	\$5,270
General Fund-State and Other Sources	\$4,935	\$4,377

# **TOTAL**

	January 2019	April 2019
Number of Employed Clients/Non-Clients	81	85
Number Employed 0-91 Days with Firm	3	3
Number Employed 92-365 Days with Firm	9	9
Number Employed 366+ Days with Firm	69	73
Associated Apple Health Care Clients	147	168
Family Medical/Pregnant Women	11	12
Children's Medical and SCHIP	103	116
New Adult	32	39
Persons with Disabilities	1	1
Other Coverage	0	0
Monthly Medical and MH Expenditures - All Funds	\$39,002	\$44,971
General Fund-Federal	\$26,639	\$31,219
General Fund-State and Other Sources	\$12,363	\$13,751

#### **310. NORTHWEST RESTAURANTS**

## Clients and non-clients with dependents with Apple Health Care coverage, by type of coverage

Associated Apple Health Care clients and estimated medical and mental health expenditures PREPARED BY: DSHS Research and Data Analysis Division, September 2019

### Employed Apple Health Care (AHC) clients and their AHC-covered dependents

	January 2019	April 2019
Number of Employed Clients	55	60
Number Employed 0-91 Days with Firm	3	1
Number Employed 92-365 Days with Firm	14	20
Number Employed 366+ Days with Firm	38	39
Associated Apple Health Care Clients	71	72
Family Medical/Pregnant Women	5	5
Children's Medical and SCHIP	28	31
New Adult	33	31
Persons with Disabilities	4	4
Other Coverage	1	1
Monthly Medical and MH Expenditures - All Funds	\$26,196	\$25,851
General Fund-Federal	\$20,209	\$19,577
General Fund-State and Other Sources	\$5,987	\$6,275

# Non-client individuals with dependents with Apple Health Care coverage

	January 2019	April 2019
Number of Employed Non-Clients	25	26
Number Employed 0-91 Days with Firm	0	0
Number Employed 92-365 Days with Firm	7	6
Number Employed 366+ Days with Firm	18	20
Associated Apple Health Care Clients	27	28
Family Medical/Pregnant Women	0	0
Children's Medical and SCHIP	27	28
New Adult	0	0
Persons with Disabilities	0	0
Other Coverage	0	0
Monthly Medical and MH Expenditures - All Funds	\$4,866	\$5,049
General Fund-Federal	\$2,480	\$2,572
General Fund-State and Other Sources	\$2,385	\$2,477

# **TOTAL**

	January 2019	April 2019
Number of Employed Clients/Non-Clients	80	86
Number Employed 0-91 Days with Firm	3	1
Number Employed 92-365 Days with Firm	21	26
Number Employed 366+ Days with Firm	56	59
Associated Apple Health Care Clients	98	100
Family Medical/Pregnant Women	5	5
Children's Medical and SCHIP	55	59
New Adult	33	31
Persons with Disabilities	4	4
Other Coverage	1	1
Monthly Medical and MH Expenditures - All Funds	\$31,062	\$30,900
General Fund-Federal	\$22,689	\$22,149
General Fund-State and Other Sources	\$8,373	\$8,752

#### 314. AT&T

## Clients and non-clients with dependents with Apple Health Care coverage, by type of coverage

Associated Apple Health Care clients and estimated medical and mental health expenditures PREPARED BY: DSHS Research and Data Analysis Division, September 2019

# Employed Apple Health Care (AHC) clients and their AHC-covered dependents

	January 2019	April 2019
Number of Employed Clients	32	33
Number Employed 0-91 Days with Firm	4	2
Number Employed 92-365 Days with Firm	1	6
Number Employed 366+ Days with Firm	27	25
Associated Apple Health Care Clients	78	81
Family Medical/Pregnant Women	12	9
Children's Medical and SCHIP	40	42
New Adult	25	29
Persons with Disabilities	1	1
Other Coverage	0	0
Monthly Medical and MH Expenditures - All Funds	\$24,340	\$25,152
General Fund-Federal	\$17,617	\$18,890
General Fund-State and Other Sources	\$6,723	\$6,262

# Non-client individuals with dependents with Apple Health Care coverage

	January 2019	April 2019
Number of Employed Non-Clients	53	47
Number Employed 0-91 Days with Firm	0	1
Number Employed 92-365 Days with Firm	2	1
Number Employed 366+ Days with Firm	51	45
Associated Apple Health Care Clients	112	101
Family Medical/Pregnant Women	5	3
Children's Medical and SCHIP	105	96
New Adult	1	1
Persons with Disabilities	1	1
Other Coverage	0	0
Monthly Medical and MH Expenditures - All Funds	\$22,649	\$20,103
General Fund-Federal	\$12,063	\$10,764
General Fund-State and Other Sources	\$10,587	\$9,339

# **TOTAL**

	January 2019	April 2019
Number of Employed Clients/Non-Clients	85	80
Number Employed 0-91 Days with Firm	4	3
Number Employed 92-365 Days with Firm	3	7
Number Employed 366+ Days with Firm	78	70
Associated Apple Health Care Clients	190	182
Family Medical/Pregnant Women	17	12
Children's Medical and SCHIP	145	138
New Adult	26	30
Persons with Disabilities	2	2
Other Coverage	0	0
Monthly Medical and MH Expenditures - All Funds	\$46,990	\$45,255
General Fund-Federal	\$29,680	\$29,654
General Fund-State and Other Sources	\$17,310	\$15,601

#### 314. TEREX CORPORATION

# Clients and non-clients with dependents with Apple Health Care coverage, by type of coverage

Associated Apple Health Care clients and estimated medical and mental health expenditures PREPARED BY: DSHS Research and Data Analysis Division, September 2019

# Employed Apple Health Care (AHC) clients and their AHC-covered dependents

	January 2019	April 2019
Number of Employed Clients	13	12
Number Employed 0-91 Days with Firm	1	0
Number Employed 92-365 Days with Firm	1	1
Number Employed 366+ Days with Firm	11	11
Associated Apple Health Care Clients	56	48
Family Medical/Pregnant Women	6	4
Children's Medical and SCHIP	38	33
New Adult	10	10
Persons with Disabilities	2	1
Other Coverage	0	0
Monthly Medical and MH Expenditures - All Funds	\$15,372	\$12,661
General Fund-Federal	\$9,854	\$8,499
General Fund-State and Other Sources	\$5,517	\$4,162

# Non-client individuals with dependents with Apple Health Care coverage

	January 2019	April 2019
Number of Employed Non-Clients	72	68
Number Employed 0-91 Days with Firm	0	0
Number Employed 92-365 Days with Firm	2	1
Number Employed 366+ Days with Firm	70	67
Associated Apple Health Care Clients	182	177
Family Medical/Pregnant Women	2	2
Children's Medical and SCHIP	178	173
New Adult	1	1
Persons with Disabilities	1	1
Other Coverage	0	0
Monthly Medical and MH Expenditures - All Funds	\$34,198	\$33,329
General Fund-Federal	\$19,114	\$18,549
General Fund-State and Other Sources	\$15,084	\$14,779

# **TOTAL**

	January 2019	April 2019
Number of Employed Clients/Non-Clients	85	80
Number Employed 0-91 Days with Firm	1	0
Number Employed 92-365 Days with Firm	3	2
Number Employed 366+ Days with Firm	81	78
Associated Apple Health Care Clients	238	225
Family Medical/Pregnant Women	8	6
Children's Medical and SCHIP	216	206
New Adult	11	11
Persons with Disabilities	3	2
Other Coverage	0	0
Monthly Medical and MH Expenditures - All Funds	\$49,569	\$45,990
General Fund-Federal	\$28,968	\$27,048
General Fund-State and Other Sources	\$20,601	\$18,942

### 316. PUYALLUP SCHOOL DISTRICT

## Clients and non-clients with dependents with Apple Health Care coverage, by type of coverage

Associated Apple Health Care clients and estimated medical and mental health expenditures PREPARED BY: DSHS Research and Data Analysis Division, September 2019

### Employed Apple Health Care (AHC) clients and their AHC-covered dependents

	January 2019	April 2019
Number of Employed Clients	44	43
Number Employed 0-91 Days with Firm	2	2
Number Employed 92-365 Days with Firm	5	8
Number Employed 366+ Days with Firm	37	33
Associated Apple Health Care Clients	96	91
Family Medical/Pregnant Women	5	8
Children's Medical and SCHIP	50	47
New Adult	40	35
Persons with Disabilities	1	1
Other Coverage	0	0
Monthly Medical and MH Expenditures - All Funds	\$30,382	\$28,935
General Fund-Federal	\$23,864	\$22,057
General Fund-State and Other Sources	\$6,518	\$6,879

# Non-client individuals with dependents with Apple Health Care coverage

	January 2019	April 2019
Number of Employed Non-Clients	38	39
Number Employed 0-91 Days with Firm	0	0
Number Employed 92-365 Days with Firm	2	3
Number Employed 366+ Days with Firm	36	36
Associated Apple Health Care Clients	57	58
Family Medical/Pregnant Women	0	0
Children's Medical and SCHIP	55	57
New Adult	2	1
Persons with Disabilities	0	0
Other Coverage	0	0
Monthly Medical and MH Expenditures - All Funds	\$10,891	\$10,806
General Fund-Federal	\$6,114	\$5,854
General Fund-State and Other Sources	\$4,778	\$4,952

# **TOTAL**

	January 2019	April 2019
Number of Employed Clients/Non-Clients	82	82
Number Employed 0-91 Days with Firm	2	2
Number Employed 92-365 Days with Firm	7	11
Number Employed 366+ Days with Firm	73	69
Associated Apple Health Care Clients	153	149
Family Medical/Pregnant Women	5	8
Children's Medical and SCHIP	105	104
New Adult	42	36
Persons with Disabilities	1	1
Other Coverage	0	0
Monthly Medical and MH Expenditures - All Funds	\$41,273	\$39,741
General Fund-Federal	\$29,978	\$27,911
General Fund-State and Other Sources	\$11,295	\$11,830

#### 317. THE CHEESECAKE FACTORY

## Clients and non-clients with dependents with Apple Health Care coverage, by type of coverage

Associated Apple Health Care clients and estimated medical and mental health expenditures PREPARED BY: DSHS Research and Data Analysis Division, September 2019

### Employed Apple Health Care (AHC) clients and their AHC-covered dependents

	January 2019	April 2019
Number of Employed Clients	48	46
Number Employed 0-91 Days with Firm	6	0
Number Employed 92-365 Days with Firm	18	18
Number Employed 366+ Days with Firm	24	28
Associated Apple Health Care Clients	110	97
Family Medical/Pregnant Women	11	6
Children's Medical and SCHIP	62	51
New Adult	35	38
Persons with Disabilities	2	2
Other Coverage	0	0
Monthly Medical and MH Expenditures - All Funds	\$33,512	\$30,584
General Fund-Federal	\$24,345	\$23,531
General Fund-State and Other Sources	\$9,167	\$7,052

# Non-client individuals with dependents with Apple Health Care coverage

	January 2019	April 2019
Number of Employed Non-Clients	34	35
Number Employed 0-91 Days with Firm	0	0
Number Employed 92-365 Days with Firm	3	1
Number Employed 366+ Days with Firm	31	34
Associated Apple Health Care Clients	60	59
Family Medical/Pregnant Women	0	0
Children's Medical and SCHIP	59	58
New Adult	1	1
Persons with Disabilities	0	0
Other Coverage	0	0
Monthly Medical and MH Expenditures - All Funds	\$11,035	\$10,862
General Fund-Federal	\$5,664	\$5,551
General Fund-State and Other Sources	\$5,371	\$5,311

# **TOTAL**

	January 2019	April 2019
Number of Employed Clients/Non-Clients	82	81
Number Employed 0-91 Days with Firm	6	0
Number Employed 92-365 Days with Firm	21	19
Number Employed 366+ Days with Firm	55	62
Associated Apple Health Care Clients	170	156
Family Medical/Pregnant Women	11	6
Children's Medical and SCHIP	121	109
New Adult	36	39
Persons with Disabilities	2	2
Other Coverage	0	0
Monthly Medical and MH Expenditures - All Funds	\$44,547	\$41,445
General Fund-Federal	\$30,009	\$29,082
General Fund-State and Other Sources	\$14,538	\$12,363

#### 318. CENTRAL WASHINGTON UNIVERSITY

# Clients and non-clients with dependents with Apple Health Care coverage, by type of coverage

Associated Apple Health Care clients and estimated medical and mental health expenditures PREPARED BY: DSHS Research and Data Analysis Division, September 2019

### Employed Apple Health Care (AHC) clients and their AHC-covered dependents

	January 2019	April 2019
Number of Employed Clients	66	66
Number Employed 0-91 Days with Firm	2	1
Number Employed 92-365 Days with Firm	19	17
Number Employed 366+ Days with Firm	45	48
Associated Apple Health Care Clients	79	76
Family Medical/Pregnant Women	4	8
Children's Medical and SCHIP	15	13
New Adult	58	53
Persons with Disabilities	1	1
Other Coverage	1	1
Monthly Medical and MH Expenditures - All Funds	\$31,401	\$30,591
General Fund-Federal	\$28,206	\$26,717
General Fund-State and Other Sources	\$3,195	\$3,874

# Non-client individuals with dependents with Apple Health Care coverage

	January 2019	April 2019
Number of Employed Non-Clients	15	15
Number Employed 0-91 Days with Firm	1	0
Number Employed 92-365 Days with Firm	0	2
Number Employed 366+ Days with Firm	14	13
Associated Apple Health Care Clients	16	16
Family Medical/Pregnant Women	0	0
Children's Medical and SCHIP	15	15
New Adult	0	0
Persons with Disabilities	1	1
Other Coverage	0	0
Monthly Medical and MH Expenditures - All Funds	\$3,625	\$3,634
General Fund-Federal	\$1,838	\$1,817
General Fund-State and Other Sources	\$1,786	\$1,817

# **TOTAL**

	January 2019	April 2019
Number of Employed Clients/Non-Clients	81	81
Number Employed 0-91 Days with Firm	3	1
Number Employed 92-365 Days with Firm	19	19
Number Employed 366+ Days with Firm	59	61
Associated Apple Health Care Clients	95	92
Family Medical/Pregnant Women	4	8
Children's Medical and SCHIP	30	28
New Adult	58	53
Persons with Disabilities	2	2
Other Coverage	1	1
Monthly Medical and MH Expenditures - All Funds	\$35,026	\$34,226
General Fund-Federal	\$30,044	\$28,534
General Fund-State and Other Sources	\$4,981	\$5,692

#### 318. OLYMPIC FRUIT

### Clients and non-clients with dependents with Apple Health Care coverage, by type of coverage

Associated Apple Health Care clients and estimated medical and mental health expenditures PREPARED BY: DSHS Research and Data Analysis Division, September 2019

# Employed Apple Health Care (AHC) clients and their AHC-covered dependents

	January 2019	April 2019
Number of Employed Clients	38	30
Number Employed 0-91 Days with Firm	2	1
Number Employed 92-365 Days with Firm	11	3
Number Employed 366+ Days with Firm	25	26
Associated Apple Health Care Clients	103	77
Family Medical/Pregnant Women	4	2
Children's Medical and SCHIP	61	45
New Adult	38	30
Persons with Disabilities	0	0
Other Coverage	0	0
Monthly Medical and MH Expenditures - All Funds	\$30,152	\$22,700
General Fund-Federal	\$23,316	\$17,855
General Fund-State and Other Sources	\$6,837	\$4,845

# Non-client individuals with dependents with Apple Health Care coverage

	January 2019	April 2019
Number of Employed Non-Clients	45	49
Number Employed 0-91 Days with Firm	0	0
Number Employed 92-365 Days with Firm	2	3
Number Employed 366+ Days with Firm	43	46
Associated Apple Health Care Clients	78	77
Family Medical/Pregnant Women	1	0
Children's Medical and SCHIP	77	76
New Adult	0	1
Persons with Disabilities	0	0
Other Coverage	0	0
Monthly Medical and MH Expenditures - All Funds	\$14,216	\$14,049
General Fund-Federal	\$7,537	\$7,619
General Fund-State and Other Sources	\$6,679	\$6,431

# **TOTAL**

	January 2019	April 2019
Number of Employed Clients/Non-Clients	83	79
Number Employed 0-91 Days with Firm	2	1
Number Employed 92-365 Days with Firm	13	6
Number Employed 366+ Days with Firm	68	72
Associated Apple Health Care Clients	181	154
Family Medical/Pregnant Women	5	2
Children's Medical and SCHIP	138	121
New Adult	38	31
Persons with Disabilities	0	0
Other Coverage	0	0
Monthly Medical and MH Expenditures - All Funds	\$44,368	\$36,750
General Fund-Federal	\$30,853	\$25,474
General Fund-State and Other Sources	\$13,515	\$11,276

#### 318. SECURITY INDUSTRY SPECIALISTS INC

## Clients and non-clients with dependents with Apple Health Care coverage, by type of coverage

Associated Apple Health Care clients and estimated medical and mental health expenditures PREPARED BY: DSHS Research and Data Analysis Division, September 2019

### Employed Apple Health Care (AHC) clients and their AHC-covered dependents

	January 2019	April 2019
Number of Employed Clients	61	61
Number Employed 0-91 Days with Firm	3	3
Number Employed 92-365 Days with Firm	18	20
Number Employed 366+ Days with Firm	40	38
Associated Apple Health Care Clients	108	116
Family Medical/Pregnant Women	10	11
Children's Medical and SCHIP	44	49
New Adult	54	56
Persons with Disabilities	0	0
Other Coverage	0	0
Monthly Medical and MH Expenditures - All Funds	\$36,989	\$39,262
General Fund-Federal	\$30,203	\$31,774
General Fund-State and Other Sources	\$6,786	\$7,489

# Non-client individuals with dependents with Apple Health Care coverage

	January 2019	April 2019
Number of Employed Non-Clients	22	18
Number Employed 0-91 Days with Firm	0	0
Number Employed 92-365 Days with Firm	3	2
Number Employed 366+ Days with Firm	19	16
Associated Apple Health Care Clients	53	42
Family Medical/Pregnant Women	1	0
Children's Medical and SCHIP	50	41
New Adult	2	1
Persons with Disabilities	0	0
Other Coverage	0	0
Monthly Medical and MH Expenditures - All Funds	\$10,495	\$7,960
General Fund-Federal	\$5,733	\$4,197
General Fund-State and Other Sources	\$4,762	\$3,763

## **TOTAL**

	January 2019	April 2019
Number of Employed Clients/Non-Clients	83	79
Number Employed 0-91 Days with Firm	3	3
Number Employed 92-365 Days with Firm	21	22
Number Employed 366+ Days with Firm	59	54
Associated Apple Health Care Clients	161	158
Family Medical/Pregnant Women	11	11
Children's Medical and SCHIP	94	90
New Adult	56	57
Persons with Disabilities	0	0
Other Coverage	0	0
Monthly Medical and MH Expenditures - All Funds	\$47,485	\$47,222
General Fund-Federal	\$35,937	\$35,970
General Fund-State and Other Sources	\$11,548	\$11,252

#### 321. SALLY'S BEAUTY SUPPLY

### Clients and non-clients with dependents with Apple Health Care coverage, by type of coverage

Associated Apple Health Care clients and estimated medical and mental health expenditures PREPARED BY: DSHS Research and Data Analysis Division, September 2019

### Employed Apple Health Care (AHC) clients and their AHC-covered dependents

	January 2019	April 2019
Number of Employed Clients	65	67
Number Employed 0-91 Days with Firm	3	1
Number Employed 92-365 Days with Firm	21	24
Number Employed 366+ Days with Firm	41	42
Associated Apple Health Care Clients	111	119
Family Medical/Pregnant Women	16	13
Children's Medical and SCHIP	49	55
New Adult	45	50
Persons with Disabilities	1	1
Other Coverage	0	0
Monthly Medical and MH Expenditures - All Funds	\$36,838	\$38,834
General Fund-Federal	\$28,202	\$30,285
General Fund-State and Other Sources	\$8,636	\$8,550

# Non-client individuals with dependents with Apple Health Care coverage

	January 2019	April 2019
Number of Employed Non-Clients	15	14
Number Employed 0-91 Days with Firm	0	0
Number Employed 92-365 Days with Firm	2	2
Number Employed 366+ Days with Firm	13	12
Associated Apple Health Care Clients	16	15
Family Medical/Pregnant Women	0	0
Children's Medical and SCHIP	15	14
New Adult	1	1
Persons with Disabilities	0	0
Other Coverage	0	0
Monthly Medical and MH Expenditures - All Funds	\$3,189	\$3,016
General Fund-Federal	\$1,838	\$1,725
General Fund-State and Other Sources	\$1,352	\$1,291

## **TOTAL**

	January 2019	April 2019
Number of Employed Clients/Non-Clients	80	81
Number Employed 0-91 Days with Firm	3	1
Number Employed 92-365 Days with Firm	23	26
Number Employed 366+ Days with Firm	54	54
Associated Apple Health Care Clients	127	134
Family Medical/Pregnant Women	16	13
Children's Medical and SCHIP	64	69
New Adult	46	51
Persons with Disabilities	1	1
Other Coverage	0	0
Monthly Medical and MH Expenditures - All Funds	\$40,028	\$41,850
General Fund-Federal	\$30,040	\$32,009
General Fund-State and Other Sources	\$9,988	\$9,841

#### 322. AVAMERE

### Clients and non-clients with dependents with Apple Health Care coverage, by type of coverage

Associated Apple Health Care clients and estimated medical and mental health expenditures PREPARED BY: DSHS Research and Data Analysis Division, September 2019

## Employed Apple Health Care (AHC) clients and their AHC-covered dependents

	January 2019	April 2019
Number of Employed Clients	47	52
Number Employed 0-91 Days with Firm	4	3
Number Employed 92-365 Days with Firm	15	16
Number Employed 366+ Days with Firm	28	33
Associated Apple Health Care Clients	105	119
Family Medical/Pregnant Women	15	15
Children's Medical and SCHIP	62	69
New Adult	27	33
Persons with Disabilities	1	2
Other Coverage	0	0
Monthly Medical and MH Expenditures - All Funds	\$31,245	\$36,115
General Fund-Federal	\$21,477	\$25,239
General Fund-State and Other Sources	\$9,768	\$10,876

# Non-client individuals with dependents with Apple Health Care coverage

	January 2019	April 2019
Number of Employed Non-Clients	32	29
Number Employed 0-91 Days with Firm	1	0
Number Employed 92-365 Days with Firm	2	3
Number Employed 366+ Days with Firm	29	26
Associated Apple Health Care Clients	51	46
Family Medical/Pregnant Women	0	0
Children's Medical and SCHIP	50	46
New Adult	0	0
Persons with Disabilities	1	0
Other Coverage	0	0
Monthly Medical and MH Expenditures - All Funds	\$10,004	\$8,349
General Fund-Federal	\$5,237	\$4,383
General Fund-State and Other Sources	\$4,767	\$3,966

## **TOTAL**

	January 2019	April 2019
Number of Employed Clients/Non-Clients	79	81
Number Employed 0-91 Days with Firm	5	3
Number Employed 92-365 Days with Firm	17	19
Number Employed 366+ Days with Firm	57	59
Associated Apple Health Care Clients	156	165
Family Medical/Pregnant Women	15	15
Children's Medical and SCHIP	112	115
New Adult	27	33
Persons with Disabilities	2	2
Other Coverage	0	0
Monthly Medical and MH Expenditures - All Funds	\$41,249	\$44,464
General Fund-Federal	\$26,714	\$29,622
General Fund-State and Other Sources	\$14,536	\$14,842

#### 322. PIERCE COLLEGE

### Clients and non-clients with dependents with Apple Health Care coverage, by type of coverage

Associated Apple Health Care clients and estimated medical and mental health expenditures PREPARED BY: DSHS Research and Data Analysis Division, September 2019

## Employed Apple Health Care (AHC) clients and their AHC-covered dependents

	January 2019	April 2019
Number of Employed Clients	60	65
Number Employed 0-91 Days with Firm	1	2
Number Employed 92-365 Days with Firm	12	17
Number Employed 366+ Days with Firm	47	46
Associated Apple Health Care Clients	87	95
Family Medical/Pregnant Women	9	10
Children's Medical and SCHIP	34	35
New Adult	43	47
Persons with Disabilities	0	1
Other Coverage	1	2
Monthly Medical and MH Expenditures - All Funds	\$30,089	\$33,773
General Fund-Federal	\$24,297	\$26,936
General Fund-State and Other Sources	\$5,791	\$6,837

# Non-client individuals with dependents with Apple Health Care coverage

	January 2019	April 2019
Number of Employed Non-Clients	18	17
Number Employed 0-91 Days with Firm	0	0
Number Employed 92-365 Days with Firm	1	0
Number Employed 366+ Days with Firm	17	17
Associated Apple Health Care Clients	26	22
Family Medical/Pregnant Women	0	0
Children's Medical and SCHIP	26	21
New Adult	0	0
Persons with Disabilities	0	0
Other Coverage	0	1
Monthly Medical and MH Expenditures - All Funds	\$4,743	\$4,199
General Fund-Federal	\$2,424	\$2,029
General Fund-State and Other Sources	\$2,319	\$2,170

## **TOTAL**

	January 2019	April 2019
Number of Employed Clients/Non-Clients	78	82
Number Employed 0-91 Days with Firm	1	2
Number Employed 92-365 Days with Firm	13	17
Number Employed 366+ Days with Firm	64	63
Associated Apple Health Care Clients	113	117
Family Medical/Pregnant Women	9	10
Children's Medical and SCHIP	60	56
New Adult	43	47
Persons with Disabilities	0	1
Other Coverage	1	3
Monthly Medical and MH Expenditures - All Funds	\$34,831	\$37,972
General Fund-Federal	\$26,721	\$28,965
General Fund-State and Other Sources	\$8,111	\$9,007

#### 322. SPORT CLIPS

### Clients and non-clients with dependents with Apple Health Care coverage, by type of coverage

Associated Apple Health Care clients and estimated medical and mental health expenditures PREPARED BY: DSHS Research and Data Analysis Division, September 2019

## Employed Apple Health Care (AHC) clients and their AHC-covered dependents

	January 2019	April 2019
Number of Employed Clients	55	55
Number Employed 0-91 Days with Firm	1	0
Number Employed 92-365 Days with Firm	22	15
Number Employed 366+ Days with Firm	32	40
Associated Apple Health Care Clients	149	139
Family Medical/Pregnant Women	20	16
Children's Medical and SCHIP	93	82
New Adult	36	40
Persons with Disabilities	0	1
Other Coverage	0	0
Monthly Medical and MH Expenditures - All Funds	\$42,553	\$41,037
General Fund-Federal	\$29,082	\$29,244
General Fund-State and Other Sources	\$13,471	\$11,793

# Non-client individuals with dependents with Apple Health Care coverage

	January 2019	April 2019
Number of Employed Non-Clients	24	26
Number Employed 0-91 Days with Firm	0	0
Number Employed 92-365 Days with Firm	2	5
Number Employed 366+ Days with Firm	22	21
Associated Apple Health Care Clients	33	37
Family Medical/Pregnant Women	1	1
Children's Medical and SCHIP	32	36
New Adult	0	0
Persons with Disabilities	0	0
Other Coverage	0	0
Monthly Medical and MH Expenditures - All Funds	\$6,277	\$7,019
General Fund-Federal	\$3,243	\$3,587
General Fund-State and Other Sources	\$3,034	\$3,431

## **TOTAL**

	January 2019	April 2019
Number of Employed Clients/Non-Clients	79	81
Number Employed 0-91 Days with Firm	1	0
Number Employed 92-365 Days with Firm	24	20
Number Employed 366+ Days with Firm	54	61
Associated Apple Health Care Clients	182	176
Family Medical/Pregnant Women	21	17
Children's Medical and SCHIP	125	118
New Adult	36	40
Persons with Disabilities	0	1
Other Coverage	0	0
Monthly Medical and MH Expenditures - All Funds	\$48,830	\$48,056
General Fund-Federal	\$32,325	\$32,831
General Fund-State and Other Sources	\$16,505	\$15,224

#### 325. SUNRISE STAFFING

### Clients and non-clients with dependents with Apple Health Care coverage, by type of coverage

Associated Apple Health Care clients and estimated medical and mental health expenditures PREPARED BY: DSHS Research and Data Analysis Division, September 2019

## Employed Apple Health Care (AHC) clients and their AHC-covered dependents

	January 2019	April 2019
Number of Employed Clients	64	64
Number Employed 0-91 Days with Firm	3	5
Number Employed 92-365 Days with Firm	26	23
Number Employed 366+ Days with Firm	35	36
Associated Apple Health Care Clients	114	112
Family Medical/Pregnant Women	14	11
Children's Medical and SCHIP	50	48
New Adult	49	52
Persons with Disabilities	1	1
Other Coverage	0	0
Monthly Medical and MH Expenditures - All Funds	\$38,532	\$38,159
General Fund-Federal	\$29,890	\$30,355
General Fund-State and Other Sources	\$8,641	\$7,805

# Non-client individuals with dependents with Apple Health Care coverage

	January 2019	April 2019
Number of Employed Non-Clients	17	14
Number Employed 0-91 Days with Firm	1	0
Number Employed 92-365 Days with Firm	5	2
Number Employed 366+ Days with Firm	11	12
Associated Apple Health Care Clients	26	16
Family Medical/Pregnant Women	1	0
Children's Medical and SCHIP	24	16
New Adult	0	0
Persons with Disabilities	1	0
Other Coverage	0	0
Monthly Medical and MH Expenditures - All Funds	\$5,324	\$2,879
General Fund-Federal	\$2,631	\$1,409
General Fund-State and Other Sources	\$2,693	\$1,470

## **TOTAL**

	January 2019	April 2019
Number of Employed Clients/Non-Clients	81	78
Number Employed 0-91 Days with Firm	4	5
Number Employed 92-365 Days with Firm	31	25
Number Employed 366+ Days with Firm	46	48
Associated Apple Health Care Clients	140	128
Family Medical/Pregnant Women	15	11
Children's Medical and SCHIP	74	64
New Adult	49	52
Persons with Disabilities	2	1
Other Coverage	0	0
Monthly Medical and MH Expenditures - All Funds	\$43,856	\$41,039
General Fund-Federal	\$32,522	\$31,764
General Fund-State and Other Sources	\$11,334	\$9,275

#### 326. ROY FARMS

### Clients and non-clients with dependents with Apple Health Care coverage, by type of coverage

Associated Apple Health Care clients and estimated medical and mental health expenditures PREPARED BY: DSHS Research and Data Analysis Division, September 2019

### Employed Apple Health Care (AHC) clients and their AHC-covered dependents

	January 2019	April 2019
Number of Employed Clients	12	12
Number Employed 0-91 Days with Firm	0	2
Number Employed 92-365 Days with Firm	7	4
Number Employed 366+ Days with Firm	5	6
Associated Apple Health Care Clients	28	35
Family Medical/Pregnant Women	1	3
Children's Medical and SCHIP	21	29
New Adult	6	3
Persons with Disabilities	0	0
Other Coverage	0	0
Monthly Medical and MH Expenditures - All Funds	\$6,969	\$7,945
General Fund-Federal	\$4,729	\$4,509
General Fund-State and Other Sources	\$2,240	\$3,435

# Non-client individuals with dependents with Apple Health Care coverage

	January 2019	April 2019
Number of Employed Non-Clients	69	65
Number Employed 0-91 Days with Firm	1	2
Number Employed 92-365 Days with Firm	18	9
Number Employed 366+ Days with Firm	50	54
Associated Apple Health Care Clients	126	127
Family Medical/Pregnant Women	3	2
Children's Medical and SCHIP	121	123
New Adult	2	2
Persons with Disabilities	0	0
Other Coverage	0	0
Monthly Medical and MH Expenditures - All Funds	\$23,916	\$23,828
General Fund-Federal	\$12,433	\$12,389
General Fund-State and Other Sources	\$11,483	\$11,439

## **TOTAL**

	January 2019	April 2019
Number of Employed Clients/Non-Clients	81	77
Number Employed 0-91 Days with Firm	1	4
Number Employed 92-365 Days with Firm	25	13
Number Employed 366+ Days with Firm	55	60
Associated Apple Health Care Clients	154	162
Family Medical/Pregnant Women	4	5
Children's Medical and SCHIP	142	152
New Adult	8	5
Persons with Disabilities	0	0
Other Coverage	0	0
Monthly Medical and MH Expenditures - All Funds	\$30,885	\$31,773
General Fund-Federal	\$17,161	\$16,899
General Fund-State and Other Sources	\$13,723	\$14,875

#### 327. NATIONAL FOOD CORP

### Clients and non-clients with dependents with Apple Health Care coverage, by type of coverage

Associated Apple Health Care clients and estimated medical and mental health expenditures PREPARED BY: DSHS Research and Data Analysis Division, September 2019

### Employed Apple Health Care (AHC) clients and their AHC-covered dependents

	January 2019	April 2019
Number of Employed Clients	17	14
Number Employed 0-91 Days with Firm	0	2
Number Employed 92-365 Days with Firm	7	3
Number Employed 366+ Days with Firm	10	9
Associated Apple Health Care Clients	37	27
Family Medical/Pregnant Women	6	5
Children's Medical and SCHIP	21	12
New Adult	10	9
Persons with Disabilities	0	1
Other Coverage	0	0
Monthly Medical and MH Expenditures - All Funds	\$10,962	\$9,419
General Fund-Federal	\$7,479	\$6,661
General Fund-State and Other Sources	\$3,483	\$2,758

# Non-client individuals with dependents with Apple Health Care coverage

	January 2019	April 2019
Number of Employed Non-Clients	63	63
Number Employed 0-91 Days with Firm	0	0
Number Employed 92-365 Days with Firm	9	6
Number Employed 366+ Days with Firm	54	57
Associated Apple Health Care Clients	143	135
Family Medical/Pregnant Women	2	2
Children's Medical and SCHIP	139	132
New Adult	1	0
Persons with Disabilities	0	0
Other Coverage	1	1
Monthly Medical and MH Expenditures - All Funds	\$26,776	\$25,101
General Fund-Federal	\$13,699	\$12,722
General Fund-State and Other Sources	\$13,077	\$12,379

## **TOTAL**

	January 2019	April 2019
Number of Employed Clients/Non-Clients	80	77
Number Employed 0-91 Days with Firm	0	2
Number Employed 92-365 Days with Firm	16	9
Number Employed 366+ Days with Firm	64	66
Associated Apple Health Care Clients	180	162
Family Medical/Pregnant Women	8	7
Children's Medical and SCHIP	160	144
New Adult	11	9
Persons with Disabilities	0	1
Other Coverage	1	1
Monthly Medical and MH Expenditures - All Funds	\$37,738	\$34,520
General Fund-Federal	\$21,178	\$19,383
General Fund-State and Other Sources	\$16,560	\$15,137

#### 327. TAYLOR SHELLFISH

### Clients and non-clients with dependents with Apple Health Care coverage, by type of coverage

Associated Apple Health Care clients and estimated medical and mental health expenditures PREPARED BY: DSHS Research and Data Analysis Division, September 2019

## Employed Apple Health Care (AHC) clients and their AHC-covered dependents

	January 2019	April 2019
Number of Employed Clients	40	35
Number Employed 0-91 Days with Firm	6	2
Number Employed 92-365 Days with Firm	13	11
Number Employed 366+ Days with Firm	21	22
Associated Apple Health Care Clients	78	78
Family Medical/Pregnant Women	9	7
Children's Medical and SCHIP	32	39
New Adult	37	32
Persons with Disabilities	0	0
Other Coverage	0	0
Monthly Medical and MH Expenditures - All Funds	\$26,800	\$24,897
General Fund-Federal	\$21,366	\$19,383
General Fund-State and Other Sources	\$5,434	\$5,515

# Non-client individuals with dependents with Apple Health Care coverage

	January 2019	April 2019
Number of Employed Non-Clients	43	39
Number Employed 0-91 Days with Firm	1	0
Number Employed 92-365 Days with Firm	5	2
Number Employed 366+ Days with Firm	37	37
Associated Apple Health Care Clients	80	73
Family Medical/Pregnant Women	1	0
Children's Medical and SCHIP	76	71
New Adult	3	2
Persons with Disabilities	0	0
Other Coverage	0	0
Monthly Medical and MH Expenditures - All Funds	\$15,380	\$13,574
General Fund-Federal	\$8,448	\$7,115
General Fund-State and Other Sources	\$6,932	\$6,459

## **TOTAL**

	January 2019	April 2019
Number of Employed Clients/Non-Clients	83	74
Number Employed 0-91 Days with Firm	7	2
Number Employed 92-365 Days with Firm	18	13
Number Employed 366+ Days with Firm	58	59
Associated Apple Health Care Clients	158	151
Family Medical/Pregnant Women	10	7
Children's Medical and SCHIP	108	110
New Adult	40	34
Persons with Disabilities	0	0
Other Coverage	0	0
Monthly Medical and MH Expenditures - All Funds	\$42,181	\$38,471
General Fund-Federal	\$29,814	\$26,497
General Fund-State and Other Sources	\$12,367	\$11,974

#### 329. BELLINGHAM SCHOOL DISTRICT

### Clients and non-clients with dependents with Apple Health Care coverage, by type of coverage

Associated Apple Health Care clients and estimated medical and mental health expenditures PREPARED BY: DSHS Research and Data Analysis Division, September 2019

### Employed Apple Health Care (AHC) clients and their AHC-covered dependents

	January 2019	April 2019
Number of Employed Clients	41	42
Number Employed 0-91 Days with Firm	4	2
Number Employed 92-365 Days with Firm	5	7
Number Employed 366+ Days with Firm	32	33
Associated Apple Health Care Clients	71	82
Family Medical/Pregnant Women	5	5
Children's Medical and SCHIP	27	34
New Adult	39	43
Persons with Disabilities	0	0
Other Coverage	0	0
Monthly Medical and MH Expenditures - All Funds	\$24,831	\$27,920
General Fund-Federal	\$20,872	\$23,284
General Fund-State and Other Sources	\$3,959	\$4,636

# Non-client individuals with dependents with Apple Health Care coverage

	January 2019	April 2019
Number of Employed Non-Clients	36	37
Number Employed 0-91 Days with Firm	0	0
Number Employed 92-365 Days with Firm	1	1
Number Employed 366+ Days with Firm	35	36
Associated Apple Health Care Clients	53	50
Family Medical/Pregnant Women	1	1
Children's Medical and SCHIP	51	48
New Adult	1	1
Persons with Disabilities	0	0
Other Coverage	0	0
Monthly Medical and MH Expenditures - All Funds	\$10,002	\$9,471
General Fund-Federal	\$5,895	\$5,578
General Fund-State and Other Sources	\$4,106	\$3,893

## **TOTAL**

	January 2019	April 2019
Number of Employed Clients/Non-Clients	77	79
Number Employed 0-91 Days with Firm	4	2
Number Employed 92-365 Days with Firm	6	8
Number Employed 366+ Days with Firm	67	69
Associated Apple Health Care Clients	124	132
Family Medical/Pregnant Women	6	6
Children's Medical and SCHIP	78	82
New Adult	40	44
Persons with Disabilities	0	0
Other Coverage	0	0
Monthly Medical and MH Expenditures - All Funds	\$34,833	\$37,391
General Fund-Federal	\$26,767	\$28,861
General Fund-State and Other Sources	\$8,066	\$8,529

#### **329. FOREVER 21**

### Clients and non-clients with dependents with Apple Health Care coverage, by type of coverage

Associated Apple Health Care clients and estimated medical and mental health expenditures PREPARED BY: DSHS Research and Data Analysis Division, September 2019

## Employed Apple Health Care (AHC) clients and their AHC-covered dependents

	January 2019	April 2019
Number of Employed Clients	66	75
Number Employed 0-91 Days with Firm	3	10
Number Employed 92-365 Days with Firm	17	19
Number Employed 366+ Days with Firm	46	46
Associated Apple Health Care Clients	75	89
Family Medical/Pregnant Women	7	12
Children's Medical and SCHIP	18	26
New Adult	42	43
Persons with Disabilities	8	8
Other Coverage	0	0
Monthly Medical and MH Expenditures - All Funds	\$32,105	\$36,085
General Fund-Federal	\$25,211	\$27,309
General Fund-State and Other Sources	\$6,893	\$8,775

# Non-client individuals with dependents with Apple Health Care coverage

	January 2019	April 2019
Number of Employed Non-Clients	9	6
Number Employed 0-91 Days with Firm	1	0
Number Employed 92-365 Days with Firm	2	2
Number Employed 366+ Days with Firm	6	4
Associated Apple Health Care Clients	12	6
Family Medical/Pregnant Women	0	0
Children's Medical and SCHIP	12	6
New Adult	0	0
Persons with Disabilities	0	0
Other Coverage	0	0
Monthly Medical and MH Expenditures - All Funds	\$2,179	\$1,080
General Fund-Federal	\$1,142	\$592
General Fund-State and Other Sources	\$1,037	\$488

## **TOTAL**

	January 2019	April 2019
Number of Employed Clients/Non-Clients	75	81
Number Employed 0-91 Days with Firm	4	10
Number Employed 92-365 Days with Firm	19	21
Number Employed 366+ Days with Firm	52	50
Associated Apple Health Care Clients	87	95
Family Medical/Pregnant Women	7	12
Children's Medical and SCHIP	30	32
New Adult	42	43
Persons with Disabilities	8	8
Other Coverage	0	0
Monthly Medical and MH Expenditures - All Funds	\$34,283	\$37,165
General Fund-Federal	\$26,353	\$27,901
General Fund-State and Other Sources	\$7,931	\$9,263

#### 329. LOWER COLUMBIA COLLEGE

### Clients and non-clients with dependents with Apple Health Care coverage, by type of coverage

Associated Apple Health Care clients and estimated medical and mental health expenditures PREPARED BY: DSHS Research and Data Analysis Division, September 2019

## Employed Apple Health Care (AHC) clients and their AHC-covered dependents

	January 2019	April 2019
Number of Employed Clients	60	55
Number Employed 0-91 Days with Firm	2	2
Number Employed 92-365 Days with Firm	16	10
Number Employed 366+ Days with Firm	42	43
Associated Apple Health Care Clients	109	106
Family Medical/Pregnant Women	16	13
Children's Medical and SCHIP	50	51
New Adult	43	42
Persons with Disabilities	0	0
Other Coverage	0	0
Monthly Medical and MH Expenditures - All Funds	\$35,842	\$34,212
General Fund-Federal	\$27,245	\$26,213
General Fund-State and Other Sources	\$8,597	\$7,999

# Non-client individuals with dependents with Apple Health Care coverage

	January 2019	April 2019
Number of Employed Non-Clients	20	21
Number Employed 0-91 Days with Firm	0	0
Number Employed 92-365 Days with Firm	0	0
Number Employed 366+ Days with Firm	20	21
Associated Apple Health Care Clients	28	27
Family Medical/Pregnant Women	0	0
Children's Medical and SCHIP	27	26
New Adult	1	1
Persons with Disabilities	0	0
Other Coverage	0	0
Monthly Medical and MH Expenditures - All Funds	\$5,387	\$5,204
General Fund-Federal	\$2,936	\$2,845
General Fund-State and Other Sources	\$2,451	\$2,359

## **TOTAL**

	January 2019	April 2019
Number of Employed Clients/Non-Clients	80	76
Number Employed 0-91 Days with Firm	2	2
Number Employed 92-365 Days with Firm	16	10
Number Employed 366+ Days with Firm	62	64
Associated Apple Health Care Clients	137	133
Family Medical/Pregnant Women	16	13
Children's Medical and SCHIP	77	77
New Adult	44	43
Persons with Disabilities	0	0
Other Coverage	0	0
Monthly Medical and MH Expenditures - All Funds	\$41,229	\$39,416
General Fund-Federal	\$30,181	\$29,058
General Fund-State and Other Sources	\$11,048	\$10,358

#### 332. DEL MONTE

### Clients and non-clients with dependents with Apple Health Care coverage, by type of coverage

Associated Apple Health Care clients and estimated medical and mental health expenditures PREPARED BY: DSHS Research and Data Analysis Division, September 2019

## Employed Apple Health Care (AHC) clients and their AHC-covered dependents

	January 2019	April 2019
Number of Employed Clients	54	51
Number Employed 0-91 Days with Firm	0	2
Number Employed 92-365 Days with Firm	15	10
Number Employed 366+ Days with Firm	39	39
Associated Apple Health Care Clients	95	100
Family Medical/Pregnant Women	7	5
Children's Medical and SCHIP	40	44
New Adult	48	51
Persons with Disabilities	0	0
Other Coverage	0	0
Monthly Medical and MH Expenditures - All Funds	\$32,185	\$33,365
General Fund-Federal	\$26,500	\$27,741
General Fund-State and Other Sources	\$5,685	\$5,624

# Non-client individuals with dependents with Apple Health Care coverage

	January 2019	April 2019
Number of Employed Non-Clients	27	23
Number Employed 0-91 Days with Firm	0	1
Number Employed 92-365 Days with Firm	3	0
Number Employed 366+ Days with Firm	24	22
Associated Apple Health Care Clients	44	39
Family Medical/Pregnant Women	1	1
Children's Medical and SCHIP	42	37
New Adult	1	1
Persons with Disabilities	0	0
Other Coverage	0	0
Monthly Medical and MH Expenditures - All Funds	\$8,462	\$7,546
General Fund-Federal	\$4,652	\$4,194
General Fund-State and Other Sources	\$3,810	\$3,353

## **TOTAL**

	January 2019	April 2019
Number of Employed Clients/Non-Clients	81	74
Number Employed 0-91 Days with Firm	0	3
Number Employed 92-365 Days with Firm	18	10
Number Employed 366+ Days with Firm	63	61
Associated Apple Health Care Clients	139	139
Family Medical/Pregnant Women	8	6
Children's Medical and SCHIP	82	81
New Adult	49	52
Persons with Disabilities	0	0
Other Coverage	0	0
Monthly Medical and MH Expenditures - All Funds	\$40,647	\$40,912
General Fund-Federal	\$31,152	\$31,935
General Fund-State and Other Sources	\$9,495	\$8,977

#### 333. BOB'S BURGERS AND BREWS

### Clients and non-clients with dependents with Apple Health Care coverage, by type of coverage

Associated Apple Health Care clients and estimated medical and mental health expenditures PREPARED BY: DSHS Research and Data Analysis Division, September 2019

### Employed Apple Health Care (AHC) clients and their AHC-covered dependents

	January 2019	April 2019
Number of Employed Clients	54	44
Number Employed 0-91 Days with Firm	2	1
Number Employed 92-365 Days with Firm	9	8
Number Employed 366+ Days with Firm	43	35
Associated Apple Health Care Clients	67	66
Family Medical/Pregnant Women	9	8
Children's Medical and SCHIP	22	26
New Adult	34	30
Persons with Disabilities	2	2
Other Coverage	0	0
Monthly Medical and MH Expenditures - All Funds	\$25,246	\$23,718
General Fund-Federal	\$19,995	\$18,364
General Fund-State and Other Sources	\$5,251	\$5,354

# Non-client individuals with dependents with Apple Health Care coverage

	January 2019	April 2019
Number of Employed Non-Clients	28	28
Number Employed 0-91 Days with Firm	0	0
Number Employed 92-365 Days with Firm	3	1
Number Employed 366+ Days with Firm	25	27
Associated Apple Health Care Clients	40	40
Family Medical/Pregnant Women	1	1
Children's Medical and SCHIP	39	39
New Adult	0	0
Persons with Disabilities	0	0
Other Coverage	0	0
Monthly Medical and MH Expenditures - All Funds	\$7,502	\$7,530
General Fund-Federal	\$4,012	\$3,948
General Fund-State and Other Sources	\$3,491	\$3,583

## **TOTAL**

	January 2019	April 2019
Number of Employed Clients/Non-Clients	82	72
Number Employed 0-91 Days with Firm	2	1
Number Employed 92-365 Days with Firm	12	9
Number Employed 366+ Days with Firm	68	62
Associated Apple Health Care Clients	107	106
Family Medical/Pregnant Women	10	9
Children's Medical and SCHIP	61	65
New Adult	34	30
Persons with Disabilities	2	2
Other Coverage	0	0
Monthly Medical and MH Expenditures - All Funds	\$32,748	\$31,248
General Fund-Federal	\$24,007	\$22,311
General Fund-State and Other Sources	\$8,741	\$8,937

#### 333. FIRST CHOICE

### Clients and non-clients with dependents with Apple Health Care coverage, by type of coverage

Associated Apple Health Care clients and estimated medical and mental health expenditures PREPARED BY: DSHS Research and Data Analysis Division, September 2019

## Employed Apple Health Care (AHC) clients and their AHC-covered dependents

	January 2019	April 2019
Number of Employed Clients	58	59
Number Employed 0-91 Days with Firm	8	4
Number Employed 92-365 Days with Firm	15	17
Number Employed 366+ Days with Firm	35	38
Associated Apple Health Care Clients	99	92
Family Medical/Pregnant Women	17	19
Children's Medical and SCHIP	45	39
New Adult	34	32
Persons with Disabilities	3	2
Other Coverage	0	0
Monthly Medical and MH Expenditures - All Funds	\$33,291	\$31,310
General Fund-Federal	\$23,904	\$22,480
General Fund-State and Other Sources	\$9,387	\$8,830

# Non-client individuals with dependents with Apple Health Care coverage

	January 2019	April 2019
Number of Employed Non-Clients	18	19
Number Employed 0-91 Days with Firm	1	2
Number Employed 92-365 Days with Firm	6	3
Number Employed 366+ Days with Firm	11	14
Associated Apple Health Care Clients	18	24
Family Medical/Pregnant Women	0	0
Children's Medical and SCHIP	18	24
New Adult	0	0
Persons with Disabilities	0	0
Other Coverage	0	0
Monthly Medical and MH Expenditures - All Funds	\$3,268	\$4,376
General Fund-Federal	\$1,712	\$2,240
General Fund-State and Other Sources	\$1,556	\$2,136

## **TOTAL**

	January 2019	April 2019
Number of Employed Clients/Non-Clients	76	78
Number Employed 0-91 Days with Firm	9	6
Number Employed 92-365 Days with Firm	21	20
Number Employed 366+ Days with Firm	46	52
Associated Apple Health Care Clients	117	116
Family Medical/Pregnant Women	17	19
Children's Medical and SCHIP	63	63
New Adult	34	32
Persons with Disabilities	3	2
Other Coverage	0	0
Monthly Medical and MH Expenditures - All Funds	\$36,560	\$35,686
General Fund-Federal	\$25,617	\$24,720
General Fund-State and Other Sources	\$10,943	\$10,966

#### 333. NORTH THURSTON SCHOOL DISTRICT

## Clients and non-clients with dependents with Apple Health Care coverage, by type of coverage

Associated Apple Health Care clients and estimated medical and mental health expenditures PREPARED BY: DSHS Research and Data Analysis Division, September 2019

## Employed Apple Health Care (AHC) clients and their AHC-covered dependents

	January 2019	April 2019
Number of Employed Clients	38	42
Number Employed 0-91 Days with Firm	1	0
Number Employed 92-365 Days with Firm	9	11
Number Employed 366+ Days with Firm	28	31
Associated Apple Health Care Clients	97	106
Family Medical/Pregnant Women	18	13
Children's Medical and SCHIP	56	61
New Adult	23	32
Persons with Disabilities	0	0
Other Coverage	0	0
Monthly Medical and MH Expenditures - All Funds	\$28,814	\$31,526
General Fund-Federal	\$19,394	\$22,702
General Fund-State and Other Sources	\$9,420	\$8,825

# Non-client individuals with dependents with Apple Health Care coverage

	January 2019	April 2019
Number of Employed Non-Clients	37	37
Number Employed 0-91 Days with Firm	1	1
Number Employed 92-365 Days with Firm	0	0
Number Employed 366+ Days with Firm	36	36
Associated Apple Health Care Clients	54	57
Family Medical/Pregnant Women	0	0
Children's Medical and SCHIP	52	55
New Adult	2	2
Persons with Disabilities	0	0
Other Coverage	0	0
Monthly Medical and MH Expenditures - All Funds	\$10,314	\$10,891
General Fund-Federal	\$5,903	\$6,114
General Fund-State and Other Sources	\$4,411	\$4,778

## **TOTAL**

	January 2019	April 2019
Number of Employed Clients/Non-Clients	75	79
Number Employed 0-91 Days with Firm	2	1
Number Employed 92-365 Days with Firm	9	11
Number Employed 366+ Days with Firm	64	67
Associated Apple Health Care Clients	151	163
Family Medical/Pregnant Women	18	13
Children's Medical and SCHIP	108	116
New Adult	25	34
Persons with Disabilities	0	0
Other Coverage	0	0
Monthly Medical and MH Expenditures - All Funds	\$39,128	\$42,418
General Fund-Federal	\$25,297	\$28,816
General Fund-State and Other Sources	\$13,830	\$13,602

#### 333. ROCHE FRUIT

### Clients and non-clients with dependents with Apple Health Care coverage, by type of coverage

Associated Apple Health Care clients and estimated medical and mental health expenditures PREPARED BY: DSHS Research and Data Analysis Division, September 2019

## Employed Apple Health Care (AHC) clients and their AHC-covered dependents

	January 2019	April 2019
Number of Employed Clients	33	31
Number Employed 0-91 Days with Firm	1	0
Number Employed 92-365 Days with Firm	10	8
Number Employed 366+ Days with Firm	22	23
Associated Apple Health Care Clients	94	83
Family Medical/Pregnant Women	7	6
Children's Medical and SCHIP	57	50
New Adult	30	27
Persons with Disabilities	0	0
Other Coverage	0	0
Monthly Medical and MH Expenditures - All Funds	\$27,167	\$24,076
General Fund-Federal	\$20,088	\$17,892
General Fund-State and Other Sources	\$7,079	\$6,184

# Non-client individuals with dependents with Apple Health Care coverage

	January 2019	April 2019
Number of Employed Non-Clients	46	44
Number Employed 0-91 Days with Firm	1	0
Number Employed 92-365 Days with Firm	6	5
Number Employed 366+ Days with Firm	39	39
Associated Apple Health Care Clients	84	82
Family Medical/Pregnant Women	4	3
Children's Medical and SCHIP	77	76
New Adult	1	2
Persons with Disabilities	1	1
Other Coverage	1	0
Monthly Medical and MH Expenditures - All Funds	\$17,286	\$16,776
General Fund-Federal	\$8,657	\$8,611
General Fund-State and Other Sources	\$8,629	\$8,164

## **TOTAL**

	January 2019	April 2019
Number of Employed Clients/Non-Clients	79	75
Number Employed 0-91 Days with Firm	2	0
Number Employed 92-365 Days with Firm	16	13
Number Employed 366+ Days with Firm	61	62
Associated Apple Health Care Clients	178	165
Family Medical/Pregnant Women	11	9
Children's Medical and SCHIP	134	126
New Adult	31	29
Persons with Disabilities	1	1
Other Coverage	1	0
Monthly Medical and MH Expenditures - All Funds	\$44,453	\$40,852
General Fund-Federal	\$28,746	\$26,504
General Fund-State and Other Sources	\$15,708	\$14,348

#### 337. TRAVIS PATTERN

### Clients and non-clients with dependents with Apple Health Care coverage, by type of coverage

Associated Apple Health Care clients and estimated medical and mental health expenditures PREPARED BY: DSHS Research and Data Analysis Division, September 2019

## Employed Apple Health Care (AHC) clients and their AHC-covered dependents

	January 2019	April 2019
Number of Employed Clients	25	25
Number Employed 0-91 Days with Firm	1	5
Number Employed 92-365 Days with Firm	6	1
Number Employed 366+ Days with Firm	18	19
Associated Apple Health Care Clients	78	79
Family Medical/Pregnant Women	5	5
Children's Medical and SCHIP	40	42
New Adult	33	32
Persons with Disabilities	0	0
Other Coverage	0	0
Monthly Medical and MH Expenditures - All Funds	\$24,501	\$24,416
General Fund-Federal	\$19,406	\$19,147
General Fund-State and Other Sources	\$5,095	\$5,269

# Non-client individuals with dependents with Apple Health Care coverage

	January 2019	April 2019
Number of Employed Non-Clients	51	51
Number Employed 0-91 Days with Firm	0	2
Number Employed 92-365 Days with Firm	7	5
Number Employed 366+ Days with Firm	44	44
Associated Apple Health Care Clients	111	109
Family Medical/Pregnant Women	1	2
Children's Medical and SCHIP	103	101
New Adult	5	4
Persons with Disabilities	2	2
Other Coverage	0	0
Monthly Medical and MH Expenditures - All Funds	\$23,256	\$22,863
General Fund-Federal	\$12,973	\$12,638
General Fund-State and Other Sources	\$10,283	\$10,226

## **TOTAL**

	January 2019	April 2019
Number of Employed Clients/Non-Clients	76	76
Number Employed 0-91 Days with Firm	1	7
Number Employed 92-365 Days with Firm	13	6
Number Employed 366+ Days with Firm	62	63
Associated Apple Health Care Clients	189	188
Family Medical/Pregnant Women	6	7
Children's Medical and SCHIP	143	143
New Adult	38	36
Persons with Disabilities	2	2
Other Coverage	0	0
Monthly Medical and MH Expenditures - All Funds	\$47,757	\$47,279
General Fund-Federal	\$32,379	\$31,784
General Fund-State and Other Sources	\$15,378	\$15,495

#### 338. IMPERIAL FORCES

### Clients and non-clients with dependents with Apple Health Care coverage, by type of coverage

Associated Apple Health Care clients and estimated medical and mental health expenditures PREPARED BY: DSHS Research and Data Analysis Division, September 2019

## Employed Apple Health Care (AHC) clients and their AHC-covered dependents

	January 2019	April 2019
Number of Employed Clients	78	71
Number Employed 0-91 Days with Firm	5	2
Number Employed 92-365 Days with Firm	37	37
Number Employed 366+ Days with Firm	36	32
Associated Apple Health Care Clients	81	71
Family Medical/Pregnant Women	4	0
Children's Medical and SCHIP	6	4
New Adult	69	66
Persons with Disabilities	2	1
Other Coverage	0	0
Monthly Medical and MH Expenditures - All Funds	\$35,857	\$31,434
General Fund-Federal	\$32,890	\$30,027
General Fund-State and Other Sources	\$2,967	\$1,406

# Non-client individuals with dependents with Apple Health Care coverage

	January 2019	April 2019
Number of Employed Non-Clients	1	1
Number Employed 0-91 Days with Firm	1	0
Number Employed 92-365 Days with Firm	0	1
Number Employed 366+ Days with Firm	0	0
Associated Apple Health Care Clients	0	0
Family Medical/Pregnant Women	0	0
Children's Medical and SCHIP	0	0
New Adult	0	0
Persons with Disabilities	0	0
Other Coverage	0	0
Monthly Medical and MH Expenditures - All Funds	\$0	\$0
General Fund-Federal	\$0	\$0
General Fund-State and Other Sources	\$0	\$0

## **TOTAL**

	January 2019	April 2019
Number of Employed Clients/Non-Clients	79	72
Number Employed 0-91 Days with Firm	6	2
Number Employed 92-365 Days with Firm	37	38
Number Employed 366+ Days with Firm	36	32
Associated Apple Health Care Clients	81	71
Family Medical/Pregnant Women	4	0
Children's Medical and SCHIP	6	4
New Adult	69	66
Persons with Disabilities	2	1
Other Coverage	0	0
Monthly Medical and MH Expenditures - All Funds	\$35,857	\$31,434
General Fund-Federal	\$32,890	\$30,027
General Fund-State and Other Sources	\$2,967	\$1,406

#### 338. LIFE WORKS

### Clients and non-clients with dependents with Apple Health Care coverage, by type of coverage

Associated Apple Health Care clients and estimated medical and mental health expenditures PREPARED BY: DSHS Research and Data Analysis Division, September 2019

## Employed Apple Health Care (AHC) clients and their AHC-covered dependents

	January 2019	April 2019
Number of Employed Clients	56	49
Number Employed 0-91 Days with Firm	3	2
Number Employed 92-365 Days with Firm	8	6
Number Employed 366+ Days with Firm	45	41
Associated Apple Health Care Clients	131	112
Family Medical/Pregnant Women	7	7
Children's Medical and SCHIP	69	59
New Adult	39	32
Persons with Disabilities	16	14
Other Coverage	0	0
Monthly Medical and MH Expenditures - All Funds	\$47,021	\$40,254
General Fund-Federal	\$31,967	\$27,065
General Fund-State and Other Sources	\$15,054	\$13,188

# Non-client individuals with dependents with Apple Health Care coverage

	January 2019	April 2019
Number of Employed Non-Clients	23	23
Number Employed 0-91 Days with Firm	1	1
Number Employed 92-365 Days with Firm	5	2
Number Employed 366+ Days with Firm	17	20
Associated Apple Health Care Clients	24	24
Family Medical/Pregnant Women	0	0
Children's Medical and SCHIP	24	24
New Adult	0	0
Persons with Disabilities	0	0
Other Coverage	0	0
Monthly Medical and MH Expenditures - All Funds	\$4,376	\$4,386
General Fund-Federal	\$2,240	\$2,219
General Fund-State and Other Sources	\$2,136	\$2,167

## **TOTAL**

	January 2019	April 2019
Number of Employed Clients/Non-Clients	79	72
Number Employed 0-91 Days with Firm	4	3
Number Employed 92-365 Days with Firm	13	8
Number Employed 366+ Days with Firm	62	61
Associated Apple Health Care Clients	155	136
Family Medical/Pregnant Women	7	7
Children's Medical and SCHIP	93	83
New Adult	39	32
Persons with Disabilities	16	14
Other Coverage	0	0
Monthly Medical and MH Expenditures - All Funds	\$51,398	\$44,639
General Fund-Federal	\$34,207	\$29,284
General Fund-State and Other Sources	\$17,190	\$15,355

#### 338. THE CLEANING AUTHORITY

### Clients and non-clients with dependents with Apple Health Care coverage, by type of coverage

Associated Apple Health Care clients and estimated medical and mental health expenditures PREPARED BY: DSHS Research and Data Analysis Division, September 2019

## Employed Apple Health Care (AHC) clients and their AHC-covered dependents

	January 2019	April 2019
Number of Employed Clients	49	42
Number Employed 0-91 Days with Firm	6	2
Number Employed 92-365 Days with Firm	16	14
Number Employed 366+ Days with Firm	27	26
Associated Apple Health Care Clients	111	97
Family Medical/Pregnant Women	17	13
Children's Medical and SCHIP	59	53
New Adult	34	31
Persons with Disabilities	1	0
Other Coverage	0	0
Monthly Medical and MH Expenditures - All Funds	\$34,687	\$29,549
General Fund-Federal	\$24,763	\$21,492
General Fund-State and Other Sources	\$9,924	\$8,058

# Non-client individuals with dependents with Apple Health Care coverage

	January 2019	April 2019
Number of Employed Non-Clients	28	32
Number Employed 0-91 Days with Firm	1	1
Number Employed 92-365 Days with Firm	4	3
Number Employed 366+ Days with Firm	23	28
Associated Apple Health Care Clients	41	45
Family Medical/Pregnant Women	0	0
Children's Medical and SCHIP	41	45
New Adult	0	0
Persons with Disabilities	0	0
Other Coverage	0	0
Monthly Medical and MH Expenditures - All Funds	\$7,448	\$8,140
General Fund-Federal	\$3,720	\$4,009
General Fund-State and Other Sources	\$3,729	\$4,131

## **TOTAL**

	January 2019	April 2019
Number of Employed Clients/Non-Clients	77	74
Number Employed 0-91 Days with Firm	7	3
Number Employed 92-365 Days with Firm	20	17
Number Employed 366+ Days with Firm	50	54
Associated Apple Health Care Clients	152	142
Family Medical/Pregnant Women	17	13
Children's Medical and SCHIP	100	98
New Adult	34	31
Persons with Disabilities	1	0
Other Coverage	0	0
Monthly Medical and MH Expenditures - All Funds	\$42,135	\$37,689
General Fund-Federal	\$28,483	\$25,500
General Fund-State and Other Sources	\$13,653	\$12,189

#### 338. TOPPENISH SCHOOL DISTRICT

### Clients and non-clients with dependents with Apple Health Care coverage, by type of coverage

Associated Apple Health Care clients and estimated medical and mental health expenditures PREPARED BY: DSHS Research and Data Analysis Division, September 2019

### Employed Apple Health Care (AHC) clients and their AHC-covered dependents

	January 2019	April 2019
Number of Employed Clients	40	45
Number Employed 0-91 Days with Firm	3	1
Number Employed 92-365 Days with Firm	10	11
Number Employed 366+ Days with Firm	27	33
Associated Apple Health Care Clients	72	89
Family Medical/Pregnant Women	5	4
Children's Medical and SCHIP	43	53
New Adult	23	31
Persons with Disabilities	1	1
Other Coverage	0	0
Monthly Medical and MH Expenditures - All Funds	\$21,392	\$26,384
General Fund-Federal	\$15,761	\$19,992
General Fund-State and Other Sources	\$5,631	\$6,392

# Non-client individuals with dependents with Apple Health Care coverage

	January 2019	April 2019
Number of Employed Non-Clients	32	34
Number Employed 0-91 Days with Firm	0	2
Number Employed 92-365 Days with Firm	0	0
Number Employed 366+ Days with Firm	32	32
Associated Apple Health Care Clients	47	50
Family Medical/Pregnant Women	0	0
Children's Medical and SCHIP	46	49
New Adult	1	1
Persons with Disabilities	0	0
Other Coverage	0	0
Monthly Medical and MH Expenditures - All Funds	\$8,820	\$9,369
General Fund-Federal	\$4,783	\$5,058
General Fund-State and Other Sources	\$4,037	\$4,311

## **TOTAL**

	January 2019	April 2019
Number of Employed Clients/Non-Clients	72	79
Number Employed 0-91 Days with Firm	3	3
Number Employed 92-365 Days with Firm	10	11
Number Employed 366+ Days with Firm	59	65
Associated Apple Health Care Clients	119	139
Family Medical/Pregnant Women	5	4
Children's Medical and SCHIP	89	102
New Adult	24	32
Persons with Disabilities	1	1
Other Coverage	0	0
Monthly Medical and MH Expenditures - All Funds	\$30,212	\$35,753
General Fund-Federal	\$20,545	\$25,050
General Fund-State and Other Sources	\$9,668	\$10,703

#### 338. TOYS 'R' US

### Clients and non-clients with dependents with Apple Health Care coverage, by type of coverage

Associated Apple Health Care clients and estimated medical and mental health expenditures PREPARED BY: DSHS Research and Data Analysis Division, September 2019

## Employed Apple Health Care (AHC) clients and their AHC-covered dependents

	January 2019	April 2019
Number of Employed Clients	52	44
Number Employed 0-91 Days with Firm	0	0
Number Employed 92-365 Days with Firm	1	0
Number Employed 366+ Days with Firm	51	44
Associated Apple Health Care Clients	75	65
Family Medical/Pregnant Women	6	3
Children's Medical and SCHIP	26	23
New Adult	41	37
Persons with Disabilities	2	2
Other Coverage	0	0
Monthly Medical and MH Expenditures - All Funds	\$27,779	\$24,043
General Fund-Federal	\$22,780	\$20,096
General Fund-State and Other Sources	\$5,000	\$3,947

# Non-client individuals with dependents with Apple Health Care coverage

	January 2019	April 2019
Number of Employed Non-Clients	29	26
Number Employed 0-91 Days with Firm	0	0
Number Employed 92-365 Days with Firm	0	0
Number Employed 366+ Days with Firm	29	26
Associated Apple Health Care Clients	39	37
Family Medical/Pregnant Women	2	0
Children's Medical and SCHIP	37	37
New Adult	0	0
Persons with Disabilities	0	0
Other Coverage	0	0
Monthly Medical and MH Expenditures - All Funds	\$7,618	\$6,710
General Fund-Federal	\$3,991	\$3,538
General Fund-State and Other Sources	\$3,627	\$3,173

## **TOTAL**

	January 2019	April 2019
Number of Employed Clients/Non-Clients	81	70
Number Employed 0-91 Days with Firm	0	0
Number Employed 92-365 Days with Firm	1	0
Number Employed 366+ Days with Firm	80	70
Associated Apple Health Care Clients	114	102
Family Medical/Pregnant Women	8	3
Children's Medical and SCHIP	63	60
New Adult	41	37
Persons with Disabilities	2	2
Other Coverage	0	0
Monthly Medical and MH Expenditures - All Funds	\$35,397	\$30,753
General Fund-Federal	\$26,771	\$23,634
General Fund-State and Other Sources	\$8,626	\$7,119

#### 338. TWIN CITY FOODS INC

### Clients and non-clients with dependents with Apple Health Care coverage, by type of coverage

Associated Apple Health Care clients and estimated medical and mental health expenditures PREPARED BY: DSHS Research and Data Analysis Division, September 2019

## Employed Apple Health Care (AHC) clients and their AHC-covered dependents

	January 2019	April 2019
Number of Employed Clients	46	44
Number Employed 0-91 Days with Firm	2	7
Number Employed 92-365 Days with Firm	17	11
Number Employed 366+ Days with Firm	27	26
Associated Apple Health Care Clients	108	107
Family Medical/Pregnant Women	13	12
Children's Medical and SCHIP	57	60
New Adult	38	35
Persons with Disabilities	0	0
Other Coverage	0	0
Monthly Medical and MH Expenditures - All Funds	\$33,504	\$32,244
General Fund-Federal	\$24,991	\$23,711
General Fund-State and Other Sources	\$8,512	\$8,533

# Non-client individuals with dependents with Apple Health Care coverage

	January 2019	April 2019
Number of Employed Non-Clients	31	30
Number Employed 0-91 Days with Firm	1	2
Number Employed 92-365 Days with Firm	2	3
Number Employed 366+ Days with Firm	28	25
Associated Apple Health Care Clients	60	55
Family Medical/Pregnant Women	0	2
Children's Medical and SCHIP	55	48
New Adult	4	4
Persons with Disabilities	1	1
Other Coverage	0	0
Monthly Medical and MH Expenditures - All Funds	\$12,650	\$12,304
General Fund-Federal	\$7,344	\$7,093
General Fund-State and Other Sources	\$5,306	\$5,211

## **TOTAL**

	January 2019	April 2019
Number of Employed Clients/Non-Clients	77	74
Number Employed 0-91 Days with Firm	3	9
Number Employed 92-365 Days with Firm	19	14
Number Employed 366+ Days with Firm	55	51
Associated Apple Health Care Clients	168	162
Family Medical/Pregnant Women	13	14
Children's Medical and SCHIP	112	108
New Adult	42	39
Persons with Disabilities	1	1
Other Coverage	0	0
Monthly Medical and MH Expenditures - All Funds	\$46,154	\$44,548
General Fund-Federal	\$32,336	\$30,804
General Fund-State and Other Sources	\$13,818	\$13,744

#### 338. U-HAUL

### Clients and non-clients with dependents with Apple Health Care coverage, by type of coverage

Associated Apple Health Care clients and estimated medical and mental health expenditures PREPARED BY: DSHS Research and Data Analysis Division, September 2019

## Employed Apple Health Care (AHC) clients and their AHC-covered dependents

	January 2019	April 2019
Number of Employed Clients	58	57
Number Employed 0-91 Days with Firm	2	7
Number Employed 92-365 Days with Firm	23	14
Number Employed 366+ Days with Firm	33	36
Associated Apple Health Care Clients	87	81
Family Medical/Pregnant Women	8	7
Children's Medical and SCHIP	31	28
New Adult	43	41
Persons with Disabilities	4	4
Other Coverage	1	1
Monthly Medical and MH Expenditures - All Funds	\$32,633	\$30,689
General Fund-Federal	\$25,570	\$24,268
General Fund-State and Other Sources	\$7,064	\$6,421

# Non-client individuals with dependents with Apple Health Care coverage

	January 2019	April 2019
Number of Employed Non-Clients	17	19
Number Employed 0-91 Days with Firm	0	0
Number Employed 92-365 Days with Firm	1	2
Number Employed 366+ Days with Firm	16	17
Associated Apple Health Care Clients	23	31
Family Medical/Pregnant Women	1	1
Children's Medical and SCHIP	22	30
New Adult	0	0
Persons with Disabilities	0	0
Other Coverage	0	0
Monthly Medical and MH Expenditures - All Funds	\$4,417	\$5,863
General Fund-Federal	\$2,391	\$3,166
General Fund-State and Other Sources	\$2,026	\$2,697

## **TOTAL**

	January 2019	April 2019
Number of Employed Clients/Non-Clients	75	76
Number Employed 0-91 Days with Firm	2	7
Number Employed 92-365 Days with Firm	24	16
Number Employed 366+ Days with Firm	49	53
Associated Apple Health Care Clients	110	112
Family Medical/Pregnant Women	9	8
Children's Medical and SCHIP	53	58
New Adult	43	41
Persons with Disabilities	4	4
Other Coverage	1	1
Monthly Medical and MH Expenditures - All Funds	\$37,051	\$36,553
General Fund-Federal	\$27,961	\$27,435
General Fund-State and Other Sources	\$9,090	\$9,118

#### 345. BUZZ INN STEAKHOUSE

### Clients and non-clients with dependents with Apple Health Care coverage, by type of coverage

Associated Apple Health Care clients and estimated medical and mental health expenditures PREPARED BY: DSHS Research and Data Analysis Division, September 2019

### Employed Apple Health Care (AHC) clients and their AHC-covered dependents

	January 2019	April 2019
Number of Employed Clients	57	45
Number Employed 0-91 Days with Firm	1	1
Number Employed 92-365 Days with Firm	25	13
Number Employed 366+ Days with Firm	31	31
Associated Apple Health Care Clients	104	75
Family Medical/Pregnant Women	12	6
Children's Medical and SCHIP	48	33
New Adult	43	35
Persons with Disabilities	1	1
Other Coverage	0	0
Monthly Medical and MH Expenditures - All Funds	\$34,529	\$25,464
General Fund-Federal	\$26,640	\$20,321
General Fund-State and Other Sources	\$7,889	\$5,143

# Non-client individuals with dependents with Apple Health Care coverage

	January 2019	April 2019
Number of Employed Non-Clients	21	27
Number Employed 0-91 Days with Firm	0	1
Number Employed 92-365 Days with Firm	0	3
Number Employed 366+ Days with Firm	21	23
Associated Apple Health Care Clients	25	41
Family Medical/Pregnant Women	0	2
Children's Medical and SCHIP	25	39
New Adult	0	0
Persons with Disabilities	0	0
Other Coverage	0	0
Monthly Medical and MH Expenditures - All Funds	\$4,522	\$8,022
General Fund-Federal	\$2,417	\$4,089
General Fund-State and Other Sources	\$2,105	\$3,933

## **TOTAL**

	January 2019	April 2019
Number of Employed Clients/Non-Clients	78	72
Number Employed 0-91 Days with Firm	1	2
Number Employed 92-365 Days with Firm	25	16
Number Employed 366+ Days with Firm	52	54
Associated Apple Health Care Clients	129	116
Family Medical/Pregnant Women	12	8
Children's Medical and SCHIP	73	72
New Adult	43	35
Persons with Disabilities	1	1
Other Coverage	0	0
Monthly Medical and MH Expenditures - All Funds	\$39,051	\$33,486
General Fund-Federal	\$29,058	\$24,410
General Fund-State and Other Sources	\$9,993	\$9,076

#### 345. YAKIMA COUNTY

### Clients and non-clients with dependents with Apple Health Care coverage, by type of coverage

Associated Apple Health Care clients and estimated medical and mental health expenditures PREPARED BY: DSHS Research and Data Analysis Division, September 2019

### Employed Apple Health Care (AHC) clients and their AHC-covered dependents

	January 2019	April 2019
Number of Employed Clients	24	27
Number Employed 0-91 Days with Firm	0	0
Number Employed 92-365 Days with Firm	7	8
Number Employed 366+ Days with Firm	17	19
Associated Apple Health Care Clients	79	89
Family Medical/Pregnant Women	9	11
Children's Medical and SCHIP	52	59
New Adult	18	19
Persons with Disabilities	0	0
Other Coverage	0	0
Monthly Medical and MH Expenditures - All Funds	\$21,738	\$24,380
General Fund-Federal	\$14,772	\$16,310
General Fund-State and Other Sources	\$6,966	\$8,070

# Non-client individuals with dependents with Apple Health Care coverage

	January 2019	April 2019
Number of Employed Non-Clients	51	48
Number Employed 0-91 Days with Firm	0	0
Number Employed 92-365 Days with Firm	1	0
Number Employed 366+ Days with Firm	50	48
Associated Apple Health Care Clients	107	103
Family Medical/Pregnant Women	0	0
Children's Medical and SCHIP	103	99
New Adult	2	2
Persons with Disabilities	1	1
Other Coverage	1	1
Monthly Medical and MH Expenditures - All Funds	\$20,857	\$20,181
General Fund-Federal	\$11,208	\$10,714
General Fund-State and Other Sources	\$9,648	\$9,467

## **TOTAL**

	January 2019	April 2019
Number of Employed Clients/Non-Clients	75	75
Number Employed 0-91 Days with Firm	0	0
Number Employed 92-365 Days with Firm	8	8
Number Employed 366+ Days with Firm	67	67
Associated Apple Health Care Clients	186	192
Family Medical/Pregnant Women	9	11
Children's Medical and SCHIP	155	158
New Adult	20	21
Persons with Disabilities	1	1
Other Coverage	1	1
Monthly Medical and MH Expenditures - All Funds	\$42,595	\$44,560
General Fund-Federal	\$25,981	\$27,023
General Fund-State and Other Sources	\$16,615	\$17,537

#### 347. ENVIRONMENT CONTROL

### Clients and non-clients with dependents with Apple Health Care coverage, by type of coverage

Associated Apple Health Care clients and estimated medical and mental health expenditures PREPARED BY: DSHS Research and Data Analysis Division, September 2019

## Employed Apple Health Care (AHC) clients and their AHC-covered dependents

	January 2019	April 2019
Number of Employed Clients	55	56
Number Employed 0-91 Days with Firm	9	6
Number Employed 92-365 Days with Firm	14	20
Number Employed 366+ Days with Firm	32	30
Associated Apple Health Care Clients	96	96
Family Medical/Pregnant Women	15	12
Children's Medical and SCHIP	38	36
New Adult	40	45
Persons with Disabilities	3	3
Other Coverage	0	0
Monthly Medical and MH Expenditures - All Funds	\$34,277	\$34,808
General Fund-Federal	\$25,755	\$27,105
General Fund-State and Other Sources	\$8,522	\$7,703

# Non-client individuals with dependents with Apple Health Care coverage

	January 2019	April 2019
Number of Employed Non-Clients	17	21
Number Employed 0-91 Days with Firm	1	2
Number Employed 92-365 Days with Firm	5	4
Number Employed 366+ Days with Firm	11	15
Associated Apple Health Care Clients	13	22
Family Medical/Pregnant Women	1	1
Children's Medical and SCHIP	11	20
New Adult	1	1
Persons with Disabilities	0	0
Other Coverage	0	0
Monthly Medical and MH Expenditures - All Funds	\$2,860	\$4,508
General Fund-Federal	\$1,642	\$2,466
General Fund-State and Other Sources	\$1,218	\$2,042

## **TOTAL**

	January 2019	April 2019
Number of Employed Clients/Non-Clients	72	77
Number Employed 0-91 Days with Firm	10	8
Number Employed 92-365 Days with Firm	19	24
Number Employed 366+ Days with Firm	43	45
Associated Apple Health Care Clients	109	118
Family Medical/Pregnant Women	16	13
Children's Medical and SCHIP	49	56
New Adult	41	46
Persons with Disabilities	3	3
Other Coverage	0	0
Monthly Medical and MH Expenditures - All Funds	\$37,137	\$39,316
General Fund-Federal	\$27,397	\$29,571
General Fund-State and Other Sources	\$9,740	\$9,745

#### 347. HOME INSTEAD SENIOR CARE

### Clients and non-clients with dependents with Apple Health Care coverage, by type of coverage

Associated Apple Health Care clients and estimated medical and mental health expenditures PREPARED BY: DSHS Research and Data Analysis Division, September 2019

## Employed Apple Health Care (AHC) clients and their AHC-covered dependents

	January 2019	April 2019
Number of Employed Clients	59	61
Number Employed 0-91 Days with Firm	8	6
Number Employed 92-365 Days with Firm	16	17
Number Employed 366+ Days with Firm	35	38
Associated Apple Health Care Clients	125	137
Family Medical/Pregnant Women	26	26
Children's Medical and SCHIP	63	72
New Adult	33	36
Persons with Disabilities	3	3
Other Coverage	0	0
Monthly Medical and MH Expenditures - All Funds	\$39,099	\$42,103
General Fund-Federal	\$26,705	\$28,857
General Fund-State and Other Sources	\$12,394	\$13,246

# Non-client individuals with dependents with Apple Health Care coverage

	January 2019	April 2019
Number of Employed Non-Clients	14	15
Number Employed 0-91 Days with Firm	0	0
Number Employed 92-365 Days with Firm	3	1
Number Employed 366+ Days with Firm	11	14
Associated Apple Health Care Clients	18	18
Family Medical/Pregnant Women	0	0
Children's Medical and SCHIP	18	18
New Adult	0	0
Persons with Disabilities	0	0
Other Coverage	0	0
Monthly Medical and MH Expenditures - All Funds	\$3,278	\$3,296
General Fund-Federal	\$1,691	\$1,648
General Fund-State and Other Sources	\$1,587	\$1,648

## **TOTAL**

	January 2019	April 2019
Number of Employed Clients/Non-Clients	73	76
Number Employed 0-91 Days with Firm	8	6
Number Employed 92-365 Days with Firm	19	18
Number Employed 366+ Days with Firm	46	52
Associated Apple Health Care Clients	143	155
Family Medical/Pregnant Women	26	26
Children's Medical and SCHIP	81	90
New Adult	33	36
Persons with Disabilities	3	3
Other Coverage	0	0
Monthly Medical and MH Expenditures - All Funds	\$42,377	\$45,399
General Fund-Federal	\$28,396	\$30,505
General Fund-State and Other Sources	\$13,981	\$14,894

### **347. TREE TOP**

### Clients and non-clients with dependents with Apple Health Care coverage, by type of coverage

Associated Apple Health Care clients and estimated medical and mental health expenditures PREPARED BY: DSHS Research and Data Analysis Division, September 2019

### Employed Apple Health Care (AHC) clients and their AHC-covered dependents


	January 2019	April 2019
Number of Employed Clients	26	26
Number Employed 0-91 Days with Firm	2	2
Number Employed 92-365 Days with Firm	7	6
Number Employed 366+ Days with Firm	17	18
Associated Apple Health Care Clients	63	58
Family Medical/Pregnant Women	4	5
Children's Medical and SCHIP	33	30
New Adult	25	23
Persons with Disabilities	1	0
Other Coverage	0	0
Monthly Medical and MH Expenditures - All Funds	\$20,039	\$18,134
General Fund-Federal	\$15,440	\$14,106
General Fund-State and Other Sources	\$4,599	\$4,028

# Non-client individuals with dependents with Apple Health Care coverage

	January 2019	April 2019
Number of Employed Non-Clients	49	48
Number Employed 0-91 Days with Firm	1	0
Number Employed 92-365 Days with Firm	5	7
Number Employed 366+ Days with Firm	43	41
Associated Apple Health Care Clients	109	109
Family Medical/Pregnant Women	1	2
Children's Medical and SCHIP	106	105
New Adult	2	2
Persons with Disabilities	0	0
Other Coverage	0	0
Monthly Medical and MH Expenditures - All Funds	\$20,541	\$20,849
General Fund-Federal	\$11,169	\$11,218
General Fund-State and Other Sources	\$9,372	\$9,631

## **TOTAL**

	January 2019	April 2019
Number of Employed Clients/Non-Clients	75	74
Number Employed 0-91 Days with Firm	3	2
Number Employed 92-365 Days with Firm	12	13
Number Employed 366+ Days with Firm	60	59
Associated Apple Health Care Clients	172	167
Family Medical/Pregnant Women	5	7
Children's Medical and SCHIP	139	135
New Adult	27	25
Persons with Disabilities	1	0
Other Coverage	0	0
Monthly Medical and MH Expenditures - All Funds	\$40,580	\$38,983
General Fund-Federal	\$26,609	\$25,325
General Fund-State and Other Sources	\$13,971	\$13,658





#### 350. AGRIMACS

### Clients and non-clients with dependents with Apple Health Care coverage, by type of coverage

Associated Apple Health Care clients and estimated medical and mental health expenditures PREPARED BY: DSHS Research and Data Analysis Division, September 2019

## Employed Apple Health Care (AHC) clients and their AHC-covered dependents

	January 2019	April 2019
Number of Employed Clients	20	21
Number Employed 0-91 Days with Firm	1	2
Number Employed 92-365 Days with Firm	4	3
Number Employed 366+ Days with Firm	15	16
Associated Apple Health Care Clients	51	55
Family Medical/Pregnant Women	1	1
Children's Medical and SCHIP	25	30
New Adult	25	23
Persons with Disabilities	0	1
Other Coverage	0	0
Monthly Medical and MH Expenditures - All Funds	\$16,325	\$17,225
General Fund-Federal	\$13,583	\$13,599
General Fund-State and Other Sources	\$2,742	\$3,625

# Non-client individuals with dependents with Apple Health Care coverage

	January 2019	April 2019
Number of Employed Non-Clients	50	57
Number Employed 0-91 Days with Firm	0	4
Number Employed 92-365 Days with Firm	10	6
Number Employed 366+ Days with Firm	40	47
Associated Apple Health Care Clients	123	137
Family Medical/Pregnant Women	1	1
Children's Medical and SCHIP	117	130
New Adult	5	6
Persons with Disabilities	0	0
Other Coverage	0	0
Monthly Medical and MH Expenditures - All Funds	\$23,895	\$26,807
General Fund-Federal	\$12,852	\$14,477
General Fund-State and Other Sources	\$11,043	\$12,329

## **TOTAL**

	January 2019	April 2019
Number of Employed Clients/Non-Clients	70	78
Number Employed 0-91 Days with Firm	1	6
Number Employed 92-365 Days with Firm	14	9
Number Employed 366+ Days with Firm	55	63
Associated Apple Health Care Clients	174	192
Family Medical/Pregnant Women	2	2
Children's Medical and SCHIP	142	160
New Adult	30	29
Persons with Disabilities	0	1
Other Coverage	0	0
Monthly Medical and MH Expenditures - All Funds	\$40,221	\$44,031
General Fund-Federal	\$26,436	\$28,077
General Fund-State and Other Sources	\$13,785	\$15,955

#### 350. AIM AEROSPACE

### Clients and non-clients with dependents with Apple Health Care coverage, by type of coverage

Associated Apple Health Care clients and estimated medical and mental health expenditures PREPARED BY: DSHS Research and Data Analysis Division, September 2019

## Employed Apple Health Care (AHC) clients and their AHC-covered dependents

	January 2019	April 2019
Number of Employed Clients	25	21
Number Employed 0-91 Days with Firm	2	3
Number Employed 92-365 Days with Firm	10	8
Number Employed 366+ Days with Firm	13	10
Associated Apple Health Care Clients	65	59
Family Medical/Pregnant Women	12	11
Children's Medical and SCHIP	38	37
New Adult	14	11
Persons with Disabilities	1	0
Other Coverage	0	0
Monthly Medical and MH Expenditures - All Funds	\$19,616	\$16,737
General Fund-Federal	\$12,844	\$10,754
General Fund-State and Other Sources	\$6,772	\$5,983

# Non-client individuals with dependents with Apple Health Care coverage

	January 2019	April 2019
Number of Employed Non-Clients	51	51
Number Employed 0-91 Days with Firm	2	0
Number Employed 92-365 Days with Firm	4	8
Number Employed 366+ Days with Firm	45	43
Associated Apple Health Care Clients	86	97
Family Medical/Pregnant Women	1	3
Children's Medical and SCHIP	82	92
New Adult	3	2
Persons with Disabilities	0	0
Other Coverage	0	0
Monthly Medical and MH Expenditures - All Funds	\$16,668	\$18,965
General Fund-Federal	\$9,080	\$9,985
General Fund-State and Other Sources	\$7,589	\$8,980

## **TOTAL**

	January 2019	April 2019
Number of Employed Clients/Non-Clients	76	72
Number Employed 0-91 Days with Firm	4	3
Number Employed 92-365 Days with Firm	14	16
Number Employed 366+ Days with Firm	58	53
Associated Apple Health Care Clients	151	156
Family Medical/Pregnant Women	13	14
Children's Medical and SCHIP	120	129
New Adult	17	13
Persons with Disabilities	1	0
Other Coverage	0	0
Monthly Medical and MH Expenditures - All Funds	\$36,285	\$35,702
General Fund-Federal	\$21,923	\$20,739
General Fund-State and Other Sources	\$14,361	\$14,963

#### 350. BI-MART

### Clients and non-clients with dependents with Apple Health Care coverage, by type of coverage

Associated Apple Health Care clients and estimated medical and mental health expenditures PREPARED BY: DSHS Research and Data Analysis Division, September 2019

## Employed Apple Health Care (AHC) clients and their AHC-covered dependents

	January 2019	April 2019
Number of Employed Clients	49	48
Number Employed 0-91 Days with Firm	2	1
Number Employed 92-365 Days with Firm	14	13
Number Employed 366+ Days with Firm	33	34
Associated Apple Health Care Clients	114	124
Family Medical/Pregnant Women	13	17
Children's Medical and SCHIP	60	69
New Adult	41	38
Persons with Disabilities	0	0
Other Coverage	0	0
Monthly Medical and MH Expenditures - All Funds	\$35,408	\$37,517
General Fund-Federal	\$26,594	\$26,998
General Fund-State and Other Sources	\$8,814	\$10,519

# Non-client individuals with dependents with Apple Health Care coverage

	January 2019	April 2019
Number of Employed Non-Clients	26	25
Number Employed 0-91 Days with Firm	1	0
Number Employed 92-365 Days with Firm	0	0
Number Employed 366+ Days with Firm	25	25
Associated Apple Health Care Clients	39	40
Family Medical/Pregnant Women	1	1
Children's Medical and SCHIP	37	38
New Adult	0	1
Persons with Disabilities	1	0
Other Coverage	0	0
Monthly Medical and MH Expenditures - All Funds	\$7,662	\$7,790
General Fund-Federal	\$4,092	\$4,320
General Fund-State and Other Sources	\$3,570	\$3,469

## **TOTAL**

	January 2019	April 2019
Number of Employed Clients/Non-Clients	75	73
Number Employed 0-91 Days with Firm	3	1
Number Employed 92-365 Days with Firm	14	13
Number Employed 366+ Days with Firm	58	59
Associated Apple Health Care Clients	153	164
Family Medical/Pregnant Women	14	18
Children's Medical and SCHIP	97	107
New Adult	41	39
Persons with Disabilities	1	0
Other Coverage	0	0
Monthly Medical and MH Expenditures - All Funds	\$43,070	\$45,306
General Fund-Federal	\$30,686	\$31,318
General Fund-State and Other Sources	\$12,384	\$13,988

#### 350. GREEN RIVER COMMUNITY COLLEGE

### Clients and non-clients with dependents with Apple Health Care coverage, by type of coverage

Associated Apple Health Care clients and estimated medical and mental health expenditures PREPARED BY: DSHS Research and Data Analysis Division, September 2019

### Employed Apple Health Care (AHC) clients and their AHC-covered dependents

	January 2019	April 2019
Number of Employed Clients	59	51
Number Employed 0-91 Days with Firm	11	8
Number Employed 92-365 Days with Firm	13	12
Number Employed 366+ Days with Firm	35	31
Associated Apple Health Care Clients	129	117
Family Medical/Pregnant Women	26	25
Children's Medical and SCHIP	63	57
New Adult	39	34
Persons with Disabilities	1	1
Other Coverage	0	0
Monthly Medical and MH Expenditures - All Funds	\$42,024	\$38,213
General Fund-Federal	\$29,468	\$26,479
General Fund-State and Other Sources	\$12,556	\$11,734

# Non-client individuals with dependents with Apple Health Care coverage

	January 2019	April 2019
Number of Employed Non-Clients	17	21
Number Employed 0-91 Days with Firm	1	1
Number Employed 92-365 Days with Firm	1	3
Number Employed 366+ Days with Firm	15	17
Associated Apple Health Care Clients	26	30
Family Medical/Pregnant Women	1	1
Children's Medical and SCHIP	24	27
New Adult	0	1
Persons with Disabilities	1	1
Other Coverage	0	0
Monthly Medical and MH Expenditures - All Funds	\$5,689	\$6,690
General Fund-Federal	\$2,975	\$3,692
General Fund-State and Other Sources	\$2,714	\$2,998

## **TOTAL**

	January 2019	April 2019
Number of Employed Clients/Non-Clients	76	72
Number Employed 0-91 Days with Firm	12	9
Number Employed 92-365 Days with Firm	14	15
Number Employed 366+ Days with Firm	50	48
Associated Apple Health Care Clients	155	147
Family Medical/Pregnant Women	27	26
Children's Medical and SCHIP	87	84
New Adult	39	35
Persons with Disabilities	2	2
Other Coverage	0	0
Monthly Medical and MH Expenditures - All Funds	\$47,713	\$44,903
General Fund-Federal	\$32,443	\$30,171
General Fund-State and Other Sources	\$15,270	\$14,732

#### 350. SELECT STAFFING

### Clients and non-clients with dependents with Apple Health Care coverage, by type of coverage

Associated Apple Health Care clients and estimated medical and mental health expenditures PREPARED BY: DSHS Research and Data Analysis Division, September 2019

## Employed Apple Health Care (AHC) clients and their AHC-covered dependents

	January 2019	April 2019
Number of Employed Clients	44	37
Number Employed 0-91 Days with Firm	7	4
Number Employed 92-365 Days with Firm	16	14
Number Employed 366+ Days with Firm	21	19
Associated Apple Health Care Clients	61	63
Family Medical/Pregnant Women	9	12
Children's Medical and SCHIP	20	29
New Adult	32	22
Persons with Disabilities	0	0
Other Coverage	0	0
Monthly Medical and MH Expenditures - All Funds	\$22,202	\$20,695
General Fund-Federal	\$18,040	\$15,118
General Fund-State and Other Sources	\$4,163	\$5,577

# Non-client individuals with dependents with Apple Health Care coverage

	January 2019	April 2019
Number of Employed Non-Clients	33	34
Number Employed 0-91 Days with Firm	4	0
Number Employed 92-365 Days with Firm	4	7
Number Employed 366+ Days with Firm	25	27
Associated Apple Health Care Clients	65	60
Family Medical/Pregnant Women	2	2
Children's Medical and SCHIP	62	57
New Adult	1	1
Persons with Disabilities	0	0
Other Coverage	0	0
Monthly Medical and MH Expenditures - All Funds	\$12,657	\$11,761
General Fund-Federal	\$6,702	\$6,201
General Fund-State and Other Sources	\$5,956	\$5,559

## **TOTAL**

	January 2019	April 2019
Number of Employed Clients/Non-Clients	77	71
Number Employed 0-91 Days with Firm	11	4
Number Employed 92-365 Days with Firm	20	21
Number Employed 366+ Days with Firm	46	46
Associated Apple Health Care Clients	126	123
Family Medical/Pregnant Women	11	14
Children's Medical and SCHIP	82	86
New Adult	33	23
Persons with Disabilities	0	0
Other Coverage	0	0
Monthly Medical and MH Expenditures - All Funds	\$34,860	\$32,455
General Fund-Federal	\$24,742	\$21,319
General Fund-State and Other Sources	\$10,118	\$11,136

#### 350. VERIZON WIRELESS

### Clients and non-clients with dependents with Apple Health Care coverage, by type of coverage

Associated Apple Health Care clients and estimated medical and mental health expenditures PREPARED BY: DSHS Research and Data Analysis Division, September 2019

## Employed Apple Health Care (AHC) clients and their AHC-covered dependents

	January 2019	April 2019
Number of Employed Clients	34	32
Number Employed 0-91 Days with Firm	2	3
Number Employed 92-365 Days with Firm	4	8
Number Employed 366+ Days with Firm	28	21
Associated Apple Health Care Clients	58	62
Family Medical/Pregnant Women	6	9
Children's Medical and SCHIP	25	30
New Adult	27	23
Persons with Disabilities	0	0
Other Coverage	0	0
Monthly Medical and MH Expenditures - All Funds	\$19,488	\$19,959
General Fund-Federal	\$15,625	\$14,992
General Fund-State and Other Sources	\$3,864	\$4,966

# Non-client individuals with dependents with Apple Health Care coverage

	January 2019	April 2019
Number of Employed Non-Clients	41	41
Number Employed 0-91 Days with Firm	1	0
Number Employed 92-365 Days with Firm	2	1
Number Employed 366+ Days with Firm	38	40
Associated Apple Health Care Clients	71	75
Family Medical/Pregnant Women	1	1
Children's Medical and SCHIP	69	74
New Adult	1	0
Persons with Disabilities	0	0
Other Coverage	0	0
Monthly Medical and MH Expenditures - All Funds	\$13,401	\$13,856
General Fund-Federal	\$7,308	\$7,345
General Fund-State and Other Sources	\$6,093	\$6,511

## **TOTAL**

	January 2019	April 2019
Number of Employed Clients/Non-Clients	75	73
Number Employed 0-91 Days with Firm	3	3
Number Employed 92-365 Days with Firm	6	9
Number Employed 366+ Days with Firm	66	61
Associated Apple Health Care Clients	129	137
Family Medical/Pregnant Women	7	10
Children's Medical and SCHIP	94	104
New Adult	28	23
Persons with Disabilities	0	0
Other Coverage	0	0
Monthly Medical and MH Expenditures - All Funds	\$32,890	\$33,815
General Fund-Federal	\$22,933	\$22,337
General Fund-State and Other Sources	\$9,957	\$11,477

#### 356. TRAVIS INDUSTRIES

### Clients and non-clients with dependents with Apple Health Care coverage, by type of coverage

Associated Apple Health Care clients and estimated medical and mental health expenditures PREPARED BY: DSHS Research and Data Analysis Division, September 2019

# Employed Apple Health Care (AHC) clients and their AHC-covered dependents

	January 2019	April 2019
Number of Employed Clients	22	21
Number Employed 0-91 Days with Firm	2	3
Number Employed 92-365 Days with Firm	8	3
Number Employed 366+ Days with Firm	12	15
Associated Apple Health Care Clients	59	59
Family Medical/Pregnant Women	7	5
Children's Medical and SCHIP	32	31
New Adult	20	22
Persons with Disabilities	0	1
Other Coverage	0	0
Monthly Medical and MH Expenditures - All Funds	\$18,072	\$18,771
General Fund-Federal	\$13,372	\$14,156
General Fund-State and Other Sources	\$4,699	\$4,615

# Non-client individuals with dependents with Apple Health Care coverage

	January 2019	April 2019
Number of Employed Non-Clients	52	52
Number Employed 0-91 Days with Firm	0	1
Number Employed 92-365 Days with Firm	3	1
Number Employed 366+ Days with Firm	49	50
Associated Apple Health Care Clients	90	89
Family Medical/Pregnant Women	3	1
Children's Medical and SCHIP	86	87
New Adult	1	1
Persons with Disabilities	0	0
Other Coverage	0	0
Monthly Medical and MH Expenditures - All Funds	\$17,325	\$16,512
General Fund-Federal	\$9,370	\$9,037
General Fund-State and Other Sources	\$7,955	\$7,475

# **TOTAL**

	January 2019	April 2019
Number of Employed Clients/Non-Clients	74	73
Number Employed 0-91 Days with Firm	2	4
Number Employed 92-365 Days with Firm	11	4
Number Employed 366+ Days with Firm	61	65
Associated Apple Health Care Clients	149	148
Family Medical/Pregnant Women	10	6
Children's Medical and SCHIP	118	118
New Adult	21	23
Persons with Disabilities	0	1
Other Coverage	0	0
Monthly Medical and MH Expenditures - All Funds	\$35,396	\$35,283
General Fund-Federal	\$22,742	\$23,193
General Fund-State and Other Sources	\$12,654	\$12,090

#### 357. FIESTA FOODS

### Clients and non-clients with dependents with Apple Health Care coverage, by type of coverage

Associated Apple Health Care clients and estimated medical and mental health expenditures PREPARED BY: DSHS Research and Data Analysis Division, September 2019

# Employed Apple Health Care (AHC) clients and their AHC-covered dependents

	January 2019	April 2019
Number of Employed Clients	26	25
Number Employed 0-91 Days with Firm	3	0
Number Employed 92-365 Days with Firm	8	9
Number Employed 366+ Days with Firm	15	16
Associated Apple Health Care Clients	61	65
Family Medical/Pregnant Women	7	5
Children's Medical and SCHIP	40	44
New Adult	14	16
Persons with Disabilities	0	0
Other Coverage	0	0
Monthly Medical and MH Expenditures - All Funds	\$16,826	\$17,555
General Fund-Federal	\$11,449	\$12,247
General Fund-State and Other Sources	\$5,378	\$5,308

# Non-client individuals with dependents with Apple Health Care coverage

	January 2019	April 2019
Number of Employed Non-Clients	49	46
Number Employed 0-91 Days with Firm	0	0
Number Employed 92-365 Days with Firm	1	1
Number Employed 366+ Days with Firm	48	45
Associated Apple Health Care Clients	81	71
Family Medical/Pregnant Women	0	0
Children's Medical and SCHIP	78	70
New Adult	3	1
Persons with Disabilities	0	0
Other Coverage	0	0
Monthly Medical and MH Expenditures - All Funds	\$15,492	\$13,160
General Fund-Federal	\$8,465	\$6,762
General Fund-State and Other Sources	\$7,026	\$6,399

# **TOTAL**

	January 2019	April 2019
Number of Employed Clients/Non-Clients	75	71
Number Employed 0-91 Days with Firm	3	0
Number Employed 92-365 Days with Firm	9	10
Number Employed 366+ Days with Firm	63	61
Associated Apple Health Care Clients	142	136
Family Medical/Pregnant Women	7	5
Children's Medical and SCHIP	118	114
New Adult	17	17
Persons with Disabilities	0	0
Other Coverage	0	0
Monthly Medical and MH Expenditures - All Funds	\$32,318	\$30,715
General Fund-Federal	\$19,914	\$19,008
General Fund-State and Other Sources	\$12,404	\$11,707

#### 357. PIERCE COUNTY

### Clients and non-clients with dependents with Apple Health Care coverage, by type of coverage

Associated Apple Health Care clients and estimated medical and mental health expenditures PREPARED BY: DSHS Research and Data Analysis Division, September 2019

# Employed Apple Health Care (AHC) clients and their AHC-covered dependents

	January 2019	April 2019
Number of Employed Clients	32	34
Number Employed 0-91 Days with Firm	1	3
Number Employed 92-365 Days with Firm	8	9
Number Employed 366+ Days with Firm	23	22
Associated Apple Health Care Clients	68	71
Family Medical/Pregnant Women	10	15
Children's Medical and SCHIP	35	32
New Adult	21	22
Persons with Disabilities	2	2
Other Coverage	0	0
Monthly Medical and MH Expenditures - All Funds	\$22,208	\$24,380
General Fund-Federal	\$15,657	\$16,960
General Fund-State and Other Sources	\$6,551	\$7,420

# Non-client individuals with dependents with Apple Health Care coverage

	January 2019	April 2019
Number of Employed Non-Clients	42	38
Number Employed 0-91 Days with Firm	1	0
Number Employed 92-365 Days with Firm	4	3
Number Employed 366+ Days with Firm	37	35
Associated Apple Health Care Clients	86	77
Family Medical/Pregnant Women	3	3
Children's Medical and SCHIP	82	71
New Adult	0	1
Persons with Disabilities	0	0
Other Coverage	1	2
Monthly Medical and MH Expenditures - All Funds	\$16,713	\$15,504
General Fund-Federal	\$8,338	\$7,880
General Fund-State and Other Sources	\$8,375	\$7,624

# **TOTAL**

	January 2019	April 2019
Number of Employed Clients/Non-Clients	74	72
Number Employed 0-91 Days with Firm	2	3
Number Employed 92-365 Days with Firm	12	12
Number Employed 366+ Days with Firm	60	57
Associated Apple Health Care Clients	154	148
Family Medical/Pregnant Women	13	18
Children's Medical and SCHIP	117	103
New Adult	21	23
Persons with Disabilities	2	2
Other Coverage	1	2
Monthly Medical and MH Expenditures - All Funds	\$38,921	\$39,883
General Fund-Federal	\$23,996	\$24,840
General Fund-State and Other Sources	\$14,926	\$15,044

### 357. TACOMA COMMUNITY COLLEGE

### Clients and non-clients with dependents with Apple Health Care coverage, by type of coverage

Associated Apple Health Care clients and estimated medical and mental health expenditures PREPARED BY: DSHS Research and Data Analysis Division, September 2019

### Employed Apple Health Care (AHC) clients and their AHC-covered dependents

	January 2019	April 2019
Number of Employed Clients	59	53
Number Employed 0-91 Days with Firm	6	5
Number Employed 92-365 Days with Firm	15	15
Number Employed 366+ Days with Firm	38	33
Associated Apple Health Care Clients	97	78
Family Medical/Pregnant Women	14	9
Children's Medical and SCHIP	39	28
New Adult	42	40
Persons with Disabilities	2	1
Other Coverage	0	0
Monthly Medical and MH Expenditures - All Funds	\$34,425	\$28,351
General Fund-Federal	\$26,319	\$22,849
General Fund-State and Other Sources	\$8,106	\$5,503

# Non-client individuals with dependents with Apple Health Care coverage

	January 2019	April 2019
Number of Employed Non-Clients	16	18
Number Employed 0-91 Days with Firm	0	1
Number Employed 92-365 Days with Firm	0	1
Number Employed 366+ Days with Firm	16	16
Associated Apple Health Care Clients	19	17
Family Medical/Pregnant Women	0	0
Children's Medical and SCHIP	19	17
New Adult	0	0
Persons with Disabilities	0	0
Other Coverage	0	0
Monthly Medical and MH Expenditures - All Funds	\$3,461	\$3,076
General Fund-Federal	\$1,783	\$1,642
General Fund-State and Other Sources	\$1,678	\$1,434

# **TOTAL**

	January 2019	April 2019
Number of Employed Clients/Non-Clients	75	71
Number Employed 0-91 Days with Firm	6	6
Number Employed 92-365 Days with Firm	15	16
Number Employed 366+ Days with Firm	54	49
Associated Apple Health Care Clients	116	95
Family Medical/Pregnant Women	14	9
Children's Medical and SCHIP	58	45
New Adult	42	40
Persons with Disabilities	2	1
Other Coverage	0	0
Monthly Medical and MH Expenditures - All Funds	\$37,886	\$31,427
General Fund-Federal	\$28,102	\$24,491
General Fund-State and Other Sources	\$9,784	\$6,936

#### **360. AG MANAGEMENT**

### Clients and non-clients with dependents with Apple Health Care coverage, by type of coverage

Associated Apple Health Care clients and estimated medical and mental health expenditures PREPARED BY: DSHS Research and Data Analysis Division, September 2019

# Employed Apple Health Care (AHC) clients and their AHC-covered dependents

	January 2019	April 2019
Number of Employed Clients	12	19
Number Employed 0-91 Days with Firm	1	5
Number Employed 92-365 Days with Firm	4	4
Number Employed 366+ Days with Firm	7	10
Associated Apple Health Care Clients	37	49
Family Medical/Pregnant Women	1	3
Children's Medical and SCHIP	28	34
New Adult	8	12
Persons with Disabilities	0	0
Other Coverage	0	0
Monthly Medical and MH Expenditures - All Funds	\$9,072	\$12,885
General Fund-Federal	\$6,100	\$8,874
General Fund-State and Other Sources	\$2,971	\$4,011

# Non-client individuals with dependents with Apple Health Care coverage

	January 2019	April 2019
Number of Employed Non-Clients	52	62
Number Employed 0-91 Days with Firm	4	8
Number Employed 92-365 Days with Firm	17	17
Number Employed 366+ Days with Firm	31	37
Associated Apple Health Care Clients	141	159
Family Medical/Pregnant Women	1	1
Children's Medical and SCHIP	134	153
New Adult	6	5
Persons with Disabilities	0	0
Other Coverage	0	0
Monthly Medical and MH Expenditures - All Funds	\$27,305	\$30,392
General Fund-Federal	\$14,521	\$15,853
General Fund-State and Other Sources	\$12,784	\$14,540

# **TOTAL**

	January 2019	April 2019
Number of Employed Clients/Non-Clients	64	81
Number Employed 0-91 Days with Firm	5	13
Number Employed 92-365 Days with Firm	21	21
Number Employed 366+ Days with Firm	38	47
Associated Apple Health Care Clients	178	208
Family Medical/Pregnant Women	2	4
Children's Medical and SCHIP	162	187
New Adult	14	17
Persons with Disabilities	0	0
Other Coverage	0	0
Monthly Medical and MH Expenditures - All Funds	\$36,376	\$43,277
General Fund-Federal	\$20,621	\$24,727
General Fund-State and Other Sources	\$15,755	\$18,551

#### 360. BED BATH & BEYOND

### Clients and non-clients with dependents with Apple Health Care coverage, by type of coverage

Associated Apple Health Care clients and estimated medical and mental health expenditures PREPARED BY: DSHS Research and Data Analysis Division, September 2019

# Employed Apple Health Care (AHC) clients and their AHC-covered dependents

	January 2019	April 2019
Number of Employed Clients	58	58
Number Employed 0-91 Days with Firm	5	0
Number Employed 92-365 Days with Firm	14	18
Number Employed 366+ Days with Firm	39	40
Associated Apple Health Care Clients	100	89
Family Medical/Pregnant Women	12	11
Children's Medical and SCHIP	47	39
New Adult	39	37
Persons with Disabilities	2	2
Other Coverage	0	0
Monthly Medical and MH Expenditures - All Funds	\$33,445	\$30,622
General Fund-Federal	\$25,179	\$23,334
General Fund-State and Other Sources	\$8,266	\$7,288

# Non-client individuals with dependents with Apple Health Care coverage

	January 2019	April 2019
Number of Employed Non-Clients	15	14
Number Employed 0-91 Days with Firm	0	0
Number Employed 92-365 Days with Firm	1	1
Number Employed 366+ Days with Firm	14	13
Associated Apple Health Care Clients	16	17
Family Medical/Pregnant Women	0	0
Children's Medical and SCHIP	16	17
New Adult	0	0
Persons with Disabilities	0	0
Other Coverage	0	0
Monthly Medical and MH Expenditures - All Funds	\$2,921	\$3,104
General Fund-Federal	\$1,486	\$1,578
General Fund-State and Other Sources	\$1,434	\$1,526

# **TOTAL**

	January 2019	April 2019
Number of Employed Clients/Non-Clients	73	72
Number Employed 0-91 Days with Firm	5	0
Number Employed 92-365 Days with Firm	15	19
Number Employed 366+ Days with Firm	53	53
Associated Apple Health Care Clients	116	106
Family Medical/Pregnant Women	12	11
Children's Medical and SCHIP	63	56
New Adult	39	37
Persons with Disabilities	2	2
Other Coverage	0	0
Monthly Medical and MH Expenditures - All Funds	\$36,365	\$33,726
General Fund-Federal	\$26,665	\$24,912
General Fund-State and Other Sources	\$9,700	\$8,814

#### **360. BELLEVUE COLLEGE**

### Clients and non-clients with dependents with Apple Health Care coverage, by type of coverage

Associated Apple Health Care clients and estimated medical and mental health expenditures PREPARED BY: DSHS Research and Data Analysis Division, September 2019

# Employed Apple Health Care (AHC) clients and their AHC-covered dependents

	January 2019	April 2019
Number of Employed Clients	59	54
Number Employed 0-91 Days with Firm	1	1
Number Employed 92-365 Days with Firm	5	6
Number Employed 366+ Days with Firm	53	47
Associated Apple Health Care Clients	67	61
Family Medical/Pregnant Women	7	9
Children's Medical and SCHIP	16	14
New Adult	43	37
Persons with Disabilities	1	1
Other Coverage	0	0
Monthly Medical and MH Expenditures - All Funds	\$25,816	\$23,647
General Fund-Federal	\$22,232	\$19,846
General Fund-State and Other Sources	\$3,585	\$3,801

# Non-client individuals with dependents with Apple Health Care coverage

	January 2019	April 2019
Number of Employed Non-Clients	16	16
Number Employed 0-91 Days with Firm	1	0
Number Employed 92-365 Days with Firm	0	1
Number Employed 366+ Days with Firm	15	15
Associated Apple Health Care Clients	20	20
Family Medical/Pregnant Women	0	0
Children's Medical and SCHIP	20	20
New Adult	0	0
Persons with Disabilities	0	0
Other Coverage	0	0
Monthly Medical and MH Expenditures - All Funds	\$3,644	\$3,644
General Fund-Federal	\$1,874	\$1,874
General Fund-State and Other Sources	\$1,770	\$1,770

# **TOTAL**

	January 2019	April 2019
Number of Employed Clients/Non-Clients	75	70
Number Employed 0-91 Days with Firm	2	1
Number Employed 92-365 Days with Firm	5	7
Number Employed 366+ Days with Firm	68	62
Associated Apple Health Care Clients	87	81
Family Medical/Pregnant Women	7	9
Children's Medical and SCHIP	36	34
New Adult	43	37
Persons with Disabilities	1	1
Other Coverage	0	0
Monthly Medical and MH Expenditures - All Funds	\$29,460	\$27,291
General Fund-Federal	\$24,106	\$21,720
General Fund-State and Other Sources	\$5,354	\$5,571

#### **360. HUNTWOOD INDUSTRIES**

### Clients and non-clients with dependents with Apple Health Care coverage, by type of coverage

Associated Apple Health Care clients and estimated medical and mental health expenditures PREPARED BY: DSHS Research and Data Analysis Division, September 2019

# Employed Apple Health Care (AHC) clients and their AHC-covered dependents

	January 2019	April 2019
Number of Employed Clients	45	34
Number Employed 0-91 Days with Firm	4	3
Number Employed 92-365 Days with Firm	11	9
Number Employed 366+ Days with Firm	30	22
Associated Apple Health Care Clients	109	81
Family Medical/Pregnant Women	10	8
Children's Medical and SCHIP	50	35
New Adult	47	35
Persons with Disabilities	2	3
Other Coverage	0	0
Monthly Medical and MH Expenditures - All Funds	\$36,700	\$28,512
General Fund-Federal	\$28,541	\$21,845
General Fund-State and Other Sources	\$8,159	\$6,667

# Non-client individuals with dependents with Apple Health Care coverage

	January 2019	April 2019
Number of Employed Non-Clients	32	34
Number Employed 0-91 Days with Firm	3	0
Number Employed 92-365 Days with Firm	4	8
Number Employed 366+ Days with Firm	25	26
Associated Apple Health Care Clients	53	55
Family Medical/Pregnant Women	0	0
Children's Medical and SCHIP	49	51
New Adult	1	1
Persons with Disabilities	2	2
Other Coverage	1	1
Monthly Medical and MH Expenditures - All Funds	\$11,339	\$11,696
General Fund-Federal	\$6,067	\$6,272
General Fund-State and Other Sources	\$5,272	\$5,424

# **TOTAL**

	January 2019	April 2019
Number of Employed Clients/Non-Clients	77	68
Number Employed 0-91 Days with Firm	7	3
Number Employed 92-365 Days with Firm	15	17
Number Employed 366+ Days with Firm	55	48
Associated Apple Health Care Clients	162	136
Family Medical/Pregnant Women	10	8
Children's Medical and SCHIP	99	86
New Adult	48	36
Persons with Disabilities	4	5
Other Coverage	1	1
Monthly Medical and MH Expenditures - All Funds	\$48,039	\$40,208
General Fund-Federal	\$34,608	\$28,116
General Fund-State and Other Sources	\$13,431	\$12,091

#### 360. LONGVIEW SCHOOL DISTRICT

### Clients and non-clients with dependents with Apple Health Care coverage, by type of coverage

Associated Apple Health Care clients and estimated medical and mental health expenditures PREPARED BY: DSHS Research and Data Analysis Division, September 2019

### Employed Apple Health Care (AHC) clients and their AHC-covered dependents

	January 2019	April 2019
Number of Employed Clients	44	44
Number Employed 0-91 Days with Firm	1	2
Number Employed 92-365 Days with Firm	6	7
Number Employed 366+ Days with Firm	37	35
Associated Apple Health Care Clients	86	97
Family Medical/Pregnant Women	1	3
Children's Medical and SCHIP	39	46
New Adult	45	47
Persons with Disabilities	1	1
Other Coverage	0	0
Monthly Medical and MH Expenditures - All Funds	\$28,449	\$31,542
General Fund-Federal	\$23,982	\$25,962
General Fund-State and Other Sources	\$4,467	\$5,580

# Non-client individuals with dependents with Apple Health Care coverage

	January 2019	April 2019
Number of Employed Non-Clients	30	27
Number Employed 0-91 Days with Firm	1	0
Number Employed 92-365 Days with Firm	1	2
Number Employed 366+ Days with Firm	28	25
Associated Apple Health Care Clients	43	39
Family Medical/Pregnant Women	0	0
Children's Medical and SCHIP	43	39
New Adult	0	0
Persons with Disabilities	0	0
Other Coverage	0	0
Monthly Medical and MH Expenditures - All Funds	\$7,819	\$7,058
General Fund-Federal	\$4,066	\$3,764
General Fund-State and Other Sources	\$3,753	\$3,294

# **TOTAL**

	January 2019	April 2019
Number of Employed Clients/Non-Clients	74	71
Number Employed 0-91 Days with Firm	2	2
Number Employed 92-365 Days with Firm	7	9
Number Employed 366+ Days with Firm	65	60
Associated Apple Health Care Clients	129	136
Family Medical/Pregnant Women	1	3
Children's Medical and SCHIP	82	85
New Adult	45	47
Persons with Disabilities	1	1
Other Coverage	0	0
Monthly Medical and MH Expenditures - All Funds	\$36,268	\$38,600
General Fund-Federal	\$28,048	\$29,726
General Fund-State and Other Sources	\$8,220	\$8,875

#### 360. PEPSI

### Clients and non-clients with dependents with Apple Health Care coverage, by type of coverage

Associated Apple Health Care clients and estimated medical and mental health expenditures PREPARED BY: DSHS Research and Data Analysis Division, September 2019

# Employed Apple Health Care (AHC) clients and their AHC-covered dependents

	January 2019	April 2019
Number of Employed Clients	23	25
Number Employed 0-91 Days with Firm	3	3
Number Employed 92-365 Days with Firm	6	4
Number Employed 366+ Days with Firm	14	18
Associated Apple Health Care Clients	61	61
Family Medical/Pregnant Women	7	9
Children's Medical and SCHIP	31	31
New Adult	21	19
Persons with Disabilities	2	2
Other Coverage	0	0
Monthly Medical and MH Expenditures - All Funds	\$20,114	\$20,118
General Fund-Federal	\$14,611	\$14,179
General Fund-State and Other Sources	\$5,504	\$5,939

# Non-client individuals with dependents with Apple Health Care coverage

	January 2019	April 2019
Number of Employed Non-Clients	48	49
Number Employed 0-91 Days with Firm	1	2
Number Employed 92-365 Days with Firm	4	5
Number Employed 366+ Days with Firm	43	42
Associated Apple Health Care Clients	130	137
Family Medical/Pregnant Women	3	4
Children's Medical and SCHIP	126	132
New Adult	0	1
Persons with Disabilities	1	0
Other Coverage	0	0
Monthly Medical and MH Expenditures - All Funds	\$25,130	\$26,300
General Fund-Federal	\$13,056	\$13,758
General Fund-State and Other Sources	\$12,074	\$12,542

# **TOTAL**

	January 2019	April 2019
Number of Employed Clients/Non-Clients	71	74
Number Employed 0-91 Days with Firm	4	5
Number Employed 92-365 Days with Firm	10	9
Number Employed 366+ Days with Firm	57	60
Associated Apple Health Care Clients	191	198
Family Medical/Pregnant Women	10	13
Children's Medical and SCHIP	157	163
New Adult	21	20
Persons with Disabilities	3	2
Other Coverage	0	0
Monthly Medical and MH Expenditures - All Funds	\$45,244	\$46,419
General Fund-Federal	\$27,666	\$27,937
General Fund-State and Other Sources	\$17,578	\$18,482

#### **360. VALLEY MEDICAL CENTER**

### Clients and non-clients with dependents with Apple Health Care coverage, by type of coverage

Associated Apple Health Care clients and estimated medical and mental health expenditures PREPARED BY: DSHS Research and Data Analysis Division, September 2019

### Employed Apple Health Care (AHC) clients and their AHC-covered dependents

	January 2019	April 2019
Number of Employed Clients	28	26
Number Employed 0-91 Days with Firm	1	0
Number Employed 92-365 Days with Firm	5	5
Number Employed 366+ Days with Firm	22	21
Associated Apple Health Care Clients	90	75
Family Medical/Pregnant Women	11	9
Children's Medical and SCHIP	60	50
New Adult	19	16
Persons with Disabilities	0	0
Other Coverage	0	0
Monthly Medical and MH Expenditures - All Funds	\$24,563	\$20,469
General Fund-Federal	\$16,401	\$13,704
General Fund-State and Other Sources	\$8,162	\$6,765

# Non-client individuals with dependents with Apple Health Care coverage

	January 2019	April 2019
Number of Employed Non-Clients	46	45
Number Employed 0-91 Days with Firm	1	0
Number Employed 92-365 Days with Firm	3	3
Number Employed 366+ Days with Firm	42	42
Associated Apple Health Care Clients	86	84
Family Medical/Pregnant Women	0	0
Children's Medical and SCHIP	86	84
New Adult	0	0
Persons with Disabilities	0	0
Other Coverage	0	0
Monthly Medical and MH Expenditures - All Funds	\$15,590	\$15,243
General Fund-Federal	\$8,238	\$8,012
General Fund-State and Other Sources	\$7,352	\$7,230

# **TOTAL**

	January 2019	April 2019
Number of Employed Clients/Non-Clients	74	71
Number Employed 0-91 Days with Firm	2	0
Number Employed 92-365 Days with Firm	8	8
Number Employed 366+ Days with Firm	64	63
Associated Apple Health Care Clients	176	159
Family Medical/Pregnant Women	11	9
Children's Medical and SCHIP	146	134
New Adult	19	16
Persons with Disabilities	0	0
Other Coverage	0	0
Monthly Medical and MH Expenditures - All Funds	\$40,153	\$35,711
General Fund-Federal	\$24,639	\$21,716
General Fund-State and Other Sources	\$15,514	\$13,995

#### 367. BELLEVUE SCHOOL DISTRICT

### Clients and non-clients with dependents with Apple Health Care coverage, by type of coverage

Associated Apple Health Care clients and estimated medical and mental health expenditures PREPARED BY: DSHS Research and Data Analysis Division, September 2019

# Employed Apple Health Care (AHC) clients and their AHC-covered dependents

	January 2019	April 2019
Number of Employed Clients	39	40
Number Employed 0-91 Days with Firm	3	3
Number Employed 92-365 Days with Firm	5	7
Number Employed 366+ Days with Firm	31	30
Associated Apple Health Care Clients	74	74
Family Medical/Pregnant Women	9	11
Children's Medical and SCHIP	27	27
New Adult	35	33
Persons with Disabilities	3	3
Other Coverage	0	0
Monthly Medical and MH Expenditures - All Funds	\$27,500	\$27,505
General Fund-Federal	\$21,339	\$20,908
General Fund-State and Other Sources	\$6,161	\$6,597

# Non-client individuals with dependents with Apple Health Care coverage

	January 2019	April 2019
Number of Employed Non-Clients	32	33
Number Employed 0-91 Days with Firm	1	0
Number Employed 92-365 Days with Firm	1	1
Number Employed 366+ Days with Firm	30	32
Associated Apple Health Care Clients	44	49
Family Medical/Pregnant Women	0	0
Children's Medical and SCHIP	42	46
New Adult	1	2
Persons with Disabilities	1	1
Other Coverage	0	0
Monthly Medical and MH Expenditures - All Funds	\$8,924	\$10,108
General Fund-Federal	\$4,804	\$5,613
General Fund-State and Other Sources	\$4,119	\$4,495

# **TOTAL**

	January 2019	April 2019
Number of Employed Clients/Non-Clients	71	73
Number Employed 0-91 Days with Firm	4	3
Number Employed 92-365 Days with Firm	6	8
Number Employed 366+ Days with Firm	61	62
Associated Apple Health Care Clients	118	123
Family Medical/Pregnant Women	9	11
Children's Medical and SCHIP	69	73
New Adult	36	35
Persons with Disabilities	4	4
Other Coverage	0	0
Monthly Medical and MH Expenditures - All Funds	\$36,424	\$37,612
General Fund-Federal	\$26,144	\$26,521
General Fund-State and Other Sources	\$10,280	\$11,092

#### 367. EMPLOYBRIDGE

### Clients and non-clients with dependents with Apple Health Care coverage, by type of coverage

Associated Apple Health Care clients and estimated medical and mental health expenditures PREPARED BY: DSHS Research and Data Analysis Division, September 2019

# Employed Apple Health Care (AHC) clients and their AHC-covered dependents

	January 2019	April 2019
Number of Employed Clients	61	50
Number Employed 0-91 Days with Firm	7	2
Number Employed 92-365 Days with Firm	19	17
Number Employed 366+ Days with Firm	35	31
Associated Apple Health Care Clients	104	90
Family Medical/Pregnant Women	13	8
Children's Medical and SCHIP	42	39
New Adult	47	41
Persons with Disabilities	2	2
Other Coverage	0	0
Monthly Medical and MH Expenditures - All Funds	\$36,596	\$31,068
General Fund-Federal	\$28,489	\$24,424
General Fund-State and Other Sources	\$8,107	\$6,644

# Non-client individuals with dependents with Apple Health Care coverage

	January 2019	April 2019
Number of Employed Non-Clients	15	18
Number Employed 0-91 Days with Firm	1	0
Number Employed 92-365 Days with Firm	3	4
Number Employed 366+ Days with Firm	11	14
Associated Apple Health Care Clients	29	32
Family Medical/Pregnant Women	2	1
Children's Medical and SCHIP	26	30
New Adult	1	1
Persons with Disabilities	0	0
Other Coverage	0	0
Monthly Medical and MH Expenditures - All Funds	\$6,083	\$6,371
General Fund-Federal	\$3,363	\$3,481
General Fund-State and Other Sources	\$2,721	\$2,891

# **TOTAL**

	January 2019	April 2019
Number of Employed Clients/Non-Clients	76	68
Number Employed 0-91 Days with Firm	8	2
Number Employed 92-365 Days with Firm	22	21
Number Employed 366+ Days with Firm	46	45
Associated Apple Health Care Clients	133	122
Family Medical/Pregnant Women	15	9
Children's Medical and SCHIP	68	69
New Adult	48	42
Persons with Disabilities	2	2
Other Coverage	0	0
Monthly Medical and MH Expenditures - All Funds	\$42,680	\$37,439
General Fund-Federal	\$31,852	\$27,905
General Fund-State and Other Sources	\$10,828	\$9,535

#### **367. LEADPOINT BUSINESS SERVICES**

### Clients and non-clients with dependents with Apple Health Care coverage, by type of coverage

Associated Apple Health Care clients and estimated medical and mental health expenditures PREPARED BY: DSHS Research and Data Analysis Division, September 2019

### Employed Apple Health Care (AHC) clients and their AHC-covered dependents

	January 2019	April 2019
Number of Employed Clients	28	31
Number Employed 0-91 Days with Firm	1	6
Number Employed 92-365 Days with Firm	10	7
Number Employed 366+ Days with Firm	17	18
Associated Apple Health Care Clients	72	72
Family Medical/Pregnant Women	6	9
Children's Medical and SCHIP	41	38
New Adult	25	25
Persons with Disabilities	0	0
Other Coverage	0	0
Monthly Medical and MH Expenditures - All Funds	\$21,442	\$22,254
General Fund-Federal	\$16,028	\$16,434
General Fund-State and Other Sources	\$5,414	\$5,820

# Non-client individuals with dependents with Apple Health Care coverage

	January 2019	April 2019
Number of Employed Non-Clients	42	43
Number Employed 0-91 Days with Firm	1	2
Number Employed 92-365 Days with Firm	9	7
Number Employed 366+ Days with Firm	32	34
Associated Apple Health Care Clients	81	90
Family Medical/Pregnant Women	1	4
Children's Medical and SCHIP	78	84
New Adult	1	1
Persons with Disabilities	1	1
Other Coverage	0	0
Monthly Medical and MH Expenditures - All Funds	\$15,906	\$18,297
General Fund-Federal	\$8,130	\$9,347
General Fund-State and Other Sources	\$7,776	\$8,950

# **TOTAL**

	January 2019	April 2019
Number of Employed Clients/Non-Clients	70	74
Number Employed 0-91 Days with Firm	2	8
Number Employed 92-365 Days with Firm	19	14
Number Employed 366+ Days with Firm	49	52
Associated Apple Health Care Clients	153	162
Family Medical/Pregnant Women	7	13
Children's Medical and SCHIP	119	122
New Adult	26	26
Persons with Disabilities	1	1
Other Coverage	0	0
Monthly Medical and MH Expenditures - All Funds	\$37,348	\$40,551
General Fund-Federal	\$24,158	\$25,781
General Fund-State and Other Sources	\$13,190	\$14,770

#### **370. COLUMBIA REACH PACK**

### Clients and non-clients with dependents with Apple Health Care coverage, by type of coverage

Associated Apple Health Care clients and estimated medical and mental health expenditures PREPARED BY: DSHS Research and Data Analysis Division, September 2019

# Employed Apple Health Care (AHC) clients and their AHC-covered dependents

	January 2019	April 2019
Number of Employed Clients	37	40
Number Employed 0-91 Days with Firm	5	1
Number Employed 92-365 Days with Firm	12	13
Number Employed 366+ Days with Firm	20	26
Associated Apple Health Care Clients	69	83
Family Medical/Pregnant Women	7	10
Children's Medical and SCHIP	36	46
New Adult	23	24
Persons with Disabilities	3	3
Other Coverage	0	0
Monthly Medical and MH Expenditures - All Funds	\$20,974	\$24,618
General Fund-Federal	\$15,417	\$17,456
General Fund-State and Other Sources	\$5,557	\$7,162

# Non-client individuals with dependents with Apple Health Care coverage

	January 2019	April 2019
Number of Employed Non-Clients	32	34
Number Employed 0-91 Days with Firm	0	2
Number Employed 92-365 Days with Firm	1	2
Number Employed 366+ Days with Firm	31	30
Associated Apple Health Care Clients	52	52
Family Medical/Pregnant Women	0	0
Children's Medical and SCHIP	52	52
New Adult	0	0
Persons with Disabilities	0	0
Other Coverage	0	0
Monthly Medical and MH Expenditures - All Funds	\$9,420	\$9,328
General Fund-Federal	\$4,997	\$4,863
General Fund-State and Other Sources	\$4,423	\$4,465

# **TOTAL**

	January 2019	April 2019
Number of Employed Clients/Non-Clients	69	74
Number Employed 0-91 Days with Firm	5	3
Number Employed 92-365 Days with Firm	13	15
Number Employed 366+ Days with Firm	51	56
Associated Apple Health Care Clients	121	135
Family Medical/Pregnant Women	7	10
Children's Medical and SCHIP	88	98
New Adult	23	24
Persons with Disabilities	3	3
Other Coverage	0	0
Monthly Medical and MH Expenditures - All Funds	\$30,394	\$33,946
General Fund-Federal	\$20,414	\$22,320
General Fund-State and Other Sources	\$9,980	\$11,627

#### 370. EVERGREENHEALTH

### Clients and non-clients with dependents with Apple Health Care coverage, by type of coverage

Associated Apple Health Care clients and estimated medical and mental health expenditures PREPARED BY: DSHS Research and Data Analysis Division, September 2019

# Employed Apple Health Care (AHC) clients and their AHC-covered dependents

	January 2019	April 2019
Number of Employed Clients	32	37
Number Employed 0-91 Days with Firm	4	2
Number Employed 92-365 Days with Firm	8	11
Number Employed 366+ Days with Firm	20	24
Associated Apple Health Care Clients	73	85
Family Medical/Pregnant Women	11	10
Children's Medical and SCHIP	38	45
New Adult	21	26
Persons with Disabilities	3	4
Other Coverage	0	0
Monthly Medical and MH Expenditures - All Funds	\$24,098	\$27,711
General Fund-Federal	\$16,603	\$19,493
General Fund-State and Other Sources	\$7,496	\$8,218

# Non-client individuals with dependents with Apple Health Care coverage

	January 2019	April 2019
Number of Employed Non-Clients	38	36
Number Employed 0-91 Days with Firm	0	0
Number Employed 92-365 Days with Firm	1	1
Number Employed 366+ Days with Firm	37	35
Associated Apple Health Care Clients	74	71
Family Medical/Pregnant Women	1	0
Children's Medical and SCHIP	70	69
New Adult	2	1
Persons with Disabilities	1	1
Other Coverage	0	0
Monthly Medical and MH Expenditures - All Funds	\$14,895	\$13,778
General Fund-Federal	\$8,350	\$7,653
General Fund-State and Other Sources	\$6,545	\$6,125

# **TOTAL**

	January 2019	April 2019
Number of Employed Clients/Non-Clients	70	73
Number Employed 0-91 Days with Firm	4	2
Number Employed 92-365 Days with Firm	9	12
Number Employed 366+ Days with Firm	57	59
Associated Apple Health Care Clients	147	156
Family Medical/Pregnant Women	12	10
Children's Medical and SCHIP	108	114
New Adult	23	27
Persons with Disabilities	4	5
Other Coverage	0	0
Monthly Medical and MH Expenditures - All Funds	\$38,993	\$41,489
General Fund-Federal	\$24,953	\$27,146
General Fund-State and Other Sources	\$14,041	\$14,343

#### **370. PHILLIPS 66**

### Clients and non-clients with dependents with Apple Health Care coverage, by type of coverage

Associated Apple Health Care clients and estimated medical and mental health expenditures PREPARED BY: DSHS Research and Data Analysis Division, September 2019

# Employed Apple Health Care (AHC) clients and their AHC-covered dependents

	January 2019	April 2019
Number of Employed Clients	58	52
Number Employed 0-91 Days with Firm	10	6
Number Employed 92-365 Days with Firm	19	16
Number Employed 366+ Days with Firm	29	30
Associated Apple Health Care Clients	127	111
Family Medical/Pregnant Women	15	11
Children's Medical and SCHIP	64	56
New Adult	48	44
Persons with Disabilities	0	0
Other Coverage	0	0
Monthly Medical and MH Expenditures - All Funds	\$40,394	\$35,307
General Fund-Federal	\$30,605	\$27,194
General Fund-State and Other Sources	\$9,789	\$8,113

# Non-client individuals with dependents with Apple Health Care coverage

	January 2019	April 2019
Number of Employed Non-Clients	16	17
Number Employed 0-91 Days with Firm	0	0
Number Employed 92-365 Days with Firm	2	4
Number Employed 366+ Days with Firm	14	13
Associated Apple Health Care Clients	27	29
Family Medical/Pregnant Women	1	1
Children's Medical and SCHIP	25	27
New Adult	1	1
Persons with Disabilities	0	0
Other Coverage	0	0
Monthly Medical and MH Expenditures - All Funds	\$5,383	\$5,768
General Fund-Federal	\$2,847	\$2,987
General Fund-State and Other Sources	\$2,536	\$2,780

# **TOTAL**

	January 2019	April 2019
Number of Employed Clients/Non-Clients	74	69
Number Employed 0-91 Days with Firm	10	6
Number Employed 92-365 Days with Firm	21	20
Number Employed 366+ Days with Firm	43	43
Associated Apple Health Care Clients	154	140
Family Medical/Pregnant Women	16	12
Children's Medical and SCHIP	89	83
New Adult	49	45
Persons with Disabilities	0	0
Other Coverage	0	0
Monthly Medical and MH Expenditures - All Funds	\$45,776	\$41,074
General Fund-Federal	\$33,451	\$30,181
General Fund-State and Other Sources	\$12,325	\$10,893

#### **370. SKAGIT VALLEY HOSPITAL**

### Clients and non-clients with dependents with Apple Health Care coverage, by type of coverage

Associated Apple Health Care clients and estimated medical and mental health expenditures PREPARED BY: DSHS Research and Data Analysis Division, September 2019

# Employed Apple Health Care (AHC) clients and their AHC-covered dependents

	January 2019	April 2019
Number of Employed Clients	28	24
Number Employed 0-91 Days with Firm	0	0
Number Employed 92-365 Days with Firm	4	3
Number Employed 366+ Days with Firm	24	21
Associated Apple Health Care Clients	92	74
Family Medical/Pregnant Women	8	6
Children's Medical and SCHIP	62	51
New Adult	20	15
Persons with Disabilities	2	2
Other Coverage	0	0
Monthly Medical and MH Expenditures - All Funds	\$25,775	\$20,613
General Fund-Federal	\$17,276	\$13,559
General Fund-State and Other Sources	\$8,499	\$7,054

# Non-client individuals with dependents with Apple Health Care coverage

	January 2019	April 2019
Number of Employed Non-Clients	47	44
Number Employed 0-91 Days with Firm	0	0
Number Employed 92-365 Days with Firm	3	1
Number Employed 366+ Days with Firm	44	43
Associated Apple Health Care Clients	86	82
Family Medical/Pregnant Women	0	0
Children's Medical and SCHIP	84	80
New Adult	0	0
Persons with Disabilities	2	2
Other Coverage	0	0
Monthly Medical and MH Expenditures - All Funds	\$16,867	\$16,162
General Fund-Federal	\$9,241	\$8,811
General Fund-State and Other Sources	\$7,625	\$7,351

# **TOTAL**

	January 2019	April 2019
Number of Employed Clients/Non-Clients	75	68
Number Employed 0-91 Days with Firm	0	0
Number Employed 92-365 Days with Firm	7	4
Number Employed 366+ Days with Firm	68	64
Associated Apple Health Care Clients	178	156
Family Medical/Pregnant Women	8	6
Children's Medical and SCHIP	146	131
New Adult	20	15
Persons with Disabilities	4	4
Other Coverage	0	0
Monthly Medical and MH Expenditures - All Funds	\$42,641	\$36,775
General Fund-Federal	\$26,517	\$22,370
General Fund-State and Other Sources	\$16,124	\$14,405

#### **374. GATE GOURMET INC**

# Clients and non-clients with dependents with Apple Health Care coverage, by type of coverage

Associated Apple Health Care clients and estimated medical and mental health expenditures PREPARED BY: DSHS Research and Data Analysis Division, September 2019

# Employed Apple Health Care (AHC) clients and their AHC-covered dependents

	January 2019	April 2019
Number of Employed Clients	36	30
Number Employed 0-91 Days with Firm	2	1
Number Employed 92-365 Days with Firm	10	8
Number Employed 366+ Days with Firm	24	21
Associated Apple Health Care Clients	88	69
Family Medical/Pregnant Women	16	13
Children's Medical and SCHIP	48	35
New Adult	23	20
Persons with Disabilities	1	1
Other Coverage	0	0
Monthly Medical and MH Expenditures - All Funds	\$27,511	\$22,414
General Fund-Federal	\$18,743	\$15,544
General Fund-State and Other Sources	\$8,769	\$6,870

# Non-client individuals with dependents with Apple Health Care coverage

	January 2019	April 2019
Number of Employed Non-Clients	38	38
Number Employed 0-91 Days with Firm	1	3
Number Employed 92-365 Days with Firm	5	3
Number Employed 366+ Days with Firm	32	32
Associated Apple Health Care Clients	62	54
Family Medical/Pregnant Women	1	2
Children's Medical and SCHIP	61	51
New Adult	0	1
Persons with Disabilities	0	0
Other Coverage	0	0
Monthly Medical and MH Expenditures - All Funds	\$11,374	\$10,540
General Fund-Federal	\$6,043	\$5,930
General Fund-State and Other Sources	\$5,331	\$4,610

# **TOTAL**

	January 2019	April 2019
Number of Employed Clients/Non-Clients	74	68
Number Employed 0-91 Days with Firm	3	4
Number Employed 92-365 Days with Firm	15	11
Number Employed 366+ Days with Firm	56	53
Associated Apple Health Care Clients	150	123
Family Medical/Pregnant Women	17	15
Children's Medical and SCHIP	109	86
New Adult	23	21
Persons with Disabilities	1	1
Other Coverage	0	0
Monthly Medical and MH Expenditures - All Funds	\$38,885	\$32,954
General Fund-Federal	\$24,785	\$21,473
General Fund-State and Other Sources	\$14,100	\$11,480

#### 374. KELLERMEYER BERGENSONS SERVICES

# Clients and non-clients with dependents with Apple Health Care coverage, by type of coverage

Associated Apple Health Care clients and estimated medical and mental health expenditures PREPARED BY: DSHS Research and Data Analysis Division, September 2019

### Employed Apple Health Care (AHC) clients and their AHC-covered dependents

	January 2019	April 2019
Number of Employed Clients	30	30
Number Employed 0-91 Days with Firm	3	4
Number Employed 92-365 Days with Firm	14	11
Number Employed 366+ Days with Firm	13	15
Associated Apple Health Care Clients	48	50
Family Medical/Pregnant Women	6	9
Children's Medical and SCHIP	17	21
New Adult	25	20
Persons with Disabilities	0	0
Other Coverage	0	0
Monthly Medical and MH Expenditures - All Funds	\$17,129	\$16,965
General Fund-Federal	\$13,985	\$12,819
General Fund-State and Other Sources	\$3,144	\$4,146

# Non-client individuals with dependents with Apple Health Care coverage

	January 2019	April 2019
Number of Employed Non-Clients	43	39
Number Employed 0-91 Days with Firm	2	1
Number Employed 92-365 Days with Firm	9	7
Number Employed 366+ Days with Firm	32	31
Associated Apple Health Care Clients	60	55
Family Medical/Pregnant Women	0	0
Children's Medical and SCHIP	60	55
New Adult	0	0
Persons with Disabilities	0	0
Other Coverage	0	0
Monthly Medical and MH Expenditures - All Funds	\$10,744	\$9,949
General Fund-Federal	\$5,193	\$4,804
General Fund-State and Other Sources	\$5,552	\$5,145

# **TOTAL**

	January 2019	April 2019
Number of Employed Clients/Non-Clients	73	69
Number Employed 0-91 Days with Firm	5	5
Number Employed 92-365 Days with Firm	23	18
Number Employed 366+ Days with Firm	45	46
Associated Apple Health Care Clients	108	105
Family Medical/Pregnant Women	6	9
Children's Medical and SCHIP	77	76
New Adult	25	20
Persons with Disabilities	0	0
Other Coverage	0	0
Monthly Medical and MH Expenditures - All Funds	\$27,874	\$26,913
General Fund-Federal	\$19,178	\$17,623
General Fund-State and Other Sources	\$8,695	\$9,290

#### **374. SPOKESMAN REVIEW**

### Clients and non-clients with dependents with Apple Health Care coverage, by type of coverage

Associated Apple Health Care clients and estimated medical and mental health expenditures PREPARED BY: DSHS Research and Data Analysis Division, September 2019

# Employed Apple Health Care (AHC) clients and their AHC-covered dependents

	January 2019	April 2019
Number of Employed Clients	60	53
Number Employed 0-91 Days with Firm	3	0
Number Employed 92-365 Days with Firm	8	10
Number Employed 366+ Days with Firm	49	43
Associated Apple Health Care Clients	110	100
Family Medical/Pregnant Women	9	6
Children's Medical and SCHIP	41	36
New Adult	57	55
Persons with Disabilities	3	3
Other Coverage	0	0
Monthly Medical and MH Expenditures - All Funds	\$40,002	\$36,822
General Fund-Federal	\$32,360	\$30,336
General Fund-State and Other Sources	\$7,642	\$6,485

# Non-client individuals with dependents with Apple Health Care coverage

	January 2019	April 2019
Number of Employed Non-Clients	14	15
Number Employed 0-91 Days with Firm	0	0
Number Employed 92-365 Days with Firm	1	0
Number Employed 366+ Days with Firm	13	15
Associated Apple Health Care Clients	8	10
Family Medical/Pregnant Women	0	1
Children's Medical and SCHIP	8	9
New Adult	0	0
Persons with Disabilities	0	0
Other Coverage	0	0
Monthly Medical and MH Expenditures - All Funds	\$1,456	\$2,093
General Fund-Federal	\$754	\$1,072
General Fund-State and Other Sources	\$702	\$1,020

# **TOTAL**

	January 2019	April 2019
Number of Employed Clients/Non-Clients	74	68
Number Employed 0-91 Days with Firm	3	0
Number Employed 92-365 Days with Firm	9	10
Number Employed 366+ Days with Firm	62	58
Associated Apple Health Care Clients	118	110
Family Medical/Pregnant Women	9	7
Children's Medical and SCHIP	49	45
New Adult	57	55
Persons with Disabilities	3	3
Other Coverage	0	0
Monthly Medical and MH Expenditures - All Funds	\$41,458	\$38,914
General Fund-Federal	\$33,114	\$31,409
General Fund-State and Other Sources	\$8,344	\$7,506

#### 374. TRADESMEN INTERNATIONAL

### Clients and non-clients with dependents with Apple Health Care coverage, by type of coverage

Associated Apple Health Care clients and estimated medical and mental health expenditures PREPARED BY: DSHS Research and Data Analysis Division, September 2019

# Employed Apple Health Care (AHC) clients and their AHC-covered dependents

	January 2019	April 2019
Number of Employed Clients	57	46
Number Employed 0-91 Days with Firm	2	3
Number Employed 92-365 Days with Firm	28	16
Number Employed 366+ Days with Firm	27	27
Associated Apple Health Care Clients	112	88
Family Medical/Pregnant Women	22	19
Children's Medical and SCHIP	45	33
New Adult	44	35
Persons with Disabilities	1	1
Other Coverage	0	0
Monthly Medical and MH Expenditures - All Funds	\$38,988	\$31,363
General Fund-Federal	\$29,034	\$23,271
General Fund-State and Other Sources	\$9,954	\$8,093

# Non-client individuals with dependents with Apple Health Care coverage

	January 2019	April 2019
Number of Employed Non-Clients	18	21
Number Employed 0-91 Days with Firm	1	0
Number Employed 92-365 Days with Firm	3	4
Number Employed 366+ Days with Firm	14	17
Associated Apple Health Care Clients	39	44
Family Medical/Pregnant Women	0	0
Children's Medical and SCHIP	38	43
New Adult	1	1
Persons with Disabilities	0	0
Other Coverage	0	0
Monthly Medical and MH Expenditures - All Funds	\$7,336	\$8,186
General Fund-Federal	\$4,093	\$4,701
General Fund-State and Other Sources	\$3,243	\$3,485

# **TOTAL**

	January 2019	April 2019
Number of Employed Clients/Non-Clients	75	67
Number Employed 0-91 Days with Firm	3	3
Number Employed 92-365 Days with Firm	31	20
Number Employed 366+ Days with Firm	41	44
Associated Apple Health Care Clients	151	132
Family Medical/Pregnant Women	22	19
Children's Medical and SCHIP	83	76
New Adult	45	36
Persons with Disabilities	1	1
Other Coverage	0	0
Monthly Medical and MH Expenditures - All Funds	\$46,324	\$39,549
General Fund-Federal	\$33,128	\$27,971
General Fund-State and Other Sources	\$13,196	\$11,578

#### **378. ALLIED UNIVERSAL**

### Clients and non-clients with dependents with Apple Health Care coverage, by type of coverage

Associated Apple Health Care clients and estimated medical and mental health expenditures PREPARED BY: DSHS Research and Data Analysis Division, September 2019

# Employed Apple Health Care (AHC) clients and their AHC-covered dependents

	January 2019	April 2019
Number of Employed Clients	42	49
Number Employed 0-91 Days with Firm	2	10
Number Employed 92-365 Days with Firm	19	17
Number Employed 366+ Days with Firm	21	22
Associated Apple Health Care Clients	103	126
Family Medical/Pregnant Women	14	15
Children's Medical and SCHIP	54	68
New Adult	34	43
Persons with Disabilities	1	0
Other Coverage	0	0
Monthly Medical and MH Expenditures - All Funds	\$32,488	\$38,685
General Fund-Federal	\$23,616	\$28,666
General Fund-State and Other Sources	\$8,872	\$10,019

# Non-client individuals with dependents with Apple Health Care coverage

	January 2019	April 2019
Number of Employed Non-Clients	23	26
Number Employed 0-91 Days with Firm	0	1
Number Employed 92-365 Days with Firm	4	4
Number Employed 366+ Days with Firm	19	21
Associated Apple Health Care Clients	45	55
Family Medical/Pregnant Women	3	2
Children's Medical and SCHIP	39	48
New Adult	3	5
Persons with Disabilities	0	0
Other Coverage	0	0
Monthly Medical and MH Expenditures - All Funds	\$9,850	\$11,919
General Fund-Federal	\$5,601	\$7,148
General Fund-State and Other Sources	\$4,248	\$4,771

# **TOTAL**

	January 2019	April 2019
Number of Employed Clients/Non-Clients	65	75
Number Employed 0-91 Days with Firm	2	11
Number Employed 92-365 Days with Firm	23	21
Number Employed 366+ Days with Firm	40	43
Associated Apple Health Care Clients	148	181
Family Medical/Pregnant Women	17	17
Children's Medical and SCHIP	93	116
New Adult	37	48
Persons with Disabilities	1	0
Other Coverage	0	0
Monthly Medical and MH Expenditures - All Funds	\$42,338	\$50,604
General Fund-Federal	\$29,218	\$35,814
General Fund-State and Other Sources	\$13,120	\$14,790

#### 378. CENTRAL WASHINGTON HOSPITAL

### Clients and non-clients with dependents with Apple Health Care coverage, by type of coverage

Associated Apple Health Care clients and estimated medical and mental health expenditures PREPARED BY: DSHS Research and Data Analysis Division, September 2019

### Employed Apple Health Care (AHC) clients and their AHC-covered dependents

	January 2019	April 2019
Number of Employed Clients	20	15
Number Employed 0-91 Days with Firm	0	0
Number Employed 92-365 Days with Firm	0	0
Number Employed 366+ Days with Firm	20	15
Associated Apple Health Care Clients	53	45
Family Medical/Pregnant Women	5	5
Children's Medical and SCHIP	31	29
New Adult	17	11
Persons with Disabilities	0	0
Other Coverage	0	0
Monthly Medical and MH Expenditures - All Funds	\$15,626	\$12,549
General Fund-Federal	\$11,499	\$8,660
General Fund-State and Other Sources	\$4,127	\$3,889

# Non-client individuals with dependents with Apple Health Care coverage

	January 2019	April 2019
Number of Employed Non-Clients	52	53
Number Employed 0-91 Days with Firm	0	0
Number Employed 92-365 Days with Firm	1	1
Number Employed 366+ Days with Firm	51	52
Associated Apple Health Care Clients	94	96
Family Medical/Pregnant Women	0	0
Children's Medical and SCHIP	93	95
New Adult	1	1
Persons with Disabilities	0	0
Other Coverage	0	0
Monthly Medical and MH Expenditures - All Funds	\$17,174	\$17,484
General Fund-Federal	\$9,664	\$9,975
General Fund-State and Other Sources	\$7,510	\$7,509

# **TOTAL**

	January 2019	April 2019
Number of Employed Clients/Non-Clients	72	68
Number Employed 0-91 Days with Firm	0	0
Number Employed 92-365 Days with Firm	1	1
Number Employed 366+ Days with Firm	71	67
Associated Apple Health Care Clients	147	141
Family Medical/Pregnant Women	5	5
Children's Medical and SCHIP	124	124
New Adult	18	12
Persons with Disabilities	0	0
Other Coverage	0	0
Monthly Medical and MH Expenditures - All Funds	\$32,800	\$30,033
General Fund-Federal	\$21,163	\$18,635
General Fund-State and Other Sources	\$11,637	\$11,398

#### 378. GREAT AMERICAN GAMING CORP

### Clients and non-clients with dependents with Apple Health Care coverage, by type of coverage

Associated Apple Health Care clients and estimated medical and mental health expenditures PREPARED BY: DSHS Research and Data Analysis Division, September 2019

### Employed Apple Health Care (AHC) clients and their AHC-covered dependents

	January 2019	April 2019
Number of Employed Clients	36	31
Number Employed 0-91 Days with Firm	0	0
Number Employed 92-365 Days with Firm	6	6
Number Employed 366+ Days with Firm	30	25
Associated Apple Health Care Clients	85	75
Family Medical/Pregnant Women	13	8
Children's Medical and SCHIP	46	41
New Adult	25	24
Persons with Disabilities	1	2
Other Coverage	0	0
Monthly Medical and MH Expenditures - All Funds	\$25,902	\$23,153
General Fund-Federal	\$18,372	\$16,780
General Fund-State and Other Sources	\$7,530	\$6,372

# Non-client individuals with dependents with Apple Health Care coverage

	January 2019	April 2019
Number of Employed Non-Clients	38	35
Number Employed 0-91 Days with Firm	0	0
Number Employed 92-365 Days with Firm	2	2
Number Employed 366+ Days with Firm	36	33
Associated Apple Health Care Clients	68	60
Family Medical/Pregnant Women	0	0
Children's Medical and SCHIP	68	60
New Adult	0	0
Persons with Disabilities	0	0
Other Coverage	0	0
Monthly Medical and MH Expenditures - All Funds	\$12,161	\$10,686
General Fund-Federal	\$6,379	\$5,668
General Fund-State and Other Sources	\$5,781	\$5,018

# **TOTAL**

	January 2019	April 2019
Number of Employed Clients/Non-Clients	74	66
Number Employed 0-91 Days with Firm	0	0
Number Employed 92-365 Days with Firm	8	8
Number Employed 366+ Days with Firm	66	58
Associated Apple Health Care Clients	153	135
Family Medical/Pregnant Women	13	8
Children's Medical and SCHIP	114	101
New Adult	25	24
Persons with Disabilities	1	2
Other Coverage	0	0
Monthly Medical and MH Expenditures - All Funds	\$38,063	\$33,839
General Fund-Federal	\$24,751	\$22,448
General Fund-State and Other Sources	\$13,312	\$11,391

#### 381. BANNER BANK

### Clients and non-clients with dependents with Apple Health Care coverage, by type of coverage

Associated Apple Health Care clients and estimated medical and mental health expenditures PREPARED BY: DSHS Research and Data Analysis Division, September 2019

# Employed Apple Health Care (AHC) clients and their AHC-covered dependents

	January 2019	April 2019
Number of Employed Clients	26	21
Number Employed 0-91 Days with Firm	6	2
Number Employed 92-365 Days with Firm	3	9
Number Employed 366+ Days with Firm	17	10
Associated Apple Health Care Clients	68	61
Family Medical/Pregnant Women	10	7
Children's Medical and SCHIP	41	38
New Adult	17	16
Persons with Disabilities	0	0
Other Coverage	0	0
Monthly Medical and MH Expenditures - All Funds	\$19,726	\$17,363
General Fund-Federal	\$13,549	\$12,151
General Fund-State and Other Sources	\$6,177	\$5,212

# Non-client individuals with dependents with Apple Health Care coverage

	January 2019	April 2019
Number of Employed Non-Clients	44	48
Number Employed 0-91 Days with Firm	0	2
Number Employed 92-365 Days with Firm	4	1
Number Employed 366+ Days with Firm	40	45
Associated Apple Health Care Clients	76	79
Family Medical/Pregnant Women	0	0
Children's Medical and SCHIP	76	79
New Adult	0	0
Persons with Disabilities	0	0
Other Coverage	0	0
Monthly Medical and MH Expenditures - All Funds	\$13,740	\$14,290
General Fund-Federal	\$7,365	\$7,640
General Fund-State and Other Sources	\$6,375	\$6,650

# **TOTAL**

	January 2019	April 2019
Number of Employed Clients/Non-Clients	70	69
Number Employed 0-91 Days with Firm	6	4
Number Employed 92-365 Days with Firm	7	10
Number Employed 366+ Days with Firm	57	55
Associated Apple Health Care Clients	144	140
Family Medical/Pregnant Women	10	7
Children's Medical and SCHIP	117	117
New Adult	17	16
Persons with Disabilities	0	0
Other Coverage	0	0
Monthly Medical and MH Expenditures - All Funds	\$33,466	\$31,653
General Fund-Federal	\$20,914	\$19,791
General Fund-State and Other Sources	\$12,552	\$11,862

#### 381. FARMER'S INSURANCE

# Clients and non-clients with dependents with Apple Health Care coverage, by type of coverage

Associated Apple Health Care clients and estimated medical and mental health expenditures PREPARED BY: DSHS Research and Data Analysis Division, September 2019

# Employed Apple Health Care (AHC) clients and their AHC-covered dependents

	January 2019	April 2019
Number of Employed Clients	37	40
Number Employed 0-91 Days with Firm	0	3
Number Employed 92-365 Days with Firm	8	5
Number Employed 366+ Days with Firm	29	32
Associated Apple Health Care Clients	88	92
Family Medical/Pregnant Women	8	9
Children's Medical and SCHIP	50	52
New Adult	30	31
Persons with Disabilities	0	0
Other Coverage	0	0
Monthly Medical and MH Expenditures - All Funds	\$26,339	\$27,611
General Fund-Federal	\$19,674	\$20,527
General Fund-State and Other Sources	\$6,665	\$7,084

# Non-client individuals with dependents with Apple Health Care coverage

	January 2019	April 2019
Number of Employed Non-Clients	31	31
Number Employed 0-91 Days with Firm	1	0
Number Employed 92-365 Days with Firm	2	2
Number Employed 366+ Days with Firm	28	29
Associated Apple Health Care Clients	50	48
Family Medical/Pregnant Women	0	0
Children's Medical and SCHIP	49	47
New Adult	1	1
Persons with Disabilities	0	0
Other Coverage	0	0
Monthly Medical and MH Expenditures - All Funds	\$9,341	\$8,975
General Fund-Federal	\$5,122	\$4,939
General Fund-State and Other Sources	\$4,219	\$4,036

# **TOTAL**

	January 2019	April 2019
Number of Employed Clients/Non-Clients	68	71
Number Employed 0-91 Days with Firm	1	3
Number Employed 92-365 Days with Firm	10	7
Number Employed 366+ Days with Firm	57	61
Associated Apple Health Care Clients	138	140
Family Medical/Pregnant Women	8	9
Children's Medical and SCHIP	99	99
New Adult	31	32
Persons with Disabilities	0	0
Other Coverage	0	0
Monthly Medical and MH Expenditures - All Funds	\$35,680	\$36,586
General Fund-Federal	\$24,796	\$25,466
General Fund-State and Other Sources	\$10,884	\$11,120

#### 381. MENZIES AVIATION

### Clients and non-clients with dependents with Apple Health Care coverage, by type of coverage

Associated Apple Health Care clients and estimated medical and mental health expenditures PREPARED BY: DSHS Research and Data Analysis Division, September 2019

# Employed Apple Health Care (AHC) clients and their AHC-covered dependents

	January 2019	April 2019
Number of Employed Clients	30	25
Number Employed 0-91 Days with Firm	1	2
Number Employed 92-365 Days with Firm	0	1
Number Employed 366+ Days with Firm	29	22
Associated Apple Health Care Clients	65	44
Family Medical/Pregnant Women	6	5
Children's Medical and SCHIP	31	18
New Adult	28	21
Persons with Disabilities	0	0
Other Coverage	0	0
Monthly Medical and MH Expenditures - All Funds	\$21,232	\$15,235
General Fund-Federal	\$16,687	\$12,171
General Fund-State and Other Sources	\$4,545	\$3,064

# Non-client individuals with dependents with Apple Health Care coverage

	January 2019	April 2019
Number of Employed Non-Clients	41	43
Number Employed 0-91 Days with Firm	0	0
Number Employed 92-365 Days with Firm	0	0
Number Employed 366+ Days with Firm	41	43
Associated Apple Health Care Clients	72	83
Family Medical/Pregnant Women	2	2
Children's Medical and SCHIP	68	79
New Adult	2	2
Persons with Disabilities	0	0
Other Coverage	0	0
Monthly Medical and MH Expenditures - All Funds	\$14,161	\$16,185
General Fund-Federal	\$7,801	\$8,787
General Fund-State and Other Sources	\$6,360	\$7,398

# **TOTAL**

	January 2019	April 2019
Number of Employed Clients/Non-Clients	71	68
Number Employed 0-91 Days with Firm	1	2
Number Employed 92-365 Days with Firm	0	1
Number Employed 366+ Days with Firm	70	65
Associated Apple Health Care Clients	137	127
Family Medical/Pregnant Women	8	7
Children's Medical and SCHIP	99	97
New Adult	30	23
Persons with Disabilities	0	0
Other Coverage	0	0
Monthly Medical and MH Expenditures - All Funds	\$35,393	\$31,420
General Fund-Federal	\$24,488	\$20,958
General Fund-State and Other Sources	\$10,905	\$10,462

#### 384. EVERETT SCHOOL DISTRICT

### Clients and non-clients with dependents with Apple Health Care coverage, by type of coverage

Associated Apple Health Care clients and estimated medical and mental health expenditures PREPARED BY: DSHS Research and Data Analysis Division, September 2019

### Employed Apple Health Care (AHC) clients and their AHC-covered dependents

	January 2019	April 2019
Number of Employed Clients	49	41
Number Employed 0-91 Days with Firm	1	0
Number Employed 92-365 Days with Firm	9	7
Number Employed 366+ Days with Firm	39	34
Associated Apple Health Care Clients	91	81
Family Medical/Pregnant Women	17	11
Children's Medical and SCHIP	39	37
New Adult	33	31
Persons with Disabilities	1	1
Other Coverage	1	1
Monthly Medical and MH Expenditures - All Funds	\$30,586	\$26,593
General Fund-Federal	\$22,378	\$19,948
General Fund-State and Other Sources	\$8,208	\$6,646

# Non-client individuals with dependents with Apple Health Care coverage

	January 2019	April 2019
Number of Employed Non-Clients	23	25
Number Employed 0-91 Days with Firm	0	0
Number Employed 92-365 Days with Firm	0	0
Number Employed 366+ Days with Firm	23	25
Associated Apple Health Care Clients	34	40
Family Medical/Pregnant Women	0	1
Children's Medical and SCHIP	33	38
New Adult	1	1
Persons with Disabilities	0	0
Other Coverage	0	0
Monthly Medical and MH Expenditures - All Funds	\$6,439	\$7,808
General Fund-Federal	\$3,593	\$4,277
General Fund-State and Other Sources	\$2,846	\$3,531

# **TOTAL**

	January 2019	April 2019
Number of Employed Clients/Non-Clients	72	66
Number Employed 0-91 Days with Firm	1	0
Number Employed 92-365 Days with Firm	9	7
Number Employed 366+ Days with Firm	62	59
Associated Apple Health Care Clients	125	121
Family Medical/Pregnant Women	17	12
Children's Medical and SCHIP	72	75
New Adult	34	32
Persons with Disabilities	1	1
Other Coverage	1	1
Monthly Medical and MH Expenditures - All Funds	\$37,025	\$34,402
General Fund-Federal	\$25,970	\$24,225
General Fund-State and Other Sources	\$11,055	\$10,177

#### 384. MAZATLAN RESTAURANT

### Clients and non-clients with dependents with Apple Health Care coverage, by type of coverage

Associated Apple Health Care clients and estimated medical and mental health expenditures PREPARED BY: DSHS Research and Data Analysis Division, September 2019

# Employed Apple Health Care (AHC) clients and their AHC-covered dependents

	January 2019	April 2019
Number of Employed Clients	17	14
Number Employed 0-91 Days with Firm	1	0
Number Employed 92-365 Days with Firm	5	3
Number Employed 366+ Days with Firm	11	11
Associated Apple Health Care Clients	18	17
Family Medical/Pregnant Women	4	3
Children's Medical and SCHIP	10	9
New Adult	2	3
Persons with Disabilities	2	2
Other Coverage	0	0
Monthly Medical and MH Expenditures - All Funds	\$6,507	\$6,322
General Fund-Federal	\$3,687	\$3,812
General Fund-State and Other Sources	\$2,820	\$2,511

# Non-client individuals with dependents with Apple Health Care coverage

	January 2019	April 2019
Number of Employed Non-Clients	53	54
Number Employed 0-91 Days with Firm	0	0
Number Employed 92-365 Days with Firm	4	1
Number Employed 366+ Days with Firm	49	53
Associated Apple Health Care Clients	97	94
Family Medical/Pregnant Women	0	0
Children's Medical and SCHIP	96	93
New Adult	1	1
Persons with Disabilities	0	0
Other Coverage	0	0
Monthly Medical and MH Expenditures - All Funds	\$17,658	\$17,121
General Fund-Federal	\$9,231	\$9,098
General Fund-State and Other Sources	\$8,426	\$8,023

# **TOTAL**

	January 2019	April 2019
Number of Employed Clients/Non-Clients	70	68
Number Employed 0-91 Days with Firm	1	0
Number Employed 92-365 Days with Firm	9	4
Number Employed 366+ Days with Firm	60	64
Associated Apple Health Care Clients	115	111
Family Medical/Pregnant Women	4	3
Children's Medical and SCHIP	106	102
New Adult	3	4
Persons with Disabilities	2	2
Other Coverage	0	0
Monthly Medical and MH Expenditures - All Funds	\$24,165	\$23,443
General Fund-Federal	\$12,918	\$12,909
General Fund-State and Other Sources	\$11,246	\$10,534

#### 386. BLUE STAR GROWERS

### Clients and non-clients with dependents with Apple Health Care coverage, by type of coverage

Associated Apple Health Care clients and estimated medical and mental health expenditures PREPARED BY: DSHS Research and Data Analysis Division, September 2019

# Employed Apple Health Care (AHC) clients and their AHC-covered dependents

	January 2019	April 2019
Number of Employed Clients	37	38
Number Employed 0-91 Days with Firm	1	4
Number Employed 92-365 Days with Firm	10	8
Number Employed 366+ Days with Firm	26	26
Associated Apple Health Care Clients	74	89
Family Medical/Pregnant Women	5	6
Children's Medical and SCHIP	42	54
New Adult	26	29
Persons with Disabilities	1	0
Other Coverage	0	0
Monthly Medical and MH Expenditures - All Funds	\$22,593	\$25,671
General Fund-Federal	\$16,934	\$19,067
General Fund-State and Other Sources	\$5,659	\$6,604

# Non-client individuals with dependents with Apple Health Care coverage

	January 2019	April 2019
Number of Employed Non-Clients	31	31
Number Employed 0-91 Days with Firm	2	2
Number Employed 92-365 Days with Firm	2	2
Number Employed 366+ Days with Firm	27	27
Associated Apple Health Care Clients	50	49
Family Medical/Pregnant Women	0	0
Children's Medical and SCHIP	50	49
New Adult	0	0
Persons with Disabilities	0	0
Other Coverage	0	0
Monthly Medical and MH Expenditures - All Funds	\$9,078	\$8,927
General Fund-Federal	\$4,586	\$4,594
General Fund-State and Other Sources	\$4,491	\$4,333

# **TOTAL**

	January 2019	April 2019
Number of Employed Clients/Non-Clients	68	69
Number Employed 0-91 Days with Firm	3	6
Number Employed 92-365 Days with Firm	12	10
Number Employed 366+ Days with Firm	53	53
Associated Apple Health Care Clients	124	138
Family Medical/Pregnant Women	5	6
Children's Medical and SCHIP	92	103
New Adult	26	29
Persons with Disabilities	1	0
Other Coverage	0	0
Monthly Medical and MH Expenditures - All Funds	\$31,671	\$34,598
General Fund-Federal	\$21,520	\$23,660
General Fund-State and Other Sources	\$10,150	\$10,937

#### 386. OLYMPIC MEDICAL CENTER

### Clients and non-clients with dependents with Apple Health Care coverage, by type of coverage

Associated Apple Health Care clients and estimated medical and mental health expenditures PREPARED BY: DSHS Research and Data Analysis Division, September 2019

### Employed Apple Health Care (AHC) clients and their AHC-covered dependents

	January 2019	April 2019
Number of Employed Clients	23	26
Number Employed 0-91 Days with Firm	0	1
Number Employed 92-365 Days with Firm	13	5
Number Employed 366+ Days with Firm	10	20
Associated Apple Health Care Clients	62	66
Family Medical/Pregnant Women	10	12
Children's Medical and SCHIP	35	36
New Adult	17	18
Persons with Disabilities	0	0
Other Coverage	0	0
Monthly Medical and MH Expenditures - All Funds	\$18,627	\$20,170
General Fund-Federal	\$13,000	\$13,988
General Fund-State and Other Sources	\$5,628	\$6,182

# Non-client individuals with dependents with Apple Health Care coverage

	January 2019	April 2019
Number of Employed Non-Clients	44	44
Number Employed 0-91 Days with Firm	0	0
Number Employed 92-365 Days with Firm	3	1
Number Employed 366+ Days with Firm	41	43
Associated Apple Health Care Clients	70	67
Family Medical/Pregnant Women	0	0
Children's Medical and SCHIP	69	66
New Adult	1	1
Persons with Disabilities	0	0
Other Coverage	0	0
Monthly Medical and MH Expenditures - All Funds	\$13,022	\$12,501
General Fund-Federal	\$6,910	\$6,572
General Fund-State and Other Sources	\$6,112	\$5,929

# **TOTAL**

	January 2019	April 2019
Number of Employed Clients/Non-Clients	67	70
Number Employed 0-91 Days with Firm	0	1
Number Employed 92-365 Days with Firm	16	6
Number Employed 366+ Days with Firm	51	63
Associated Apple Health Care Clients	132	133
Family Medical/Pregnant Women	10	12
Children's Medical and SCHIP	104	102
New Adult	18	19
Persons with Disabilities	0	0
Other Coverage	0	0
Monthly Medical and MH Expenditures - All Funds	\$31,650	\$32,671
General Fund-Federal	\$19,910	\$20,559
General Fund-State and Other Sources	\$11,739	\$12,111

#### 386. THE ESSENTIAL BAKING CO

### Clients and non-clients with dependents with Apple Health Care coverage, by type of coverage

Associated Apple Health Care clients and estimated medical and mental health expenditures PREPARED BY: DSHS Research and Data Analysis Division, September 2019

### Employed Apple Health Care (AHC) clients and their AHC-covered dependents

	January 2019	April 2019
Number of Employed Clients	41	39
Number Employed 0-91 Days with Firm	3	3
Number Employed 92-365 Days with Firm	15	14
Number Employed 366+ Days with Firm	23	22
Associated Apple Health Care Clients	148	145
Family Medical/Pregnant Women	15	14
Children's Medical and SCHIP	96	96
New Adult	37	35
Persons with Disabilities	0	0
Other Coverage	0	0
Monthly Medical and MH Expenditures - All Funds	\$40,978	\$39,621
General Fund-Federal	\$28,342	\$27,229
General Fund-State and Other Sources	\$12,637	\$12,392

# Non-client individuals with dependents with Apple Health Care coverage

	January 2019	April 2019
Number of Employed Non-Clients	29	28
Number Employed 0-91 Days with Firm	0	1
Number Employed 92-365 Days with Firm	3	3
Number Employed 366+ Days with Firm	26	24
Associated Apple Health Care Clients	58	58
Family Medical/Pregnant Women	0	2
Children's Medical and SCHIP	56	54
New Adult	2	2
Persons with Disabilities	0	0
Other Coverage	0	0
Monthly Medical and MH Expenditures - All Funds	\$10,932	\$11,473
General Fund-Federal	\$6,016	\$6,287
General Fund-State and Other Sources	\$4,916	\$5,187

# **TOTAL**

	January 2019	April 2019
Number of Employed Clients/Non-Clients	70	67
Number Employed 0-91 Days with Firm	3	4
Number Employed 92-365 Days with Firm	18	17
Number Employed 366+ Days with Firm	49	46
Associated Apple Health Care Clients	206	203
Family Medical/Pregnant Women	15	16
Children's Medical and SCHIP	152	150
New Adult	39	37
Persons with Disabilities	0	0
Other Coverage	0	0
Monthly Medical and MH Expenditures - All Funds	\$51,910	\$51,094
General Fund-Federal	\$34,358	\$33,516
General Fund-State and Other Sources	\$17,553	\$17,578

#### 389. COLUMBIA ORCHARDS

# Clients and non-clients with dependents with Apple Health Care coverage, by type of coverage

Associated Apple Health Care clients and estimated medical and mental health expenditures PREPARED BY: DSHS Research and Data Analysis Division, September 2019

### Employed Apple Health Care (AHC) clients and their AHC-covered dependents

	January 2019	April 2019
Number of Employed Clients	10	11
Number Employed 0-91 Days with Firm	0	1
Number Employed 92-365 Days with Firm	0	1
Number Employed 366+ Days with Firm	10	9
Associated Apple Health Care Clients	23	29
Family Medical/Pregnant Women	0	2
Children's Medical and SCHIP	15	19
New Adult	8	8
Persons with Disabilities	0	0
Other Coverage	0	0
Monthly Medical and MH Expenditures - All Funds	\$6,320	\$7,960
General Fund-Federal	\$4,838	\$5,658
General Fund-State and Other Sources	\$1,482	\$2,302

# Non-client individuals with dependents with Apple Health Care coverage

	January 2019	April 2019
Number of Employed Non-Clients	60	55
Number Employed 0-91 Days with Firm	1	0
Number Employed 92-365 Days with Firm	16	9
Number Employed 366+ Days with Firm	43	46
Associated Apple Health Care Clients	128	113
Family Medical/Pregnant Women	1	1
Children's Medical and SCHIP	126	111
New Adult	1	1
Persons with Disabilities	0	0
Other Coverage	0	0
Monthly Medical and MH Expenditures - All Funds	\$23,558	\$20,958
General Fund-Federal	\$11,455	\$10,433
General Fund-State and Other Sources	\$12,104	\$10,524

# **TOTAL**

	January 2019	April 2019
Number of Employed Clients/Non-Clients	70	66
Number Employed 0-91 Days with Firm	1	1
Number Employed 92-365 Days with Firm	16	10
Number Employed 366+ Days with Firm	53	55
Associated Apple Health Care Clients	151	142
Family Medical/Pregnant Women	1	3
Children's Medical and SCHIP	141	130
New Adult	9	9
Persons with Disabilities	0	0
Other Coverage	0	0
Monthly Medical and MH Expenditures - All Funds	\$29,878	\$28,917
General Fund-Federal	\$16,292	\$16,091
General Fund-State and Other Sources	\$13,586	\$12,826

#### 389. HOBBY LOBBY

### Clients and non-clients with dependents with Apple Health Care coverage, by type of coverage

Associated Apple Health Care clients and estimated medical and mental health expenditures PREPARED BY: DSHS Research and Data Analysis Division, September 2019

# Employed Apple Health Care (AHC) clients and their AHC-covered dependents

	January 2019	April 2019
Number of Employed Clients	52	55
Number Employed 0-91 Days with Firm	3	3
Number Employed 92-365 Days with Firm	21	23
Number Employed 366+ Days with Firm	28	29
Associated Apple Health Care Clients	73	79
Family Medical/Pregnant Women	12	12
Children's Medical and SCHIP	24	26
New Adult	34	39
Persons with Disabilities	3	2
Other Coverage	0	0
Monthly Medical and MH Expenditures - All Funds	\$27,861	\$29,599
General Fund-Federal	\$21,303	\$23,256
General Fund-State and Other Sources	\$6,558	\$6,343

# Non-client individuals with dependents with Apple Health Care coverage

	January 2019	April 2019
Number of Employed Non-Clients	15	14
Number Employed 0-91 Days with Firm	0	0
Number Employed 92-365 Days with Firm	1	1
Number Employed 366+ Days with Firm	14	13
Associated Apple Health Care Clients	25	22
Family Medical/Pregnant Women	1	1
Children's Medical and SCHIP	23	20
New Adult	1	1
Persons with Disabilities	0	0
Other Coverage	0	0
Monthly Medical and MH Expenditures - All Funds	\$5,090	\$4,568
General Fund-Federal	\$2,840	\$2,501
General Fund-State and Other Sources	\$2,250	\$2,067

# **TOTAL**

	January 2019	April 2019
Number of Employed Clients/Non-Clients	67	69
Number Employed 0-91 Days with Firm	3	3
Number Employed 92-365 Days with Firm	22	24
Number Employed 366+ Days with Firm	42	42
Associated Apple Health Care Clients	98	101
Family Medical/Pregnant Women	13	13
Children's Medical and SCHIP	47	46
New Adult	35	40
Persons with Disabilities	3	2
Other Coverage	0	0
Monthly Medical and MH Expenditures - All Funds	\$32,950	\$34,167
General Fund-Federal	\$24,142	\$25,757
General Fund-State and Other Sources	\$8,808	\$8,410

#### 389. LABCORP

### Clients and non-clients with dependents with Apple Health Care coverage, by type of coverage

Associated Apple Health Care clients and estimated medical and mental health expenditures PREPARED BY: DSHS Research and Data Analysis Division, September 2019

# Employed Apple Health Care (AHC) clients and their AHC-covered dependents

	January 2019	April 2019
Number of Employed Clients	26	27
Number Employed 0-91 Days with Firm	4	1
Number Employed 92-365 Days with Firm	10	11
Number Employed 366+ Days with Firm	12	15
Associated Apple Health Care Clients	76	78
Family Medical/Pregnant Women	13	11
Children's Medical and SCHIP	48	48
New Adult	14	18
Persons with Disabilities	1	1
Other Coverage	0	0
Monthly Medical and MH Expenditures - All Funds	\$21,901	\$22,801
General Fund-Federal	\$13,986	\$15,303
General Fund-State and Other Sources	\$7,915	\$7,497

# Non-client individuals with dependents with Apple Health Care coverage

	January 2019	April 2019
Number of Employed Non-Clients	41	42
Number Employed 0-91 Days with Firm	0	0
Number Employed 92-365 Days with Firm	3	2
Number Employed 366+ Days with Firm	38	40
Associated Apple Health Care Clients	71	73
Family Medical/Pregnant Women	1	1
Children's Medical and SCHIP	67	70
New Adult	1	1
Persons with Disabilities	2	1
Other Coverage	0	0
Monthly Medical and MH Expenditures - All Funds	\$14,800	\$14,462
General Fund-Federal	\$8,034	\$7,865
General Fund-State and Other Sources	\$6,766	\$6,597

# **TOTAL**

	January 2019	April 2019
Number of Employed Clients/Non-Clients	67	69
Number Employed 0-91 Days with Firm	4	1
Number Employed 92-365 Days with Firm	13	13
Number Employed 366+ Days with Firm	50	55
Associated Apple Health Care Clients	147	151
Family Medical/Pregnant Women	14	12
Children's Medical and SCHIP	115	118
New Adult	15	19
Persons with Disabilities	3	2
Other Coverage	0	0
Monthly Medical and MH Expenditures - All Funds	\$36,701	\$37,263
General Fund-Federal	\$22,020	\$23,168
General Fund-State and Other Sources	\$14,681	\$14,095

### 392. HARBORVIEW MEDICAL CENTER

## Clients and non-clients with dependents with Apple Health Care coverage, by type of coverage

Associated Apple Health Care clients and estimated medical and mental health expenditures PREPARED BY: DSHS Research and Data Analysis Division, September 2019

# Employed Apple Health Care (AHC) clients and their AHC-covered dependents

	January 2019	April 2019
Number of Employed Clients	35	29
Number Employed 0-91 Days with Firm	0	0
Number Employed 92-365 Days with Firm	6	4
Number Employed 366+ Days with Firm	29	25
Associated Apple Health Care Clients	87	75
Family Medical/Pregnant Women	10	7
Children's Medical and SCHIP	52	49
New Adult	25	19
Persons with Disabilities	0	0
Other Coverage	0	0
Monthly Medical and MH Expenditures - All Funds	\$25,354	\$20,733
General Fund-Federal	\$18,098	\$14,486
General Fund-State and Other Sources	\$7,256	\$6,247

# Non-client individuals with dependents with Apple Health Care coverage

	January 2019	April 2019
Number of Employed Non-Clients	37	34
Number Employed 0-91 Days with Firm	0	1
Number Employed 92-365 Days with Firm	2	2
Number Employed 366+ Days with Firm	35	31
Associated Apple Health Care Clients	80	69
Family Medical/Pregnant Women	0	0
Children's Medical and SCHIP	79	68
New Adult	1	1
Persons with Disabilities	0	0
Other Coverage	0	0
Monthly Medical and MH Expenditures - All Funds	\$14,873	\$12,867
General Fund-Federal	\$7,783	\$6,755
General Fund-State and Other Sources	\$7,089	\$6,113

# **TOTAL**

	January 2019	April 2019
Number of Employed Clients/Non-Clients	72	63
Number Employed 0-91 Days with Firm	0	1
Number Employed 92-365 Days with Firm	8	6
Number Employed 366+ Days with Firm	64	56
Associated Apple Health Care Clients	167	144
Family Medical/Pregnant Women	10	7
Children's Medical and SCHIP	131	117
New Adult	26	20
Persons with Disabilities	0	0
Other Coverage	0	0
Monthly Medical and MH Expenditures - All Funds	\$40,227	\$33,601
General Fund-Federal	\$25,881	\$21,241
General Fund-State and Other Sources	\$14,346	\$12,359

#### 393. 24 HOUR FITNESS

## Clients and non-clients with dependents with Apple Health Care coverage, by type of coverage

Associated Apple Health Care clients and estimated medical and mental health expenditures PREPARED BY: DSHS Research and Data Analysis Division, September 2019

# Employed Apple Health Care (AHC) clients and their AHC-covered dependents

	January 2019	April 2019
Number of Employed Clients	48	43
Number Employed 0-91 Days with Firm	6	1
Number Employed 92-365 Days with Firm	8	11
Number Employed 366+ Days with Firm	34	31
Associated Apple Health Care Clients	63	58
Family Medical/Pregnant Women	7	6
Children's Medical and SCHIP	19	19
New Adult	34	30
Persons with Disabilities	3	3
Other Coverage	0	0
Monthly Medical and MH Expenditures - All Funds	\$23,473	\$21,212
General Fund-Federal	\$19,108	\$17,111
General Fund-State and Other Sources	\$4,364	\$4,101

# Non-client individuals with dependents with Apple Health Care coverage

	January 2019	April 2019
Number of Employed Non-Clients	22	21
Number Employed 0-91 Days with Firm	0	1
Number Employed 92-365 Days with Firm	1	0
Number Employed 366+ Days with Firm	21	20
Associated Apple Health Care Clients	24	25
Family Medical/Pregnant Women	0	0
Children's Medical and SCHIP	24	25
New Adult	0	0
Persons with Disabilities	0	0
Other Coverage	0	0
Monthly Medical and MH Expenditures - All Funds	\$4,288	\$4,541
General Fund-Federal	\$2,270	\$2,375
General Fund-State and Other Sources	\$2,018	\$2,166

# **TOTAL**

	January 2019	April 2019
Number of Employed Clients/Non-Clients	70	64
Number Employed 0-91 Days with Firm	6	2
Number Employed 92-365 Days with Firm	9	11
Number Employed 366+ Days with Firm	55	51
Associated Apple Health Care Clients	87	83
Family Medical/Pregnant Women	7	6
Children's Medical and SCHIP	43	44
New Adult	34	30
Persons with Disabilities	3	3
Other Coverage	0	0
Monthly Medical and MH Expenditures - All Funds	\$27,761	\$25,753
General Fund-Federal	\$21,378	\$19,485
General Fund-State and Other Sources	\$6,383	\$6,267

### 393. UNIVERSAL PROTECTION SERVICES

## Clients and non-clients with dependents with Apple Health Care coverage, by type of coverage

Associated Apple Health Care clients and estimated medical and mental health expenditures PREPARED BY: DSHS Research and Data Analysis Division, September 2019

### Employed Apple Health Care (AHC) clients and their AHC-covered dependents

	January 2019	April 2019
Number of Employed Clients	43	44
Number Employed 0-91 Days with Firm	3	1
Number Employed 92-365 Days with Firm	7	10
Number Employed 366+ Days with Firm	33	33
Associated Apple Health Care Clients	97	101
Family Medical/Pregnant Women	2	8
Children's Medical and SCHIP	43	45
New Adult	51	46
Persons with Disabilities	1	2
Other Coverage	0	0
Monthly Medical and MH Expenditures - All Funds	\$32,657	\$34,384
General Fund-Federal	\$27,356	\$27,109
General Fund-State and Other Sources	\$5,301	\$7,275

# Non-client individuals with dependents with Apple Health Care coverage

	January 2019	April 2019
Number of Employed Non-Clients	22	25
Number Employed 0-91 Days with Firm	0	0
Number Employed 92-365 Days with Firm	3	0
Number Employed 366+ Days with Firm	19	25
Associated Apple Health Care Clients	41	52
Family Medical/Pregnant Women	3	3
Children's Medical and SCHIP	36	47
New Adult	2	2
Persons with Disabilities	0	0
Other Coverage	0	0
Monthly Medical and MH Expenditures - All Funds	\$8,830	\$10,807
General Fund-Federal	\$4,927	\$6,019
General Fund-State and Other Sources	\$3,903	\$4,787

# **TOTAL**

	January 2019	April 2019
Number of Employed Clients/Non-Clients	65	69
Number Employed 0-91 Days with Firm	3	1
Number Employed 92-365 Days with Firm	10	10
Number Employed 366+ Days with Firm	52	58
Associated Apple Health Care Clients	138	153
Family Medical/Pregnant Women	5	11
Children's Medical and SCHIP	79	92
New Adult	53	48
Persons with Disabilities	1	2
Other Coverage	0	0
Monthly Medical and MH Expenditures - All Funds	\$41,486	\$45,190
General Fund-Federal	\$32,283	\$33,129
General Fund-State and Other Sources	\$9,204	\$12,062

#### 395. OLSEN BROTHERS RANCHES INC

## Clients and non-clients with dependents with Apple Health Care coverage, by type of coverage

Associated Apple Health Care clients and estimated medical and mental health expenditures PREPARED BY: DSHS Research and Data Analysis Division, September 2019

### Employed Apple Health Care (AHC) clients and their AHC-covered dependents

	January 2019	April 2019
Number of Employed Clients	10	10
Number Employed 0-91 Days with Firm	1	2
Number Employed 92-365 Days with Firm	4	3
Number Employed 366+ Days with Firm	5	5
Associated Apple Health Care Clients	18	20
Family Medical/Pregnant Women	0	3
Children's Medical and SCHIP	10	10
New Adult	8	7
Persons with Disabilities	0	0
Other Coverage	0	0
Monthly Medical and MH Expenditures - All Funds	\$5,445	\$6,355
General Fund-Federal	\$4,457	\$4,695
General Fund-State and Other Sources	\$988	\$1,660

# Non-client individuals with dependents with Apple Health Care coverage

	January 2019	April 2019
Number of Employed Non-Clients	54	59
Number Employed 0-91 Days with Firm	0	5
Number Employed 92-365 Days with Firm	6	6
Number Employed 366+ Days with Firm	48	48
Associated Apple Health Care Clients	103	126
Family Medical/Pregnant Women	1	1
Children's Medical and SCHIP	100	121
New Adult	2	4
Persons with Disabilities	0	0
Other Coverage	0	0
Monthly Medical and MH Expenditures - All Funds	\$19,202	\$23,900
General Fund-Federal	\$9,623	\$12,376
General Fund-State and Other Sources	\$9,578	\$11,525

# **TOTAL**

	January 2019	April 2019
Number of Employed Clients/Non-Clients	64	69
Number Employed 0-91 Days with Firm	1	7
Number Employed 92-365 Days with Firm	10	9
Number Employed 366+ Days with Firm	53	53
Associated Apple Health Care Clients	121	146
Family Medical/Pregnant Women	1	4
Children's Medical and SCHIP	110	131
New Adult	10	11
Persons with Disabilities	0	0
Other Coverage	0	0
Monthly Medical and MH Expenditures - All Funds	\$24,647	\$30,255
General Fund-Federal	\$14,081	\$17,071
General Fund-State and Other Sources	\$10,566	\$13,184

#### 395. SACRED HEART MEDICAL CENTER

### Clients and non-clients with dependents with Apple Health Care coverage, by type of coverage

Associated Apple Health Care clients and estimated medical and mental health expenditures PREPARED BY: DSHS Research and Data Analysis Division, September 2019

### Employed Apple Health Care (AHC) clients and their AHC-covered dependents

	January 2019	April 2019
Number of Employed Clients	28	26
Number Employed 0-91 Days with Firm	1	3
Number Employed 92-365 Days with Firm	3	2
Number Employed 366+ Days with Firm	24	21
Associated Apple Health Care Clients	75	67
Family Medical/Pregnant Women	5	6
Children's Medical and SCHIP	43	37
New Adult	27	24
Persons with Disabilities	0	0
Other Coverage	0	0
Monthly Medical and MH Expenditures - All Funds	\$22,340	\$20,340
General Fund-Federal	\$17,025	\$15,374
General Fund-State and Other Sources	\$5,316	\$4,966

# Non-client individuals with dependents with Apple Health Care coverage

	January 2019	April 2019
Number of Employed Non-Clients	40	39
Number Employed 0-91 Days with Firm	0	0
Number Employed 92-365 Days with Firm	1	1
Number Employed 366+ Days with Firm	39	38
Associated Apple Health Care Clients	96	96
Family Medical/Pregnant Women	0	0
Children's Medical and SCHIP	94	95
New Adult	2	1
Persons with Disabilities	0	0
Other Coverage	0	0
Monthly Medical and MH Expenditures - All Funds	\$17,931	\$17,671
General Fund-Federal	\$9,920	\$9,548
General Fund-State and Other Sources	\$8,010	\$8,124

# **TOTAL**

	January 2019	April 2019
Number of Employed Clients/Non-Clients	68	65
Number Employed 0-91 Days with Firm	1	3
Number Employed 92-365 Days with Firm	4	3
Number Employed 366+ Days with Firm	63	59
Associated Apple Health Care Clients	171	163
Family Medical/Pregnant Women	5	6
Children's Medical and SCHIP	137	132
New Adult	29	25
Persons with Disabilities	0	0
Other Coverage	0	0
Monthly Medical and MH Expenditures - All Funds	\$40,271	\$38,012
General Fund-Federal	\$26,945	\$24,922
General Fund-State and Other Sources	\$13,326	\$13,090

#### 397. AJP ENTERPRISES

## Clients and non-clients with dependents with Apple Health Care coverage, by type of coverage

Associated Apple Health Care clients and estimated medical and mental health expenditures PREPARED BY: DSHS Research and Data Analysis Division, September 2019

# Employed Apple Health Care (AHC) clients and their AHC-covered dependents

	January 2019	April 2019
Number of Employed Clients	48	48
Number Employed 0-91 Days with Firm	2	1
Number Employed 92-365 Days with Firm	14	13
Number Employed 366+ Days with Firm	32	34
Associated Apple Health Care Clients	53	55
Family Medical/Pregnant Women	4	3
Children's Medical and SCHIP	19	20
New Adult	24	26
Persons with Disabilities	6	6
Other Coverage	0	0
Monthly Medical and MH Expenditures - All Funds	\$21,376	\$22,009
General Fund-Federal	\$15,778	\$16,528
General Fund-State and Other Sources	\$5,598	\$5,480

# Non-client individuals with dependents with Apple Health Care coverage

	January 2019	April 2019
Number of Employed Non-Clients	20	16
Number Employed 0-91 Days with Firm	0	0
Number Employed 92-365 Days with Firm	3	2
Number Employed 366+ Days with Firm	17	14
Associated Apple Health Care Clients	24	18
Family Medical/Pregnant Women	0	0
Children's Medical and SCHIP	24	18
New Adult	0	0
Persons with Disabilities	0	0
Other Coverage	0	0
Monthly Medical and MH Expenditures - All Funds	\$4,232	\$3,212
General Fund-Federal	\$2,398	\$1,841
General Fund-State and Other Sources	\$1,834	\$1,371

# **TOTAL**

	January 2019	April 2019
Number of Employed Clients/Non-Clients	68	64
Number Employed 0-91 Days with Firm	2	1
Number Employed 92-365 Days with Firm	17	15
Number Employed 366+ Days with Firm	49	48
Associated Apple Health Care Clients	77	73
Family Medical/Pregnant Women	4	3
Children's Medical and SCHIP	43	38
New Adult	24	26
Persons with Disabilities	6	6
Other Coverage	0	0
Monthly Medical and MH Expenditures - All Funds	\$25,608	\$25,221
General Fund-Federal	\$18,176	\$18,369
General Fund-State and Other Sources	\$7,431	\$6,852

#### 397. OBERTO SAUSAGE CO

## Clients and non-clients with dependents with Apple Health Care coverage, by type of coverage

Associated Apple Health Care clients and estimated medical and mental health expenditures PREPARED BY: DSHS Research and Data Analysis Division, September 2019

# Employed Apple Health Care (AHC) clients and their AHC-covered dependents

	January 2019	April 2019
Number of Employed Clients	26	26
Number Employed 0-91 Days with Firm	2	1
Number Employed 92-365 Days with Firm	11	9
Number Employed 366+ Days with Firm	13	16
Associated Apple Health Care Clients	84	82
Family Medical/Pregnant Women	15	11
Children's Medical and SCHIP	52	49
New Adult	17	22
Persons with Disabilities	0	0
Other Coverage	0	0
Monthly Medical and MH Expenditures - All Funds	\$24,010	\$23,904
General Fund-Federal	\$15,691	\$16,722
General Fund-State and Other Sources	\$8,319	\$7,182

# Non-client individuals with dependents with Apple Health Care coverage

	January 2019	April 2019
Number of Employed Non-Clients	38	42
Number Employed 0-91 Days with Firm	1	1
Number Employed 92-365 Days with Firm	4	6
Number Employed 366+ Days with Firm	33	35
Associated Apple Health Care Clients	64	73
Family Medical/Pregnant Women	0	1
Children's Medical and SCHIP	63	71
New Adult	1	1
Persons with Disabilities	0	0
Other Coverage	0	0
Monthly Medical and MH Expenditures - All Funds	\$11,933	\$13,786
General Fund-Federal	\$6,340	\$7,449
General Fund-State and Other Sources	\$5,593	\$6,337

# **TOTAL**

	January 2019	April 2019
Number of Employed Clients/Non-Clients	64	68
Number Employed 0-91 Days with Firm	3	2
Number Employed 92-365 Days with Firm	15	15
Number Employed 366+ Days with Firm	46	51
Associated Apple Health Care Clients	148	155
Family Medical/Pregnant Women	15	12
Children's Medical and SCHIP	115	120
New Adult	18	23
Persons with Disabilities	0	0
Other Coverage	0	0
Monthly Medical and MH Expenditures - All Funds	\$35,943	\$37,690
General Fund-Federal	\$22,031	\$24,171
General Fund-State and Other Sources	\$13,912	\$13,519

#### 397. THE POLYCLINIC

## Clients and non-clients with dependents with Apple Health Care coverage, by type of coverage

Associated Apple Health Care clients and estimated medical and mental health expenditures PREPARED BY: DSHS Research and Data Analysis Division, September 2019

# Employed Apple Health Care (AHC) clients and their AHC-covered dependents

	January 2019	April 2019
Number of Employed Clients	33	29
Number Employed 0-91 Days with Firm	6	3
Number Employed 92-365 Days with Firm	12	12
Number Employed 366+ Days with Firm	15	14
Associated Apple Health Care Clients	90	76
Family Medical/Pregnant Women	16	14
Children's Medical and SCHIP	58	49
New Adult	16	13
Persons with Disabilities	0	0
Other Coverage	0	0
Monthly Medical and MH Expenditures - All Funds	\$25,110	\$21,199
General Fund-Federal	\$16,024	\$13,418
General Fund-State and Other Sources	\$9,086	\$7,781

# Non-client individuals with dependents with Apple Health Care coverage

	January 2019	April 2019
Number of Employed Non-Clients	33	37
Number Employed 0-91 Days with Firm	1	0
Number Employed 92-365 Days with Firm	4	5
Number Employed 366+ Days with Firm	28	32
Associated Apple Health Care Clients	57	69
Family Medical/Pregnant Women	0	0
Children's Medical and SCHIP	56	68
New Adult	0	0
Persons with Disabilities	1	1
Other Coverage	0	0
Monthly Medical and MH Expenditures - All Funds	\$10,936	\$13,153
General Fund-Federal	\$6,042	\$7,098
General Fund-State and Other Sources	\$4,895	\$6,055

# **TOTAL**

	January 2019	April 2019
Number of Employed Clients/Non-Clients	66	66
Number Employed 0-91 Days with Firm	7	3
Number Employed 92-365 Days with Firm	16	17
Number Employed 366+ Days with Firm	43	46
Associated Apple Health Care Clients	147	145
Family Medical/Pregnant Women	16	14
Children's Medical and SCHIP	114	117
New Adult	16	13
Persons with Disabilities	1	1
Other Coverage	0	0
Monthly Medical and MH Expenditures - All Funds	\$36,047	\$34,352
General Fund-Federal	\$22,066	\$20,516
General Fund-State and Other Sources	\$13,981	\$13,836

#### **400. BASTYR UNIVERSITY**

# Clients and non-clients with dependents with Apple Health Care coverage, by type of coverage

Associated Apple Health Care clients and estimated medical and mental health expenditures PREPARED BY: DSHS Research and Data Analysis Division, September 2019

# Employed Apple Health Care (AHC) clients and their AHC-covered dependents

	January 2019	April 2019
Number of Employed Clients	58	59
Number Employed 0-91 Days with Firm	1	3
Number Employed 92-365 Days with Firm	8	4
Number Employed 366+ Days with Firm	49	52
Associated Apple Health Care Clients	67	68
Family Medical/Pregnant Women	6	8
Children's Medical and SCHIP	12	10
New Adult	49	50
Persons with Disabilities	0	0
Other Coverage	0	0
Monthly Medical and MH Expenditures - All Funds	\$27,055	\$28,048
General Fund-Federal	\$24,152	\$24,866
General Fund-State and Other Sources	\$2,903	\$3,183

# Non-client individuals with dependents with Apple Health Care coverage

	January 2019	April 2019
Number of Employed Non-Clients	6	8
Number Employed 0-91 Days with Firm	0	0
Number Employed 92-365 Days with Firm	0	0
Number Employed 366+ Days with Firm	6	8
Associated Apple Health Care Clients	6	9
Family Medical/Pregnant Women	0	0
Children's Medical and SCHIP	6	9
New Adult	0	0
Persons with Disabilities	0	0
Other Coverage	0	0
Monthly Medical and MH Expenditures - All Funds	\$1,052	\$1,601
General Fund-Federal	\$656	\$931
General Fund-State and Other Sources	\$396	\$670

# **TOTAL**

	January 2019	April 2019
Number of Employed Clients/Non-Clients	64	67
Number Employed 0-91 Days with Firm	1	3
Number Employed 92-365 Days with Firm	8	4
Number Employed 366+ Days with Firm	55	60
Associated Apple Health Care Clients	73	77
Family Medical/Pregnant Women	6	8
Children's Medical and SCHIP	18	19
New Adult	49	50
Persons with Disabilities	0	0
Other Coverage	0	0
Monthly Medical and MH Expenditures - All Funds	\$28,107	\$29,650
General Fund-Federal	\$24,808	\$25,797
General Fund-State and Other Sources	\$3,299	\$3,853

#### **400. OCTAPHARMA AG**

## Clients and non-clients with dependents with Apple Health Care coverage, by type of coverage

Associated Apple Health Care clients and estimated medical and mental health expenditures PREPARED BY: DSHS Research and Data Analysis Division, September 2019

# Employed Apple Health Care (AHC) clients and their AHC-covered dependents

	January 2019	April 2019
Number of Employed Clients	60	57
Number Employed 0-91 Days with Firm	7	7
Number Employed 92-365 Days with Firm	19	17
Number Employed 366+ Days with Firm	34	33
Associated Apple Health Care Clients	76	80
Family Medical/Pregnant Women	10	11
Children's Medical and SCHIP	17	24
New Adult	48	45
Persons with Disabilities	1	0
Other Coverage	0	0
Monthly Medical and MH Expenditures - All Funds	\$30,221	\$29,715
General Fund-Federal	\$25,518	\$24,615
General Fund-State and Other Sources	\$4,703	\$5,100

# Non-client individuals with dependents with Apple Health Care coverage

	January 2019	April 2019
Number of Employed Non-Clients	8	6
Number Employed 0-91 Days with Firm	0	0
Number Employed 92-365 Days with Firm	2	1
Number Employed 366+ Days with Firm	6	5
Associated Apple Health Care Clients	13	7
Family Medical/Pregnant Women	0	0
Children's Medical and SCHIP	13	7
New Adult	0	0
Persons with Disabilities	0	0
Other Coverage	0	0
Monthly Medical and MH Expenditures - All Funds	\$2,381	\$1,282
General Fund-Federal	\$1,190	\$641
General Fund-State and Other Sources	\$1,190	\$641

# **TOTAL**

	January 2019	April 2019
Number of Employed Clients/Non-Clients	68	63
Number Employed 0-91 Days with Firm	7	7
Number Employed 92-365 Days with Firm	21	18
Number Employed 366+ Days with Firm	40	38
Associated Apple Health Care Clients	89	87
Family Medical/Pregnant Women	10	11
Children's Medical and SCHIP	30	31
New Adult	48	45
Persons with Disabilities	1	0
Other Coverage	0	0
Monthly Medical and MH Expenditures - All Funds	\$32,602	\$30,997
General Fund-Federal	\$26,709	\$25,256
General Fund-State and Other Sources	\$5,893	\$5,741

#### **400. POSTMATES**

## Clients and non-clients with dependents with Apple Health Care coverage, by type of coverage

Associated Apple Health Care clients and estimated medical and mental health expenditures PREPARED BY: DSHS Research and Data Analysis Division, September 2019

# Employed Apple Health Care (AHC) clients and their AHC-covered dependents

	January 2019	April 2019
Number of Employed Clients	61	64
Number Employed 0-91 Days with Firm	7	18
Number Employed 92-365 Days with Firm	26	18
Number Employed 366+ Days with Firm	28	28
Associated Apple Health Care Clients	69	78
Family Medical/Pregnant Women	6	12
Children's Medical and SCHIP	7	14
New Adult	56	52
Persons with Disabilities	0	0
Other Coverage	0	0
Monthly Medical and MH Expenditures - All Funds	\$29,302	\$31,499
General Fund-Federal	\$26,793	\$27,025
General Fund-State and Other Sources	\$2,508	\$4,475

# Non-client individuals with dependents with Apple Health Care coverage

	January 2019	April 2019
Number of Employed Non-Clients	1	5
Number Employed 0-91 Days with Firm	1	2
Number Employed 92-365 Days with Firm	0	3
Number Employed 366+ Days with Firm	0	0
Associated Apple Health Care Clients	1	6
Family Medical/Pregnant Women	0	0
Children's Medical and SCHIP	1	6
New Adult	0	0
Persons with Disabilities	0	0
Other Coverage	0	0
Monthly Medical and MH Expenditures - All Funds	\$183	\$1,099
General Fund-Federal	\$92	\$549
General Fund-State and Other Sources	\$92	\$549

# **TOTAL**

	January 2019	April 2019
Number of Employed Clients/Non-Clients	62	69
Number Employed 0-91 Days with Firm	8	20
Number Employed 92-365 Days with Firm	26	21
Number Employed 366+ Days with Firm	28	28
Associated Apple Health Care Clients	70	84
Family Medical/Pregnant Women	6	12
Children's Medical and SCHIP	8	20
New Adult	56	52
Persons with Disabilities	0	0
Other Coverage	0	0
Monthly Medical and MH Expenditures - All Funds	\$29,485	\$32,598
General Fund-Federal	\$26,885	\$27,574
General Fund-State and Other Sources	\$2,600	\$5,024

#### **400. PRIDE PACKING**

## Clients and non-clients with dependents with Apple Health Care coverage, by type of coverage

Associated Apple Health Care clients and estimated medical and mental health expenditures PREPARED BY: DSHS Research and Data Analysis Division, September 2019

# Employed Apple Health Care (AHC) clients and their AHC-covered dependents

	January 2019	April 2019
Number of Employed Clients	15	14
Number Employed 0-91 Days with Firm	0	0
Number Employed 92-365 Days with Firm	2	1
Number Employed 366+ Days with Firm	13	13
Associated Apple Health Care Clients	30	28
Family Medical/Pregnant Women	2	2
Children's Medical and SCHIP	12	11
New Adult	16	15
Persons with Disabilities	0	0
Other Coverage	0	0
Monthly Medical and MH Expenditures - All Funds	\$10,292	\$9,657
General Fund-Federal	\$8,558	\$8,024
General Fund-State and Other Sources	\$1,733	\$1,633

# Non-client individuals with dependents with Apple Health Care coverage

	January 2019	April 2019
Number of Employed Non-Clients	52	50
Number Employed 0-91 Days with Firm	1	0
Number Employed 92-365 Days with Firm	0	0
Number Employed 366+ Days with Firm	51	50
Associated Apple Health Care Clients	95	91
Family Medical/Pregnant Women	0	0
Children's Medical and SCHIP	94	90
New Adult	1	1
Persons with Disabilities	0	0
Other Coverage	0	0
Monthly Medical and MH Expenditures - All Funds	\$17,252	\$16,547
General Fund-Federal	\$8,623	\$8,193
General Fund-State and Other Sources	\$8,628	\$8,354

# **TOTAL**

	January 2019	April 2019
Number of Employed Clients/Non-Clients	67	64
Number Employed 0-91 Days with Firm	1	0
Number Employed 92-365 Days with Firm	2	1
Number Employed 366+ Days with Firm	64	63
Associated Apple Health Care Clients	125	119
Family Medical/Pregnant Women	2	2
Children's Medical and SCHIP	106	101
New Adult	17	16
Persons with Disabilities	0	0
Other Coverage	0	0
Monthly Medical and MH Expenditures - All Funds	\$27,543	\$26,204
General Fund-Federal	\$17,182	\$16,217
General Fund-State and Other Sources	\$10,362	\$9,987

#### **400. US SECURITY HOLDINGS**

## Clients and non-clients with dependents with Apple Health Care coverage, by type of coverage

Associated Apple Health Care clients and estimated medical and mental health expenditures PREPARED BY: DSHS Research and Data Analysis Division, September 2019

# Employed Apple Health Care (AHC) clients and their AHC-covered dependents

	January 2019	April 2019
Number of Employed Clients	53	47
Number Employed 0-91 Days with Firm	6	0
Number Employed 92-365 Days with Firm	18	20
Number Employed 366+ Days with Firm	29	27
Associated Apple Health Care Clients	147	122
Family Medical/Pregnant Women	27	15
Children's Medical and SCHIP	76	57
New Adult	43	49
Persons with Disabilities	1	1
Other Coverage	0	0
Monthly Medical and MH Expenditures - All Funds	\$46,483	\$39,906
General Fund-Federal	\$32,565	\$30,578
General Fund-State and Other Sources	\$13,918	\$9,328

# Non-client individuals with dependents with Apple Health Care coverage

	January 2019	April 2019
Number of Employed Non-Clients	17	14
Number Employed 0-91 Days with Firm	0	0
Number Employed 92-365 Days with Firm	1	1
Number Employed 366+ Days with Firm	16	13
Associated Apple Health Care Clients	17	19
Family Medical/Pregnant Women	0	0
Children's Medical and SCHIP	17	19
New Adult	0	0
Persons with Disabilities	0	0
Other Coverage	0	0
Monthly Medical and MH Expenditures - All Funds	\$3,104	\$3,470
General Fund-Federal	\$1,578	\$1,761
General Fund-State and Other Sources	\$1,526	\$1,709

# **TOTAL**

	January 2019	April 2019
Number of Employed Clients/Non-Clients	70	61
Number Employed 0-91 Days with Firm	6	0
Number Employed 92-365 Days with Firm	19	21
Number Employed 366+ Days with Firm	45	40
Associated Apple Health Care Clients	164	141
Family Medical/Pregnant Women	27	15
Children's Medical and SCHIP	93	76
New Adult	43	49
Persons with Disabilities	1	1
Other Coverage	0	0
Monthly Medical and MH Expenditures - All Funds	\$49,586	\$43,376
General Fund-Federal	\$34,143	\$32,339
General Fund-State and Other Sources	\$15,444	\$11,038

#### **405. FAMILY HEALTH CENTER**

## Clients and non-clients with dependents with Apple Health Care coverage, by type of coverage

Associated Apple Health Care clients and estimated medical and mental health expenditures PREPARED BY: DSHS Research and Data Analysis Division, September 2019

# Employed Apple Health Care (AHC) clients and their AHC-covered dependents

	January 2019	April 2019
Number of Employed Clients	28	27
Number Employed 0-91 Days with Firm	1	1
Number Employed 92-365 Days with Firm	3	2
Number Employed 366+ Days with Firm	24	24
Associated Apple Health Care Clients	86	90
Family Medical/Pregnant Women	11	9
Children's Medical and SCHIP	55	60
New Adult	20	21
Persons with Disabilities	0	0
Other Coverage	0	0
Monthly Medical and MH Expenditures - All Funds	\$24,099	\$24,559
General Fund-Federal	\$16,386	\$16,833
General Fund-State and Other Sources	\$7,713	\$7,726

# Non-client individuals with dependents with Apple Health Care coverage

	January 2019	April 2019
Number of Employed Non-Clients	37	38
Number Employed 0-91 Days with Firm	0	1
Number Employed 92-365 Days with Firm	1	2
Number Employed 366+ Days with Firm	36	35
Associated Apple Health Care Clients	68	68
Family Medical/Pregnant Women	0	0
Children's Medical and SCHIP	68	68
New Adult	0	0
Persons with Disabilities	0	0
Other Coverage	0	0
Monthly Medical and MH Expenditures - All Funds	\$12,191	\$12,266
General Fund-Federal	\$6,825	\$6,654
General Fund-State and Other Sources	\$5,366	\$5,612

# **TOTAL**

	January 2019	April 2019
Number of Employed Clients/Non-Clients	65	65
Number Employed 0-91 Days with Firm	1	2
Number Employed 92-365 Days with Firm	4	4
Number Employed 366+ Days with Firm	60	59
Associated Apple Health Care Clients	154	158
Family Medical/Pregnant Women	11	9
Children's Medical and SCHIP	123	128
New Adult	20	21
Persons with Disabilities	0	0
Other Coverage	0	0
Monthly Medical and MH Expenditures - All Funds	\$36,290	\$36,824
General Fund-Federal	\$23,211	\$23,487
General Fund-State and Other Sources	\$13,078	\$13,337

#### **405. OLD COUNTRY BUFFET**

### Clients and non-clients with dependents with Apple Health Care coverage, by type of coverage

Associated Apple Health Care clients and estimated medical and mental health expenditures PREPARED BY: DSHS Research and Data Analysis Division, September 2019

# Employed Apple Health Care (AHC) clients and their AHC-covered dependents

	January 2019	April 2019
Number of Employed Clients	57	48
Number Employed 0-91 Days with Firm	7	3
Number Employed 92-365 Days with Firm	12	14
Number Employed 366+ Days with Firm	38	31
Associated Apple Health Care Clients	86	78
Family Medical/Pregnant Women	11	5
Children's Medical and SCHIP	31	33
New Adult	43	40
Persons with Disabilities	1	0
Other Coverage	0	0
Monthly Medical and MH Expenditures - All Funds	\$31,164	\$26,748
General Fund-Federal	\$24,905	\$22,047
General Fund-State and Other Sources	\$6,258	\$4,701

# Non-client individuals with dependents with Apple Health Care coverage

	January 2019	April 2019
Number of Employed Non-Clients	12	13
Number Employed 0-91 Days with Firm	0	0
Number Employed 92-365 Days with Firm	0	1
Number Employed 366+ Days with Firm	12	12
Associated Apple Health Care Clients	17	18
Family Medical/Pregnant Women	0	0
Children's Medical and SCHIP	16	17
New Adult	1	1
Persons with Disabilities	0	0
Other Coverage	0	0
Monthly Medical and MH Expenditures - All Funds	\$3,331	\$3,514
General Fund-Federal	\$1,852	\$1,943
General Fund-State and Other Sources	\$1,479	\$1,571

# **TOTAL**

	January 2019	April 2019
Number of Employed Clients/Non-Clients	69	61
Number Employed 0-91 Days with Firm	7	3
Number Employed 92-365 Days with Firm	12	15
Number Employed 366+ Days with Firm	50	43
Associated Apple Health Care Clients	103	96
Family Medical/Pregnant Women	11	5
Children's Medical and SCHIP	47	50
New Adult	44	41
Persons with Disabilities	1	0
Other Coverage	0	0
Monthly Medical and MH Expenditures - All Funds	\$34,495	\$30,262
General Fund-Federal	\$26,757	\$23,990
General Fund-State and Other Sources	\$7,738	\$6,272

#### **405. OLYMPIC COLLEGE**

## Clients and non-clients with dependents with Apple Health Care coverage, by type of coverage

Associated Apple Health Care clients and estimated medical and mental health expenditures PREPARED BY: DSHS Research and Data Analysis Division, September 2019

# Employed Apple Health Care (AHC) clients and their AHC-covered dependents

	January 2019	April 2019
Number of Employed Clients	54	56
Number Employed 0-91 Days with Firm	2	7
Number Employed 92-365 Days with Firm	12	13
Number Employed 366+ Days with Firm	40	36
Associated Apple Health Care Clients	86	90
Family Medical/Pregnant Women	12	15
Children's Medical and SCHIP	32	34
New Adult	42	41
Persons with Disabilities	0	0
Other Coverage	0	0
Monthly Medical and MH Expenditures - All Funds	\$30,645	\$31,738
General Fund-Federal	\$24,429	\$24,759
General Fund-State and Other Sources	\$6,216	\$6,979

# Non-client individuals with dependents with Apple Health Care coverage

	January 2019	April 2019
Number of Employed Non-Clients	10	10
Number Employed 0-91 Days with Firm	0	1
Number Employed 92-365 Days with Firm	3	1
Number Employed 366+ Days with Firm	7	8
Associated Apple Health Care Clients	14	15
Family Medical/Pregnant Women	0	1
Children's Medical and SCHIP	14	12
New Adult	0	2
Persons with Disabilities	0	0
Other Coverage	0	0
Monthly Medical and MH Expenditures - All Funds	\$2,472	\$3,454
General Fund-Federal	\$1,149	\$2,099
General Fund-State and Other Sources	\$1,323	\$1,354

# **TOTAL**

	January 2019	April 2019
Number of Employed Clients/Non-Clients	64	66
Number Employed 0-91 Days with Firm	2	8
Number Employed 92-365 Days with Firm	15	14
Number Employed 366+ Days with Firm	47	44
Associated Apple Health Care Clients	100	105
Family Medical/Pregnant Women	12	16
Children's Medical and SCHIP	46	46
New Adult	42	43
Persons with Disabilities	0	0
Other Coverage	0	0
Monthly Medical and MH Expenditures - All Funds	\$33,117	\$35,191
General Fund-Federal	\$25,578	\$26,858
General Fund-State and Other Sources	\$7,539	\$8,333

### 405. REI

## Clients and non-clients with dependents with Apple Health Care coverage, by type of coverage

Associated Apple Health Care clients and estimated medical and mental health expenditures PREPARED BY: DSHS Research and Data Analysis Division, September 2019

# Employed Apple Health Care (AHC) clients and their AHC-covered dependents

	January 2019	April 2019
Number of Employed Clients	45	48
Number Employed 0-91 Days with Firm	5	4
Number Employed 92-365 Days with Firm	6	9
Number Employed 366+ Days with Firm	34	35
Associated Apple Health Care Clients	82	79
Family Medical/Pregnant Women	11	10
Children's Medical and SCHIP	33	27
New Adult	38	42
Persons with Disabilities	0	0
Other Coverage	0	0
Monthly Medical and MH Expenditures - All Funds	\$28,201	\$28,455
General Fund-Federal	\$22,340	\$23,334
General Fund-State and Other Sources	\$5,861	\$5,121

# Non-client individuals with dependents with Apple Health Care coverage

	January 2019	April 2019
Number of Employed Non-Clients	20	17
Number Employed 0-91 Days with Firm	0	0
Number Employed 92-365 Days with Firm	1	1
Number Employed 366+ Days with Firm	19	16
Associated Apple Health Care Clients	34	31
Family Medical/Pregnant Women	0	1
Children's Medical and SCHIP	32	28
New Adult	2	2
Persons with Disabilities	0	0
Other Coverage	0	0
Monthly Medical and MH Expenditures - All Funds	\$6,736	\$6,457
General Fund-Federal	\$3,880	\$3,740
General Fund-State and Other Sources	\$2,856	\$2,717

# **TOTAL**

	January 2019	April 2019
Number of Employed Clients/Non-Clients	65	65
Number Employed 0-91 Days with Firm	5	4
Number Employed 92-365 Days with Firm	7	10
Number Employed 366+ Days with Firm	53	51
Associated Apple Health Care Clients	116	110
Family Medical/Pregnant Women	11	11
Children's Medical and SCHIP	65	55
New Adult	40	44
Persons with Disabilities	0	0
Other Coverage	0	0
Monthly Medical and MH Expenditures - All Funds	\$34,937	\$34,912
General Fund-Federal	\$26,220	\$27,075
General Fund-State and Other Sources	\$8,717	\$7,837

#### **409. EAN HOLDINGS LLC**

# Clients and non-clients with dependents with Apple Health Care coverage, by type of coverage

Associated Apple Health Care clients and estimated medical and mental health expenditures PREPARED BY: DSHS Research and Data Analysis Division, September 2019

# Employed Apple Health Care (AHC) clients and their AHC-covered dependents

	January 2019	April 2019
Number of Employed Clients	53	47
Number Employed 0-91 Days with Firm	3	0
Number Employed 92-365 Days with Firm	14	15
Number Employed 366+ Days with Firm	36	32
Associated Apple Health Care Clients	151	145
Family Medical/Pregnant Women	10	10
Children's Medical and SCHIP	87	86
New Adult	53	47
Persons with Disabilities	1	2
Other Coverage	0	0
Monthly Medical and MH Expenditures - All Funds	\$44,698	\$42,736
General Fund-Federal	\$33,841	\$31,559
General Fund-State and Other Sources	\$10,857	\$11,177

# Non-client individuals with dependents with Apple Health Care coverage

	January 2019	April 2019
Number of Employed Non-Clients	15	14
Number Employed 0-91 Days with Firm	0	0
Number Employed 92-365 Days with Firm	2	2
Number Employed 366+ Days with Firm	13	12
Associated Apple Health Care Clients	29	25
Family Medical/Pregnant Women	1	0
Children's Medical and SCHIP	27	24
New Adult	1	1
Persons with Disabilities	0	0
Other Coverage	0	0
Monthly Medical and MH Expenditures - All Funds	\$5,831	\$4,828
General Fund-Federal	\$3,185	\$2,683
General Fund-State and Other Sources	\$2,647	\$2,145

# **TOTAL**

	January 2019	April 2019
Number of Employed Clients/Non-Clients	68	61
Number Employed 0-91 Days with Firm	3	0
Number Employed 92-365 Days with Firm	16	17
Number Employed 366+ Days with Firm	49	44
Associated Apple Health Care Clients	180	170
Family Medical/Pregnant Women	11	10
Children's Medical and SCHIP	114	110
New Adult	54	48
Persons with Disabilities	1	2
Other Coverage	0	0
Monthly Medical and MH Expenditures - All Funds	\$50,529	\$47,564
General Fund-Federal	\$37,025	\$34,242
General Fund-State and Other Sources	\$13,504	\$13,322

#### 409. WAPATO SCHOOL DISTRICT

## Clients and non-clients with dependents with Apple Health Care coverage, by type of coverage

Associated Apple Health Care clients and estimated medical and mental health expenditures PREPARED BY: DSHS Research and Data Analysis Division, September 2019

### Employed Apple Health Care (AHC) clients and their AHC-covered dependents

	January 2019	April 2019
Number of Employed Clients	26	28
Number Employed 0-91 Days with Firm	0	2
Number Employed 92-365 Days with Firm	4	6
Number Employed 366+ Days with Firm	22	20
Associated Apple Health Care Clients	63	78
Family Medical/Pregnant Women	9	11
Children's Medical and SCHIP	39	51
New Adult	15	16
Persons with Disabilities	0	0
Other Coverage	0	0
Monthly Medical and MH Expenditures - All Funds	\$18,186	\$21,559
General Fund-Federal	\$12,345	\$14,249
General Fund-State and Other Sources	\$5,840	\$7,310

# Non-client individuals with dependents with Apple Health Care coverage

	January 2019	April 2019
Number of Employed Non-Clients	37	38
Number Employed 0-91 Days with Firm	1	0
Number Employed 92-365 Days with Firm	3	3
Number Employed 366+ Days with Firm	33	35
Associated Apple Health Care Clients	74	69
Family Medical/Pregnant Women	0	0
Children's Medical and SCHIP	71	66
New Adult	2	3
Persons with Disabilities	1	0
Other Coverage	0	0
Monthly Medical and MH Expenditures - All Funds	\$14,709	\$13,348
General Fund-Federal	\$8,023	\$7,585
General Fund-State and Other Sources	\$6,686	\$5,763

# **TOTAL**

	January 2019	April 2019
Number of Employed Clients/Non-Clients	63	66
Number Employed 0-91 Days with Firm	1	2
Number Employed 92-365 Days with Firm	7	9
Number Employed 366+ Days with Firm	55	55
Associated Apple Health Care Clients	137	147
Family Medical/Pregnant Women	9	11
Children's Medical and SCHIP	110	117
New Adult	17	19
Persons with Disabilities	1	0
Other Coverage	0	0
Monthly Medical and MH Expenditures - All Funds	\$32,894	\$34,908
General Fund-Federal	\$20,368	\$21,834
General Fund-State and Other Sources	\$12,526	\$13,074

#### **411. INSTACART**

## Clients and non-clients with dependents with Apple Health Care coverage, by type of coverage

Associated Apple Health Care clients and estimated medical and mental health expenditures PREPARED BY: DSHS Research and Data Analysis Division, September 2019

# Employed Apple Health Care (AHC) clients and their AHC-covered dependents

	January 2019	April 2019
Number of Employed Clients	55	63
Number Employed 0-91 Days with Firm	6	8
Number Employed 92-365 Days with Firm	30	29
Number Employed 366+ Days with Firm	19	26
Associated Apple Health Care Clients	96	117
Family Medical/Pregnant Women	14	20
Children's Medical and SCHIP	42	57
New Adult	40	40
Persons with Disabilities	0	0
Other Coverage	0	0
Monthly Medical and MH Expenditures - All Funds	\$32,114	\$37,584
General Fund-Federal	\$24,730	\$27,465
General Fund-State and Other Sources	\$7,384	\$10,119

# Non-client individuals with dependents with Apple Health Care coverage

	January 2019	April 2019
Number of Employed Non-Clients	4	6
Number Employed 0-91 Days with Firm	1	3
Number Employed 92-365 Days with Firm	3	3
Number Employed 366+ Days with Firm	0	0
Associated Apple Health Care Clients	9	12
Family Medical/Pregnant Women	0	1
Children's Medical and SCHIP	9	11
New Adult	0	0
Persons with Disabilities	0	0
Other Coverage	0	0
Monthly Medical and MH Expenditures - All Funds	\$1,648	\$2,468
General Fund-Federal	\$824	\$1,234
General Fund-State and Other Sources	\$824	\$1,234

# **TOTAL**

	January 2019	April 2019
Number of Employed Clients/Non-Clients	59	69
Number Employed 0-91 Days with Firm	7	11
Number Employed 92-365 Days with Firm	33	32
Number Employed 366+ Days with Firm	19	26
Associated Apple Health Care Clients	105	129
Family Medical/Pregnant Women	14	21
Children's Medical and SCHIP	51	68
New Adult	40	40
Persons with Disabilities	0	0
Other Coverage	0	0
Monthly Medical and MH Expenditures - All Funds	\$33,762	\$40,052
General Fund-Federal	\$25,554	\$28,699
General Fund-State and Other Sources	\$8,208	\$11,353

#### **411. PINNACLE**

## Clients and non-clients with dependents with Apple Health Care coverage, by type of coverage

Associated Apple Health Care clients and estimated medical and mental health expenditures PREPARED BY: DSHS Research and Data Analysis Division, September 2019

# Employed Apple Health Care (AHC) clients and their AHC-covered dependents

	January 2019	April 2019
Number of Employed Clients	31	25
Number Employed 0-91 Days with Firm	2	0
Number Employed 92-365 Days with Firm	9	6
Number Employed 366+ Days with Firm	20	19
Associated Apple Health Care Clients	100	81
Family Medical/Pregnant Women	8	7
Children's Medical and SCHIP	61	48
New Adult	30	25
Persons with Disabilities	1	1
Other Coverage	0	0
Monthly Medical and MH Expenditures - All Funds	\$28,639	\$23,546
General Fund-Federal	\$20,824	\$17,194
General Fund-State and Other Sources	\$7,815	\$6,352

# Non-client individuals with dependents with Apple Health Care coverage

	January 2019	April 2019
Number of Employed Non-Clients	35	37
Number Employed 0-91 Days with Firm	2	0
Number Employed 92-365 Days with Firm	4	7
Number Employed 366+ Days with Firm	29	30
Associated Apple Health Care Clients	80	88
Family Medical/Pregnant Women	1	1
Children's Medical and SCHIP	77	85
New Adult	1	1
Persons with Disabilities	1	1
Other Coverage	0	0
Monthly Medical and MH Expenditures - All Funds	\$15,364	\$16,820
General Fund-Federal	\$8,368	\$9,122
General Fund-State and Other Sources	\$6,996	\$7,698

# **TOTAL**

	January 2019	April 2019
Number of Employed Clients/Non-Clients	66	62
Number Employed 0-91 Days with Firm	4	0
Number Employed 92-365 Days with Firm	13	13
Number Employed 366+ Days with Firm	49	49
Associated Apple Health Care Clients	180	169
Family Medical/Pregnant Women	9	8
Children's Medical and SCHIP	138	133
New Adult	31	26
Persons with Disabilities	2	2
Other Coverage	0	0
Monthly Medical and MH Expenditures - All Funds	\$44,003	\$40,365
General Fund-Federal	\$29,192	\$26,315
General Fund-State and Other Sources	\$14,810	\$14,050

#### 411. QUINCY SCHOOL DISTRICT

### Clients and non-clients with dependents with Apple Health Care coverage, by type of coverage

Associated Apple Health Care clients and estimated medical and mental health expenditures PREPARED BY: DSHS Research and Data Analysis Division, September 2019

# Employed Apple Health Care (AHC) clients and their AHC-covered dependents

	January 2019	April 2019
Number of Employed Clients	40	38
Number Employed 0-91 Days with Firm	0	0
Number Employed 92-365 Days with Firm	4	3
Number Employed 366+ Days with Firm	36	35
Associated Apple Health Care Clients	107	98
Family Medical/Pregnant Women	6	6
Children's Medical and SCHIP	68	63
New Adult	32	28
Persons with Disabilities	1	1
Other Coverage	0	0
Monthly Medical and MH Expenditures - All Funds	\$30,518	\$27,796
General Fund-Federal	\$22,198	\$19,969
General Fund-State and Other Sources	\$8,321	\$7,827

# Non-client individuals with dependents with Apple Health Care coverage

	January 2019	April 2019
Number of Employed Non-Clients	24	26
Number Employed 0-91 Days with Firm	0	0
Number Employed 92-365 Days with Firm	1	1
Number Employed 366+ Days with Firm	23	25
Associated Apple Health Care Clients	38	45
Family Medical/Pregnant Women	0	0
Children's Medical and SCHIP	38	44
New Adult	0	1
Persons with Disabilities	0	0
Other Coverage	0	0
Monthly Medical and MH Expenditures - All Funds	\$6,931	\$8,472
General Fund-Federal	\$3,544	\$4,557
General Fund-State and Other Sources	\$3,387	\$3,915

# **TOTAL**

	January 2019	April 2019
Number of Employed Clients/Non-Clients	64	64
Number Employed 0-91 Days with Firm	0	0
Number Employed 92-365 Days with Firm	5	4
Number Employed 366+ Days with Firm	59	60
Associated Apple Health Care Clients	145	143
Family Medical/Pregnant Women	6	6
Children's Medical and SCHIP	106	107
New Adult	32	29
Persons with Disabilities	1	1
Other Coverage	0	0
Monthly Medical and MH Expenditures - All Funds	\$37,449	\$36,268
General Fund-Federal	\$25,741	\$24,526
General Fund-State and Other Sources	\$11,708	\$11,742

#### 411. SAAR'S

## Clients and non-clients with dependents with Apple Health Care coverage, by type of coverage

Associated Apple Health Care clients and estimated medical and mental health expenditures PREPARED BY: DSHS Research and Data Analysis Division, September 2019

# Employed Apple Health Care (AHC) clients and their AHC-covered dependents

	January 2019	April 2019
Number of Employed Clients	41	37
Number Employed 0-91 Days with Firm	4	0
Number Employed 92-365 Days with Firm	16	14
Number Employed 366+ Days with Firm	21	23
Associated Apple Health Care Clients	72	70
Family Medical/Pregnant Women	10	7
Children's Medical and SCHIP	37	38
New Adult	25	25
Persons with Disabilities	0	0
Other Coverage	0	0
Monthly Medical and MH Expenditures - All Funds	\$22,589	\$21,410
General Fund-Federal	\$16,767	\$16,178
General Fund-State and Other Sources	\$5,821	\$5,232

# Non-client individuals with dependents with Apple Health Care coverage

	January 2019	April 2019
Number of Employed Non-Clients	26	24
Number Employed 0-91 Days with Firm	0	0
Number Employed 92-365 Days with Firm	7	6
Number Employed 366+ Days with Firm	19	18
Associated Apple Health Care Clients	52	55
Family Medical/Pregnant Women	1	0
Children's Medical and SCHIP	51	54
New Adult	0	1
Persons with Disabilities	0	0
Other Coverage	0	0
Monthly Medical and MH Expenditures - All Funds	\$9,610	\$10,332
General Fund-Federal	\$4,630	\$5,409
General Fund-State and Other Sources	\$4,980	\$4,923

# **TOTAL**

	January 2019	April 2019
Number of Employed Clients/Non-Clients	67	61
Number Employed 0-91 Days with Firm	4	0
Number Employed 92-365 Days with Firm	23	20
Number Employed 366+ Days with Firm	40	41
Associated Apple Health Care Clients	124	125
Family Medical/Pregnant Women	11	7
Children's Medical and SCHIP	88	92
New Adult	25	26
Persons with Disabilities	0	0
Other Coverage	0	0
Monthly Medical and MH Expenditures - All Funds	\$32,198	\$31,742
General Fund-Federal	\$21,397	\$21,587
General Fund-State and Other Sources	\$10,801	\$10,155

#### 415. ELMVIEW

## Clients and non-clients with dependents with Apple Health Care coverage, by type of coverage

Associated Apple Health Care clients and estimated medical and mental health expenditures PREPARED BY: DSHS Research and Data Analysis Division, September 2019

# Employed Apple Health Care (AHC) clients and their AHC-covered dependents

	January 2019	April 2019
Number of Employed Clients	42	40
Number Employed 0-91 Days with Firm	1	1
Number Employed 92-365 Days with Firm	6	7
Number Employed 366+ Days with Firm	35	32
Associated Apple Health Care Clients	83	80
Family Medical/Pregnant Women	10	9
Children's Medical and SCHIP	42	39
New Adult	25	27
Persons with Disabilities	6	5
Other Coverage	0	0
Monthly Medical and MH Expenditures - All Funds	\$28,845	\$27,858
General Fund-Federal	\$19,843	\$19,784
General Fund-State and Other Sources	\$9,002	\$8,075

# Non-client individuals with dependents with Apple Health Care coverage

	January 2019	April 2019
Number of Employed Non-Clients	23	22
Number Employed 0-91 Days with Firm	0	0
Number Employed 92-365 Days with Firm	1	0
Number Employed 366+ Days with Firm	22	22
Associated Apple Health Care Clients	33	33
Family Medical/Pregnant Women	0	0
Children's Medical and SCHIP	32	32
New Adult	1	1
Persons with Disabilities	0	0
Other Coverage	0	0
Monthly Medical and MH Expenditures - All Funds	\$6,284	\$6,284
General Fund-Federal	\$3,437	\$3,437
General Fund-State and Other Sources	\$2,847	\$2,847

# **TOTAL**

	January 2019	April 2019
Number of Employed Clients/Non-Clients	65	62
Number Employed 0-91 Days with Firm	1	1
Number Employed 92-365 Days with Firm	7	7
Number Employed 366+ Days with Firm	57	54
Associated Apple Health Care Clients	116	113
Family Medical/Pregnant Women	10	9
Children's Medical and SCHIP	74	71
New Adult	26	28
Persons with Disabilities	6	5
Other Coverage	0	0
Monthly Medical and MH Expenditures - All Funds	\$35,129	\$34,142
General Fund-Federal	\$23,280	\$23,221
General Fund-State and Other Sources	\$11,849	\$10,922

#### 415. FAMOUS DAVES

### Clients and non-clients with dependents with Apple Health Care coverage, by type of coverage

Associated Apple Health Care clients and estimated medical and mental health expenditures PREPARED BY: DSHS Research and Data Analysis Division, September 2019

# Employed Apple Health Care (AHC) clients and their AHC-covered dependents

	January 2019	April 2019
Number of Employed Clients	40	46
Number Employed 0-91 Days with Firm	3	3
Number Employed 92-365 Days with Firm	10	11
Number Employed 366+ Days with Firm	27	32
Associated Apple Health Care Clients	75	87
Family Medical/Pregnant Women	12	18
Children's Medical and SCHIP	34	43
New Adult	29	25
Persons with Disabilities	0	1
Other Coverage	0	0
Monthly Medical and MH Expenditures - All Funds	\$24,772	\$28,224
General Fund-Federal	\$18,674	\$19,533
General Fund-State and Other Sources	\$6,098	\$8,691

# Non-client individuals with dependents with Apple Health Care coverage

	January 2019	April 2019
Number of Employed Non-Clients	22	19
Number Employed 0-91 Days with Firm	0	0
Number Employed 92-365 Days with Firm	6	1
Number Employed 366+ Days with Firm	16	18
Associated Apple Health Care Clients	37	33
Family Medical/Pregnant Women	0	0
Children's Medical and SCHIP	36	31
New Adult	1	2
Persons with Disabilities	0	0
Other Coverage	0	0
Monthly Medical and MH Expenditures - All Funds	\$6,947	\$6,483
General Fund-Federal	\$3,790	\$3,775
General Fund-State and Other Sources	\$3,157	\$2,708

# **TOTAL**

	January 2019	April 2019
Number of Employed Clients/Non-Clients	62	65
Number Employed 0-91 Days with Firm	3	3
Number Employed 92-365 Days with Firm	16	12
Number Employed 366+ Days with Firm	43	50
Associated Apple Health Care Clients	112	120
Family Medical/Pregnant Women	12	18
Children's Medical and SCHIP	70	74
New Adult	30	27
Persons with Disabilities	0	1
Other Coverage	0	0
Monthly Medical and MH Expenditures - All Funds	\$31,719	\$34,707
General Fund-Federal	\$22,464	\$23,307
General Fund-State and Other Sources	\$9,255	\$11,399

#### 415. NATIONAL FROZEN FOODS

## Clients and non-clients with dependents with Apple Health Care coverage, by type of coverage

Associated Apple Health Care clients and estimated medical and mental health expenditures PREPARED BY: DSHS Research and Data Analysis Division, September 2019

# Employed Apple Health Care (AHC) clients and their AHC-covered dependents

	January 2019	April 2019
Number of Employed Clients	38	29
Number Employed 0-91 Days with Firm	0	0
Number Employed 92-365 Days with Firm	15	9
Number Employed 366+ Days with Firm	23	20
Associated Apple Health Care Clients	78	54
Family Medical/Pregnant Women	11	5
Children's Medical and SCHIP	34	21
New Adult	33	28
Persons with Disabilities	0	0
Other Coverage	0	0
Monthly Medical and MH Expenditures - All Funds	\$25,960	\$18,763
General Fund-Federal	\$19,909	\$15,453
General Fund-State and Other Sources	\$6,052	\$3,310

# Non-client individuals with dependents with Apple Health Care coverage

	January 2019	April 2019
Number of Employed Non-Clients	32	28
Number Employed 0-91 Days with Firm	0	0
Number Employed 92-365 Days with Firm	6	4
Number Employed 366+ Days with Firm	26	24
Associated Apple Health Care Clients	72	60
Family Medical/Pregnant Women	1	1
Children's Medical and SCHIP	69	58
New Adult	2	1
Persons with Disabilities	0	0
Other Coverage	0	0
Monthly Medical and MH Expenditures - All Funds	\$13,821	\$11,345
General Fund-Federal	\$7,652	\$6,224
General Fund-State and Other Sources	\$6,169	\$5,122

# **TOTAL**

	January 2019	April 2019
Number of Employed Clients/Non-Clients	70	57
Number Employed 0-91 Days with Firm	0	0
Number Employed 92-365 Days with Firm	21	13
Number Employed 366+ Days with Firm	49	44
Associated Apple Health Care Clients	150	114
Family Medical/Pregnant Women	12	6
Children's Medical and SCHIP	103	79
New Adult	35	29
Persons with Disabilities	0	0
Other Coverage	0	0
Monthly Medical and MH Expenditures - All Funds	\$39,781	\$30,109
General Fund-Federal	\$27,561	\$21,677
General Fund-State and Other Sources	\$12,221	\$8,432

#### 415. NORTHSHORE SCHOOL DISTRICT

## Clients and non-clients with dependents with Apple Health Care coverage, by type of coverage

Associated Apple Health Care clients and estimated medical and mental health expenditures PREPARED BY: DSHS Research and Data Analysis Division, September 2019

# Employed Apple Health Care (AHC) clients and their AHC-covered dependents

	January 2019	April 2019
Number of Employed Clients	32	34
Number Employed 0-91 Days with Firm	1	0
Number Employed 92-365 Days with Firm	5	7
Number Employed 366+ Days with Firm	26	27
Associated Apple Health Care Clients	62	67
Family Medical/Pregnant Women	9	10
Children's Medical and SCHIP	29	30
New Adult	21	25
Persons with Disabilities	2	2
Other Coverage	1	0
Monthly Medical and MH Expenditures - All Funds	\$20,407	\$22,498
General Fund-Federal	\$14,686	\$16,670
General Fund-State and Other Sources	\$5,721	\$5,828

# Non-client individuals with dependents with Apple Health Care coverage

	January 2019	April 2019
Number of Employed Non-Clients	31	30
Number Employed 0-91 Days with Firm	1	0
Number Employed 92-365 Days with Firm	3	3
Number Employed 366+ Days with Firm	27	27
Associated Apple Health Care Clients	46	45
Family Medical/Pregnant Women	0	0
Children's Medical and SCHIP	46	45
New Adult	0	0
Persons with Disabilities	0	0
Other Coverage	0	0
Monthly Medical and MH Expenditures - All Funds	\$8,340	\$8,166
General Fund-Federal	\$4,404	\$4,292
General Fund-State and Other Sources	\$3,935	\$3,875

# **TOTAL**

	January 2019	April 2019
Number of Employed Clients/Non-Clients	63	64
Number Employed 0-91 Days with Firm	2	0
Number Employed 92-365 Days with Firm	8	10
Number Employed 366+ Days with Firm	53	54
Associated Apple Health Care Clients	108	112
Family Medical/Pregnant Women	9	10
Children's Medical and SCHIP	75	75
New Adult	21	25
Persons with Disabilities	2	2
Other Coverage	1	0
Monthly Medical and MH Expenditures - All Funds	\$28,747	\$30,664
General Fund-Federal	\$19,091	\$20,961
General Fund-State and Other Sources	\$9,656	\$9,703

#### 415. T.E.A.M.

## Clients and non-clients with dependents with Apple Health Care coverage, by type of coverage

Associated Apple Health Care clients and estimated medical and mental health expenditures PREPARED BY: DSHS Research and Data Analysis Division, September 2019

# Employed Apple Health Care (AHC) clients and their AHC-covered dependents

	January 2019	April 2019
Number of Employed Clients	42	42
Number Employed 0-91 Days with Firm	11	10
Number Employed 92-365 Days with Firm	22	20
Number Employed 366+ Days with Firm	9	12
Associated Apple Health Care Clients	69	69
Family Medical/Pregnant Women	7	7
Children's Medical and SCHIP	31	28
New Adult	31	34
Persons with Disabilities	0	0
Other Coverage	0	0
Monthly Medical and MH Expenditures - All Funds	\$22,857	\$23,498
General Fund-Federal	\$18,150	\$18,894
General Fund-State and Other Sources	\$4,707	\$4,604

# Non-client individuals with dependents with Apple Health Care coverage

	January 2019	April 2019
Number of Employed Non-Clients	20	23
Number Employed 0-91 Days with Firm	0	2
Number Employed 92-365 Days with Firm	9	7
Number Employed 366+ Days with Firm	11	14
Associated Apple Health Care Clients	48	52
Family Medical/Pregnant Women	2	2
Children's Medical and SCHIP	45	49
New Adult	1	1
Persons with Disabilities	0	0
Other Coverage	0	0
Monthly Medical and MH Expenditures - All Funds	\$9,458	\$10,282
General Fund-Federal	\$4,828	\$5,327
General Fund-State and Other Sources	\$4,630	\$4,955

# **TOTAL**

	January 2019	April 2019
Number of Employed Clients/Non-Clients	62	65
Number Employed 0-91 Days with Firm	11	12
Number Employed 92-365 Days with Firm	31	27
Number Employed 366+ Days with Firm	20	26
Associated Apple Health Care Clients	117	121
Family Medical/Pregnant Women	9	9
Children's Medical and SCHIP	76	77
New Adult	32	35
Persons with Disabilities	0	0
Other Coverage	0	0
Monthly Medical and MH Expenditures - All Funds	\$32,315	\$33,780
General Fund-Federal	\$22,978	\$24,222
General Fund-State and Other Sources	\$9,337	\$9,559

#### 415. WINDERMERE REAL ESTATE

## Clients and non-clients with dependents with Apple Health Care coverage, by type of coverage

Associated Apple Health Care clients and estimated medical and mental health expenditures PREPARED BY: DSHS Research and Data Analysis Division, September 2019

### Employed Apple Health Care (AHC) clients and their AHC-covered dependents

	January 2019	April 2019
Number of Employed Clients	39	34
Number Employed 0-91 Days with Firm	0	1
Number Employed 92-365 Days with Firm	3	2
Number Employed 366+ Days with Firm	36	31
Associated Apple Health Care Clients	62	52
Family Medical/Pregnant Women	3	3
Children's Medical and SCHIP	22	17
New Adult	36	31
Persons with Disabilities	1	1
Other Coverage	0	0
Monthly Medical and MH Expenditures - All Funds	\$22,540	\$19,365
General Fund-Federal	\$19,076	\$16,404
General Fund-State and Other Sources	\$3,464	\$2,961

# Non-client individuals with dependents with Apple Health Care coverage

	January 2019	April 2019
Number of Employed Non-Clients	25	29
Number Employed 0-91 Days with Firm	0	0
Number Employed 92-365 Days with Firm	1	0
Number Employed 366+ Days with Firm	24	29
Associated Apple Health Care Clients	41	44
Family Medical/Pregnant Women	0	1
Children's Medical and SCHIP	41	42
New Adult	0	0
Persons with Disabilities	0	1
Other Coverage	0	0
Monthly Medical and MH Expenditures - All Funds	\$7,396	\$8,624
General Fund-Federal	\$4,011	\$4,442
General Fund-State and Other Sources	\$3,385	\$4,182

# **TOTAL**

	January 2019	April 2019
Number of Employed Clients/Non-Clients	64	63
Number Employed 0-91 Days with Firm	0	1
Number Employed 92-365 Days with Firm	4	2
Number Employed 366+ Days with Firm	60	60
Associated Apple Health Care Clients	103	96
Family Medical/Pregnant Women	3	4
Children's Medical and SCHIP	63	59
New Adult	36	31
Persons with Disabilities	1	2
Other Coverage	0	0
Monthly Medical and MH Expenditures - All Funds	\$29,936	\$27,990
General Fund-Federal	\$23,086	\$20,847
General Fund-State and Other Sources	\$6,849	\$7,143

#### **421. BRIGHTON ENTERPRISES**

## Clients and non-clients with dependents with Apple Health Care coverage, by type of coverage

Associated Apple Health Care clients and estimated medical and mental health expenditures PREPARED BY: DSHS Research and Data Analysis Division, September 2019

### Employed Apple Health Care (AHC) clients and their AHC-covered dependents

	January 2019	April 2019
Number of Employed Clients	50	51
Number Employed 0-91 Days with Firm	3	3
Number Employed 92-365 Days with Firm	17	11
Number Employed 366+ Days with Firm	30	37
Associated Apple Health Care Clients	90	100
Family Medical/Pregnant Women	11	15
Children's Medical and SCHIP	43	49
New Adult	34	34
Persons with Disabilities	2	2
Other Coverage	0	0
Monthly Medical and MH Expenditures - All Funds	\$30,000	\$32,914
General Fund-Federal	\$22,372	\$23,829
General Fund-State and Other Sources	\$7,628	\$9,085

# Non-client individuals with dependents with Apple Health Care coverage

	January 2019	April 2019
Number of Employed Non-Clients	13	12
Number Employed 0-91 Days with Firm	0	0
Number Employed 92-365 Days with Firm	2	2
Number Employed 366+ Days with Firm	11	10
Associated Apple Health Care Clients	18	13
Family Medical/Pregnant Women	1	0
Children's Medical and SCHIP	15	12
New Adult	1	0
Persons with Disabilities	1	1
Other Coverage	0	0
Monthly Medical and MH Expenditures - All Funds	\$4,540	\$3,085
General Fund-Federal	\$2,487	\$1,542
General Fund-State and Other Sources	\$2,053	\$1,542

# **TOTAL**

	January 2019	April 2019
Number of Employed Clients/Non-Clients	63	63
Number Employed 0-91 Days with Firm	3	3
Number Employed 92-365 Days with Firm	19	13
Number Employed 366+ Days with Firm	41	47
Associated Apple Health Care Clients	108	113
Family Medical/Pregnant Women	12	15
Children's Medical and SCHIP	58	61
New Adult	35	34
Persons with Disabilities	3	3
Other Coverage	0	0
Monthly Medical and MH Expenditures - All Funds	\$34,539	\$35,998
General Fund-Federal	\$24,859	\$25,371
General Fund-State and Other Sources	\$9,681	\$10,627

#### 421. CABELAS

## Clients and non-clients with dependents with Apple Health Care coverage, by type of coverage

Associated Apple Health Care clients and estimated medical and mental health expenditures PREPARED BY: DSHS Research and Data Analysis Division, September 2019

# Employed Apple Health Care (AHC) clients and their AHC-covered dependents

	January 2019	April 2019
Number of Employed Clients	49	36
Number Employed 0-91 Days with Firm	4	0
Number Employed 92-365 Days with Firm	9	12
Number Employed 366+ Days with Firm	36	24
Associated Apple Health Care Clients	88	68
Family Medical/Pregnant Women	11	12
Children's Medical and SCHIP	36	29
New Adult	39	25
Persons with Disabilities	2	2
Other Coverage	0	0
Monthly Medical and MH Expenditures - All Funds	\$30,976	\$23,796
General Fund-Federal	\$23,944	\$17,397
General Fund-State and Other Sources	\$7,032	\$6,399

# Non-client individuals with dependents with Apple Health Care coverage

	January 2019	April 2019
Number of Employed Non-Clients	20	21
Number Employed 0-91 Days with Firm	0	0
Number Employed 92-365 Days with Firm	1	0
Number Employed 366+ Days with Firm	19	21
Associated Apple Health Care Clients	26	28
Family Medical/Pregnant Women	1	1
Children's Medical and SCHIP	25	27
New Adult	0	0
Persons with Disabilities	0	0
Other Coverage	0	0
Monthly Medical and MH Expenditures - All Funds	\$5,004	\$5,361
General Fund-Federal	\$2,580	\$2,785
General Fund-State and Other Sources	\$2,424	\$2,576

# **TOTAL**

	January 2019	April 2019
Number of Employed Clients/Non-Clients	69	57
Number Employed 0-91 Days with Firm	4	0
Number Employed 92-365 Days with Firm	10	12
Number Employed 366+ Days with Firm	55	45
Associated Apple Health Care Clients	114	96
Family Medical/Pregnant Women	12	13
Children's Medical and SCHIP	61	56
New Adult	39	25
Persons with Disabilities	2	2
Other Coverage	0	0
Monthly Medical and MH Expenditures - All Funds	\$35,980	\$29,157
General Fund-Federal	\$26,525	\$20,182
General Fund-State and Other Sources	\$9,456	\$8,975

#### **421. GROW OP FARMS**

## Clients and non-clients with dependents with Apple Health Care coverage, by type of coverage

Associated Apple Health Care clients and estimated medical and mental health expenditures PREPARED BY: DSHS Research and Data Analysis Division, September 2019

# Employed Apple Health Care (AHC) clients and their AHC-covered dependents

	January 2019	April 2019
Number of Employed Clients	50	52
Number Employed 0-91 Days with Firm	7	9
Number Employed 92-365 Days with Firm	18	15
Number Employed 366+ Days with Firm	25	28
Associated Apple Health Care Clients	109	110
Family Medical/Pregnant Women	14	15
Children's Medical and SCHIP	50	50
New Adult	43	43
Persons with Disabilities	2	2
Other Coverage	0	0
Monthly Medical and MH Expenditures - All Funds	\$36,708	\$37,162
General Fund-Federal	\$27,678	\$27,905
General Fund-State and Other Sources	\$9,031	\$9,257

# Non-client individuals with dependents with Apple Health Care coverage

	January 2019	April 2019
Number of Employed Non-Clients	11	13
Number Employed 0-91 Days with Firm	0	1
Number Employed 92-365 Days with Firm	0	0
Number Employed 366+ Days with Firm	11	12
Associated Apple Health Care Clients	17	19
Family Medical/Pregnant Women	1	1
Children's Medical and SCHIP	14	16
New Adult	2	2
Persons with Disabilities	0	0
Other Coverage	0	0
Monthly Medical and MH Expenditures - All Funds	\$3,912	\$4,278
General Fund-Federal	\$2,416	\$2,599
General Fund-State and Other Sources	\$1,496	\$1,679

# **TOTAL**

	January 2019	April 2019
Number of Employed Clients/Non-Clients	61	65
Number Employed 0-91 Days with Firm	7	10
Number Employed 92-365 Days with Firm	18	15
Number Employed 366+ Days with Firm	36	40
Associated Apple Health Care Clients	126	129
Family Medical/Pregnant Women	15	16
Children's Medical and SCHIP	64	66
New Adult	45	45
Persons with Disabilities	2	2
Other Coverage	0	0
Monthly Medical and MH Expenditures - All Funds	\$40,620	\$41,440
General Fund-Federal	\$30,093	\$30,504
General Fund-State and Other Sources	\$10,527	\$10,937

#### **421. MOLLY MAIDS**

### Clients and non-clients with dependents with Apple Health Care coverage, by type of coverage

Associated Apple Health Care clients and estimated medical and mental health expenditures PREPARED BY: DSHS Research and Data Analysis Division, September 2019

# Employed Apple Health Care (AHC) clients and their AHC-covered dependents

	January 2019	April 2019
Number of Employed Clients	14	14
Number Employed 0-91 Days with Firm	0	1
Number Employed 92-365 Days with Firm	3	0
Number Employed 366+ Days with Firm	11	13
Associated Apple Health Care Clients	25	31
Family Medical/Pregnant Women	1	2
Children's Medical and SCHIP	18	23
New Adult	6	6
Persons with Disabilities	0	0
Other Coverage	0	0
Monthly Medical and MH Expenditures - All Funds	\$6,442	\$7,811
General Fund-Federal	\$4,574	\$5,259
General Fund-State and Other Sources	\$1,868	\$2,553

# Non-client individuals with dependents with Apple Health Care coverage

	January 2019	April 2019
Number of Employed Non-Clients	49	49
Number Employed 0-91 Days with Firm	1	0
Number Employed 92-365 Days with Firm	6	8
Number Employed 366+ Days with Firm	42	41
Associated Apple Health Care Clients	86	81
Family Medical/Pregnant Women	0	0
Children's Medical and SCHIP	86	81
New Adult	0	0
Persons with Disabilities	0	0
Other Coverage	0	0
Monthly Medical and MH Expenditures - All Funds	\$15,626	\$14,710
General Fund-Federal	\$7,643	\$7,185
General Fund-State and Other Sources	\$7,983	\$7,525

# **TOTAL**

	January 2019	April 2019
Number of Employed Clients/Non-Clients	63	63
Number Employed 0-91 Days with Firm	1	1
Number Employed 92-365 Days with Firm	9	8
Number Employed 366+ Days with Firm	53	54
Associated Apple Health Care Clients	111	112
Family Medical/Pregnant Women	1	2
Children's Medical and SCHIP	104	104
New Adult	6	6
Persons with Disabilities	0	0
Other Coverage	0	0
Monthly Medical and MH Expenditures - All Funds	\$22,068	\$22,521
General Fund-Federal	\$12,217	\$12,444
General Fund-State and Other Sources	\$9,851	\$10,078

#### **421. NORTHWEST STAFFING**

## Clients and non-clients with dependents with Apple Health Care coverage, by type of coverage

Associated Apple Health Care clients and estimated medical and mental health expenditures PREPARED BY: DSHS Research and Data Analysis Division, September 2019

# Employed Apple Health Care (AHC) clients and their AHC-covered dependents

	January 2019	April 2019
Number of Employed Clients	38	32
Number Employed 0-91 Days with Firm	5	5
Number Employed 92-365 Days with Firm	12	8
Number Employed 366+ Days with Firm	21	19
Associated Apple Health Care Clients	72	45
Family Medical/Pregnant Women	14	8
Children's Medical and SCHIP	33	12
New Adult	25	24
Persons with Disabilities	0	1
Other Coverage	0	0
Monthly Medical and MH Expenditures - All Funds	\$23,690	\$17,557
General Fund-Federal	\$17,266	\$13,982
General Fund-State and Other Sources	\$6,424	\$3,574

# Non-client individuals with dependents with Apple Health Care coverage

	January 2019	April 2019
Number of Employed Non-Clients	29	27
Number Employed 0-91 Days with Firm	1	1
Number Employed 92-365 Days with Firm	6	6
Number Employed 366+ Days with Firm	22	20
Associated Apple Health Care Clients	46	38
Family Medical/Pregnant Women	0	0
Children's Medical and SCHIP	44	37
New Adult	2	1
Persons with Disabilities	0	0
Other Coverage	0	0
Monthly Medical and MH Expenditures - All Funds	\$8,915	\$7,200
General Fund-Federal	\$5,021	\$3,895
General Fund-State and Other Sources	\$3,893	\$3,305

# **TOTAL**

	January 2019	April 2019
Number of Employed Clients/Non-Clients	67	59
Number Employed 0-91 Days with Firm	6	6
Number Employed 92-365 Days with Firm	18	14
Number Employed 366+ Days with Firm	43	39
Associated Apple Health Care Clients	118	83
Family Medical/Pregnant Women	14	8
Children's Medical and SCHIP	77	49
New Adult	27	25
Persons with Disabilities	0	1
Other Coverage	0	0
Monthly Medical and MH Expenditures - All Funds	\$32,605	\$24,756
General Fund-Federal	\$22,287	\$17,877
General Fund-State and Other Sources	\$10,318	\$6,879

#### **426. FULL STEAM STAFFING**

## Clients and non-clients with dependents with Apple Health Care coverage, by type of coverage

Associated Apple Health Care clients and estimated medical and mental health expenditures PREPARED BY: DSHS Research and Data Analysis Division, September 2019

# Employed Apple Health Care (AHC) clients and their AHC-covered dependents

	January 2019	April 2019
Number of Employed Clients	42	43
Number Employed 0-91 Days with Firm	6	5
Number Employed 92-365 Days with Firm	17	19
Number Employed 366+ Days with Firm	19	19
Associated Apple Health Care Clients	69	63
Family Medical/Pregnant Women	8	7
Children's Medical and SCHIP	30	24
New Adult	31	32
Persons with Disabilities	0	0
Other Coverage	0	0
Monthly Medical and MH Expenditures - All Funds	\$23,128	\$22,027
General Fund-Federal	\$18,286	\$17,952
General Fund-State and Other Sources	\$4,842	\$4,075

# Non-client individuals with dependents with Apple Health Care coverage

	January 2019	April 2019
Number of Employed Non-Clients	18	22
Number Employed 0-91 Days with Firm	1	1
Number Employed 92-365 Days with Firm	3	6
Number Employed 366+ Days with Firm	14	15
Associated Apple Health Care Clients	28	40
Family Medical/Pregnant Women	0	0
Children's Medical and SCHIP	28	40
New Adult	0	0
Persons with Disabilities	0	0
Other Coverage	0	0
Monthly Medical and MH Expenditures - All Funds	\$5,068	\$7,265
General Fund-Federal	\$2,529	\$3,628
General Fund-State and Other Sources	\$2,538	\$3,637

# **TOTAL**

	January 2019	April 2019
Number of Employed Clients/Non-Clients	60	65
Number Employed 0-91 Days with Firm	7	6
Number Employed 92-365 Days with Firm	20	25
Number Employed 366+ Days with Firm	33	34
Associated Apple Health Care Clients	97	103
Family Medical/Pregnant Women	8	7
Children's Medical and SCHIP	58	64
New Adult	31	32
Persons with Disabilities	0	0
Other Coverage	0	0
Monthly Medical and MH Expenditures - All Funds	\$28,196	\$29,293
General Fund-Federal	\$20,815	\$21,580
General Fund-State and Other Sources	\$7,381	\$7,712

#### 426. OLYMPIA SCHOOL DISTRICT

## Clients and non-clients with dependents with Apple Health Care coverage, by type of coverage

Associated Apple Health Care clients and estimated medical and mental health expenditures PREPARED BY: DSHS Research and Data Analysis Division, September 2019

### Employed Apple Health Care (AHC) clients and their AHC-covered dependents

	January 2019	April 2019
Number of Employed Clients	44	49
Number Employed 0-91 Days with Firm	3	4
Number Employed 92-365 Days with Firm	7	10
Number Employed 366+ Days with Firm	34	35
Associated Apple Health Care Clients	87	94
Family Medical/Pregnant Women	4	7
Children's Medical and SCHIP	39	39
New Adult	43	47
Persons with Disabilities	0	0
Other Coverage	1	1
Monthly Medical and MH Expenditures - All Funds	\$28,735	\$31,904
General Fund-Federal	\$23,621	\$26,072
General Fund-State and Other Sources	\$5,115	\$5,832

# Non-client individuals with dependents with Apple Health Care coverage

	January 2019	April 2019
Number of Employed Non-Clients	16	16
Number Employed 0-91 Days with Firm	0	0
Number Employed 92-365 Days with Firm	0	0
Number Employed 366+ Days with Firm	16	16
Associated Apple Health Care Clients	18	18
Family Medical/Pregnant Women	0	0
Children's Medical and SCHIP	18	18
New Adult	0	0
Persons with Disabilities	0	0
Other Coverage	0	0
Monthly Medical and MH Expenditures - All Funds	\$3,268	\$3,268
General Fund-Federal	\$1,712	\$1,712
General Fund-State and Other Sources	\$1,556	\$1,556

# **TOTAL**

	January 2019	April 2019
Number of Employed Clients/Non-Clients	60	65
Number Employed 0-91 Days with Firm	3	4
Number Employed 92-365 Days with Firm	7	10
Number Employed 366+ Days with Firm	50	51
Associated Apple Health Care Clients	105	112
Family Medical/Pregnant Women	4	7
Children's Medical and SCHIP	57	57
New Adult	43	47
Persons with Disabilities	0	0
Other Coverage	1	1
Monthly Medical and MH Expenditures - All Funds	\$32,003	\$35,172
General Fund-Federal	\$25,333	\$27,784
General Fund-State and Other Sources	\$6,671	\$7,387

#### **426. PLANNED PARENTHOOD**

# Clients and non-clients with dependents with Apple Health Care coverage, by type of coverage

Associated Apple Health Care clients and estimated medical and mental health expenditures PREPARED BY: DSHS Research and Data Analysis Division, September 2019

# Employed Apple Health Care (AHC) clients and their AHC-covered dependents

	January 2019	April 2019
Number of Employed Clients	23	18
Number Employed 0-91 Days with Firm	0	1
Number Employed 92-365 Days with Firm	2	1
Number Employed 366+ Days with Firm	21	16
Associated Apple Health Care Clients	65	47
Family Medical/Pregnant Women	8	6
Children's Medical and SCHIP	40	28
New Adult	17	13
Persons with Disabilities	0	0
Other Coverage	0	0
Monthly Medical and MH Expenditures - All Funds	\$18,635	\$13,723
General Fund-Federal	\$13,004	\$9,680
General Fund-State and Other Sources	\$5,632	\$4,043

# Non-client individuals with dependents with Apple Health Care coverage

	January 2019	April 2019
Number of Employed Non-Clients	40	44
Number Employed 0-91 Days with Firm	0	0
Number Employed 92-365 Days with Firm	1	0
Number Employed 366+ Days with Firm	39	44
Associated Apple Health Care Clients	68	76
Family Medical/Pregnant Women	0	0
Children's Medical and SCHIP	68	76
New Adult	0	0
Persons with Disabilities	0	0
Other Coverage	0	0
Monthly Medical and MH Expenditures - All Funds	\$12,284	\$13,806
General Fund-Federal	\$6,611	\$7,216
General Fund-State and Other Sources	\$5,673	\$6,590

# **TOTAL**

	January 2019	April 2019
Number of Employed Clients/Non-Clients	63	62
Number Employed 0-91 Days with Firm	0	1
Number Employed 92-365 Days with Firm	3	1
Number Employed 366+ Days with Firm	60	60
Associated Apple Health Care Clients	133	123
Family Medical/Pregnant Women	8	6
Children's Medical and SCHIP	108	104
New Adult	17	13
Persons with Disabilities	0	0
Other Coverage	0	0
Monthly Medical and MH Expenditures - All Funds	\$30,920	\$27,529
General Fund-Federal	\$19,615	\$16,896
General Fund-State and Other Sources	\$11,305	\$10,633

#### 426. STARPLEX

## Clients and non-clients with dependents with Apple Health Care coverage, by type of coverage

Associated Apple Health Care clients and estimated medical and mental health expenditures PREPARED BY: DSHS Research and Data Analysis Division, September 2019

# Employed Apple Health Care (AHC) clients and their AHC-covered dependents

	January 2019	April 2019
Number of Employed Clients	64	56
Number Employed 0-91 Days with Firm	0	2
Number Employed 92-365 Days with Firm	24	13
Number Employed 366+ Days with Firm	40	41
Associated Apple Health Care Clients	92	86
Family Medical/Pregnant Women	11	10
Children's Medical and SCHIP	26	26
New Adult	52	47
Persons with Disabilities	2	2
Other Coverage	1	1
Monthly Medical and MH Expenditures - All Funds	\$35,371	\$32,658
General Fund-Federal	\$28,890	\$26,449
General Fund-State and Other Sources	\$6,481	\$6,209

# Non-client individuals with dependents with Apple Health Care coverage

	January 2019	April 2019
Number of Employed Non-Clients	3	2
Number Employed 0-91 Days with Firm	0	0
Number Employed 92-365 Days with Firm	1	0
Number Employed 366+ Days with Firm	2	2
Associated Apple Health Care Clients	4	3
Family Medical/Pregnant Women	0	0
Children's Medical and SCHIP	3	2
New Adult	1	1
Persons with Disabilities	0	0
Other Coverage	0	0
Monthly Medical and MH Expenditures - All Funds	\$1,001	\$818
General Fund-Federal	\$717	\$626
General Fund-State and Other Sources	\$284	\$192

# **TOTAL**

	January 2019	April 2019
Number of Employed Clients/Non-Clients	67	58
Number Employed 0-91 Days with Firm	0	2
Number Employed 92-365 Days with Firm	25	13
Number Employed 366+ Days with Firm	42	43
Associated Apple Health Care Clients	96	89
Family Medical/Pregnant Women	11	10
Children's Medical and SCHIP	29	28
New Adult	53	48
Persons with Disabilities	2	2
Other Coverage	1	1
Monthly Medical and MH Expenditures - All Funds	\$36,372	\$33,476
General Fund-Federal	\$29,607	\$27,075
General Fund-State and Other Sources	\$6,765	\$6,401

#### **426. US NAVY**

## Clients and non-clients with dependents with Apple Health Care coverage, by type of coverage

Associated Apple Health Care clients and estimated medical and mental health expenditures PREPARED BY: DSHS Research and Data Analysis Division, September 2019

# Employed Apple Health Care (AHC) clients and their AHC-covered dependents

	January 2019	April 2019
Number of Employed Clients	23	20
Number Employed 0-91 Days with Firm	0	0
Number Employed 92-365 Days with Firm	0	0
Number Employed 366+ Days with Firm	23	20
Associated Apple Health Care Clients	53	50
Family Medical/Pregnant Women	5	2
Children's Medical and SCHIP	28	26
New Adult	20	22
Persons with Disabilities	0	0
Other Coverage	0	0
Monthly Medical and MH Expenditures - All Funds	\$16,422	\$15,607
General Fund-Federal	\$12,574	\$12,574
General Fund-State and Other Sources	\$3,848	\$3,033

# Non-client individuals with dependents with Apple Health Care coverage

	January 2019	April 2019
Number of Employed Non-Clients	39	43
Number Employed 0-91 Days with Firm	0	0
Number Employed 92-365 Days with Firm	0	1
Number Employed 366+ Days with Firm	39	42
Associated Apple Health Care Clients	92	101
Family Medical/Pregnant Women	1	3
Children's Medical and SCHIP	84	91
New Adult	7	7
Persons with Disabilities	0	0
Other Coverage	0	0
Monthly Medical and MH Expenditures - All Funds	\$18,999	\$21,161
General Fund-Federal	\$11,017	\$12,176
General Fund-State and Other Sources	\$7,982	\$8,984

# **TOTAL**

	January 2019	April 2019
Number of Employed Clients/Non-Clients	62	63
Number Employed 0-91 Days with Firm	0	0
Number Employed 92-365 Days with Firm	0	1
Number Employed 366+ Days with Firm	62	62
Associated Apple Health Care Clients	145	151
Family Medical/Pregnant Women	6	5
Children's Medical and SCHIP	112	117
New Adult	27	29
Persons with Disabilities	0	0
Other Coverage	0	0
Monthly Medical and MH Expenditures - All Funds	\$35,421	\$36,768
General Fund-Federal	\$23,591	\$24,750
General Fund-State and Other Sources	\$11,830	\$12,018

#### 426. WALLA WALLA SCHOOL DISTRICT

## Clients and non-clients with dependents with Apple Health Care coverage, by type of coverage

Associated Apple Health Care clients and estimated medical and mental health expenditures PREPARED BY: DSHS Research and Data Analysis Division, September 2019

# Employed Apple Health Care (AHC) clients and their AHC-covered dependents

	January 2019	April 2019
Number of Employed Clients	33	36
Number Employed 0-91 Days with Firm	3	1
Number Employed 92-365 Days with Firm	4	6
Number Employed 366+ Days with Firm	26	29
Associated Apple Health Care Clients	54	62
Family Medical/Pregnant Women	8	9
Children's Medical and SCHIP	24	29
New Adult	22	24
Persons with Disabilities	0	0
Other Coverage	0	0
Monthly Medical and MH Expenditures - All Funds	\$17,964	\$20,237
General Fund-Federal	\$13,752	\$15,322
General Fund-State and Other Sources	\$4,212	\$4,914

# Non-client individuals with dependents with Apple Health Care coverage

	January 2019	April 2019
Number of Employed Non-Clients	29	27
Number Employed 0-91 Days with Firm	0	0
Number Employed 92-365 Days with Firm	2	2
Number Employed 366+ Days with Firm	27	25
Associated Apple Health Care Clients	45	43
Family Medical/Pregnant Women	0	0
Children's Medical and SCHIP	43	41
New Adult	2	2
Persons with Disabilities	0	0
Other Coverage	0	0
Monthly Medical and MH Expenditures - All Funds	\$8,741	\$8,346
General Fund-Federal	\$4,908	\$4,789
General Fund-State and Other Sources	\$3,832	\$3,557

# **TOTAL**

	January 2019	April 2019
Number of Employed Clients/Non-Clients	62	63
Number Employed 0-91 Days with Firm	3	1
Number Employed 92-365 Days with Firm	6	8
Number Employed 366+ Days with Firm	53	54
Associated Apple Health Care Clients	99	105
Family Medical/Pregnant Women	8	9
Children's Medical and SCHIP	67	70
New Adult	24	26
Persons with Disabilities	0	0
Other Coverage	0	0
Monthly Medical and MH Expenditures - All Funds	\$26,704	\$28,583
General Fund-Federal	\$18,660	\$20,112
General Fund-State and Other Sources	\$8,044	\$8,472

#### **426. WASTE MANAGEMENT**

# Clients and non-clients with dependents with Apple Health Care coverage, by type of coverage

Associated Apple Health Care clients and estimated medical and mental health expenditures PREPARED BY: DSHS Research and Data Analysis Division, September 2019

# Employed Apple Health Care (AHC) clients and their AHC-covered dependents

	January 2019	April 2019
Number of Employed Clients	25	23
Number Employed 0-91 Days with Firm	3	1
Number Employed 92-365 Days with Firm	9	8
Number Employed 366+ Days with Firm	13	14
Associated Apple Health Care Clients	82	72
Family Medical/Pregnant Women	13	12
Children's Medical and SCHIP	51	43
New Adult	18	16
Persons with Disabilities	0	1
Other Coverage	0	0
Monthly Medical and MH Expenditures - All Funds	\$23,371	\$21,435
General Fund-Federal	\$15,588	\$14,187
General Fund-State and Other Sources	\$7,782	\$7,248

# Non-client individuals with dependents with Apple Health Care coverage

	January 2019	April 2019
Number of Employed Non-Clients	39	38
Number Employed 0-91 Days with Firm	1	1
Number Employed 92-365 Days with Firm	2	4
Number Employed 366+ Days with Firm	36	33
Associated Apple Health Care Clients	78	80
Family Medical/Pregnant Women	1	1
Children's Medical and SCHIP	76	79
New Adult	1	0
Persons with Disabilities	0	0
Other Coverage	0	0
Monthly Medical and MH Expenditures - All Funds	\$14,683	\$14,837
General Fund-Federal	\$7,949	\$7,653
General Fund-State and Other Sources	\$6,734	\$7,184

# **TOTAL**

	January 2019	April 2019
Number of Employed Clients/Non-Clients	64	61
Number Employed 0-91 Days with Firm	4	2
Number Employed 92-365 Days with Firm	11	12
Number Employed 366+ Days with Firm	49	47
Associated Apple Health Care Clients	160	152
Family Medical/Pregnant Women	14	13
Children's Medical and SCHIP	127	122
New Adult	19	16
Persons with Disabilities	0	1
Other Coverage	0	0
Monthly Medical and MH Expenditures - All Funds	\$38,054	\$36,272
General Fund-Federal	\$23,538	\$21,840
General Fund-State and Other Sources	\$14,516	\$14,432

#### **433. CUSTOM ORCHARDS**

## Clients and non-clients with dependents with Apple Health Care coverage, by type of coverage

Associated Apple Health Care clients and estimated medical and mental health expenditures PREPARED BY: DSHS Research and Data Analysis Division, September 2019

# Employed Apple Health Care (AHC) clients and their AHC-covered dependents

	January 2019	April 2019
Number of Employed Clients	8	9
Number Employed 0-91 Days with Firm	0	1
Number Employed 92-365 Days with Firm	1	0
Number Employed 366+ Days with Firm	7	8
Associated Apple Health Care Clients	12	13
Family Medical/Pregnant Women	0	0
Children's Medical and SCHIP	3	3
New Adult	8	9
Persons with Disabilities	1	1
Other Coverage	0	0
Monthly Medical and MH Expenditures - All Funds	\$5,050	\$5,502
General Fund-Federal	\$4,260	\$4,702
General Fund-State and Other Sources	\$790	\$800

# Non-client individuals with dependents with Apple Health Care coverage

	January 2019	April 2019
Number of Employed Non-Clients	54	53
Number Employed 0-91 Days with Firm	1	0
Number Employed 92-365 Days with Firm	7	7
Number Employed 366+ Days with Firm	46	46
Associated Apple Health Care Clients	96	95
Family Medical/Pregnant Women	1	1
Children's Medical and SCHIP	95	94
New Adult	0	0
Persons with Disabilities	0	0
Other Coverage	0	0
Monthly Medical and MH Expenditures - All Funds	\$17,675	\$17,479
General Fund-Federal	\$8,985	\$8,752
General Fund-State and Other Sources	\$8,690	\$8,727

# **TOTAL**

	January 2019	April 2019
Number of Employed Clients/Non-Clients	62	62
Number Employed 0-91 Days with Firm	1	1
Number Employed 92-365 Days with Firm	8	7
Number Employed 366+ Days with Firm	53	54
Associated Apple Health Care Clients	108	108
Family Medical/Pregnant Women	1	1
Children's Medical and SCHIP	98	97
New Adult	8	9
Persons with Disabilities	1	1
Other Coverage	0	0
Monthly Medical and MH Expenditures - All Funds	\$22,726	\$22,981
General Fund-Federal	\$13,245	\$13,454
General Fund-State and Other Sources	\$9,481	\$9,527

#### **433. KINDRED HEALTHCARE**

## Clients and non-clients with dependents with Apple Health Care coverage, by type of coverage

Associated Apple Health Care clients and estimated medical and mental health expenditures PREPARED BY: DSHS Research and Data Analysis Division, September 2019

# Employed Apple Health Care (AHC) clients and their AHC-covered dependents

	January 2019	April 2019
Number of Employed Clients	22	22
Number Employed 0-91 Days with Firm	0	1
Number Employed 92-365 Days with Firm	2	0
Number Employed 366+ Days with Firm	20	21
Associated Apple Health Care Clients	57	56
Family Medical/Pregnant Women	10	9
Children's Medical and SCHIP	36	34
New Adult	11	13
Persons with Disabilities	0	0
Other Coverage	0	0
Monthly Medical and MH Expenditures - All Funds	\$16,081	\$16,165
General Fund-Federal	\$10,478	\$10,953
General Fund-State and Other Sources	\$5,603	\$5,211

# Non-client individuals with dependents with Apple Health Care coverage

	January 2019	April 2019
Number of Employed Non-Clients	42	38
Number Employed 0-91 Days with Firm	0	0
Number Employed 92-365 Days with Firm	1	1
Number Employed 366+ Days with Firm	41	37
Associated Apple Health Care Clients	73	67
Family Medical/Pregnant Women	0	0
Children's Medical and SCHIP	72	66
New Adult	1	1
Persons with Disabilities	0	0
Other Coverage	0	0
Monthly Medical and MH Expenditures - All Funds	\$13,394	\$12,361
General Fund-Federal	\$7,591	\$6,892
General Fund-State and Other Sources	\$5,802	\$5,468

# **TOTAL**

	January 2019	April 2019
Number of Employed Clients/Non-Clients	64	60
Number Employed 0-91 Days with Firm	0	1
Number Employed 92-365 Days with Firm	3	1
Number Employed 366+ Days with Firm	61	58
Associated Apple Health Care Clients	130	123
Family Medical/Pregnant Women	10	9
Children's Medical and SCHIP	108	100
New Adult	12	14
Persons with Disabilities	0	0
Other Coverage	0	0
Monthly Medical and MH Expenditures - All Funds	\$29,475	\$28,525
General Fund-Federal	\$18,069	\$17,846
General Fund-State and Other Sources	\$11,406	\$10,680

#### **433. NORTHERN FRUIT**

## Clients and non-clients with dependents with Apple Health Care coverage, by type of coverage

Associated Apple Health Care clients and estimated medical and mental health expenditures PREPARED BY: DSHS Research and Data Analysis Division, September 2019

# Employed Apple Health Care (AHC) clients and their AHC-covered dependents

	January 2019	April 2019
Number of Employed Clients	13	14
Number Employed 0-91 Days with Firm	0	0
Number Employed 92-365 Days with Firm	2	1
Number Employed 366+ Days with Firm	11	13
Associated Apple Health Care Clients	30	31
Family Medical/Pregnant Women	3	1
Children's Medical and SCHIP	17	17
New Adult	10	13
Persons with Disabilities	0	0
Other Coverage	0	0
Monthly Medical and MH Expenditures - All Funds	\$8,992	\$9,440
General Fund-Federal	\$6,664	\$7,539
General Fund-State and Other Sources	\$2,328	\$1,901

# Non-client individuals with dependents with Apple Health Care coverage

	January 2019	April 2019
Number of Employed Non-Clients	48	49
Number Employed 0-91 Days with Firm	1	1
Number Employed 92-365 Days with Firm	4	4
Number Employed 366+ Days with Firm	43	44
Associated Apple Health Care Clients	79	82
Family Medical/Pregnant Women	2	1
Children's Medical and SCHIP	74	78
New Adult	3	3
Persons with Disabilities	0	0
Other Coverage	0	0
Monthly Medical and MH Expenditures - All Funds	\$15,588	\$15,838
General Fund-Federal	\$8,561	\$8,764
General Fund-State and Other Sources	\$7,027	\$7,074

# **TOTAL**

	January 2019	April 2019
Number of Employed Clients/Non-Clients	61	63
Number Employed 0-91 Days with Firm	1	1
Number Employed 92-365 Days with Firm	6	5
Number Employed 366+ Days with Firm	54	57
Associated Apple Health Care Clients	109	113
Family Medical/Pregnant Women	5	2
Children's Medical and SCHIP	91	95
New Adult	13	16
Persons with Disabilities	0	0
Other Coverage	0	0
Monthly Medical and MH Expenditures - All Funds	\$24,580	\$25,278
General Fund-Federal	\$15,225	\$16,303
General Fund-State and Other Sources	\$9,355	\$8,975

#### 433. PASCO PROCESSING

## Clients and non-clients with dependents with Apple Health Care coverage, by type of coverage

Associated Apple Health Care clients and estimated medical and mental health expenditures PREPARED BY: DSHS Research and Data Analysis Division, September 2019

# Employed Apple Health Care (AHC) clients and their AHC-covered dependents

	January 2019	April 2019
Number of Employed Clients	45	38
Number Employed 0-91 Days with Firm	3	2
Number Employed 92-365 Days with Firm	13	10
Number Employed 366+ Days with Firm	29	26
Associated Apple Health Care Clients	116	103
Family Medical/Pregnant Women	17	15
Children's Medical and SCHIP	66	58
New Adult	33	30
Persons with Disabilities	0	0
Other Coverage	0	0
Monthly Medical and MH Expenditures - All Funds	\$34,709	\$30,981
General Fund-Federal	\$24,510	\$21,995
General Fund-State and Other Sources	\$10,199	\$8,986

# Non-client individuals with dependents with Apple Health Care coverage

	January 2019	April 2019
Number of Employed Non-Clients	20	21
Number Employed 0-91 Days with Firm	0	0
Number Employed 92-365 Days with Firm	2	1
Number Employed 366+ Days with Firm	18	20
Associated Apple Health Care Clients	33	33
Family Medical/Pregnant Women	0	0
Children's Medical and SCHIP	32	32
New Adult	1	1
Persons with Disabilities	0	0
Other Coverage	0	0
Monthly Medical and MH Expenditures - All Funds	\$6,312	\$6,312
General Fund-Federal	\$3,373	\$3,373
General Fund-State and Other Sources	\$2,939	\$2,939

# **TOTAL**

	January 2019	April 2019
Number of Employed Clients/Non-Clients	65	59
Number Employed 0-91 Days with Firm	3	2
Number Employed 92-365 Days with Firm	15	11
Number Employed 366+ Days with Firm	47	46
Associated Apple Health Care Clients	149	136
Family Medical/Pregnant Women	17	15
Children's Medical and SCHIP	98	90
New Adult	34	31
Persons with Disabilities	0	0
Other Coverage	0	0
Monthly Medical and MH Expenditures - All Funds	\$41,021	\$37,293
General Fund-Federal	\$27,883	\$25,368
General Fund-State and Other Sources	\$13,138	\$11,925

#### **433. VALLEY ROZ**

## Clients and non-clients with dependents with Apple Health Care coverage, by type of coverage

Associated Apple Health Care clients and estimated medical and mental health expenditures PREPARED BY: DSHS Research and Data Analysis Division, September 2019

# Employed Apple Health Care (AHC) clients and their AHC-covered dependents

	January 2019	April 2019
Number of Employed Clients	9	9
Number Employed 0-91 Days with Firm	0	0
Number Employed 92-365 Days with Firm	1	0
Number Employed 366+ Days with Firm	8	9
Associated Apple Health Care Clients	34	31
Family Medical/Pregnant Women	4	0
Children's Medical and SCHIP	17	15
New Adult	13	16
Persons with Disabilities	0	0
Other Coverage	0	0
Monthly Medical and MH Expenditures - All Funds	\$10,801	\$9,975
General Fund-Federal	\$8,219	\$8,457
General Fund-State and Other Sources	\$2,582	\$1,518

# Non-client individuals with dependents with Apple Health Care coverage

	January 2019	April 2019
Number of Employed Non-Clients	54	52
Number Employed 0-91 Days with Firm	2	0
Number Employed 92-365 Days with Firm	6	4
Number Employed 366+ Days with Firm	46	48
Associated Apple Health Care Clients	105	113
Family Medical/Pregnant Women	1	2
Children's Medical and SCHIP	103	111
New Adult	1	0
Persons with Disabilities	0	0
Other Coverage	0	0
Monthly Medical and MH Expenditures - All Funds	\$19,395	\$20,840
General Fund-Federal	\$9,752	\$10,148
General Fund-State and Other Sources	\$9,643	\$10,691

# **TOTAL**

	January 2019	April 2019
Number of Employed Clients/Non-Clients	63	61
Number Employed 0-91 Days with Firm	2	0
Number Employed 92-365 Days with Firm	7	4
Number Employed 366+ Days with Firm	54	57
Associated Apple Health Care Clients	139	144
Family Medical/Pregnant Women	5	2
Children's Medical and SCHIP	120	126
New Adult	14	16
Persons with Disabilities	0	0
Other Coverage	0	0
Monthly Medical and MH Expenditures - All Funds	\$30,196	\$30,814
General Fund-Federal	\$17,971	\$18,605
General Fund-State and Other Sources	\$12,225	\$12,209

#### 433. WEST VALLEY SCHOOL DISTRICT

## Clients and non-clients with dependents with Apple Health Care coverage, by type of coverage

Associated Apple Health Care clients and estimated medical and mental health expenditures PREPARED BY: DSHS Research and Data Analysis Division, September 2019

# Employed Apple Health Care (AHC) clients and their AHC-covered dependents

	January 2019	April 2019
Number of Employed Clients	38	39
Number Employed 0-91 Days with Firm	1	2
Number Employed 92-365 Days with Firm	8	5
Number Employed 366+ Days with Firm	29	32
Associated Apple Health Care Clients	65	74
Family Medical/Pregnant Women	8	8
Children's Medical and SCHIP	30	36
New Adult	25	29
Persons with Disabilities	0	0
Other Coverage	2	1
Monthly Medical and MH Expenditures - All Funds	\$21,098	\$23,677
General Fund-Federal	\$15,834	\$18,056
General Fund-State and Other Sources	\$5,264	\$5,621

# Non-client individuals with dependents with Apple Health Care coverage

	January 2019	April 2019
Number of Employed Non-Clients	25	22
Number Employed 0-91 Days with Firm	1	0
Number Employed 92-365 Days with Firm	2	1
Number Employed 366+ Days with Firm	22	21
Associated Apple Health Care Clients	34	27
Family Medical/Pregnant Women	0	0
Children's Medical and SCHIP	33	26
New Adult	1	1
Persons with Disabilities	0	0
Other Coverage	0	0
Monthly Medical and MH Expenditures - All Funds	\$6,401	\$5,166
General Fund-Federal	\$3,678	\$2,930
General Fund-State and Other Sources	\$2,723	\$2,236

# **TOTAL**

	January 2019	April 2019
Number of Employed Clients/Non-Clients	63	61
Number Employed 0-91 Days with Firm	2	2
Number Employed 92-365 Days with Firm	10	6
Number Employed 366+ Days with Firm	51	53
Associated Apple Health Care Clients	99	101
Family Medical/Pregnant Women	8	8
Children's Medical and SCHIP	63	62
New Adult	26	30
Persons with Disabilities	0	0
Other Coverage	2	1
Monthly Medical and MH Expenditures - All Funds	\$27,499	\$28,843
General Fund-Federal	\$19,512	\$20,986
General Fund-State and Other Sources	\$7,988	\$7,857

#### 439. QUINAULT BEACH RESORT AND CASINO

# Clients and non-clients with dependents with Apple Health Care coverage, by type of coverage

Associated Apple Health Care clients and estimated medical and mental health expenditures PREPARED BY: DSHS Research and Data Analysis Division, September 2019

### Employed Apple Health Care (AHC) clients and their AHC-covered dependents

	January 2019	April 2019
Number of Employed Clients	36	29
Number Employed 0-91 Days with Firm	0	0
Number Employed 92-365 Days with Firm	8	6
Number Employed 366+ Days with Firm	28	23
Associated Apple Health Care Clients	79	64
Family Medical/Pregnant Women	13	10
Children's Medical and SCHIP	38	31
New Adult	27	22
Persons with Disabilities	1	1
Other Coverage	0	0
Monthly Medical and MH Expenditures - All Funds	\$25,341	\$20,439
General Fund-Federal	\$18,525	\$14,990
General Fund-State and Other Sources	\$6,816	\$5,449

# Non-client individuals with dependents with Apple Health Care coverage

	January 2019	April 2019
Number of Employed Non-Clients	29	29
Number Employed 0-91 Days with Firm	0	0
Number Employed 92-365 Days with Firm	1	0
Number Employed 366+ Days with Firm	28	29
Associated Apple Health Care Clients	60	65
Family Medical/Pregnant Women	1	1
Children's Medical and SCHIP	58	62
New Adult	1	2
Persons with Disabilities	0	0
Other Coverage	0	0
Monthly Medical and MH Expenditures - All Funds	\$11,415	\$12,599
General Fund-Federal	\$6,237	\$7,046
General Fund-State and Other Sources	\$5,178	\$5,553

# **TOTAL**

	January 2019	April 2019
Number of Employed Clients/Non-Clients	65	58
Number Employed 0-91 Days with Firm	0	0
Number Employed 92-365 Days with Firm	9	6
Number Employed 366+ Days with Firm	56	52
Associated Apple Health Care Clients	139	129
Family Medical/Pregnant Women	14	11
Children's Medical and SCHIP	96	93
New Adult	28	24
Persons with Disabilities	1	1
Other Coverage	0	0
Monthly Medical and MH Expenditures - All Funds	\$36,755	\$33,038
General Fund-Federal	\$24,762	\$22,036
General Fund-State and Other Sources	\$11,994	\$11,002

#### 440. ALTERNATIVE NURSING SERVICES

## Clients and non-clients with dependents with Apple Health Care coverage, by type of coverage

Associated Apple Health Care clients and estimated medical and mental health expenditures PREPARED BY: DSHS Research and Data Analysis Division, September 2019

# Employed Apple Health Care (AHC) clients and their AHC-covered dependents

	January 2019	April 2019
Number of Employed Clients	48	45
Number Employed 0-91 Days with Firm	4	4
Number Employed 92-365 Days with Firm	15	12
Number Employed 366+ Days with Firm	29	29
Associated Apple Health Care Clients	120	114
Family Medical/Pregnant Women	16	12
Children's Medical and SCHIP	72	71
New Adult	32	31
Persons with Disabilities	0	0
Other Coverage	0	0
Monthly Medical and MH Expenditures - All Funds	\$34,902	\$32,452
General Fund-Federal	\$24,390	\$22,948
General Fund-State and Other Sources	\$10,512	\$9,504

# Non-client individuals with dependents with Apple Health Care coverage

	January 2019	April 2019
Number of Employed Non-Clients	14	15
Number Employed 0-91 Days with Firm	0	0
Number Employed 92-365 Days with Firm	2	2
Number Employed 366+ Days with Firm	12	13
Associated Apple Health Care Clients	22	22
Family Medical/Pregnant Women	0	0
Children's Medical and SCHIP	21	21
New Adult	1	1
Persons with Disabilities	0	0
Other Coverage	0	0
Monthly Medical and MH Expenditures - All Funds	\$4,288	\$4,298
General Fund-Federal	\$2,387	\$2,366
General Fund-State and Other Sources	\$1,901	\$1,932

# **TOTAL**

	January 2019	April 2019
Number of Employed Clients/Non-Clients	62	60
Number Employed 0-91 Days with Firm	4	4
Number Employed 92-365 Days with Firm	17	14
Number Employed 366+ Days with Firm	41	42
Associated Apple Health Care Clients	142	136
Family Medical/Pregnant Women	16	12
Children's Medical and SCHIP	93	92
New Adult	33	32
Persons with Disabilities	0	0
Other Coverage	0	0
Monthly Medical and MH Expenditures - All Funds	\$39,190	\$36,749
General Fund-Federal	\$26,776	\$25,313
General Fund-State and Other Sources	\$12,414	\$11,436

#### **440. TAYLOR FARMS**

## Clients and non-clients with dependents with Apple Health Care coverage, by type of coverage

Associated Apple Health Care clients and estimated medical and mental health expenditures PREPARED BY: DSHS Research and Data Analysis Division, September 2019

# Employed Apple Health Care (AHC) clients and their AHC-covered dependents

	January 2019	April 2019
Number of Employed Clients	31	39
Number Employed 0-91 Days with Firm	3	5
Number Employed 92-365 Days with Firm	4	9
Number Employed 366+ Days with Firm	24	25
Associated Apple Health Care Clients	116	145
Family Medical/Pregnant Women	10	10
Children's Medical and SCHIP	76	94
New Adult	30	40
Persons with Disabilities	0	1
Other Coverage	0	0
Monthly Medical and MH Expenditures - All Funds	\$32,008	\$40,754
General Fund-Federal	\$22,509	\$29,050
General Fund-State and Other Sources	\$9,499	\$11,704

# Non-client individuals with dependents with Apple Health Care coverage

	January 2019	April 2019
Number of Employed Non-Clients	26	26
Number Employed 0-91 Days with Firm	0	2
Number Employed 92-365 Days with Firm	2	2
Number Employed 366+ Days with Firm	24	22
Associated Apple Health Care Clients	45	43
Family Medical/Pregnant Women	1	2
Children's Medical and SCHIP	44	40
New Adult	0	0
Persons with Disabilities	0	0
Other Coverage	0	1
Monthly Medical and MH Expenditures - All Funds	\$8,474	\$8,530
General Fund-Federal	\$4,341	\$4,351
General Fund-State and Other Sources	\$4,133	\$4,179

# **TOTAL**

	January 2019	April 2019
Number of Employed Clients/Non-Clients	57	65
Number Employed 0-91 Days with Firm	3	7
Number Employed 92-365 Days with Firm	6	11
Number Employed 366+ Days with Firm	48	47
Associated Apple Health Care Clients	161	188
Family Medical/Pregnant Women	11	12
Children's Medical and SCHIP	120	134
New Adult	30	40
Persons with Disabilities	0	1
Other Coverage	0	1
Monthly Medical and MH Expenditures - All Funds	\$40,482	\$49,284
General Fund-Federal	\$26,850	\$33,401
General Fund-State and Other Sources	\$13,632	\$15,883

#### 442. FIVE GUYS

## Clients and non-clients with dependents with Apple Health Care coverage, by type of coverage

Associated Apple Health Care clients and estimated medical and mental health expenditures PREPARED BY: DSHS Research and Data Analysis Division, September 2019

# Employed Apple Health Care (AHC) clients and their AHC-covered dependents

	January 2019	April 2019
Number of Employed Clients	45	52
Number Employed 0-91 Days with Firm	6	7
Number Employed 92-365 Days with Firm	21	24
Number Employed 366+ Days with Firm	18	21
Associated Apple Health Care Clients	62	67
Family Medical/Pregnant Women	9	10
Children's Medical and SCHIP	27	27
New Adult	25	29
Persons with Disabilities	1	1
Other Coverage	0	0
Monthly Medical and MH Expenditures - All Funds	\$21,759	\$23,836
General Fund-Federal	\$16,300	\$18,206
General Fund-State and Other Sources	\$5,459	\$5,630

# Non-client individuals with dependents with Apple Health Care coverage

	January 2019	April 2019
Number of Employed Non-Clients	11	13
Number Employed 0-91 Days with Firm	1	0
Number Employed 92-365 Days with Firm	2	3
Number Employed 366+ Days with Firm	8	10
Associated Apple Health Care Clients	13	16
Family Medical/Pregnant Women	0	0
Children's Medical and SCHIP	13	16
New Adult	0	0
Persons with Disabilities	0	0
Other Coverage	0	0
Monthly Medical and MH Expenditures - All Funds	\$2,362	\$2,911
General Fund-Federal	\$1,233	\$1,508
General Fund-State and Other Sources	\$1,129	\$1,404

# **TOTAL**

	January 2019	April 2019
Number of Employed Clients/Non-Clients	56	65
Number Employed 0-91 Days with Firm	7	7
Number Employed 92-365 Days with Firm	23	27
Number Employed 366+ Days with Firm	26	31
Associated Apple Health Care Clients	75	83
Family Medical/Pregnant Women	9	10
Children's Medical and SCHIP	40	43
New Adult	25	29
Persons with Disabilities	1	1
Other Coverage	0	0
Monthly Medical and MH Expenditures - All Funds	\$24,121	\$26,748
General Fund-Federal	\$17,533	\$19,714
General Fund-State and Other Sources	\$6,587	\$7,034

#### **442. GOLDEN CORRAL**

## Clients and non-clients with dependents with Apple Health Care coverage, by type of coverage

Associated Apple Health Care clients and estimated medical and mental health expenditures PREPARED BY: DSHS Research and Data Analysis Division, September 2019

# Employed Apple Health Care (AHC) clients and their AHC-covered dependents

	January 2019	April 2019
Number of Employed Clients	49	51
Number Employed 0-91 Days with Firm	5	5
Number Employed 92-365 Days with Firm	20	15
Number Employed 366+ Days with Firm	24	31
Associated Apple Health Care Clients	82	80
Family Medical/Pregnant Women	6	4
Children's Medical and SCHIP	35	32
New Adult	41	44
Persons with Disabilities	0	0
Other Coverage	0	0
Monthly Medical and MH Expenditures - All Funds	\$27,653	\$27,552
General Fund-Federal	\$22,717	\$23,316
General Fund-State and Other Sources	\$4,937	\$4,235

# Non-client individuals with dependents with Apple Health Care coverage

	January 2019	April 2019
Number of Employed Non-Clients	12	9
Number Employed 0-91 Days with Firm	0	1
Number Employed 92-365 Days with Firm	2	1
Number Employed 366+ Days with Firm	10	7
Associated Apple Health Care Clients	17	15
Family Medical/Pregnant Women	0	0
Children's Medical and SCHIP	17	15
New Adult	0	0
Persons with Disabilities	0	0
Other Coverage	0	0
Monthly Medical and MH Expenditures - All Funds	\$3,095	\$2,728
General Fund-Federal	\$1,599	\$1,416
General Fund-State and Other Sources	\$1,495	\$1,312

# **TOTAL**

	January 2019	April 2019
Number of Employed Clients/Non-Clients	61	60
Number Employed 0-91 Days with Firm	5	6
Number Employed 92-365 Days with Firm	22	16
Number Employed 366+ Days with Firm	34	38
Associated Apple Health Care Clients	99	95
Family Medical/Pregnant Women	6	4
Children's Medical and SCHIP	52	47
New Adult	41	44
Persons with Disabilities	0	0
Other Coverage	0	0
Monthly Medical and MH Expenditures - All Funds	\$30,748	\$30,280
General Fund-Federal	\$24,316	\$24,732
General Fund-State and Other Sources	\$6,432	\$5,547

## 442. IKEA

## Clients and non-clients with dependents with Apple Health Care coverage, by type of coverage

Associated Apple Health Care clients and estimated medical and mental health expenditures PREPARED BY: DSHS Research and Data Analysis Division, September 2019

# Employed Apple Health Care (AHC) clients and their AHC-covered dependents

	January 2019	April 2019
Number of Employed Clients	34	39
Number Employed 0-91 Days with Firm	3	6
Number Employed 92-365 Days with Firm	8	9
Number Employed 366+ Days with Firm	23	24
Associated Apple Health Care Clients	73	89
Family Medical/Pregnant Women	5	9
Children's Medical and SCHIP	37	46
New Adult	29	32
Persons with Disabilities	2	2
Other Coverage	0	0
Monthly Medical and MH Expenditures - All Funds	\$23,919	\$28,738
General Fund-Federal	\$18,248	\$21,307
General Fund-State and Other Sources	\$5,672	\$7,430

# Non-client individuals with dependents with Apple Health Care coverage

	January 2019	April 2019
Number of Employed Non-Clients	24	24
Number Employed 0-91 Days with Firm	0	0
Number Employed 92-365 Days with Firm	0	0
Number Employed 366+ Days with Firm	24	24
Associated Apple Health Care Clients	64	63
Family Medical/Pregnant Women	2	0
Children's Medical and SCHIP	60	61
New Adult	2	2
Persons with Disabilities	0	0
Other Coverage	0	0
Monthly Medical and MH Expenditures - All Funds	\$12,649	\$11,953
General Fund-Federal	\$7,175	\$6,749
General Fund-State and Other Sources	\$5,474	\$5,204

# **TOTAL**

	January 2019	April 2019
Number of Employed Clients/Non-Clients	58	63
Number Employed 0-91 Days with Firm	3	6
Number Employed 92-365 Days with Firm	8	9
Number Employed 366+ Days with Firm	47	48
Associated Apple Health Care Clients	137	152
Family Medical/Pregnant Women	7	9
Children's Medical and SCHIP	97	107
New Adult	31	34
Persons with Disabilities	2	2
Other Coverage	0	0
Monthly Medical and MH Expenditures - All Funds	\$36,568	\$40,691
General Fund-Federal	\$25,423	\$28,056
General Fund-State and Other Sources	\$11,145	\$12,634

#### 442. LUTHERAN COMMUNITY SERVICES

## Clients and non-clients with dependents with Apple Health Care coverage, by type of coverage

Associated Apple Health Care clients and estimated medical and mental health expenditures PREPARED BY: DSHS Research and Data Analysis Division, September 2019

# Employed Apple Health Care (AHC) clients and their AHC-covered dependents

	January 2019	April 2019
Number of Employed Clients	39	39
Number Employed 0-91 Days with Firm	3	2
Number Employed 92-365 Days with Firm	8	5
Number Employed 366+ Days with Firm	28	32
Associated Apple Health Care Clients	97	86
Family Medical/Pregnant Women	10	7
Children's Medical and SCHIP	52	44
New Adult	32	31
Persons with Disabilities	3	4
Other Coverage	0	0
Monthly Medical and MH Expenditures - All Funds	\$31,177	\$28,786
General Fund-Federal	\$22,527	\$21,115
General Fund-State and Other Sources	\$8,650	\$7,671

# Non-client individuals with dependents with Apple Health Care coverage

	January 2019	April 2019
Number of Employed Non-Clients	22	21
Number Employed 0-91 Days with Firm	1	0
Number Employed 92-365 Days with Firm	1	2
Number Employed 366+ Days with Firm	20	19
Associated Apple Health Care Clients	32	30
Family Medical/Pregnant Women	1	1
Children's Medical and SCHIP	29	27
New Adult	1	1
Persons with Disabilities	0	0
Other Coverage	1	1
Monthly Medical and MH Expenditures - All Funds	\$6,457	\$6,100
General Fund-Federal	\$3,688	\$3,483
General Fund-State and Other Sources	\$2,770	\$2,617

# **TOTAL**

	January 2019	April 2019
Number of Employed Clients/Non-Clients	61	60
Number Employed 0-91 Days with Firm	4	2
Number Employed 92-365 Days with Firm	9	7
Number Employed 366+ Days with Firm	48	51
Associated Apple Health Care Clients	129	116
Family Medical/Pregnant Women	11	8
Children's Medical and SCHIP	81	71
New Adult	33	32
Persons with Disabilities	3	4
Other Coverage	1	1
Monthly Medical and MH Expenditures - All Funds	\$37,635	\$34,887
General Fund-Federal	\$26,215	\$24,598
General Fund-State and Other Sources	\$11,420	\$10,289

#### 442. MAKAH TRIBAL COUNCIL

## Clients and non-clients with dependents with Apple Health Care coverage, by type of coverage

Associated Apple Health Care clients and estimated medical and mental health expenditures PREPARED BY: DSHS Research and Data Analysis Division, September 2019

### Employed Apple Health Care (AHC) clients and their AHC-covered dependents

	January 2019	April 2019
Number of Employed Clients	27	23
Number Employed 0-91 Days with Firm	2	1
Number Employed 92-365 Days with Firm	8	8
Number Employed 366+ Days with Firm	17	14
Associated Apple Health Care Clients	57	47
Family Medical/Pregnant Women	9	6
Children's Medical and SCHIP	33	29
New Adult	15	12
Persons with Disabilities	0	0
Other Coverage	0	0
Monthly Medical and MH Expenditures - All Funds	\$16,904	\$13,455
General Fund-Federal	\$11,704	\$9,329
General Fund-State and Other Sources	\$5,199	\$4,125

# Non-client individuals with dependents with Apple Health Care coverage

	January 2019	April 2019
Number of Employed Non-Clients	35	36
Number Employed 0-91 Days with Firm	0	0
Number Employed 92-365 Days with Firm	2	1
Number Employed 366+ Days with Firm	33	35
Associated Apple Health Care Clients	73	75
Family Medical/Pregnant Women	0	0
Children's Medical and SCHIP	69	71
New Adult	4	4
Persons with Disabilities	0	0
Other Coverage	0	0
Monthly Medical and MH Expenditures - All Funds	\$14,331	\$14,734
General Fund-Federal	\$8,345	\$8,443
General Fund-State and Other Sources	\$5,985	\$6,291

# **TOTAL**

	January 2019	April 2019
Number of Employed Clients/Non-Clients	62	59
Number Employed 0-91 Days with Firm	2	1
Number Employed 92-365 Days with Firm	10	9
Number Employed 366+ Days with Firm	50	49
Associated Apple Health Care Clients	130	122
Family Medical/Pregnant Women	9	6
Children's Medical and SCHIP	102	100
New Adult	19	16
Persons with Disabilities	0	0
Other Coverage	0	0
Monthly Medical and MH Expenditures - All Funds	\$31,234	\$28,189
General Fund-Federal	\$20,050	\$17,772
General Fund-State and Other Sources	\$11,185	\$10,417

#### 442. NEIGHBORCARE HEALTH

### Clients and non-clients with dependents with Apple Health Care coverage, by type of coverage

Associated Apple Health Care clients and estimated medical and mental health expenditures PREPARED BY: DSHS Research and Data Analysis Division, September 2019

# Employed Apple Health Care (AHC) clients and their AHC-covered dependents

	January 2019	April 2019
Number of Employed Clients	24	24
Number Employed 0-91 Days with Firm	1	2
Number Employed 92-365 Days with Firm	6	5
Number Employed 366+ Days with Firm	17	17
Associated Apple Health Care Clients	64	71
Family Medical/Pregnant Women	7	8
Children's Medical and SCHIP	37	45
New Adult	20	18
Persons with Disabilities	0	0
Other Coverage	0	0
Monthly Medical and MH Expenditures - All Funds	\$18,987	\$20,003
General Fund-Federal	\$13,830	\$13,904
General Fund-State and Other Sources	\$5,157	\$6,098

# Non-client individuals with dependents with Apple Health Care coverage

	January 2019	April 2019
Number of Employed Non-Clients	38	35
Number Employed 0-91 Days with Firm	0	0
Number Employed 92-365 Days with Firm	1	1
Number Employed 366+ Days with Firm	37	34
Associated Apple Health Care Clients	76	71
Family Medical/Pregnant Women	0	0
Children's Medical and SCHIP	74	69
New Adult	2	2
Persons with Disabilities	0	0
Other Coverage	0	0
Monthly Medical and MH Expenditures - All Funds	\$14,245	\$13,386
General Fund-Federal	\$7,969	\$7,383
General Fund-State and Other Sources	\$6,277	\$6,003

# **TOTAL**

	January 2019	April 2019
Number of Employed Clients/Non-Clients	62	59
Number Employed 0-91 Days with Firm	1	2
Number Employed 92-365 Days with Firm	7	6
Number Employed 366+ Days with Firm	54	51
Associated Apple Health Care Clients	140	142
Family Medical/Pregnant Women	7	8
Children's Medical and SCHIP	111	114
New Adult	22	20
Persons with Disabilities	0	0
Other Coverage	0	0
Monthly Medical and MH Expenditures - All Funds	\$33,233	\$33,389
General Fund-Federal	\$21,799	\$21,287
General Fund-State and Other Sources	\$11,434	\$12,102

#### **442. SCHWARTZ BROTHERS**

# Clients and non-clients with dependents with Apple Health Care coverage, by type of coverage

Associated Apple Health Care clients and estimated medical and mental health expenditures PREPARED BY: DSHS Research and Data Analysis Division, September 2019

# Employed Apple Health Care (AHC) clients and their AHC-covered dependents

	January 2019	April 2019
Number of Employed Clients	18	16
Number Employed 0-91 Days with Firm	1	0
Number Employed 92-365 Days with Firm	3	2
Number Employed 366+ Days with Firm	14	14
Associated Apple Health Care Clients	48	38
Family Medical/Pregnant Women	1	0
Children's Medical and SCHIP	24	19
New Adult	23	19
Persons with Disabilities	0	0
Other Coverage	0	0
Monthly Medical and MH Expenditures - All Funds	\$15,156	\$11,980
General Fund-Federal	\$12,452	\$9,996
General Fund-State and Other Sources	\$2,705	\$1,984

# Non-client individuals with dependents with Apple Health Care coverage

	January 2019	April 2019
Number of Employed Non-Clients	43	44
Number Employed 0-91 Days with Firm	0	0
Number Employed 92-365 Days with Firm	1	1
Number Employed 366+ Days with Firm	42	43
Associated Apple Health Care Clients	55	55
Family Medical/Pregnant Women	0	0
Children's Medical and SCHIP	55	55
New Adult	0	0
Persons with Disabilities	0	0
Other Coverage	0	0
Monthly Medical and MH Expenditures - All Funds	\$9,774	\$9,774
General Fund-Federal	\$5,373	\$5,373
General Fund-State and Other Sources	\$4,401	\$4,401

# **TOTAL**

	January 2019	April 2019
Number of Employed Clients/Non-Clients	61	60
Number Employed 0-91 Days with Firm	1	0
Number Employed 92-365 Days with Firm	4	3
Number Employed 366+ Days with Firm	56	57
Associated Apple Health Care Clients	103	93
Family Medical/Pregnant Women	1	0
Children's Medical and SCHIP	79	74
New Adult	23	19
Persons with Disabilities	0	0
Other Coverage	0	0
Monthly Medical and MH Expenditures - All Funds	\$24,930	\$21,754
General Fund-Federal	\$17,825	\$15,369
General Fund-State and Other Sources	\$7,106	\$6,385

#### 449. GRANDVIEW SCHOOL DISTRICT

### Clients and non-clients with dependents with Apple Health Care coverage, by type of coverage

Associated Apple Health Care clients and estimated medical and mental health expenditures PREPARED BY: DSHS Research and Data Analysis Division, September 2019

### Employed Apple Health Care (AHC) clients and their AHC-covered dependents

	January 2019	April 2019
Number of Employed Clients	29	27
Number Employed 0-91 Days with Firm	1	1
Number Employed 92-365 Days with Firm	3	2
Number Employed 366+ Days with Firm	25	24
Associated Apple Health Care Clients	75	80
Family Medical/Pregnant Women	7	9
Children's Medical and SCHIP	46	51
New Adult	22	20
Persons with Disabilities	0	0
Other Coverage	0	0
Monthly Medical and MH Expenditures - All Funds	\$21,520	\$22,440
General Fund-Federal	\$15,582	\$15,609
General Fund-State and Other Sources	\$5,938	\$6,831

# Non-client individuals with dependents with Apple Health Care coverage

	January 2019	April 2019
Number of Employed Non-Clients	33	31
Number Employed 0-91 Days with Firm	0	0
Number Employed 92-365 Days with Firm	0	0
Number Employed 366+ Days with Firm	33	31
Associated Apple Health Care Clients	55	49
Family Medical/Pregnant Women	0	1
Children's Medical and SCHIP	53	48
New Adult	1	0
Persons with Disabilities	1	0
Other Coverage	0	0
Monthly Medical and MH Expenditures - All Funds	\$10,895	\$9,151
General Fund-Federal	\$6,081	\$4,836
General Fund-State and Other Sources	\$4,814	\$4,315

# **TOTAL**

	January 2019	April 2019
Number of Employed Clients/Non-Clients	62	58
Number Employed 0-91 Days with Firm	1	1
Number Employed 92-365 Days with Firm	3	2
Number Employed 366+ Days with Firm	58	55
Associated Apple Health Care Clients	130	129
Family Medical/Pregnant Women	7	10
Children's Medical and SCHIP	99	99
New Adult	23	20
Persons with Disabilities	1	0
Other Coverage	0	0
Monthly Medical and MH Expenditures - All Funds	\$32,415	\$31,591
General Fund-Federal	\$21,664	\$20,445
General Fund-State and Other Sources	\$10,751	\$11,146

#### **450. OUTBACK STEAKHOUSE**

## Clients and non-clients with dependents with Apple Health Care coverage, by type of coverage

Associated Apple Health Care clients and estimated medical and mental health expenditures PREPARED BY: DSHS Research and Data Analysis Division, September 2019

# Employed Apple Health Care (AHC) clients and their AHC-covered dependents

	January 2019	April 2019
Number of Employed Clients	38	40
Number Employed 0-91 Days with Firm	2	2
Number Employed 92-365 Days with Firm	6	10
Number Employed 366+ Days with Firm	30	28
Associated Apple Health Care Clients	69	66
Family Medical/Pregnant Women	4	3
Children's Medical and SCHIP	32	27
New Adult	32	35
Persons with Disabilities	1	1
Other Coverage	0	0
Monthly Medical and MH Expenditures - All Funds	\$23,201	\$23,187
General Fund-Federal	\$18,539	\$19,182
General Fund-State and Other Sources	\$4,662	\$4,004

# Non-client individuals with dependents with Apple Health Care coverage

	January 2019	April 2019
Number of Employed Non-Clients	22	19
Number Employed 0-91 Days with Firm	1	0
Number Employed 92-365 Days with Firm	0	0
Number Employed 366+ Days with Firm	21	19
Associated Apple Health Care Clients	35	32
Family Medical/Pregnant Women	0	0
Children's Medical and SCHIP	35	32
New Adult	0	0
Persons with Disabilities	0	0
Other Coverage	0	0
Monthly Medical and MH Expenditures - All Funds	\$6,344	\$5,813
General Fund-Federal	\$3,354	\$3,037
General Fund-State and Other Sources	\$2,990	\$2,776

# **TOTAL**

	January 2019	April 2019
Number of Employed Clients/Non-Clients	60	59
Number Employed 0-91 Days with Firm	3	2
Number Employed 92-365 Days with Firm	6	10
Number Employed 366+ Days with Firm	51	47
Associated Apple Health Care Clients	104	98
Family Medical/Pregnant Women	4	3
Children's Medical and SCHIP	67	59
New Adult	32	35
Persons with Disabilities	1	1
Other Coverage	0	0
Monthly Medical and MH Expenditures - All Funds	\$29,545	\$29,000
General Fund-Federal	\$21,894	\$22,219
General Fund-State and Other Sources	\$7,652	\$6,781

#### **450. TACO DEL MAR**

### Clients and non-clients with dependents with Apple Health Care coverage, by type of coverage

Associated Apple Health Care clients and estimated medical and mental health expenditures PREPARED BY: DSHS Research and Data Analysis Division, September 2019

# Employed Apple Health Care (AHC) clients and their AHC-covered dependents

	January 2019	April 2019
Number of Employed Clients	34	32
Number Employed 0-91 Days with Firm	3	2
Number Employed 92-365 Days with Firm	4	5
Number Employed 366+ Days with Firm	27	25
Associated Apple Health Care Clients	60	61
Family Medical/Pregnant Women	4	5
Children's Medical and SCHIP	26	29
New Adult	30	27
Persons with Disabilities	0	0
Other Coverage	0	0
Monthly Medical and MH Expenditures - All Funds	\$20,119	\$19,767
General Fund-Federal	\$16,591	\$15,764
General Fund-State and Other Sources	\$3,529	\$4,003

# Non-client individuals with dependents with Apple Health Care coverage

	January 2019	April 2019
Number of Employed Non-Clients	27	26
Number Employed 0-91 Days with Firm	0	0
Number Employed 92-365 Days with Firm	1	1
Number Employed 366+ Days with Firm	26	25
Associated Apple Health Care Clients	33	33
Family Medical/Pregnant Women	0	0
Children's Medical and SCHIP	33	33
New Adult	0	0
Persons with Disabilities	0	0
Other Coverage	0	0
Monthly Medical and MH Expenditures - All Funds	\$5,959	\$5,978
General Fund-Federal	\$3,214	\$3,171
General Fund-State and Other Sources	\$2,745	\$2,806

# **TOTAL**

	January 2019	April 2019
Number of Employed Clients/Non-Clients	61	58
Number Employed 0-91 Days with Firm	3	2
Number Employed 92-365 Days with Firm	5	6
Number Employed 366+ Days with Firm	53	50
Associated Apple Health Care Clients	93	94
Family Medical/Pregnant Women	4	5
Children's Medical and SCHIP	59	62
New Adult	30	27
Persons with Disabilities	0	0
Other Coverage	0	0
Monthly Medical and MH Expenditures - All Funds	\$26,078	\$25,745
General Fund-Federal	\$19,805	\$18,935
General Fund-State and Other Sources	\$6,274	\$6,810

#### **452. BIOLIFE PLASMA SERVICES**

### Clients and non-clients with dependents with Apple Health Care coverage, by type of coverage

Associated Apple Health Care clients and estimated medical and mental health expenditures PREPARED BY: DSHS Research and Data Analysis Division, September 2019

# Employed Apple Health Care (AHC) clients and their AHC-covered dependents

	January 2019	April 2019
Number of Employed Clients	54	53
Number Employed 0-91 Days with Firm	2	4
Number Employed 92-365 Days with Firm	18	15
Number Employed 366+ Days with Firm	34	34
Associated Apple Health Care Clients	60	66
Family Medical/Pregnant Women	5	7
Children's Medical and SCHIP	13	17
New Adult	41	40
Persons with Disabilities	1	2
Other Coverage	0	0
Monthly Medical and MH Expenditures - All Funds	\$24,241	\$26,316
General Fund-Federal	\$21,010	\$21,831
General Fund-State and Other Sources	\$3,230	\$4,485

# Non-client individuals with dependents with Apple Health Care coverage

	January 2019	April 2019
Number of Employed Non-Clients	5	6
Number Employed 0-91 Days with Firm	0	0
Number Employed 92-365 Days with Firm	0	0
Number Employed 366+ Days with Firm	5	6
Associated Apple Health Care Clients	10	10
Family Medical/Pregnant Women	1	0
Children's Medical and SCHIP	9	9
New Adult	0	1
Persons with Disabilities	0	0
Other Coverage	0	0
Monthly Medical and MH Expenditures - All Funds	\$2,102	\$2,100
General Fund-Federal	\$1,051	\$1,267
General Fund-State and Other Sources	\$1,051	\$833

# **TOTAL**

	January 2019	April 2019
Number of Employed Clients/Non-Clients	59	59
Number Employed 0-91 Days with Firm	2	4
Number Employed 92-365 Days with Firm	18	15
Number Employed 366+ Days with Firm	39	40
Associated Apple Health Care Clients	70	76
Family Medical/Pregnant Women	6	7
Children's Medical and SCHIP	22	26
New Adult	41	41
Persons with Disabilities	1	2
Other Coverage	0	0
Monthly Medical and MH Expenditures - All Funds	\$26,343	\$28,416
General Fund-Federal	\$22,061	\$23,098
General Fund-State and Other Sources	\$4,281	\$5,318

#### **452. CITY OF SPOKANE**

## Clients and non-clients with dependents with Apple Health Care coverage, by type of coverage

Associated Apple Health Care clients and estimated medical and mental health expenditures PREPARED BY: DSHS Research and Data Analysis Division, September 2019

# Employed Apple Health Care (AHC) clients and their AHC-covered dependents

	January 2019	April 2019
Number of Employed Clients	34	33
Number Employed 0-91 Days with Firm	1	1
Number Employed 92-365 Days with Firm	16	16
Number Employed 366+ Days with Firm	17	16
Associated Apple Health Care Clients	64	65
Family Medical/Pregnant Women	6	6
Children's Medical and SCHIP	26	26
New Adult	27	28
Persons with Disabilities	5	5
Other Coverage	0	0
Monthly Medical and MH Expenditures - All Funds	\$23,153	\$23,605
General Fund-Federal	\$17,431	\$17,874
General Fund-State and Other Sources	\$5,722	\$5,731

# Non-client individuals with dependents with Apple Health Care coverage

	January 2019	April 2019
Number of Employed Non-Clients	26	25
Number Employed 0-91 Days with Firm	1	0
Number Employed 92-365 Days with Firm	2	2
Number Employed 366+ Days with Firm	23	23
Associated Apple Health Care Clients	47	49
Family Medical/Pregnant Women	1	2
Children's Medical and SCHIP	45	46
New Adult	0	0
Persons with Disabilities	1	1
Other Coverage	0	0
Monthly Medical and MH Expenditures - All Funds	\$9,488	\$10,125
General Fund-Federal	\$5,005	\$5,323
General Fund-State and Other Sources	\$4,483	\$4,802

# **TOTAL**

	January 2019	April 2019
Number of Employed Clients/Non-Clients	60	58
Number Employed 0-91 Days with Firm	2	1
Number Employed 92-365 Days with Firm	18	18
Number Employed 366+ Days with Firm	40	39
Associated Apple Health Care Clients	111	114
Family Medical/Pregnant Women	7	8
Children's Medical and SCHIP	71	72
New Adult	27	28
Persons with Disabilities	6	6
Other Coverage	0	0
Monthly Medical and MH Expenditures - All Funds	\$32,641	\$33,730
General Fund-Federal	\$22,436	\$23,197
General Fund-State and Other Sources	\$10,206	\$10,533

#### **452. EASTERDAY FARMS**

## Clients and non-clients with dependents with Apple Health Care coverage, by type of coverage

Associated Apple Health Care clients and estimated medical and mental health expenditures PREPARED BY: DSHS Research and Data Analysis Division, September 2019

# Employed Apple Health Care (AHC) clients and their AHC-covered dependents

	January 2019	April 2019
Number of Employed Clients	9	8
Number Employed 0-91 Days with Firm	1	0
Number Employed 92-365 Days with Firm	2	2
Number Employed 366+ Days with Firm	6	6
Associated Apple Health Care Clients	22	22
Family Medical/Pregnant Women	0	0
Children's Medical and SCHIP	13	12
New Adult	9	10
Persons with Disabilities	0	0
Other Coverage	0	0
Monthly Medical and MH Expenditures - All Funds	\$6,446	\$6,715
General Fund-Federal	\$5,175	\$5,526
General Fund-State and Other Sources	\$1,272	\$1,189

# Non-client individuals with dependents with Apple Health Care coverage

	January 2019	April 2019
Number of Employed Non-Clients	51	50
Number Employed 0-91 Days with Firm	1	0
Number Employed 92-365 Days with Firm	4	5
Number Employed 366+ Days with Firm	46	45
Associated Apple Health Care Clients	106	105
Family Medical/Pregnant Women	0	1
Children's Medical and SCHIP	104	103
New Adult	2	1
Persons with Disabilities	0	0
Other Coverage	0	0
Monthly Medical and MH Expenditures - All Funds	\$19,503	\$19,438
General Fund-Federal	\$10,740	\$10,339
General Fund-State and Other Sources	\$8,763	\$9,099

# **TOTAL**

	January 2019	April 2019
Number of Employed Clients/Non-Clients	60	58
Number Employed 0-91 Days with Firm	2	0
Number Employed 92-365 Days with Firm	6	7
Number Employed 366+ Days with Firm	52	51
Associated Apple Health Care Clients	128	127
Family Medical/Pregnant Women	0	1
Children's Medical and SCHIP	117	115
New Adult	11	11
Persons with Disabilities	0	0
Other Coverage	0	0
Monthly Medical and MH Expenditures - All Funds	\$25,949	\$26,153
General Fund-Federal	\$15,915	\$15,865
General Fund-State and Other Sources	\$10,035	\$10,288

#### 452. KELSO SCHOOL DISTRICT

## Clients and non-clients with dependents with Apple Health Care coverage, by type of coverage

Associated Apple Health Care clients and estimated medical and mental health expenditures PREPARED BY: DSHS Research and Data Analysis Division, September 2019

# Employed Apple Health Care (AHC) clients and their AHC-covered dependents

	January 2019	April 2019
Number of Employed Clients	32	29
Number Employed 0-91 Days with Firm	0	2
Number Employed 92-365 Days with Firm	3	3
Number Employed 366+ Days with Firm	29	24
Associated Apple Health Care Clients	76	65
Family Medical/Pregnant Women	9	8
Children's Medical and SCHIP	39	33
New Adult	27	23
Persons with Disabilities	1	1
Other Coverage	0	0
Monthly Medical and MH Expenditures - All Funds	\$24,310	\$20,951
General Fund-Federal	\$18,009	\$15,462
General Fund-State and Other Sources	\$6,301	\$5,488

# Non-client individuals with dependents with Apple Health Care coverage

	January 2019	April 2019
Number of Employed Non-Clients	29	28
Number Employed 0-91 Days with Firm	0	0
Number Employed 92-365 Days with Firm	0	1
Number Employed 366+ Days with Firm	29	27
Associated Apple Health Care Clients	29	30
Family Medical/Pregnant Women	0	0
Children's Medical and SCHIP	25	25
New Adult	4	4
Persons with Disabilities	0	1
Other Coverage	0	0
Monthly Medical and MH Expenditures - All Funds	\$6,367	\$7,254
General Fund-Federal	\$4,103	\$4,546
General Fund-State and Other Sources	\$2,264	\$2,707

# **TOTAL**

	January 2019	April 2019
Number of Employed Clients/Non-Clients	61	57
Number Employed 0-91 Days with Firm	0	2
Number Employed 92-365 Days with Firm	3	4
Number Employed 366+ Days with Firm	58	51
Associated Apple Health Care Clients	105	95
Family Medical/Pregnant Women	9	8
Children's Medical and SCHIP	64	58
New Adult	31	27
Persons with Disabilities	1	2
Other Coverage	0	0
Monthly Medical and MH Expenditures - All Funds	\$30,677	\$28,204
General Fund-Federal	\$22,112	\$20,009
General Fund-State and Other Sources	\$8,565	\$8,196

#### 452. MEAD SCHOOL DISTRICT

### Clients and non-clients with dependents with Apple Health Care coverage, by type of coverage

Associated Apple Health Care clients and estimated medical and mental health expenditures PREPARED BY: DSHS Research and Data Analysis Division, September 2019

# Employed Apple Health Care (AHC) clients and their AHC-covered dependents

	January 2019	April 2019
Number of Employed Clients	31	35
Number Employed 0-91 Days with Firm	3	0
Number Employed 92-365 Days with Firm	10	10
Number Employed 366+ Days with Firm	18	25
Associated Apple Health Care Clients	82	82
Family Medical/Pregnant Women	12	7
Children's Medical and SCHIP	43	43
New Adult	25	31
Persons with Disabilities	0	0
Other Coverage	2	1
Monthly Medical and MH Expenditures - All Funds	\$25,321	\$25,408
General Fund-Federal	\$17,940	\$19,355
General Fund-State and Other Sources	\$7,381	\$6,053

# Non-client individuals with dependents with Apple Health Care coverage

	January 2019	April 2019
Number of Employed Non-Clients	26	26
Number Employed 0-91 Days with Firm	1	0
Number Employed 92-365 Days with Firm	4	2
Number Employed 366+ Days with Firm	21	24
Associated Apple Health Care Clients	40	37
Family Medical/Pregnant Women	0	0
Children's Medical and SCHIP	39	37
New Adult	1	0
Persons with Disabilities	0	0
Other Coverage	0	0
Monthly Medical and MH Expenditures - All Funds	\$7,421	\$6,613
General Fund-Federal	\$4,236	\$3,589
General Fund-State and Other Sources	\$3,186	\$3,024

# **TOTAL**

	January 2019	April 2019
Number of Employed Clients/Non-Clients	57	61
Number Employed 0-91 Days with Firm	4	0
Number Employed 92-365 Days with Firm	14	12
Number Employed 366+ Days with Firm	39	49
Associated Apple Health Care Clients	122	119
Family Medical/Pregnant Women	12	7
Children's Medical and SCHIP	82	80
New Adult	26	31
Persons with Disabilities	0	0
Other Coverage	2	1
Monthly Medical and MH Expenditures - All Funds	\$32,742	\$32,021
General Fund-Federal	\$22,175	\$22,944
General Fund-State and Other Sources	\$10,567	\$9,078

#### **457. ASAP BUSINESS SOLUTIONS**

### Clients and non-clients with dependents with Apple Health Care coverage, by type of coverage

Associated Apple Health Care clients and estimated medical and mental health expenditures PREPARED BY: DSHS Research and Data Analysis Division, September 2019

### Employed Apple Health Care (AHC) clients and their AHC-covered dependents

	January 2019	April 2019
Number of Employed Clients	45	38
Number Employed 0-91 Days with Firm	4	5
Number Employed 92-365 Days with Firm	15	9
Number Employed 366+ Days with Firm	26	24
Associated Apple Health Care Clients	62	46
Family Medical/Pregnant Women	10	6
Children's Medical and SCHIP	17	10
New Adult	34	30
Persons with Disabilities	0	0
Other Coverage	1	0
Monthly Medical and MH Expenditures - All Funds	\$23,364	\$18,106
General Fund-Federal	\$18,983	\$15,558
General Fund-State and Other Sources	\$4,380	\$2,548

# Non-client individuals with dependents with Apple Health Care coverage

	January 2019	April 2019
Number of Employed Non-Clients	16	18
Number Employed 0-91 Days with Firm	0	1
Number Employed 92-365 Days with Firm	5	4
Number Employed 366+ Days with Firm	11	13
Associated Apple Health Care Clients	29	34
Family Medical/Pregnant Women	2	2
Children's Medical and SCHIP	26	30
New Adult	1	2
Persons with Disabilities	0	0
Other Coverage	0	0
Monthly Medical and MH Expenditures - All Funds	\$6,070	\$7,236
General Fund-Federal	\$3,221	\$4,073
General Fund-State and Other Sources	\$2,849	\$3,163

# **TOTAL**

	January 2019	April 2019
Number of Employed Clients/Non-Clients	61	56
Number Employed 0-91 Days with Firm	4	6
Number Employed 92-365 Days with Firm	20	13
Number Employed 366+ Days with Firm	37	37
Associated Apple Health Care Clients	91	80
Family Medical/Pregnant Women	12	8
Children's Medical and SCHIP	43	40
New Adult	35	32
Persons with Disabilities	0	0
Other Coverage	1	0
Monthly Medical and MH Expenditures - All Funds	\$29,434	\$25,342
General Fund-Federal	\$22,205	\$19,631
General Fund-State and Other Sources	\$7,229	\$5,711

#### **457. DEPT OF CORRECTIONS**

# Clients and non-clients with dependents with Apple Health Care coverage, by type of coverage

Associated Apple Health Care clients and estimated medical and mental health expenditures PREPARED BY: DSHS Research and Data Analysis Division, September 2019

# Employed Apple Health Care (AHC) clients and their AHC-covered dependents

	January 2019	April 2019
Number of Employed Clients	17	15
Number Employed 0-91 Days with Firm	1	2
Number Employed 92-365 Days with Firm	4	1
Number Employed 366+ Days with Firm	12	12
Associated Apple Health Care Clients	63	52
Family Medical/Pregnant Women	12	10
Children's Medical and SCHIP	37	31
New Adult	14	11
Persons with Disabilities	0	0
Other Coverage	0	0
Monthly Medical and MH Expenditures - All Funds	\$18,546	\$15,184
General Fund-Federal	\$12,309	\$9,977
General Fund-State and Other Sources	\$6,237	\$5,207

# Non-client individuals with dependents with Apple Health Care coverage

	January 2019	April 2019
Number of Employed Non-Clients	44	41
Number Employed 0-91 Days with Firm	0	0
Number Employed 92-365 Days with Firm	2	1
Number Employed 366+ Days with Firm	42	40
Associated Apple Health Care Clients	117	115
Family Medical/Pregnant Women	0	0
Children's Medical and SCHIP	116	113
New Adult	1	2
Persons with Disabilities	0	0
Other Coverage	0	0
Monthly Medical and MH Expenditures - All Funds	\$21,630	\$21,532
General Fund-Federal	\$11,214	\$11,382
General Fund-State and Other Sources	\$10,416	\$10,150

# **TOTAL**

	January 2019	April 2019
Number of Employed Clients/Non-Clients	61	56
Number Employed 0-91 Days with Firm	1	2
Number Employed 92-365 Days with Firm	6	2
Number Employed 366+ Days with Firm	54	52
Associated Apple Health Care Clients	180	167
Family Medical/Pregnant Women	12	10
Children's Medical and SCHIP	153	144
New Adult	15	13
Persons with Disabilities	0	0
Other Coverage	0	0
Monthly Medical and MH Expenditures - All Funds	\$40,176	\$36,716
General Fund-Federal	\$23,523	\$21,359
General Fund-State and Other Sources	\$16,653	\$15,357

#### **457. SKAGIT VALLEY COLLEGE**

## Clients and non-clients with dependents with Apple Health Care coverage, by type of coverage

Associated Apple Health Care clients and estimated medical and mental health expenditures PREPARED BY: DSHS Research and Data Analysis Division, September 2019

### Employed Apple Health Care (AHC) clients and their AHC-covered dependents

	January 2019	April 2019
Number of Employed Clients	44	49
Number Employed 0-91 Days with Firm	4	4
Number Employed 92-365 Days with Firm	16	19
Number Employed 366+ Days with Firm	24	26
Associated Apple Health Care Clients	97	101
Family Medical/Pregnant Women	15	15
Children's Medical and SCHIP	52	47
New Adult	28	36
Persons with Disabilities	2	3
Other Coverage	0	0
Monthly Medical and MH Expenditures - All Funds	\$30,753	\$34,338
General Fund-Federal	\$21,448	\$24,975
General Fund-State and Other Sources	\$9,305	\$9,363

# Non-client individuals with dependents with Apple Health Care coverage

	January 2019	April 2019
Number of Employed Non-Clients	10	14
Number Employed 0-91 Days with Firm	0	1
Number Employed 92-365 Days with Firm	1	2
Number Employed 366+ Days with Firm	9	11
Associated Apple Health Care Clients	17	26
Family Medical/Pregnant Women	0	0
Children's Medical and SCHIP	16	25
New Adult	1	1
Persons with Disabilities	0	0
Other Coverage	0	0
Monthly Medical and MH Expenditures - All Funds	\$3,382	\$5,030
General Fund-Federal	\$1,908	\$2,732
General Fund-State and Other Sources	\$1,474	\$2,298

# **TOTAL**

	January 2019	April 2019
Number of Employed Clients/Non-Clients	54	63
Number Employed 0-91 Days with Firm	4	5
Number Employed 92-365 Days with Firm	17	21
Number Employed 366+ Days with Firm	33	37
Associated Apple Health Care Clients	114	127
Family Medical/Pregnant Women	15	15
Children's Medical and SCHIP	68	72
New Adult	29	37
Persons with Disabilities	2	3
Other Coverage	0	0
Monthly Medical and MH Expenditures - All Funds	\$34,135	\$39,368
General Fund-Federal	\$23,355	\$27,707
General Fund-State and Other Sources	\$10,779	\$11,661

#### **460. ADAMS TRI-CITIES**

## Clients and non-clients with dependents with Apple Health Care coverage, by type of coverage

Associated Apple Health Care clients and estimated medical and mental health expenditures PREPARED BY: DSHS Research and Data Analysis Division, September 2019

# Employed Apple Health Care (AHC) clients and their AHC-covered dependents

	January 2019	April 2019
Number of Employed Clients	43	52
Number Employed 0-91 Days with Firm	1	1
Number Employed 92-365 Days with Firm	15	22
Number Employed 366+ Days with Firm	27	29
Associated Apple Health Care Clients	42	49
Family Medical/Pregnant Women	3	5
Children's Medical and SCHIP	18	20
New Adult	20	23
Persons with Disabilities	1	1
Other Coverage	0	0
Monthly Medical and MH Expenditures - All Funds	\$14,579	\$17,209
General Fund-Federal	\$11,626	\$13,591
General Fund-State and Other Sources	\$2,953	\$3,617

# Non-client individuals with dependents with Apple Health Care coverage

	January 2019	April 2019
Number of Employed Non-Clients	10	11
Number Employed 0-91 Days with Firm	0	0
Number Employed 92-365 Days with Firm	0	0
Number Employed 366+ Days with Firm	10	11
Associated Apple Health Care Clients	16	17
Family Medical/Pregnant Women	0	0
Children's Medical and SCHIP	16	17
New Adult	0	0
Persons with Disabilities	0	0
Other Coverage	0	0
Monthly Medical and MH Expenditures - All Funds	\$2,902	\$3,095
General Fund-Federal	\$1,529	\$1,599
General Fund-State and Other Sources	\$1,373	\$1,495

# **TOTAL**

	January 2019	April 2019
Number of Employed Clients/Non-Clients	53	63
Number Employed 0-91 Days with Firm	1	1
Number Employed 92-365 Days with Firm	15	22
Number Employed 366+ Days with Firm	37	40
Associated Apple Health Care Clients	58	66
Family Medical/Pregnant Women	3	5
Children's Medical and SCHIP	34	37
New Adult	20	23
Persons with Disabilities	1	1
Other Coverage	0	0
Monthly Medical and MH Expenditures - All Funds	\$17,481	\$20,303
General Fund-Federal	\$13,155	\$15,191
General Fund-State and Other Sources	\$4,326	\$5,112

#### **460. ALPHA SUPPORTED LIVING**

## Clients and non-clients with dependents with Apple Health Care coverage, by type of coverage

Associated Apple Health Care clients and estimated medical and mental health expenditures PREPARED BY: DSHS Research and Data Analysis Division, September 2019

### Employed Apple Health Care (AHC) clients and their AHC-covered dependents


	January 2019	April 2019
Number of Employed Clients	31	28
Number Employed 0-91 Days with Firm	0	0
Number Employed 92-365 Days with Firm	3	3
Number Employed 366+ Days with Firm	28	25
Associated Apple Health Care Clients	85	82
Family Medical/Pregnant Women	10	9
Children's Medical and SCHIP	55	53
New Adult	19	19
Persons with Disabilities	1	1
Other Coverage	0	0
Monthly Medical and MH Expenditures - All Funds	\$24,080	\$23,260
General Fund-Federal	\$16,160	\$15,750
General Fund-State and Other Sources	\$7,920	\$7,510

# Non-client individuals with dependents with Apple Health Care coverage

	January 2019	April 2019
Number of Employed Non-Clients	29	28
Number Employed 0-91 Days with Firm	1	2
Number Employed 92-365 Days with Firm	1	0
Number Employed 366+ Days with Firm	27	26
Associated Apple Health Care Clients	53	48
Family Medical/Pregnant Women	0	0
Children's Medical and SCHIP	53	48
New Adult	0	0
Persons with Disabilities	0	0
Other Coverage	0	0
Monthly Medical and MH Expenditures - All Funds	\$9,408	\$8,539
General Fund-Federal	\$5,190	\$4,625
General Fund-State and Other Sources	\$4,218	\$3,914

# **TOTAL**

	January 2019	April 2019
Number of Employed Clients/Non-Clients	60	56
Number Employed 0-91 Days with Firm	1	2
Number Employed 92-365 Days with Firm	4	3
Number Employed 366+ Days with Firm	55	51
Associated Apple Health Care Clients	138	130
Family Medical/Pregnant Women	10	9
Children's Medical and SCHIP	108	101
New Adult	19	19
Persons with Disabilities	1	1
Other Coverage	0	0
Monthly Medical and MH Expenditures - All Funds	\$33,488	\$31,799
General Fund-Federal	\$21,350	\$20,375
General Fund-State and Other Sources	\$12,138	\$11,424





#### **460. BLACK ANGUS**

### Clients and non-clients with dependents with Apple Health Care coverage, by type of coverage

Associated Apple Health Care clients and estimated medical and mental health expenditures PREPARED BY: DSHS Research and Data Analysis Division, September 2019

# Employed Apple Health Care (AHC) clients and their AHC-covered dependents

	January 2019	April 2019
Number of Employed Clients	34	30
Number Employed 0-91 Days with Firm	2	1
Number Employed 92-365 Days with Firm	7	8
Number Employed 366+ Days with Firm	25	21
Associated Apple Health Care Clients	65	59
Family Medical/Pregnant Women	8	7
Children's Medical and SCHIP	30	29
New Adult	24	21
Persons with Disabilities	3	2
Other Coverage	0	0
Monthly Medical and MH Expenditures - All Funds	\$22,627	\$19,739
General Fund-Federal	\$16,517	\$14,449
General Fund-State and Other Sources	\$6,110	\$5,290

# Non-client individuals with dependents with Apple Health Care coverage

	January 2019	April 2019
Number of Employed Non-Clients	25	27
Number Employed 0-91 Days with Firm	0	0
Number Employed 92-365 Days with Firm	0	0
Number Employed 366+ Days with Firm	25	27
Associated Apple Health Care Clients	38	44
Family Medical/Pregnant Women	0	1
Children's Medical and SCHIP	38	43
New Adult	0	0
Persons with Disabilities	0	0
Other Coverage	0	0
Monthly Medical and MH Expenditures - All Funds	\$6,865	\$8,216
General Fund-Federal	\$3,693	\$4,421
General Fund-State and Other Sources	\$3,172	\$3,795

# **TOTAL**

	January 2019	April 2019
Number of Employed Clients/Non-Clients	59	57
Number Employed 0-91 Days with Firm	2	1
Number Employed 92-365 Days with Firm	7	8
Number Employed 366+ Days with Firm	50	48
Associated Apple Health Care Clients	103	103
Family Medical/Pregnant Women	8	8
Children's Medical and SCHIP	68	72
New Adult	24	21
Persons with Disabilities	3	2
Other Coverage	0	0
Monthly Medical and MH Expenditures - All Funds	\$29,492	\$27,955
General Fund-Federal	\$20,211	\$18,870
General Fund-State and Other Sources	\$9,282	\$9,085

#### 460. FASTENAL

## Clients and non-clients with dependents with Apple Health Care coverage, by type of coverage

Associated Apple Health Care clients and estimated medical and mental health expenditures PREPARED BY: DSHS Research and Data Analysis Division, September 2019

# Employed Apple Health Care (AHC) clients and their AHC-covered dependents

	January 2019	April 2019
Number of Employed Clients	44	34
Number Employed 0-91 Days with Firm	5	2
Number Employed 92-365 Days with Firm	10	7
Number Employed 366+ Days with Firm	29	25
Associated Apple Health Care Clients	88	54
Family Medical/Pregnant Women	9	4
Children's Medical and SCHIP	39	21
New Adult	39	28
Persons with Disabilities	1	1
Other Coverage	0	0
Monthly Medical and MH Expenditures - All Funds	\$29,914	\$19,380
General Fund-Federal	\$23,413	\$15,761
General Fund-State and Other Sources	\$6,501	\$3,619

# Non-client individuals with dependents with Apple Health Care coverage

	January 2019	April 2019
Number of Employed Non-Clients	18	20
Number Employed 0-91 Days with Firm	0	2
Number Employed 92-365 Days with Firm	0	2
Number Employed 366+ Days with Firm	18	16
Associated Apple Health Care Clients	35	32
Family Medical/Pregnant Women	2	1
Children's Medical and SCHIP	33	31
New Adult	0	0
Persons with Disabilities	0	0
Other Coverage	0	0
Monthly Medical and MH Expenditures - All Funds	\$6,857	\$6,075
General Fund-Federal	\$3,689	\$3,194
General Fund-State and Other Sources	\$3,168	\$2,881

# **TOTAL**

	January 2019	April 2019
Number of Employed Clients/Non-Clients	62	54
Number Employed 0-91 Days with Firm	5	4
Number Employed 92-365 Days with Firm	10	9
Number Employed 366+ Days with Firm	47	41
Associated Apple Health Care Clients	123	86
Family Medical/Pregnant Women	11	5
Children's Medical and SCHIP	72	52
New Adult	39	28
Persons with Disabilities	1	1
Other Coverage	0	0
Monthly Medical and MH Expenditures - All Funds	\$36,771	\$25,454
General Fund-Federal	\$27,103	\$18,955
General Fund-State and Other Sources	\$9,669	\$6,500

#### **460. GUARDIAN ANGEL HOMES**

### Clients and non-clients with dependents with Apple Health Care coverage, by type of coverage

Associated Apple Health Care clients and estimated medical and mental health expenditures PREPARED BY: DSHS Research and Data Analysis Division, September 2019

### Employed Apple Health Care (AHC) clients and their AHC-covered dependents

	January 2019	April 2019
Number of Employed Clients	44	40
Number Employed 0-91 Days with Firm	0	1
Number Employed 92-365 Days with Firm	11	8
Number Employed 366+ Days with Firm	33	31
Associated Apple Health Care Clients	88	87
Family Medical/Pregnant Women	6	6
Children's Medical and SCHIP	45	46
New Adult	33	31
Persons with Disabilities	3	3
Other Coverage	1	1
Monthly Medical and MH Expenditures - All Funds	\$28,876	\$28,165
General Fund-Federal	\$21,549	\$20,734
General Fund-State and Other Sources	\$7,327	\$7,432

# Non-client individuals with dependents with Apple Health Care coverage

	January 2019	April 2019
Number of Employed Non-Clients	16	16
Number Employed 0-91 Days with Firm	0	0
Number Employed 92-365 Days with Firm	3	1
Number Employed 366+ Days with Firm	13	15
Associated Apple Health Care Clients	30	28
Family Medical/Pregnant Women	0	0
Children's Medical and SCHIP	30	27
New Adult	0	1
Persons with Disabilities	0	0
Other Coverage	0	0
Monthly Medical and MH Expenditures - All Funds	\$5,494	\$5,396
General Fund-Federal	\$2,747	\$2,915
General Fund-State and Other Sources	\$2,747	\$2,481

# **TOTAL**

	January 2019	April 2019
Number of Employed Clients/Non-Clients	60	56
Number Employed 0-91 Days with Firm	0	1
Number Employed 92-365 Days with Firm	14	9
Number Employed 366+ Days with Firm	46	46
Associated Apple Health Care Clients	118	115
Family Medical/Pregnant Women	6	6
Children's Medical and SCHIP	75	73
New Adult	33	32
Persons with Disabilities	3	3
Other Coverage	1	1
Monthly Medical and MH Expenditures - All Funds	\$34,370	\$33,562
General Fund-Federal	\$24,296	\$23,649
General Fund-State and Other Sources	\$10,074	\$9,913

#### **460. SAKUMA BROTHERS FARMS**

### Clients and non-clients with dependents with Apple Health Care coverage, by type of coverage

Associated Apple Health Care clients and estimated medical and mental health expenditures PREPARED BY: DSHS Research and Data Analysis Division, September 2019

### Employed Apple Health Care (AHC) clients and their AHC-covered dependents

	January 2019	April 2019
Number of Employed Clients	14	15
Number Employed 0-91 Days with Firm	0	1
Number Employed 92-365 Days with Firm	3	3
Number Employed 366+ Days with Firm	11	11
Associated Apple Health Care Clients	26	28
Family Medical/Pregnant Women	1	1
Children's Medical and SCHIP	13	14
New Adult	12	13
Persons with Disabilities	0	0
Other Coverage	0	0
Monthly Medical and MH Expenditures - All Funds	\$8,255	\$8,890
General Fund-Federal	\$6,730	\$7,264
General Fund-State and Other Sources	\$1,526	\$1,626

# Non-client individuals with dependents with Apple Health Care coverage

	January 2019	April 2019
Number of Employed Non-Clients	43	44
Number Employed 0-91 Days with Firm	2	1
Number Employed 92-365 Days with Firm	5	7
Number Employed 366+ Days with Firm	36	36
Associated Apple Health Care Clients	84	90
Family Medical/Pregnant Women	0	1
Children's Medical and SCHIP	82	87
New Adult	2	2
Persons with Disabilities	0	0
Other Coverage	0	0
Monthly Medical and MH Expenditures - All Funds	\$15,617	\$16,964
General Fund-Federal	\$8,058	\$8,622
General Fund-State and Other Sources	\$7,559	\$8,341

# **TOTAL**

	January 2019	April 2019
Number of Employed Clients/Non-Clients	57	59
Number Employed 0-91 Days with Firm	2	2
Number Employed 92-365 Days with Firm	8	10
Number Employed 366+ Days with Firm	47	47
Associated Apple Health Care Clients	110	118
Family Medical/Pregnant Women	1	2
Children's Medical and SCHIP	95	101
New Adult	14	15
Persons with Disabilities	0	0
Other Coverage	0	0
Monthly Medical and MH Expenditures - All Funds	\$23,872	\$25,854
General Fund-Federal	\$14,787	\$15,886
General Fund-State and Other Sources	\$9,084	\$9,967

#### 466. PACIFIC SEAFOOD

### Clients and non-clients with dependents with Apple Health Care coverage, by type of coverage

Associated Apple Health Care clients and estimated medical and mental health expenditures PREPARED BY: DSHS Research and Data Analysis Division, September 2019

# Employed Apple Health Care (AHC) clients and their AHC-covered dependents


	January 2019	April 2019
Number of Employed Clients	24	26
Number Employed 0-91 Days with Firm	1	1
Number Employed 92-365 Days with Firm	10	8
Number Employed 366+ Days with Firm	13	17
Associated Apple Health Care Clients	52	60
Family Medical/Pregnant Women	6	6
Children's Medical and SCHIP	27	30
New Adult	19	24
Persons with Disabilities	0	0
Other Coverage	0	0
Monthly Medical and MH Expenditures - All Funds	\$16,250	\$19,058
General Fund-Federal	\$12,245	\$14,733
General Fund-State and Other Sources	\$4,005	\$4,325

# Non-client individuals with dependents with Apple Health Care coverage

	January 2019	April 2019
Number of Employed Non-Clients	33	32
Number Employed 0-91 Days with Firm	0	1
Number Employed 92-365 Days with Firm	2	1
Number Employed 366+ Days with Firm	31	30
Associated Apple Health Care Clients	56	53
Family Medical/Pregnant Women	0	0
Children's Medical and SCHIP	55	53
New Adult	1	0
Persons with Disabilities	0	0
Other Coverage	0	0
Monthly Medical and MH Expenditures - All Funds	\$10,239	\$9,472
General Fund-Federal	\$5,100	\$4,530
General Fund-State and Other Sources	\$5,139	\$4,941

# **TOTAL**

	January 2019	April 2019
Number of Employed Clients/Non-Clients	57	58
Number Employed 0-91 Days with Firm	1	2
Number Employed 92-365 Days with Firm	12	9
Number Employed 366+ Days with Firm	44	47
Associated Apple Health Care Clients	108	113
Family Medical/Pregnant Women	6	6
Children's Medical and SCHIP	82	83
New Adult	20	24
Persons with Disabilities	0	0
Other Coverage	0	0
Monthly Medical and MH Expenditures - All Funds	\$26,489	\$28,530
General Fund-Federal	\$17,345	\$19,263
General Fund-State and Other Sources	\$9,144	\$9,267





#### **467. LEGACY FRUIT PACKERS**

### Clients and non-clients with dependents with Apple Health Care coverage, by type of coverage

Associated Apple Health Care clients and estimated medical and mental health expenditures PREPARED BY: DSHS Research and Data Analysis Division, September 2019

### Employed Apple Health Care (AHC) clients and their AHC-covered dependents

	January 2019	April 2019
Number of Employed Clients	29	30
Number Employed 0-91 Days with Firm	5	3
Number Employed 92-365 Days with Firm	8	12
Number Employed 366+ Days with Firm	16	15
Associated Apple Health Care Clients	71	74
Family Medical/Pregnant Women	8	10
Children's Medical and SCHIP	45	44
New Adult	18	18
Persons with Disabilities	0	0
Other Coverage	0	2
Monthly Medical and MH Expenditures - All Funds	\$20,145	\$21,576
General Fund-Federal	\$13,918	\$14,493
General Fund-State and Other Sources	\$6,226	\$7,083

# Non-client individuals with dependents with Apple Health Care coverage

	January 2019	April 2019
Number of Employed Non-Clients	28	27
Number Employed 0-91 Days with Firm	3	2
Number Employed 92-365 Days with Firm	8	6
Number Employed 366+ Days with Firm	17	19
Associated Apple Health Care Clients	61	55
Family Medical/Pregnant Women	0	0
Children's Medical and SCHIP	57	51
New Adult	4	4
Persons with Disabilities	0	0
Other Coverage	0	0
Monthly Medical and MH Expenditures - All Funds	\$12,246	\$11,147
General Fund-Federal	\$6,990	\$6,441
General Fund-State and Other Sources	\$5,255	\$4,706

# **TOTAL**

	January 2019	April 2019
Number of Employed Clients/Non-Clients	57	57
Number Employed 0-91 Days with Firm	8	5
Number Employed 92-365 Days with Firm	16	18
Number Employed 366+ Days with Firm	33	34
Associated Apple Health Care Clients	132	129
Family Medical/Pregnant Women	8	10
Children's Medical and SCHIP	102	95
New Adult	22	22
Persons with Disabilities	0	0
Other Coverage	0	2
Monthly Medical and MH Expenditures - All Funds	\$32,390	\$32,723
General Fund-Federal	\$20,909	\$20,933
General Fund-State and Other Sources	\$11,482	\$11,789

#### **467. LIBERTY MUTUAL**

### Clients and non-clients with dependents with Apple Health Care coverage, by type of coverage

Associated Apple Health Care clients and estimated medical and mental health expenditures PREPARED BY: DSHS Research and Data Analysis Division, September 2019

# Employed Apple Health Care (AHC) clients and their AHC-covered dependents

	January 2019	April 2019
Number of Employed Clients	27	22
Number Employed 0-91 Days with Firm	0	1
Number Employed 92-365 Days with Firm	8	5
Number Employed 366+ Days with Firm	19	16
Associated Apple Health Care Clients	97	75
Family Medical/Pregnant Women	9	6
Children's Medical and SCHIP	59	45
New Adult	29	24
Persons with Disabilities	0	0
Other Coverage	0	0
Monthly Medical and MH Expenditures - All Funds	\$27,948	\$21,764
General Fund-Federal	\$20,205	\$16,029
General Fund-State and Other Sources	\$7,743	\$5,735

# Non-client individuals with dependents with Apple Health Care coverage

	January 2019	April 2019
Number of Employed Non-Clients	31	34
Number Employed 0-91 Days with Firm	1	1
Number Employed 92-365 Days with Firm	3	3
Number Employed 366+ Days with Firm	27	30
Associated Apple Health Care Clients	62	71
Family Medical/Pregnant Women	0	0
Children's Medical and SCHIP	61	70
New Adult	1	1
Persons with Disabilities	0	0
Other Coverage	0	0
Monthly Medical and MH Expenditures - All Funds	\$11,445	\$13,121
General Fund-Federal	\$6,434	\$7,194
General Fund-State and Other Sources	\$5,010	\$5,927

# **TOTAL**

	January 2019	April 2019
Number of Employed Clients/Non-Clients	58	56
Number Employed 0-91 Days with Firm	1	2
Number Employed 92-365 Days with Firm	11	8
Number Employed 366+ Days with Firm	46	46
Associated Apple Health Care Clients	159	146
Family Medical/Pregnant Women	9	6
Children's Medical and SCHIP	120	115
New Adult	30	25
Persons with Disabilities	0	0
Other Coverage	0	0
Monthly Medical and MH Expenditures - All Funds	\$39,393	\$34,885
General Fund-Federal	\$26,640	\$23,224
General Fund-State and Other Sources	\$12,753	\$11,662

#### **467. SBM SITE SERVICES**

# Clients and non-clients with dependents with Apple Health Care coverage, by type of coverage

Associated Apple Health Care clients and estimated medical and mental health expenditures PREPARED BY: DSHS Research and Data Analysis Division, September 2019

# Employed Apple Health Care (AHC) clients and their AHC-covered dependents


	January 2019	April 2019
Number of Employed Clients	28	33
Number Employed 0-91 Days with Firm	1	0
Number Employed 92-365 Days with Firm	9	13
Number Employed 366+ Days with Firm	18	20
Associated Apple Health Care Clients	90	107
Family Medical/Pregnant Women	5	10
Children's Medical and SCHIP	56	68
New Adult	24	22
Persons with Disabilities	4	6
Other Coverage	1	1
Monthly Medical and MH Expenditures - All Funds	\$25,940	\$30,593
General Fund-Federal	\$17,933	\$19,712
General Fund-State and Other Sources	\$8,007	\$10,881

# Non-client individuals with dependents with Apple Health Care coverage

	January 2019	April 2019
Number of Employed Non-Clients	26	27
Number Employed 0-91 Days with Firm	0	1
Number Employed 92-365 Days with Firm	5	5
Number Employed 366+ Days with Firm	21	21
Associated Apple Health Care Clients	43	45
Family Medical/Pregnant Women	1	1
Children's Medical and SCHIP	42	44
New Adult	0	0
Persons with Disabilities	0	0
Other Coverage	0	0
Monthly Medical and MH Expenditures - All Funds	\$8,108	\$8,474
General Fund-Federal	\$4,158	\$4,341
General Fund-State and Other Sources	\$3,950	\$4,133

# **TOTAL**

	January 2019	April 2019
Number of Employed Clients/Non-Clients	54	60
Number Employed 0-91 Days with Firm	1	1
Number Employed 92-365 Days with Firm	14	18
Number Employed 366+ Days with Firm	39	41
Associated Apple Health Care Clients	133	152
Family Medical/Pregnant Women	6	11
Children's Medical and SCHIP	98	112
New Adult	24	22
Persons with Disabilities	4	6
Other Coverage	1	1
Monthly Medical and MH Expenditures - All Funds	\$34,048	\$39,067
General Fund-Federal	\$22,091	\$24,054
General Fund-State and Other Sources	\$11,957	\$15,014





#### **467. SPORTSMANS WAREHOUSE**

### Clients and non-clients with dependents with Apple Health Care coverage, by type of coverage

Associated Apple Health Care clients and estimated medical and mental health expenditures PREPARED BY: DSHS Research and Data Analysis Division, September 2019

### Employed Apple Health Care (AHC) clients and their AHC-covered dependents

	January 2019	April 2019
Number of Employed Clients	46	42
Number Employed 0-91 Days with Firm	4	1
Number Employed 92-365 Days with Firm	12	12
Number Employed 366+ Days with Firm	30	29
Associated Apple Health Care Clients	103	94
Family Medical/Pregnant Women	12	11
Children's Medical and SCHIP	53	48
New Adult	37	34
Persons with Disabilities	1	1
Other Coverage	0	0
Monthly Medical and MH Expenditures - All Funds	\$32,936	\$30,211
General Fund-Federal	\$24,491	\$22,478
General Fund-State and Other Sources	\$8,445	\$7,733

# Non-client individuals with dependents with Apple Health Care coverage

	January 2019	April 2019
Number of Employed Non-Clients	13	13
Number Employed 0-91 Days with Firm	0	0
Number Employed 92-365 Days with Firm	3	3
Number Employed 366+ Days with Firm	10	10
Associated Apple Health Care Clients	20	22
Family Medical/Pregnant Women	0	0
Children's Medical and SCHIP	19	21
New Adult	1	1
Persons with Disabilities	0	0
Other Coverage	0	0
Monthly Medical and MH Expenditures - All Funds	\$3,931	\$4,298
General Fund-Federal	\$2,182	\$2,366
General Fund-State and Other Sources	\$1,749	\$1,932

# **TOTAL**

	January 2019	April 2019
Number of Employed Clients/Non-Clients	59	55
Number Employed 0-91 Days with Firm	4	1
Number Employed 92-365 Days with Firm	15	15
Number Employed 366+ Days with Firm	40	39
Associated Apple Health Care Clients	123	116
Family Medical/Pregnant Women	12	11
Children's Medical and SCHIP	72	69
New Adult	38	35
Persons with Disabilities	1	1
Other Coverage	0	0
Monthly Medical and MH Expenditures - All Funds	\$36,867	\$34,509
General Fund-Federal	\$26,673	\$24,843
General Fund-State and Other Sources	\$10,194	\$9,665

#### 467. TOUCHMARK RETIREMENT COMMUNITIES

### Clients and non-clients with dependents with Apple Health Care coverage, by type of coverage

Associated Apple Health Care clients and estimated medical and mental health expenditures PREPARED BY: DSHS Research and Data Analysis Division, September 2019

### Employed Apple Health Care (AHC) clients and their AHC-covered dependents

	January 2019	April 2019
Number of Employed Clients	37	33
Number Employed 0-91 Days with Firm	3	2
Number Employed 92-365 Days with Firm	6	10
Number Employed 366+ Days with Firm	28	21
Associated Apple Health Care Clients	70	64
Family Medical/Pregnant Women	12	13
Children's Medical and SCHIP	31	31
New Adult	27	20
Persons with Disabilities	0	0
Other Coverage	0	0
Monthly Medical and MH Expenditures - All Funds	\$23,320	\$20,602
General Fund-Federal	\$17,514	\$14,664
General Fund-State and Other Sources	\$5,805	\$5,938

# Non-client individuals with dependents with Apple Health Care coverage

	January 2019	April 2019
Number of Employed Non-Clients	22	22
Number Employed 0-91 Days with Firm	0	0
Number Employed 92-365 Days with Firm	3	1
Number Employed 366+ Days with Firm	19	21
Associated Apple Health Care Clients	35	30
Family Medical/Pregnant Women	0	0
Children's Medical and SCHIP	34	30
New Adult	1	0
Persons with Disabilities	0	0
Other Coverage	0	0
Monthly Medical and MH Expenditures - All Funds	\$6,641	\$5,447
General Fund-Federal	\$3,641	\$2,854
General Fund-State and Other Sources	\$2,999	\$2,593

# **TOTAL**

	January 2019	April 2019
Number of Employed Clients/Non-Clients	59	55
Number Employed 0-91 Days with Firm	3	2
Number Employed 92-365 Days with Firm	9	11
Number Employed 366+ Days with Firm	47	42
Associated Apple Health Care Clients	105	94
Family Medical/Pregnant Women	12	13
Children's Medical and SCHIP	65	61
New Adult	28	20
Persons with Disabilities	0	0
Other Coverage	0	0
Monthly Medical and MH Expenditures - All Funds	\$29,960	\$26,049
General Fund-Federal	\$21,156	\$17,518
General Fund-State and Other Sources	\$8,805	\$8,532

#### **472. CDM CAREGIVING SERVICES**

### Clients and non-clients with dependents with Apple Health Care coverage, by type of coverage

Associated Apple Health Care clients and estimated medical and mental health expenditures PREPARED BY: DSHS Research and Data Analysis Division, September 2019

### Employed Apple Health Care (AHC) clients and their AHC-covered dependents

	January 2019	April 2019
Number of Employed Clients	39	38
Number Employed 0-91 Days with Firm	2	2
Number Employed 92-365 Days with Firm	10	7
Number Employed 366+ Days with Firm	27	29
Associated Apple Health Care Clients	88	88
Family Medical/Pregnant Women	10	12
Children's Medical and SCHIP	47	50
New Adult	30	25
Persons with Disabilities	1	1
Other Coverage	0	0
Monthly Medical and MH Expenditures - All Funds	\$27,767	\$26,966
General Fund-Federal	\$20,389	\$18,904
General Fund-State and Other Sources	\$7,379	\$8,062

# Non-client individuals with dependents with Apple Health Care coverage

	January 2019	April 2019
Number of Employed Non-Clients	19	17
Number Employed 0-91 Days with Firm	0	1
Number Employed 92-365 Days with Firm	4	0
Number Employed 366+ Days with Firm	15	16
Associated Apple Health Care Clients	26	20
Family Medical/Pregnant Women	0	1
Children's Medical and SCHIP	24	18
New Adult	2	1
Persons with Disabilities	0	0
Other Coverage	0	0
Monthly Medical and MH Expenditures - All Funds	\$5,299	\$4,193
General Fund-Federal	\$3,083	\$2,339
General Fund-State and Other Sources	\$2,216	\$1,853

# **TOTAL**

	January 2019	April 2019
Number of Employed Clients/Non-Clients	58	55
Number Employed 0-91 Days with Firm	2	3
Number Employed 92-365 Days with Firm	14	7
Number Employed 366+ Days with Firm	42	45
Associated Apple Health Care Clients	114	108
Family Medical/Pregnant Women	10	13
Children's Medical and SCHIP	71	68
New Adult	32	26
Persons with Disabilities	1	1
Other Coverage	0	0
Monthly Medical and MH Expenditures - All Funds	\$33,066	\$31,158
General Fund-Federal	\$23,472	\$21,243
General Fund-State and Other Sources	\$9,595	\$9,916

#### **472. MAXIM HEALTH CARE**

### Clients and non-clients with dependents with Apple Health Care coverage, by type of coverage

Associated Apple Health Care clients and estimated medical and mental health expenditures PREPARED BY: DSHS Research and Data Analysis Division, September 2019

# Employed Apple Health Care (AHC) clients and their AHC-covered dependents

	January 2019	April 2019
Number of Employed Clients	32	39
Number Employed 0-91 Days with Firm	1	1
Number Employed 92-365 Days with Firm	12	15
Number Employed 366+ Days with Firm	19	23
Associated Apple Health Care Clients	63	75
Family Medical/Pregnant Women	8	11
Children's Medical and SCHIP	32	35
New Adult	23	29
Persons with Disabilities	0	0
Other Coverage	0	0
Monthly Medical and MH Expenditures - All Funds	\$19,881	\$24,502
General Fund-Federal	\$14,927	\$18,539
General Fund-State and Other Sources	\$4,953	\$5,963

# Non-client individuals with dependents with Apple Health Care coverage

	January 2019	April 2019
Number of Employed Non-Clients	22	20
Number Employed 0-91 Days with Firm	0	0
Number Employed 92-365 Days with Firm	2	3
Number Employed 366+ Days with Firm	20	17
Associated Apple Health Care Clients	32	26
Family Medical/Pregnant Women	0	0
Children's Medical and SCHIP	32	26
New Adult	0	0
Persons with Disabilities	0	0
Other Coverage	0	0
Monthly Medical and MH Expenditures - All Funds	\$5,785	\$4,715
General Fund-Federal	\$3,101	\$2,488
General Fund-State and Other Sources	\$2,684	\$2,227

# **TOTAL**

	January 2019	April 2019
Number of Employed Clients/Non-Clients	54	59
Number Employed 0-91 Days with Firm	1	1
Number Employed 92-365 Days with Firm	14	18
Number Employed 366+ Days with Firm	39	40
Associated Apple Health Care Clients	95	101
Family Medical/Pregnant Women	8	11
Children's Medical and SCHIP	64	61
New Adult	23	29
Persons with Disabilities	0	0
Other Coverage	0	0
Monthly Medical and MH Expenditures - All Funds	\$25,666	\$29,216
General Fund-Federal	\$18,028	\$21,027
General Fund-State and Other Sources	\$7,637	\$8,190

#### **472. MONEYTREE**

### Clients and non-clients with dependents with Apple Health Care coverage, by type of coverage

Associated Apple Health Care clients and estimated medical and mental health expenditures PREPARED BY: DSHS Research and Data Analysis Division, September 2019

# Employed Apple Health Care (AHC) clients and their AHC-covered dependents

	January 2019	April 2019
Number of Employed Clients	21	21
Number Employed 0-91 Days with Firm	0	0
Number Employed 92-365 Days with Firm	1	4
Number Employed 366+ Days with Firm	20	17
Associated Apple Health Care Clients	52	46
Family Medical/Pregnant Women	9	9
Children's Medical and SCHIP	32	28
New Adult	11	9
Persons with Disabilities	0	0
Other Coverage	0	0
Monthly Medical and MH Expenditures - All Funds	\$14,914	\$13,278
General Fund-Federal	\$9,842	\$8,590
General Fund-State and Other Sources	\$5,072	\$4,687

# Non-client individuals with dependents with Apple Health Care coverage

	January 2019	April 2019
Number of Employed Non-Clients	35	36
Number Employed 0-91 Days with Firm	0	0
Number Employed 92-365 Days with Firm	1	1
Number Employed 366+ Days with Firm	34	35
Associated Apple Health Care Clients	55	60
Family Medical/Pregnant Women	0	0
Children's Medical and SCHIP	54	60
New Adult	0	0
Persons with Disabilities	1	0
Other Coverage	0	0
Monthly Medical and MH Expenditures - All Funds	\$10,683	\$10,866
General Fund-Federal	\$5,602	\$5,772
General Fund-State and Other Sources	\$5,081	\$5,094

# **TOTAL**

	January 2019	April 2019
Number of Employed Clients/Non-Clients	56	57
Number Employed 0-91 Days with Firm	0	0
Number Employed 92-365 Days with Firm	2	5
Number Employed 366+ Days with Firm	54	52
Associated Apple Health Care Clients	107	106
Family Medical/Pregnant Women	9	9
Children's Medical and SCHIP	86	88
New Adult	11	9
Persons with Disabilities	1	0
Other Coverage	0	0
Monthly Medical and MH Expenditures - All Funds	\$25,596	\$24,144
General Fund-Federal	\$15,444	\$14,362
General Fund-State and Other Sources	\$10,152	\$9,782

#### **472. PARTY CITY**

### Clients and non-clients with dependents with Apple Health Care coverage, by type of coverage

Associated Apple Health Care clients and estimated medical and mental health expenditures PREPARED BY: DSHS Research and Data Analysis Division, September 2019

# Employed Apple Health Care (AHC) clients and their AHC-covered dependents

	January 2019	April 2019
Number of Employed Clients	47	48
Number Employed 0-91 Days with Firm	7	1
Number Employed 92-365 Days with Firm	14	19
Number Employed 366+ Days with Firm	26	28
Associated Apple Health Care Clients	60	53
Family Medical/Pregnant Women	10	7
Children's Medical and SCHIP	20	14
New Adult	27	29
Persons with Disabilities	3	3
Other Coverage	0	0
Monthly Medical and MH Expenditures - All Funds	\$22,095	\$20,529
General Fund-Federal	\$16,902	\$16,579
General Fund-State and Other Sources	\$5,193	\$3,951

# Non-client individuals with dependents with Apple Health Care coverage

	January 2019	April 2019
Number of Employed Non-Clients	8	10
Number Employed 0-91 Days with Firm	0	0
Number Employed 92-365 Days with Firm	1	2
Number Employed 366+ Days with Firm	7	8
Associated Apple Health Care Clients	6	11
Family Medical/Pregnant Women	0	0
Children's Medical and SCHIP	6	11
New Adult	0	0
Persons with Disabilities	0	0
Other Coverage	0	0
Monthly Medical and MH Expenditures - All Funds	\$1,080	\$1,996
General Fund-Federal	\$592	\$1,050
General Fund-State and Other Sources	\$488	\$946

# **TOTAL**

	January 2019	April 2019
Number of Employed Clients/Non-Clients	55	58
Number Employed 0-91 Days with Firm	7	1
Number Employed 92-365 Days with Firm	15	21
Number Employed 366+ Days with Firm	33	36
Associated Apple Health Care Clients	66	64
Family Medical/Pregnant Women	10	7
Children's Medical and SCHIP	26	25
New Adult	27	29
Persons with Disabilities	3	3
Other Coverage	0	0
Monthly Medical and MH Expenditures - All Funds	\$23,175	\$22,525
General Fund-Federal	\$17,494	\$17,629
General Fund-State and Other Sources	\$5,681	\$4,896

#### **476. BIG FOOT JAVA**

### Clients and non-clients with dependents with Apple Health Care coverage, by type of coverage

Associated Apple Health Care clients and estimated medical and mental health expenditures PREPARED BY: DSHS Research and Data Analysis Division, September 2019

# Employed Apple Health Care (AHC) clients and their AHC-covered dependents

	January 2019	April 2019
Number of Employed Clients	42	42
Number Employed 0-91 Days with Firm	2	2
Number Employed 92-365 Days with Firm	14	9
Number Employed 366+ Days with Firm	26	31
Associated Apple Health Care Clients	95	102
Family Medical/Pregnant Women	17	15
Children's Medical and SCHIP	56	62
New Adult	22	25
Persons with Disabilities	0	0
Other Coverage	0	0
Monthly Medical and MH Expenditures - All Funds	\$27,880	\$29,445
General Fund-Federal	\$18,789	\$20,169
General Fund-State and Other Sources	\$9,092	\$9,276

# Non-client individuals with dependents with Apple Health Care coverage

	January 2019	April 2019
Number of Employed Non-Clients	16	12
Number Employed 0-91 Days with Firm	0	0
Number Employed 92-365 Days with Firm	1	1
Number Employed 366+ Days with Firm	15	11
Associated Apple Health Care Clients	17	9
Family Medical/Pregnant Women	0	0
Children's Medical and SCHIP	17	9
New Adult	0	0
Persons with Disabilities	0	0
Other Coverage	0	0
Monthly Medical and MH Expenditures - All Funds	\$3,104	\$1,639
General Fund-Federal	\$1,578	\$845
General Fund-State and Other Sources	\$1,526	\$793

# **TOTAL**

	January 2019	April 2019
Number of Employed Clients/Non-Clients	58	54
Number Employed 0-91 Days with Firm	2	2
Number Employed 92-365 Days with Firm	15	10
Number Employed 366+ Days with Firm	41	42
Associated Apple Health Care Clients	112	111
Family Medical/Pregnant Women	17	15
Children's Medical and SCHIP	73	71
New Adult	22	25
Persons with Disabilities	0	0
Other Coverage	0	0
Monthly Medical and MH Expenditures - All Funds	\$30,984	\$31,084
General Fund-Federal	\$20,367	\$21,015
General Fund-State and Other Sources	\$10,618	\$10,069

#### **476. CRISTA MINISTRIES**

# Clients and non-clients with dependents with Apple Health Care coverage, by type of coverage

Associated Apple Health Care clients and estimated medical and mental health expenditures PREPARED BY: DSHS Research and Data Analysis Division, September 2019

# Employed Apple Health Care (AHC) clients and their AHC-covered dependents

	January 2019	April 2019
Number of Employed Clients	27	25
Number Employed 0-91 Days with Firm	1	0
Number Employed 92-365 Days with Firm	6	2
Number Employed 366+ Days with Firm	20	23
Associated Apple Health Care Clients	47	51
Family Medical/Pregnant Women	2	1
Children's Medical and SCHIP	17	20
New Adult	24	26
Persons with Disabilities	4	4
Other Coverage	0	0
Monthly Medical and MH Expenditures - All Funds	\$17,809	\$18,808
General Fund-Federal	\$14,108	\$15,041
General Fund-State and Other Sources	\$3,700	\$3,766

# Non-client individuals with dependents with Apple Health Care coverage

	January 2019	April 2019
Number of Employed Non-Clients	33	27
Number Employed 0-91 Days with Firm	0	0
Number Employed 92-365 Days with Firm	0	1
Number Employed 366+ Days with Firm	33	26
Associated Apple Health Care Clients	59	47
Family Medical/Pregnant Women	1	1
Children's Medical and SCHIP	54	44
New Adult	2	0
Persons with Disabilities	1	0
Other Coverage	1	2
Monthly Medical and MH Expenditures - All Funds	\$12,263	\$8,987
General Fund-Federal	\$7,047	\$4,858
General Fund-State and Other Sources	\$5,216	\$4,129

# **TOTAL**

	January 2019	April 2019
Number of Employed Clients/Non-Clients	60	52
Number Employed 0-91 Days with Firm	1	0
Number Employed 92-365 Days with Firm	6	3
Number Employed 366+ Days with Firm	53	49
Associated Apple Health Care Clients	106	98
Family Medical/Pregnant Women	3	2
Children's Medical and SCHIP	71	64
New Adult	26	26
Persons with Disabilities	5	4
Other Coverage	1	2
Monthly Medical and MH Expenditures - All Funds	\$30,072	\$27,795
General Fund-Federal	\$21,156	\$19,900
General Fund-State and Other Sources	\$8,917	\$7,895

#### **476. EASTSIDE FOR HIRE**

### Clients and non-clients with dependents with Apple Health Care coverage, by type of coverage

Associated Apple Health Care clients and estimated medical and mental health expenditures PREPARED BY: DSHS Research and Data Analysis Division, September 2019

# Employed Apple Health Care (AHC) clients and their AHC-covered dependents

	January 2019	April 2019
Number of Employed Clients	44	45
Number Employed 0-91 Days with Firm	0	3
Number Employed 92-365 Days with Firm	4	2
Number Employed 366+ Days with Firm	40	40
Associated Apple Health Care Clients	144	157
Family Medical/Pregnant Women	12	9
Children's Medical and SCHIP	88	98
New Adult	41	47
Persons with Disabilities	2	2
Other Coverage	1	1
Monthly Medical and MH Expenditures - All Funds	\$42,210	\$45,390
General Fund-Federal	\$29,924	\$32,815
General Fund-State and Other Sources	\$12,286	\$12,575

# Non-client individuals with dependents with Apple Health Care coverage

	January 2019	April 2019
Number of Employed Non-Clients	11	12
Number Employed 0-91 Days with Firm	0	0
Number Employed 92-365 Days with Firm	0	0
Number Employed 366+ Days with Firm	11	12
Associated Apple Health Care Clients	33	31
Family Medical/Pregnant Women	2	2
Children's Medical and SCHIP	29	27
New Adult	2	2
Persons with Disabilities	0	0
Other Coverage	0	0
Monthly Medical and MH Expenditures - All Funds	\$7,122	\$6,756
General Fund-Federal	\$3,995	\$3,812
General Fund-State and Other Sources	\$3,127	\$2,944

# **TOTAL**

	January 2019	April 2019
Number of Employed Clients/Non-Clients	55	57
Number Employed 0-91 Days with Firm	0	3
Number Employed 92-365 Days with Firm	4	2
Number Employed 366+ Days with Firm	51	52
Associated Apple Health Care Clients	177	188
Family Medical/Pregnant Women	14	11
Children's Medical and SCHIP	117	125
New Adult	43	49
Persons with Disabilities	2	2
Other Coverage	1	1
Monthly Medical and MH Expenditures - All Funds	\$49,332	\$52,146
General Fund-Federal	\$33,919	\$36,627
General Fund-State and Other Sources	\$15,413	\$15,519

### 476. EPIC

### Clients and non-clients with dependents with Apple Health Care coverage, by type of coverage

Associated Apple Health Care clients and estimated medical and mental health expenditures PREPARED BY: DSHS Research and Data Analysis Division, September 2019

# Employed Apple Health Care (AHC) clients and their AHC-covered dependents

	January 2019	April 2019
Number of Employed Clients	26	28
Number Employed 0-91 Days with Firm	0	3
Number Employed 92-365 Days with Firm	10	5
Number Employed 366+ Days with Firm	16	20
Associated Apple Health Care Clients	66	73
Family Medical/Pregnant Women	5	6
Children's Medical and SCHIP	38	44
New Adult	23	23
Persons with Disabilities	0	0
Other Coverage	0	0
Monthly Medical and MH Expenditures - All Funds	\$19,618	\$21,171
General Fund-Federal	\$14,796	\$15,572
General Fund-State and Other Sources	\$4,822	\$5,598

# Non-client individuals with dependents with Apple Health Care coverage

	January 2019	April 2019
Number of Employed Non-Clients	30	28
Number Employed 0-91 Days with Firm	0	0
Number Employed 92-365 Days with Firm	3	3
Number Employed 366+ Days with Firm	27	25
Associated Apple Health Care Clients	43	42
Family Medical/Pregnant Women	0	0
Children's Medical and SCHIP	43	42
New Adult	0	0
Persons with Disabilities	0	0
Other Coverage	0	0
Monthly Medical and MH Expenditures - All Funds	\$7,772	\$7,617
General Fund-Federal	\$4,173	\$4,017
General Fund-State and Other Sources	\$3,599	\$3,600

# **TOTAL**

	January 2019	April 2019
Number of Employed Clients/Non-Clients	56	56
Number Employed 0-91 Days with Firm	0	3
Number Employed 92-365 Days with Firm	13	8
Number Employed 366+ Days with Firm	43	45
Associated Apple Health Care Clients	109	115
Family Medical/Pregnant Women	5	6
Children's Medical and SCHIP	81	86
New Adult	23	23
Persons with Disabilities	0	0
Other Coverage	0	0
Monthly Medical and MH Expenditures - All Funds	\$27,390	\$28,787
General Fund-Federal	\$18,969	\$19,589
General Fund-State and Other Sources	\$8,421	\$9,198

#### **476. GYMBOREE**

### Clients and non-clients with dependents with Apple Health Care coverage, by type of coverage

Associated Apple Health Care clients and estimated medical and mental health expenditures PREPARED BY: DSHS Research and Data Analysis Division, September 2019

# Employed Apple Health Care (AHC) clients and their AHC-covered dependents

	January 2019	April 2019
Number of Employed Clients	35	36
Number Employed 0-91 Days with Firm	4	1
Number Employed 92-365 Days with Firm	6	8
Number Employed 366+ Days with Firm	25	27
Associated Apple Health Care Clients	60	64
Family Medical/Pregnant Women	12	12
Children's Medical and SCHIP	30	31
New Adult	17	20
Persons with Disabilities	1	1
Other Coverage	0	0
Monthly Medical and MH Expenditures - All Funds	\$19,506	\$21,045
General Fund-Federal	\$13,439	\$14,859
General Fund-State and Other Sources	\$6,067	\$6,186

# Non-client individuals with dependents with Apple Health Care coverage

	January 2019	April 2019
Number of Employed Non-Clients	20	21
Number Employed 0-91 Days with Firm	0	0
Number Employed 92-365 Days with Firm	1	2
Number Employed 366+ Days with Firm	19	19
Associated Apple Health Care Clients	21	24
Family Medical/Pregnant Women	0	0
Children's Medical and SCHIP	21	24
New Adult	0	0
Persons with Disabilities	0	0
Other Coverage	0	0
Monthly Medical and MH Expenditures - All Funds	\$3,743	\$4,330
General Fund-Federal	\$2,158	\$2,347
General Fund-State and Other Sources	\$1,585	\$1,982

# **TOTAL**

	January 2019	April 2019
Number of Employed Clients/Non-Clients	55	57
Number Employed 0-91 Days with Firm	4	1
Number Employed 92-365 Days with Firm	7	10
Number Employed 366+ Days with Firm	44	46
Associated Apple Health Care Clients	81	88
Family Medical/Pregnant Women	12	12
Children's Medical and SCHIP	51	55
New Adult	17	20
Persons with Disabilities	1	1
Other Coverage	0	0
Monthly Medical and MH Expenditures - All Funds	\$23,249	\$25,374
General Fund-Federal	\$15,597	\$17,206
General Fund-State and Other Sources	\$7,652	\$8,168

#### 476. LINCARE

### Clients and non-clients with dependents with Apple Health Care coverage, by type of coverage

Associated Apple Health Care clients and estimated medical and mental health expenditures PREPARED BY: DSHS Research and Data Analysis Division, September 2019

# Employed Apple Health Care (AHC) clients and their AHC-covered dependents

	January 2019	April 2019
Number of Employed Clients	26	26
Number Employed 0-91 Days with Firm	2	2
Number Employed 92-365 Days with Firm	10	6
Number Employed 366+ Days with Firm	14	18
Associated Apple Health Care Clients	67	69
Family Medical/Pregnant Women	11	10
Children's Medical and SCHIP	38	39
New Adult	18	20
Persons with Disabilities	0	0
Other Coverage	0	0
Monthly Medical and MH Expenditures - All Funds	\$20,082	\$20,715
General Fund-Federal	\$13,944	\$14,694
General Fund-State and Other Sources	\$6,138	\$6,021

# Non-client individuals with dependents with Apple Health Care coverage

	January 2019	April 2019
Number of Employed Non-Clients	30	30
Number Employed 0-91 Days with Firm	0	0
Number Employed 92-365 Days with Firm	2	4
Number Employed 366+ Days with Firm	28	26
Associated Apple Health Care Clients	54	54
Family Medical/Pregnant Women	0	0
Children's Medical and SCHIP	52	54
New Adult	2	0
Persons with Disabilities	0	0
Other Coverage	0	0
Monthly Medical and MH Expenditures - All Funds	\$10,417	\$9,852
General Fund-Federal	\$5,668	\$5,030
General Fund-State and Other Sources	\$4,749	\$4,822

# **TOTAL**

	January 2019	April 2019
Number of Employed Clients/Non-Clients	56	56
Number Employed 0-91 Days with Firm	2	2
Number Employed 92-365 Days with Firm	12	10
Number Employed 366+ Days with Firm	42	44
Associated Apple Health Care Clients	121	123
Family Medical/Pregnant Women	11	10
Children's Medical and SCHIP	90	93
New Adult	20	20
Persons with Disabilities	0	0
Other Coverage	0	0
Monthly Medical and MH Expenditures - All Funds	\$30,499	\$30,567
General Fund-Federal	\$19,612	\$19,724
General Fund-State and Other Sources	\$10,887	\$10,843

#### 476. NIKE

### Clients and non-clients with dependents with Apple Health Care coverage, by type of coverage

Associated Apple Health Care clients and estimated medical and mental health expenditures PREPARED BY: DSHS Research and Data Analysis Division, September 2019

# Employed Apple Health Care (AHC) clients and their AHC-covered dependents

	January 2019	April 2019
Number of Employed Clients	48	43
Number Employed 0-91 Days with Firm	8	0
Number Employed 92-365 Days with Firm	3	6
Number Employed 366+ Days with Firm	37	37
Associated Apple Health Care Clients	63	54
Family Medical/Pregnant Women	7	7
Children's Medical and SCHIP	19	15
New Adult	37	32
Persons with Disabilities	0	0
Other Coverage	0	0
Monthly Medical and MH Expenditures - All Funds	\$23,553	\$20,562
General Fund-Federal	\$19,799	\$17,220
General Fund-State and Other Sources	\$3,754	\$3,343

# Non-client individuals with dependents with Apple Health Care coverage

	January 2019	April 2019
Number of Employed Non-Clients	11	10
Number Employed 0-91 Days with Firm	0	0
Number Employed 92-365 Days with Firm	1	0
Number Employed 366+ Days with Firm	10	10
Associated Apple Health Care Clients	18	17
Family Medical/Pregnant Women	0	0
Children's Medical and SCHIP	17	16
New Adult	1	1
Persons with Disabilities	0	0
Other Coverage	0	0
Monthly Medical and MH Expenditures - All Funds	\$3,518	\$3,335
General Fund-Federal	\$2,106	\$2,015
General Fund-State and Other Sources	\$1,412	\$1,320

# **TOTAL**

	January 2019	April 2019
Number of Employed Clients/Non-Clients	59	53
Number Employed 0-91 Days with Firm	8	0
Number Employed 92-365 Days with Firm	4	6
Number Employed 366+ Days with Firm	47	47
Associated Apple Health Care Clients	81	71
Family Medical/Pregnant Women	7	7
Children's Medical and SCHIP	36	31
New Adult	38	33
Persons with Disabilities	0	0
Other Coverage	0	0
Monthly Medical and MH Expenditures - All Funds	\$27,071	\$23,897
General Fund-Federal	\$21,906	\$19,234
General Fund-State and Other Sources	\$5,166	\$4,663

#### **476. RGIS INVENTORY**

### Clients and non-clients with dependents with Apple Health Care coverage, by type of coverage

Associated Apple Health Care clients and estimated medical and mental health expenditures PREPARED BY: DSHS Research and Data Analysis Division, September 2019

# Employed Apple Health Care (AHC) clients and their AHC-covered dependents

	January 2019	April 2019
Number of Employed Clients	48	50
Number Employed 0-91 Days with Firm	1	8
Number Employed 92-365 Days with Firm	13	6
Number Employed 366+ Days with Firm	34	36
Associated Apple Health Care Clients	74	76
Family Medical/Pregnant Women	6	6
Children's Medical and SCHIP	22	22
New Adult	45	46
Persons with Disabilities	1	2
Other Coverage	0	0
Monthly Medical and MH Expenditures - All Funds	\$27,605	\$29,305
General Fund-Federal	\$23,560	\$24,627
General Fund-State and Other Sources	\$4,045	\$4,679

# Non-client individuals with dependents with Apple Health Care coverage

	January 2019	April 2019
Number of Employed Non-Clients	7	7
Number Employed 0-91 Days with Firm	0	0
Number Employed 92-365 Days with Firm	0	0
Number Employed 366+ Days with Firm	7	7
Associated Apple Health Care Clients	8	7
Family Medical/Pregnant Women	0	0
Children's Medical and SCHIP	8	7
New Adult	0	0
Persons with Disabilities	0	0
Other Coverage	0	0
Monthly Medical and MH Expenditures - All Funds	\$1,465	\$1,282
General Fund-Federal	\$733	\$641
General Fund-State and Other Sources	\$733	\$641

# **TOTAL**

	January 2019	April 2019
Number of Employed Clients/Non-Clients	55	57
Number Employed 0-91 Days with Firm	1	8
Number Employed 92-365 Days with Firm	13	6
Number Employed 366+ Days with Firm	41	43
Associated Apple Health Care Clients	82	83
Family Medical/Pregnant Women	6	6
Children's Medical and SCHIP	30	29
New Adult	45	46
Persons with Disabilities	1	2
Other Coverage	0	0
Monthly Medical and MH Expenditures - All Funds	\$29,070	\$30,587
General Fund-Federal	\$24,292	\$25,268
General Fund-State and Other Sources	\$4,778	\$5,320

#### **476. SHERWIN WILLIAMS**

### Clients and non-clients with dependents with Apple Health Care coverage, by type of coverage

Associated Apple Health Care clients and estimated medical and mental health expenditures PREPARED BY: DSHS Research and Data Analysis Division, September 2019

# Employed Apple Health Care (AHC) clients and their AHC-covered dependents

	January 2019	April 2019
Number of Employed Clients	30	28
Number Employed 0-91 Days with Firm	1	2
Number Employed 92-365 Days with Firm	6	6
Number Employed 366+ Days with Firm	23	20
Associated Apple Health Care Clients	55	52
Family Medical/Pregnant Women	9	7
Children's Medical and SCHIP	20	22
New Adult	26	23
Persons with Disabilities	0	0
Other Coverage	0	0
Monthly Medical and MH Expenditures - All Funds	\$19,492	\$17,595
General Fund-Federal	\$15,384	\$13,785
General Fund-State and Other Sources	\$4,108	\$3,811

# Non-client individuals with dependents with Apple Health Care coverage

	January 2019	April 2019
Number of Employed Non-Clients	27	27
Number Employed 0-91 Days with Firm	0	0
Number Employed 92-365 Days with Firm	1	2
Number Employed 366+ Days with Firm	26	25
Associated Apple Health Care Clients	42	40
Family Medical/Pregnant Women	1	1
Children's Medical and SCHIP	40	38
New Adult	1	1
Persons with Disabilities	0	0
Other Coverage	0	0
Monthly Medical and MH Expenditures - All Funds	\$8,212	\$7,846
General Fund-Federal	\$4,375	\$4,192
General Fund-State and Other Sources	\$3,837	\$3,654

# **TOTAL**

	January 2019	April 2019
Number of Employed Clients/Non-Clients	57	55
Number Employed 0-91 Days with Firm	1	2
Number Employed 92-365 Days with Firm	7	8
Number Employed 366+ Days with Firm	49	45
Associated Apple Health Care Clients	97	92
Family Medical/Pregnant Women	10	8
Children's Medical and SCHIP	60	60
New Adult	27	24
Persons with Disabilities	0	0
Other Coverage	0	0
Monthly Medical and MH Expenditures - All Funds	\$27,704	\$25,441
General Fund-Federal	\$19,759	\$17,977
General Fund-State and Other Sources	\$7,946	\$7,465

#### 485. CHENEY SCHOOL DISTRICT

### Clients and non-clients with dependents with Apple Health Care coverage, by type of coverage

Associated Apple Health Care clients and estimated medical and mental health expenditures PREPARED BY: DSHS Research and Data Analysis Division, September 2019

# Employed Apple Health Care (AHC) clients and their AHC-covered dependents

	January 2019	April 2019
Number of Employed Clients	38	37
Number Employed 0-91 Days with Firm	3	0
Number Employed 92-365 Days with Firm	5	7
Number Employed 366+ Days with Firm	30	30
Associated Apple Health Care Clients	77	80
Family Medical/Pregnant Women	6	7
Children's Medical and SCHIP	38	41
New Adult	30	29
Persons with Disabilities	3	3
Other Coverage	0	0
Monthly Medical and MH Expenditures - All Funds	\$25,895	\$26,446
General Fund-Federal	\$19,452	\$19,511
General Fund-State and Other Sources	\$6,443	\$6,935

# Non-client individuals with dependents with Apple Health Care coverage

	January 2019	April 2019
Number of Employed Non-Clients	19	17
Number Employed 0-91 Days with Firm	0	0
Number Employed 92-365 Days with Firm	2	1
Number Employed 366+ Days with Firm	17	16
Associated Apple Health Care Clients	28	17
Family Medical/Pregnant Women	1	1
Children's Medical and SCHIP	27	16
New Adult	0	0
Persons with Disabilities	0	0
Other Coverage	0	0
Monthly Medical and MH Expenditures - All Funds	\$5,389	\$3,375
General Fund-Federal	\$2,721	\$1,713
General Fund-State and Other Sources	\$2,668	\$1,661

# **TOTAL**

	January 2019	April 2019
Number of Employed Clients/Non-Clients	57	54
Number Employed 0-91 Days with Firm	3	0
Number Employed 92-365 Days with Firm	7	8
Number Employed 366+ Days with Firm	47	46
Associated Apple Health Care Clients	105	97
Family Medical/Pregnant Women	7	8
Children's Medical and SCHIP	65	57
New Adult	30	29
Persons with Disabilities	3	3
Other Coverage	0	0
Monthly Medical and MH Expenditures - All Funds	\$31,284	\$29,821
General Fund-Federal	\$22,173	\$21,225
General Fund-State and Other Sources	\$9,111	\$8,596

#### **485. MARTHA & MARY REHAB**

### Clients and non-clients with dependents with Apple Health Care coverage, by type of coverage

Associated Apple Health Care clients and estimated medical and mental health expenditures PREPARED BY: DSHS Research and Data Analysis Division, September 2019

### Employed Apple Health Care (AHC) clients and their AHC-covered dependents

	January 2019	April 2019
Number of Employed Clients	37	33
Number Employed 0-91 Days with Firm	1	0
Number Employed 92-365 Days with Firm	9	7
Number Employed 366+ Days with Firm	27	26
Associated Apple Health Care Clients	77	70
Family Medical/Pregnant Women	12	12
Children's Medical and SCHIP	41	37
New Adult	22	19
Persons with Disabilities	1	2
Other Coverage	1	0
Monthly Medical and MH Expenditures - All Funds	\$23,504	\$21,977
General Fund-Federal	\$16,457	\$15,108
General Fund-State and Other Sources	\$7,047	\$6,869

# Non-client individuals with dependents with Apple Health Care coverage

	January 2019	April 2019
Number of Employed Non-Clients	21	20
Number Employed 0-91 Days with Firm	1	0
Number Employed 92-365 Days with Firm	3	3
Number Employed 366+ Days with Firm	17	17
Associated Apple Health Care Clients	26	24
Family Medical/Pregnant Women	1	0
Children's Medical and SCHIP	25	22
New Adult	0	1
Persons with Disabilities	0	1
Other Coverage	0	0
Monthly Medical and MH Expenditures - All Funds	\$5,023	\$5,368
General Fund-Federal	\$2,537	\$2,901
General Fund-State and Other Sources	\$2,485	\$2,467

# **TOTAL**

	January 2019	April 2019
Number of Employed Clients/Non-Clients	58	53
Number Employed 0-91 Days with Firm	2	0
Number Employed 92-365 Days with Firm	12	10
Number Employed 366+ Days with Firm	44	43
Associated Apple Health Care Clients	103	94
Family Medical/Pregnant Women	13	12
Children's Medical and SCHIP	66	59
New Adult	22	20
Persons with Disabilities	1	3
Other Coverage	1	0
Monthly Medical and MH Expenditures - All Funds	\$28,527	\$27,345
General Fund-Federal	\$18,994	\$18,009
General Fund-State and Other Sources	\$9,533	\$9,336

#### 485. MCMENAMINS

### Clients and non-clients with dependents with Apple Health Care coverage, by type of coverage

Associated Apple Health Care clients and estimated medical and mental health expenditures PREPARED BY: DSHS Research and Data Analysis Division, September 2019

# Employed Apple Health Care (AHC) clients and their AHC-covered dependents

	January 2019	April 2019
Number of Employed Clients	30	30
Number Employed 0-91 Days with Firm	0	3
Number Employed 92-365 Days with Firm	14	8
Number Employed 366+ Days with Firm	16	19
Associated Apple Health Care Clients	59	63
Family Medical/Pregnant Women	10	11
Children's Medical and SCHIP	27	31
New Adult	21	21
Persons with Disabilities	1	0
Other Coverage	0	0
Monthly Medical and MH Expenditures - All Funds	\$20,039	\$20,339
General Fund-Federal	\$14,573	\$14,723
General Fund-State and Other Sources	\$5,466	\$5,616

# Non-client individuals with dependents with Apple Health Care coverage

	January 2019	April 2019
Number of Employed Non-Clients	25	26
Number Employed 0-91 Days with Firm	0	0
Number Employed 92-365 Days with Firm	2	2
Number Employed 366+ Days with Firm	23	24
Associated Apple Health Care Clients	33	30
Family Medical/Pregnant Women	1	0
Children's Medical and SCHIP	31	30
New Adult	1	0
Persons with Disabilities	0	0
Other Coverage	0	0
Monthly Medical and MH Expenditures - All Funds	\$6,526	\$5,438
General Fund-Federal	\$3,636	\$2,875
General Fund-State and Other Sources	\$2,890	\$2,563

# **TOTAL**

	January 2019	April 2019
Number of Employed Clients/Non-Clients	55	56
Number Employed 0-91 Days with Firm	0	3
Number Employed 92-365 Days with Firm	16	10
Number Employed 366+ Days with Firm	39	43
Associated Apple Health Care Clients	92	93
Family Medical/Pregnant Women	11	11
Children's Medical and SCHIP	58	61
New Adult	22	21
Persons with Disabilities	1	0
Other Coverage	0	0
Monthly Medical and MH Expenditures - All Funds	\$26,566	\$25,776
General Fund-Federal	\$18,209	\$17,598
General Fund-State and Other Sources	\$8,356	\$8,178

#### **485. UMPQUA BANK**

### Clients and non-clients with dependents with Apple Health Care coverage, by type of coverage

Associated Apple Health Care clients and estimated medical and mental health expenditures PREPARED BY: DSHS Research and Data Analysis Division, September 2019

# Employed Apple Health Care (AHC) clients and their AHC-covered dependents

	January 2019	April 2019
Number of Employed Clients	16	13
Number Employed 0-91 Days with Firm	1	0
Number Employed 92-365 Days with Firm	4	4
Number Employed 366+ Days with Firm	11	9
Associated Apple Health Care Clients	50	40
Family Medical/Pregnant Women	5	5
Children's Medical and SCHIP	31	24
New Adult	14	11
Persons with Disabilities	0	0
Other Coverage	0	0
Monthly Medical and MH Expenditures - All Funds	\$14,252	\$11,633
General Fund-Federal	\$10,214	\$8,202
General Fund-State and Other Sources	\$4,038	\$3,432

# Non-client individuals with dependents with Apple Health Care coverage

	January 2019	April 2019
Number of Employed Non-Clients	41	41
Number Employed 0-91 Days with Firm	0	0
Number Employed 92-365 Days with Firm	5	4
Number Employed 366+ Days with Firm	36	37
Associated Apple Health Care Clients	95	89
Family Medical/Pregnant Women	1	1
Children's Medical and SCHIP	90	84
New Adult	2	2
Persons with Disabilities	2	2
Other Coverage	0	0
Monthly Medical and MH Expenditures - All Funds	\$19,492	\$18,402
General Fund-Federal	\$10,518	\$9,948
General Fund-State and Other Sources	\$8,973	\$8,455

# **TOTAL**

	January 2019	April 2019
Number of Employed Clients/Non-Clients	57	54
Number Employed 0-91 Days with Firm	1	0
Number Employed 92-365 Days with Firm	9	8
Number Employed 366+ Days with Firm	47	46
Associated Apple Health Care Clients	145	129
Family Medical/Pregnant Women	6	6
Children's Medical and SCHIP	121	108
New Adult	16	13
Persons with Disabilities	2	2
Other Coverage	0	0
Monthly Medical and MH Expenditures - All Funds	\$33,743	\$30,035
General Fund-Federal	\$20,732	\$18,149
General Fund-State and Other Sources	\$13,011	\$11,886

#### 489. ATLAS STAFFING

### Clients and non-clients with dependents with Apple Health Care coverage, by type of coverage

Associated Apple Health Care clients and estimated medical and mental health expenditures PREPARED BY: DSHS Research and Data Analysis Division, September 2019

# Employed Apple Health Care (AHC) clients and their AHC-covered dependents

	January 2019	April 2019
Number of Employed Clients	43	39
Number Employed 0-91 Days with Firm	4	11
Number Employed 92-365 Days with Firm	24	15
Number Employed 366+ Days with Firm	15	13
Associated Apple Health Care Clients	87	86
Family Medical/Pregnant Women	10	14
Children's Medical and SCHIP	36	40
New Adult	41	31
Persons with Disabilities	0	1
Other Coverage	0	0
Monthly Medical and MH Expenditures - All Funds	\$29,652	\$28,569
General Fund-Federal	\$23,716	\$21,006
General Fund-State and Other Sources	\$5,936	\$7,563

# Non-client individuals with dependents with Apple Health Care coverage

	January 2019	April 2019
Number of Employed Non-Clients	13	15
Number Employed 0-91 Days with Firm	0	1
Number Employed 92-365 Days with Firm	4	5
Number Employed 366+ Days with Firm	9	9
Associated Apple Health Care Clients	29	30
Family Medical/Pregnant Women	0	0
Children's Medical and SCHIP	28	29
New Adult	1	1
Persons with Disabilities	0	0
Other Coverage	0	0
Monthly Medical and MH Expenditures - All Funds	\$5,580	\$5,763
General Fund-Federal	\$3,007	\$3,098
General Fund-State and Other Sources	\$2,573	\$2,664

# **TOTAL**

	January 2019	April 2019
Number of Employed Clients/Non-Clients	56	54
Number Employed 0-91 Days with Firm	4	12
Number Employed 92-365 Days with Firm	28	20
Number Employed 366+ Days with Firm	24	22
Associated Apple Health Care Clients	116	116
Family Medical/Pregnant Women	10	14
Children's Medical and SCHIP	64	69
New Adult	42	32
Persons with Disabilities	0	1
Other Coverage	0	0
Monthly Medical and MH Expenditures - All Funds	\$35,231	\$34,332
General Fund-Federal	\$26,722	\$24,105
General Fund-State and Other Sources	\$8,509	\$10,227

#### 489. BATTLE GROUND SCHOOL DISTRICT

### Clients and non-clients with dependents with Apple Health Care coverage, by type of coverage

Associated Apple Health Care clients and estimated medical and mental health expenditures PREPARED BY: DSHS Research and Data Analysis Division, September 2019

### Employed Apple Health Care (AHC) clients and their AHC-covered dependents

	January 2019	April 2019
Number of Employed Clients	29	29
Number Employed 0-91 Days with Firm	1	0
Number Employed 92-365 Days with Firm	5	5
Number Employed 366+ Days with Firm	23	24
Associated Apple Health Care Clients	60	65
Family Medical/Pregnant Women	6	7
Children's Medical and SCHIP	30	32
New Adult	23	25
Persons with Disabilities	0	0
Other Coverage	1	1
Monthly Medical and MH Expenditures - All Funds	\$18,951	\$20,684
General Fund-Federal	\$14,418	\$15,692
General Fund-State and Other Sources	\$4,533	\$4,992

# Non-client individuals with dependents with Apple Health Care coverage

	January 2019	April 2019
Number of Employed Non-Clients	27	25
Number Employed 0-91 Days with Firm	0	0
Number Employed 92-365 Days with Firm	2	1
Number Employed 366+ Days with Firm	25	24
Associated Apple Health Care Clients	42	34
Family Medical/Pregnant Women	0	0
Children's Medical and SCHIP	41	34
New Adult	1	0
Persons with Disabilities	0	0
Other Coverage	0	0
Monthly Medical and MH Expenditures - All Funds	\$7,829	\$6,133
General Fund-Federal	\$4,496	\$3,327
General Fund-State and Other Sources	\$3,333	\$2,806

# **TOTAL**

	January 2019	April 2019
Number of Employed Clients/Non-Clients	56	54
Number Employed 0-91 Days with Firm	1	0
Number Employed 92-365 Days with Firm	7	6
Number Employed 366+ Days with Firm	48	48
Associated Apple Health Care Clients	102	99
Family Medical/Pregnant Women	6	7
Children's Medical and SCHIP	71	66
New Adult	24	25
Persons with Disabilities	0	0
Other Coverage	1	1
Monthly Medical and MH Expenditures - All Funds	\$26,780	\$26,816
General Fund-Federal	\$18,914	\$19,019
General Fund-State and Other Sources	\$7,866	\$7,798

#### **489. HERTZ**

### Clients and non-clients with dependents with Apple Health Care coverage, by type of coverage

Associated Apple Health Care clients and estimated medical and mental health expenditures PREPARED BY: DSHS Research and Data Analysis Division, September 2019

# Employed Apple Health Care (AHC) clients and their AHC-covered dependents

	January 2019	April 2019
Number of Employed Clients	38	39
Number Employed 0-91 Days with Firm	0	3
Number Employed 92-365 Days with Firm	10	6
Number Employed 366+ Days with Firm	28	30
Associated Apple Health Care Clients	98	113
Family Medical/Pregnant Women	6	8
Children's Medical and SCHIP	53	64
New Adult	38	41
Persons with Disabilities	1	0
Other Coverage	0	0
Monthly Medical and MH Expenditures - All Funds	\$30,482	\$33,872
General Fund-Federal	\$23,480	\$25,826
General Fund-State and Other Sources	\$7,001	\$8,046

# Non-client individuals with dependents with Apple Health Care coverage

	January 2019	April 2019
Number of Employed Non-Clients	18	15
Number Employed 0-91 Days with Firm	0	0
Number Employed 92-365 Days with Firm	3	1
Number Employed 366+ Days with Firm	15	14
Associated Apple Health Care Clients	33	24
Family Medical/Pregnant Women	2	1
Children's Medical and SCHIP	31	23
New Adult	0	0
Persons with Disabilities	0	0
Other Coverage	0	0
Monthly Medical and MH Expenditures - All Funds	\$6,469	\$4,582
General Fund-Federal	\$3,386	\$2,525
General Fund-State and Other Sources	\$3,082	\$2,056

# **TOTAL**

	January 2019	April 2019
Number of Employed Clients/Non-Clients	56	54
Number Employed 0-91 Days with Firm	0	3
Number Employed 92-365 Days with Firm	13	7
Number Employed 366+ Days with Firm	43	44
Associated Apple Health Care Clients	131	137
Family Medical/Pregnant Women	8	9
Children's Medical and SCHIP	84	87
New Adult	38	41
Persons with Disabilities	1	0
Other Coverage	0	0
Monthly Medical and MH Expenditures - All Funds	\$36,950	\$38,453
General Fund-Federal	\$26,866	\$28,351
General Fund-State and Other Sources	\$10,084	\$10,102

#### 489. SWIFT TRANSPORTATION

### Clients and non-clients with dependents with Apple Health Care coverage, by type of coverage

Associated Apple Health Care clients and estimated medical and mental health expenditures PREPARED BY: DSHS Research and Data Analysis Division, September 2019

### Employed Apple Health Care (AHC) clients and their AHC-covered dependents

	January 2019	April 2019
Number of Employed Clients	26	29
Number Employed 0-91 Days with Firm	2	2
Number Employed 92-365 Days with Firm	4	6
Number Employed 366+ Days with Firm	20	21
Associated Apple Health Care Clients	65	69
Family Medical/Pregnant Women	7	6
Children's Medical and SCHIP	27	28
New Adult	30	34
Persons with Disabilities	1	1
Other Coverage	0	0
Monthly Medical and MH Expenditures - All Funds	\$22,560	\$24,096
General Fund-Federal	\$17,785	\$19,420
General Fund-State and Other Sources	\$4,775	\$4,676

# Non-client individuals with dependents with Apple Health Care coverage

	January 2019	April 2019
Number of Employed Non-Clients	28	27
Number Employed 0-91 Days with Firm	1	0
Number Employed 92-365 Days with Firm	3	3
Number Employed 366+ Days with Firm	24	24
Associated Apple Health Care Clients	82	78
Family Medical/Pregnant Women	4	3
Children's Medical and SCHIP	77	75
New Adult	1	0
Persons with Disabilities	0	0
Other Coverage	0	0
Monthly Medical and MH Expenditures - All Funds	\$16,173	\$14,901
General Fund-Federal	\$8,503	\$7,650
General Fund-State and Other Sources	\$7,671	\$7,251

# **TOTAL**

	January 2019	April 2019
Number of Employed Clients/Non-Clients	54	56
Number Employed 0-91 Days with Firm	3	2
Number Employed 92-365 Days with Firm	7	9
Number Employed 366+ Days with Firm	44	45
Associated Apple Health Care Clients	147	147
Family Medical/Pregnant Women	11	9
Children's Medical and SCHIP	104	103
New Adult	31	34
Persons with Disabilities	1	1
Other Coverage	0	0
Monthly Medical and MH Expenditures - All Funds	\$38,733	\$38,998
General Fund-Federal	\$26,288	\$27,070
General Fund-State and Other Sources	\$12,446	\$11,927

#### **493. G2 SECURE**

### Clients and non-clients with dependents with Apple Health Care coverage, by type of coverage

Associated Apple Health Care clients and estimated medical and mental health expenditures PREPARED BY: DSHS Research and Data Analysis Division, September 2019

# Employed Apple Health Care (AHC) clients and their AHC-covered dependents

	January 2019	April 2019
Number of Employed Clients	35	28
Number Employed 0-91 Days with Firm	0	0
Number Employed 92-365 Days with Firm	11	4
Number Employed 366+ Days with Firm	24	24
Associated Apple Health Care Clients	109	98
Family Medical/Pregnant Women	7	4
Children's Medical and SCHIP	71	63
New Adult	29	29
Persons with Disabilities	2	2
Other Coverage	0	0
Monthly Medical and MH Expenditures - All Funds	\$30,410	\$27,625
General Fund-Federal	\$21,436	\$20,101
General Fund-State and Other Sources	\$8,974	\$7,525

# Non-client individuals with dependents with Apple Health Care coverage

	January 2019	April 2019
Number of Employed Non-Clients	22	24
Number Employed 0-91 Days with Firm	0	0
Number Employed 92-365 Days with Firm	2	3
Number Employed 366+ Days with Firm	20	21
Associated Apple Health Care Clients	48	47
Family Medical/Pregnant Women	2	1
Children's Medical and SCHIP	45	45
New Adult	1	1
Persons with Disabilities	0	0
Other Coverage	0	0
Monthly Medical and MH Expenditures - All Funds	\$9,420	\$8,944
General Fund-Federal	\$4,913	\$4,566
General Fund-State and Other Sources	\$4,507	\$4,378

# **TOTAL**

	January 2019	April 2019
Number of Employed Clients/Non-Clients	57	52
Number Employed 0-91 Days with Firm	0	0
Number Employed 92-365 Days with Firm	13	7
Number Employed 366+ Days with Firm	44	45
Associated Apple Health Care Clients	157	145
Family Medical/Pregnant Women	9	5
Children's Medical and SCHIP	116	108
New Adult	30	30
Persons with Disabilities	2	2
Other Coverage	0	0
Monthly Medical and MH Expenditures - All Funds	\$39,831	\$36,569
General Fund-Federal	\$26,350	\$24,667
General Fund-State and Other Sources	\$13,481	\$11,902

#### **493. PROLIANCE SURGEONS**

### Clients and non-clients with dependents with Apple Health Care coverage, by type of coverage

Associated Apple Health Care clients and estimated medical and mental health expenditures PREPARED BY: DSHS Research and Data Analysis Division, September 2019

# Employed Apple Health Care (AHC) clients and their AHC-covered dependents

	January 2019	April 2019
Number of Employed Clients	20	23
Number Employed 0-91 Days with Firm	2	3
Number Employed 92-365 Days with Firm	4	3
Number Employed 366+ Days with Firm	14	17
Associated Apple Health Care Clients	48	50
Family Medical/Pregnant Women	5	7
Children's Medical and SCHIP	30	30
New Adult	12	12
Persons with Disabilities	0	0
Other Coverage	1	1
Monthly Medical and MH Expenditures - All Funds	\$13,537	\$14,445
General Fund-Federal	\$9,300	\$9,754
General Fund-State and Other Sources	\$4,237	\$4,691

# Non-client individuals with dependents with Apple Health Care coverage

	January 2019	April 2019
Number of Employed Non-Clients	33	33
Number Employed 0-91 Days with Firm	1	1
Number Employed 92-365 Days with Firm	0	2
Number Employed 366+ Days with Firm	32	30
Associated Apple Health Care Clients	50	53
Family Medical/Pregnant Women	0	0
Children's Medical and SCHIP	50	53
New Adult	0	0
Persons with Disabilities	0	0
Other Coverage	0	0
Monthly Medical and MH Expenditures - All Funds	\$9,044	\$9,584
General Fund-Federal	\$4,835	\$5,131
General Fund-State and Other Sources	\$4,209	\$4,453

# **TOTAL**

	January 2019	April 2019
Number of Employed Clients/Non-Clients	53	56
Number Employed 0-91 Days with Firm	3	4
Number Employed 92-365 Days with Firm	4	5
Number Employed 366+ Days with Firm	46	47
Associated Apple Health Care Clients	98	103
Family Medical/Pregnant Women	5	7
Children's Medical and SCHIP	80	83
New Adult	12	12
Persons with Disabilities	0	0
Other Coverage	1	1
Monthly Medical and MH Expenditures - All Funds	\$22,582	\$24,029
General Fund-Federal	\$14,135	\$14,885
General Fund-State and Other Sources	\$8,447	\$9,144

#### **495. ARC OF SPOKANE**

### Clients and non-clients with dependents with Apple Health Care coverage, by type of coverage

Associated Apple Health Care clients and estimated medical and mental health expenditures PREPARED BY: DSHS Research and Data Analysis Division, September 2019

# Employed Apple Health Care (AHC) clients and their AHC-covered dependents

	January 2019	April 2019
Number of Employed Clients	41	37
Number Employed 0-91 Days with Firm	2	0
Number Employed 92-365 Days with Firm	10	9
Number Employed 366+ Days with Firm	29	28
Associated Apple Health Care Clients	78	71
Family Medical/Pregnant Women	9	7
Children's Medical and SCHIP	35	33
New Adult	20	17
Persons with Disabilities	14	14
Other Coverage	0	0
Monthly Medical and MH Expenditures - All Funds	\$30,743	\$28,114
General Fund-Federal	\$19,708	\$17,743
General Fund-State and Other Sources	\$11,035	\$10,371

# Non-client individuals with dependents with Apple Health Care coverage

	January 2019	April 2019
Number of Employed Non-Clients	16	14
Number Employed 0-91 Days with Firm	0	1
Number Employed 92-365 Days with Firm	2	0
Number Employed 366+ Days with Firm	14	13
Associated Apple Health Care Clients	20	20
Family Medical/Pregnant Women	0	0
Children's Medical and SCHIP	20	19
New Adult	0	1
Persons with Disabilities	0	0
Other Coverage	0	0
Monthly Medical and MH Expenditures - All Funds	\$3,625	\$3,894
General Fund-Federal	\$1,917	\$2,268
General Fund-State and Other Sources	\$1,708	\$1,626

# **TOTAL**

	January 2019	April 2019
Number of Employed Clients/Non-Clients	57	51
Number Employed 0-91 Days with Firm	2	1
Number Employed 92-365 Days with Firm	12	9
Number Employed 366+ Days with Firm	43	41
Associated Apple Health Care Clients	98	91
Family Medical/Pregnant Women	9	7
Children's Medical and SCHIP	55	52
New Adult	20	18
Persons with Disabilities	14	14
Other Coverage	0	0
Monthly Medical and MH Expenditures - All Funds	\$34,369	\$32,008
General Fund-Federal	\$21,625	\$20,011
General Fund-State and Other Sources	\$12,744	\$11,997

#### **495. COMFORT KEEPERS**

### Clients and non-clients with dependents with Apple Health Care coverage, by type of coverage

Associated Apple Health Care clients and estimated medical and mental health expenditures PREPARED BY: DSHS Research and Data Analysis Division, September 2019

# Employed Apple Health Care (AHC) clients and their AHC-covered dependents

	January 2019	April 2019
Number of Employed Clients	46	44
Number Employed 0-91 Days with Firm	5	3
Number Employed 92-365 Days with Firm	16	12
Number Employed 366+ Days with Firm	25	29
Associated Apple Health Care Clients	89	76
Family Medical/Pregnant Women	11	9
Children's Medical and SCHIP	48	38
New Adult	30	29
Persons with Disabilities	0	0
Other Coverage	0	0
Monthly Medical and MH Expenditures - All Funds	\$27,334	\$24,144
General Fund-Federal	\$20,172	\$18,360
General Fund-State and Other Sources	\$7,162	\$5,784

# Non-client individuals with dependents with Apple Health Care coverage

	January 2019	April 2019
Number of Employed Non-Clients	9	9
Number Employed 0-91 Days with Firm	0	0
Number Employed 92-365 Days with Firm	0	0
Number Employed 366+ Days with Firm	9	9
Associated Apple Health Care Clients	7	7
Family Medical/Pregnant Women	0	0
Children's Medical and SCHIP	7	7
New Adult	0	0
Persons with Disabilities	0	0
Other Coverage	0	0
Monthly Medical and MH Expenditures - All Funds	\$1,282	\$1,282
General Fund-Federal	\$641	\$641
General Fund-State and Other Sources	\$641	\$641

# **TOTAL**

	January 2019	April 2019
Number of Employed Clients/Non-Clients	55	53
Number Employed 0-91 Days with Firm	5	3
Number Employed 92-365 Days with Firm	16	12
Number Employed 366+ Days with Firm	34	38
Associated Apple Health Care Clients	96	83
Family Medical/Pregnant Women	11	9
Children's Medical and SCHIP	55	45
New Adult	30	29
Persons with Disabilities	0	0
Other Coverage	0	0
Monthly Medical and MH Expenditures - All Funds	\$28,616	\$25,425
General Fund-Federal	\$20,813	\$19,001
General Fund-State and Other Sources	\$7,803	\$6,425

#### **495. NAPA AUTO PARTS**

### Clients and non-clients with dependents with Apple Health Care coverage, by type of coverage

Associated Apple Health Care clients and estimated medical and mental health expenditures PREPARED BY: DSHS Research and Data Analysis Division, September 2019

# Employed Apple Health Care (AHC) clients and their AHC-covered dependents

	January 2019	April 2019
Number of Employed Clients	36	32
Number Employed 0-91 Days with Firm	0	2
Number Employed 92-365 Days with Firm	7	4
Number Employed 366+ Days with Firm	29	26
Associated Apple Health Care Clients	70	61
Family Medical/Pregnant Women	5	4
Children's Medical and SCHIP	28	22
New Adult	36	34
Persons with Disabilities	1	1
Other Coverage	0	0
Monthly Medical and MH Expenditures - All Funds	\$24,537	\$22,090
General Fund-Federal	\$20,100	\$18,417
General Fund-State and Other Sources	\$4,436	\$3,673

# Non-client individuals with dependents with Apple Health Care coverage

	January 2019	April 2019
Number of Employed Non-Clients	18	22
Number Employed 0-91 Days with Firm	1	0
Number Employed 92-365 Days with Firm	1	1
Number Employed 366+ Days with Firm	16	21
Associated Apple Health Care Clients	26	31
Family Medical/Pregnant Women	1	1
Children's Medical and SCHIP	22	28
New Adult	2	2
Persons with Disabilities	1	0
Other Coverage	0	0
Monthly Medical and MH Expenditures - All Funds	\$6,236	\$6,419
General Fund-Federal	\$3,656	\$3,826
General Fund-State and Other Sources	\$2,580	\$2,594

# **TOTAL**

	January 2019	April 2019
Number of Employed Clients/Non-Clients	54	54
Number Employed 0-91 Days with Firm	1	2
Number Employed 92-365 Days with Firm	8	5
Number Employed 366+ Days with Firm	45	47
Associated Apple Health Care Clients	96	92
Family Medical/Pregnant Women	6	5
Children's Medical and SCHIP	50	50
New Adult	38	36
Persons with Disabilities	2	1
Other Coverage	0	0
Monthly Medical and MH Expenditures - All Funds	\$30,772	\$28,509
General Fund-Federal	\$23,756	\$22,243
General Fund-State and Other Sources	\$7,016	\$6,266

#### **498. ANOTHER OPTION**

# Clients and non-clients with dependents with Apple Health Care coverage, by type of coverage

Associated Apple Health Care clients and estimated medical and mental health expenditures PREPARED BY: DSHS Research and Data Analysis Division, September 2019

# Employed Apple Health Care (AHC) clients and their AHC-covered dependents

	January 2019	April 2019
Number of Employed Clients	42	41
Number Employed 0-91 Days with Firm	4	2
Number Employed 92-365 Days with Firm	4	9
Number Employed 366+ Days with Firm	34	30
Associated Apple Health Care Clients	100	92
Family Medical/Pregnant Women	7	5
Children's Medical and SCHIP	52	46
New Adult	38	38
Persons with Disabilities	2	2
Other Coverage	1	1
Monthly Medical and MH Expenditures - All Funds	\$31,391	\$29,385
General Fund-Federal	\$23,864	\$22,861
General Fund-State and Other Sources	\$7,527	\$6,524

# Non-client individuals with dependents with Apple Health Care coverage

	January 2019	April 2019
Number of Employed Non-Clients	11	13
Number Employed 0-91 Days with Firm	0	2
Number Employed 92-365 Days with Firm	2	1
Number Employed 366+ Days with Firm	9	10
Associated Apple Health Care Clients	20	17
Family Medical/Pregnant Women	1	0
Children's Medical and SCHIP	19	17
New Adult	0	0
Persons with Disabilities	0	0
Other Coverage	0	0
Monthly Medical and MH Expenditures - All Funds	\$3,933	\$3,113
General Fund-Federal	\$1,967	\$1,557
General Fund-State and Other Sources	\$1,967	\$1,557

# **TOTAL**

	January 2019	April 2019
Number of Employed Clients/Non-Clients	53	54
Number Employed 0-91 Days with Firm	4	4
Number Employed 92-365 Days with Firm	6	10
Number Employed 366+ Days with Firm	43	40
Associated Apple Health Care Clients	120	109
Family Medical/Pregnant Women	8	5
Children's Medical and SCHIP	71	63
New Adult	38	38
Persons with Disabilities	2	2
Other Coverage	1	1
Monthly Medical and MH Expenditures - All Funds	\$35,324	\$32,498
General Fund-Federal	\$25,831	\$24,418
General Fund-State and Other Sources	\$9,493	\$8,080

#### **498. GREEN ACRE FARMS INC**

# Clients and non-clients with dependents with Apple Health Care coverage, by type of coverage

Associated Apple Health Care clients and estimated medical and mental health expenditures PREPARED BY: DSHS Research and Data Analysis Division, September 2019

### Employed Apple Health Care (AHC) clients and their AHC-covered dependents

	January 2019	April 2019
Number of Employed Clients	17	18
Number Employed 0-91 Days with Firm	0	2
Number Employed 92-365 Days with Firm	6	3
Number Employed 366+ Days with Firm	11	13
Associated Apple Health Care Clients	41	44
Family Medical/Pregnant Women	0	1
Children's Medical and SCHIP	17	20
New Adult	23	22
Persons with Disabilities	1	1
Other Coverage	0	0
Monthly Medical and MH Expenditures - All Funds	\$14,390	\$14,818
General Fund-Federal	\$12,182	\$12,009
General Fund-State and Other Sources	\$2,208	\$2,809

# Non-client individuals with dependents with Apple Health Care coverage

	January 2019	April 2019
Number of Employed Non-Clients	38	34
Number Employed 0-91 Days with Firm	0	2
Number Employed 92-365 Days with Firm	4	3
Number Employed 366+ Days with Firm	34	29
Associated Apple Health Care Clients	65	53
Family Medical/Pregnant Women	1	1
Children's Medical and SCHIP	64	51
New Adult	0	1
Persons with Disabilities	0	0
Other Coverage	0	0
Monthly Medical and MH Expenditures - All Funds	\$11,878	\$10,069
General Fund-Federal	\$6,077	\$5,399
General Fund-State and Other Sources	\$5,801	\$4,671

# **TOTAL**

	January 2019	April 2019
Number of Employed Clients/Non-Clients	55	52
Number Employed 0-91 Days with Firm	0	4
Number Employed 92-365 Days with Firm	10	6
Number Employed 366+ Days with Firm	45	42
Associated Apple Health Care Clients	106	97
Family Medical/Pregnant Women	1	2
Children's Medical and SCHIP	81	71
New Adult	23	23
Persons with Disabilities	1	1
Other Coverage	0	0
Monthly Medical and MH Expenditures - All Funds	\$26,268	\$24,887
General Fund-Federal	\$18,259	\$17,407
General Fund-State and Other Sources	\$8,009	\$7,479

#### **498. RENT A CENTER**

### Clients and non-clients with dependents with Apple Health Care coverage, by type of coverage

Associated Apple Health Care clients and estimated medical and mental health expenditures PREPARED BY: DSHS Research and Data Analysis Division, September 2019

# Employed Apple Health Care (AHC) clients and their AHC-covered dependents

	January 2019	April 2019
Number of Employed Clients	21	18
Number Employed 0-91 Days with Firm	0	1
Number Employed 92-365 Days with Firm	6	4
Number Employed 366+ Days with Firm	15	13
Associated Apple Health Care Clients	51	57
Family Medical/Pregnant Women	2	2
Children's Medical and SCHIP	27	34
New Adult	22	21
Persons with Disabilities	0	0
Other Coverage	0	0
Monthly Medical and MH Expenditures - All Funds	\$15,790	\$16,620
General Fund-Federal	\$12,665	\$12,864
General Fund-State and Other Sources	\$3,125	\$3,757

# Non-client individuals with dependents with Apple Health Care coverage

	January 2019	April 2019
Number of Employed Non-Clients	33	35
Number Employed 0-91 Days with Firm	1	0
Number Employed 92-365 Days with Firm	1	2
Number Employed 366+ Days with Firm	31	33
Associated Apple Health Care Clients	63	67
Family Medical/Pregnant Women	2	2
Children's Medical and SCHIP	60	65
New Adult	1	0
Persons with Disabilities	0	0
Other Coverage	0	0
Monthly Medical and MH Expenditures - All Funds	\$12,301	\$12,774
General Fund-Federal	\$6,497	\$6,491
General Fund-State and Other Sources	\$5,803	\$6,283

# **TOTAL**

	January 2019	April 2019
Number of Employed Clients/Non-Clients	54	53
Number Employed 0-91 Days with Firm	1	1
Number Employed 92-365 Days with Firm	7	6
Number Employed 366+ Days with Firm	46	46
Associated Apple Health Care Clients	114	124
Family Medical/Pregnant Women	4	4
Children's Medical and SCHIP	87	99
New Adult	23	21
Persons with Disabilities	0	0
Other Coverage	0	0
Monthly Medical and MH Expenditures - All Funds	\$28,091	\$29,394
General Fund-Federal	\$19,163	\$19,355
General Fund-State and Other Sources	\$8,928	\$10,040

#### 498. SKOOKUM EDUCATIONAL

### Clients and non-clients with dependents with Apple Health Care coverage, by type of coverage

Associated Apple Health Care clients and estimated medical and mental health expenditures PREPARED BY: DSHS Research and Data Analysis Division, September 2019

# Employed Apple Health Care (AHC) clients and their AHC-covered dependents

	January 2019	April 2019
Number of Employed Clients	35	36
Number Employed 0-91 Days with Firm	2	0
Number Employed 92-365 Days with Firm	6	6
Number Employed 366+ Days with Firm	27	30
Associated Apple Health Care Clients	58	53
Family Medical/Pregnant Women	3	2
Children's Medical and SCHIP	19	16
New Adult	19	19
Persons with Disabilities	15	15
Other Coverage	2	1
Monthly Medical and MH Expenditures - All Funds	\$24,641	\$23,311
General Fund-Federal	\$16,304	\$15,705
General Fund-State and Other Sources	\$8,337	\$7,606

# Non-client individuals with dependents with Apple Health Care coverage

	January 2019	April 2019
Number of Employed Non-Clients	17	19
Number Employed 0-91 Days with Firm	0	0
Number Employed 92-365 Days with Firm	1	2
Number Employed 366+ Days with Firm	16	17
Associated Apple Health Care Clients	21	25
Family Medical/Pregnant Women	0	0
Children's Medical and SCHIP	19	23
New Adult	2	2
Persons with Disabilities	0	0
Other Coverage	0	0
Monthly Medical and MH Expenditures - All Funds	\$4,355	\$5,087
General Fund-Federal	\$2,689	\$3,056
General Fund-State and Other Sources	\$1,666	\$2,032

# **TOTAL**

	January 2019	April 2019
Number of Employed Clients/Non-Clients	52	55
Number Employed 0-91 Days with Firm	2	0
Number Employed 92-365 Days with Firm	7	8
Number Employed 366+ Days with Firm	43	47
Associated Apple Health Care Clients	79	78
Family Medical/Pregnant Women	3	2
Children's Medical and SCHIP	38	39
New Adult	21	21
Persons with Disabilities	15	15
Other Coverage	2	1
Monthly Medical and MH Expenditures - All Funds	\$28,996	\$28,398
General Fund-Federal	\$18,994	\$18,760
General Fund-State and Other Sources	\$10,002	\$9,638

#### 498. SNOQUALMIE CASINO

### Clients and non-clients with dependents with Apple Health Care coverage, by type of coverage

Associated Apple Health Care clients and estimated medical and mental health expenditures PREPARED BY: DSHS Research and Data Analysis Division, September 2019

# Employed Apple Health Care (AHC) clients and their AHC-covered dependents

	January 2019	April 2019
Number of Employed Clients	19	17
Number Employed 0-91 Days with Firm	1	1
Number Employed 92-365 Days with Firm	2	2
Number Employed 366+ Days with Firm	16	14
Associated Apple Health Care Clients	44	38
Family Medical/Pregnant Women	3	3
Children's Medical and SCHIP	25	21
New Adult	15	13
Persons with Disabilities	1	1
Other Coverage	0	0
Monthly Medical and MH Expenditures - All Funds	\$13,001	\$11,365
General Fund-Federal	\$9,753	\$8,501
General Fund-State and Other Sources	\$3,248	\$2,864

# Non-client individuals with dependents with Apple Health Care coverage

	January 2019	April 2019
Number of Employed Non-Clients	37	34
Number Employed 0-91 Days with Firm	0	0
Number Employed 92-365 Days with Firm	1	0
Number Employed 366+ Days with Firm	36	34
Associated Apple Health Care Clients	66	59
Family Medical/Pregnant Women	1	1
Children's Medical and SCHIP	64	57
New Adult	1	1
Persons with Disabilities	0	0
Other Coverage	0	0
Monthly Medical and MH Expenditures - All Funds	\$12,356	\$11,149
General Fund-Federal	\$6,803	\$5,991
General Fund-State and Other Sources	\$5,553	\$5,158

# **TOTAL**

	January 2019	April 2019
Number of Employed Clients/Non-Clients	56	51
Number Employed 0-91 Days with Firm	1	1
Number Employed 92-365 Days with Firm	3	2
Number Employed 366+ Days with Firm	52	48
Associated Apple Health Care Clients	110	97
Family Medical/Pregnant Women	4	4
Children's Medical and SCHIP	89	78
New Adult	16	14
Persons with Disabilities	1	1
Other Coverage	0	0
Monthly Medical and MH Expenditures - All Funds	\$25,357	\$22,514
General Fund-Federal	\$16,556	\$14,492
General Fund-State and Other Sources	\$8,801	\$8,022

#### **503. DAL GLOBAL SERVICES**

### Clients and non-clients with dependents with Apple Health Care coverage, by type of coverage

Associated Apple Health Care clients and estimated medical and mental health expenditures PREPARED BY: DSHS Research and Data Analysis Division, September 2019

### Employed Apple Health Care (AHC) clients and their AHC-covered dependents

	January 2019	April 2019
Number of Employed Clients	28	31
Number Employed 0-91 Days with Firm	0	0
Number Employed 92-365 Days with Firm	5	6
Number Employed 366+ Days with Firm	23	25
Associated Apple Health Care Clients	70	83
Family Medical/Pregnant Women	6	6
Children's Medical and SCHIP	38	46
New Adult	26	31
Persons with Disabilities	0	0
Other Coverage	0	0
Monthly Medical and MH Expenditures - All Funds	\$21,344	\$25,068
General Fund-Federal	\$16,196	\$19,142
General Fund-State and Other Sources	\$5,148	\$5,926

# Non-client individuals with dependents with Apple Health Care coverage

	January 2019	April 2019
Number of Employed Non-Clients	25	22
Number Employed 0-91 Days with Firm	1	0
Number Employed 92-365 Days with Firm	2	3
Number Employed 366+ Days with Firm	22	19
Associated Apple Health Care Clients	52	39
Family Medical/Pregnant Women	1	1
Children's Medical and SCHIP	50	38
New Adult	1	0
Persons with Disabilities	0	0
Other Coverage	0	0
Monthly Medical and MH Expenditures - All Funds	\$9,815	\$7,207
General Fund-Federal	\$4,784	\$3,320
General Fund-State and Other Sources	\$5,031	\$3,887

# **TOTAL**

	January 2019	April 2019
Number of Employed Clients/Non-Clients	53	53
Number Employed 0-91 Days with Firm	1	0
Number Employed 92-365 Days with Firm	7	9
Number Employed 366+ Days with Firm	45	44
Associated Apple Health Care Clients	122	122
Family Medical/Pregnant Women	7	7
Children's Medical and SCHIP	88	84
New Adult	27	31
Persons with Disabilities	0	0
Other Coverage	0	0
Monthly Medical and MH Expenditures - All Funds	\$31,159	\$32,275
General Fund-Federal	\$20,980	\$22,462
General Fund-State and Other Sources	\$10,179	\$9,813

### **503. MOUNT VERNON SCHOOL DISTRICT**

# Clients and non-clients with dependents with Apple Health Care coverage, by type of coverage

Associated Apple Health Care clients and estimated medical and mental health expenditures PREPARED BY: DSHS Research and Data Analysis Division, September 2019

### Employed Apple Health Care (AHC) clients and their AHC-covered dependents

	January 2019	April 2019
Number of Employed Clients	24	25
Number Employed 0-91 Days with Firm	1	1
Number Employed 92-365 Days with Firm	4	6
Number Employed 366+ Days with Firm	19	18
Associated Apple Health Care Clients	41	38
Family Medical/Pregnant Women	6	7
Children's Medical and SCHIP	19	17
New Adult	15	13
Persons with Disabilities	1	1
Other Coverage	0	0
Monthly Medical and MH Expenditures - All Funds	\$13,865	\$13,049
General Fund-Federal	\$10,185	\$9,344
General Fund-State and Other Sources	\$3,680	\$3,706

# Non-client individuals with dependents with Apple Health Care coverage

	January 2019	April 2019
Number of Employed Non-Clients	29	28
Number Employed 0-91 Days with Firm	1	0
Number Employed 92-365 Days with Firm	0	1
Number Employed 366+ Days with Firm	28	27
Associated Apple Health Care Clients	42	45
Family Medical/Pregnant Women	1	1
Children's Medical and SCHIP	41	44
New Adult	0	0
Persons with Disabilities	0	0
Other Coverage	0	0
Monthly Medical and MH Expenditures - All Funds	\$7,878	\$8,465
General Fund-Federal	\$4,174	\$4,363
General Fund-State and Other Sources	\$3,704	\$4,102

# **TOTAL**

	January 2019	April 2019
Number of Employed Clients/Non-Clients	53	53
Number Employed 0-91 Days with Firm	2	1
Number Employed 92-365 Days with Firm	4	7
Number Employed 366+ Days with Firm	47	45
Associated Apple Health Care Clients	83	83
Family Medical/Pregnant Women	7	8
Children's Medical and SCHIP	60	61
New Adult	15	13
Persons with Disabilities	1	1
Other Coverage	0	0
Monthly Medical and MH Expenditures - All Funds	\$21,743	\$21,514
General Fund-Federal	\$14,359	\$13,706
General Fund-State and Other Sources	\$7,385	\$7,808

#### **503. SIERRA PACIFIC**

### Clients and non-clients with dependents with Apple Health Care coverage, by type of coverage

Associated Apple Health Care clients and estimated medical and mental health expenditures PREPARED BY: DSHS Research and Data Analysis Division, September 2019

# Employed Apple Health Care (AHC) clients and their AHC-covered dependents

	January 2019	April 2019
Number of Employed Clients	12	10
Number Employed 0-91 Days with Firm	0	0
Number Employed 92-365 Days with Firm	5	2
Number Employed 366+ Days with Firm	7	8
Associated Apple Health Care Clients	37	25
Family Medical/Pregnant Women	7	6
Children's Medical and SCHIP	21	13
New Adult	9	6
Persons with Disabilities	0	0
Other Coverage	0	0
Monthly Medical and MH Expenditures - All Funds	\$11,079	\$7,814
General Fund-Federal	\$7,517	\$5,208
General Fund-State and Other Sources	\$3,562	\$2,606

# Non-client individuals with dependents with Apple Health Care coverage

	January 2019	April 2019
Number of Employed Non-Clients	44	40
Number Employed 0-91 Days with Firm	0	1
Number Employed 92-365 Days with Firm	1	1
Number Employed 366+ Days with Firm	43	38
Associated Apple Health Care Clients	102	96
Family Medical/Pregnant Women	3	3
Children's Medical and SCHIP	99	91
New Adult	0	1
Persons with Disabilities	0	1
Other Coverage	0	0
Monthly Medical and MH Expenditures - All Funds	\$19,201	\$19,185
General Fund-Federal	\$10,409	\$10,435
General Fund-State and Other Sources	\$8,793	\$8,750

# **TOTAL**

	January 2019	April 2019
Number of Employed Clients/Non-Clients	56	50
Number Employed 0-91 Days with Firm	0	1
Number Employed 92-365 Days with Firm	6	3
Number Employed 366+ Days with Firm	50	46
Associated Apple Health Care Clients	139	121
Family Medical/Pregnant Women	10	9
Children's Medical and SCHIP	120	104
New Adult	9	7
Persons with Disabilities	0	1
Other Coverage	0	0
Monthly Medical and MH Expenditures - All Funds	\$30,280	\$26,999
General Fund-Federal	\$17,925	\$15,643
General Fund-State and Other Sources	\$12,354	\$11,356

#### 506. CINTAS

### Clients and non-clients with dependents with Apple Health Care coverage, by type of coverage

Associated Apple Health Care clients and estimated medical and mental health expenditures PREPARED BY: DSHS Research and Data Analysis Division, September 2019

# Employed Apple Health Care (AHC) clients and their AHC-covered dependents

	January 2019	April 2019
Number of Employed Clients	33	29
Number Employed 0-91 Days with Firm	3	2
Number Employed 92-365 Days with Firm	8	8
Number Employed 366+ Days with Firm	22	19
Associated Apple Health Care Clients	120	113
Family Medical/Pregnant Women	15	12
Children's Medical and SCHIP	78	75
New Adult	26	26
Persons with Disabilities	1	0
Other Coverage	0	0
Monthly Medical and MH Expenditures - All Funds	\$33,724	\$30,926
General Fund-Federal	\$22,499	\$21,100
General Fund-State and Other Sources	\$11,224	\$9,825

# Non-client individuals with dependents with Apple Health Care coverage

	January 2019	April 2019
Number of Employed Non-Clients	22	21
Number Employed 0-91 Days with Firm	0	1
Number Employed 92-365 Days with Firm	1	2
Number Employed 366+ Days with Firm	21	18
Associated Apple Health Care Clients	43	45
Family Medical/Pregnant Women	1	1
Children's Medical and SCHIP	41	43
New Adult	1	1
Persons with Disabilities	0	0
Other Coverage	0	0
Monthly Medical and MH Expenditures - All Funds	\$8,264	\$8,724
General Fund-Federal	\$4,766	\$4,735
General Fund-State and Other Sources	\$3,498	\$3,989

# **TOTAL**

	January 2019	April 2019
Number of Employed Clients/Non-Clients	55	50
Number Employed 0-91 Days with Firm	3	3
Number Employed 92-365 Days with Firm	9	10
Number Employed 366+ Days with Firm	43	37
Associated Apple Health Care Clients	163	158
Family Medical/Pregnant Women	16	13
Children's Medical and SCHIP	119	118
New Adult	27	27
Persons with Disabilities	1	0
Other Coverage	0	0
Monthly Medical and MH Expenditures - All Funds	\$41,988	\$39,650
General Fund-Federal	\$27,265	\$25,836
General Fund-State and Other Sources	\$14,722	\$13,814

#### **506. FOR NORTHWEST LLC**

### Clients and non-clients with dependents with Apple Health Care coverage, by type of coverage

Associated Apple Health Care clients and estimated medical and mental health expenditures PREPARED BY: DSHS Research and Data Analysis Division, September 2019

# Employed Apple Health Care (AHC) clients and their AHC-covered dependents

	January 2019	April 2019
Number of Employed Clients	36	45
Number Employed 0-91 Days with Firm	0	1
Number Employed 92-365 Days with Firm	9	13
Number Employed 366+ Days with Firm	27	31
Associated Apple Health Care Clients	42	56
Family Medical/Pregnant Women	6	7
Children's Medical and SCHIP	18	27
New Adult	16	20
Persons with Disabilities	2	2
Other Coverage	0	0
Monthly Medical and MH Expenditures - All Funds	\$15,204	\$19,296
General Fund-Federal	\$11,071	\$13,985
General Fund-State and Other Sources	\$4,133	\$5,312

# Non-client individuals with dependents with Apple Health Care coverage

	January 2019	April 2019
Number of Employed Non-Clients	12	12
Number Employed 0-91 Days with Firm	0	2
Number Employed 92-365 Days with Firm	0	0
Number Employed 366+ Days with Firm	12	10
Associated Apple Health Care Clients	25	20
Family Medical/Pregnant Women	0	0
Children's Medical and SCHIP	25	20
New Adult	0	0
Persons with Disabilities	0	0
Other Coverage	0	0
Monthly Medical and MH Expenditures - All Funds	\$4,537	\$3,621
General Fund-Federal	\$2,212	\$1,754
General Fund-State and Other Sources	\$2,325	\$1,867

# **TOTAL**

	January 2019	April 2019
Number of Employed Clients/Non-Clients	48	57
Number Employed 0-91 Days with Firm	0	3
Number Employed 92-365 Days with Firm	9	13
Number Employed 366+ Days with Firm	39	41
Associated Apple Health Care Clients	67	76
Family Medical/Pregnant Women	6	7
Children's Medical and SCHIP	43	47
New Adult	16	20
Persons with Disabilities	2	2
Other Coverage	0	0
Monthly Medical and MH Expenditures - All Funds	\$19,741	\$22,918
General Fund-Federal	\$13,283	\$15,739
General Fund-State and Other Sources	\$6,458	\$7,179

#### **506. MILGARD MANUFACTURING**

### Clients and non-clients with dependents with Apple Health Care coverage, by type of coverage

Associated Apple Health Care clients and estimated medical and mental health expenditures PREPARED BY: DSHS Research and Data Analysis Division, September 2019

### Employed Apple Health Care (AHC) clients and their AHC-covered dependents

	January 2019	April 2019
Number of Employed Clients	13	10
Number Employed 0-91 Days with Firm	1	0
Number Employed 92-365 Days with Firm	2	1
Number Employed 366+ Days with Firm	10	9
Associated Apple Health Care Clients	30	20
Family Medical/Pregnant Women	4	5
Children's Medical and SCHIP	17	10
New Adult	9	5
Persons with Disabilities	0	0
Other Coverage	0	0
Monthly Medical and MH Expenditures - All Funds	\$8,994	\$6,359
General Fund-Federal	\$6,449	\$4,264
General Fund-State and Other Sources	\$2,546	\$2,095

# Non-client individuals with dependents with Apple Health Care coverage

	January 2019	April 2019
Number of Employed Non-Clients	41	41
Number Employed 0-91 Days with Firm	0	0
Number Employed 92-365 Days with Firm	4	4
Number Employed 366+ Days with Firm	37	37
Associated Apple Health Care Clients	103	103
Family Medical/Pregnant Women	2	1
Children's Medical and SCHIP	99	98
New Adult	1	3
Persons with Disabilities	1	1
Other Coverage	0	0
Monthly Medical and MH Expenditures - All Funds	\$20,118	\$20,426
General Fund-Federal	\$10,309	\$10,954
General Fund-State and Other Sources	\$9,808	\$9,472

# **TOTAL**

	January 2019	April 2019
Number of Employed Clients/Non-Clients	54	51
Number Employed 0-91 Days with Firm	1	0
Number Employed 92-365 Days with Firm	6	5
Number Employed 366+ Days with Firm	47	46
Associated Apple Health Care Clients	133	123
Family Medical/Pregnant Women	6	6
Children's Medical and SCHIP	116	108
New Adult	10	8
Persons with Disabilities	1	1
Other Coverage	0	0
Monthly Medical and MH Expenditures - All Funds	\$29,112	\$26,785
General Fund-Federal	\$16,758	\$15,217
General Fund-State and Other Sources	\$12,354	\$11,567

#### **506. WAHLUKE SCHOOL DISTRICT**

### Clients and non-clients with dependents with Apple Health Care coverage, by type of coverage

Associated Apple Health Care clients and estimated medical and mental health expenditures PREPARED BY: DSHS Research and Data Analysis Division, September 2019

### Employed Apple Health Care (AHC) clients and their AHC-covered dependents

	January 2019	April 2019
Number of Employed Clients	21	19
Number Employed 0-91 Days with Firm	0	0
Number Employed 92-365 Days with Firm	2	1
Number Employed 366+ Days with Firm	19	18
Associated Apple Health Care Clients	61	57
Family Medical/Pregnant Women	2	2
Children's Medical and SCHIP	42	40
New Adult	17	15
Persons with Disabilities	0	0
Other Coverage	0	0
Monthly Medical and MH Expenditures - All Funds	\$16,237	\$14,958
General Fund-Federal	\$11,748	\$10,701
General Fund-State and Other Sources	\$4,489	\$4,257

# Non-client individuals with dependents with Apple Health Care coverage

	January 2019	April 2019
Number of Employed Non-Clients	31	34
Number Employed 0-91 Days with Firm	0	0
Number Employed 92-365 Days with Firm	2	1
Number Employed 366+ Days with Firm	29	33
Associated Apple Health Care Clients	39	42
Family Medical/Pregnant Women	0	0
Children's Medical and SCHIP	39	42
New Adult	0	0
Persons with Disabilities	0	0
Other Coverage	0	0
Monthly Medical and MH Expenditures - All Funds	\$7,017	\$7,589
General Fund-Federal	\$3,686	\$4,081
General Fund-State and Other Sources	\$3,330	\$3,508

# **TOTAL**

	January 2019	April 2019
Number of Employed Clients/Non-Clients	52	53
Number Employed 0-91 Days with Firm	0	0
Number Employed 92-365 Days with Firm	4	2
Number Employed 366+ Days with Firm	48	51
Associated Apple Health Care Clients	100	99
Family Medical/Pregnant Women	2	2
Children's Medical and SCHIP	81	82
New Adult	17	15
Persons with Disabilities	0	0
Other Coverage	0	0
Monthly Medical and MH Expenditures - All Funds	\$23,254	\$22,547
General Fund-Federal	\$15,434	\$14,782
General Fund-State and Other Sources	\$7,820	\$7,765

#### 510. MAD ANTHONY'S INC

# Clients and non-clients with dependents with Apple Health Care coverage, by type of coverage

Associated Apple Health Care clients and estimated medical and mental health expenditures PREPARED BY: DSHS Research and Data Analysis Division, September 2019

# Employed Apple Health Care (AHC) clients and their AHC-covered dependents

	January 2019	April 2019
Number of Employed Clients	23	21
Number Employed 0-91 Days with Firm	0	0
Number Employed 92-365 Days with Firm	1	2
Number Employed 366+ Days with Firm	22	19
Associated Apple Health Care Clients	37	33
Family Medical/Pregnant Women	4	3
Children's Medical and SCHIP	14	13
New Adult	15	14
Persons with Disabilities	4	3
Other Coverage	0	0
Monthly Medical and MH Expenditures - All Funds	\$14,694	\$12,727
General Fund-Federal	\$10,625	\$9,399
General Fund-State and Other Sources	\$4,068	\$3,328

# Non-client individuals with dependents with Apple Health Care coverage

	January 2019	April 2019
Number of Employed Non-Clients	31	29
Number Employed 0-91 Days with Firm	0	0
Number Employed 92-365 Days with Firm	0	0
Number Employed 366+ Days with Firm	31	29
Associated Apple Health Care Clients	48	46
Family Medical/Pregnant Women	0	0
Children's Medical and SCHIP	48	46
New Adult	0	0
Persons with Disabilities	0	0
Other Coverage	0	0
Monthly Medical and MH Expenditures - All Funds	\$8,659	\$8,302
General Fund-Federal	\$4,695	\$4,490
General Fund-State and Other Sources	\$3,965	\$3,812

# **TOTAL**

	January 2019	April 2019
Number of Employed Clients/Non-Clients	54	50
Number Employed 0-91 Days with Firm	0	0
Number Employed 92-365 Days with Firm	1	2
Number Employed 366+ Days with Firm	53	48
Associated Apple Health Care Clients	85	79
Family Medical/Pregnant Women	4	3
Children's Medical and SCHIP	62	59
New Adult	15	14
Persons with Disabilities	4	3
Other Coverage	0	0
Monthly Medical and MH Expenditures - All Funds	\$23,353	\$21,030
General Fund-Federal	\$15,320	\$13,889
General Fund-State and Other Sources	\$8,033	\$7,140

#### **510. MV TRANSPORTATION**

# Clients and non-clients with dependents with Apple Health Care coverage, by type of coverage

Associated Apple Health Care clients and estimated medical and mental health expenditures PREPARED BY: DSHS Research and Data Analysis Division, September 2019

### Employed Apple Health Care (AHC) clients and their AHC-covered dependents


	January 2019	April 2019
Number of Employed Clients	34	28
Number Employed 0-91 Days with Firm	5	6
Number Employed 92-365 Days with Firm	7	6
Number Employed 366+ Days with Firm	22	16
Associated Apple Health Care Clients	94	77
Family Medical/Pregnant Women	8	5
Children's Medical and SCHIP	45	39
New Adult	36	29
Persons with Disabilities	5	4
Other Coverage	0	0
Monthly Medical and MH Expenditures - All Funds	\$30,764	\$24,254
General Fund-Federal	\$23,188	\$18,415
General Fund-State and Other Sources	\$7,576	\$5,839

# Non-client individuals with dependents with Apple Health Care coverage

	January 2019	April 2019
Number of Employed Non-Clients	20	22
Number Employed 0-91 Days with Firm	2	2
Number Employed 92-365 Days with Firm	1	3
Number Employed 366+ Days with Firm	17	17
Associated Apple Health Care Clients	30	38
Family Medical/Pregnant Women	0	0
Children's Medical and SCHIP	29	37
New Adult	1	0
Persons with Disabilities	0	1
Other Coverage	0	0
Monthly Medical and MH Expenditures - All Funds	\$5,643	\$7,524
General Fund-Federal	\$3,029	\$3,805
General Fund-State and Other Sources	\$2,614	\$3,719

# **TOTAL**

	January 2019	April 2019
Number of Employed Clients/Non-Clients	54	50
Number Employed 0-91 Days with Firm	7	8
Number Employed 92-365 Days with Firm	8	9
Number Employed 366+ Days with Firm	39	33
Associated Apple Health Care Clients	124	115
Family Medical/Pregnant Women	8	5
Children's Medical and SCHIP	74	76
New Adult	37	29
Persons with Disabilities	5	5
Other Coverage	0	0
Monthly Medical and MH Expenditures - All Funds	\$36,406	\$31,778
General Fund-Federal	\$26,217	\$22,220
General Fund-State and Other Sources	\$10,190	\$9,558





#### **510. SMITH GARDENS**

### Clients and non-clients with dependents with Apple Health Care coverage, by type of coverage

Associated Apple Health Care clients and estimated medical and mental health expenditures PREPARED BY: DSHS Research and Data Analysis Division, September 2019

# Employed Apple Health Care (AHC) clients and their AHC-covered dependents

	January 2019	April 2019
Number of Employed Clients	29	35
Number Employed 0-91 Days with Firm	0	6
Number Employed 92-365 Days with Firm	10	1
Number Employed 366+ Days with Firm	19	28
Associated Apple Health Care Clients	56	70
Family Medical/Pregnant Women	3	9
Children's Medical and SCHIP	27	34
New Adult	26	27
Persons with Disabilities	0	0
Other Coverage	0	0
Monthly Medical and MH Expenditures - All Funds	\$18,152	\$22,608
General Fund-Federal	\$14,600	\$17,045
General Fund-State and Other Sources	\$3,552	\$5,563

# Non-client individuals with dependents with Apple Health Care coverage

	January 2019	April 2019
Number of Employed Non-Clients	19	21
Number Employed 0-91 Days with Firm	0	0
Number Employed 92-365 Days with Firm	2	2
Number Employed 366+ Days with Firm	17	19
Associated Apple Health Care Clients	34	36
Family Medical/Pregnant Women	0	0
Children's Medical and SCHIP	32	34
New Adult	2	2
Persons with Disabilities	0	0
Other Coverage	0	0
Monthly Medical and MH Expenditures - All Funds	\$6,584	\$6,950
General Fund-Federal	\$3,712	\$3,895
General Fund-State and Other Sources	\$2,872	\$3,055

# **TOTAL**

	January 2019	April 2019
Number of Employed Clients/Non-Clients	48	56
Number Employed 0-91 Days with Firm	0	6
Number Employed 92-365 Days with Firm	12	3
Number Employed 366+ Days with Firm	36	47
Associated Apple Health Care Clients	90	106
Family Medical/Pregnant Women	3	9
Children's Medical and SCHIP	59	68
New Adult	28	29
Persons with Disabilities	0	0
Other Coverage	0	0
Monthly Medical and MH Expenditures - All Funds	\$24,735	\$29,558
General Fund-Federal	\$18,311	\$20,940
General Fund-State and Other Sources	\$6,424	\$8,618

#### **513. COLUMBIA DISTRIBUTING**

### Clients and non-clients with dependents with Apple Health Care coverage, by type of coverage

Associated Apple Health Care clients and estimated medical and mental health expenditures PREPARED BY: DSHS Research and Data Analysis Division, September 2019

### Employed Apple Health Care (AHC) clients and their AHC-covered dependents

	January 2019	April 2019
Number of Employed Clients	13	18
Number Employed 0-91 Days with Firm	0	2
Number Employed 92-365 Days with Firm	4	5
Number Employed 366+ Days with Firm	9	11
Associated Apple Health Care Clients	40	57
Family Medical/Pregnant Women	5	6
Children's Medical and SCHIP	23	33
New Adult	12	18
Persons with Disabilities	0	0
Other Coverage	0	0
Monthly Medical and MH Expenditures - All Funds	\$11,902	\$16,897
General Fund-Federal	\$8,553	\$12,352
General Fund-State and Other Sources	\$3,349	\$4,546

# Non-client individuals with dependents with Apple Health Care coverage

	January 2019	April 2019
Number of Employed Non-Clients	37	35
Number Employed 0-91 Days with Firm	0	0
Number Employed 92-365 Days with Firm	1	1
Number Employed 366+ Days with Firm	36	34
Associated Apple Health Care Clients	98	89
Family Medical/Pregnant Women	2	1
Children's Medical and SCHIP	94	86
New Adult	2	2
Persons with Disabilities	0	0
Other Coverage	0	0
Monthly Medical and MH Expenditures - All Funds	\$18,801	\$16,910
General Fund-Federal	\$10,460	\$9,436
General Fund-State and Other Sources	\$8,341	\$7,474

# **TOTAL**

	January 2019	April 2019
Number of Employed Clients/Non-Clients	50	53
Number Employed 0-91 Days with Firm	0	2
Number Employed 92-365 Days with Firm	5	6
Number Employed 366+ Days with Firm	45	45
Associated Apple Health Care Clients	138	146
Family Medical/Pregnant Women	7	7
Children's Medical and SCHIP	117	119
New Adult	14	20
Persons with Disabilities	0	0
Other Coverage	0	0
Monthly Medical and MH Expenditures - All Funds	\$30,703	\$33,807
General Fund-Federal	\$19,012	\$21,788
General Fund-State and Other Sources	\$11,690	\$12,020

#### **513. JERSEY MIKES**

### Clients and non-clients with dependents with Apple Health Care coverage, by type of coverage

Associated Apple Health Care clients and estimated medical and mental health expenditures PREPARED BY: DSHS Research and Data Analysis Division, September 2019

# Employed Apple Health Care (AHC) clients and their AHC-covered dependents

	January 2019	April 2019
Number of Employed Clients	40	47
Number Employed 0-91 Days with Firm	4	4
Number Employed 92-365 Days with Firm	17	22
Number Employed 366+ Days with Firm	19	21
Associated Apple Health Care Clients	50	60
Family Medical/Pregnant Women	6	7
Children's Medical and SCHIP	20	23
New Adult	23	29
Persons with Disabilities	1	1
Other Coverage	0	0
Monthly Medical and MH Expenditures - All Funds	\$17,244	\$20,957
General Fund-Federal	\$13,609	\$16,767
General Fund-State and Other Sources	\$3,635	\$4,191

# Non-client individuals with dependents with Apple Health Care coverage

	January 2019	April 2019
Number of Employed Non-Clients	9	7
Number Employed 0-91 Days with Firm	1	0
Number Employed 92-365 Days with Firm	2	3
Number Employed 366+ Days with Firm	6	4
Associated Apple Health Care Clients	10	6
Family Medical/Pregnant Women	0	0
Children's Medical and SCHIP	9	5
New Adult	0	0
Persons with Disabilities	1	1
Other Coverage	0	0
Monthly Medical and MH Expenditures - All Funds	\$2,516	\$1,803
General Fund-Federal	\$1,310	\$901
General Fund-State and Other Sources	\$1,206	\$901

# **TOTAL**

	January 2019	April 2019
Number of Employed Clients/Non-Clients	49	54
Number Employed 0-91 Days with Firm	5	4
Number Employed 92-365 Days with Firm	19	25
Number Employed 366+ Days with Firm	25	25
Associated Apple Health Care Clients	60	66
Family Medical/Pregnant Women	6	7
Children's Medical and SCHIP	29	28
New Adult	23	29
Persons with Disabilities	2	2
Other Coverage	0	0
Monthly Medical and MH Expenditures - All Funds	\$19,760	\$22,760
General Fund-Federal	\$14,919	\$17,668
General Fund-State and Other Sources	\$4,841	\$5,092

#### **513. LYNDEN DOOR INC**

### Clients and non-clients with dependents with Apple Health Care coverage, by type of coverage

Associated Apple Health Care clients and estimated medical and mental health expenditures PREPARED BY: DSHS Research and Data Analysis Division, September 2019

# Employed Apple Health Care (AHC) clients and their AHC-covered dependents

	January 2019	April 2019
Number of Employed Clients	19	16
Number Employed 0-91 Days with Firm	1	0
Number Employed 92-365 Days with Firm	1	3
Number Employed 366+ Days with Firm	17	13
Associated Apple Health Care Clients	68	54
Family Medical/Pregnant Women	3	1
Children's Medical and SCHIP	37	30
New Adult	26	21
Persons with Disabilities	2	2
Other Coverage	0	0
Monthly Medical and MH Expenditures - All Funds	\$21,656	\$17,180
General Fund-Federal	\$16,466	\$13,222
General Fund-State and Other Sources	\$5,191	\$3,958

# Non-client individuals with dependents with Apple Health Care coverage

	January 2019	April 2019
Number of Employed Non-Clients	33	35
Number Employed 0-91 Days with Firm	2	0
Number Employed 92-365 Days with Firm	1	2
Number Employed 366+ Days with Firm	30	33
Associated Apple Health Care Clients	85	87
Family Medical/Pregnant Women	5	3
Children's Medical and SCHIP	80	81
New Adult	0	3
Persons with Disabilities	0	0
Other Coverage	0	0
Monthly Medical and MH Expenditures - All Funds	\$16,723	\$17,354
General Fund-Federal	\$8,909	\$9,875
General Fund-State and Other Sources	\$7,814	\$7,479

# **TOTAL**

	January 2019	April 2019
Number of Employed Clients/Non-Clients	52	51
Number Employed 0-91 Days with Firm	3	0
Number Employed 92-365 Days with Firm	2	5
Number Employed 366+ Days with Firm	47	46
Associated Apple Health Care Clients	153	141
Family Medical/Pregnant Women	8	4
Children's Medical and SCHIP	117	111
New Adult	26	24
Persons with Disabilities	2	2
Other Coverage	0	0
Monthly Medical and MH Expenditures - All Funds	\$38,379	\$34,534
General Fund-Federal	\$25,375	\$23,096
General Fund-State and Other Sources	\$13,005	\$11,437

#### **513. PITNEY BOWES**

### Clients and non-clients with dependents with Apple Health Care coverage, by type of coverage

Associated Apple Health Care clients and estimated medical and mental health expenditures PREPARED BY: DSHS Research and Data Analysis Division, September 2019

# Employed Apple Health Care (AHC) clients and their AHC-covered dependents

	January 2019	April 2019
Number of Employed Clients	22	23
Number Employed 0-91 Days with Firm	0	1
Number Employed 92-365 Days with Firm	2	1
Number Employed 366+ Days with Firm	20	21
Associated Apple Health Care Clients	44	47
Family Medical/Pregnant Women	3	3
Children's Medical and SCHIP	19	21
New Adult	20	21
Persons with Disabilities	2	2
Other Coverage	0	0
Monthly Medical and MH Expenditures - All Funds	\$14,446	\$15,264
General Fund-Federal	\$11,560	\$12,185
General Fund-State and Other Sources	\$2,886	\$3,079

# Non-client individuals with dependents with Apple Health Care coverage

	January 2019	April 2019
Number of Employed Non-Clients	30	28
Number Employed 0-91 Days with Firm	1	0
Number Employed 92-365 Days with Firm	1	1
Number Employed 366+ Days with Firm	28	27
Associated Apple Health Care Clients	55	52
Family Medical/Pregnant Women	1	0
Children's Medical and SCHIP	53	51
New Adult	0	0
Persons with Disabilities	1	1
Other Coverage	0	0
Monthly Medical and MH Expenditures - All Funds	\$10,944	\$10,049
General Fund-Federal	\$5,759	\$5,520
General Fund-State and Other Sources	\$5,185	\$4,529

# **TOTAL**

	January 2019	April 2019
Number of Employed Clients/Non-Clients	52	51
Number Employed 0-91 Days with Firm	1	1
Number Employed 92-365 Days with Firm	3	2
Number Employed 366+ Days with Firm	48	48
Associated Apple Health Care Clients	99	99
Family Medical/Pregnant Women	4	3
Children's Medical and SCHIP	72	72
New Adult	20	21
Persons with Disabilities	3	3
Other Coverage	0	0
Monthly Medical and MH Expenditures - All Funds	\$25,390	\$25,313
General Fund-Federal	\$17,318	\$17,705
General Fund-State and Other Sources	\$8,072	\$7,608

#### 513. SELECT FAMILY OF STAFFING COMPANIES

### Clients and non-clients with dependents with Apple Health Care coverage, by type of coverage

Associated Apple Health Care clients and estimated medical and mental health expenditures PREPARED BY: DSHS Research and Data Analysis Division, September 2019

### Employed Apple Health Care (AHC) clients and their AHC-covered dependents

	January 2019	April 2019
Number of Employed Clients	46	33
Number Employed 0-91 Days with Firm	10	1
Number Employed 92-365 Days with Firm	19	14
Number Employed 366+ Days with Firm	17	18
Associated Apple Health Care Clients	83	48
Family Medical/Pregnant Women	14	5
Children's Medical and SCHIP	36	15
New Adult	32	27
Persons with Disabilities	1	1
Other Coverage	0	0
Monthly Medical and MH Expenditures - All Funds	\$28,289	\$18,100
General Fund-Federal	\$21,083	\$14,904
General Fund-State and Other Sources	\$7,206	\$3,195

# Non-client individuals with dependents with Apple Health Care coverage

	January 2019	April 2019
Number of Employed Non-Clients	13	11
Number Employed 0-91 Days with Firm	0	0
Number Employed 92-365 Days with Firm	8	6
Number Employed 366+ Days with Firm	5	5
Associated Apple Health Care Clients	26	17
Family Medical/Pregnant Women	1	0
Children's Medical and SCHIP	25	17
New Adult	0	0
Persons with Disabilities	0	0
Other Coverage	0	0
Monthly Medical and MH Expenditures - All Funds	\$5,032	\$3,113
General Fund-Federal	\$2,516	\$1,557
General Fund-State and Other Sources	\$2,516	\$1,557

# **TOTAL**

	January 2019	April 2019
Number of Employed Clients/Non-Clients	59	44
Number Employed 0-91 Days with Firm	10	1
Number Employed 92-365 Days with Firm	27	20
Number Employed 366+ Days with Firm	22	23
Associated Apple Health Care Clients	109	65
Family Medical/Pregnant Women	15	5
Children's Medical and SCHIP	61	32
New Adult	32	27
Persons with Disabilities	1	1
Other Coverage	0	0
Monthly Medical and MH Expenditures - All Funds	\$33,321	\$21,213
General Fund-Federal	\$23,599	\$16,461
General Fund-State and Other Sources	\$9,722	\$4,752

#### **513. TOTAL CARE**

### Clients and non-clients with dependents with Apple Health Care coverage, by type of coverage

Associated Apple Health Care clients and estimated medical and mental health expenditures PREPARED BY: DSHS Research and Data Analysis Division, September 2019

# Employed Apple Health Care (AHC) clients and their AHC-covered dependents

	January 2019	April 2019
Number of Employed Clients	37	41
Number Employed 0-91 Days with Firm	5	3
Number Employed 92-365 Days with Firm	11	11
Number Employed 366+ Days with Firm	21	27
Associated Apple Health Care Clients	84	85
Family Medical/Pregnant Women	14	14
Children's Medical and SCHIP	40	39
New Adult	27	30
Persons with Disabilities	3	2
Other Coverage	0	0
Monthly Medical and MH Expenditures - All Funds	\$27,935	\$28,220
General Fund-Federal	\$19,822	\$20,615
General Fund-State and Other Sources	\$8,113	\$7,605

# Non-client individuals with dependents with Apple Health Care coverage

	January 2019	April 2019
Number of Employed Non-Clients	12	13
Number Employed 0-91 Days with Firm	0	0
Number Employed 92-365 Days with Firm	1	1
Number Employed 366+ Days with Firm	11	12
Associated Apple Health Care Clients	15	18
Family Medical/Pregnant Women	0	0
Children's Medical and SCHIP	15	18
New Adult	0	0
Persons with Disabilities	0	0
Other Coverage	0	0
Monthly Medical and MH Expenditures - All Funds	\$2,738	\$3,296
General Fund-Federal	\$1,395	\$1,648
General Fund-State and Other Sources	\$1,343	\$1,648

# **TOTAL**

	January 2019	April 2019
Number of Employed Clients/Non-Clients	49	54
Number Employed 0-91 Days with Firm	5	3
Number Employed 92-365 Days with Firm	12	12
Number Employed 366+ Days with Firm	32	39
Associated Apple Health Care Clients	99	103
Family Medical/Pregnant Women	14	14
Children's Medical and SCHIP	55	57
New Adult	27	30
Persons with Disabilities	3	2
Other Coverage	0	0
Monthly Medical and MH Expenditures - All Funds	\$30,672	\$31,516
General Fund-Federal	\$21,217	\$22,263
General Fund-State and Other Sources	\$9,456	\$9,253

#### **513. VARSITY CONTRACTORS**

### Clients and non-clients with dependents with Apple Health Care coverage, by type of coverage

Associated Apple Health Care clients and estimated medical and mental health expenditures PREPARED BY: DSHS Research and Data Analysis Division, September 2019

### Employed Apple Health Care (AHC) clients and their AHC-covered dependents


	January 2019	April 2019
Number of Employed Clients	24	24
Number Employed 0-91 Days with Firm	0	0
Number Employed 92-365 Days with Firm	4	4
Number Employed 366+ Days with Firm	20	20
Associated Apple Health Care Clients	36	39
Family Medical/Pregnant Women	4	4
Children's Medical and SCHIP	17	19
New Adult	12	13
Persons with Disabilities	3	3
Other Coverage	0	0
Monthly Medical and MH Expenditures - All Funds	\$13,010	\$13,828
General Fund-Federal	\$9,107	\$9,733
General Fund-State and Other Sources	\$3,903	\$4,095

# Non-client individuals with dependents with Apple Health Care coverage

	January 2019	April 2019
Number of Employed Non-Clients	27	28
Number Employed 0-91 Days with Firm	0	0
Number Employed 92-365 Days with Firm	1	2
Number Employed 366+ Days with Firm	26	26
Associated Apple Health Care Clients	50	49
Family Medical/Pregnant Women	0	1
Children's Medical and SCHIP	50	48
New Adult	0	0
Persons with Disabilities	0	0
Other Coverage	0	0
Monthly Medical and MH Expenditures - All Funds	\$8,973	\$9,102
General Fund-Federal	\$4,312	\$4,433
General Fund-State and Other Sources	\$4,661	\$4,669

# **TOTAL**

	January 2019	April 2019
Number of Employed Clients/Non-Clients	51	52
Number Employed 0-91 Days with Firm	0	0
Number Employed 92-365 Days with Firm	5	6
Number Employed 366+ Days with Firm	46	46
Associated Apple Health Care Clients	86	88
Family Medical/Pregnant Women	4	5
Children's Medical and SCHIP	67	67
New Adult	12	13
Persons with Disabilities	3	3
Other Coverage	0	0
Monthly Medical and MH Expenditures - All Funds	\$21,983	\$22,930
General Fund-Federal	\$13,419	\$14,166
General Fund-State and Other Sources	\$8,564	\$8,764





#### **520. AEGIS LIVING**

### Clients and non-clients with dependents with Apple Health Care coverage, by type of coverage

Associated Apple Health Care clients and estimated medical and mental health expenditures PREPARED BY: DSHS Research and Data Analysis Division, September 2019

# Employed Apple Health Care (AHC) clients and their AHC-covered dependents


	January 2019	April 2019
Number of Employed Clients	32	29
Number Employed 0-91 Days with Firm	2	0
Number Employed 92-365 Days with Firm	9	7
Number Employed 366+ Days with Firm	21	22
Associated Apple Health Care Clients	68	59
Family Medical/Pregnant Women	8	7
Children's Medical and SCHIP	37	30
New Adult	20	19
Persons with Disabilities	3	3
Other Coverage	0	0
Monthly Medical and MH Expenditures - All Funds	\$22,102	\$19,915
General Fund-Federal	\$15,388	\$14,077
General Fund-State and Other Sources	\$6,714	\$5,838

# Non-client individuals with dependents with Apple Health Care coverage

	January 2019	April 2019
Number of Employed Non-Clients	20	21
Number Employed 0-91 Days with Firm	1	1
Number Employed 92-365 Days with Firm	0	1
Number Employed 366+ Days with Firm	19	19
Associated Apple Health Care Clients	24	25
Family Medical/Pregnant Women	0	0
Children's Medical and SCHIP	23	24
New Adult	1	1
Persons with Disabilities	0	0
Other Coverage	0	0
Monthly Medical and MH Expenditures - All Funds	\$4,617	\$4,809
General Fund-Federal	\$2,656	\$2,726
General Fund-State and Other Sources	\$1,961	\$2,084

# **TOTAL**

	January 2019	April 2019
Number of Employed Clients/Non-Clients	52	50
Number Employed 0-91 Days with Firm	3	1
Number Employed 92-365 Days with Firm	9	8
Number Employed 366+ Days with Firm	40	41
Associated Apple Health Care Clients	92	84
Family Medical/Pregnant Women	8	7
Children's Medical and SCHIP	60	54
New Adult	21	20
Persons with Disabilities	3	3
Other Coverage	0	0
Monthly Medical and MH Expenditures - All Funds	\$26,719	\$24,724
General Fund-Federal	\$18,043	\$16,803
General Fund-State and Other Sources	\$8,676	\$7,921





#### **520. CHARTER COMMUNICATIONS**

### Clients and non-clients with dependents with Apple Health Care coverage, by type of coverage

Associated Apple Health Care clients and estimated medical and mental health expenditures PREPARED BY: DSHS Research and Data Analysis Division, September 2019

### Employed Apple Health Care (AHC) clients and their AHC-covered dependents

	January 2019	April 2019
Number of Employed Clients	31	21
Number Employed 0-91 Days with Firm	1	0
Number Employed 92-365 Days with Firm	5	3
Number Employed 366+ Days with Firm	25	18
Associated Apple Health Care Clients	86	58
Family Medical/Pregnant Women	8	6
Children's Medical and SCHIP	53	36
New Adult	25	16
Persons with Disabilities	0	0
Other Coverage	0	0
Monthly Medical and MH Expenditures - All Funds	\$24,630	\$16,543
General Fund-Federal	\$17,736	\$11,741
General Fund-State and Other Sources	\$6,894	\$4,802

# Non-client individuals with dependents with Apple Health Care coverage

	January 2019	April 2019
Number of Employed Non-Clients	23	27
Number Employed 0-91 Days with Firm	0	0
Number Employed 92-365 Days with Firm	0	1
Number Employed 366+ Days with Firm	23	26
Associated Apple Health Care Clients	42	50
Family Medical/Pregnant Women	0	0
Children's Medical and SCHIP	42	49
New Adult	0	1
Persons with Disabilities	0	0
Other Coverage	0	0
Monthly Medical and MH Expenditures - All Funds	\$7,570	\$9,313
General Fund-Federal	\$4,124	\$5,186
General Fund-State and Other Sources	\$3,446	\$4,127

# **TOTAL**

	January 2019	April 2019
Number of Employed Clients/Non-Clients	54	48
Number Employed 0-91 Days with Firm	1	0
Number Employed 92-365 Days with Firm	5	4
Number Employed 366+ Days with Firm	48	44
Associated Apple Health Care Clients	128	108
Family Medical/Pregnant Women	8	6
Children's Medical and SCHIP	95	85
New Adult	25	17
Persons with Disabilities	0	0
Other Coverage	0	0
Monthly Medical and MH Expenditures - All Funds	\$32,200	\$25,856
General Fund-Federal	\$21,859	\$16,927
General Fund-State and Other Sources	\$10,340	\$8,929

#### **520. COLUMBIA HOSPITALITY**

### Clients and non-clients with dependents with Apple Health Care coverage, by type of coverage

Associated Apple Health Care clients and estimated medical and mental health expenditures PREPARED BY: DSHS Research and Data Analysis Division, September 2019

### Employed Apple Health Care (AHC) clients and their AHC-covered dependents

	January 2019	April 2019
Number of Employed Clients	27	25
Number Employed 0-91 Days with Firm	2	1
Number Employed 92-365 Days with Firm	12	8
Number Employed 366+ Days with Firm	13	16
Associated Apple Health Care Clients	33	39
Family Medical/Pregnant Women	4	5
Children's Medical and SCHIP	12	16
New Adult	14	17
Persons with Disabilities	3	1
Other Coverage	0	0
Monthly Medical and MH Expenditures - All Funds	\$12,396	\$13,164
General Fund-Federal	\$9,234	\$10,268
General Fund-State and Other Sources	\$3,163	\$2,896

# Non-client individuals with dependents with Apple Health Care coverage

	January 2019	April 2019
Number of Employed Non-Clients	25	25
Number Employed 0-91 Days with Firm	0	0
Number Employed 92-365 Days with Firm	0	0
Number Employed 366+ Days with Firm	25	25
Associated Apple Health Care Clients	35	33
Family Medical/Pregnant Women	0	0
Children's Medical and SCHIP	34	32
New Adult	0	0
Persons with Disabilities	1	1
Other Coverage	0	0
Monthly Medical and MH Expenditures - All Funds	\$7,048	\$6,691
General Fund-Federal	\$3,706	\$3,502
General Fund-State and Other Sources	\$3,342	\$3,189

# **TOTAL**

	January 2019	April 2019
Number of Employed Clients/Non-Clients	52	50
Number Employed 0-91 Days with Firm	2	1
Number Employed 92-365 Days with Firm	12	8
Number Employed 366+ Days with Firm	38	41
Associated Apple Health Care Clients	68	72
Family Medical/Pregnant Women	4	5
Children's Medical and SCHIP	46	48
New Adult	14	17
Persons with Disabilities	4	2
Other Coverage	0	0
Monthly Medical and MH Expenditures - All Funds	\$19,444	\$19,855
General Fund-Federal	\$12,940	\$13,770
General Fund-State and Other Sources	\$6,504	\$6,085

#### **520. WASHINGTON BULB**

### Clients and non-clients with dependents with Apple Health Care coverage, by type of coverage

Associated Apple Health Care clients and estimated medical and mental health expenditures PREPARED BY: DSHS Research and Data Analysis Division, September 2019

# Employed Apple Health Care (AHC) clients and their AHC-covered dependents

	January 2019	April 2019
Number of Employed Clients	9	8
Number Employed 0-91 Days with Firm	1	0
Number Employed 92-365 Days with Firm	1	2
Number Employed 366+ Days with Firm	7	6
Associated Apple Health Care Clients	10	8
Family Medical/Pregnant Women	0	0
Children's Medical and SCHIP	4	2
New Adult	6	6
Persons with Disabilities	0	0
Other Coverage	0	0
Monthly Medical and MH Expenditures - All Funds	\$3,443	\$3,077
General Fund-Federal	\$3,022	\$2,839
General Fund-State and Other Sources	\$420	\$237

# Non-client individuals with dependents with Apple Health Care coverage

	January 2019	April 2019
Number of Employed Non-Clients	39	46
Number Employed 0-91 Days with Firm	0	2
Number Employed 92-365 Days with Firm	2	4
Number Employed 366+ Days with Firm	37	40
Associated Apple Health Care Clients	71	90
Family Medical/Pregnant Women	0	0
Children's Medical and SCHIP	71	90
New Adult	0	0
Persons with Disabilities	0	0
Other Coverage	0	0
Monthly Medical and MH Expenditures - All Funds	\$12,794	\$16,325
General Fund-Federal	\$6,462	\$8,257
General Fund-State and Other Sources	\$6,333	\$8,067

# **TOTAL**

	January 2019	April 2019
Number of Employed Clients/Non-Clients	48	54
Number Employed 0-91 Days with Firm	1	2
Number Employed 92-365 Days with Firm	3	6
Number Employed 366+ Days with Firm	44	46
Associated Apple Health Care Clients	81	98
Family Medical/Pregnant Women	0	0
Children's Medical and SCHIP	75	92
New Adult	6	6
Persons with Disabilities	0	0
Other Coverage	0	0
Monthly Medical and MH Expenditures - All Funds	\$16,237	\$19,401
General Fund-Federal	\$9,484	\$11,097
General Fund-State and Other Sources	\$6,753	\$8,305

#### **524. EAST VALLEY SCHOOL DISTRICT**

### Clients and non-clients with dependents with Apple Health Care coverage, by type of coverage

Associated Apple Health Care clients and estimated medical and mental health expenditures PREPARED BY: DSHS Research and Data Analysis Division, September 2019

### Employed Apple Health Care (AHC) clients and their AHC-covered dependents

	January 2019	April 2019
Number of Employed Clients	27	27
Number Employed 0-91 Days with Firm	0	0
Number Employed 92-365 Days with Firm	7	6
Number Employed 366+ Days with Firm	20	21
Associated Apple Health Care Clients	65	62
Family Medical/Pregnant Women	7	7
Children's Medical and SCHIP	36	35
New Adult	22	20
Persons with Disabilities	0	0
Other Coverage	0	0
Monthly Medical and MH Expenditures - All Funds	\$19,708	\$18,621
General Fund-Federal	\$14,624	\$13,647
General Fund-State and Other Sources	\$5,084	\$4,974

# Non-client individuals with dependents with Apple Health Care coverage

	January 2019	April 2019
Number of Employed Non-Clients	24	23
Number Employed 0-91 Days with Firm	0	0
Number Employed 92-365 Days with Firm	0	1
Number Employed 366+ Days with Firm	24	22
Associated Apple Health Care Clients	40	43
Family Medical/Pregnant Women	2	1
Children's Medical and SCHIP	38	41
New Adult	0	1
Persons with Disabilities	0	0
Other Coverage	0	0
Monthly Medical and MH Expenditures - All Funds	\$7,848	\$8,395
General Fund-Federal	\$3,976	\$4,467
General Fund-State and Other Sources	\$3,872	\$3,929

# **TOTAL**

	January 2019	April 2019
Number of Employed Clients/Non-Clients	51	50
Number Employed 0-91 Days with Firm	0	0
Number Employed 92-365 Days with Firm	7	7
Number Employed 366+ Days with Firm	44	43
Associated Apple Health Care Clients	105	105
Family Medical/Pregnant Women	9	8
Children's Medical and SCHIP	74	76
New Adult	22	21
Persons with Disabilities	0	0
Other Coverage	0	0
Monthly Medical and MH Expenditures - All Funds	\$27,556	\$27,016
General Fund-Federal	\$18,600	\$18,114
General Fund-State and Other Sources	\$8,955	\$8,903

#### **524. MARATHON PETROLEUM**

### Clients and non-clients with dependents with Apple Health Care coverage, by type of coverage

Associated Apple Health Care clients and estimated medical and mental health expenditures PREPARED BY: DSHS Research and Data Analysis Division, September 2019

# Employed Apple Health Care (AHC) clients and their AHC-covered dependents

	January 2019	April 2019
Number of Employed Clients	40	32
Number Employed 0-91 Days with Firm	5	1
Number Employed 92-365 Days with Firm	12	11
Number Employed 366+ Days with Firm	23	20
Associated Apple Health Care Clients	79	59
Family Medical/Pregnant Women	9	8
Children's Medical and SCHIP	34	23
New Adult	36	28
Persons with Disabilities	0	0
Other Coverage	0	0
Monthly Medical and MH Expenditures - All Funds	\$26,573	\$20,491
General Fund-Federal	\$21,092	\$16,317
General Fund-State and Other Sources	\$5,481	\$4,174

# Non-client individuals with dependents with Apple Health Care coverage

	January 2019	April 2019
Number of Employed Non-Clients	15	14
Number Employed 0-91 Days with Firm	0	0
Number Employed 92-365 Days with Firm	1	0
Number Employed 366+ Days with Firm	14	14
Associated Apple Health Care Clients	26	22
Family Medical/Pregnant Women	1	0
Children's Medical and SCHIP	23	21
New Adult	1	1
Persons with Disabilities	1	0
Other Coverage	0	0
Monthly Medical and MH Expenditures - All Funds	\$6,005	\$4,298
General Fund-Federal	\$3,219	\$2,366
General Fund-State and Other Sources	\$2,786	\$1,932

# **TOTAL**

	January 2019	April 2019
Number of Employed Clients/Non-Clients	55	46
Number Employed 0-91 Days with Firm	5	1
Number Employed 92-365 Days with Firm	13	11
Number Employed 366+ Days with Firm	37	34
Associated Apple Health Care Clients	105	81
Family Medical/Pregnant Women	10	8
Children's Medical and SCHIP	57	44
New Adult	37	29
Persons with Disabilities	1	0
Other Coverage	0	0
Monthly Medical and MH Expenditures - All Funds	\$32,578	\$24,789
General Fund-Federal	\$24,312	\$18,682
General Fund-State and Other Sources	\$8,266	\$6,106

#### **526. G4S SECURE SOLUTIONS**

### Clients and non-clients with dependents with Apple Health Care coverage, by type of coverage

Associated Apple Health Care clients and estimated medical and mental health expenditures PREPARED BY: DSHS Research and Data Analysis Division, September 2019

### Employed Apple Health Care (AHC) clients and their AHC-covered dependents


	January 2019	April 2019
Number of Employed Clients	24	17
Number Employed 0-91 Days with Firm	1	0
Number Employed 92-365 Days with Firm	7	3
Number Employed 366+ Days with Firm	16	14
Associated Apple Health Care Clients	72	54
Family Medical/Pregnant Women	13	8
Children's Medical and SCHIP	36	27
New Adult	23	19
Persons with Disabilities	0	0
Other Coverage	0	0
Monthly Medical and MH Expenditures - All Funds	\$22,882	\$17,149
General Fund-Federal	\$16,428	\$12,720
General Fund-State and Other Sources	\$6,454	\$4,428

# Non-client individuals with dependents with Apple Health Care coverage

	January 2019	April 2019
Number of Employed Non-Clients	30	29
Number Employed 0-91 Days with Firm	0	0
Number Employed 92-365 Days with Firm	1	0
Number Employed 366+ Days with Firm	29	29
Associated Apple Health Care Clients	51	48
Family Medical/Pregnant Women	0	0
Children's Medical and SCHIP	45	43
New Adult	4	3
Persons with Disabilities	1	1
Other Coverage	1	1
Monthly Medical and MH Expenditures - All Funds	\$11,223	\$10,414
General Fund-Federal	\$6,590	\$5,943
General Fund-State and Other Sources	\$4,632	\$4,471

# **TOTAL**

	January 2019	April 2019
Number of Employed Clients/Non-Clients	54	46
Number Employed 0-91 Days with Firm	1	0
Number Employed 92-365 Days with Firm	8	3
Number Employed 366+ Days with Firm	45	43
Associated Apple Health Care Clients	123	102
Family Medical/Pregnant Women	13	8
Children's Medical and SCHIP	81	70
New Adult	27	22
Persons with Disabilities	1	1
Other Coverage	1	1
Monthly Medical and MH Expenditures - All Funds	\$34,105	\$27,563
General Fund-Federal	\$23,019	\$18,663
General Fund-State and Other Sources	\$11,086	\$8,899



#### **526. LAKELAND VILLAGE**

### Clients and non-clients with dependents with Apple Health Care coverage, by type of coverage

Associated Apple Health Care clients and estimated medical and mental health expenditures PREPARED BY: DSHS Research and Data Analysis Division, September 2019

# Employed Apple Health Care (AHC) clients and their AHC-covered dependents

	January 2019	April 2019
Number of Employed Clients	30	32
Number Employed 0-91 Days with Firm	1	3
Number Employed 92-365 Days with Firm	1	1
Number Employed 366+ Days with Firm	28	28
Associated Apple Health Care Clients	49	52
Family Medical/Pregnant Women	5	6
Children's Medical and SCHIP	16	16
New Adult	12	14
Persons with Disabilities	10	10
Other Coverage	6	6
Monthly Medical and MH Expenditures - All Funds	\$21,611	\$22,968
General Fund-Federal	\$12,983	\$14,096
General Fund-State and Other Sources	\$8,628	\$8,873

# Non-client individuals with dependents with Apple Health Care coverage

	January 2019	April 2019
Number of Employed Non-Clients	19	19
Number Employed 0-91 Days with Firm	0	0
Number Employed 92-365 Days with Firm	0	1
Number Employed 366+ Days with Firm	19	18
Associated Apple Health Care Clients	47	49
Family Medical/Pregnant Women	0	0
Children's Medical and SCHIP	46	48
New Adult	0	0
Persons with Disabilities	1	1
Other Coverage	0	0
Monthly Medical and MH Expenditures - All Funds	\$9,311	\$9,678
General Fund-Federal	\$4,656	\$4,839
General Fund-State and Other Sources	\$4,656	\$4,839

# **TOTAL**

	January 2019	April 2019
Number of Employed Clients/Non-Clients	49	51
Number Employed 0-91 Days with Firm	1	3
Number Employed 92-365 Days with Firm	1	2
Number Employed 366+ Days with Firm	47	46
Associated Apple Health Care Clients	96	101
Family Medical/Pregnant Women	5	6
Children's Medical and SCHIP	62	64
New Adult	12	14
Persons with Disabilities	11	11
Other Coverage	6	6
Monthly Medical and MH Expenditures - All Funds	\$30,922	\$32,646
General Fund-Federal	\$17,639	\$18,934
General Fund-State and Other Sources	\$13,283	\$13,711

#### **526. PRICE COLD STORAGE**

# Clients and non-clients with dependents with Apple Health Care coverage, by type of coverage

Associated Apple Health Care clients and estimated medical and mental health expenditures PREPARED BY: DSHS Research and Data Analysis Division, September 2019

# Employed Apple Health Care (AHC) clients and their AHC-covered dependents

	January 2019	April 2019
Number of Employed Clients	28	26
Number Employed 0-91 Days with Firm	4	1
Number Employed 92-365 Days with Firm	2	4
Number Employed 366+ Days with Firm	22	21
Associated Apple Health Care Clients	75	74
Family Medical/Pregnant Women	3	4
Children's Medical and SCHIP	44	45
New Adult	28	25
Persons with Disabilities	0	0
Other Coverage	0	0
Monthly Medical and MH Expenditures - All Funds	\$22,026	\$21,308
General Fund-Federal	\$17,028	\$16,018
General Fund-State and Other Sources	\$4,999	\$5,290

# Non-client individuals with dependents with Apple Health Care coverage

	January 2019	April 2019
Number of Employed Non-Clients	23	23
Number Employed 0-91 Days with Firm	0	0
Number Employed 92-365 Days with Firm	2	2
Number Employed 366+ Days with Firm	21	21
Associated Apple Health Care Clients	33	34
Family Medical/Pregnant Women	0	1
Children's Medical and SCHIP	30	31
New Adult	3	2
Persons with Disabilities	0	0
Other Coverage	0	0
Monthly Medical and MH Expenditures - All Funds	\$6,821	\$6,988
General Fund-Federal	\$4,139	\$4,058
General Fund-State and Other Sources	\$2,682	\$2,930

# **TOTAL**

	January 2019	April 2019
Number of Employed Clients/Non-Clients	51	49
Number Employed 0-91 Days with Firm	4	1
Number Employed 92-365 Days with Firm	4	6
Number Employed 366+ Days with Firm	43	42
Associated Apple Health Care Clients	108	108
Family Medical/Pregnant Women	3	5
Children's Medical and SCHIP	74	76
New Adult	31	27
Persons with Disabilities	0	0
Other Coverage	0	0
Monthly Medical and MH Expenditures - All Funds	\$28,848	\$28,296
General Fund-Federal	\$21,167	\$20,076
General Fund-State and Other Sources	\$7,681	\$8,220

#### **526. SANMAR CORPORATION**

# Clients and non-clients with dependents with Apple Health Care coverage, by type of coverage

Associated Apple Health Care clients and estimated medical and mental health expenditures PREPARED BY: DSHS Research and Data Analysis Division, September 2019

### Employed Apple Health Care (AHC) clients and their AHC-covered dependents


	January 2019	April 2019
Number of Employed Clients	10	9
Number Employed 0-91 Days with Firm	0	1
Number Employed 92-365 Days with Firm	2	2
Number Employed 366+ Days with Firm	8	6
Associated Apple Health Care Clients	24	18
Family Medical/Pregnant Women	4	3
Children's Medical and SCHIP	14	10
New Adult	5	4
Persons with Disabilities	1	1
Other Coverage	0	0
Monthly Medical and MH Expenditures - All Funds	\$7,525	\$5,887
General Fund-Federal	\$4,847	\$3,811
General Fund-State and Other Sources	\$2,678	\$2,076

# Non-client individuals with dependents with Apple Health Care coverage

	January 2019	April 2019
Number of Employed Non-Clients	40	41
Number Employed 0-91 Days with Firm	0	0
Number Employed 92-365 Days with Firm	0	0
Number Employed 366+ Days with Firm	40	41
Associated Apple Health Care Clients	89	86
Family Medical/Pregnant Women	0	0
Children's Medical and SCHIP	89	86
New Adult	0	0
Persons with Disabilities	0	0
Other Coverage	0	0
Monthly Medical and MH Expenditures - All Funds	\$16,085	\$15,555
General Fund-Federal	\$8,294	\$7,977
General Fund-State and Other Sources	\$7,791	\$7,578

# **TOTAL**

	January 2019	April 2019
Number of Employed Clients/Non-Clients	50	50
Number Employed 0-91 Days with Firm	0	1
Number Employed 92-365 Days with Firm	2	2
Number Employed 366+ Days with Firm	48	47
Associated Apple Health Care Clients	113	104
Family Medical/Pregnant Women	4	3
Children's Medical and SCHIP	103	96
New Adult	5	4
Persons with Disabilities	1	1
Other Coverage	0	0
Monthly Medical and MH Expenditures - All Funds	\$23,610	\$21,441
General Fund-Federal	\$13,141	\$11,787
General Fund-State and Other Sources	\$10,469	\$9,654





#### 530. A-1 PERFORMANCE

### Clients and non-clients with dependents with Apple Health Care coverage, by type of coverage

Associated Apple Health Care clients and estimated medical and mental health expenditures PREPARED BY: DSHS Research and Data Analysis Division, September 2019

# Employed Apple Health Care (AHC) clients and their AHC-covered dependents

	January 2019	April 2019
Number of Employed Clients	44	43
Number Employed 0-91 Days with Firm	1	0
Number Employed 92-365 Days with Firm	11	11
Number Employed 366+ Days with Firm	32	32
Associated Apple Health Care Clients	60	60
Family Medical/Pregnant Women	7	4
Children's Medical and SCHIP	19	19
New Adult	22	25
Persons with Disabilities	12	12
Other Coverage	0	0
Monthly Medical and MH Expenditures - All Funds	\$27,239	\$27,232
General Fund-Federal	\$18,390	\$19,037
General Fund-State and Other Sources	\$8,849	\$8,195

# Non-client individuals with dependents with Apple Health Care coverage

	January 2019	April 2019
Number of Employed Non-Clients	7	5
Number Employed 0-91 Days with Firm	0	0
Number Employed 92-365 Days with Firm	0	0
Number Employed 366+ Days with Firm	7	5
Associated Apple Health Care Clients	5	5
Family Medical/Pregnant Women	1	0
Children's Medical and SCHIP	4	4
New Adult	0	1
Persons with Disabilities	0	0
Other Coverage	0	0
Monthly Medical and MH Expenditures - All Funds	\$1,186	\$1,184
General Fund-Federal	\$593	\$809
General Fund-State and Other Sources	\$593	\$375

# **TOTAL**

	January 2019	April 2019
Number of Employed Clients/Non-Clients	51	48
Number Employed 0-91 Days with Firm	1	0
Number Employed 92-365 Days with Firm	11	11
Number Employed 366+ Days with Firm	39	37
Associated Apple Health Care Clients	65	65
Family Medical/Pregnant Women	8	4
Children's Medical and SCHIP	23	23
New Adult	22	26
Persons with Disabilities	12	12
Other Coverage	0	0
Monthly Medical and MH Expenditures - All Funds	\$28,425	\$28,417
General Fund-Federal	\$18,983	\$19,846
General Fund-State and Other Sources	\$9,442	\$8,571

#### **530. AMERICAN EAGLE**

### Clients and non-clients with dependents with Apple Health Care coverage, by type of coverage

Associated Apple Health Care clients and estimated medical and mental health expenditures PREPARED BY: DSHS Research and Data Analysis Division, September 2019

# Employed Apple Health Care (AHC) clients and their AHC-covered dependents

	January 2019	April 2019
Number of Employed Clients	37	37
Number Employed 0-91 Days with Firm	1	2
Number Employed 92-365 Days with Firm	12	10
Number Employed 366+ Days with Firm	24	25
Associated Apple Health Care Clients	38	32
Family Medical/Pregnant Women	6	5
Children's Medical and SCHIP	12	5
New Adult	19	22
Persons with Disabilities	1	0
Other Coverage	0	0
Monthly Medical and MH Expenditures - All Funds	\$13,789	\$13,123
General Fund-Federal	\$11,014	\$11,332
General Fund-State and Other Sources	\$2,775	\$1,791

# Non-client individuals with dependents with Apple Health Care coverage

	January 2019	April 2019
Number of Employed Non-Clients	12	13
Number Employed 0-91 Days with Firm	0	0
Number Employed 92-365 Days with Firm	1	1
Number Employed 366+ Days with Firm	11	12
Associated Apple Health Care Clients	13	15
Family Medical/Pregnant Women	0	0
Children's Medical and SCHIP	13	15
New Adult	0	0
Persons with Disabilities	0	0
Other Coverage	0	0
Monthly Medical and MH Expenditures - All Funds	\$2,371	\$2,738
General Fund-Federal	\$1,212	\$1,395
General Fund-State and Other Sources	\$1,160	\$1,343

# **TOTAL**

	January 2019	April 2019
Number of Employed Clients/Non-Clients	49	50
Number Employed 0-91 Days with Firm	1	2
Number Employed 92-365 Days with Firm	13	11
Number Employed 366+ Days with Firm	35	37
Associated Apple Health Care Clients	51	47
Family Medical/Pregnant Women	6	5
Children's Medical and SCHIP	25	20
New Adult	19	22
Persons with Disabilities	1	0
Other Coverage	0	0
Monthly Medical and MH Expenditures - All Funds	\$16,160	\$15,860
General Fund-Federal	\$12,226	\$12,726
General Fund-State and Other Sources	\$3,934	\$3,134

#### **530. COUNTRY MERCANTILE**

# Clients and non-clients with dependents with Apple Health Care coverage, by type of coverage

Associated Apple Health Care clients and estimated medical and mental health expenditures PREPARED BY: DSHS Research and Data Analysis Division, September 2019

### Employed Apple Health Care (AHC) clients and their AHC-covered dependents

	January 2019	April 2019
Number of Employed Clients	21	17
Number Employed 0-91 Days with Firm	0	0
Number Employed 92-365 Days with Firm	5	3
Number Employed 366+ Days with Firm	16	14
Associated Apple Health Care Clients	16	14
Family Medical/Pregnant Women	2	1
Children's Medical and SCHIP	7	6
New Adult	7	7
Persons with Disabilities	0	0
Other Coverage	0	0
Monthly Medical and MH Expenditures - All Funds	\$5,333	\$4,715
General Fund-Federal	\$4,236	\$3,875
General Fund-State and Other Sources	\$1,097	\$840

# Non-client individuals with dependents with Apple Health Care coverage

	January 2019	April 2019
Number of Employed Non-Clients	31	30
Number Employed 0-91 Days with Firm	0	0
Number Employed 92-365 Days with Firm	2	1
Number Employed 366+ Days with Firm	29	29
Associated Apple Health Care Clients	61	61
Family Medical/Pregnant Women	0	0
Children's Medical and SCHIP	60	60
New Adult	1	1
Persons with Disabilities	0	0
Other Coverage	0	0
Monthly Medical and MH Expenditures - All Funds	\$11,305	\$11,333
General Fund-Federal	\$6,073	\$6,009
General Fund-State and Other Sources	\$5,232	\$5,324

# **TOTAL**

	January 2019	April 2019
Number of Employed Clients/Non-Clients	52	47
Number Employed 0-91 Days with Firm	0	0
Number Employed 92-365 Days with Firm	7	4
Number Employed 366+ Days with Firm	45	43
Associated Apple Health Care Clients	77	75
Family Medical/Pregnant Women	2	1
Children's Medical and SCHIP	67	66
New Adult	8	8
Persons with Disabilities	0	0
Other Coverage	0	0
Monthly Medical and MH Expenditures - All Funds	\$16,638	\$16,048
General Fund-Federal	\$10,310	\$9,884
General Fund-State and Other Sources	\$6,328	\$6,163

#### **530. FAMILY HOME CARE**

### Clients and non-clients with dependents with Apple Health Care coverage, by type of coverage

Associated Apple Health Care clients and estimated medical and mental health expenditures PREPARED BY: DSHS Research and Data Analysis Division, September 2019

# Employed Apple Health Care (AHC) clients and their AHC-covered dependents

	January 2019	April 2019
Number of Employed Clients	38	33
Number Employed 0-91 Days with Firm	0	0
Number Employed 92-365 Days with Firm	10	9
Number Employed 366+ Days with Firm	28	24
Associated Apple Health Care Clients	83	70
Family Medical/Pregnant Women	9	5
Children's Medical and SCHIP	49	41
New Adult	24	22
Persons with Disabilities	1	2
Other Coverage	0	0
Monthly Medical and MH Expenditures - All Funds	\$24,185	\$20,888
General Fund-Federal	\$17,296	\$15,214
General Fund-State and Other Sources	\$6,888	\$5,674

# Non-client individuals with dependents with Apple Health Care coverage

	January 2019	April 2019
Number of Employed Non-Clients	14	14
Number Employed 0-91 Days with Firm	0	0
Number Employed 92-365 Days with Firm	2	2
Number Employed 366+ Days with Firm	12	12
Associated Apple Health Care Clients	18	19
Family Medical/Pregnant Women	1	1
Children's Medical and SCHIP	17	18
New Adult	0	0
Persons with Disabilities	0	0
Other Coverage	0	0
Monthly Medical and MH Expenditures - All Funds	\$3,558	\$3,741
General Fund-Federal	\$1,805	\$1,896
General Fund-State and Other Sources	\$1,753	\$1,844

# **TOTAL**

	January 2019	April 2019
Number of Employed Clients/Non-Clients	52	47
Number Employed 0-91 Days with Firm	0	0
Number Employed 92-365 Days with Firm	12	11
Number Employed 366+ Days with Firm	40	36
Associated Apple Health Care Clients	101	89
Family Medical/Pregnant Women	10	6
Children's Medical and SCHIP	66	59
New Adult	24	22
Persons with Disabilities	1	2
Other Coverage	0	0
Monthly Medical and MH Expenditures - All Funds	\$27,742	\$24,629
General Fund-Federal	\$19,101	\$17,111
General Fund-State and Other Sources	\$8,641	\$7,518

#### **530. GRAYS HARBOR COLLEGE**

### Clients and non-clients with dependents with Apple Health Care coverage, by type of coverage

Associated Apple Health Care clients and estimated medical and mental health expenditures PREPARED BY: DSHS Research and Data Analysis Division, September 2019

# Employed Apple Health Care (AHC) clients and their AHC-covered dependents

	January 2019	April 2019
Number of Employed Clients	39	35
Number Employed 0-91 Days with Firm	4	4
Number Employed 92-365 Days with Firm	13	10
Number Employed 366+ Days with Firm	22	21
Associated Apple Health Care Clients	59	54
Family Medical/Pregnant Women	11	11
Children's Medical and SCHIP	22	20
New Adult	25	23
Persons with Disabilities	1	0
Other Coverage	0	0
Monthly Medical and MH Expenditures - All Funds	\$21,384	\$19,227
General Fund-Federal	\$16,113	\$14,601
General Fund-State and Other Sources	\$5,271	\$4,627

# Non-client individuals with dependents with Apple Health Care coverage

	January 2019	April 2019
Number of Employed Non-Clients	12	13
Number Employed 0-91 Days with Firm	0	0
Number Employed 92-365 Days with Firm	0	0
Number Employed 366+ Days with Firm	12	13
Associated Apple Health Care Clients	13	16
Family Medical/Pregnant Women	0	1
Children's Medical and SCHIP	11	14
New Adult	2	1
Persons with Disabilities	0	0
Other Coverage	0	0
Monthly Medical and MH Expenditures - All Funds	\$2,909	\$3,460
General Fund-Federal	\$1,914	\$1,973
General Fund-State and Other Sources	\$995	\$1,487

# **TOTAL**

	January 2019	April 2019
Number of Employed Clients/Non-Clients	51	48
Number Employed 0-91 Days with Firm	4	4
Number Employed 92-365 Days with Firm	13	10
Number Employed 366+ Days with Firm	34	34
Associated Apple Health Care Clients	72	70
Family Medical/Pregnant Women	11	12
Children's Medical and SCHIP	33	34
New Adult	27	24
Persons with Disabilities	1	0
Other Coverage	0	0
Monthly Medical and MH Expenditures - All Funds	\$24,293	\$22,688
General Fund-Federal	\$18,027	\$16,574
General Fund-State and Other Sources	\$6,266	\$6,114

#### **530. PREMERA BLUE CROSS**

### Clients and non-clients with dependents with Apple Health Care coverage, by type of coverage

Associated Apple Health Care clients and estimated medical and mental health expenditures PREPARED BY: DSHS Research and Data Analysis Division, September 2019

# Employed Apple Health Care (AHC) clients and their AHC-covered dependents

	January 2019	April 2019
Number of Employed Clients	9	12
Number Employed 0-91 Days with Firm	0	1
Number Employed 92-365 Days with Firm	0	0
Number Employed 366+ Days with Firm	9	11
Associated Apple Health Care Clients	18	25
Family Medical/Pregnant Women	4	4
Children's Medical and SCHIP	9	12
New Adult	5	9
Persons with Disabilities	0	0
Other Coverage	0	0
Monthly Medical and MH Expenditures - All Funds	\$5,722	\$8,078
General Fund-Federal	\$3,945	\$5,991
General Fund-State and Other Sources	\$1,777	\$2,088

# Non-client individuals with dependents with Apple Health Care coverage

	January 2019	April 2019
Number of Employed Non-Clients	41	37
Number Employed 0-91 Days with Firm	0	0
Number Employed 92-365 Days with Firm	0	0
Number Employed 366+ Days with Firm	41	37
Associated Apple Health Care Clients	86	81
Family Medical/Pregnant Women	0	0
Children's Medical and SCHIP	86	81
New Adult	0	0
Persons with Disabilities	0	0
Other Coverage	0	0
Monthly Medical and MH Expenditures - All Funds	\$15,637	\$14,750
General Fund-Federal	\$8,131	\$7,609
General Fund-State and Other Sources	\$7,506	\$7,140

# **TOTAL**

	January 2019	April 2019
Number of Employed Clients/Non-Clients	50	49
Number Employed 0-91 Days with Firm	0	1
Number Employed 92-365 Days with Firm	0	0
Number Employed 366+ Days with Firm	50	48
Associated Apple Health Care Clients	104	106
Family Medical/Pregnant Women	4	4
Children's Medical and SCHIP	95	93
New Adult	5	9
Persons with Disabilities	0	0
Other Coverage	0	0
Monthly Medical and MH Expenditures - All Funds	\$21,359	\$22,828
General Fund-Federal	\$12,077	\$13,600
General Fund-State and Other Sources	\$9,283	\$9,228

#### **536. DEJA VU**

## Clients and non-clients with dependents with Apple Health Care coverage, by type of coverage

Associated Apple Health Care clients and estimated medical and mental health expenditures PREPARED BY: DSHS Research and Data Analysis Division, September 2019

# Employed Apple Health Care (AHC) clients and their AHC-covered dependents

	January 2019	April 2019
Number of Employed Clients	43	41
Number Employed 0-91 Days with Firm	1	2
Number Employed 92-365 Days with Firm	15	14
Number Employed 366+ Days with Firm	27	25
Associated Apple Health Care Clients	71	74
Family Medical/Pregnant Women	10	13
Children's Medical and SCHIP	29	32
New Adult	31	28
Persons with Disabilities	1	1
Other Coverage	0	0
Monthly Medical and MH Expenditures - All Funds	\$24,923	\$25,295
General Fund-Federal	\$19,183	\$18,719
General Fund-State and Other Sources	\$5,740	\$6,576

# Non-client individuals with dependents with Apple Health Care coverage

	January 2019	April 2019
Number of Employed Non-Clients	8	6
Number Employed 0-91 Days with Firm	0	0
Number Employed 92-365 Days with Firm	3	0
Number Employed 366+ Days with Firm	5	6
Associated Apple Health Care Clients	11	8
Family Medical/Pregnant Women	0	0
Children's Medical and SCHIP	11	8
New Adult	0	0
Persons with Disabilities	0	0
Other Coverage	0	0
Monthly Medical and MH Expenditures - All Funds	\$2,014	\$1,465
General Fund-Federal	\$1,007	\$733
General Fund-State and Other Sources	\$1,007	\$733

# **TOTAL**

	January 2019	April 2019
Number of Employed Clients/Non-Clients	51	47
Number Employed 0-91 Days with Firm	1	2
Number Employed 92-365 Days with Firm	18	14
Number Employed 366+ Days with Firm	32	31
Associated Apple Health Care Clients	82	82
Family Medical/Pregnant Women	10	13
Children's Medical and SCHIP	40	40
New Adult	31	28
Persons with Disabilities	1	1
Other Coverage	0	0
Monthly Medical and MH Expenditures - All Funds	\$26,937	\$26,760
General Fund-Federal	\$20,190	\$19,451
General Fund-State and Other Sources	\$6,747	\$7,309

#### **536. FROSTY PACKING**

### Clients and non-clients with dependents with Apple Health Care coverage, by type of coverage

Associated Apple Health Care clients and estimated medical and mental health expenditures PREPARED BY: DSHS Research and Data Analysis Division, September 2019

# Employed Apple Health Care (AHC) clients and their AHC-covered dependents

	January 2019	April 2019
Number of Employed Clients	11	10
Number Employed 0-91 Days with Firm	1	0
Number Employed 92-365 Days with Firm	0	2
Number Employed 366+ Days with Firm	10	8
Associated Apple Health Care Clients	21	17
Family Medical/Pregnant Women	1	1
Children's Medical and SCHIP	12	9
New Adult	8	7
Persons with Disabilities	0	0
Other Coverage	0	0
Monthly Medical and MH Expenditures - All Funds	\$6,228	\$5,223
General Fund-Federal	\$4,953	\$4,072
General Fund-State and Other Sources	\$1,275	\$1,150

# Non-client individuals with dependents with Apple Health Care coverage

	January 2019	April 2019
Number of Employed Non-Clients	37	40
Number Employed 0-91 Days with Firm	0	0
Number Employed 92-365 Days with Firm	3	5
Number Employed 366+ Days with Firm	34	35
Associated Apple Health Care Clients	80	85
Family Medical/Pregnant Women	0	0
Children's Medical and SCHIP	78	83
New Adult	2	2
Persons with Disabilities	0	0
Other Coverage	0	0
Monthly Medical and MH Expenditures - All Funds	\$15,002	\$15,858
General Fund-Federal	\$8,108	\$8,531
General Fund-State and Other Sources	\$6,894	\$7,327

# **TOTAL**

	January 2019	April 2019
Number of Employed Clients/Non-Clients	48	50
Number Employed 0-91 Days with Firm	1	0
Number Employed 92-365 Days with Firm	3	7
Number Employed 366+ Days with Firm	44	43
Associated Apple Health Care Clients	101	102
Family Medical/Pregnant Women	1	1
Children's Medical and SCHIP	90	92
New Adult	10	9
Persons with Disabilities	0	0
Other Coverage	0	0
Monthly Medical and MH Expenditures - All Funds	\$21,230	\$21,081
General Fund-Federal	\$13,061	\$12,604
General Fund-State and Other Sources	\$8,169	\$8,477

#### 536. ILANI CASINO

### Clients and non-clients with dependents with Apple Health Care coverage, by type of coverage

Associated Apple Health Care clients and estimated medical and mental health expenditures PREPARED BY: DSHS Research and Data Analysis Division, September 2019

# Employed Apple Health Care (AHC) clients and their AHC-covered dependents

	January 2019	April 2019
Number of Employed Clients	31	28
Number Employed 0-91 Days with Firm	1	2
Number Employed 92-365 Days with Firm	10	9
Number Employed 366+ Days with Firm	20	17
Associated Apple Health Care Clients	82	66
Family Medical/Pregnant Women	14	11
Children's Medical and SCHIP	43	36
New Adult	23	18
Persons with Disabilities	2	1
Other Coverage	0	0
Monthly Medical and MH Expenditures - All Funds	\$26,620	\$20,786
General Fund-Federal	\$18,297	\$14,296
General Fund-State and Other Sources	\$8,323	\$6,490

# Non-client individuals with dependents with Apple Health Care coverage

	January 2019	April 2019
Number of Employed Non-Clients	18	21
Number Employed 0-91 Days with Firm	0	0
Number Employed 92-365 Days with Firm	3	4
Number Employed 366+ Days with Firm	15	17
Associated Apple Health Care Clients	34	39
Family Medical/Pregnant Women	1	1
Children's Medical and SCHIP	32	37
New Adult	1	1
Persons with Disabilities	0	0
Other Coverage	0	0
Monthly Medical and MH Expenditures - All Funds	\$6,747	\$7,653
General Fund-Federal	\$3,643	\$4,122
General Fund-State and Other Sources	\$3,105	\$3,532

# **TOTAL**

	January 2019	April 2019
Number of Employed Clients/Non-Clients	49	49
Number Employed 0-91 Days with Firm	1	2
Number Employed 92-365 Days with Firm	13	13
Number Employed 366+ Days with Firm	35	34
Associated Apple Health Care Clients	116	105
Family Medical/Pregnant Women	15	12
Children's Medical and SCHIP	75	73
New Adult	24	19
Persons with Disabilities	2	1
Other Coverage	0	0
Monthly Medical and MH Expenditures - All Funds	\$33,367	\$28,439
General Fund-Federal	\$21,939	\$18,418
General Fund-State and Other Sources	\$11,427	\$10,022

#### **536. PLANET FITNESS**

## Clients and non-clients with dependents with Apple Health Care coverage, by type of coverage

Associated Apple Health Care clients and estimated medical and mental health expenditures PREPARED BY: DSHS Research and Data Analysis Division, September 2019

# Employed Apple Health Care (AHC) clients and their AHC-covered dependents

	January 2019	April 2019
Number of Employed Clients	47	42
Number Employed 0-91 Days with Firm	8	2
Number Employed 92-365 Days with Firm	18	22
Number Employed 366+ Days with Firm	21	18
Associated Apple Health Care Clients	72	61
Family Medical/Pregnant Women	17	10
Children's Medical and SCHIP	23	19
New Adult	30	30
Persons with Disabilities	2	2
Other Coverage	0	0
Monthly Medical and MH Expenditures - All Funds	\$27,253	\$23,344
General Fund-Federal	\$20,131	\$18,177
General Fund-State and Other Sources	\$7,122	\$5,167

# Non-client individuals with dependents with Apple Health Care coverage

	January 2019	April 2019
Number of Employed Non-Clients	4	5
Number Employed 0-91 Days with Firm	0	0
Number Employed 92-365 Days with Firm	1	1
Number Employed 366+ Days with Firm	3	4
Associated Apple Health Care Clients	5	7
Family Medical/Pregnant Women	0	0
Children's Medical and SCHIP	5	7
New Adult	0	0
Persons with Disabilities	0	0
Other Coverage	0	0
Monthly Medical and MH Expenditures - All Funds	\$906	\$1,273
General Fund-Federal	\$479	\$662
General Fund-State and Other Sources	\$427	\$610

# **TOTAL**

	January 2019	April 2019
Number of Employed Clients/Non-Clients	51	47
Number Employed 0-91 Days with Firm	8	2
Number Employed 92-365 Days with Firm	19	23
Number Employed 366+ Days with Firm	24	22
Associated Apple Health Care Clients	77	68
Family Medical/Pregnant Women	17	10
Children's Medical and SCHIP	28	26
New Adult	30	30
Persons with Disabilities	2	2
Other Coverage	0	0
Monthly Medical and MH Expenditures - All Funds	\$28,159	\$24,616
General Fund-Federal	\$20,610	\$18,839
General Fund-State and Other Sources	\$7,549	\$5,777

#### **536. SEATTLE CENTRAL COLLEGE**

## Clients and non-clients with dependents with Apple Health Care coverage, by type of coverage

Associated Apple Health Care clients and estimated medical and mental health expenditures PREPARED BY: DSHS Research and Data Analysis Division, September 2019

# Employed Apple Health Care (AHC) clients and their AHC-covered dependents

	January 2019	April 2019
Number of Employed Clients	46	42
Number Employed 0-91 Days with Firm	1	2
Number Employed 92-365 Days with Firm	13	10
Number Employed 366+ Days with Firm	32	30
Associated Apple Health Care Clients	64	55
Family Medical/Pregnant Women	5	3
Children's Medical and SCHIP	20	15
New Adult	33	34
Persons with Disabilities	6	3
Other Coverage	0	0
Monthly Medical and MH Expenditures - All Funds	\$25,518	\$21,485
General Fund-Federal	\$19,858	\$18,058
General Fund-State and Other Sources	\$5,660	\$3,427

# Non-client individuals with dependents with Apple Health Care coverage

	January 2019	April 2019
Number of Employed Non-Clients	5	5
Number Employed 0-91 Days with Firm	0	0
Number Employed 92-365 Days with Firm	1	0
Number Employed 366+ Days with Firm	4	5
Associated Apple Health Care Clients	8	9
Family Medical/Pregnant Women	0	0
Children's Medical and SCHIP	8	9
New Adult	0	0
Persons with Disabilities	0	0
Other Coverage	0	0
Monthly Medical and MH Expenditures - All Funds	\$1,354	\$1,538
General Fund-Federal	\$642	\$733
General Fund-State and Other Sources	\$712	\$804

# **TOTAL**

	January 2019	April 2019
Number of Employed Clients/Non-Clients	51	47
Number Employed 0-91 Days with Firm	1	2
Number Employed 92-365 Days with Firm	14	10
Number Employed 366+ Days with Firm	36	35
Associated Apple Health Care Clients	72	64
Family Medical/Pregnant Women	5	3
Children's Medical and SCHIP	28	24
New Adult	33	34
Persons with Disabilities	6	3
Other Coverage	0	0
Monthly Medical and MH Expenditures - All Funds	\$26,872	\$23,023
General Fund-Federal	\$20,499	\$18,792
General Fund-State and Other Sources	\$6,373	\$4,231

#### 541. ACCOUNT CONTROL TECHNOLOGY INC

# Clients and non-clients with dependents with Apple Health Care coverage, by type of coverage

Associated Apple Health Care clients and estimated medical and mental health expenditures PREPARED BY: DSHS Research and Data Analysis Division, September 2019

### Employed Apple Health Care (AHC) clients and their AHC-covered dependents


	January 2019	April 2019
Number of Employed Clients	29	23
Number Employed 0-91 Days with Firm	6	2
Number Employed 92-365 Days with Firm	10	10
Number Employed 366+ Days with Firm	13	11
Associated Apple Health Care Clients	84	71
Family Medical/Pregnant Women	12	13
Children's Medical and SCHIP	53	45
New Adult	19	13
Persons with Disabilities	0	0
Other Coverage	0	0
Monthly Medical and MH Expenditures - All Funds	\$23,735	\$20,013
General Fund-Federal	\$15,987	\$12,825
General Fund-State and Other Sources	\$7,748	\$7,188

# Non-client individuals with dependents with Apple Health Care coverage

	January 2019	April 2019
Number of Employed Non-Clients	23	22
Number Employed 0-91 Days with Firm	0	0
Number Employed 92-365 Days with Firm	5	4
Number Employed 366+ Days with Firm	18	18
Associated Apple Health Care Clients	25	27
Family Medical/Pregnant Women	0	0
Children's Medical and SCHIP	25	27
New Adult	0	0
Persons with Disabilities	0	0
Other Coverage	0	0
Monthly Medical and MH Expenditures - All Funds	\$4,578	\$4,917
General Fund-Federal	\$2,289	\$2,536
General Fund-State and Other Sources	\$2,289	\$2,380

# **TOTAL**

	January 2019	April 2019
Number of Employed Clients/Non-Clients	52	45
Number Employed 0-91 Days with Firm	6	2
Number Employed 92-365 Days with Firm	15	14
Number Employed 366+ Days with Firm	31	29
Associated Apple Health Care Clients	109	98
Family Medical/Pregnant Women	12	13
Children's Medical and SCHIP	78	72
New Adult	19	13
Persons with Disabilities	0	0
Other Coverage	0	0
Monthly Medical and MH Expenditures - All Funds	\$28,313	\$24,930
General Fund-Federal	\$18,276	\$15,362
General Fund-State and Other Sources	\$10,037	\$9,568



### 541. BECU

## Clients and non-clients with dependents with Apple Health Care coverage, by type of coverage

Associated Apple Health Care clients and estimated medical and mental health expenditures PREPARED BY: DSHS Research and Data Analysis Division, September 2019

# Employed Apple Health Care (AHC) clients and their AHC-covered dependents

	January 2019	April 2019
Number of Employed Clients	16	17
Number Employed 0-91 Days with Firm	1	0
Number Employed 92-365 Days with Firm	3	5
Number Employed 366+ Days with Firm	12	12
Associated Apple Health Care Clients	41	43
Family Medical/Pregnant Women	9	8
Children's Medical and SCHIP	23	25
New Adult	9	10
Persons with Disabilities	0	0
Other Coverage	0	0
Monthly Medical and MH Expenditures - All Funds	\$12,362	\$12,726
General Fund-Federal	\$8,132	\$8,531
General Fund-State and Other Sources	\$4,230	\$4,195

# Non-client individuals with dependents with Apple Health Care coverage

	January 2019	April 2019
Number of Employed Non-Clients	33	31
Number Employed 0-91 Days with Firm	0	0
Number Employed 92-365 Days with Firm	3	3
Number Employed 366+ Days with Firm	30	28
Associated Apple Health Care Clients	59	54
Family Medical/Pregnant Women	1	1
Children's Medical and SCHIP	58	53
New Adult	0	0
Persons with Disabilities	0	0
Other Coverage	0	0
Monthly Medical and MH Expenditures - All Funds	\$10,963	\$10,076
General Fund-Federal	\$5,794	\$5,272
General Fund-State and Other Sources	\$5,169	\$4,803

# **TOTAL**

	January 2019	April 2019
Number of Employed Clients/Non-Clients	49	48
Number Employed 0-91 Days with Firm	1	0
Number Employed 92-365 Days with Firm	6	8
Number Employed 366+ Days with Firm	42	40
Associated Apple Health Care Clients	100	97
Family Medical/Pregnant Women	10	9
Children's Medical and SCHIP	81	78
New Adult	9	10
Persons with Disabilities	0	0
Other Coverage	0	0
Monthly Medical and MH Expenditures - All Funds	\$23,325	\$22,802
General Fund-Federal	\$13,927	\$13,804
General Fund-State and Other Sources	\$9,398	\$8,998

#### **541. FROSTY RIDGE ORCHARDS**

## Clients and non-clients with dependents with Apple Health Care coverage, by type of coverage

Associated Apple Health Care clients and estimated medical and mental health expenditures PREPARED BY: DSHS Research and Data Analysis Division, September 2019

### Employed Apple Health Care (AHC) clients and their AHC-covered dependents

	January 2019	April 2019
Number of Employed Clients	11	12
Number Employed 0-91 Days with Firm	0	1
Number Employed 92-365 Days with Firm	2	2
Number Employed 366+ Days with Firm	9	9
Associated Apple Health Care Clients	16	22
Family Medical/Pregnant Women	2	2
Children's Medical and SCHIP	7	10
New Adult	7	10
Persons with Disabilities	0	0
Other Coverage	0	0
Monthly Medical and MH Expenditures - All Funds	\$5,352	\$7,215
General Fund-Federal	\$4,194	\$5,719
General Fund-State and Other Sources	\$1,158	\$1,496

# Non-client individuals with dependents with Apple Health Care coverage

	January 2019	April 2019
Number of Employed Non-Clients	39	35
Number Employed 0-91 Days with Firm	4	1
Number Employed 92-365 Days with Firm	5	5
Number Employed 366+ Days with Firm	30	29
Associated Apple Health Care Clients	94	83
Family Medical/Pregnant Women	4	4
Children's Medical and SCHIP	88	78
New Adult	2	1
Persons with Disabilities	0	0
Other Coverage	0	0
Monthly Medical and MH Expenditures - All Funds	\$18,756	\$16,473
General Fund-Federal	\$9,859	\$8,501
General Fund-State and Other Sources	\$8,897	\$7,972

# **TOTAL**

	January 2019	April 2019
Number of Employed Clients/Non-Clients	50	47
Number Employed 0-91 Days with Firm	4	2
Number Employed 92-365 Days with Firm	7	7
Number Employed 366+ Days with Firm	39	38
Associated Apple Health Care Clients	110	105
Family Medical/Pregnant Women	6	6
Children's Medical and SCHIP	95	88
New Adult	9	11
Persons with Disabilities	0	0
Other Coverage	0	0
Monthly Medical and MH Expenditures - All Funds	\$24,107	\$23,688
General Fund-Federal	\$14,053	\$14,220
General Fund-State and Other Sources	\$10,055	\$9,468

#### **541. OVERLAKE HOSPITAL**

# Clients and non-clients with dependents with Apple Health Care coverage, by type of coverage

Associated Apple Health Care clients and estimated medical and mental health expenditures PREPARED BY: DSHS Research and Data Analysis Division, September 2019

### Employed Apple Health Care (AHC) clients and their AHC-covered dependents

	January 2019	April 2019
Number of Employed Clients	21	26
Number Employed 0-91 Days with Firm	0	0
Number Employed 92-365 Days with Firm	5	4
Number Employed 366+ Days with Firm	16	22
Associated Apple Health Care Clients	46	55
Family Medical/Pregnant Women	7	6
Children's Medical and SCHIP	21	25
New Adult	17	23
Persons with Disabilities	1	1
Other Coverage	0	0
Monthly Medical and MH Expenditures - All Funds	\$14,987	\$17,976
General Fund-Federal	\$11,180	\$13,975
General Fund-State and Other Sources	\$3,807	\$4,001

# Non-client individuals with dependents with Apple Health Care coverage

	January 2019	April 2019
Number of Employed Non-Clients	27	23
Number Employed 0-91 Days with Firm	0	0
Number Employed 92-365 Days with Firm	0	0
Number Employed 366+ Days with Firm	27	23
Associated Apple Health Care Clients	50	42
Family Medical/Pregnant Women	0	0
Children's Medical and SCHIP	49	40
New Adult	0	0
Persons with Disabilities	0	0
Other Coverage	1	2
Monthly Medical and MH Expenditures - All Funds	\$9,205	\$7,874
General Fund-Federal	\$4,871	\$4,166
General Fund-State and Other Sources	\$4,334	\$3,708

# **TOTAL**

	January 2019	April 2019
Number of Employed Clients/Non-Clients	48	49
Number Employed 0-91 Days with Firm	0	0
Number Employed 92-365 Days with Firm	5	4
Number Employed 366+ Days with Firm	43	45
Associated Apple Health Care Clients	96	97
Family Medical/Pregnant Women	7	6
Children's Medical and SCHIP	70	65
New Adult	17	23
Persons with Disabilities	1	1
Other Coverage	1	2
Monthly Medical and MH Expenditures - All Funds	\$24,192	\$25,851
General Fund-Federal	\$16,050	\$18,141
General Fund-State and Other Sources	\$8,142	\$7,709

#### **541. SHELTON SCHOOL DISTRICT**

## Clients and non-clients with dependents with Apple Health Care coverage, by type of coverage

Associated Apple Health Care clients and estimated medical and mental health expenditures PREPARED BY: DSHS Research and Data Analysis Division, September 2019

### Employed Apple Health Care (AHC) clients and their AHC-covered dependents

	January 2019	April 2019
Number of Employed Clients	28	23
Number Employed 0-91 Days with Firm	1	1
Number Employed 92-365 Days with Firm	6	5
Number Employed 366+ Days with Firm	21	17
Associated Apple Health Care Clients	52	39
Family Medical/Pregnant Women	6	6
Children's Medical and SCHIP	22	15
New Adult	22	16
Persons with Disabilities	2	2
Other Coverage	0	0
Monthly Medical and MH Expenditures - All Funds	\$18,464	\$14,472
General Fund-Federal	\$14,002	\$10,705
General Fund-State and Other Sources	\$4,462	\$3,767

# Non-client individuals with dependents with Apple Health Care coverage

	January 2019	April 2019
Number of Employed Non-Clients	21	25
Number Employed 0-91 Days with Firm	0	0
Number Employed 92-365 Days with Firm	0	1
Number Employed 366+ Days with Firm	21	24
Associated Apple Health Care Clients	29	35
Family Medical/Pregnant Women	0	0
Children's Medical and SCHIP	27	33
New Adult	0	0
Persons with Disabilities	2	2
Other Coverage	0	0
Monthly Medical and MH Expenditures - All Funds	\$6,700	\$7,789
General Fund-Federal	\$3,402	\$3,973
General Fund-State and Other Sources	\$3,298	\$3,817

# **TOTAL**

	January 2019	April 2019
Number of Employed Clients/Non-Clients	49	48
Number Employed 0-91 Days with Firm	1	1
Number Employed 92-365 Days with Firm	6	6
Number Employed 366+ Days with Firm	42	41
Associated Apple Health Care Clients	81	74
Family Medical/Pregnant Women	6	6
Children's Medical and SCHIP	49	48
New Adult	22	16
Persons with Disabilities	4	4
Other Coverage	0	0
Monthly Medical and MH Expenditures - All Funds	\$25,164	\$22,261
General Fund-Federal	\$17,404	\$14,678
General Fund-State and Other Sources	\$7,760	\$7,583

#### 541. SOUTH KITSAP SCHOOL DISTRICT

## Clients and non-clients with dependents with Apple Health Care coverage, by type of coverage

Associated Apple Health Care clients and estimated medical and mental health expenditures PREPARED BY: DSHS Research and Data Analysis Division, September 2019

### Employed Apple Health Care (AHC) clients and their AHC-covered dependents


	January 2019	April 2019
Number of Employed Clients	29	21
Number Employed 0-91 Days with Firm	1	0
Number Employed 92-365 Days with Firm	4	2
Number Employed 366+ Days with Firm	24	19
Associated Apple Health Care Clients	61	48
Family Medical/Pregnant Women	11	11
Children's Medical and SCHIP	29	23
New Adult	16	10
Persons with Disabilities	5	4
Other Coverage	0	0
Monthly Medical and MH Expenditures - All Funds	\$21,966	\$17,269
General Fund-Federal	\$14,452	\$10,803
General Fund-State and Other Sources	\$7,514	\$6,466

# Non-client individuals with dependents with Apple Health Care coverage

	January 2019	April 2019
Number of Employed Non-Clients	20	27
Number Employed 0-91 Days with Firm	0	0
Number Employed 92-365 Days with Firm	3	3
Number Employed 366+ Days with Firm	17	24
Associated Apple Health Care Clients	18	26
Family Medical/Pregnant Women	0	1
Children's Medical and SCHIP	18	25
New Adult	0	0
Persons with Disabilities	0	0
Other Coverage	0	0
Monthly Medical and MH Expenditures - All Funds	\$3,296	\$5,032
General Fund-Federal	\$1,648	\$2,516
General Fund-State and Other Sources	\$1,648	\$2,516

# **TOTAL**

	January 2019	April 2019
Number of Employed Clients/Non-Clients	49	48
Number Employed 0-91 Days with Firm	1	0
Number Employed 92-365 Days with Firm	7	5
Number Employed 366+ Days with Firm	41	43
Associated Apple Health Care Clients	79	74
Family Medical/Pregnant Women	11	12
Children's Medical and SCHIP	47	48
New Adult	16	10
Persons with Disabilities	5	4
Other Coverage	0	0
Monthly Medical and MH Expenditures - All Funds	\$25,262	\$22,302
General Fund-Federal	\$16,100	\$13,319
General Fund-State and Other Sources	\$9,162	\$8,983



#### **547. ABERDEEN SCHOOL DISTRICT**

## Clients and non-clients with dependents with Apple Health Care coverage, by type of coverage

Associated Apple Health Care clients and estimated medical and mental health expenditures PREPARED BY: DSHS Research and Data Analysis Division, September 2019

### Employed Apple Health Care (AHC) clients and their AHC-covered dependents

	January 2019	April 2019
Number of Employed Clients	34	33
Number Employed 0-91 Days with Firm	1	3
Number Employed 92-365 Days with Firm	2	2
Number Employed 366+ Days with Firm	31	28
Associated Apple Health Care Clients	73	70
Family Medical/Pregnant Women	13	12
Children's Medical and SCHIP	41	39
New Adult	19	19
Persons with Disabilities	0	0
Other Coverage	0	0
Monthly Medical and MH Expenditures - All Funds	\$21,991	\$21,171
General Fund-Federal	\$15,115	\$14,705
General Fund-State and Other Sources	\$6,876	\$6,466

# Non-client individuals with dependents with Apple Health Care coverage

	January 2019	April 2019
Number of Employed Non-Clients	14	15
Number Employed 0-91 Days with Firm	0	0
Number Employed 92-365 Days with Firm	0	0
Number Employed 366+ Days with Firm	14	15
Associated Apple Health Care Clients	22	22
Family Medical/Pregnant Women	1	1
Children's Medical and SCHIP	21	21
New Adult	0	0
Persons with Disabilities	0	0
Other Coverage	0	0
Monthly Medical and MH Expenditures - All Funds	\$4,290	\$4,300
General Fund-Federal	\$2,171	\$2,150
General Fund-State and Other Sources	\$2,119	\$2,150

# **TOTAL**

	January 2019	April 2019
Number of Employed Clients/Non-Clients	48	48
Number Employed 0-91 Days with Firm	1	3
Number Employed 92-365 Days with Firm	2	2
Number Employed 366+ Days with Firm	45	43
Associated Apple Health Care Clients	95	92
Family Medical/Pregnant Women	14	13
Children's Medical and SCHIP	62	60
New Adult	19	19
Persons with Disabilities	0	0
Other Coverage	0	0
Monthly Medical and MH Expenditures - All Funds	\$26,281	\$25,470
General Fund-Federal	\$17,286	\$16,855
General Fund-State and Other Sources	\$8,995	\$8,615

#### **547. CHARTWELL STAFFING SOLUTIONS**

## Clients and non-clients with dependents with Apple Health Care coverage, by type of coverage

Associated Apple Health Care clients and estimated medical and mental health expenditures PREPARED BY: DSHS Research and Data Analysis Division, September 2019

### Employed Apple Health Care (AHC) clients and their AHC-covered dependents

	January 2019	April 2019
Number of Employed Clients	38	39
Number Employed 0-91 Days with Firm	2	5
Number Employed 92-365 Days with Firm	17	16
Number Employed 366+ Days with Firm	19	18
Associated Apple Health Care Clients	77	64
Family Medical/Pregnant Women	7	8
Children's Medical and SCHIP	36	25
New Adult	33	30
Persons with Disabilities	1	1
Other Coverage	0	0
Monthly Medical and MH Expenditures - All Funds	\$24,962	\$22,046
General Fund-Federal	\$19,636	\$17,528
General Fund-State and Other Sources	\$5,326	\$4,518

# Non-client individuals with dependents with Apple Health Care coverage

	January 2019	April 2019
Number of Employed Non-Clients	10	9
Number Employed 0-91 Days with Firm	0	0
Number Employed 92-365 Days with Firm	4	2
Number Employed 366+ Days with Firm	6	7
Associated Apple Health Care Clients	21	19
Family Medical/Pregnant Women	0	0
Children's Medical and SCHIP	19	17
New Adult	2	2
Persons with Disabilities	0	0
Other Coverage	0	0
Monthly Medical and MH Expenditures - All Funds	\$4,342	\$3,975
General Fund-Federal	\$2,548	\$2,365
General Fund-State and Other Sources	\$1,794	\$1,611

# **TOTAL**

	January 2019	April 2019
Number of Employed Clients/Non-Clients	48	48
Number Employed 0-91 Days with Firm	2	5
Number Employed 92-365 Days with Firm	21	18
Number Employed 366+ Days with Firm	25	25
Associated Apple Health Care Clients	98	83
Family Medical/Pregnant Women	7	8
Children's Medical and SCHIP	55	42
New Adult	35	32
Persons with Disabilities	1	1
Other Coverage	0	0
Monthly Medical and MH Expenditures - All Funds	\$29,304	\$26,021
General Fund-Federal	\$22,184	\$19,892
General Fund-State and Other Sources	\$7,119	\$6,129

#### **547. EXOTIC METALS FORMING**

## Clients and non-clients with dependents with Apple Health Care coverage, by type of coverage

Associated Apple Health Care clients and estimated medical and mental health expenditures PREPARED BY: DSHS Research and Data Analysis Division, September 2019

### Employed Apple Health Care (AHC) clients and their AHC-covered dependents


	January 2019	April 2019
Number of Employed Clients	13	14
Number Employed 0-91 Days with Firm	1	4
Number Employed 92-365 Days with Firm	6	5
Number Employed 366+ Days with Firm	6	5
Associated Apple Health Care Clients	29	37
Family Medical/Pregnant Women	2	2
Children's Medical and SCHIP	12	17
New Adult	14	17
Persons with Disabilities	1	1
Other Coverage	0	0
Monthly Medical and MH Expenditures - All Funds	\$10,316	\$12,587
General Fund-Federal	\$8,194	\$9,980
General Fund-State and Other Sources	\$2,123	\$2,608

# Non-client individuals with dependents with Apple Health Care coverage

	January 2019	April 2019
Number of Employed Non-Clients	34	35
Number Employed 0-91 Days with Firm	0	2
Number Employed 92-365 Days with Firm	4	5
Number Employed 366+ Days with Firm	30	28
Associated Apple Health Care Clients	72	79
Family Medical/Pregnant Women	2	4
Children's Medical and SCHIP	68	71
New Adult	2	3
Persons with Disabilities	0	1
Other Coverage	0	0
Monthly Medical and MH Expenditures - All Funds	\$14,086	\$16,966
General Fund-Federal	\$7,972	\$9,394
General Fund-State and Other Sources	\$6,114	\$7,572

# **TOTAL**

	January 2019	April 2019
Number of Employed Clients/Non-Clients	47	49
Number Employed 0-91 Days with Firm	1	6
Number Employed 92-365 Days with Firm	10	10
Number Employed 366+ Days with Firm	36	33
Associated Apple Health Care Clients	101	116
Family Medical/Pregnant Women	4	6
Children's Medical and SCHIP	80	88
New Adult	16	20
Persons with Disabilities	1	2
Other Coverage	0	0
Monthly Medical and MH Expenditures - All Funds	\$24,403	\$29,554
General Fund-Federal	\$16,166	\$19,374
General Fund-State and Other Sources	\$8,237	\$10,180





#### **547. KLINE GALLAND**

### Clients and non-clients with dependents with Apple Health Care coverage, by type of coverage

Associated Apple Health Care clients and estimated medical and mental health expenditures PREPARED BY: DSHS Research and Data Analysis Division, September 2019

# Employed Apple Health Care (AHC) clients and their AHC-covered dependents


	January 2019	April 2019
Number of Employed Clients	25	23
Number Employed 0-91 Days with Firm	1	0
Number Employed 92-365 Days with Firm	2	2
Number Employed 366+ Days with Firm	22	21
Associated Apple Health Care Clients	70	58
Family Medical/Pregnant Women	3	2
Children's Medical and SCHIP	41	32
New Adult	26	24
Persons with Disabilities	0	0
Other Coverage	0	0
Monthly Medical and MH Expenditures - All Funds	\$20,615	\$17,609
General Fund-Federal	\$15,945	\$14,009
General Fund-State and Other Sources	\$4,670	\$3,601

# Non-client individuals with dependents with Apple Health Care coverage

	January 2019	April 2019
Number of Employed Non-Clients	24	24
Number Employed 0-91 Days with Firm	0	0
Number Employed 92-365 Days with Firm	0	0
Number Employed 366+ Days with Firm	24	24
Associated Apple Health Care Clients	44	40
Family Medical/Pregnant Women	2	1
Children's Medical and SCHIP	41	38
New Adult	1	1
Persons with Disabilities	0	0
Other Coverage	0	0
Monthly Medical and MH Expenditures - All Funds	\$8,774	\$7,808
General Fund-Federal	\$4,865	\$4,277
General Fund-State and Other Sources	\$3,910	\$3,531

# **TOTAL**

	January 2019	April 2019
Number of Employed Clients/Non-Clients	49	47
Number Employed 0-91 Days with Firm	1	0
Number Employed 92-365 Days with Firm	2	2
Number Employed 366+ Days with Firm	46	45
Associated Apple Health Care Clients	114	98
Family Medical/Pregnant Women	5	3
Children's Medical and SCHIP	82	70
New Adult	27	25
Persons with Disabilities	0	0
Other Coverage	0	0
Monthly Medical and MH Expenditures - All Funds	\$29,389	\$25,418
General Fund-Federal	\$20,810	\$18,286
General Fund-State and Other Sources	\$8,579	\$7,132





#### 547. OVERSTOCK.COM

## Clients and non-clients with dependents with Apple Health Care coverage, by type of coverage

Associated Apple Health Care clients and estimated medical and mental health expenditures PREPARED BY: DSHS Research and Data Analysis Division, September 2019

# Employed Apple Health Care (AHC) clients and their AHC-covered dependents

	January 2019	April 2019
Number of Employed Clients	36	28
Number Employed 0-91 Days with Firm	0	2
Number Employed 92-365 Days with Firm	31	20
Number Employed 366+ Days with Firm	5	6
Associated Apple Health Care Clients	84	66
Family Medical/Pregnant Women	14	9
Children's Medical and SCHIP	48	36
New Adult	21	21
Persons with Disabilities	1	0
Other Coverage	0	0
Monthly Medical and MH Expenditures - All Funds	\$25,517	\$20,163
General Fund-Federal	\$17,312	\$14,635
General Fund-State and Other Sources	\$8,205	\$5,528

# Non-client individuals with dependents with Apple Health Care coverage

	January 2019	April 2019
Number of Employed Non-Clients	15	17
Number Employed 0-91 Days with Firm	1	0
Number Employed 92-365 Days with Firm	3	6
Number Employed 366+ Days with Firm	11	11
Associated Apple Health Care Clients	19	24
Family Medical/Pregnant Women	0	0
Children's Medical and SCHIP	18	24
New Adult	1	0
Persons with Disabilities	0	0
Other Coverage	0	0
Monthly Medical and MH Expenditures - All Funds	\$3,739	\$4,395
General Fund-Federal	\$2,112	\$2,198
General Fund-State and Other Sources	\$1,626	\$2,198

# **TOTAL**

	January 2019	April 2019
Number of Employed Clients/Non-Clients	51	45
Number Employed 0-91 Days with Firm	1	2
Number Employed 92-365 Days with Firm	34	26
Number Employed 366+ Days with Firm	16	17
Associated Apple Health Care Clients	103	90
Family Medical/Pregnant Women	14	9
Children's Medical and SCHIP	66	60
New Adult	22	21
Persons with Disabilities	1	0
Other Coverage	0	0
Monthly Medical and MH Expenditures - All Funds	\$29,256	\$24,559
General Fund-Federal	\$19,424	\$16,833
General Fund-State and Other Sources	\$9,832	\$7,726

#### **547. STRAND ORCHARDS**

## Clients and non-clients with dependents with Apple Health Care coverage, by type of coverage

Associated Apple Health Care clients and estimated medical and mental health expenditures PREPARED BY: DSHS Research and Data Analysis Division, September 2019

# Employed Apple Health Care (AHC) clients and their AHC-covered dependents

	January 2019	April 2019
Number of Employed Clients	12	10
Number Employed 0-91 Days with Firm	0	0
Number Employed 92-365 Days with Firm	4	1
Number Employed 366+ Days with Firm	8	9
Associated Apple Health Care Clients	32	31
Family Medical/Pregnant Women	2	0
Children's Medical and SCHIP	17	17
New Adult	13	14
Persons with Disabilities	0	0
Other Coverage	0	0
Monthly Medical and MH Expenditures - All Funds	\$9,893	\$9,437
General Fund-Federal	\$7,765	\$7,754
General Fund-State and Other Sources	\$2,128	\$1,683

# Non-client individuals with dependents with Apple Health Care coverage

	January 2019	April 2019
Number of Employed Non-Clients	36	38
Number Employed 0-91 Days with Firm	0	1
Number Employed 92-365 Days with Firm	4	3
Number Employed 366+ Days with Firm	32	34
Associated Apple Health Care Clients	50	57
Family Medical/Pregnant Women	1	1
Children's Medical and SCHIP	45	53
New Adult	4	3
Persons with Disabilities	0	0
Other Coverage	0	0
Monthly Medical and MH Expenditures - All Funds	\$10,400	\$11,290
General Fund-Federal	\$6,006	\$6,064
General Fund-State and Other Sources	\$4,394	\$5,226

# **TOTAL**

	January 2019	April 2019
Number of Employed Clients/Non-Clients	48	48
Number Employed 0-91 Days with Firm	0	1
Number Employed 92-365 Days with Firm	8	4
Number Employed 366+ Days with Firm	40	43
Associated Apple Health Care Clients	82	88
Family Medical/Pregnant Women	3	1
Children's Medical and SCHIP	62	70
New Adult	17	17
Persons with Disabilities	0	0
Other Coverage	0	0
Monthly Medical and MH Expenditures - All Funds	\$20,294	\$20,727
General Fund-Federal	\$13,772	\$13,818
General Fund-State and Other Sources	\$6,522	\$6,909

#### **547. TRIOS HEALTH**

### Clients and non-clients with dependents with Apple Health Care coverage, by type of coverage

Associated Apple Health Care clients and estimated medical and mental health expenditures PREPARED BY: DSHS Research and Data Analysis Division, September 2019

# Employed Apple Health Care (AHC) clients and their AHC-covered dependents

	January 2019	April 2019
Number of Employed Clients	24	24
Number Employed 0-91 Days with Firm	1	1
Number Employed 92-365 Days with Firm	6	6
Number Employed 366+ Days with Firm	17	17
Associated Apple Health Care Clients	67	64
Family Medical/Pregnant Women	8	10
Children's Medical and SCHIP	42	39
New Adult	17	15
Persons with Disabilities	0	0
Other Coverage	0	0
Monthly Medical and MH Expenditures - All Funds	\$19,002	\$18,456
General Fund-Federal	\$13,187	\$12,481
General Fund-State and Other Sources	\$5,815	\$5,976

# Non-client individuals with dependents with Apple Health Care coverage

	January 2019	April 2019
Number of Employed Non-Clients	23	25
Number Employed 0-91 Days with Firm	0	0
Number Employed 92-365 Days with Firm	1	1
Number Employed 366+ Days with Firm	22	24
Associated Apple Health Care Clients	41	40
Family Medical/Pregnant Women	0	0
Children's Medical and SCHIP	41	40
New Adult	0	0
Persons with Disabilities	0	0
Other Coverage	0	0
Monthly Medical and MH Expenditures - All Funds	\$7,490	\$7,307
General Fund-Federal	\$3,797	\$3,705
General Fund-State and Other Sources	\$3,693	\$3,601

# **TOTAL**

	January 2019	April 2019
Number of Employed Clients/Non-Clients	47	49
Number Employed 0-91 Days with Firm	1	1
Number Employed 92-365 Days with Firm	7	7
Number Employed 366+ Days with Firm	39	41
Associated Apple Health Care Clients	108	104
Family Medical/Pregnant Women	8	10
Children's Medical and SCHIP	83	79
New Adult	17	15
Persons with Disabilities	0	0
Other Coverage	0	0
Monthly Medical and MH Expenditures - All Funds	\$26,491	\$25,763
General Fund-Federal	\$16,984	\$16,186
General Fund-State and Other Sources	\$9,507	\$9,577

#### **554. FPI MANAGEMENT**

## Clients and non-clients with dependents with Apple Health Care coverage, by type of coverage

Associated Apple Health Care clients and estimated medical and mental health expenditures PREPARED BY: DSHS Research and Data Analysis Division, September 2019

# Employed Apple Health Care (AHC) clients and their AHC-covered dependents

	January 2019	April 2019
Number of Employed Clients	18	23
Number Employed 0-91 Days with Firm	1	2
Number Employed 92-365 Days with Firm	9	11
Number Employed 366+ Days with Firm	8	10
Associated Apple Health Care Clients	52	59
Family Medical/Pregnant Women	11	13
Children's Medical and SCHIP	30	33
New Adult	11	13
Persons with Disabilities	0	0
Other Coverage	0	0
Monthly Medical and MH Expenditures - All Funds	\$15,455	\$17,815
General Fund-Federal	\$10,113	\$11,727
General Fund-State and Other Sources	\$5,342	\$6,089

# Non-client individuals with dependents with Apple Health Care coverage

	January 2019	April 2019
Number of Employed Non-Clients	28	26
Number Employed 0-91 Days with Firm	1	1
Number Employed 92-365 Days with Firm	1	2
Number Employed 366+ Days with Firm	26	23
Associated Apple Health Care Clients	61	56
Family Medical/Pregnant Women	0	1
Children's Medical and SCHIP	59	54
New Adult	2	1
Persons with Disabilities	0	0
Other Coverage	0	0
Monthly Medical and MH Expenditures - All Funds	\$11,596	\$10,710
General Fund-Federal	\$6,544	\$5,807
General Fund-State and Other Sources	\$5,052	\$4,904

# **TOTAL**

	January 2019	April 2019
Number of Employed Clients/Non-Clients	46	49
Number Employed 0-91 Days with Firm	2	3
Number Employed 92-365 Days with Firm	10	13
Number Employed 366+ Days with Firm	34	33
Associated Apple Health Care Clients	113	115
Family Medical/Pregnant Women	11	14
Children's Medical and SCHIP	89	87
New Adult	13	14
Persons with Disabilities	0	0
Other Coverage	0	0
Monthly Medical and MH Expenditures - All Funds	\$27,051	\$28,526
General Fund-Federal	\$16,657	\$17,533
General Fund-State and Other Sources	\$10,394	\$10,993

#### 554. LIFE INC

## Clients and non-clients with dependents with Apple Health Care coverage, by type of coverage

Associated Apple Health Care clients and estimated medical and mental health expenditures PREPARED BY: DSHS Research and Data Analysis Division, September 2019

# Employed Apple Health Care (AHC) clients and their AHC-covered dependents

	January 2019	April 2019
Number of Employed Clients	28	27
Number Employed 0-91 Days with Firm	3	1
Number Employed 92-365 Days with Firm	6	8
Number Employed 366+ Days with Firm	19	18
Associated Apple Health Care Clients	81	67
Family Medical/Pregnant Women	10	10
Children's Medical and SCHIP	52	41
New Adult	19	16
Persons with Disabilities	0	0
Other Coverage	0	0
Monthly Medical and MH Expenditures - All Funds	\$22,644	\$19,274
General Fund-Federal	\$15,442	\$13,106
General Fund-State and Other Sources	\$7,202	\$6,168

# Non-client individuals with dependents with Apple Health Care coverage

	January 2019	April 2019
Number of Employed Non-Clients	21	19
Number Employed 0-91 Days with Firm	0	1
Number Employed 92-365 Days with Firm	5	4
Number Employed 366+ Days with Firm	16	14
Associated Apple Health Care Clients	31	26
Family Medical/Pregnant Women	0	0
Children's Medical and SCHIP	30	25
New Adult	1	1
Persons with Disabilities	0	0
Other Coverage	0	0
Monthly Medical and MH Expenditures - All Funds	\$5,936	\$5,030
General Fund-Federal	\$3,211	\$2,732
General Fund-State and Other Sources	\$2,725	\$2,298

# **TOTAL**

	January 2019	April 2019
Number of Employed Clients/Non-Clients	49	46
Number Employed 0-91 Days with Firm	3	2
Number Employed 92-365 Days with Firm	11	12
Number Employed 366+ Days with Firm	35	32
Associated Apple Health Care Clients	112	93
Family Medical/Pregnant Women	10	10
Children's Medical and SCHIP	82	66
New Adult	20	17
Persons with Disabilities	0	0
Other Coverage	0	0
Monthly Medical and MH Expenditures - All Funds	\$28,580	\$24,304
General Fund-Federal	\$18,653	\$15,838
General Fund-State and Other Sources	\$9,928	\$8,466

#### **554. MANKE LUMBER**

### Clients and non-clients with dependents with Apple Health Care coverage, by type of coverage

Associated Apple Health Care clients and estimated medical and mental health expenditures PREPARED BY: DSHS Research and Data Analysis Division, September 2019

# Employed Apple Health Care (AHC) clients and their AHC-covered dependents

	January 2019	April 2019
Number of Employed Clients	16	16
Number Employed 0-91 Days with Firm	1	1
Number Employed 92-365 Days with Firm	1	2
Number Employed 366+ Days with Firm	14	13
Associated Apple Health Care Clients	41	47
Family Medical/Pregnant Women	2	2
Children's Medical and SCHIP	20	23
New Adult	19	22
Persons with Disabilities	0	0
Other Coverage	0	0
Monthly Medical and MH Expenditures - All Funds	\$13,519	\$15,241
General Fund-Federal	\$10,879	\$12,391
General Fund-State and Other Sources	\$2,640	\$2,850

# Non-client individuals with dependents with Apple Health Care coverage

	January 2019	April 2019
Number of Employed Non-Clients	32	31
Number Employed 0-91 Days with Firm	0	0
Number Employed 92-365 Days with Firm	2	0
Number Employed 366+ Days with Firm	30	31
Associated Apple Health Care Clients	75	67
Family Medical/Pregnant Women	3	1
Children's Medical and SCHIP	68	62
New Adult	4	4
Persons with Disabilities	0	0
Other Coverage	0	0
Monthly Medical and MH Expenditures - All Funds	\$15,380	\$13,456
General Fund-Federal	\$8,887	\$8,038
General Fund-State and Other Sources	\$6,493	\$5,417

# **TOTAL**

	January 2019	April 2019
Number of Employed Clients/Non-Clients	48	47
Number Employed 0-91 Days with Firm	1	1
Number Employed 92-365 Days with Firm	3	2
Number Employed 366+ Days with Firm	44	44
Associated Apple Health Care Clients	116	114
Family Medical/Pregnant Women	5	3
Children's Medical and SCHIP	88	85
New Adult	23	26
Persons with Disabilities	0	0
Other Coverage	0	0
Monthly Medical and MH Expenditures - All Funds	\$28,899	\$28,697
General Fund-Federal	\$19,766	\$20,429
General Fund-State and Other Sources	\$9,133	\$8,268

#### 554. NOOKSACK INDIAN TRIBE

## Clients and non-clients with dependents with Apple Health Care coverage, by type of coverage

Associated Apple Health Care clients and estimated medical and mental health expenditures PREPARED BY: DSHS Research and Data Analysis Division, September 2019

### Employed Apple Health Care (AHC) clients and their AHC-covered dependents

	January 2019	April 2019
Number of Employed Clients	28	25
Number Employed 0-91 Days with Firm	0	2
Number Employed 92-365 Days with Firm	8	5
Number Employed 366+ Days with Firm	20	18
Associated Apple Health Care Clients	60	55
Family Medical/Pregnant Women	9	5
Children's Medical and SCHIP	32	31
New Adult	19	19
Persons with Disabilities	0	0
Other Coverage	0	0
Monthly Medical and MH Expenditures - All Funds	\$18,527	\$16,529
General Fund-Federal	\$13,383	\$12,384
General Fund-State and Other Sources	\$5,144	\$4,145

# Non-client individuals with dependents with Apple Health Care coverage

	January 2019	April 2019
Number of Employed Non-Clients	22	20
Number Employed 0-91 Days with Firm	0	0
Number Employed 92-365 Days with Firm	0	1
Number Employed 366+ Days with Firm	22	19
Associated Apple Health Care Clients	35	33
Family Medical/Pregnant Women	0	0
Children's Medical and SCHIP	30	28
New Adult	4	4
Persons with Disabilities	1	1
Other Coverage	0	0
Monthly Medical and MH Expenditures - All Funds	\$8,094	\$7,775
General Fund-Federal	\$5,175	\$4,885
General Fund-State and Other Sources	\$2,919	\$2,890

# **TOTAL**

	January 2019	April 2019
Number of Employed Clients/Non-Clients	50	45
Number Employed 0-91 Days with Firm	0	2
Number Employed 92-365 Days with Firm	8	6
Number Employed 366+ Days with Firm	42	37
Associated Apple Health Care Clients	95	88
Family Medical/Pregnant Women	9	5
Children's Medical and SCHIP	62	59
New Adult	23	23
Persons with Disabilities	1	1
Other Coverage	0	0
Monthly Medical and MH Expenditures - All Funds	\$26,622	\$24,304
General Fund-Federal	\$18,559	\$17,269
General Fund-State and Other Sources	\$8,063	\$7,035

#### **554. WASTE CONNECTIONS**

## Clients and non-clients with dependents with Apple Health Care coverage, by type of coverage

Associated Apple Health Care clients and estimated medical and mental health expenditures PREPARED BY: DSHS Research and Data Analysis Division, September 2019

# Employed Apple Health Care (AHC) clients and their AHC-covered dependents

	January 2019	April 2019
Number of Employed Clients	10	9
Number Employed 0-91 Days with Firm	1	0
Number Employed 92-365 Days with Firm	2	1
Number Employed 366+ Days with Firm	7	8
Associated Apple Health Care Clients	26	24
Family Medical/Pregnant Women	2	0
Children's Medical and SCHIP	12	12
New Adult	12	12
Persons with Disabilities	0	0
Other Coverage	0	0
Monthly Medical and MH Expenditures - All Funds	\$8,526	\$7,618
General Fund-Federal	\$6,865	\$6,411
General Fund-State and Other Sources	\$1,661	\$1,207

# Non-client individuals with dependents with Apple Health Care coverage

	January 2019	April 2019
Number of Employed Non-Clients	39	37
Number Employed 0-91 Days with Firm	1	0
Number Employed 92-365 Days with Firm	2	2
Number Employed 366+ Days with Firm	36	35
Associated Apple Health Care Clients	95	86
Family Medical/Pregnant Women	1	0
Children's Medical and SCHIP	92	85
New Adult	2	1
Persons with Disabilities	0	0
Other Coverage	0	0
Monthly Medical and MH Expenditures - All Funds	\$17,941	\$15,772
General Fund-Federal	\$9,625	\$8,272
General Fund-State and Other Sources	\$8,316	\$7,501

# **TOTAL**

	January 2019	April 2019
Number of Employed Clients/Non-Clients	49	46
Number Employed 0-91 Days with Firm	2	0
Number Employed 92-365 Days with Firm	4	3
Number Employed 366+ Days with Firm	43	43
Associated Apple Health Care Clients	121	110
Family Medical/Pregnant Women	3	0
Children's Medical and SCHIP	104	97
New Adult	14	13
Persons with Disabilities	0	0
Other Coverage	0	0
Monthly Medical and MH Expenditures - All Funds	\$26,467	\$23,391
General Fund-Federal	\$16,490	\$14,683
General Fund-State and Other Sources	\$9,977	\$8,708

#### **559. APPLE HOUSE**

## Clients and non-clients with dependents with Apple Health Care coverage, by type of coverage

Associated Apple Health Care clients and estimated medical and mental health expenditures PREPARED BY: DSHS Research and Data Analysis Division, September 2019

# Employed Apple Health Care (AHC) clients and their AHC-covered dependents


	January 2019	April 2019
Number of Employed Clients	8	9
Number Employed 0-91 Days with Firm	0	0
Number Employed 92-365 Days with Firm	0	1
Number Employed 366+ Days with Firm	8	8
Associated Apple Health Care Clients	9	15
Family Medical/Pregnant Women	0	1
Children's Medical and SCHIP	5	9
New Adult	4	4
Persons with Disabilities	0	1
Other Coverage	0	0
Monthly Medical and MH Expenditures - All Funds	\$2,723	\$4,435
General Fund-Federal	\$2,229	\$3,085
General Fund-State and Other Sources	\$494	\$1,350

# Non-client individuals with dependents with Apple Health Care coverage

	January 2019	April 2019
Number of Employed Non-Clients	39	38
Number Employed 0-91 Days with Firm	0	0
Number Employed 92-365 Days with Firm	1	0
Number Employed 366+ Days with Firm	38	38
Associated Apple Health Care Clients	54	54
Family Medical/Pregnant Women	0	0
Children's Medical and SCHIP	52	52
New Adult	2	2
Persons with Disabilities	0	0
Other Coverage	0	0
Monthly Medical and MH Expenditures - All Funds	\$10,094	\$10,113
General Fund-Federal	\$5,375	\$5,332
General Fund-State and Other Sources	\$4,719	\$4,781

# **TOTAL**

	January 2019	April 2019
Number of Employed Clients/Non-Clients	47	47
Number Employed 0-91 Days with Firm	0	0
Number Employed 92-365 Days with Firm	1	1
Number Employed 366+ Days with Firm	46	46
Associated Apple Health Care Clients	63	69
Family Medical/Pregnant Women	0	1
Children's Medical and SCHIP	57	61
New Adult	6	6
Persons with Disabilities	0	1
Other Coverage	0	0
Monthly Medical and MH Expenditures - All Funds	\$12,817	\$14,548
General Fund-Federal	\$7,604	\$8,417
General Fund-State and Other Sources	\$5,213	\$6,131





#### **559. APPLE VALLEY DENTAL**

## Clients and non-clients with dependents with Apple Health Care coverage, by type of coverage

Associated Apple Health Care clients and estimated medical and mental health expenditures PREPARED BY: DSHS Research and Data Analysis Division, September 2019

### Employed Apple Health Care (AHC) clients and their AHC-covered dependents

	January 2019	April 2019
Number of Employed Clients	34	29
Number Employed 0-91 Days with Firm	1	1
Number Employed 92-365 Days with Firm	11	8
Number Employed 366+ Days with Firm	22	20
Associated Apple Health Care Clients	88	77
Family Medical/Pregnant Women	5	8
Children's Medical and SCHIP	55	47
New Adult	28	22
Persons with Disabilities	0	0
Other Coverage	0	0
Monthly Medical and MH Expenditures - All Funds	\$24,971	\$22,176
General Fund-Federal	\$18,609	\$15,858
General Fund-State and Other Sources	\$6,362	\$6,318

# Non-client individuals with dependents with Apple Health Care coverage

	January 2019	April 2019
Number of Employed Non-Clients	13	18
Number Employed 0-91 Days with Firm	0	0
Number Employed 92-365 Days with Firm	0	1
Number Employed 366+ Days with Firm	13	17
Associated Apple Health Care Clients	23	35
Family Medical/Pregnant Women	0	0
Children's Medical and SCHIP	23	35
New Adult	0	0
Persons with Disabilities	0	0
Other Coverage	0	0
Monthly Medical and MH Expenditures - All Funds	\$4,184	\$6,382
General Fund-Federal	\$2,170	\$3,269
General Fund-State and Other Sources	\$2,014	\$3,113

# **TOTAL**

	January 2019	April 2019
Number of Employed Clients/Non-Clients	47	47
Number Employed 0-91 Days with Firm	1	1
Number Employed 92-365 Days with Firm	11	9
Number Employed 366+ Days with Firm	35	37
Associated Apple Health Care Clients	111	112
Family Medical/Pregnant Women	5	8
Children's Medical and SCHIP	78	82
New Adult	28	22
Persons with Disabilities	0	0
Other Coverage	0	0
Monthly Medical and MH Expenditures - All Funds	\$29,155	\$28,557
General Fund-Federal	\$20,779	\$19,127
General Fund-State and Other Sources	\$8,376	\$9,430

#### **559. FIRST AMERICAN**

## Clients and non-clients with dependents with Apple Health Care coverage, by type of coverage

Associated Apple Health Care clients and estimated medical and mental health expenditures PREPARED BY: DSHS Research and Data Analysis Division, September 2019

# Employed Apple Health Care (AHC) clients and their AHC-covered dependents

	January 2019	April 2019
Number of Employed Clients	27	33
Number Employed 0-91 Days with Firm	1	0
Number Employed 92-365 Days with Firm	4	10
Number Employed 366+ Days with Firm	22	23
Associated Apple Health Care Clients	50	62
Family Medical/Pregnant Women	5	4
Children's Medical and SCHIP	23	29
New Adult	22	29
Persons with Disabilities	0	0
Other Coverage	0	0
Monthly Medical and MH Expenditures - All Funds	\$16,419	\$20,226
General Fund-Federal	\$12,980	\$16,401
General Fund-State and Other Sources	\$3,439	\$3,825

# Non-client individuals with dependents with Apple Health Care coverage

	January 2019	April 2019
Number of Employed Non-Clients	17	17
Number Employed 0-91 Days with Firm	0	0
Number Employed 92-365 Days with Firm	2	2
Number Employed 366+ Days with Firm	15	15
Associated Apple Health Care Clients	24	26
Family Medical/Pregnant Women	0	0
Children's Medical and SCHIP	24	26
New Adult	0	0
Persons with Disabilities	0	0
Other Coverage	0	0
Monthly Medical and MH Expenditures - All Funds	\$4,358	\$4,724
General Fund-Federal	\$2,283	\$2,466
General Fund-State and Other Sources	\$2,075	\$2,258

# **TOTAL**

	January 2019	April 2019
Number of Employed Clients/Non-Clients	44	50
Number Employed 0-91 Days with Firm	1	0
Number Employed 92-365 Days with Firm	6	12
Number Employed 366+ Days with Firm	37	38
Associated Apple Health Care Clients	74	88
Family Medical/Pregnant Women	5	4
Children's Medical and SCHIP	47	55
New Adult	22	29
Persons with Disabilities	0	0
Other Coverage	0	0
Monthly Medical and MH Expenditures - All Funds	\$20,777	\$24,950
General Fund-Federal	\$15,263	\$18,867
General Fund-State and Other Sources	\$5,514	\$6,083

#### **559. HERITAGE UNIVERSITY**

### Clients and non-clients with dependents with Apple Health Care coverage, by type of coverage

Associated Apple Health Care clients and estimated medical and mental health expenditures PREPARED BY: DSHS Research and Data Analysis Division, September 2019

# Employed Apple Health Care (AHC) clients and their AHC-covered dependents

	January 2019	April 2019
Number of Employed Clients	23	23
Number Employed 0-91 Days with Firm	1	0
Number Employed 92-365 Days with Firm	11	8
Number Employed 366+ Days with Firm	11	15
Associated Apple Health Care Clients	37	35
Family Medical/Pregnant Women	4	4
Children's Medical and SCHIP	17	14
New Adult	15	16
Persons with Disabilities	1	1
Other Coverage	0	0
Monthly Medical and MH Expenditures - All Funds	\$11,990	\$11,892
General Fund-Federal	\$9,247	\$9,415
General Fund-State and Other Sources	\$2,742	\$2,477

# Non-client individuals with dependents with Apple Health Care coverage

	January 2019	April 2019
Number of Employed Non-Clients	24	24
Number Employed 0-91 Days with Firm	0	0
Number Employed 92-365 Days with Firm	1	1
Number Employed 366+ Days with Firm	23	23
Associated Apple Health Care Clients	48	54
Family Medical/Pregnant Women	0	1
Children's Medical and SCHIP	48	53
New Adult	0	0
Persons with Disabilities	0	0
Other Coverage	0	0
Monthly Medical and MH Expenditures - All Funds	\$8,678	\$9,991
General Fund-Federal	\$4,652	\$5,465
General Fund-State and Other Sources	\$4,026	\$4,526

# **TOTAL**

	January 2019	April 2019
Number of Employed Clients/Non-Clients	47	47
Number Employed 0-91 Days with Firm	1	0
Number Employed 92-365 Days with Firm	12	9
Number Employed 366+ Days with Firm	34	38
Associated Apple Health Care Clients	85	89
Family Medical/Pregnant Women	4	5
Children's Medical and SCHIP	65	67
New Adult	15	16
Persons with Disabilities	1	1
Other Coverage	0	0
Monthly Medical and MH Expenditures - All Funds	\$20,668	\$21,883
General Fund-Federal	\$13,899	\$14,880
General Fund-State and Other Sources	\$6,769	\$7,003

#### 559. LYNEER STAFFING

# Clients and non-clients with dependents with Apple Health Care coverage, by type of coverage

Associated Apple Health Care clients and estimated medical and mental health expenditures PREPARED BY: DSHS Research and Data Analysis Division, September 2019

# Employed Apple Health Care (AHC) clients and their AHC-covered dependents

	January 2019	April 2019
Number of Employed Clients	34	33
Number Employed 0-91 Days with Firm	4	4
Number Employed 92-365 Days with Firm	22	24
Number Employed 366+ Days with Firm	8	5
Associated Apple Health Care Clients	66	60
Family Medical/Pregnant Women	15	13
Children's Medical and SCHIP	32	29
New Adult	19	17
Persons with Disabilities	0	1
Other Coverage	0	0
Monthly Medical and MH Expenditures - All Funds	\$21,126	\$19,736
General Fund-Federal	\$14,513	\$13,497
General Fund-State and Other Sources	\$6,614	\$6,238

# Non-client individuals with dependents with Apple Health Care coverage

	January 2019	April 2019
Number of Employed Non-Clients	12	15
Number Employed 0-91 Days with Firm	1	6
Number Employed 92-365 Days with Firm	6	2
Number Employed 366+ Days with Firm	5	7
Associated Apple Health Care Clients	28	43
Family Medical/Pregnant Women	1	0
Children's Medical and SCHIP	27	43
New Adult	0	0
Persons with Disabilities	0	0
Other Coverage	0	0
Monthly Medical and MH Expenditures - All Funds	\$5,278	\$7,837
General Fund-Federal	\$2,630	\$4,023
General Fund-State and Other Sources	\$2,648	\$3,814

# **TOTAL**

	January 2019	April 2019
Number of Employed Clients/Non-Clients	46	48
Number Employed 0-91 Days with Firm	5	10
Number Employed 92-365 Days with Firm	28	26
Number Employed 366+ Days with Firm	13	12
Associated Apple Health Care Clients	94	103
Family Medical/Pregnant Women	16	13
Children's Medical and SCHIP	59	72
New Adult	19	17
Persons with Disabilities	0	1
Other Coverage	0	0
Monthly Medical and MH Expenditures - All Funds	\$26,405	\$27,573
General Fund-Federal	\$17,143	\$17,520
General Fund-State and Other Sources	\$9,262	\$10,053

#### 559. NEIGHBORHOOD HOUSE

## Clients and non-clients with dependents with Apple Health Care coverage, by type of coverage

Associated Apple Health Care clients and estimated medical and mental health expenditures PREPARED BY: DSHS Research and Data Analysis Division, September 2019

### Employed Apple Health Care (AHC) clients and their AHC-covered dependents

	January 2019	April 2019
Number of Employed Clients	26	27
Number Employed 0-91 Days with Firm	3	5
Number Employed 92-365 Days with Firm	8	7
Number Employed 366+ Days with Firm	15	15
Associated Apple Health Care Clients	95	92
Family Medical/Pregnant Women	11	9
Children's Medical and SCHIP	64	61
New Adult	19	21
Persons with Disabilities	1	1
Other Coverage	0	0
Monthly Medical and MH Expenditures - All Funds	\$25,581	\$25,027
General Fund-Federal	\$16,910	\$17,067
General Fund-State and Other Sources	\$8,671	\$7,960

# Non-client individuals with dependents with Apple Health Care coverage

	January 2019	April 2019
Number of Employed Non-Clients	20	21
Number Employed 0-91 Days with Firm	0	0
Number Employed 92-365 Days with Firm	2	3
Number Employed 366+ Days with Firm	18	18
Associated Apple Health Care Clients	31	36
Family Medical/Pregnant Women	0	0
Children's Medical and SCHIP	31	35
New Adult	0	1
Persons with Disabilities	0	0
Other Coverage	0	0
Monthly Medical and MH Expenditures - All Funds	\$5,640	\$6,833
General Fund-Federal	\$2,924	\$3,712
General Fund-State and Other Sources	\$2,716	\$3,122

# **TOTAL**

	January 2019	April 2019
Number of Employed Clients/Non-Clients	46	48
Number Employed 0-91 Days with Firm	3	5
Number Employed 92-365 Days with Firm	10	10
Number Employed 366+ Days with Firm	33	33
Associated Apple Health Care Clients	126	128
Family Medical/Pregnant Women	11	9
Children's Medical and SCHIP	95	96
New Adult	19	22
Persons with Disabilities	1	1
Other Coverage	0	0
Monthly Medical and MH Expenditures - All Funds	\$31,220	\$31,860
General Fund-Federal	\$19,834	\$20,779
General Fund-State and Other Sources	\$11,386	\$11,082

#### **559. NORTH STAR RESTAURANTS INC**

## Clients and non-clients with dependents with Apple Health Care coverage, by type of coverage

Associated Apple Health Care clients and estimated medical and mental health expenditures PREPARED BY: DSHS Research and Data Analysis Division, September 2019

### Employed Apple Health Care (AHC) clients and their AHC-covered dependents

	January 2019	April 2019
Number of Employed Clients	30	37
Number Employed 0-91 Days with Firm	0	4
Number Employed 92-365 Days with Firm	12	12
Number Employed 366+ Days with Firm	18	21
Associated Apple Health Care Clients	36	44
Family Medical/Pregnant Women	5	6
Children's Medical and SCHIP	12	15
New Adult	18	22
Persons with Disabilities	1	1
Other Coverage	0	0
Monthly Medical and MH Expenditures - All Funds	\$13,485	\$16,295
General Fund-Federal	\$10,645	\$12,918
General Fund-State and Other Sources	\$2,839	\$3,377

# Non-client individuals with dependents with Apple Health Care coverage

	January 2019	April 2019
Number of Employed Non-Clients	14	13
Number Employed 0-91 Days with Firm	0	0
Number Employed 92-365 Days with Firm	0	0
Number Employed 366+ Days with Firm	14	13
Associated Apple Health Care Clients	18	17
Family Medical/Pregnant Women	0	0
Children's Medical and SCHIP	18	17
New Adult	0	0
Persons with Disabilities	0	0
Other Coverage	0	0
Monthly Medical and MH Expenditures - All Funds	\$3,255	\$3,072
General Fund-Federal	\$1,571	\$1,479
General Fund-State and Other Sources	\$1,684	\$1,593

# **TOTAL**

	January 2019	April 2019
Number of Employed Clients/Non-Clients	44	50
Number Employed 0-91 Days with Firm	0	4
Number Employed 92-365 Days with Firm	12	12
Number Employed 366+ Days with Firm	32	34
Associated Apple Health Care Clients	54	61
Family Medical/Pregnant Women	5	6
Children's Medical and SCHIP	30	32
New Adult	18	22
Persons with Disabilities	1	1
Other Coverage	0	0
Monthly Medical and MH Expenditures - All Funds	\$16,740	\$19,367
General Fund-Federal	\$12,216	\$14,397
General Fund-State and Other Sources	\$4,524	\$4,970

#### **559. ONTRAC**

## Clients and non-clients with dependents with Apple Health Care coverage, by type of coverage

Associated Apple Health Care clients and estimated medical and mental health expenditures PREPARED BY: DSHS Research and Data Analysis Division, September 2019

# Employed Apple Health Care (AHC) clients and their AHC-covered dependents

	January 2019	April 2019
Number of Employed Clients	39	33
Number Employed 0-91 Days with Firm	5	2
Number Employed 92-365 Days with Firm	10	8
Number Employed 366+ Days with Firm	24	23
Associated Apple Health Care Clients	121	108
Family Medical/Pregnant Women	13	14
Children's Medical and SCHIP	70	63
New Adult	37	30
Persons with Disabilities	1	1
Other Coverage	0	0
Monthly Medical and MH Expenditures - All Funds	\$35,718	\$31,728
General Fund-Federal	\$25,882	\$22,369
General Fund-State and Other Sources	\$9,836	\$9,359

# Non-client individuals with dependents with Apple Health Care coverage

	January 2019	April 2019
Number of Employed Non-Clients	9	13
Number Employed 0-91 Days with Firm	2	0
Number Employed 92-365 Days with Firm	0	4
Number Employed 366+ Days with Firm	7	9
Associated Apple Health Care Clients	12	27
Family Medical/Pregnant Women	0	1
Children's Medical and SCHIP	12	26
New Adult	0	0
Persons with Disabilities	0	0
Other Coverage	0	0
Monthly Medical and MH Expenditures - All Funds	\$2,179	\$5,155
General Fund-Federal	\$1,142	\$2,573
General Fund-State and Other Sources	\$1,037	\$2,582

# **TOTAL**

	January 2019	April 2019
Number of Employed Clients/Non-Clients	48	46
Number Employed 0-91 Days with Firm	7	2
Number Employed 92-365 Days with Firm	10	12
Number Employed 366+ Days with Firm	31	32
Associated Apple Health Care Clients	133	135
Family Medical/Pregnant Women	13	15
Children's Medical and SCHIP	82	89
New Adult	37	30
Persons with Disabilities	1	1
Other Coverage	0	0
Monthly Medical and MH Expenditures - All Funds	\$37,897	\$36,883
General Fund-Federal	\$27,023	\$24,942
General Fund-State and Other Sources	\$10,874	\$11,941

#### 559. PF CHANGS

## Clients and non-clients with dependents with Apple Health Care coverage, by type of coverage

Associated Apple Health Care clients and estimated medical and mental health expenditures PREPARED BY: DSHS Research and Data Analysis Division, September 2019

# Employed Apple Health Care (AHC) clients and their AHC-covered dependents

	January 2019	April 2019
Number of Employed Clients	34	37
Number Employed 0-91 Days with Firm	1	2
Number Employed 92-365 Days with Firm	9	10
Number Employed 366+ Days with Firm	24	25
Associated Apple Health Care Clients	58	57
Family Medical/Pregnant Women	7	5
Children's Medical and SCHIP	23	19
New Adult	28	33
Persons with Disabilities	0	0
Other Coverage	0	0
Monthly Medical and MH Expenditures - All Funds	\$20,220	\$20,839
General Fund-Federal	\$16,181	\$17,575
General Fund-State and Other Sources	\$4,039	\$3,264

# Non-client individuals with dependents with Apple Health Care coverage

	January 2019	April 2019
Number of Employed Non-Clients	12	11
Number Employed 0-91 Days with Firm	1	0
Number Employed 92-365 Days with Firm	1	1
Number Employed 366+ Days with Firm	10	10
Associated Apple Health Care Clients	16	12
Family Medical/Pregnant Women	0	0
Children's Medical and SCHIP	16	12
New Adult	0	0
Persons with Disabilities	0	0
Other Coverage	0	0
Monthly Medical and MH Expenditures - All Funds	\$2,911	\$2,160
General Fund-Federal	\$1,508	\$1,184
General Fund-State and Other Sources	\$1,404	\$976

# **TOTAL**

	January 2019	April 2019
Number of Employed Clients/Non-Clients	46	48
Number Employed 0-91 Days with Firm	2	2
Number Employed 92-365 Days with Firm	10	11
Number Employed 366+ Days with Firm	34	35
Associated Apple Health Care Clients	74	69
Family Medical/Pregnant Women	7	5
Children's Medical and SCHIP	39	31
New Adult	28	33
Persons with Disabilities	0	0
Other Coverage	0	0
Monthly Medical and MH Expenditures - All Funds	\$23,132	\$22,999
General Fund-Federal	\$17,689	\$18,759
General Fund-State and Other Sources	\$5,443	\$4,240

#### **559. UNIVERSAL LANGUAGE**

## Clients and non-clients with dependents with Apple Health Care coverage, by type of coverage

Associated Apple Health Care clients and estimated medical and mental health expenditures PREPARED BY: DSHS Research and Data Analysis Division, September 2019

# Employed Apple Health Care (AHC) clients and their AHC-covered dependents

	January 2019	April 2019
Number of Employed Clients	33	37
Number Employed 0-91 Days with Firm	0	1
Number Employed 92-365 Days with Firm	6	6
Number Employed 366+ Days with Firm	27	30
Associated Apple Health Care Clients	62	71
Family Medical/Pregnant Women	7	6
Children's Medical and SCHIP	28	32
New Adult	23	28
Persons with Disabilities	2	2
Other Coverage	2	3
Monthly Medical and MH Expenditures - All Funds	\$21,175	\$24,066
General Fund-Federal	\$15,433	\$17,892
General Fund-State and Other Sources	\$5,742	\$6,174

# Non-client individuals with dependents with Apple Health Care coverage

	January 2019	April 2019
Number of Employed Non-Clients	12	12
Number Employed 0-91 Days with Firm	0	1
Number Employed 92-365 Days with Firm	1	1
Number Employed 366+ Days with Firm	11	10
Associated Apple Health Care Clients	18	17
Family Medical/Pregnant Women	0	0
Children's Medical and SCHIP	17	16
New Adult	1	1
Persons with Disabilities	0	0
Other Coverage	0	0
Monthly Medical and MH Expenditures - All Funds	\$3,528	\$3,344
General Fund-Federal	\$2,085	\$1,993
General Fund-State and Other Sources	\$1,443	\$1,351

# **TOTAL**

	January 2019	April 2019
Number of Employed Clients/Non-Clients	45	49
Number Employed 0-91 Days with Firm	0	2
Number Employed 92-365 Days with Firm	7	7
Number Employed 366+ Days with Firm	38	40
Associated Apple Health Care Clients	80	88
Family Medical/Pregnant Women	7	6
Children's Medical and SCHIP	45	48
New Adult	24	29
Persons with Disabilities	2	2
Other Coverage	2	3
Monthly Medical and MH Expenditures - All Funds	\$24,703	\$27,410
General Fund-Federal	\$17,518	\$19,885
General Fund-State and Other Sources	\$7,185	\$7,525

#### 559. WESTSIDE PIZZA

## Clients and non-clients with dependents with Apple Health Care coverage, by type of coverage

Associated Apple Health Care clients and estimated medical and mental health expenditures PREPARED BY: DSHS Research and Data Analysis Division, September 2019

# Employed Apple Health Care (AHC) clients and their AHC-covered dependents


	January 2019	April 2019
Number of Employed Clients	39	38
Number Employed 0-91 Days with Firm	1	2
Number Employed 92-365 Days with Firm	10	8
Number Employed 366+ Days with Firm	28	28
Associated Apple Health Care Clients	63	67
Family Medical/Pregnant Women	6	8
Children's Medical and SCHIP	25	28
New Adult	26	26
Persons with Disabilities	6	5
Other Coverage	0	0
Monthly Medical and MH Expenditures - All Funds	\$23,767	\$24,337
General Fund-Federal	\$17,521	\$17,806
General Fund-State and Other Sources	\$6,246	\$6,531

# Non-client individuals with dependents with Apple Health Care coverage

	January 2019	April 2019
Number of Employed Non-Clients	9	8
Number Employed 0-91 Days with Firm	0	0
Number Employed 92-365 Days with Firm	2	1
Number Employed 366+ Days with Firm	7	7
Associated Apple Health Care Clients	19	17
Family Medical/Pregnant Women	2	2
Children's Medical and SCHIP	17	15
New Adult	0	0
Persons with Disabilities	0	0
Other Coverage	0	0
Monthly Medical and MH Expenditures - All Funds	\$4,021	\$3,655
General Fund-Federal	\$2,010	\$1,827
General Fund-State and Other Sources	\$2,010	\$1,827

# **TOTAL**

	January 2019	April 2019
Number of Employed Clients/Non-Clients	48	46
Number Employed 0-91 Days with Firm	1	2
Number Employed 92-365 Days with Firm	12	9
Number Employed 366+ Days with Firm	35	35
Associated Apple Health Care Clients	82	84
Family Medical/Pregnant Women	8	10
Children's Medical and SCHIP	42	43
New Adult	26	26
Persons with Disabilities	6	5
Other Coverage	0	0
Monthly Medical and MH Expenditures - All Funds	\$27,787	\$27,991
General Fund-Federal	\$19,531	\$19,633
General Fund-State and Other Sources	\$8,256	\$8,358





#### **570. DELIVERY FORCE CORP**

### Clients and non-clients with dependents with Apple Health Care coverage, by type of coverage

Associated Apple Health Care clients and estimated medical and mental health expenditures PREPARED BY: DSHS Research and Data Analysis Division, September 2019

# Employed Apple Health Care (AHC) clients and their AHC-covered dependents

	January 2019	April 2019
Number of Employed Clients	39	34
Number Employed 0-91 Days with Firm	2	3
Number Employed 92-365 Days with Firm	18	10
Number Employed 366+ Days with Firm	19	21
Associated Apple Health Care Clients	146	120
Family Medical/Pregnant Women	40	26
Children's Medical and SCHIP	77	64
New Adult	29	30
Persons with Disabilities	0	0
Other Coverage	0	0
Monthly Medical and MH Expenditures - All Funds	\$45,313	\$37,072
General Fund-Federal	\$28,888	\$25,041
General Fund-State and Other Sources	\$16,425	\$12,031

# Non-client individuals with dependents with Apple Health Care coverage

	January 2019	April 2019
Number of Employed Non-Clients	9	11
Number Employed 0-91 Days with Firm	0	1
Number Employed 92-365 Days with Firm	3	2
Number Employed 366+ Days with Firm	6	8
Associated Apple Health Care Clients	20	24
Family Medical/Pregnant Women	1	1
Children's Medical and SCHIP	17	21
New Adult	2	2
Persons with Disabilities	0	0
Other Coverage	0	0
Monthly Medical and MH Expenditures - All Funds	\$4,471	\$5,203
General Fund-Federal	\$2,669	\$3,035
General Fund-State and Other Sources	\$1,802	\$2,168

# **TOTAL**

	January 2019	April 2019
Number of Employed Clients/Non-Clients	48	45
Number Employed 0-91 Days with Firm	2	4
Number Employed 92-365 Days with Firm	21	12
Number Employed 366+ Days with Firm	25	29
Associated Apple Health Care Clients	166	144
Family Medical/Pregnant Women	41	27
Children's Medical and SCHIP	94	85
New Adult	31	32
Persons with Disabilities	0	0
Other Coverage	0	0
Monthly Medical and MH Expenditures - All Funds	\$49,783	\$42,275
General Fund-Federal	\$31,557	\$28,076
General Fund-State and Other Sources	\$18,227	\$14,199

#### **570. GOMEZ NORTHWEST**

## Clients and non-clients with dependents with Apple Health Care coverage, by type of coverage

Associated Apple Health Care clients and estimated medical and mental health expenditures PREPARED BY: DSHS Research and Data Analysis Division, September 2019

# Employed Apple Health Care (AHC) clients and their AHC-covered dependents

	January 2019	April 2019
Number of Employed Clients	21	19
Number Employed 0-91 Days with Firm	0	0
Number Employed 92-365 Days with Firm	4	6
Number Employed 366+ Days with Firm	17	13
Associated Apple Health Care Clients	23	23
Family Medical/Pregnant Women	3	2
Children's Medical and SCHIP	11	12
New Adult	7	7
Persons with Disabilities	2	2
Other Coverage	0	0
Monthly Medical and MH Expenditures - All Funds	\$8,230	\$7,959
General Fund-Federal	\$5,519	\$5,384
General Fund-State and Other Sources	\$2,710	\$2,575

# Non-client individuals with dependents with Apple Health Care coverage

	January 2019	April 2019
Number of Employed Non-Clients	27	26
Number Employed 0-91 Days with Firm	0	0
Number Employed 92-365 Days with Firm	0	0
Number Employed 366+ Days with Firm	27	26
Associated Apple Health Care Clients	42	39
Family Medical/Pregnant Women	0	0
Children's Medical and SCHIP	42	39
New Adult	0	0
Persons with Disabilities	0	0
Other Coverage	0	0
Monthly Medical and MH Expenditures - All Funds	\$7,506	\$7,017
General Fund-Federal	\$3,926	\$3,686
General Fund-State and Other Sources	\$3,580	\$3,330

# **TOTAL**

	January 2019	April 2019
Number of Employed Clients/Non-Clients	48	45
Number Employed 0-91 Days with Firm	0	0
Number Employed 92-365 Days with Firm	4	6
Number Employed 366+ Days with Firm	44	39
Associated Apple Health Care Clients	65	62
Family Medical/Pregnant Women	3	2
Children's Medical and SCHIP	53	51
New Adult	7	7
Persons with Disabilities	2	2
Other Coverage	0	0
Monthly Medical and MH Expenditures - All Funds	\$15,735	\$14,975
General Fund-Federal	\$9,445	\$9,070
General Fund-State and Other Sources	\$6,290	\$5,906

#### **570. UNDERWOOD FRUIT**

# Clients and non-clients with dependents with Apple Health Care coverage, by type of coverage

Associated Apple Health Care clients and estimated medical and mental health expenditures PREPARED BY: DSHS Research and Data Analysis Division, September 2019

# Employed Apple Health Care (AHC) clients and their AHC-covered dependents

	January 2019	April 2019
Number of Employed Clients	11	10
Number Employed 0-91 Days with Firm	1	1
Number Employed 92-365 Days with Firm	1	1
Number Employed 366+ Days with Firm	9	8
Associated Apple Health Care Clients	27	25
Family Medical/Pregnant Women	1	2
Children's Medical and SCHIP	16	13
New Adult	10	10
Persons with Disabilities	0	0
Other Coverage	0	0
Monthly Medical and MH Expenditures - All Funds	\$7,901	\$7,806
General Fund-Federal	\$6,119	\$6,071
General Fund-State and Other Sources	\$1,782	\$1,735

# Non-client individuals with dependents with Apple Health Care coverage

	January 2019	April 2019
Number of Employed Non-Clients	35	37
Number Employed 0-91 Days with Firm	0	0
Number Employed 92-365 Days with Firm	1	0
Number Employed 366+ Days with Firm	34	37
Associated Apple Health Care Clients	43	45
Family Medical/Pregnant Women	0	0
Children's Medical and SCHIP	41	43
New Adult	2	2
Persons with Disabilities	0	0
Other Coverage	0	0
Monthly Medical and MH Expenditures - All Funds	\$8,305	\$8,671
General Fund-Federal	\$4,712	\$4,895
General Fund-State and Other Sources	\$3,593	\$3,776

# **TOTAL**

	January 2019	April 2019
Number of Employed Clients/Non-Clients	46	47
Number Employed 0-91 Days with Firm	1	1
Number Employed 92-365 Days with Firm	2	1
Number Employed 366+ Days with Firm	43	45
Associated Apple Health Care Clients	70	70
Family Medical/Pregnant Women	1	2
Children's Medical and SCHIP	57	56
New Adult	12	12
Persons with Disabilities	0	0
Other Coverage	0	0
Monthly Medical and MH Expenditures - All Funds	\$16,206	\$16,477
General Fund-Federal	\$10,831	\$10,966
General Fund-State and Other Sources	\$5,376	\$5,511

#### **573. KELLER WILLIAMS REALTY**

## Clients and non-clients with dependents with Apple Health Care coverage, by type of coverage

Associated Apple Health Care clients and estimated medical and mental health expenditures PREPARED BY: DSHS Research and Data Analysis Division, September 2019

### Employed Apple Health Care (AHC) clients and their AHC-covered dependents

	January 2019	April 2019
Number of Employed Clients	33	28
Number Employed 0-91 Days with Firm	0	0
Number Employed 92-365 Days with Firm	7	6
Number Employed 366+ Days with Firm	26	22
Associated Apple Health Care Clients	61	50
Family Medical/Pregnant Women	5	4
Children's Medical and SCHIP	28	22
New Adult	27	24
Persons with Disabilities	1	0
Other Coverage	0	0
Monthly Medical and MH Expenditures - All Funds	\$20,480	\$16,686
General Fund-Federal	\$16,095	\$13,547
General Fund-State and Other Sources	\$4,386	\$3,139

# Non-client individuals with dependents with Apple Health Care coverage

	January 2019	April 2019
Number of Employed Non-Clients	17	14
Number Employed 0-91 Days with Firm	0	0
Number Employed 92-365 Days with Firm	0	1
Number Employed 366+ Days with Firm	17	13
Associated Apple Health Care Clients	32	29
Family Medical/Pregnant Women	1	1
Children's Medical and SCHIP	31	28
New Adult	0	0
Persons with Disabilities	0	0
Other Coverage	0	0
Monthly Medical and MH Expenditures - All Funds	\$6,084	\$5,535
General Fund-Federal	\$3,172	\$2,898
General Fund-State and Other Sources	\$2,912	\$2,637

# **TOTAL**

	January 2019	April 2019
Number of Employed Clients/Non-Clients	50	42
Number Employed 0-91 Days with Firm	0	0
Number Employed 92-365 Days with Firm	7	7
Number Employed 366+ Days with Firm	43	35
Associated Apple Health Care Clients	93	79
Family Medical/Pregnant Women	6	5
Children's Medical and SCHIP	59	50
New Adult	27	24
Persons with Disabilities	1	0
Other Coverage	0	0
Monthly Medical and MH Expenditures - All Funds	\$26,565	\$22,220
General Fund-Federal	\$19,267	\$16,444
General Fund-State and Other Sources	\$7,298	\$5,776

#### **573. METRO PCS**

## Clients and non-clients with dependents with Apple Health Care coverage, by type of coverage

Associated Apple Health Care clients and estimated medical and mental health expenditures PREPARED BY: DSHS Research and Data Analysis Division, September 2019

# Employed Apple Health Care (AHC) clients and their AHC-covered dependents

	January 2019	April 2019
Number of Employed Clients	40	33
Number Employed 0-91 Days with Firm	5	3
Number Employed 92-365 Days with Firm	16	8
Number Employed 366+ Days with Firm	19	22
Associated Apple Health Care Clients	74	60
Family Medical/Pregnant Women	14	11
Children's Medical and SCHIP	35	28
New Adult	25	21
Persons with Disabilities	0	0
Other Coverage	0	0
Monthly Medical and MH Expenditures - All Funds	\$24,056	\$19,606
General Fund-Federal	\$17,449	\$14,356
General Fund-State and Other Sources	\$6,607	\$5,250

# Non-client individuals with dependents with Apple Health Care coverage

	January 2019	April 2019
Number of Employed Non-Clients	9	10
Number Employed 0-91 Days with Firm	0	1
Number Employed 92-365 Days with Firm	3	1
Number Employed 366+ Days with Firm	6	8
Associated Apple Health Care Clients	16	16
Family Medical/Pregnant Women	1	1
Children's Medical and SCHIP	15	15
New Adult	0	0
Persons with Disabilities	0	0
Other Coverage	0	0
Monthly Medical and MH Expenditures - All Funds	\$3,201	\$3,191
General Fund-Federal	\$1,600	\$1,622
General Fund-State and Other Sources	\$1,600	\$1,570

# **TOTAL**

	January 2019	April 2019
Number of Employed Clients/Non-Clients	49	43
Number Employed 0-91 Days with Firm	5	4
Number Employed 92-365 Days with Firm	19	9
Number Employed 366+ Days with Firm	25	30
Associated Apple Health Care Clients	90	76
Family Medical/Pregnant Women	15	12
Children's Medical and SCHIP	50	43
New Adult	25	21
Persons with Disabilities	0	0
Other Coverage	0	0
Monthly Medical and MH Expenditures - All Funds	\$27,257	\$22,797
General Fund-Federal	\$19,049	\$15,978
General Fund-State and Other Sources	\$8,208	\$6,819

#### **573. PIERCE COUNTY SECURITY**

## Clients and non-clients with dependents with Apple Health Care coverage, by type of coverage

Associated Apple Health Care clients and estimated medical and mental health expenditures PREPARED BY: DSHS Research and Data Analysis Division, September 2019

### Employed Apple Health Care (AHC) clients and their AHC-covered dependents

	January 2019	April 2019
Number of Employed Clients	30	28
Number Employed 0-91 Days with Firm	2	2
Number Employed 92-365 Days with Firm	8	8
Number Employed 366+ Days with Firm	20	18
Associated Apple Health Care Clients	51	47
Family Medical/Pregnant Women	11	6
Children's Medical and SCHIP	18	16
New Adult	21	24
Persons with Disabilities	1	1
Other Coverage	0	0
Monthly Medical and MH Expenditures - All Funds	\$18,060	\$16,780
General Fund-Federal	\$13,583	\$13,594
General Fund-State and Other Sources	\$4,477	\$3,186

# Non-client individuals with dependents with Apple Health Care coverage

	January 2019	April 2019
Number of Employed Non-Clients	17	17
Number Employed 0-91 Days with Firm	0	0
Number Employed 92-365 Days with Firm	1	1
Number Employed 366+ Days with Firm	16	16
Associated Apple Health Care Clients	30	31
Family Medical/Pregnant Women	1	2
Children's Medical and SCHIP	26	26
New Adult	3	3
Persons with Disabilities	0	0
Other Coverage	0	0
Monthly Medical and MH Expenditures - All Funds	\$6,561	\$7,015
General Fund-Federal	\$3,957	\$4,184
General Fund-State and Other Sources	\$2,604	\$2,831

# **TOTAL**

	January 2019	April 2019
Number of Employed Clients/Non-Clients	47	45
Number Employed 0-91 Days with Firm	2	2
Number Employed 92-365 Days with Firm	9	9
Number Employed 366+ Days with Firm	36	34
Associated Apple Health Care Clients	81	78
Family Medical/Pregnant Women	12	8
Children's Medical and SCHIP	44	42
New Adult	24	27
Persons with Disabilities	1	1
Other Coverage	0	0
Monthly Medical and MH Expenditures - All Funds	\$24,621	\$23,795
General Fund-Federal	\$17,540	\$17,778
General Fund-State and Other Sources	\$7,081	\$6,017

#### **576. ALL STAR STAFFING**

## Clients and non-clients with dependents with Apple Health Care coverage, by type of coverage

Associated Apple Health Care clients and estimated medical and mental health expenditures PREPARED BY: DSHS Research and Data Analysis Division, September 2019

# Employed Apple Health Care (AHC) clients and their AHC-covered dependents

	January 2019	April 2019
Number of Employed Clients	24	21
Number Employed 0-91 Days with Firm	3	3
Number Employed 92-365 Days with Firm	11	6
Number Employed 366+ Days with Firm	10	12
Associated Apple Health Care Clients	34	27
Family Medical/Pregnant Women	5	5
Children's Medical and SCHIP	11	8
New Adult	18	14
Persons with Disabilities	0	0
Other Coverage	0	0
Monthly Medical and MH Expenditures - All Funds	\$12,415	\$10,058
General Fund-Federal	\$10,110	\$8,065
General Fund-State and Other Sources	\$2,304	\$1,994

# Non-client individuals with dependents with Apple Health Care coverage

	January 2019	April 2019
Number of Employed Non-Clients	25	21
Number Employed 0-91 Days with Firm	0	1
Number Employed 92-365 Days with Firm	3	2
Number Employed 366+ Days with Firm	22	18
Associated Apple Health Care Clients	35	32
Family Medical/Pregnant Women	0	0
Children's Medical and SCHIP	33	31
New Adult	1	1
Persons with Disabilities	0	0
Other Coverage	1	0
Monthly Medical and MH Expenditures - All Funds	\$6,953	\$6,110
General Fund-Federal	\$3,670	\$3,324
General Fund-State and Other Sources	\$3,283	\$2,786

# **TOTAL**

	January 2019	April 2019
Number of Employed Clients/Non-Clients	49	42
Number Employed 0-91 Days with Firm	3	4
Number Employed 92-365 Days with Firm	14	8
Number Employed 366+ Days with Firm	32	30
Associated Apple Health Care Clients	69	59
Family Medical/Pregnant Women	5	5
Children's Medical and SCHIP	44	39
New Adult	19	15
Persons with Disabilities	0	0
Other Coverage	1	0
Monthly Medical and MH Expenditures - All Funds	\$19,368	\$16,168
General Fund-Federal	\$13,780	\$11,389
General Fund-State and Other Sources	\$5,587	\$4,780

#### **576. AMTECH LLC**

### Clients and non-clients with dependents with Apple Health Care coverage, by type of coverage

Associated Apple Health Care clients and estimated medical and mental health expenditures PREPARED BY: DSHS Research and Data Analysis Division, September 2019

# Employed Apple Health Care (AHC) clients and their AHC-covered dependents

	January 2019	April 2019
Number of Employed Clients	16	13
Number Employed 0-91 Days with Firm	0	0
Number Employed 92-365 Days with Firm	0	0
Number Employed 366+ Days with Firm	16	13
Associated Apple Health Care Clients	44	36
Family Medical/Pregnant Women	2	1
Children's Medical and SCHIP	24	18
New Adult	18	17
Persons with Disabilities	0	0
Other Coverage	0	0
Monthly Medical and MH Expenditures - All Funds	\$13,434	\$11,430
General Fund-Federal	\$10,620	\$9,401
General Fund-State and Other Sources	\$2,814	\$2,029

# Non-client individuals with dependents with Apple Health Care coverage

	January 2019	April 2019
Number of Employed Non-Clients	32	30
Number Employed 0-91 Days with Firm	0	0
Number Employed 92-365 Days with Firm	1	0
Number Employed 366+ Days with Firm	31	30
Associated Apple Health Care Clients	67	61
Family Medical/Pregnant Women	1	1
Children's Medical and SCHIP	64	59
New Adult	2	1
Persons with Disabilities	0	0
Other Coverage	0	0
Monthly Medical and MH Expenditures - All Funds	\$12,798	\$11,561
General Fund-Federal	\$7,267	\$6,414
General Fund-State and Other Sources	\$5,532	\$5,146

# **TOTAL**

	January 2019	April 2019
Number of Employed Clients/Non-Clients	48	43
Number Employed 0-91 Days with Firm	0	0
Number Employed 92-365 Days with Firm	1	0
Number Employed 366+ Days with Firm	47	43
Associated Apple Health Care Clients	111	97
Family Medical/Pregnant Women	3	2
Children's Medical and SCHIP	88	77
New Adult	20	18
Persons with Disabilities	0	0
Other Coverage	0	0
Monthly Medical and MH Expenditures - All Funds	\$26,232	\$22,990
General Fund-Federal	\$17,887	\$15,815
General Fund-State and Other Sources	\$8,346	\$7,175

#### **576. BRIGHT HORIZONS**

## Clients and non-clients with dependents with Apple Health Care coverage, by type of coverage

Associated Apple Health Care clients and estimated medical and mental health expenditures PREPARED BY: DSHS Research and Data Analysis Division, September 2019

# Employed Apple Health Care (AHC) clients and their AHC-covered dependents

	January 2019	April 2019
Number of Employed Clients	22	22
Number Employed 0-91 Days with Firm	2	2
Number Employed 92-365 Days with Firm	4	5
Number Employed 366+ Days with Firm	16	15
Associated Apple Health Care Clients	52	49
Family Medical/Pregnant Women	5	3
Children's Medical and SCHIP	26	24
New Adult	20	21
Persons with Disabilities	1	1
Other Coverage	0	0
Monthly Medical and MH Expenditures - All Funds	\$16,952	\$16,130
General Fund-Federal	\$12,813	\$12,618
General Fund-State and Other Sources	\$4,139	\$3,512

# Non-client individuals with dependents with Apple Health Care coverage

	January 2019	April 2019
Number of Employed Non-Clients	24	23
Number Employed 0-91 Days with Firm	0	0
Number Employed 92-365 Days with Firm	1	1
Number Employed 366+ Days with Firm	23	22
Associated Apple Health Care Clients	41	37
Family Medical/Pregnant Women	1	1
Children's Medical and SCHIP	40	36
New Adult	0	0
Persons with Disabilities	0	0
Other Coverage	0	0
Monthly Medical and MH Expenditures - All Funds	\$7,742	\$7,009
General Fund-Federal	\$3,975	\$3,609
General Fund-State and Other Sources	\$3,767	\$3,400

# **TOTAL**

	January 2019	April 2019
Number of Employed Clients/Non-Clients	46	45
Number Employed 0-91 Days with Firm	2	2
Number Employed 92-365 Days with Firm	5	6
Number Employed 366+ Days with Firm	39	37
Associated Apple Health Care Clients	93	86
Family Medical/Pregnant Women	6	4
Children's Medical and SCHIP	66	60
New Adult	20	21
Persons with Disabilities	1	1
Other Coverage	0	0
Monthly Medical and MH Expenditures - All Funds	\$24,694	\$23,139
General Fund-Federal	\$16,788	\$16,227
General Fund-State and Other Sources	\$7,906	\$6,912

#### **576. JAN-PRO CLEANING SYSTEMS**

## Clients and non-clients with dependents with Apple Health Care coverage, by type of coverage

Associated Apple Health Care clients and estimated medical and mental health expenditures PREPARED BY: DSHS Research and Data Analysis Division, September 2019

### Employed Apple Health Care (AHC) clients and their AHC-covered dependents

	January 2019	April 2019
Number of Employed Clients	21	23
Number Employed 0-91 Days with Firm	0	0
Number Employed 92-365 Days with Firm	2	2
Number Employed 366+ Days with Firm	19	21
Associated Apple Health Care Clients	43	40
Family Medical/Pregnant Women	1	0
Children's Medical and SCHIP	17	15
New Adult	23	23
Persons with Disabilities	1	1
Other Coverage	1	1
Monthly Medical and MH Expenditures - All Funds	\$15,171	\$14,351
General Fund-Federal	\$12,507	\$12,097
General Fund-State and Other Sources	\$2,664	\$2,254

# Non-client individuals with dependents with Apple Health Care coverage

	January 2019	April 2019
Number of Employed Non-Clients	24	23
Number Employed 0-91 Days with Firm	0	0
Number Employed 92-365 Days with Firm	1	0
Number Employed 366+ Days with Firm	23	23
Associated Apple Health Care Clients	31	34
Family Medical/Pregnant Women	0	0
Children's Medical and SCHIP	29	31
New Adult	2	3
Persons with Disabilities	0	0
Other Coverage	0	0
Monthly Medical and MH Expenditures - All Funds	\$6,158	\$6,976
General Fund-Federal	\$3,669	\$4,295
General Fund-State and Other Sources	\$2,489	\$2,681

# **TOTAL**

	January 2019	April 2019
Number of Employed Clients/Non-Clients	45	46
Number Employed 0-91 Days with Firm	0	0
Number Employed 92-365 Days with Firm	3	2
Number Employed 366+ Days with Firm	42	44
Associated Apple Health Care Clients	74	74
Family Medical/Pregnant Women	1	0
Children's Medical and SCHIP	46	46
New Adult	25	26
Persons with Disabilities	1	1
Other Coverage	1	1
Monthly Medical and MH Expenditures - All Funds	\$21,329	\$21,327
General Fund-Federal	\$16,176	\$16,392
General Fund-State and Other Sources	\$5,153	\$4,935

#### **576. PROSSER SCHOOL DISTRICT**

## Clients and non-clients with dependents with Apple Health Care coverage, by type of coverage

Associated Apple Health Care clients and estimated medical and mental health expenditures PREPARED BY: DSHS Research and Data Analysis Division, September 2019

### Employed Apple Health Care (AHC) clients and their AHC-covered dependents

	January 2019	April 2019
Number of Employed Clients	30	29
Number Employed 0-91 Days with Firm	0	0
Number Employed 92-365 Days with Firm	3	2
Number Employed 366+ Days with Firm	27	27
Associated Apple Health Care Clients	75	71
Family Medical/Pregnant Women	5	4
Children's Medical and SCHIP	43	41
New Adult	27	26
Persons with Disabilities	0	0
Other Coverage	0	0
Monthly Medical and MH Expenditures - All Funds	\$22,340	\$21,069
General Fund-Federal	\$17,025	\$16,172
General Fund-State and Other Sources	\$5,316	\$4,897

# Non-client individuals with dependents with Apple Health Care coverage

	January 2019	April 2019
Number of Employed Non-Clients	16	16
Number Employed 0-91 Days with Firm	0	0
Number Employed 92-365 Days with Firm	2	1
Number Employed 366+ Days with Firm	14	15
Associated Apple Health Care Clients	39	41
Family Medical/Pregnant Women	0	0
Children's Medical and SCHIP	37	39
New Adult	2	2
Persons with Disabilities	0	0
Other Coverage	0	0
Monthly Medical and MH Expenditures - All Funds	\$7,623	\$7,989
General Fund-Federal	\$4,402	\$4,585
General Fund-State and Other Sources	\$3,222	\$3,405

# **TOTAL**

	January 2019	April 2019
Number of Employed Clients/Non-Clients	46	45
Number Employed 0-91 Days with Firm	0	0
Number Employed 92-365 Days with Firm	5	3
Number Employed 366+ Days with Firm	41	42
Associated Apple Health Care Clients	114	112
Family Medical/Pregnant Women	5	4
Children's Medical and SCHIP	80	80
New Adult	29	28
Persons with Disabilities	0	0
Other Coverage	0	0
Monthly Medical and MH Expenditures - All Funds	\$29,964	\$29,058
General Fund-Federal	\$21,426	\$20,757
General Fund-State and Other Sources	\$8,537	\$8,301

#### 576. QUALFON

## Clients and non-clients with dependents with Apple Health Care coverage, by type of coverage

Associated Apple Health Care clients and estimated medical and mental health expenditures PREPARED BY: DSHS Research and Data Analysis Division, September 2019

# Employed Apple Health Care (AHC) clients and their AHC-covered dependents

	January 2019	April 2019
Number of Employed Clients	38	32
Number Employed 0-91 Days with Firm	2	0
Number Employed 92-365 Days with Firm	4	5
Number Employed 366+ Days with Firm	32	27
Associated Apple Health Care Clients	76	61
Family Medical/Pregnant Women	5	7
Children's Medical and SCHIP	35	27
New Adult	34	25
Persons with Disabilities	1	1
Other Coverage	1	1
Monthly Medical and MH Expenditures - All Funds	\$25,278	\$20,655
General Fund-Federal	\$19,940	\$15,678
General Fund-State and Other Sources	\$5,337	\$4,977

# Non-client individuals with dependents with Apple Health Care coverage

	January 2019	April 2019
Number of Employed Non-Clients	11	10
Number Employed 0-91 Days with Firm	0	0
Number Employed 92-365 Days with Firm	1	0
Number Employed 366+ Days with Firm	10	10
Associated Apple Health Care Clients	12	12
Family Medical/Pregnant Women	0	0
Children's Medical and SCHIP	11	11
New Adult	0	0
Persons with Disabilities	1	1
Other Coverage	0	0
Monthly Medical and MH Expenditures - All Funds	\$2,300	\$2,300
General Fund-Federal	\$1,150	\$1,150
General Fund-State and Other Sources	\$1,150	\$1,150

# **TOTAL**

	January 2019	April 2019
Number of Employed Clients/Non-Clients	49	42
Number Employed 0-91 Days with Firm	2	0
Number Employed 92-365 Days with Firm	5	5
Number Employed 366+ Days with Firm	42	37
Associated Apple Health Care Clients	88	73
Family Medical/Pregnant Women	5	7
Children's Medical and SCHIP	46	38
New Adult	34	25
Persons with Disabilities	2	2
Other Coverage	1	1
Monthly Medical and MH Expenditures - All Funds	\$27,578	\$22,955
General Fund-Federal	\$21,090	\$16,827
General Fund-State and Other Sources	\$6,487	\$6,127

#### **582. CHILDREN'S HOME SOCIETY**

## Clients and non-clients with dependents with Apple Health Care coverage, by type of coverage

Associated Apple Health Care clients and estimated medical and mental health expenditures PREPARED BY: DSHS Research and Data Analysis Division, September 2019

### Employed Apple Health Care (AHC) clients and their AHC-covered dependents

	January 2019	April 2019
Number of Employed Clients	19	16
Number Employed 0-91 Days with Firm	3	2
Number Employed 92-365 Days with Firm	5	5
Number Employed 366+ Days with Firm	11	9
Associated Apple Health Care Clients	43	32
Family Medical/Pregnant Women	7	5
Children's Medical and SCHIP	22	15
New Adult	14	12
Persons with Disabilities	0	0
Other Coverage	0	0
Monthly Medical and MH Expenditures - All Funds	\$13,530	\$10,437
General Fund-Federal	\$9,801	\$7,820
General Fund-State and Other Sources	\$3,729	\$2,616

# Non-client individuals with dependents with Apple Health Care coverage

	January 2019	April 2019
Number of Employed Non-Clients	25	30
Number Employed 0-91 Days with Firm	0	1
Number Employed 92-365 Days with Firm	1	0
Number Employed 366+ Days with Firm	24	29
Associated Apple Health Care Clients	36	45
Family Medical/Pregnant Women	0	0
Children's Medical and SCHIP	36	45
New Adult	0	0
Persons with Disabilities	0	0
Other Coverage	0	0
Monthly Medical and MH Expenditures - All Funds	\$6,490	\$8,166
General Fund-Federal	\$3,532	\$4,292
General Fund-State and Other Sources	\$2,958	\$3,875

# **TOTAL**

	January 2019	April 2019
Number of Employed Clients/Non-Clients	44	46
Number Employed 0-91 Days with Firm	3	3
Number Employed 92-365 Days with Firm	6	5
Number Employed 366+ Days with Firm	35	38
Associated Apple Health Care Clients	79	77
Family Medical/Pregnant Women	7	5
Children's Medical and SCHIP	58	60
New Adult	14	12
Persons with Disabilities	0	0
Other Coverage	0	0
Monthly Medical and MH Expenditures - All Funds	\$20,020	\$18,603
General Fund-Federal	\$13,332	\$12,112
General Fund-State and Other Sources	\$6,687	\$6,491

### **582. KERSHAW FRUIT & COLD STORAGE**

## Clients and non-clients with dependents with Apple Health Care coverage, by type of coverage

Associated Apple Health Care clients and estimated medical and mental health expenditures PREPARED BY: DSHS Research and Data Analysis Division, September 2019

### Employed Apple Health Care (AHC) clients and their AHC-covered dependents

	January 2019	April 2019
Number of Employed Clients	9	9
Number Employed 0-91 Days with Firm	1	1
Number Employed 92-365 Days with Firm	2	2
Number Employed 366+ Days with Firm	6	6
Associated Apple Health Care Clients	19	23
Family Medical/Pregnant Women	1	1
Children's Medical and SCHIP	13	16
New Adult	5	6
Persons with Disabilities	0	0
Other Coverage	0	0
Monthly Medical and MH Expenditures - All Funds	\$5,093	\$6,094
General Fund-Federal	\$3,631	\$4,348
General Fund-State and Other Sources	\$1,462	\$1,746

# Non-client individuals with dependents with Apple Health Care coverage

	January 2019	April 2019
Number of Employed Non-Clients	36	36
Number Employed 0-91 Days with Firm	0	1
Number Employed 92-365 Days with Firm	4	1
Number Employed 366+ Days with Firm	32	34
Associated Apple Health Care Clients	73	65
Family Medical/Pregnant Women	0	0
Children's Medical and SCHIP	72	64
New Adult	1	1
Persons with Disabilities	0	0
Other Coverage	0	0
Monthly Medical and MH Expenditures - All Funds	\$13,232	\$11,859
General Fund-Federal	\$6,588	\$5,988
General Fund-State and Other Sources	\$6,645	\$5,871

# **TOTAL**

	January 2019	April 2019
Number of Employed Clients/Non-Clients	45	45
Number Employed 0-91 Days with Firm	1	2
Number Employed 92-365 Days with Firm	6	3
Number Employed 366+ Days with Firm	38	40
Associated Apple Health Care Clients	92	88
Family Medical/Pregnant Women	1	1
Children's Medical and SCHIP	85	80
New Adult	6	7
Persons with Disabilities	0	0
Other Coverage	0	0
Monthly Medical and MH Expenditures - All Funds	\$18,325	\$17,953
General Fund-Federal	\$10,218	\$10,336
General Fund-State and Other Sources	\$8,107	\$7,617

#### **582. LEARNING CARE GROUP INC**

### Clients and non-clients with dependents with Apple Health Care coverage, by type of coverage

Associated Apple Health Care clients and estimated medical and mental health expenditures PREPARED BY: DSHS Research and Data Analysis Division, September 2019

### Employed Apple Health Care (AHC) clients and their AHC-covered dependents

	January 2019	April 2019
Number of Employed Clients	39	37
Number Employed 0-91 Days with Firm	2	1
Number Employed 92-365 Days with Firm	17	15
Number Employed 366+ Days with Firm	20	21
Associated Apple Health Care Clients	79	77
Family Medical/Pregnant Women	10	10
Children's Medical and SCHIP	40	39
New Adult	28	27
Persons with Disabilities	1	1
Other Coverage	0	0
Monthly Medical and MH Expenditures - All Funds	\$25,399	\$24,764
General Fund-Federal	\$18,771	\$18,236
General Fund-State and Other Sources	\$6,628	\$6,528

# Non-client individuals with dependents with Apple Health Care coverage

	January 2019	April 2019
Number of Employed Non-Clients	7	7
Number Employed 0-91 Days with Firm	0	0
Number Employed 92-365 Days with Firm	1	0
Number Employed 366+ Days with Firm	6	7
Associated Apple Health Care Clients	8	9
Family Medical/Pregnant Women	0	0
Children's Medical and SCHIP	7	8
New Adult	1	1
Persons with Disabilities	0	0
Other Coverage	0	0
Monthly Medical and MH Expenditures - All Funds	\$1,724	\$1,907
General Fund-Federal	\$1,105	\$1,197
General Fund-State and Other Sources	\$619	\$711

# **TOTAL**

	January 2019	April 2019
Number of Employed Clients/Non-Clients	46	44
Number Employed 0-91 Days with Firm	2	1
Number Employed 92-365 Days with Firm	18	15
Number Employed 366+ Days with Firm	26	28
Associated Apple Health Care Clients	87	86
Family Medical/Pregnant Women	10	10
Children's Medical and SCHIP	47	47
New Adult	29	28
Persons with Disabilities	1	1
Other Coverage	0	0
Monthly Medical and MH Expenditures - All Funds	\$27,123	\$26,671
General Fund-Federal	\$19,876	\$19,433
General Fund-State and Other Sources	\$7,248	\$7,238

#### **582. SPOKANE PRODUCE**

### Clients and non-clients with dependents with Apple Health Care coverage, by type of coverage

Associated Apple Health Care clients and estimated medical and mental health expenditures PREPARED BY: DSHS Research and Data Analysis Division, September 2019

# Employed Apple Health Care (AHC) clients and their AHC-covered dependents

	January 2019	April 2019
Number of Employed Clients	23	15
Number Employed 0-91 Days with Firm	0	3
Number Employed 92-365 Days with Firm	11	3
Number Employed 366+ Days with Firm	12	9
Associated Apple Health Care Clients	49	36
Family Medical/Pregnant Women	7	7
Children's Medical and SCHIP	24	17
New Adult	18	12
Persons with Disabilities	0	0
Other Coverage	0	0
Monthly Medical and MH Expenditures - All Funds	\$15,703	\$11,711
General Fund-Federal	\$11,754	\$8,457
General Fund-State and Other Sources	\$3,949	\$3,253

# Non-client individuals with dependents with Apple Health Care coverage

	January 2019	April 2019
Number of Employed Non-Clients	25	27
Number Employed 0-91 Days with Firm	0	1
Number Employed 92-365 Days with Firm	4	4
Number Employed 366+ Days with Firm	21	22
Associated Apple Health Care Clients	50	52
Family Medical/Pregnant Women	0	0
Children's Medical and SCHIP	46	48
New Adult	4	4
Persons with Disabilities	0	0
Other Coverage	0	0
Monthly Medical and MH Expenditures - All Funds	\$10,184	\$10,513
General Fund-Federal	\$6,090	\$6,358
General Fund-State and Other Sources	\$4,094	\$4,155

# **TOTAL**

	January 2019	April 2019
Number of Employed Clients/Non-Clients	48	42
Number Employed 0-91 Days with Firm	0	4
Number Employed 92-365 Days with Firm	15	7
Number Employed 366+ Days with Firm	33	31
Associated Apple Health Care Clients	99	88
Family Medical/Pregnant Women	7	7
Children's Medical and SCHIP	70	65
New Adult	22	16
Persons with Disabilities	0	0
Other Coverage	0	0
Monthly Medical and MH Expenditures - All Funds	\$25,887	\$22,224
General Fund-Federal	\$17,844	\$14,816
General Fund-State and Other Sources	\$8,043	\$7,408

#### **582. THE BARBERS**

## Clients and non-clients with dependents with Apple Health Care coverage, by type of coverage

Associated Apple Health Care clients and estimated medical and mental health expenditures PREPARED BY: DSHS Research and Data Analysis Division, September 2019

# Employed Apple Health Care (AHC) clients and their AHC-covered dependents

	January 2019	April 2019
Number of Employed Clients	33	30
Number Employed 0-91 Days with Firm	0	0
Number Employed 92-365 Days with Firm	7	9
Number Employed 366+ Days with Firm	26	21
Associated Apple Health Care Clients	78	68
Family Medical/Pregnant Women	12	11
Children's Medical and SCHIP	44	37
New Adult	22	20
Persons with Disabilities	0	0
Other Coverage	0	0
Monthly Medical and MH Expenditures - All Funds	\$23,442	\$20,802
General Fund-Federal	\$16,491	\$14,738
General Fund-State and Other Sources	\$6,951	\$6,065

# Non-client individuals with dependents with Apple Health Care coverage

	January 2019	April 2019
Number of Employed Non-Clients	13	14
Number Employed 0-91 Days with Firm	0	1
Number Employed 92-365 Days with Firm	1	1
Number Employed 366+ Days with Firm	12	12
Associated Apple Health Care Clients	19	20
Family Medical/Pregnant Women	0	0
Children's Medical and SCHIP	19	20
New Adult	0	0
Persons with Disabilities	0	0
Other Coverage	0	0
Monthly Medical and MH Expenditures - All Funds	\$3,451	\$3,653
General Fund-Federal	\$1,804	\$1,853
General Fund-State and Other Sources	\$1,648	\$1,801

# **TOTAL**

	January 2019	April 2019
Number of Employed Clients/Non-Clients	46	44
Number Employed 0-91 Days with Firm	0	1
Number Employed 92-365 Days with Firm	8	10
Number Employed 366+ Days with Firm	38	33
Associated Apple Health Care Clients	97	88
Family Medical/Pregnant Women	12	11
Children's Medical and SCHIP	63	57
New Adult	22	20
Persons with Disabilities	0	0
Other Coverage	0	0
Monthly Medical and MH Expenditures - All Funds	\$26,893	\$24,456
General Fund-Federal	\$18,295	\$16,591
General Fund-State and Other Sources	\$8,598	\$7,865

#### **587. CASCADE CONNECTIONS**

## Clients and non-clients with dependents with Apple Health Care coverage, by type of coverage

Associated Apple Health Care clients and estimated medical and mental health expenditures PREPARED BY: DSHS Research and Data Analysis Division, September 2019

### Employed Apple Health Care (AHC) clients and their AHC-covered dependents

	January 2019	April 2019
Number of Employed Clients	39	39
Number Employed 0-91 Days with Firm	1	1
Number Employed 92-365 Days with Firm	7	4
Number Employed 366+ Days with Firm	31	34
Associated Apple Health Care Clients	66	57
Family Medical/Pregnant Women	2	3
Children's Medical and SCHIP	25	17
New Adult	15	14
Persons with Disabilities	21	20
Other Coverage	3	3
Monthly Medical and MH Expenditures - All Funds	\$30,746	\$28,396
General Fund-Federal	\$18,414	\$17,022
General Fund-State and Other Sources	\$12,333	\$11,375

# Non-client individuals with dependents with Apple Health Care coverage

	January 2019	April 2019
Number of Employed Non-Clients	5	6
Number Employed 0-91 Days with Firm	0	0
Number Employed 92-365 Days with Firm	0	0
Number Employed 366+ Days with Firm	5	6
Associated Apple Health Care Clients	6	7
Family Medical/Pregnant Women	0	0
Children's Medical and SCHIP	6	7
New Adult	0	0
Persons with Disabilities	0	0
Other Coverage	0	0
Monthly Medical and MH Expenditures - All Funds	\$1,089	\$1,273
General Fund-Federal	\$571	\$662
General Fund-State and Other Sources	\$519	\$610

# **TOTAL**

	January 2019	April 2019
Number of Employed Clients/Non-Clients	44	45
Number Employed 0-91 Days with Firm	1	1
Number Employed 92-365 Days with Firm	7	4
Number Employed 366+ Days with Firm	36	40
Associated Apple Health Care Clients	72	64
Family Medical/Pregnant Women	2	3
Children's Medical and SCHIP	31	24
New Adult	15	14
Persons with Disabilities	21	20
Other Coverage	3	3
Monthly Medical and MH Expenditures - All Funds	\$31,836	\$29,669
General Fund-Federal	\$18,984	\$17,684
General Fund-State and Other Sources	\$12,851	\$11,985

#### **587. HIGHLAND FRUIT**

## Clients and non-clients with dependents with Apple Health Care coverage, by type of coverage

Associated Apple Health Care clients and estimated medical and mental health expenditures PREPARED BY: DSHS Research and Data Analysis Division, September 2019

# Employed Apple Health Care (AHC) clients and their AHC-covered dependents

	January 2019	April 2019
Number of Employed Clients	19	24
Number Employed 0-91 Days with Firm	0	2
Number Employed 92-365 Days with Firm	4	5
Number Employed 366+ Days with Firm	15	17
Associated Apple Health Care Clients	28	35
Family Medical/Pregnant Women	4	5
Children's Medical and SCHIP	11	17
New Adult	13	13
Persons with Disabilities	0	0
Other Coverage	0	0
Monthly Medical and MH Expenditures - All Funds	\$9,702	\$11,245
General Fund-Federal	\$7,670	\$8,468
General Fund-State and Other Sources	\$2,032	\$2,778

# Non-client individuals with dependents with Apple Health Care coverage

	January 2019	April 2019
Number of Employed Non-Clients	24	22
Number Employed 0-91 Days with Firm	5	0
Number Employed 92-365 Days with Firm	6	10
Number Employed 366+ Days with Firm	13	12
Associated Apple Health Care Clients	46	44
Family Medical/Pregnant Women	0	0
Children's Medical and SCHIP	45	43
New Adult	0	0
Persons with Disabilities	0	0
Other Coverage	1	1
Monthly Medical and MH Expenditures - All Funds	\$8,420	\$8,076
General Fund-Federal	\$3,938	\$3,875
General Fund-State and Other Sources	\$4,482	\$4,201

# **TOTAL**

	January 2019	April 2019
Number of Employed Clients/Non-Clients	43	46
Number Employed 0-91 Days with Firm	5	2
Number Employed 92-365 Days with Firm	10	15
Number Employed 366+ Days with Firm	28	29
Associated Apple Health Care Clients	74	79
Family Medical/Pregnant Women	4	5
Children's Medical and SCHIP	56	60
New Adult	13	13
Persons with Disabilities	0	0
Other Coverage	1	1
Monthly Medical and MH Expenditures - All Funds	\$18,122	\$19,322
General Fund-Federal	\$11,608	\$12,343
General Fund-State and Other Sources	\$6,514	\$6,979

#### 587. PAGLIACCI PIZZA

# Clients and non-clients with dependents with Apple Health Care coverage, by type of coverage

Associated Apple Health Care clients and estimated medical and mental health expenditures PREPARED BY: DSHS Research and Data Analysis Division, September 2019

# Employed Apple Health Care (AHC) clients and their AHC-covered dependents

	January 2019	April 2019
Number of Employed Clients	31	29
Number Employed 0-91 Days with Firm	2	1
Number Employed 92-365 Days with Firm	1	7
Number Employed 366+ Days with Firm	28	21
Associated Apple Health Care Clients	34	30
Family Medical/Pregnant Women	1	1
Children's Medical and SCHIP	9	7
New Adult	21	20
Persons with Disabilities	3	2
Other Coverage	0	0
Monthly Medical and MH Expenditures - All Funds	\$14,208	\$12,544
General Fund-Federal	\$11,601	\$10,609
General Fund-State and Other Sources	\$2,607	\$1,936

# Non-client individuals with dependents with Apple Health Care coverage

	January 2019	April 2019
Number of Employed Non-Clients	14	15
Number Employed 0-91 Days with Firm	0	0
Number Employed 92-365 Days with Firm	0	0
Number Employed 366+ Days with Firm	14	15
Associated Apple Health Care Clients	20	18
Family Medical/Pregnant Women	0	0
Children's Medical and SCHIP	20	18
New Adult	0	0
Persons with Disabilities	0	0
Other Coverage	0	0
Monthly Medical and MH Expenditures - All Funds	\$3,492	\$3,167
General Fund-Federal	\$1,706	\$1,600
General Fund-State and Other Sources	\$1,786	\$1,567

# **TOTAL**

	January 2019	April 2019
Number of Employed Clients/Non-Clients	45	44
Number Employed 0-91 Days with Firm	2	1
Number Employed 92-365 Days with Firm	1	7
Number Employed 366+ Days with Firm	42	36
Associated Apple Health Care Clients	54	48
Family Medical/Pregnant Women	1	1
Children's Medical and SCHIP	29	25
New Adult	21	20
Persons with Disabilities	3	2
Other Coverage	0	0
Monthly Medical and MH Expenditures - All Funds	\$17,700	\$15,711
General Fund-Federal	\$13,307	\$12,209
General Fund-State and Other Sources	\$4,393	\$3,502

#### 587. SKILLS INC

## Clients and non-clients with dependents with Apple Health Care coverage, by type of coverage

Associated Apple Health Care clients and estimated medical and mental health expenditures PREPARED BY: DSHS Research and Data Analysis Division, September 2019

# Employed Apple Health Care (AHC) clients and their AHC-covered dependents

	January 2019	April 2019
Number of Employed Clients	30	27
Number Employed 0-91 Days with Firm	0	1
Number Employed 92-365 Days with Firm	4	3
Number Employed 366+ Days with Firm	26	23
Associated Apple Health Care Clients	46	45
Family Medical/Pregnant Women	3	5
Children's Medical and SCHIP	15	18
New Adult	14	11
Persons with Disabilities	14	11
Other Coverage	0	0
Monthly Medical and MH Expenditures - All Funds	\$21,648	\$19,088
General Fund-Federal	\$13,859	\$11,929
General Fund-State and Other Sources	\$7,788	\$7,159

# Non-client individuals with dependents with Apple Health Care coverage

	January 2019	April 2019
Number of Employed Non-Clients	16	16
Number Employed 0-91 Days with Firm	0	0
Number Employed 92-365 Days with Firm	1	1
Number Employed 366+ Days with Firm	15	15
Associated Apple Health Care Clients	33	32
Family Medical/Pregnant Women	0	0
Children's Medical and SCHIP	30	30
New Adult	2	1
Persons with Disabilities	1	1
Other Coverage	0	0
Monthly Medical and MH Expenditures - All Funds	\$7,155	\$6,685
General Fund-Federal	\$4,028	\$3,628
General Fund-State and Other Sources	\$3,127	\$3,057

# **TOTAL**

	January 2019	April 2019
Number of Employed Clients/Non-Clients	46	43
Number Employed 0-91 Days with Firm	0	1
Number Employed 92-365 Days with Firm	5	4
Number Employed 366+ Days with Firm	41	38
Associated Apple Health Care Clients	79	77
Family Medical/Pregnant Women	3	5
Children's Medical and SCHIP	45	48
New Adult	16	12
Persons with Disabilities	15	12
Other Coverage	0	0
Monthly Medical and MH Expenditures - All Funds	\$28,803	\$25,773
General Fund-Federal	\$17,887	\$15,557
General Fund-State and Other Sources	\$10,915	\$10,216

#### **591. COLUMBIA BANK**

## Clients and non-clients with dependents with Apple Health Care coverage, by type of coverage

Associated Apple Health Care clients and estimated medical and mental health expenditures PREPARED BY: DSHS Research and Data Analysis Division, September 2019

# Employed Apple Health Care (AHC) clients and their AHC-covered dependents

	January 2019	April 2019
Number of Employed Clients	17	20
Number Employed 0-91 Days with Firm	1	1
Number Employed 92-365 Days with Firm	2	5
Number Employed 366+ Days with Firm	14	14
Associated Apple Health Care Clients	46	53
Family Medical/Pregnant Women	10	14
Children's Medical and SCHIP	27	30
New Adult	9	9
Persons with Disabilities	0	0
Other Coverage	0	0
Monthly Medical and MH Expenditures - All Funds	\$13,548	\$15,913
General Fund-Federal	\$8,726	\$9,908
General Fund-State and Other Sources	\$4,823	\$6,005

# Non-client individuals with dependents with Apple Health Care coverage

	January 2019	April 2019
Number of Employed Non-Clients	25	26
Number Employed 0-91 Days with Firm	0	0
Number Employed 92-365 Days with Firm	0	0
Number Employed 366+ Days with Firm	25	26
Associated Apple Health Care Clients	49	49
Family Medical/Pregnant Women	0	0
Children's Medical and SCHIP	48	48
New Adult	1	1
Persons with Disabilities	0	0
Other Coverage	0	0
Monthly Medical and MH Expenditures - All Funds	\$9,139	\$9,158
General Fund-Federal	\$5,073	\$5,030
General Fund-State and Other Sources	\$4,066	\$4,128

# **TOTAL**

	January 2019	April 2019
Number of Employed Clients/Non-Clients	42	46
Number Employed 0-91 Days with Firm	1	1
Number Employed 92-365 Days with Firm	2	5
Number Employed 366+ Days with Firm	39	40
Associated Apple Health Care Clients	95	102
Family Medical/Pregnant Women	10	14
Children's Medical and SCHIP	75	78
New Adult	10	10
Persons with Disabilities	0	0
Other Coverage	0	0
Monthly Medical and MH Expenditures - All Funds	\$22,687	\$25,071
General Fund-Federal	\$13,799	\$14,938
General Fund-State and Other Sources	\$8,889	\$10,133

#### **591. DRAPER VALLEY FARMS**

# Clients and non-clients with dependents with Apple Health Care coverage, by type of coverage

Associated Apple Health Care clients and estimated medical and mental health expenditures PREPARED BY: DSHS Research and Data Analysis Division, September 2019

# Employed Apple Health Care (AHC) clients and their AHC-covered dependents

	January 2019	April 2019
Number of Employed Clients	13	13
Number Employed 0-91 Days with Firm	0	1
Number Employed 92-365 Days with Firm	0	0
Number Employed 366+ Days with Firm	13	12
Associated Apple Health Care Clients	26	26
Family Medical/Pregnant Women	2	2
Children's Medical and SCHIP	13	13
New Adult	11	11
Persons with Disabilities	0	0
Other Coverage	0	0
Monthly Medical and MH Expenditures - All Funds	\$8,257	\$8,257
General Fund-Federal	\$6,514	\$6,514
General Fund-State and Other Sources	\$1,744	\$1,744

# Non-client individuals with dependents with Apple Health Care coverage

	January 2019	April 2019
Number of Employed Non-Clients	31	31
Number Employed 0-91 Days with Firm	0	1
Number Employed 92-365 Days with Firm	2	1
Number Employed 366+ Days with Firm	29	29
Associated Apple Health Care Clients	53	55
Family Medical/Pregnant Women	0	0
Children's Medical and SCHIP	51	53
New Adult	2	2
Persons with Disabilities	0	0
Other Coverage	0	0
Monthly Medical and MH Expenditures - All Funds	\$10,063	\$10,407
General Fund-Federal	\$5,451	\$5,514
General Fund-State and Other Sources	\$4,612	\$4,893

# **TOTAL**

	January 2019	April 2019
Number of Employed Clients/Non-Clients	44	44
Number Employed 0-91 Days with Firm	0	2
Number Employed 92-365 Days with Firm	2	1
Number Employed 366+ Days with Firm	42	41
Associated Apple Health Care Clients	79	81
Family Medical/Pregnant Women	2	2
Children's Medical and SCHIP	64	66
New Adult	13	13
Persons with Disabilities	0	0
Other Coverage	0	0
Monthly Medical and MH Expenditures - All Funds	\$18,321	\$18,664
General Fund-Federal	\$11,965	\$12,028
General Fund-State and Other Sources	\$6,355	\$6,636

#### **591. MACAU CASINO**

### Clients and non-clients with dependents with Apple Health Care coverage, by type of coverage

Associated Apple Health Care clients and estimated medical and mental health expenditures PREPARED BY: DSHS Research and Data Analysis Division, September 2019

# Employed Apple Health Care (AHC) clients and their AHC-covered dependents

	January 2019	April 2019
Number of Employed Clients	25	22
Number Employed 0-91 Days with Firm	0	0
Number Employed 92-365 Days with Firm	6	5
Number Employed 366+ Days with Firm	19	17
Associated Apple Health Care Clients	65	57
Family Medical/Pregnant Women	6	5
Children's Medical and SCHIP	38	33
New Adult	21	19
Persons with Disabilities	0	0
Other Coverage	0	0
Monthly Medical and MH Expenditures - All Funds	\$19,168	\$16,895
General Fund-Federal	\$14,138	\$12,567
General Fund-State and Other Sources	\$5,031	\$4,328

# Non-client individuals with dependents with Apple Health Care coverage

	January 2019	April 2019
Number of Employed Non-Clients	19	22
Number Employed 0-91 Days with Firm	0	1
Number Employed 92-365 Days with Firm	0	0
Number Employed 366+ Days with Firm	19	21
Associated Apple Health Care Clients	36	43
Family Medical/Pregnant Women	1	1
Children's Medical and SCHIP	35	42
New Adult	0	0
Persons with Disabilities	0	0
Other Coverage	0	0
Monthly Medical and MH Expenditures - All Funds	\$6,807	\$8,099
General Fund-Federal	\$3,560	\$4,180
General Fund-State and Other Sources	\$3,247	\$3,919

# **TOTAL**

	January 2019	April 2019
Number of Employed Clients/Non-Clients	44	44
Number Employed 0-91 Days with Firm	0	1
Number Employed 92-365 Days with Firm	6	5
Number Employed 366+ Days with Firm	38	38
Associated Apple Health Care Clients	101	100
Family Medical/Pregnant Women	7	6
Children's Medical and SCHIP	73	75
New Adult	21	19
Persons with Disabilities	0	0
Other Coverage	0	0
Monthly Medical and MH Expenditures - All Funds	\$25,976	\$24,994
General Fund-Federal	\$17,698	\$16,747
General Fund-State and Other Sources	\$8,278	\$8,247

#### **591. MARY KAY COSMETICS**

## Clients and non-clients with dependents with Apple Health Care coverage, by type of coverage

Associated Apple Health Care clients and estimated medical and mental health expenditures PREPARED BY: DSHS Research and Data Analysis Division, September 2019

### Employed Apple Health Care (AHC) clients and their AHC-covered dependents

	January 2019	April 2019
Number of Employed Clients	28	25
Number Employed 0-91 Days with Firm	1	0
Number Employed 92-365 Days with Firm	6	5
Number Employed 366+ Days with Firm	21	20
Associated Apple Health Care Clients	56	41
Family Medical/Pregnant Women	7	4
Children's Medical and SCHIP	29	20
New Adult	20	17
Persons with Disabilities	0	0
Other Coverage	0	0
Monthly Medical and MH Expenditures - All Funds	\$17,522	\$13,157
General Fund-Federal	\$13,098	\$10,265
General Fund-State and Other Sources	\$4,424	\$2,893

# Non-client individuals with dependents with Apple Health Care coverage

	January 2019	April 2019
Number of Employed Non-Clients	17	18
Number Employed 0-91 Days with Firm	0	0
Number Employed 92-365 Days with Firm	0	1
Number Employed 366+ Days with Firm	17	17
Associated Apple Health Care Clients	21	24
Family Medical/Pregnant Women	0	0
Children's Medical and SCHIP	21	23
New Adult	0	1
Persons with Disabilities	0	0
Other Coverage	0	0
Monthly Medical and MH Expenditures - All Funds	\$3,662	\$4,480
General Fund-Federal	\$1,656	\$2,282
General Fund-State and Other Sources	\$2,006	\$2,198

# **TOTAL**

	January 2019	April 2019
Number of Employed Clients/Non-Clients	45	43
Number Employed 0-91 Days with Firm	1	0
Number Employed 92-365 Days with Firm	6	6
Number Employed 366+ Days with Firm	38	37
Associated Apple Health Care Clients	77	65
Family Medical/Pregnant Women	7	4
Children's Medical and SCHIP	50	43
New Adult	20	18
Persons with Disabilities	0	0
Other Coverage	0	0
Monthly Medical and MH Expenditures - All Funds	\$21,184	\$17,637
General Fund-Federal	\$14,754	\$12,547
General Fund-State and Other Sources	\$6,430	\$5,091

#### 591. PESHASTIN HI-UP

## Clients and non-clients with dependents with Apple Health Care coverage, by type of coverage

Associated Apple Health Care clients and estimated medical and mental health expenditures PREPARED BY: DSHS Research and Data Analysis Division, September 2019

# Employed Apple Health Care (AHC) clients and their AHC-covered dependents

	January 2019	April 2019
Number of Employed Clients	14	15
Number Employed 0-91 Days with Firm	0	0
Number Employed 92-365 Days with Firm	2	2
Number Employed 366+ Days with Firm	12	13
Associated Apple Health Care Clients	43	38
Family Medical/Pregnant Women	0	0
Children's Medical and SCHIP	23	19
New Adult	20	18
Persons with Disabilities	0	0
Other Coverage	0	1
Monthly Medical and MH Expenditures - All Funds	\$13,164	\$11,964
General Fund-Federal	\$10,805	\$9,814
General Fund-State and Other Sources	\$2,359	\$2,150

# Non-client individuals with dependents with Apple Health Care coverage

	January 2019	April 2019
Number of Employed Non-Clients	30	29
Number Employed 0-91 Days with Firm	3	0
Number Employed 92-365 Days with Firm	2	6
Number Employed 366+ Days with Firm	25	23
Associated Apple Health Care Clients	46	45
Family Medical/Pregnant Women	0	0
Children's Medical and SCHIP	45	45
New Adult	1	0
Persons with Disabilities	0	0
Other Coverage	0	0
Monthly Medical and MH Expenditures - All Funds	\$8,503	\$8,080
General Fund-Federal	\$4,481	\$3,974
General Fund-State and Other Sources	\$4,023	\$4,106

# **TOTAL**

	January 2019	April 2019
Number of Employed Clients/Non-Clients	44	44
Number Employed 0-91 Days with Firm	3	0
Number Employed 92-365 Days with Firm	4	8
Number Employed 366+ Days with Firm	37	36
Associated Apple Health Care Clients	89	83
Family Medical/Pregnant Women	0	0
Children's Medical and SCHIP	68	64
New Adult	21	18
Persons with Disabilities	0	0
Other Coverage	0	1
Monthly Medical and MH Expenditures - All Funds	\$21,667	\$20,044
General Fund-Federal	\$15,286	\$13,788
General Fund-State and Other Sources	\$6,382	\$6,256

#### 591. ROCKWOOD RETIREMENT COMMUNITIES

# Clients and non-clients with dependents with Apple Health Care coverage, by type of coverage

Associated Apple Health Care clients and estimated medical and mental health expenditures PREPARED BY: DSHS Research and Data Analysis Division, September 2019

### Employed Apple Health Care (AHC) clients and their AHC-covered dependents

	January 2019	April 2019
Number of Employed Clients	26	24
Number Employed 0-91 Days with Firm	1	1
Number Employed 92-365 Days with Firm	6	6
Number Employed 366+ Days with Firm	19	17
Associated Apple Health Care Clients	53	52
Family Medical/Pregnant Women	9	10
Children's Medical and SCHIP	28	26
New Adult	16	16
Persons with Disabilities	0	0
Other Coverage	0	0
Monthly Medical and MH Expenditures - All Funds	\$16,440	\$16,527
General Fund-Federal	\$11,689	\$11,733
General Fund-State and Other Sources	\$4,751	\$4,794

# Non-client individuals with dependents with Apple Health Care coverage

	January 2019	April 2019
Number of Employed Non-Clients	18	20
Number Employed 0-91 Days with Firm	1	0
Number Employed 92-365 Days with Firm	2	2
Number Employed 366+ Days with Firm	15	18
Associated Apple Health Care Clients	32	34
Family Medical/Pregnant Women	3	2
Children's Medical and SCHIP	28	30
New Adult	1	2
Persons with Disabilities	0	0
Other Coverage	0	0
Monthly Medical and MH Expenditures - All Funds	\$6,894	\$7,258
General Fund-Federal	\$3,794	\$4,193
General Fund-State and Other Sources	\$3,100	\$3,065

# **TOTAL**

	January 2019	April 2019
Number of Employed Clients/Non-Clients	44	44
Number Employed 0-91 Days with Firm	2	1
Number Employed 92-365 Days with Firm	8	8
Number Employed 366+ Days with Firm	34	35
Associated Apple Health Care Clients	85	86
Family Medical/Pregnant Women	12	12
Children's Medical and SCHIP	56	56
New Adult	17	18
Persons with Disabilities	0	0
Other Coverage	0	0
Monthly Medical and MH Expenditures - All Funds	\$23,334	\$23,786
General Fund-Federal	\$15,483	\$15,926
General Fund-State and Other Sources	\$7,850	\$7,860

#### **591. WEST CORPORATION**

## Clients and non-clients with dependents with Apple Health Care coverage, by type of coverage

Associated Apple Health Care clients and estimated medical and mental health expenditures PREPARED BY: DSHS Research and Data Analysis Division, September 2019

# Employed Apple Health Care (AHC) clients and their AHC-covered dependents

	January 2019	April 2019
Number of Employed Clients	21	20
Number Employed 0-91 Days with Firm	0	0
Number Employed 92-365 Days with Firm	0	0
Number Employed 366+ Days with Firm	21	20
Associated Apple Health Care Clients	38	36
Family Medical/Pregnant Women	1	1
Children's Medical and SCHIP	14	13
New Adult	23	22
Persons with Disabilities	0	0
Other Coverage	0	0
Monthly Medical and MH Expenditures - All Funds	\$13,407	\$12,773
General Fund-Federal	\$11,691	\$11,157
General Fund-State and Other Sources	\$1,717	\$1,616

# Non-client individuals with dependents with Apple Health Care coverage

	January 2019	April 2019
Number of Employed Non-Clients	23	24
Number Employed 0-91 Days with Firm	0	0
Number Employed 92-365 Days with Firm	0	0
Number Employed 366+ Days with Firm	23	24
Associated Apple Health Care Clients	27	28
Family Medical/Pregnant Women	1	1
Children's Medical and SCHIP	25	26
New Adult	1	1
Persons with Disabilities	0	0
Other Coverage	0	0
Monthly Medical and MH Expenditures - All Funds	\$5,437	\$5,611
General Fund-Federal	\$3,066	\$3,179
General Fund-State and Other Sources	\$2,371	\$2,432

# **TOTAL**

	January 2019	April 2019
Number of Employed Clients/Non-Clients	44	44
Number Employed 0-91 Days with Firm	0	0
Number Employed 92-365 Days with Firm	0	0
Number Employed 366+ Days with Firm	44	44
Associated Apple Health Care Clients	65	64
Family Medical/Pregnant Women	2	2
Children's Medical and SCHIP	39	39
New Adult	24	23
Persons with Disabilities	0	0
Other Coverage	0	0
Monthly Medical and MH Expenditures - All Funds	\$18,844	\$18,383
General Fund-Federal	\$14,756	\$14,335
General Fund-State and Other Sources	\$4,088	\$4,048

#### 591. YAKIMA NEIGHBORHOOD HEALTH

## Clients and non-clients with dependents with Apple Health Care coverage, by type of coverage

Associated Apple Health Care clients and estimated medical and mental health expenditures PREPARED BY: DSHS Research and Data Analysis Division, September 2019

### Employed Apple Health Care (AHC) clients and their AHC-covered dependents

	January 2019	April 2019
Number of Employed Clients	14	12
Number Employed 0-91 Days with Firm	1	1
Number Employed 92-365 Days with Firm	1	2
Number Employed 366+ Days with Firm	12	9
Associated Apple Health Care Clients	51	46
Family Medical/Pregnant Women	3	4
Children's Medical and SCHIP	37	33
New Adult	11	9
Persons with Disabilities	0	0
Other Coverage	0	0
Monthly Medical and MH Expenditures - All Funds	\$13,088	\$11,905
General Fund-Federal	\$8,981	\$7,956
General Fund-State and Other Sources	\$4,107	\$3,949

# Non-client individuals with dependents with Apple Health Care coverage

	January 2019	April 2019
Number of Employed Non-Clients	30	32
Number Employed 0-91 Days with Firm	0	0
Number Employed 92-365 Days with Firm	0	1
Number Employed 366+ Days with Firm	30	31
Associated Apple Health Care Clients	50	58
Family Medical/Pregnant Women	0	0
Children's Medical and SCHIP	50	58
New Adult	0	0
Persons with Disabilities	0	0
Other Coverage	0	0
Monthly Medical and MH Expenditures - All Funds	\$9,082	\$10,500
General Fund-Federal	\$4,749	\$5,589
General Fund-State and Other Sources	\$4,332	\$4,911

# **TOTAL**

	January 2019	April 2019
Number of Employed Clients/Non-Clients	44	44
Number Employed 0-91 Days with Firm	1	1
Number Employed 92-365 Days with Firm	1	3
Number Employed 366+ Days with Firm	42	40
Associated Apple Health Care Clients	101	104
Family Medical/Pregnant Women	3	4
Children's Medical and SCHIP	87	91
New Adult	11	9
Persons with Disabilities	0	0
Other Coverage	0	0
Monthly Medical and MH Expenditures - All Funds	\$22,169	\$22,405
General Fund-Federal	\$13,730	\$13,545
General Fund-State and Other Sources	\$8,439	\$8,860

#### 599. CHICK-FIL-A

## Clients and non-clients with dependents with Apple Health Care coverage, by type of coverage

Associated Apple Health Care clients and estimated medical and mental health expenditures PREPARED BY: DSHS Research and Data Analysis Division, September 2019

# Employed Apple Health Care (AHC) clients and their AHC-covered dependents

	January 2019	April 2019
Number of Employed Clients	35	33
Number Employed 0-91 Days with Firm	5	5
Number Employed 92-365 Days with Firm	13	13
Number Employed 366+ Days with Firm	17	15
Associated Apple Health Care Clients	48	48
Family Medical/Pregnant Women	5	4
Children's Medical and SCHIP	21	23
New Adult	20	19
Persons with Disabilities	2	2
Other Coverage	0	0
Monthly Medical and MH Expenditures - All Funds	\$16,322	\$15,782
General Fund-Federal	\$12,497	\$12,011
General Fund-State and Other Sources	\$3,824	\$3,771

# Non-client individuals with dependents with Apple Health Care coverage

	January 2019	April 2019
Number of Employed Non-Clients	10	9
Number Employed 0-91 Days with Firm	1	0
Number Employed 92-365 Days with Firm	2	3
Number Employed 366+ Days with Firm	7	6
Associated Apple Health Care Clients	17	14
Family Medical/Pregnant Women	0	0
Children's Medical and SCHIP	15	13
New Adult	1	0
Persons with Disabilities	1	1
Other Coverage	0	0
Monthly Medical and MH Expenditures - All Funds	\$4,086	\$3,268
General Fund-Federal	\$2,260	\$1,634
General Fund-State and Other Sources	\$1,826	\$1,634

# **TOTAL**

	January 2019	April 2019
Number of Employed Clients/Non-Clients	45	42
Number Employed 0-91 Days with Firm	6	5
Number Employed 92-365 Days with Firm	15	16
Number Employed 366+ Days with Firm	24	21
Associated Apple Health Care Clients	65	62
Family Medical/Pregnant Women	5	4
Children's Medical and SCHIP	36	36
New Adult	21	19
Persons with Disabilities	3	3
Other Coverage	0	0
Monthly Medical and MH Expenditures - All Funds	\$20,408	\$19,050
General Fund-Federal	\$14,757	\$13,645
General Fund-State and Other Sources	\$5,650	\$5,405

#### **599. DOUBLE DIAMOND**

# Clients and non-clients with dependents with Apple Health Care coverage, by type of coverage

Associated Apple Health Care clients and estimated medical and mental health expenditures PREPARED BY: DSHS Research and Data Analysis Division, September 2019

# Employed Apple Health Care (AHC) clients and their AHC-covered dependents

	January 2019	April 2019
Number of Employed Clients	6	5
Number Employed 0-91 Days with Firm	0	0
Number Employed 92-365 Days with Firm	2	1
Number Employed 366+ Days with Firm	4	4
Associated Apple Health Care Clients	18	14
Family Medical/Pregnant Women	2	2
Children's Medical and SCHIP	13	10
New Adult	3	2
Persons with Disabilities	0	0
Other Coverage	0	0
Monthly Medical and MH Expenditures - All Funds	\$4,602	\$3,601
General Fund-Federal	\$2,895	\$2,177
General Fund-State and Other Sources	\$1,707	\$1,424

# Non-client individuals with dependents with Apple Health Care coverage

	January 2019	April 2019
Number of Employed Non-Clients	38	38
Number Employed 0-91 Days with Firm	0	0
Number Employed 92-365 Days with Firm	5	4
Number Employed 366+ Days with Firm	33	34
Associated Apple Health Care Clients	65	65
Family Medical/Pregnant Women	1	1
Children's Medical and SCHIP	64	64
New Adult	0	0
Persons with Disabilities	0	0
Other Coverage	0	0
Monthly Medical and MH Expenditures - All Funds	\$12,021	\$12,021
General Fund-Federal	\$6,266	\$6,266
General Fund-State and Other Sources	\$5,754	\$5,754

# **TOTAL**

	January 2019	April 2019
Number of Employed Clients/Non-Clients	44	43
Number Employed 0-91 Days with Firm	0	0
Number Employed 92-365 Days with Firm	7	5
Number Employed 366+ Days with Firm	37	38
Associated Apple Health Care Clients	83	79
Family Medical/Pregnant Women	3	3
Children's Medical and SCHIP	77	74
New Adult	3	2
Persons with Disabilities	0	0
Other Coverage	0	0
Monthly Medical and MH Expenditures - All Funds	\$16,623	\$15,622
General Fund-Federal	\$9,161	\$8,444
General Fund-State and Other Sources	\$7,462	\$7,178

#### **599. GENESIS HEALTHCARE**

## Clients and non-clients with dependents with Apple Health Care coverage, by type of coverage

Associated Apple Health Care clients and estimated medical and mental health expenditures PREPARED BY: DSHS Research and Data Analysis Division, September 2019

# Employed Apple Health Care (AHC) clients and their AHC-covered dependents

	January 2019	April 2019
Number of Employed Clients	32	33
Number Employed 0-91 Days with Firm	4	2
Number Employed 92-365 Days with Firm	15	13
Number Employed 366+ Days with Firm	13	18
Associated Apple Health Care Clients	75	74
Family Medical/Pregnant Women	12	9
Children's Medical and SCHIP	42	39
New Adult	20	25
Persons with Disabilities	1	1
Other Coverage	0	0
Monthly Medical and MH Expenditures - All Funds	\$23,059	\$23,407
General Fund-Federal	\$15,866	\$17,124
General Fund-State and Other Sources	\$7,193	\$6,283

# Non-client individuals with dependents with Apple Health Care coverage

	January 2019	April 2019
Number of Employed Non-Clients	11	11
Number Employed 0-91 Days with Firm	0	0
Number Employed 92-365 Days with Firm	0	1
Number Employed 366+ Days with Firm	11	10
Associated Apple Health Care Clients	22	22
Family Medical/Pregnant Women	0	0
Children's Medical and SCHIP	22	22
New Adult	0	0
Persons with Disabilities	0	0
Other Coverage	0	0
Monthly Medical and MH Expenditures - All Funds	\$3,991	\$3,982
General Fund-Federal	\$2,100	\$2,121
General Fund-State and Other Sources	\$1,891	\$1,861

# **TOTAL**

	January 2019	April 2019
Number of Employed Clients/Non-Clients	43	44
Number Employed 0-91 Days with Firm	4	2
Number Employed 92-365 Days with Firm	15	14
Number Employed 366+ Days with Firm	24	28
Associated Apple Health Care Clients	97	96
Family Medical/Pregnant Women	12	9
Children's Medical and SCHIP	64	61
New Adult	20	25
Persons with Disabilities	1	1
Other Coverage	0	0
Monthly Medical and MH Expenditures - All Funds	\$27,050	\$27,389
General Fund-Federal	\$17,966	\$19,245
General Fund-State and Other Sources	\$9,084	\$8,143

#### **599. LANE BRYANT**

### Clients and non-clients with dependents with Apple Health Care coverage, by type of coverage

Associated Apple Health Care clients and estimated medical and mental health expenditures PREPARED BY: DSHS Research and Data Analysis Division, September 2019

# Employed Apple Health Care (AHC) clients and their AHC-covered dependents

	January 2019	April 2019
Number of Employed Clients	35	33
Number Employed 0-91 Days with Firm	2	2
Number Employed 92-365 Days with Firm	7	5
Number Employed 366+ Days with Firm	26	26
Associated Apple Health Care Clients	61	64
Family Medical/Pregnant Women	9	9
Children's Medical and SCHIP	26	29
New Adult	25	25
Persons with Disabilities	1	1
Other Coverage	0	0
Monthly Medical and MH Expenditures - All Funds	\$21,026	\$21,575
General Fund-Federal	\$15,934	\$16,208
General Fund-State and Other Sources	\$5,092	\$5,367

# Non-client individuals with dependents with Apple Health Care coverage

	January 2019	April 2019
Number of Employed Non-Clients	9	10
Number Employed 0-91 Days with Firm	1	0
Number Employed 92-365 Days with Firm	2	4
Number Employed 366+ Days with Firm	6	6
Associated Apple Health Care Clients	11	11
Family Medical/Pregnant Women	0	0
Children's Medical and SCHIP	11	11
New Adult	0	0
Persons with Disabilities	0	0
Other Coverage	0	0
Monthly Medical and MH Expenditures - All Funds	\$1,958	\$1,968
General Fund-Federal	\$1,136	\$1,114
General Fund-State and Other Sources	\$823	\$853

# **TOTAL**

	January 2019	April 2019
Number of Employed Clients/Non-Clients	44	43
Number Employed 0-91 Days with Firm	3	2
Number Employed 92-365 Days with Firm	9	9
Number Employed 366+ Days with Firm	32	32
Associated Apple Health Care Clients	72	75
Family Medical/Pregnant Women	9	9
Children's Medical and SCHIP	37	40
New Adult	25	25
Persons with Disabilities	1	1
Other Coverage	0	0
Monthly Medical and MH Expenditures - All Funds	\$22,984	\$23,543
General Fund-Federal	\$17,069	\$17,323
General Fund-State and Other Sources	\$5,915	\$6,220

#### 599. LIVING CARE RETIREMENT COMMUNITY

### Clients and non-clients with dependents with Apple Health Care coverage, by type of coverage

Associated Apple Health Care clients and estimated medical and mental health expenditures PREPARED BY: DSHS Research and Data Analysis Division, September 2019

# Employed Apple Health Care (AHC) clients and their AHC-covered dependents

	January 2019	April 2019
Number of Employed Clients	23	20
Number Employed 0-91 Days with Firm	0	0
Number Employed 92-365 Days with Firm	6	4
Number Employed 366+ Days with Firm	17	16
Associated Apple Health Care Clients	64	59
Family Medical/Pregnant Women	6	5
Children's Medical and SCHIP	39	36
New Adult	19	18
Persons with Disabilities	0	0
Other Coverage	0	0
Monthly Medical and MH Expenditures - All Funds	\$18,439	\$16,993
General Fund-Federal	\$13,365	\$12,399
General Fund-State and Other Sources	\$5,073	\$4,594

# Non-client individuals with dependents with Apple Health Care coverage

	January 2019	April 2019
Number of Employed Non-Clients	21	23
Number Employed 0-91 Days with Firm	0	1
Number Employed 92-365 Days with Firm	1	1
Number Employed 366+ Days with Firm	20	21
Associated Apple Health Care Clients	18	23
Family Medical/Pregnant Women	0	0
Children's Medical and SCHIP	18	23
New Adult	0	0
Persons with Disabilities	0	0
Other Coverage	0	0
Monthly Medical and MH Expenditures - All Funds	\$3,268	\$4,184
General Fund-Federal	\$1,712	\$2,170
General Fund-State and Other Sources	\$1,556	\$2,014

# **TOTAL**

	January 2019	April 2019
Number of Employed Clients/Non-Clients	44	43
Number Employed 0-91 Days with Firm	0	1
Number Employed 92-365 Days with Firm	7	5
Number Employed 366+ Days with Firm	37	37
Associated Apple Health Care Clients	82	82
Family Medical/Pregnant Women	6	5
Children's Medical and SCHIP	57	59
New Adult	19	18
Persons with Disabilities	0	0
Other Coverage	0	0
Monthly Medical and MH Expenditures - All Funds	\$21,707	\$21,177
General Fund-Federal	\$15,077	\$14,570
General Fund-State and Other Sources	\$6,629	\$6,607

#### **599. MEMORIAL HOSPITAL**

# Clients and non-clients with dependents with Apple Health Care coverage, by type of coverage

Associated Apple Health Care clients and estimated medical and mental health expenditures PREPARED BY: DSHS Research and Data Analysis Division, September 2019

# Employed Apple Health Care (AHC) clients and their AHC-covered dependents

	January 2019	April 2019
Number of Employed Clients	18	20
Number Employed 0-91 Days with Firm	0	0
Number Employed 92-365 Days with Firm	3	4
Number Employed 366+ Days with Firm	15	16
Associated Apple Health Care Clients	40	42
Family Medical/Pregnant Women	7	8
Children's Medical and SCHIP	20	21
New Adult	12	12
Persons with Disabilities	1	1
Other Coverage	0	0
Monthly Medical and MH Expenditures - All Funds	\$12,545	\$13,182
General Fund-Federal	\$8,875	\$9,193
General Fund-State and Other Sources	\$3,671	\$3,989

# Non-client individuals with dependents with Apple Health Care coverage

	January 2019	April 2019
Number of Employed Non-Clients	24	25
Number Employed 0-91 Days with Firm	0	0
Number Employed 92-365 Days with Firm	0	0
Number Employed 366+ Days with Firm	24	25
Associated Apple Health Care Clients	48	50
Family Medical/Pregnant Women	0	0
Children's Medical and SCHIP	47	49
New Adult	1	1
Persons with Disabilities	0	0
Other Coverage	0	0
Monthly Medical and MH Expenditures - All Funds	\$9,031	\$9,407
General Fund-Federal	\$4,810	\$4,972
General Fund-State and Other Sources	\$4,220	\$4,434

# **TOTAL**

	January 2019	April 2019
Number of Employed Clients/Non-Clients	42	45
Number Employed 0-91 Days with Firm	0	0
Number Employed 92-365 Days with Firm	3	4
Number Employed 366+ Days with Firm	39	41
Associated Apple Health Care Clients	88	92
Family Medical/Pregnant Women	7	8
Children's Medical and SCHIP	67	70
New Adult	13	13
Persons with Disabilities	1	1
Other Coverage	0	0
Monthly Medical and MH Expenditures - All Funds	\$21,576	\$22,589
General Fund-Federal	\$13,685	\$14,165
General Fund-State and Other Sources	\$7,891	\$8,424

#### 599. RMSI

## Clients and non-clients with dependents with Apple Health Care coverage, by type of coverage

Associated Apple Health Care clients and estimated medical and mental health expenditures PREPARED BY: DSHS Research and Data Analysis Division, September 2019

# Employed Apple Health Care (AHC) clients and their AHC-covered dependents

	January 2019	April 2019
Number of Employed Clients	37	36
Number Employed 0-91 Days with Firm	2	6
Number Employed 92-365 Days with Firm	10	8
Number Employed 366+ Days with Firm	25	22
Associated Apple Health Care Clients	81	78
Family Medical/Pregnant Women	9	8
Children's Medical and SCHIP	38	37
New Adult	34	33
Persons with Disabilities	0	0
Other Coverage	0	0
Monthly Medical and MH Expenditures - All Funds	\$26,402	\$25,313
General Fund-Federal	\$20,573	\$19,812
General Fund-State and Other Sources	\$5,829	\$5,501

# Non-client individuals with dependents with Apple Health Care coverage

	January 2019	April 2019
Number of Employed Non-Clients	6	8
Number Employed 0-91 Days with Firm	0	0
Number Employed 92-365 Days with Firm	1	2
Number Employed 366+ Days with Firm	5	6
Associated Apple Health Care Clients	5	6
Family Medical/Pregnant Women	0	0
Children's Medical and SCHIP	5	6
New Adult	0	0
Persons with Disabilities	0	0
Other Coverage	0	0
Monthly Medical and MH Expenditures - All Funds	\$916	\$1,099
General Fund-Federal	\$458	\$549
General Fund-State and Other Sources	\$458	\$549

# **TOTAL**

	January 2019	April 2019
Number of Employed Clients/Non-Clients	43	44
Number Employed 0-91 Days with Firm	2	6
Number Employed 92-365 Days with Firm	11	10
Number Employed 366+ Days with Firm	30	28
Associated Apple Health Care Clients	86	84
Family Medical/Pregnant Women	9	8
Children's Medical and SCHIP	43	43
New Adult	34	33
Persons with Disabilities	0	0
Other Coverage	0	0
Monthly Medical and MH Expenditures - All Funds	\$27,318	\$26,412
General Fund-Federal	\$21,031	\$20,361
General Fund-State and Other Sources	\$6,287	\$6,051

#### 599. SERVPRO

## Clients and non-clients with dependents with Apple Health Care coverage, by type of coverage

Associated Apple Health Care clients and estimated medical and mental health expenditures PREPARED BY: DSHS Research and Data Analysis Division, September 2019

# Employed Apple Health Care (AHC) clients and their AHC-covered dependents

	January 2019	April 2019
Number of Employed Clients	17	20
Number Employed 0-91 Days with Firm	1	1
Number Employed 92-365 Days with Firm	3	3
Number Employed 366+ Days with Firm	13	16
Associated Apple Health Care Clients	44	51
Family Medical/Pregnant Women	4	7
Children's Medical and SCHIP	22	26
New Adult	16	16
Persons with Disabilities	2	2
Other Coverage	0	0
Monthly Medical and MH Expenditures - All Funds	\$14,846	\$16,940
General Fund-Federal	\$10,892	\$11,939
General Fund-State and Other Sources	\$3,954	\$5,001

# Non-client individuals with dependents with Apple Health Care coverage

	January 2019	April 2019
Number of Employed Non-Clients	26	24
Number Employed 0-91 Days with Firm	1	0
Number Employed 92-365 Days with Firm	1	2
Number Employed 366+ Days with Firm	24	22
Associated Apple Health Care Clients	52	45
Family Medical/Pregnant Women	1	0
Children's Medical and SCHIP	51	45
New Adult	0	0
Persons with Disabilities	0	0
Other Coverage	0	0
Monthly Medical and MH Expenditures - All Funds	\$9,691	\$8,119
General Fund-Federal	\$5,132	\$4,398
General Fund-State and Other Sources	\$4,559	\$3,721

# **TOTAL**

	January 2019	April 2019
Number of Employed Clients/Non-Clients	43	44
Number Employed 0-91 Days with Firm	2	1
Number Employed 92-365 Days with Firm	4	5
Number Employed 366+ Days with Firm	37	38
Associated Apple Health Care Clients	96	96
Family Medical/Pregnant Women	5	7
Children's Medical and SCHIP	73	71
New Adult	16	16
Persons with Disabilities	2	2
Other Coverage	0	0
Monthly Medical and MH Expenditures - All Funds	\$24,536	\$25,059
General Fund-Federal	\$16,024	\$16,338
General Fund-State and Other Sources	\$8,512	\$8,721

#### **599. THE RAM**

## Clients and non-clients with dependents with Apple Health Care coverage, by type of coverage

Associated Apple Health Care clients and estimated medical and mental health expenditures PREPARED BY: DSHS Research and Data Analysis Division, September 2019

# Employed Apple Health Care (AHC) clients and their AHC-covered dependents

	January 2019	April 2019
Number of Employed Clients	28	22
Number Employed 0-91 Days with Firm	2	1
Number Employed 92-365 Days with Firm	7	6
Number Employed 366+ Days with Firm	19	15
Associated Apple Health Care Clients	54	43
Family Medical/Pregnant Women	6	5
Children's Medical and SCHIP	25	18
New Adult	19	16
Persons with Disabilities	4	4
Other Coverage	0	0
Monthly Medical and MH Expenditures - All Funds	\$19,432	\$16,341
General Fund-Federal	\$13,836	\$11,640
General Fund-State and Other Sources	\$5,596	\$4,701

# Non-client individuals with dependents with Apple Health Care coverage

	January 2019	April 2019
Number of Employed Non-Clients	18	19
Number Employed 0-91 Days with Firm	0	0
Number Employed 92-365 Days with Firm	3	2
Number Employed 366+ Days with Firm	15	17
Associated Apple Health Care Clients	32	37
Family Medical/Pregnant Women	0	0
Children's Medical and SCHIP	31	36
New Adult	1	1
Persons with Disabilities	0	0
Other Coverage	0	0
Monthly Medical and MH Expenditures - All Funds	\$6,026	\$6,988
General Fund-Federal	\$3,516	\$3,867
General Fund-State and Other Sources	\$2,509	\$3,121

# **TOTAL**

	January 2019	April 2019
Number of Employed Clients/Non-Clients	46	41
Number Employed 0-91 Days with Firm	2	1
Number Employed 92-365 Days with Firm	10	8
Number Employed 366+ Days with Firm	34	32
Associated Apple Health Care Clients	86	80
Family Medical/Pregnant Women	6	5
Children's Medical and SCHIP	56	54
New Adult	20	17
Persons with Disabilities	4	4
Other Coverage	0	0
Monthly Medical and MH Expenditures - All Funds	\$25,458	\$23,330
General Fund-Federal	\$17,352	\$15,507
General Fund-State and Other Sources	\$8,106	\$7,822

#### 608. AARON'S

## Clients and non-clients with dependents with Apple Health Care coverage, by type of coverage

Associated Apple Health Care clients and estimated medical and mental health expenditures PREPARED BY: DSHS Research and Data Analysis Division, September 2019

# Employed Apple Health Care (AHC) clients and their AHC-covered dependents

	January 2019	April 2019
Number of Employed Clients	28	22
Number Employed 0-91 Days with Firm	2	1
Number Employed 92-365 Days with Firm	12	5
Number Employed 366+ Days with Firm	14	16
Associated Apple Health Care Clients	70	51
Family Medical/Pregnant Women	9	5
Children's Medical and SCHIP	37	26
New Adult	24	20
Persons with Disabilities	0	0
Other Coverage	0	0
Monthly Medical and MH Expenditures - All Funds	\$21,702	\$16,065
General Fund-Federal	\$16,055	\$12,369
General Fund-State and Other Sources	\$5,647	\$3,696

# Non-client individuals with dependents with Apple Health Care coverage

	January 2019	April 2019
Number of Employed Non-Clients	17	19
Number Employed 0-91 Days with Firm	1	1
Number Employed 92-365 Days with Firm	1	4
Number Employed 366+ Days with Firm	15	14
Associated Apple Health Care Clients	40	45
Family Medical/Pregnant Women	1	1
Children's Medical and SCHIP	38	42
New Adult	1	2
Persons with Disabilities	0	0
Other Coverage	0	0
Monthly Medical and MH Expenditures - All Funds	\$7,799	\$9,002
General Fund-Federal	\$4,299	\$5,065
General Fund-State and Other Sources	\$3,500	\$3,937

# **TOTAL**

	January 2019	April 2019
Number of Employed Clients/Non-Clients	45	41
Number Employed 0-91 Days with Firm	3	2
Number Employed 92-365 Days with Firm	13	9
Number Employed 366+ Days with Firm	29	30
Associated Apple Health Care Clients	110	96
Family Medical/Pregnant Women	10	6
Children's Medical and SCHIP	75	68
New Adult	25	22
Persons with Disabilities	0	0
Other Coverage	0	0
Monthly Medical and MH Expenditures - All Funds	\$29,501	\$25,067
General Fund-Federal	\$20,354	\$17,434
General Fund-State and Other Sources	\$9,147	\$7,633

#### **608. ACOSTA SALES & MARKETING**

## Clients and non-clients with dependents with Apple Health Care coverage, by type of coverage

Associated Apple Health Care clients and estimated medical and mental health expenditures PREPARED BY: DSHS Research and Data Analysis Division, September 2019

### Employed Apple Health Care (AHC) clients and their AHC-covered dependents

	January 2019	April 2019
Number of Employed Clients	36	34
Number Employed 0-91 Days with Firm	4	3
Number Employed 92-365 Days with Firm	8	6
Number Employed 366+ Days with Firm	24	25
Associated Apple Health Care Clients	69	71
Family Medical/Pregnant Women	11	12
Children's Medical and SCHIP	28	33
New Adult	29	26
Persons with Disabilities	1	0
Other Coverage	0	0
Monthly Medical and MH Expenditures - All Funds	\$24,107	\$23,225
General Fund-Federal	\$18,341	\$17,276
General Fund-State and Other Sources	\$5,765	\$5,949

# Non-client individuals with dependents with Apple Health Care coverage

	January 2019	April 2019
Number of Employed Non-Clients	8	8
Number Employed 0-91 Days with Firm	0	1
Number Employed 92-365 Days with Firm	0	0
Number Employed 366+ Days with Firm	8	7
Associated Apple Health Care Clients	12	13
Family Medical/Pregnant Women	0	0
Children's Medical and SCHIP	12	12
New Adult	0	1
Persons with Disabilities	0	0
Other Coverage	0	0
Monthly Medical and MH Expenditures - All Funds	\$2,179	\$2,640
General Fund-Federal	\$1,142	\$1,563
General Fund-State and Other Sources	\$1,037	\$1,077

# **TOTAL**

	January 2019	April 2019
Number of Employed Clients/Non-Clients	44	42
Number Employed 0-91 Days with Firm	4	4
Number Employed 92-365 Days with Firm	8	6
Number Employed 366+ Days with Firm	32	32
Associated Apple Health Care Clients	81	84
Family Medical/Pregnant Women	11	12
Children's Medical and SCHIP	40	45
New Adult	29	27
Persons with Disabilities	1	0
Other Coverage	0	0
Monthly Medical and MH Expenditures - All Funds	\$26,286	\$25,865
General Fund-Federal	\$19,483	\$18,839
General Fund-State and Other Sources	\$6,803	\$7,026

#### **608. DOLLAR STORE**

## Clients and non-clients with dependents with Apple Health Care coverage, by type of coverage

Associated Apple Health Care clients and estimated medical and mental health expenditures PREPARED BY: DSHS Research and Data Analysis Division, September 2019

# Employed Apple Health Care (AHC) clients and their AHC-covered dependents

	January 2019	April 2019
Number of Employed Clients	41	39
Number Employed 0-91 Days with Firm	6	1
Number Employed 92-365 Days with Firm	19	19
Number Employed 366+ Days with Firm	16	19
Associated Apple Health Care Clients	49	52
Family Medical/Pregnant Women	8	10
Children's Medical and SCHIP	9	14
New Adult	29	26
Persons with Disabilities	2	1
Other Coverage	1	1
Monthly Medical and MH Expenditures - All Funds	\$20,506	\$20,087
General Fund-Federal	\$16,470	\$15,611
General Fund-State and Other Sources	\$4,036	\$4,477

# Non-client individuals with dependents with Apple Health Care coverage

	January 2019	April 2019
Number of Employed Non-Clients	3	3
Number Employed 0-91 Days with Firm	0	0
Number Employed 92-365 Days with Firm	1	0
Number Employed 366+ Days with Firm	2	3
Associated Apple Health Care Clients	6	3
Family Medical/Pregnant Women	0	0
Children's Medical and SCHIP	6	3
New Adult	0	0
Persons with Disabilities	0	0
Other Coverage	0	0
Monthly Medical and MH Expenditures - All Funds	\$1,099	\$549
General Fund-Federal	\$549	\$275
General Fund-State and Other Sources	\$549	\$275

# **TOTAL**

	January 2019	April 2019
Number of Employed Clients/Non-Clients	44	42
Number Employed 0-91 Days with Firm	6	1
Number Employed 92-365 Days with Firm	20	19
Number Employed 366+ Days with Firm	18	22
Associated Apple Health Care Clients	55	55
Family Medical/Pregnant Women	8	10
Children's Medical and SCHIP	15	17
New Adult	29	26
Persons with Disabilities	2	1
Other Coverage	1	1
Monthly Medical and MH Expenditures - All Funds	\$21,605	\$20,637
General Fund-Federal	\$17,020	\$15,885
General Fund-State and Other Sources	\$4,585	\$4,752

### **608. UPPER SKAGIT INDIAN TRIBE**

## Clients and non-clients with dependents with Apple Health Care coverage, by type of coverage

Associated Apple Health Care clients and estimated medical and mental health expenditures PREPARED BY: DSHS Research and Data Analysis Division, September 2019

### Employed Apple Health Care (AHC) clients and their AHC-covered dependents

	January 2019	April 2019
Number of Employed Clients	17	23
Number Employed 0-91 Days with Firm	0	3
Number Employed 92-365 Days with Firm	5	5
Number Employed 366+ Days with Firm	12	15
Associated Apple Health Care Clients	32	45
Family Medical/Pregnant Women	4	3
Children's Medical and SCHIP	15	22
New Adult	13	20
Persons with Disabilities	0	0
Other Coverage	0	0
Monthly Medical and MH Expenditures - All Funds	\$10,435	\$14,425
General Fund-Federal	\$8,036	\$11,549
General Fund-State and Other Sources	\$2,399	\$2,876

# Non-client individuals with dependents with Apple Health Care coverage

	January 2019	April 2019
Number of Employed Non-Clients	25	21
Number Employed 0-91 Days with Firm	0	0
Number Employed 92-365 Days with Firm	0	0
Number Employed 366+ Days with Firm	25	21
Associated Apple Health Care Clients	49	39
Family Medical/Pregnant Women	1	1
Children's Medical and SCHIP	43	34
New Adult	5	4
Persons with Disabilities	0	0
Other Coverage	0	0
Monthly Medical and MH Expenditures - All Funds	\$10,447	\$8,356
General Fund-Federal	\$6,698	\$5,410
General Fund-State and Other Sources	\$3,748	\$2,946

# **TOTAL**

	January 2019	April 2019
Number of Employed Clients/Non-Clients	42	44
Number Employed 0-91 Days with Firm	0	3
Number Employed 92-365 Days with Firm	5	5
Number Employed 366+ Days with Firm	37	36
Associated Apple Health Care Clients	81	84
Family Medical/Pregnant Women	5	4
Children's Medical and SCHIP	58	56
New Adult	18	24
Persons with Disabilities	0	0
Other Coverage	0	0
Monthly Medical and MH Expenditures - All Funds	\$20,881	\$22,781
General Fund-Federal	\$14,735	\$16,959
General Fund-State and Other Sources	\$6,147	\$5,822

#### **612. COMPASS HEALTH**

### Clients and non-clients with dependents with Apple Health Care coverage, by type of coverage

Associated Apple Health Care clients and estimated medical and mental health expenditures PREPARED BY: DSHS Research and Data Analysis Division, September 2019

### Employed Apple Health Care (AHC) clients and their AHC-covered dependents

	January 2019	April 2019
Number of Employed Clients	24	31
Number Employed 0-91 Days with Firm	2	4
Number Employed 92-365 Days with Firm	5	7
Number Employed 366+ Days with Firm	17	20
Associated Apple Health Care Clients	55	65
Family Medical/Pregnant Women	9	10
Children's Medical and SCHIP	25	32
New Adult	16	20
Persons with Disabilities	5	3
Other Coverage	0	0
Monthly Medical and MH Expenditures - All Funds	\$19,122	\$20,881
General Fund-Federal	\$13,030	\$14,803
General Fund-State and Other Sources	\$6,092	\$6,078

# Non-client individuals with dependents with Apple Health Care coverage

	January 2019	April 2019
Number of Employed Non-Clients	16	14
Number Employed 0-91 Days with Firm	0	0
Number Employed 92-365 Days with Firm	3	0
Number Employed 366+ Days with Firm	13	14
Associated Apple Health Care Clients	27	26
Family Medical/Pregnant Women	0	0
Children's Medical and SCHIP	27	26
New Adult	0	0
Persons with Disabilities	0	0
Other Coverage	0	0
Monthly Medical and MH Expenditures - All Funds	\$4,907	\$4,743
General Fund-Federal	\$2,558	\$2,424
General Fund-State and Other Sources	\$2,349	\$2,319

# **TOTAL**

	January 2019	April 2019
Number of Employed Clients/Non-Clients	40	45
Number Employed 0-91 Days with Firm	2	4
Number Employed 92-365 Days with Firm	8	7
Number Employed 366+ Days with Firm	30	34
Associated Apple Health Care Clients	82	91
Family Medical/Pregnant Women	9	10
Children's Medical and SCHIP	52	58
New Adult	16	20
Persons with Disabilities	5	3
Other Coverage	0	0
Monthly Medical and MH Expenditures - All Funds	\$24,029	\$25,624
General Fund-Federal	\$15,588	\$17,227
General Fund-State and Other Sources	\$8,441	\$8,397

#### **612. CRANE & CRANE**

### Clients and non-clients with dependents with Apple Health Care coverage, by type of coverage

Associated Apple Health Care clients and estimated medical and mental health expenditures PREPARED BY: DSHS Research and Data Analysis Division, September 2019

# Employed Apple Health Care (AHC) clients and their AHC-covered dependents

	January 2019	April 2019
Number of Employed Clients	5	6
Number Employed 0-91 Days with Firm	1	0
Number Employed 92-365 Days with Firm	0	1
Number Employed 366+ Days with Firm	4	5
Associated Apple Health Care Clients	10	11
Family Medical/Pregnant Women	1	1
Children's Medical and SCHIP	5	5
New Adult	4	5
Persons with Disabilities	0	0
Other Coverage	0	0
Monthly Medical and MH Expenditures - All Funds	\$3,176	\$3,628
General Fund-Federal	\$2,456	\$2,898
General Fund-State and Other Sources	\$721	\$730

# Non-client individuals with dependents with Apple Health Care coverage

	January 2019	April 2019
Number of Employed Non-Clients	37	37
Number Employed 0-91 Days with Firm	0	0
Number Employed 92-365 Days with Firm	0	0
Number Employed 366+ Days with Firm	37	37
Associated Apple Health Care Clients	73	69
Family Medical/Pregnant Women	0	0
Children's Medical and SCHIP	72	68
New Adult	1	1
Persons with Disabilities	0	0
Other Coverage	0	0
Monthly Medical and MH Expenditures - All Funds	\$13,176	\$12,541
General Fund-Federal	\$6,716	\$6,299
General Fund-State and Other Sources	\$6,460	\$6,242

# **TOTAL**

	January 2019	April 2019
Number of Employed Clients/Non-Clients	42	43
Number Employed 0-91 Days with Firm	1	0
Number Employed 92-365 Days with Firm	0	1
Number Employed 366+ Days with Firm	41	42
Associated Apple Health Care Clients	83	80
Family Medical/Pregnant Women	1	1
Children's Medical and SCHIP	77	73
New Adult	5	6
Persons with Disabilities	0	0
Other Coverage	0	0
Monthly Medical and MH Expenditures - All Funds	\$16,352	\$16,169
General Fund-Federal	\$9,171	\$9,197
General Fund-State and Other Sources	\$7,181	\$6,972

#### 612. MANSON GROWERS COOPERATIVE

## Clients and non-clients with dependents with Apple Health Care coverage, by type of coverage

Associated Apple Health Care clients and estimated medical and mental health expenditures PREPARED BY: DSHS Research and Data Analysis Division, September 2019

### Employed Apple Health Care (AHC) clients and their AHC-covered dependents

	January 2019	April 2019
Number of Employed Clients	10	8
Number Employed 0-91 Days with Firm	1	0
Number Employed 92-365 Days with Firm	0	0
Number Employed 366+ Days with Firm	9	8
Associated Apple Health Care Clients	27	16
Family Medical/Pregnant Women	5	3
Children's Medical and SCHIP	14	7
New Adult	8	6
Persons with Disabilities	0	0
Other Coverage	0	0
Monthly Medical and MH Expenditures - All Funds	\$8,447	\$5,354
General Fund-Federal	\$5,958	\$3,978
General Fund-State and Other Sources	\$2,489	\$1,376

# Non-client individuals with dependents with Apple Health Care coverage

	January 2019	April 2019
Number of Employed Non-Clients	34	33
Number Employed 0-91 Days with Firm	2	0
Number Employed 92-365 Days with Firm	2	5
Number Employed 366+ Days with Firm	30	28
Associated Apple Health Care Clients	42	42
Family Medical/Pregnant Women	0	0
Children's Medical and SCHIP	41	42
New Adult	1	0
Persons with Disabilities	0	0
Other Coverage	0	0
Monthly Medical and MH Expenditures - All Funds	\$7,776	\$7,517
General Fund-Federal	\$3,930	\$3,558
General Fund-State and Other Sources	\$3,846	\$3,959

# **TOTAL**

	January 2019	April 2019
Number of Employed Clients/Non-Clients	44	41
Number Employed 0-91 Days with Firm	3	0
Number Employed 92-365 Days with Firm	2	5
Number Employed 366+ Days with Firm	39	36
Associated Apple Health Care Clients	69	58
Family Medical/Pregnant Women	5	3
Children's Medical and SCHIP	55	49
New Adult	9	6
Persons with Disabilities	0	0
Other Coverage	0	0
Monthly Medical and MH Expenditures - All Funds	\$16,223	\$12,871
General Fund-Federal	\$9,888	\$7,536
General Fund-State and Other Sources	\$6,335	\$5,335

#### **612. ROYAL RIDGE FRUIT**

## Clients and non-clients with dependents with Apple Health Care coverage, by type of coverage

Associated Apple Health Care clients and estimated medical and mental health expenditures PREPARED BY: DSHS Research and Data Analysis Division, September 2019

# Employed Apple Health Care (AHC) clients and their AHC-covered dependents

	January 2019	April 2019
Number of Employed Clients	10	11
Number Employed 0-91 Days with Firm	1	1
Number Employed 92-365 Days with Firm	5	6
Number Employed 366+ Days with Firm	4	4
Associated Apple Health Care Clients	15	17
Family Medical/Pregnant Women	0	1
Children's Medical and SCHIP	6	7
New Adult	8	9
Persons with Disabilities	1	0
Other Coverage	0	0
Monthly Medical and MH Expenditures - All Funds	\$5,600	\$5,801
General Fund-Federal	\$4,534	\$4,852
General Fund-State and Other Sources	\$1,065	\$949

# Non-client individuals with dependents with Apple Health Care coverage

	January 2019	April 2019
Number of Employed Non-Clients	34	30
Number Employed 0-91 Days with Firm	2	0
Number Employed 92-365 Days with Firm	3	3
Number Employed 366+ Days with Firm	29	27
Associated Apple Health Care Clients	68	67
Family Medical/Pregnant Women	0	0
Children's Medical and SCHIP	67	67
New Adult	1	0
Persons with Disabilities	0	0
Other Coverage	0	0
Monthly Medical and MH Expenditures - All Funds	\$12,500	\$12,007
General Fund-Federal	\$6,396	\$5,876
General Fund-State and Other Sources	\$6,104	\$6,131

# **TOTAL**

	January 2019	April 2019
Number of Employed Clients/Non-Clients	44	41
Number Employed 0-91 Days with Firm	3	1
Number Employed 92-365 Days with Firm	8	9
Number Employed 366+ Days with Firm	33	31
Associated Apple Health Care Clients	83	84
Family Medical/Pregnant Women	0	1
Children's Medical and SCHIP	73	74
New Adult	9	9
Persons with Disabilities	1	0
Other Coverage	0	0
Monthly Medical and MH Expenditures - All Funds	\$18,100	\$17,809
General Fund-Federal	\$10,931	\$10,728
General Fund-State and Other Sources	\$7,169	\$7,080

#### **612. THE CHILDREN'S PLACE**

## Clients and non-clients with dependents with Apple Health Care coverage, by type of coverage

Associated Apple Health Care clients and estimated medical and mental health expenditures PREPARED BY: DSHS Research and Data Analysis Division, September 2019

### Employed Apple Health Care (AHC) clients and their AHC-covered dependents

	January 2019	April 2019
Number of Employed Clients	33	30
Number Employed 0-91 Days with Firm	4	1
Number Employed 92-365 Days with Firm	4	8
Number Employed 366+ Days with Firm	25	21
Associated Apple Health Care Clients	60	51
Family Medical/Pregnant Women	11	9
Children's Medical and SCHIP	30	23
New Adult	19	19
Persons with Disabilities	0	0
Other Coverage	0	0
Monthly Medical and MH Expenditures - All Funds	\$19,252	\$17,062
General Fund-Federal	\$13,746	\$12,651
General Fund-State and Other Sources	\$5,506	\$4,411

# Non-client individuals with dependents with Apple Health Care coverage

	January 2019	April 2019
Number of Employed Non-Clients	12	10
Number Employed 0-91 Days with Firm	0	0
Number Employed 92-365 Days with Firm	0	0
Number Employed 366+ Days with Firm	12	10
Associated Apple Health Care Clients	11	14
Family Medical/Pregnant Women	0	0
Children's Medical and SCHIP	11	14
New Adult	0	0
Persons with Disabilities	0	0
Other Coverage	0	0
Monthly Medical and MH Expenditures - All Funds	\$1,986	\$2,536
General Fund-Federal	\$1,071	\$1,346
General Fund-State and Other Sources	\$915	\$1,190

# **TOTAL**

	January 2019	April 2019
Number of Employed Clients/Non-Clients	45	40
Number Employed 0-91 Days with Firm	4	1
Number Employed 92-365 Days with Firm	4	8
Number Employed 366+ Days with Firm	37	31
Associated Apple Health Care Clients	71	65
Family Medical/Pregnant Women	11	9
Children's Medical and SCHIP	41	37
New Adult	19	19
Persons with Disabilities	0	0
Other Coverage	0	0
Monthly Medical and MH Expenditures - All Funds	\$21,238	\$19,598
General Fund-Federal	\$14,817	\$13,997
General Fund-State and Other Sources	\$6,421	\$5,601

#### 612. YAKIMA FRUIT AND COLD STORAGE

## Clients and non-clients with dependents with Apple Health Care coverage, by type of coverage

Associated Apple Health Care clients and estimated medical and mental health expenditures PREPARED BY: DSHS Research and Data Analysis Division, September 2019

### Employed Apple Health Care (AHC) clients and their AHC-covered dependents

	January 2019	April 2019
Number of Employed Clients	23	24
Number Employed 0-91 Days with Firm	0	0
Number Employed 92-365 Days with Firm	2	1
Number Employed 366+ Days with Firm	21	23
Associated Apple Health Care Clients	51	56
Family Medical/Pregnant Women	2	1
Children's Medical and SCHIP	23	26
New Adult	26	29
Persons with Disabilities	0	0
Other Coverage	0	0
Monthly Medical and MH Expenditures - All Funds	\$16,865	\$18,315
General Fund-Federal	\$14,070	\$15,446
General Fund-State and Other Sources	\$2,795	\$2,870

# Non-client individuals with dependents with Apple Health Care coverage

	January 2019	April 2019
Number of Employed Non-Clients	18	20
Number Employed 0-91 Days with Firm	0	2
Number Employed 92-365 Days with Firm	5	3
Number Employed 366+ Days with Firm	13	15
Associated Apple Health Care Clients	41	39
Family Medical/Pregnant Women	1	1
Children's Medical and SCHIP	39	37
New Adult	1	1
Persons with Disabilities	0	0
Other Coverage	0	0
Monthly Medical and MH Expenditures - All Funds	\$7,946	\$7,631
General Fund-Federal	\$4,129	\$4,002
General Fund-State and Other Sources	\$3,818	\$3,629

# **TOTAL**

	January 2019	April 2019
Number of Employed Clients/Non-Clients	41	44
Number Employed 0-91 Days with Firm	0	2
Number Employed 92-365 Days with Firm	7	4
Number Employed 366+ Days with Firm	34	38
Associated Apple Health Care Clients	92	95
Family Medical/Pregnant Women	3	2
Children's Medical and SCHIP	62	63
New Adult	27	30
Persons with Disabilities	0	0
Other Coverage	0	0
Monthly Medical and MH Expenditures - All Funds	\$24,811	\$25,946
General Fund-Federal	\$18,199	\$19,447
General Fund-State and Other Sources	\$6,613	\$6,499

#### 618. HCSG WEST LLC

## Clients and non-clients with dependents with Apple Health Care coverage, by type of coverage

Associated Apple Health Care clients and estimated medical and mental health expenditures PREPARED BY: DSHS Research and Data Analysis Division, September 2019

# Employed Apple Health Care (AHC) clients and their AHC-covered dependents

	January 2019	April 2019
Number of Employed Clients	34	35
Number Employed 0-91 Days with Firm	1	1
Number Employed 92-365 Days with Firm	10	13
Number Employed 366+ Days with Firm	23	21
Associated Apple Health Care Clients	77	70
Family Medical/Pregnant Women	8	6
Children's Medical and SCHIP	40	33
New Adult	28	29
Persons with Disabilities	1	2
Other Coverage	0	0
Monthly Medical and MH Expenditures - All Funds	\$24,491	\$23,631
General Fund-Federal	\$18,317	\$18,130
General Fund-State and Other Sources	\$6,174	\$5,501

# Non-client individuals with dependents with Apple Health Care coverage

	January 2019	April 2019
Number of Employed Non-Clients	6	9
Number Employed 0-91 Days with Firm	0	0
Number Employed 92-365 Days with Firm	0	0
Number Employed 366+ Days with Firm	6	9
Associated Apple Health Care Clients	7	18
Family Medical/Pregnant Women	0	0
Children's Medical and SCHIP	7	18
New Adult	0	0
Persons with Disabilities	0	0
Other Coverage	0	0
Monthly Medical and MH Expenditures - All Funds	\$1,282	\$3,287
General Fund-Federal	\$641	\$1,670
General Fund-State and Other Sources	\$641	\$1,617

# **TOTAL**

	January 2019	April 2019
Number of Employed Clients/Non-Clients	40	44
Number Employed 0-91 Days with Firm	1	1
Number Employed 92-365 Days with Firm	10	13
Number Employed 366+ Days with Firm	29	30
Associated Apple Health Care Clients	84	88
Family Medical/Pregnant Women	8	6
Children's Medical and SCHIP	47	51
New Adult	28	29
Persons with Disabilities	1	2
Other Coverage	0	0
Monthly Medical and MH Expenditures - All Funds	\$25,773	\$26,918
General Fund-Federal	\$18,958	\$19,799
General Fund-State and Other Sources	\$6,815	\$7,119

#### 618. JACKSONS FOOD STORES

## Clients and non-clients with dependents with Apple Health Care coverage, by type of coverage

Associated Apple Health Care clients and estimated medical and mental health expenditures PREPARED BY: DSHS Research and Data Analysis Division, September 2019

### Employed Apple Health Care (AHC) clients and their AHC-covered dependents


	January 2019	April 2019
Number of Employed Clients	26	27
Number Employed 0-91 Days with Firm	1	3
Number Employed 92-365 Days with Firm	9	8
Number Employed 366+ Days with Firm	16	16
Associated Apple Health Care Clients	51	46
Family Medical/Pregnant Women	8	6
Children's Medical and SCHIP	21	16
New Adult	20	22
Persons with Disabilities	1	1
Other Coverage	1	1
Monthly Medical and MH Expenditures - All Funds	\$17,150	\$16,230
General Fund-Federal	\$12,841	\$12,814
General Fund-State and Other Sources	\$4,309	\$3,415

# Non-client individuals with dependents with Apple Health Care coverage

	January 2019	April 2019
Number of Employed Non-Clients	15	16
Number Employed 0-91 Days with Firm	0	0
Number Employed 92-365 Days with Firm	0	2
Number Employed 366+ Days with Firm	15	14
Associated Apple Health Care Clients	20	24
Family Medical/Pregnant Women	0	0
Children's Medical and SCHIP	20	24
New Adult	0	0
Persons with Disabilities	0	0
Other Coverage	0	0
Monthly Medical and MH Expenditures - All Funds	\$3,597	\$4,311
General Fund-Federal	\$1,981	\$2,390
General Fund-State and Other Sources	\$1,616	\$1,921

# **TOTAL**

	January 2019	April 2019
Number of Employed Clients/Non-Clients	41	43
Number Employed 0-91 Days with Firm	1	3
Number Employed 92-365 Days with Firm	9	10
Number Employed 366+ Days with Firm	31	30
Associated Apple Health Care Clients	71	70
Family Medical/Pregnant Women	8	6
Children's Medical and SCHIP	41	40
New Adult	20	22
Persons with Disabilities	1	1
Other Coverage	1	1
Monthly Medical and MH Expenditures - All Funds	\$20,747	\$20,541
General Fund-Federal	\$14,822	\$15,204
General Fund-State and Other Sources	\$5,925	\$5,336





#### 618. OPPORTUNITY COUNCIL

## Clients and non-clients with dependents with Apple Health Care coverage, by type of coverage

Associated Apple Health Care clients and estimated medical and mental health expenditures PREPARED BY: DSHS Research and Data Analysis Division, September 2019

# Employed Apple Health Care (AHC) clients and their AHC-covered dependents


	January 2019	April 2019
Number of Employed Clients	25	25
Number Employed 0-91 Days with Firm	5	3
Number Employed 92-365 Days with Firm	9	12
Number Employed 366+ Days with Firm	11	10
Associated Apple Health Care Clients	68	65
Family Medical/Pregnant Women	6	9
Children's Medical and SCHIP	38	34
New Adult	24	22
Persons with Disabilities	0	0
Other Coverage	0	0
Monthly Medical and MH Expenditures - All Funds	\$20,441	\$20,249
General Fund-Federal	\$15,311	\$14,895
General Fund-State and Other Sources	\$5,130	\$5,354

# Non-client individuals with dependents with Apple Health Care coverage

	January 2019	April 2019
Number of Employed Non-Clients	16	18
Number Employed 0-91 Days with Firm	0	2
Number Employed 92-365 Days with Firm	3	1
Number Employed 366+ Days with Firm	13	15
Associated Apple Health Care Clients	27	29
Family Medical/Pregnant Women	0	0
Children's Medical and SCHIP	27	29
New Adult	0	0
Persons with Disabilities	0	0
Other Coverage	0	0
Monthly Medical and MH Expenditures - All Funds	\$4,917	\$5,292
General Fund-Federal	\$2,536	\$2,698
General Fund-State and Other Sources	\$2,380	\$2,594

# **TOTAL**

	January 2019	April 2019
Number of Employed Clients/Non-Clients	41	43
Number Employed 0-91 Days with Firm	5	5
Number Employed 92-365 Days with Firm	12	13
Number Employed 366+ Days with Firm	24	25
Associated Apple Health Care Clients	95	94
Family Medical/Pregnant Women	6	9
Children's Medical and SCHIP	65	63
New Adult	24	22
Persons with Disabilities	0	0
Other Coverage	0	0
Monthly Medical and MH Expenditures - All Funds	\$25,357	\$25,541
General Fund-Federal	\$17,847	\$17,593
General Fund-State and Other Sources	\$7,510	\$7,948







#### 618. PEDIATRIC ASSOCIATES

## Clients and non-clients with dependents with Apple Health Care coverage, by type of coverage

Associated Apple Health Care clients and estimated medical and mental health expenditures PREPARED BY: DSHS Research and Data Analysis Division, September 2019

### Employed Apple Health Care (AHC) clients and their AHC-covered dependents

	January 2019	April 2019
Number of Employed Clients	17	16
Number Employed 0-91 Days with Firm	0	0
Number Employed 92-365 Days with Firm	1	0
Number Employed 366+ Days with Firm	16	16
Associated Apple Health Care Clients	39	30
Family Medical/Pregnant Women	5	2
Children's Medical and SCHIP	22	15
New Adult	7	8
Persons with Disabilities	5	5
Other Coverage	0	0
Monthly Medical and MH Expenditures - All Funds	\$13,294	\$11,083
General Fund-Federal	\$8,165	\$7,328
General Fund-State and Other Sources	\$5,129	\$3,755

# Non-client individuals with dependents with Apple Health Care coverage

	January 2019	April 2019
Number of Employed Non-Clients	26	25
Number Employed 0-91 Days with Firm	0	0
Number Employed 92-365 Days with Firm	1	1
Number Employed 366+ Days with Firm	25	24
Associated Apple Health Care Clients	46	46
Family Medical/Pregnant Women	0	0
Children's Medical and SCHIP	46	46
New Adult	0	0
Persons with Disabilities	0	0
Other Coverage	0	0
Monthly Medical and MH Expenditures - All Funds	\$8,255	\$8,274
General Fund-Federal	\$4,597	\$4,554
General Fund-State and Other Sources	\$3,659	\$3,720

# **TOTAL**

	January 2019	April 2019
Number of Employed Clients/Non-Clients	43	41
Number Employed 0-91 Days with Firm	0	0
Number Employed 92-365 Days with Firm	2	1
Number Employed 366+ Days with Firm	41	40
Associated Apple Health Care Clients	85	76
Family Medical/Pregnant Women	5	2
Children's Medical and SCHIP	68	61
New Adult	7	8
Persons with Disabilities	5	5
Other Coverage	0	0
Monthly Medical and MH Expenditures - All Funds	\$21,549	\$19,357
General Fund-Federal	\$12,761	\$11,882
General Fund-State and Other Sources	\$8,788	\$7,475

#### 618. SKILS'KIN

### Clients and non-clients with dependents with Apple Health Care coverage, by type of coverage

Associated Apple Health Care clients and estimated medical and mental health expenditures PREPARED BY: DSHS Research and Data Analysis Division, September 2019

# Employed Apple Health Care (AHC) clients and their AHC-covered dependents

	January 2019	April 2019
Number of Employed Clients	31	28
Number Employed 0-91 Days with Firm	0	0
Number Employed 92-365 Days with Firm	5	2
Number Employed 366+ Days with Firm	26	26
Associated Apple Health Care Clients	46	41
Family Medical/Pregnant Women	0	0
Children's Medical and SCHIP	13	11
New Adult	16	14
Persons with Disabilities	17	16
Other Coverage	0	0
Monthly Medical and MH Expenditures - All Funds	\$21,077	\$18,309
General Fund-Federal	\$14,008	\$12,216
General Fund-State and Other Sources	\$7,069	\$6,093

# Non-client individuals with dependents with Apple Health Care coverage

	January 2019	April 2019
Number of Employed Non-Clients	14	11
Number Employed 0-91 Days with Firm	0	0
Number Employed 92-365 Days with Firm	0	0
Number Employed 366+ Days with Firm	14	11
Associated Apple Health Care Clients	17	16
Family Medical/Pregnant Women	0	0
Children's Medical and SCHIP	16	16
New Adult	1	0
Persons with Disabilities	0	0
Other Coverage	0	0
Monthly Medical and MH Expenditures - All Funds	\$3,335	\$2,911
General Fund-Federal	\$2,015	\$1,508
General Fund-State and Other Sources	\$1,320	\$1,404

# **TOTAL**

	January 2019	April 2019
Number of Employed Clients/Non-Clients	45	39
Number Employed 0-91 Days with Firm	0	0
Number Employed 92-365 Days with Firm	5	2
Number Employed 366+ Days with Firm	40	37
Associated Apple Health Care Clients	63	57
Family Medical/Pregnant Women	0	0
Children's Medical and SCHIP	29	27
New Adult	17	14
Persons with Disabilities	17	16
Other Coverage	0	0
Monthly Medical and MH Expenditures - All Funds	\$24,412	\$21,221
General Fund-Federal	\$16,023	\$13,724
General Fund-State and Other Sources	\$8,390	\$7,497

#### 618. WORK-FORCE SOLUTIONS INC

## Clients and non-clients with dependents with Apple Health Care coverage, by type of coverage

Associated Apple Health Care clients and estimated medical and mental health expenditures PREPARED BY: DSHS Research and Data Analysis Division, September 2019

### Employed Apple Health Care (AHC) clients and their AHC-covered dependents

	January 2019	April 2019
Number of Employed Clients	42	27
Number Employed 0-91 Days with Firm	2	1
Number Employed 92-365 Days with Firm	23	12
Number Employed 366+ Days with Firm	17	14
Associated Apple Health Care Clients	65	39
Family Medical/Pregnant Women	11	5
Children's Medical and SCHIP	26	13
New Adult	26	21
Persons with Disabilities	2	0
Other Coverage	0	0
Monthly Medical and MH Expenditures - All Funds	\$23,272	\$14,136
General Fund-Federal	\$17,274	\$11,621
General Fund-State and Other Sources	\$5,999	\$2,515

# Non-client individuals with dependents with Apple Health Care coverage

	January 2019	April 2019
Number of Employed Non-Clients	8	7
Number Employed 0-91 Days with Firm	1	0
Number Employed 92-365 Days with Firm	4	2
Number Employed 366+ Days with Firm	3	5
Associated Apple Health Care Clients	15	9
Family Medical/Pregnant Women	0	0
Children's Medical and SCHIP	14	8
New Adult	1	1
Persons with Disabilities	0	0
Other Coverage	0	0
Monthly Medical and MH Expenditures - All Funds	\$3,006	\$1,907
General Fund-Federal	\$1,746	\$1,197
General Fund-State and Other Sources	\$1,260	\$711

# **TOTAL**

	January 2019	April 2019
Number of Employed Clients/Non-Clients	50	34
Number Employed 0-91 Days with Firm	3	1
Number Employed 92-365 Days with Firm	27	14
Number Employed 366+ Days with Firm	20	19
Associated Apple Health Care Clients	80	48
Family Medical/Pregnant Women	11	5
Children's Medical and SCHIP	40	21
New Adult	27	22
Persons with Disabilities	2	0
Other Coverage	0	0
Monthly Medical and MH Expenditures - All Funds	\$26,279	\$16,044
General Fund-Federal	\$19,020	\$12,818
General Fund-State and Other Sources	\$7,259	\$3,225

#### **624. DESERT SUN TANNING**

## Clients and non-clients with dependents with Apple Health Care coverage, by type of coverage

Associated Apple Health Care clients and estimated medical and mental health expenditures PREPARED BY: DSHS Research and Data Analysis Division, September 2019

### Employed Apple Health Care (AHC) clients and their AHC-covered dependents

	January 2019	April 2019
Number of Employed Clients	29	27
Number Employed 0-91 Days with Firm	3	3
Number Employed 92-365 Days with Firm	7	3
Number Employed 366+ Days with Firm	19	21
Associated Apple Health Care Clients	58	57
Family Medical/Pregnant Women	8	7
Children's Medical and SCHIP	27	29
New Adult	23	21
Persons with Disabilities	0	0
Other Coverage	0	0
Monthly Medical and MH Expenditures - All Funds	\$18,955	\$17,955
General Fund-Federal	\$14,491	\$13,583
General Fund-State and Other Sources	\$4,465	\$4,372

# Non-client individuals with dependents with Apple Health Care coverage

	January 2019	April 2019
Number of Employed Non-Clients	13	14
Number Employed 0-91 Days with Firm	0	0
Number Employed 92-365 Days with Firm	2	2
Number Employed 366+ Days with Firm	11	12
Associated Apple Health Care Clients	19	20
Family Medical/Pregnant Women	0	0
Children's Medical and SCHIP	19	20
New Adult	0	0
Persons with Disabilities	0	0
Other Coverage	0	0
Monthly Medical and MH Expenditures - All Funds	\$3,451	\$3,625
General Fund-Federal	\$1,804	\$1,917
General Fund-State and Other Sources	\$1,648	\$1,708

# **TOTAL**

	January 2019	April 2019
Number of Employed Clients/Non-Clients	42	41
Number Employed 0-91 Days with Firm	3	3
Number Employed 92-365 Days with Firm	9	5
Number Employed 366+ Days with Firm	30	33
Associated Apple Health Care Clients	77	77
Family Medical/Pregnant Women	8	7
Children's Medical and SCHIP	46	49
New Adult	23	21
Persons with Disabilities	0	0
Other Coverage	0	0
Monthly Medical and MH Expenditures - All Funds	\$22,407	\$21,580
General Fund-Federal	\$16,295	\$15,500
General Fund-State and Other Sources	\$6,112	\$6,080

#### **624. SHIELDS BAG & PRINTING**

## Clients and non-clients with dependents with Apple Health Care coverage, by type of coverage

Associated Apple Health Care clients and estimated medical and mental health expenditures PREPARED BY: DSHS Research and Data Analysis Division, September 2019

### Employed Apple Health Care (AHC) clients and their AHC-covered dependents

	January 2019	April 2019
Number of Employed Clients	15	13
Number Employed 0-91 Days with Firm	2	2
Number Employed 92-365 Days with Firm	3	1
Number Employed 366+ Days with Firm	10	10
Associated Apple Health Care Clients	44	39
Family Medical/Pregnant Women	5	3
Children's Medical and SCHIP	25	21
New Adult	14	15
Persons with Disabilities	0	0
Other Coverage	0	0
Monthly Medical and MH Expenditures - All Funds	\$13,355	\$11,983
General Fund-Federal	\$9,713	\$9,244
General Fund-State and Other Sources	\$3,642	\$2,739

# Non-client individuals with dependents with Apple Health Care coverage

	January 2019	April 2019
Number of Employed Non-Clients	31	24
Number Employed 0-91 Days with Firm	0	0
Number Employed 92-365 Days with Firm	1	0
Number Employed 366+ Days with Firm	30	24
Associated Apple Health Care Clients	74	55
Family Medical/Pregnant Women	1	0
Children's Medical and SCHIP	71	53
New Adult	2	2
Persons with Disabilities	0	0
Other Coverage	0	0
Monthly Medical and MH Expenditures - All Funds	\$14,285	\$10,581
General Fund-Federal	\$7,785	\$5,803
General Fund-State and Other Sources	\$6,500	\$4,779

# **TOTAL**

	January 2019	April 2019
Number of Employed Clients/Non-Clients	46	37
Number Employed 0-91 Days with Firm	2	2
Number Employed 92-365 Days with Firm	4	1
Number Employed 366+ Days with Firm	40	34
Associated Apple Health Care Clients	118	94
Family Medical/Pregnant Women	6	3
Children's Medical and SCHIP	96	74
New Adult	16	17
Persons with Disabilities	0	0
Other Coverage	0	0
Monthly Medical and MH Expenditures - All Funds	\$27,640	\$22,565
General Fund-Federal	\$17,498	\$15,047
General Fund-State and Other Sources	\$10,142	\$7,518

#### **624. TAPANI INC**

## Clients and non-clients with dependents with Apple Health Care coverage, by type of coverage

Associated Apple Health Care clients and estimated medical and mental health expenditures PREPARED BY: DSHS Research and Data Analysis Division, September 2019

# Employed Apple Health Care (AHC) clients and their AHC-covered dependents

	January 2019	April 2019
Number of Employed Clients	8	8
Number Employed 0-91 Days with Firm	1	1
Number Employed 92-365 Days with Firm	2	1
Number Employed 366+ Days with Firm	5	6
Associated Apple Health Care Clients	32	39
Family Medical/Pregnant Women	5	7
Children's Medical and SCHIP	20	26
New Adult	6	6
Persons with Disabilities	1	0
Other Coverage	0	0
Monthly Medical and MH Expenditures - All Funds	\$9,529	\$10,649
General Fund-Federal	\$6,066	\$6,625
General Fund-State and Other Sources	\$3,464	\$4,023

# Non-client individuals with dependents with Apple Health Care coverage

	January 2019	April 2019
Number of Employed Non-Clients	35	32
Number Employed 0-91 Days with Firm	0	0
Number Employed 92-365 Days with Firm	1	1
Number Employed 366+ Days with Firm	34	31
Associated Apple Health Care Clients	149	136
Family Medical/Pregnant Women	2	5
Children's Medical and SCHIP	147	131
New Adult	0	0
Persons with Disabilities	0	0
Other Coverage	0	0
Monthly Medical and MH Expenditures - All Funds	\$27,566	\$26,063
General Fund-Federal	\$14,513	\$13,579
General Fund-State and Other Sources	\$13,053	\$12,484

# **TOTAL**

	January 2019	April 2019
Number of Employed Clients/Non-Clients	43	40
Number Employed 0-91 Days with Firm	1	1
Number Employed 92-365 Days with Firm	3	2
Number Employed 366+ Days with Firm	39	37
Associated Apple Health Care Clients	181	175
Family Medical/Pregnant Women	7	12
Children's Medical and SCHIP	167	157
New Adult	6	6
Persons with Disabilities	1	0
Other Coverage	0	0
Monthly Medical and MH Expenditures - All Funds	\$37,095	\$36,711
General Fund-Federal	\$20,578	\$20,204
General Fund-State and Other Sources	\$16,517	\$16,507

#### **624. TAQUERIA EL RINCONSITO**

## Clients and non-clients with dependents with Apple Health Care coverage, by type of coverage

Associated Apple Health Care clients and estimated medical and mental health expenditures PREPARED BY: DSHS Research and Data Analysis Division, September 2019

### Employed Apple Health Care (AHC) clients and their AHC-covered dependents

	January 2019	April 2019
Number of Employed Clients	8	7
Number Employed 0-91 Days with Firm	1	0
Number Employed 92-365 Days with Firm	1	2
Number Employed 366+ Days with Firm	6	5
Associated Apple Health Care Clients	20	19
Family Medical/Pregnant Women	3	3
Children's Medical and SCHIP	15	14
New Adult	2	2
Persons with Disabilities	0	0
Other Coverage	0	0
Monthly Medical and MH Expenditures - All Funds	\$5,012	\$4,829
General Fund-Federal	\$2,940	\$2,848
General Fund-State and Other Sources	\$2,072	\$1,981

# Non-client individuals with dependents with Apple Health Care coverage

	January 2019	April 2019
Number of Employed Non-Clients	31	37
Number Employed 0-91 Days with Firm	1	1
Number Employed 92-365 Days with Firm	3	6
Number Employed 366+ Days with Firm	27	30
Associated Apple Health Care Clients	53	61
Family Medical/Pregnant Women	0	0
Children's Medical and SCHIP	53	61
New Adult	0	0
Persons with Disabilities	0	0
Other Coverage	0	0
Monthly Medical and MH Expenditures - All Funds	\$9,517	\$11,001
General Fund-Federal	\$4,771	\$5,460
General Fund-State and Other Sources	\$4,746	\$5,540

# **TOTAL**

	January 2019	April 2019
Number of Employed Clients/Non-Clients	39	44
Number Employed 0-91 Days with Firm	2	1
Number Employed 92-365 Days with Firm	4	8
Number Employed 366+ Days with Firm	33	35
Associated Apple Health Care Clients	73	80
Family Medical/Pregnant Women	3	3
Children's Medical and SCHIP	68	75
New Adult	2	2
Persons with Disabilities	0	0
Other Coverage	0	0
Monthly Medical and MH Expenditures - All Funds	\$14,529	\$15,829
General Fund-Federal	\$7,710	\$8,308
General Fund-State and Other Sources	\$6,818	\$7,521

#### **624. UNION GOSPEL MISSION**

## Clients and non-clients with dependents with Apple Health Care coverage, by type of coverage

Associated Apple Health Care clients and estimated medical and mental health expenditures PREPARED BY: DSHS Research and Data Analysis Division, September 2019

### Employed Apple Health Care (AHC) clients and their AHC-covered dependents

	January 2019	April 2019
Number of Employed Clients	28	29
Number Employed 0-91 Days with Firm	2	3
Number Employed 92-365 Days with Firm	7	7
Number Employed 366+ Days with Firm	19	19
Associated Apple Health Care Clients	54	60
Family Medical/Pregnant Women	4	7
Children's Medical and SCHIP	23	26
New Adult	26	26
Persons with Disabilities	0	0
Other Coverage	1	1
Monthly Medical and MH Expenditures - All Funds	\$18,126	\$20,037
General Fund-Federal	\$14,630	\$15,585
General Fund-State and Other Sources	\$3,496	\$4,451

# Non-client individuals with dependents with Apple Health Care coverage

	January 2019	April 2019
Number of Employed Non-Clients	13	13
Number Employed 0-91 Days with Firm	0	0
Number Employed 92-365 Days with Firm	0	0
Number Employed 366+ Days with Firm	13	13
Associated Apple Health Care Clients	27	29
Family Medical/Pregnant Women	0	0
Children's Medical and SCHIP	26	28
New Adult	1	1
Persons with Disabilities	0	0
Other Coverage	0	0
Monthly Medical and MH Expenditures - All Funds	\$5,194	\$5,561
General Fund-Federal	\$2,866	\$3,049
General Fund-State and Other Sources	\$2,328	\$2,511

# **TOTAL**

	January 2019	April 2019
Number of Employed Clients/Non-Clients	41	42
Number Employed 0-91 Days with Firm	2	3
Number Employed 92-365 Days with Firm	7	7
Number Employed 366+ Days with Firm	32	32
Associated Apple Health Care Clients	81	89
Family Medical/Pregnant Women	4	7
Children's Medical and SCHIP	49	54
New Adult	27	27
Persons with Disabilities	0	0
Other Coverage	1	1
Monthly Medical and MH Expenditures - All Funds	\$23,320	\$25,597
General Fund-Federal	\$17,496	\$18,634
General Fund-State and Other Sources	\$5,824	\$6,963

#### **629. BONAVENTURE**

### Clients and non-clients with dependents with Apple Health Care coverage, by type of coverage

Associated Apple Health Care clients and estimated medical and mental health expenditures PREPARED BY: DSHS Research and Data Analysis Division, September 2019

# Employed Apple Health Care (AHC) clients and their AHC-covered dependents

	January 2019	April 2019
Number of Employed Clients	35	29
Number Employed 0-91 Days with Firm	5	2
Number Employed 92-365 Days with Firm	13	9
Number Employed 366+ Days with Firm	17	18
Associated Apple Health Care Clients	81	60
Family Medical/Pregnant Women	8	4
Children's Medical and SCHIP	45	30
New Adult	28	26
Persons with Disabilities	0	0
Other Coverage	0	0
Monthly Medical and MH Expenditures - All Funds	\$24,520	\$19,054
General Fund-Federal	\$18,331	\$15,165
General Fund-State and Other Sources	\$6,189	\$3,890

# Non-client individuals with dependents with Apple Health Care coverage

	January 2019	April 2019
Number of Employed Non-Clients	7	11
Number Employed 0-91 Days with Firm	1	1
Number Employed 92-365 Days with Firm	1	4
Number Employed 366+ Days with Firm	5	6
Associated Apple Health Care Clients	13	17
Family Medical/Pregnant Women	0	0
Children's Medical and SCHIP	13	17
New Adult	0	0
Persons with Disabilities	0	0
Other Coverage	0	0
Monthly Medical and MH Expenditures - All Funds	\$2,381	\$3,113
General Fund-Federal	\$1,190	\$1,557
General Fund-State and Other Sources	\$1,190	\$1,557

# **TOTAL**

	January 2019	April 2019
Number of Employed Clients/Non-Clients	42	40
Number Employed 0-91 Days with Firm	6	3
Number Employed 92-365 Days with Firm	14	13
Number Employed 366+ Days with Firm	22	24
Associated Apple Health Care Clients	94	77
Family Medical/Pregnant Women	8	4
Children's Medical and SCHIP	58	47
New Adult	28	26
Persons with Disabilities	0	0
Other Coverage	0	0
Monthly Medical and MH Expenditures - All Funds	\$26,901	\$22,167
General Fund-Federal	\$19,522	\$16,721
General Fund-State and Other Sources	\$7,379	\$5,446

#### **629. CTS LANGUAGE LINK**

## Clients and non-clients with dependents with Apple Health Care coverage, by type of coverage

Associated Apple Health Care clients and estimated medical and mental health expenditures PREPARED BY: DSHS Research and Data Analysis Division, September 2019

### Employed Apple Health Care (AHC) clients and their AHC-covered dependents

	January 2019	April 2019
Number of Employed Clients	27	25
Number Employed 0-91 Days with Firm	0	0
Number Employed 92-365 Days with Firm	0	0
Number Employed 366+ Days with Firm	27	25
Associated Apple Health Care Clients	67	56
Family Medical/Pregnant Women	5	3
Children's Medical and SCHIP	36	28
New Adult	26	25
Persons with Disabilities	0	0
Other Coverage	0	0
Monthly Medical and MH Expenditures - All Funds	\$20,607	\$17,782
General Fund-Federal	\$15,941	\$14,312
General Fund-State and Other Sources	\$4,666	\$3,470

# Non-client individuals with dependents with Apple Health Care coverage

	January 2019	April 2019
Number of Employed Non-Clients	15	15
Number Employed 0-91 Days with Firm	0	0
Number Employed 92-365 Days with Firm	0	0
Number Employed 366+ Days with Firm	15	15
Associated Apple Health Care Clients	20	21
Family Medical/Pregnant Women	0	0
Children's Medical and SCHIP	20	21
New Adult	0	0
Persons with Disabilities	0	0
Other Coverage	0	0
Monthly Medical and MH Expenditures - All Funds	\$3,616	\$3,808
General Fund-Federal	\$1,938	\$2,008
General Fund-State and Other Sources	\$1,678	\$1,800

# **TOTAL**

	January 2019	April 2019
Number of Employed Clients/Non-Clients	42	40
Number Employed 0-91 Days with Firm	0	0
Number Employed 92-365 Days with Firm	0	0
Number Employed 366+ Days with Firm	42	40
Associated Apple Health Care Clients	87	77
Family Medical/Pregnant Women	5	3
Children's Medical and SCHIP	56	49
New Adult	26	25
Persons with Disabilities	0	0
Other Coverage	0	0
Monthly Medical and MH Expenditures - All Funds	\$24,223	\$21,591
General Fund-Federal	\$17,879	\$16,320
General Fund-State and Other Sources	\$6,343	\$5,270

#### 629. DUNKIN' BRANDS

## Clients and non-clients with dependents with Apple Health Care coverage, by type of coverage

Associated Apple Health Care clients and estimated medical and mental health expenditures PREPARED BY: DSHS Research and Data Analysis Division, September 2019

# Employed Apple Health Care (AHC) clients and their AHC-covered dependents

	January 2019	April 2019
Number of Employed Clients	27	33
Number Employed 0-91 Days with Firm	0	4
Number Employed 92-365 Days with Firm	8	6
Number Employed 366+ Days with Firm	19	23
Associated Apple Health Care Clients	32	40
Family Medical/Pregnant Women	4	4
Children's Medical and SCHIP	11	12
New Adult	17	24
Persons with Disabilities	0	0
Other Coverage	0	0
Monthly Medical and MH Expenditures - All Funds	\$11,509	\$14,854
General Fund-Federal	\$9,441	\$12,631
General Fund-State and Other Sources	\$2,068	\$2,223

# Non-client individuals with dependents with Apple Health Care coverage

	January 2019	April 2019
Number of Employed Non-Clients	11	11
Number Employed 0-91 Days with Firm	0	0
Number Employed 92-365 Days with Firm	2	1
Number Employed 366+ Days with Firm	9	10
Associated Apple Health Care Clients	15	15
Family Medical/Pregnant Women	0	0
Children's Medical and SCHIP	15	15
New Adult	0	0
Persons with Disabilities	0	0
Other Coverage	0	0
Monthly Medical and MH Expenditures - All Funds	\$2,728	\$2,728
General Fund-Federal	\$1,416	\$1,416
General Fund-State and Other Sources	\$1,312	\$1,312

# **TOTAL**

	January 2019	April 2019
Number of Employed Clients/Non-Clients	38	44
Number Employed 0-91 Days with Firm	0	4
Number Employed 92-365 Days with Firm	10	7
Number Employed 366+ Days with Firm	28	33
Associated Apple Health Care Clients	47	55
Family Medical/Pregnant Women	4	4
Children's Medical and SCHIP	26	27
New Adult	17	24
Persons with Disabilities	0	0
Other Coverage	0	0
Monthly Medical and MH Expenditures - All Funds	\$14,237	\$17,583
General Fund-Federal	\$10,857	\$14,047
General Fund-State and Other Sources	\$3,380	\$3,535

#### **629. KITSAP MENTAL HEALTH**

## Clients and non-clients with dependents with Apple Health Care coverage, by type of coverage

Associated Apple Health Care clients and estimated medical and mental health expenditures PREPARED BY: DSHS Research and Data Analysis Division, September 2019

### Employed Apple Health Care (AHC) clients and their AHC-covered dependents

	January 2019	April 2019
Number of Employed Clients	23	25
Number Employed 0-91 Days with Firm	0	0
Number Employed 92-365 Days with Firm	5	4
Number Employed 366+ Days with Firm	18	21
Associated Apple Health Care Clients	39	43
Family Medical/Pregnant Women	4	4
Children's Medical and SCHIP	18	18
New Adult	11	15
Persons with Disabilities	4	4
Other Coverage	2	2
Monthly Medical and MH Expenditures - All Funds	\$13,734	\$15,541
General Fund-Federal	\$9,111	\$10,881
General Fund-State and Other Sources	\$4,623	\$4,659

# Non-client individuals with dependents with Apple Health Care coverage

	January 2019	April 2019
Number of Employed Non-Clients	17	17
Number Employed 0-91 Days with Firm	0	1
Number Employed 92-365 Days with Firm	1	2
Number Employed 366+ Days with Firm	16	14
Associated Apple Health Care Clients	30	34
Family Medical/Pregnant Women	0	1
Children's Medical and SCHIP	29	32
New Adult	1	1
Persons with Disabilities	0	0
Other Coverage	0	0
Monthly Medical and MH Expenditures - All Funds	\$5,716	\$6,728
General Fund-Federal	\$3,205	\$3,685
General Fund-State and Other Sources	\$2,511	\$3,043

# **TOTAL**

	January 2019	April 2019
Number of Employed Clients/Non-Clients	40	42
Number Employed 0-91 Days with Firm	0	1
Number Employed 92-365 Days with Firm	6	6
Number Employed 366+ Days with Firm	34	35
Associated Apple Health Care Clients	69	77
Family Medical/Pregnant Women	4	5
Children's Medical and SCHIP	47	50
New Adult	12	16
Persons with Disabilities	4	4
Other Coverage	2	2
Monthly Medical and MH Expenditures - All Funds	\$19,450	\$22,269
General Fund-Federal	\$12,316	\$14,567
General Fund-State and Other Sources	\$7,134	\$7,702

#### **629. LA MEXICANA**

## Clients and non-clients with dependents with Apple Health Care coverage, by type of coverage

Associated Apple Health Care clients and estimated medical and mental health expenditures PREPARED BY: DSHS Research and Data Analysis Division, September 2019

# Employed Apple Health Care (AHC) clients and their AHC-covered dependents

	January 2019	April 2019
Number of Employed Clients	10	15
Number Employed 0-91 Days with Firm	0	2
Number Employed 92-365 Days with Firm	3	6
Number Employed 366+ Days with Firm	7	7
Associated Apple Health Care Clients	13	20
Family Medical/Pregnant Women	1	2
Children's Medical and SCHIP	5	10
New Adult	7	8
Persons with Disabilities	0	0
Other Coverage	0	0
Monthly Medical and MH Expenditures - All Funds	\$4,532	\$6,353
General Fund-Federal	\$3,784	\$4,911
General Fund-State and Other Sources	\$748	\$1,442

# Non-client individuals with dependents with Apple Health Care coverage

	January 2019	April 2019
Number of Employed Non-Clients	27	30
Number Employed 0-91 Days with Firm	0	1
Number Employed 92-365 Days with Firm	4	3
Number Employed 366+ Days with Firm	23	26
Associated Apple Health Care Clients	44	49
Family Medical/Pregnant Women	0	0
Children's Medical and SCHIP	43	48
New Adult	1	1
Persons with Disabilities	0	0
Other Coverage	0	0
Monthly Medical and MH Expenditures - All Funds	\$8,146	\$9,062
General Fund-Federal	\$4,276	\$4,734
General Fund-State and Other Sources	\$3,870	\$4,328

# **TOTAL**

	January 2019	April 2019
Number of Employed Clients/Non-Clients	37	45
Number Employed 0-91 Days with Firm	0	3
Number Employed 92-365 Days with Firm	7	9
Number Employed 366+ Days with Firm	30	33
Associated Apple Health Care Clients	57	69
Family Medical/Pregnant Women	1	2
Children's Medical and SCHIP	48	58
New Adult	8	9
Persons with Disabilities	0	0
Other Coverage	0	0
Monthly Medical and MH Expenditures - All Funds	\$12,678	\$15,415
General Fund-Federal	\$8,060	\$9,645
General Fund-State and Other Sources	\$4,618	\$5,770

#### **629. PUERTO VALLARTA**

## Clients and non-clients with dependents with Apple Health Care coverage, by type of coverage

Associated Apple Health Care clients and estimated medical and mental health expenditures PREPARED BY: DSHS Research and Data Analysis Division, September 2019

# Employed Apple Health Care (AHC) clients and their AHC-covered dependents

	January 2019	April 2019
Number of Employed Clients	13	13
Number Employed 0-91 Days with Firm	0	2
Number Employed 92-365 Days with Firm	3	2
Number Employed 366+ Days with Firm	10	9
Associated Apple Health Care Clients	14	19
Family Medical/Pregnant Women	0	1
Children's Medical and SCHIP	8	12
New Adult	6	6
Persons with Disabilities	0	0
Other Coverage	0	0
Monthly Medical and MH Expenditures - All Funds	\$4,134	\$5,279
General Fund-Federal	\$3,311	\$3,827
General Fund-State and Other Sources	\$823	\$1,452

# Non-client individuals with dependents with Apple Health Care coverage

	January 2019	April 2019
Number of Employed Non-Clients	28	28
Number Employed 0-91 Days with Firm	1	0
Number Employed 92-365 Days with Firm	0	2
Number Employed 366+ Days with Firm	27	26
Associated Apple Health Care Clients	47	47
Family Medical/Pregnant Women	0	0
Children's Medical and SCHIP	45	46
New Adult	1	1
Persons with Disabilities	1	0
Other Coverage	0	0
Monthly Medical and MH Expenditures - All Funds	\$9,458	\$8,746
General Fund-Federal	\$5,067	\$4,607
General Fund-State and Other Sources	\$4,391	\$4,140

# **TOTAL**

	January 2019	April 2019
Number of Employed Clients/Non-Clients	41	41
Number Employed 0-91 Days with Firm	1	2
Number Employed 92-365 Days with Firm	3	4
Number Employed 366+ Days with Firm	37	35
Associated Apple Health Care Clients	61	66
Family Medical/Pregnant Women	0	1
Children's Medical and SCHIP	53	58
New Adult	7	7
Persons with Disabilities	1	0
Other Coverage	0	0
Monthly Medical and MH Expenditures - All Funds	\$13,592	\$14,026
General Fund-Federal	\$8,378	\$8,434
General Fund-State and Other Sources	\$5,214	\$5,592

#### **629. SENSKE**

## Clients and non-clients with dependents with Apple Health Care coverage, by type of coverage

Associated Apple Health Care clients and estimated medical and mental health expenditures PREPARED BY: DSHS Research and Data Analysis Division, September 2019

# Employed Apple Health Care (AHC) clients and their AHC-covered dependents

	January 2019	April 2019
Number of Employed Clients	19	23
Number Employed 0-91 Days with Firm	3	3
Number Employed 92-365 Days with Firm	5	3
Number Employed 366+ Days with Firm	11	17
Associated Apple Health Care Clients	56	66
Family Medical/Pregnant Women	5	6
Children's Medical and SCHIP	35	42
New Adult	16	18
Persons with Disabilities	0	0
Other Coverage	0	0
Monthly Medical and MH Expenditures - All Funds	\$15,897	\$18,546
General Fund-Federal	\$11,444	\$13,176
General Fund-State and Other Sources	\$4,453	\$5,370

# Non-client individuals with dependents with Apple Health Care coverage

	January 2019	April 2019
Number of Employed Non-Clients	21	19
Number Employed 0-91 Days with Firm	1	0
Number Employed 92-365 Days with Firm	1	1
Number Employed 366+ Days with Firm	19	18
Associated Apple Health Care Clients	33	31
Family Medical/Pregnant Women	0	0
Children's Medical and SCHIP	32	31
New Adult	1	0
Persons with Disabilities	0	0
Other Coverage	0	0
Monthly Medical and MH Expenditures - All Funds	\$6,237	\$5,602
General Fund-Federal	\$3,544	\$3,010
General Fund-State and Other Sources	\$2,693	\$2,593

# **TOTAL**

	January 2019	April 2019
Number of Employed Clients/Non-Clients	40	42
Number Employed 0-91 Days with Firm	4	3
Number Employed 92-365 Days with Firm	6	4
Number Employed 366+ Days with Firm	30	35
Associated Apple Health Care Clients	89	97
Family Medical/Pregnant Women	5	6
Children's Medical and SCHIP	67	73
New Adult	17	18
Persons with Disabilities	0	0
Other Coverage	0	0
Monthly Medical and MH Expenditures - All Funds	\$22,134	\$24,148
General Fund-Federal	\$14,988	\$16,185
General Fund-State and Other Sources	\$7,146	\$7,962

#### 629. SHILO INNS

## Clients and non-clients with dependents with Apple Health Care coverage, by type of coverage

Associated Apple Health Care clients and estimated medical and mental health expenditures PREPARED BY: DSHS Research and Data Analysis Division, September 2019

# Employed Apple Health Care (AHC) clients and their AHC-covered dependents

	January 2019	April 2019
Number of Employed Clients	36	35
Number Employed 0-91 Days with Firm	2	0
Number Employed 92-365 Days with Firm	9	8
Number Employed 366+ Days with Firm	25	27
Associated Apple Health Care Clients	60	59
Family Medical/Pregnant Women	3	2
Children's Medical and SCHIP	22	21
New Adult	34	35
Persons with Disabilities	1	1
Other Coverage	0	0
Monthly Medical and MH Expenditures - All Funds	\$21,217	\$20,849
General Fund-Federal	\$17,981	\$18,014
General Fund-State and Other Sources	\$3,237	\$2,836

# Non-client individuals with dependents with Apple Health Care coverage

	January 2019	April 2019
Number of Employed Non-Clients	6	5
Number Employed 0-91 Days with Firm	0	0
Number Employed 92-365 Days with Firm	0	0
Number Employed 366+ Days with Firm	6	5
Associated Apple Health Care Clients	10	10
Family Medical/Pregnant Women	0	0
Children's Medical and SCHIP	10	10
New Adult	0	0
Persons with Disabilities	0	0
Other Coverage	0	0
Monthly Medical and MH Expenditures - All Funds	\$1,831	\$1,831
General Fund-Federal	\$916	\$916
General Fund-State and Other Sources	\$916	\$916

# **TOTAL**

	January 2019	April 2019
Number of Employed Clients/Non-Clients	42	40
Number Employed 0-91 Days with Firm	2	0
Number Employed 92-365 Days with Firm	9	8
Number Employed 366+ Days with Firm	31	32
Associated Apple Health Care Clients	70	69
Family Medical/Pregnant Women	3	2
Children's Medical and SCHIP	32	31
New Adult	34	35
Persons with Disabilities	1	1
Other Coverage	0	0
Monthly Medical and MH Expenditures - All Funds	\$23,049	\$22,680
General Fund-Federal	\$18,897	\$18,929
General Fund-State and Other Sources	\$4,152	\$3,751

#### **629. VALICOFF FRUIT**

### Clients and non-clients with dependents with Apple Health Care coverage, by type of coverage

Associated Apple Health Care clients and estimated medical and mental health expenditures PREPARED BY: DSHS Research and Data Analysis Division, September 2019

# Employed Apple Health Care (AHC) clients and their AHC-covered dependents

	January 2019	April 2019
Number of Employed Clients	18	16
Number Employed 0-91 Days with Firm	0	3
Number Employed 92-365 Days with Firm	9	4
Number Employed 366+ Days with Firm	9	9
Associated Apple Health Care Clients	50	50
Family Medical/Pregnant Women	4	5
Children's Medical and SCHIP	31	34
New Adult	15	11
Persons with Disabilities	0	0
Other Coverage	0	0
Monthly Medical and MH Expenditures - All Funds	\$14,227	\$13,465
General Fund-Federal	\$10,309	\$9,117
General Fund-State and Other Sources	\$3,918	\$4,347

# Non-client individuals with dependents with Apple Health Care coverage

	January 2019	April 2019
Number of Employed Non-Clients	25	23
Number Employed 0-91 Days with Firm	0	2
Number Employed 92-365 Days with Firm	7	5
Number Employed 366+ Days with Firm	18	16
Associated Apple Health Care Clients	40	28
Family Medical/Pregnant Women	0	0
Children's Medical and SCHIP	39	27
New Adult	1	1
Persons with Disabilities	0	0
Other Coverage	0	0
Monthly Medical and MH Expenditures - All Funds	\$7,461	\$5,387
General Fund-Federal	\$3,803	\$2,936
General Fund-State and Other Sources	\$3,658	\$2,451

# **TOTAL**

	January 2019	April 2019
Number of Employed Clients/Non-Clients	43	39
Number Employed 0-91 Days with Firm	0	5
Number Employed 92-365 Days with Firm	16	9
Number Employed 366+ Days with Firm	27	25
Associated Apple Health Care Clients	90	78
Family Medical/Pregnant Women	4	5
Children's Medical and SCHIP	70	61
New Adult	16	12
Persons with Disabilities	0	0
Other Coverage	0	0
Monthly Medical and MH Expenditures - All Funds	\$21,688	\$18,852
General Fund-Federal	\$14,112	\$12,054
General Fund-State and Other Sources	\$7,576	\$6,798

#### 629. WASHINGTON STATE MIGRANT COUNCIL

## Clients and non-clients with dependents with Apple Health Care coverage, by type of coverage

Associated Apple Health Care clients and estimated medical and mental health expenditures PREPARED BY: DSHS Research and Data Analysis Division, September 2019

# Employed Apple Health Care (AHC) clients and their AHC-covered dependents

	January 2019	April 2019
Number of Employed Clients	16	16
Number Employed 0-91 Days with Firm	0	0
Number Employed 92-365 Days with Firm	0	0
Number Employed 366+ Days with Firm	16	16
Associated Apple Health Care Clients	28	30
Family Medical/Pregnant Women	5	4
Children's Medical and SCHIP	11	12
New Adult	12	14
Persons with Disabilities	0	0
Other Coverage	0	0
Monthly Medical and MH Expenditures - All Funds	\$9,704	\$10,337
General Fund-Federal	\$7,454	\$8,204
General Fund-State and Other Sources	\$2,250	\$2,133

# Non-client individuals with dependents with Apple Health Care coverage

	January 2019	April 2019
Number of Employed Non-Clients	25	25
Number Employed 0-91 Days with Firm	0	0
Number Employed 92-365 Days with Firm	0	0
Number Employed 366+ Days with Firm	25	25
Associated Apple Health Care Clients	26	25
Family Medical/Pregnant Women	0	0
Children's Medical and SCHIP	26	25
New Adult	0	0
Persons with Disabilities	0	0
Other Coverage	0	0
Monthly Medical and MH Expenditures - All Funds	\$4,724	\$4,541
General Fund-Federal	\$2,466	\$2,375
General Fund-State and Other Sources	\$2,258	\$2,166

# **TOTAL**

	January 2019	April 2019
Number of Employed Clients/Non-Clients	41	41
Number Employed 0-91 Days with Firm	0	0
Number Employed 92-365 Days with Firm	0	0
Number Employed 366+ Days with Firm	41	41
Associated Apple Health Care Clients	54	55
Family Medical/Pregnant Women	5	4
Children's Medical and SCHIP	37	37
New Adult	12	14
Persons with Disabilities	0	0
Other Coverage	0	0
Monthly Medical and MH Expenditures - All Funds	\$14,428	\$14,878
General Fund-Federal	\$9,920	\$10,579
General Fund-State and Other Sources	\$4,508	\$4,299

#### **639. ADVANCE SERVICES INC**

## Clients and non-clients with dependents with Apple Health Care coverage, by type of coverage

Associated Apple Health Care clients and estimated medical and mental health expenditures PREPARED BY: DSHS Research and Data Analysis Division, September 2019

# Employed Apple Health Care (AHC) clients and their AHC-covered dependents

	January 2019	April 2019
Number of Employed Clients	16	20
Number Employed 0-91 Days with Firm	2	7
Number Employed 92-365 Days with Firm	6	6
Number Employed 366+ Days with Firm	8	7
Associated Apple Health Care Clients	30	34
Family Medical/Pregnant Women	1	3
Children's Medical and SCHIP	15	20
New Adult	14	11
Persons with Disabilities	0	0
Other Coverage	0	0
Monthly Medical and MH Expenditures - All Funds	\$9,525	\$9,993
General Fund-Federal	\$7,798	\$7,382
General Fund-State and Other Sources	\$1,727	\$2,611

# Non-client individuals with dependents with Apple Health Care coverage

	January 2019	April 2019
Number of Employed Non-Clients	19	26
Number Employed 0-91 Days with Firm	4	4
Number Employed 92-365 Days with Firm	3	7
Number Employed 366+ Days with Firm	12	15
Associated Apple Health Care Clients	36	53
Family Medical/Pregnant Women	0	0
Children's Medical and SCHIP	36	53
New Adult	0	0
Persons with Disabilities	0	0
Other Coverage	0	0
Monthly Medical and MH Expenditures - All Funds	\$6,441	\$9,472
General Fund-Federal	\$3,128	\$4,530
General Fund-State and Other Sources	\$3,312	\$4,941

# **TOTAL**

	January 2019	April 2019
Number of Employed Clients/Non-Clients	35	46
Number Employed 0-91 Days with Firm	6	11
Number Employed 92-365 Days with Firm	9	13
Number Employed 366+ Days with Firm	20	22
Associated Apple Health Care Clients	66	87
Family Medical/Pregnant Women	1	3
Children's Medical and SCHIP	51	73
New Adult	14	11
Persons with Disabilities	0	0
Other Coverage	0	0
Monthly Medical and MH Expenditures - All Funds	\$15,966	\$19,465
General Fund-Federal	\$10,927	\$11,912
General Fund-State and Other Sources	\$5,039	\$7,553

#### **639. WIS INTERNATIONAL**

# Clients and non-clients with dependents with Apple Health Care coverage, by type of coverage

Associated Apple Health Care clients and estimated medical and mental health expenditures PREPARED BY: DSHS Research and Data Analysis Division, September 2019

# Employed Apple Health Care (AHC) clients and their AHC-covered dependents

	January 2019	April 2019
Number of Employed Clients	36	36
Number Employed 0-91 Days with Firm	3	4
Number Employed 92-365 Days with Firm	10	7
Number Employed 366+ Days with Firm	23	25
Associated Apple Health Care Clients	56	54
Family Medical/Pregnant Women	3	4
Children's Medical and SCHIP	20	18
New Adult	31	30
Persons with Disabilities	2	2
Other Coverage	0	0
Monthly Medical and MH Expenditures - All Funds	\$20,944	\$20,438
General Fund-Federal	\$17,137	\$16,724
General Fund-State and Other Sources	\$3,807	\$3,714

# Non-client individuals with dependents with Apple Health Care coverage

	January 2019	April 2019
Number of Employed Non-Clients	4	5
Number Employed 0-91 Days with Firm	0	0
Number Employed 92-365 Days with Firm	0	0
Number Employed 366+ Days with Firm	4	5
Associated Apple Health Care Clients	5	7
Family Medical/Pregnant Women	0	0
Children's Medical and SCHIP	5	7
New Adult	0	0
Persons with Disabilities	0	0
Other Coverage	0	0
Monthly Medical and MH Expenditures - All Funds	\$916	\$1,282
General Fund-Federal	\$458	\$641
General Fund-State and Other Sources	\$458	\$641

# **TOTAL**

	January 2019	April 2019
Number of Employed Clients/Non-Clients	40	41
Number Employed 0-91 Days with Firm	3	4
Number Employed 92-365 Days with Firm	10	7
Number Employed 366+ Days with Firm	27	30
Associated Apple Health Care Clients	61	61
Family Medical/Pregnant Women	3	4
Children's Medical and SCHIP	25	25
New Adult	31	30
Persons with Disabilities	2	2
Other Coverage	0	0
Monthly Medical and MH Expenditures - All Funds	\$21,859	\$21,719
General Fund-Federal	\$17,595	\$17,365
General Fund-State and Other Sources	\$4,265	\$4,355

#### **641. CONFEDERATED TRIBES**

# Clients and non-clients with dependents with Apple Health Care coverage, by type of coverage

Associated Apple Health Care clients and estimated medical and mental health expenditures PREPARED BY: DSHS Research and Data Analysis Division, September 2019

### Employed Apple Health Care (AHC) clients and their AHC-covered dependents

	January 2019	April 2019
Number of Employed Clients	14	15
Number Employed 0-91 Days with Firm	1	1
Number Employed 92-365 Days with Firm	4	4
Number Employed 366+ Days with Firm	9	10
Associated Apple Health Care Clients	34	28
Family Medical/Pregnant Women	5	3
Children's Medical and SCHIP	19	13
New Adult	10	12
Persons with Disabilities	0	0
Other Coverage	0	0
Monthly Medical and MH Expenditures - All Funds	\$10,266	\$9,163
General Fund-Federal	\$7,301	\$7,183
General Fund-State and Other Sources	\$2,965	\$1,980

# Non-client individuals with dependents with Apple Health Care coverage

	January 2019	April 2019
Number of Employed Non-Clients	26	25
Number Employed 0-91 Days with Firm	0	0
Number Employed 92-365 Days with Firm	1	1
Number Employed 366+ Days with Firm	25	24
Associated Apple Health Care Clients	52	52
Family Medical/Pregnant Women	0	0
Children's Medical and SCHIP	51	52
New Adult	1	0
Persons with Disabilities	0	0
Other Coverage	0	0
Monthly Medical and MH Expenditures - All Funds	\$9,651	\$9,392
General Fund-Federal	\$5,433	\$5,061
General Fund-State and Other Sources	\$4,218	\$4,331

# **TOTAL**

	January 2019	April 2019
Number of Employed Clients/Non-Clients	40	40
Number Employed 0-91 Days with Firm	1	1
Number Employed 92-365 Days with Firm	5	5
Number Employed 366+ Days with Firm	34	34
Associated Apple Health Care Clients	86	80
Family Medical/Pregnant Women	5	3
Children's Medical and SCHIP	70	65
New Adult	11	12
Persons with Disabilities	0	0
Other Coverage	0	0
Monthly Medical and MH Expenditures - All Funds	\$19,917	\$18,555
General Fund-Federal	\$12,735	\$12,244
General Fund-State and Other Sources	\$7,182	\$6,311

#### 641. MAR JON LABOR LLC

## Clients and non-clients with dependents with Apple Health Care coverage, by type of coverage

Associated Apple Health Care clients and estimated medical and mental health expenditures PREPARED BY: DSHS Research and Data Analysis Division, September 2019

### Employed Apple Health Care (AHC) clients and their AHC-covered dependents

	January 2019	April 2019
Number of Employed Clients	10	7
Number Employed 0-91 Days with Firm	1	1
Number Employed 92-365 Days with Firm	3	2
Number Employed 366+ Days with Firm	6	4
Associated Apple Health Care Clients	24	11
Family Medical/Pregnant Women	1	0
Children's Medical and SCHIP	17	5
New Adult	6	6
Persons with Disabilities	0	0
Other Coverage	0	0
Monthly Medical and MH Expenditures - All Funds	\$6,277	\$3,626
General Fund-Federal	\$4,440	\$3,114
General Fund-State and Other Sources	\$1,838	\$512

# Non-client individuals with dependents with Apple Health Care coverage

	January 2019	April 2019
Number of Employed Non-Clients	33	30
Number Employed 0-91 Days with Firm	1	0
Number Employed 92-365 Days with Firm	7	4
Number Employed 366+ Days with Firm	25	26
Associated Apple Health Care Clients	59	61
Family Medical/Pregnant Women	1	1
Children's Medical and SCHIP	57	59
New Adult	1	1
Persons with Disabilities	0	0
Other Coverage	0	0
Monthly Medical and MH Expenditures - All Funds	\$11,119	\$11,412
General Fund-Federal	\$5,545	\$5,552
General Fund-State and Other Sources	\$5,574	\$5,860

# **TOTAL**

	January 2019	April 2019
Number of Employed Clients/Non-Clients	43	37
Number Employed 0-91 Days with Firm	2	1
Number Employed 92-365 Days with Firm	10	6
Number Employed 366+ Days with Firm	31	30
Associated Apple Health Care Clients	83	72
Family Medical/Pregnant Women	2	1
Children's Medical and SCHIP	74	64
New Adult	7	7
Persons with Disabilities	0	0
Other Coverage	0	0
Monthly Medical and MH Expenditures - All Funds	\$17,397	\$15,038
General Fund-Federal	\$9,984	\$8,666
General Fund-State and Other Sources	\$7,412	\$6,372

#### **641. MAR-JON**

## Clients and non-clients with dependents with Apple Health Care coverage, by type of coverage

Associated Apple Health Care clients and estimated medical and mental health expenditures PREPARED BY: DSHS Research and Data Analysis Division, September 2019

### Employed Apple Health Care (AHC) clients and their AHC-covered dependents

	January 2019	April 2019
Number of Employed Clients	12	11
Number Employed 0-91 Days with Firm	2	1
Number Employed 92-365 Days with Firm	6	4
Number Employed 366+ Days with Firm	4	6
Associated Apple Health Care Clients	24	23
Family Medical/Pregnant Women	5	4
Children's Medical and SCHIP	13	12
New Adult	6	7
Persons with Disabilities	0	0
Other Coverage	0	0
Monthly Medical and MH Expenditures - All Funds	\$7,360	\$7,175
General Fund-Federal	\$4,981	\$5,105
General Fund-State and Other Sources	\$2,379	\$2,070

# Non-client individuals with dependents with Apple Health Care coverage

	January 2019	April 2019
Number of Employed Non-Clients	31	26
Number Employed 0-91 Days with Firm	2	0
Number Employed 92-365 Days with Firm	12	5
Number Employed 366+ Days with Firm	17	21
Associated Apple Health Care Clients	64	50
Family Medical/Pregnant Women	0	1
Children's Medical and SCHIP	63	49
New Adult	1	0
Persons with Disabilities	0	0
Other Coverage	0	0
Monthly Medical and MH Expenditures - All Funds	\$11,723	\$9,161
General Fund-Federal	\$5,790	\$4,292
General Fund-State and Other Sources	\$5,933	\$4,869

# **TOTAL**

	January 2019	April 2019
Number of Employed Clients/Non-Clients	43	37
Number Employed 0-91 Days with Firm	4	1
Number Employed 92-365 Days with Firm	18	9
Number Employed 366+ Days with Firm	21	27
Associated Apple Health Care Clients	88	73
Family Medical/Pregnant Women	5	5
Children's Medical and SCHIP	76	61
New Adult	7	7
Persons with Disabilities	0	0
Other Coverage	0	0
Monthly Medical and MH Expenditures - All Funds	\$19,083	\$16,336
General Fund-Federal	\$10,771	\$9,397
General Fund-State and Other Sources	\$8,312	\$6,938

#### **641. NORTHWEST HOSPITAL**

# Clients and non-clients with dependents with Apple Health Care coverage, by type of coverage

Associated Apple Health Care clients and estimated medical and mental health expenditures PREPARED BY: DSHS Research and Data Analysis Division, September 2019

### Employed Apple Health Care (AHC) clients and their AHC-covered dependents

	January 2019	April 2019
Number of Employed Clients	21	19
Number Employed 0-91 Days with Firm	0	1
Number Employed 92-365 Days with Firm	4	3
Number Employed 366+ Days with Firm	17	15
Associated Apple Health Care Clients	39	33
Family Medical/Pregnant Women	5	5
Children's Medical and SCHIP	16	12
New Adult	18	16
Persons with Disabilities	0	0
Other Coverage	0	0
Monthly Medical and MH Expenditures - All Funds	\$13,330	\$11,694
General Fund-Federal	\$10,568	\$9,316
General Fund-State and Other Sources	\$2,762	\$2,378

# Non-client individuals with dependents with Apple Health Care coverage

	January 2019	April 2019
Number of Employed Non-Clients	20	20
Number Employed 0-91 Days with Firm	0	0
Number Employed 92-365 Days with Firm	0	0
Number Employed 366+ Days with Firm	20	20
Associated Apple Health Care Clients	41	36
Family Medical/Pregnant Women	0	0
Children's Medical and SCHIP	41	36
New Adult	0	0
Persons with Disabilities	0	0
Other Coverage	0	0
Monthly Medical and MH Expenditures - All Funds	\$7,434	\$6,565
General Fund-Federal	\$3,925	\$3,361
General Fund-State and Other Sources	\$3,508	\$3,204

# **TOTAL**

	January 2019	April 2019
Number of Employed Clients/Non-Clients	41	39
Number Employed 0-91 Days with Firm	0	1
Number Employed 92-365 Days with Firm	4	3
Number Employed 366+ Days with Firm	37	35
Associated Apple Health Care Clients	80	69
Family Medical/Pregnant Women	5	5
Children's Medical and SCHIP	57	48
New Adult	18	16
Persons with Disabilities	0	0
Other Coverage	0	0
Monthly Medical and MH Expenditures - All Funds	\$20,764	\$18,259
General Fund-Federal	\$14,493	\$12,677
General Fund-State and Other Sources	\$6,270	\$5,582

### **641. REMAX**

## Clients and non-clients with dependents with Apple Health Care coverage, by type of coverage

Associated Apple Health Care clients and estimated medical and mental health expenditures PREPARED BY: DSHS Research and Data Analysis Division, September 2019

# Employed Apple Health Care (AHC) clients and their AHC-covered dependents

	January 2019	April 2019
Number of Employed Clients	29	27
Number Employed 0-91 Days with Firm	1	1
Number Employed 92-365 Days with Firm	2	1
Number Employed 366+ Days with Firm	26	25
Associated Apple Health Care Clients	54	49
Family Medical/Pregnant Women	9	8
Children's Medical and SCHIP	22	19
New Adult	22	21
Persons with Disabilities	1	1
Other Coverage	0	0
Monthly Medical and MH Expenditures - All Funds	\$18,938	\$17,483
General Fund-Federal	\$14,239	\$13,295
General Fund-State and Other Sources	\$4,699	\$4,188

# Non-client individuals with dependents with Apple Health Care coverage

	January 2019	April 2019
Number of Employed Non-Clients	12	12
Number Employed 0-91 Days with Firm	0	0
Number Employed 92-365 Days with Firm	1	1
Number Employed 366+ Days with Firm	11	11
Associated Apple Health Care Clients	16	16
Family Medical/Pregnant Women	0	0
Children's Medical and SCHIP	16	16
New Adult	0	0
Persons with Disabilities	0	0
Other Coverage	0	0
Monthly Medical and MH Expenditures - All Funds	\$2,921	\$2,921
General Fund-Federal	\$1,486	\$1,486
General Fund-State and Other Sources	\$1,434	\$1,434

# **TOTAL**

	January 2019	April 2019
Number of Employed Clients/Non-Clients	41	39
Number Employed 0-91 Days with Firm	1	1
Number Employed 92-365 Days with Firm	3	2
Number Employed 366+ Days with Firm	37	36
Associated Apple Health Care Clients	70	65
Family Medical/Pregnant Women	9	8
Children's Medical and SCHIP	38	35
New Adult	22	21
Persons with Disabilities	1	1
Other Coverage	0	0
Monthly Medical and MH Expenditures - All Funds	\$21,859	\$20,404
General Fund-Federal	\$15,726	\$14,782
General Fund-State and Other Sources	\$6,133	\$5,623

#### 641. VALLEY RESIDENTIAL SERVICES

## Clients and non-clients with dependents with Apple Health Care coverage, by type of coverage

Associated Apple Health Care clients and estimated medical and mental health expenditures PREPARED BY: DSHS Research and Data Analysis Division, September 2019

### Employed Apple Health Care (AHC) clients and their AHC-covered dependents

	January 2019	April 2019
Number of Employed Clients	26	28
Number Employed 0-91 Days with Firm	0	1
Number Employed 92-365 Days with Firm	9	9
Number Employed 366+ Days with Firm	17	18
Associated Apple Health Care Clients	64	75
Family Medical/Pregnant Women	3	2
Children's Medical and SCHIP	35	43
New Adult	26	30
Persons with Disabilities	0	0
Other Coverage	0	0
Monthly Medical and MH Expenditures - All Funds	\$19,516	\$22,334
General Fund-Federal	\$15,396	\$17,672
General Fund-State and Other Sources	\$4,120	\$4,662

# Non-client individuals with dependents with Apple Health Care coverage

	January 2019	April 2019
Number of Employed Non-Clients	13	13
Number Employed 0-91 Days with Firm	0	1
Number Employed 92-365 Days with Firm	2	1
Number Employed 366+ Days with Firm	11	11
Associated Apple Health Care Clients	21	16
Family Medical/Pregnant Women	0	0
Children's Medical and SCHIP	19	15
New Adult	0	0
Persons with Disabilities	2	1
Other Coverage	0	0
Monthly Medical and MH Expenditures - All Funds	\$5,216	\$3,597
General Fund-Federal	\$2,712	\$1,903
General Fund-State and Other Sources	\$2,504	\$1,694

# **TOTAL**

	January 2019	April 2019
Number of Employed Clients/Non-Clients	39	41
Number Employed 0-91 Days with Firm	0	2
Number Employed 92-365 Days with Firm	11	10
Number Employed 366+ Days with Firm	28	29
Associated Apple Health Care Clients	85	91
Family Medical/Pregnant Women	3	2
Children's Medical and SCHIP	54	58
New Adult	26	30
Persons with Disabilities	2	1
Other Coverage	0	0
Monthly Medical and MH Expenditures - All Funds	\$24,732	\$25,931
General Fund-Federal	\$18,108	\$19,575
General Fund-State and Other Sources	\$6,624	\$6,356

#### **641. WILLOW DRIVE NURSERY**

### Clients and non-clients with dependents with Apple Health Care coverage, by type of coverage

Associated Apple Health Care clients and estimated medical and mental health expenditures PREPARED BY: DSHS Research and Data Analysis Division, September 2019

### Employed Apple Health Care (AHC) clients and their AHC-covered dependents

	January 2019	April 2019
Number of Employed Clients	6	5
Number Employed 0-91 Days with Firm	0	0
Number Employed 92-365 Days with Firm	1	0
Number Employed 366+ Days with Firm	5	5
Associated Apple Health Care Clients	9	7
Family Medical/Pregnant Women	1	0
Children's Medical and SCHIP	5	4
New Adult	3	3
Persons with Disabilities	0	0
Other Coverage	0	0
Monthly Medical and MH Expenditures - All Funds	\$2,725	\$2,088
General Fund-Federal	\$2,013	\$1,694
General Fund-State and Other Sources	\$712	\$393

# Non-client individuals with dependents with Apple Health Care coverage

	January 2019	April 2019
Number of Employed Non-Clients	35	34
Number Employed 0-91 Days with Firm	2	0
Number Employed 92-365 Days with Firm	5	7
Number Employed 366+ Days with Firm	28	27
Associated Apple Health Care Clients	62	61
Family Medical/Pregnant Women	1	1
Children's Medical and SCHIP	58	57
New Adult	3	3
Persons with Disabilities	0	0
Other Coverage	0	0
Monthly Medical and MH Expenditures - All Funds	\$12,320	\$12,146
General Fund-Federal	\$6,775	\$6,662
General Fund-State and Other Sources	\$5,545	\$5,484

# **TOTAL**

	January 2019	April 2019
Number of Employed Clients/Non-Clients	41	39
Number Employed 0-91 Days with Firm	2	0
Number Employed 92-365 Days with Firm	6	7
Number Employed 366+ Days with Firm	33	32
Associated Apple Health Care Clients	71	68
Family Medical/Pregnant Women	2	1
Children's Medical and SCHIP	63	61
New Adult	6	6
Persons with Disabilities	0	0
Other Coverage	0	0
Monthly Medical and MH Expenditures - All Funds	\$15,045	\$14,234
General Fund-Federal	\$8,788	\$8,357
General Fund-State and Other Sources	\$6,257	\$5,877

#### 648. CASCADE DAFO INC

## Clients and non-clients with dependents with Apple Health Care coverage, by type of coverage

Associated Apple Health Care clients and estimated medical and mental health expenditures PREPARED BY: DSHS Research and Data Analysis Division, September 2019

# Employed Apple Health Care (AHC) clients and their AHC-covered dependents

	January 2019	April 2019
Number of Employed Clients	9	8
Number Employed 0-91 Days with Firm	0	0
Number Employed 92-365 Days with Firm	1	0
Number Employed 366+ Days with Firm	8	8
Associated Apple Health Care Clients	19	15
Family Medical/Pregnant Women	2	1
Children's Medical and SCHIP	11	8
New Adult	4	4
Persons with Disabilities	2	2
Other Coverage	0	0
Monthly Medical and MH Expenditures - All Funds	\$6,503	\$5,500
General Fund-Federal	\$4,119	\$3,617
General Fund-State and Other Sources	\$2,384	\$1,883

# Non-client individuals with dependents with Apple Health Care coverage

	January 2019	April 2019
Number of Employed Non-Clients	32	30
Number Employed 0-91 Days with Firm	0	0
Number Employed 92-365 Days with Firm	0	0
Number Employed 366+ Days with Firm	32	30
Associated Apple Health Care Clients	55	51
Family Medical/Pregnant Women	1	1
Children's Medical and SCHIP	53	49
New Adult	1	1
Persons with Disabilities	0	0
Other Coverage	0	0
Monthly Medical and MH Expenditures - All Funds	\$10,374	\$9,707
General Fund-Federal	\$5,894	\$5,378
General Fund-State and Other Sources	\$4,479	\$4,328

# **TOTAL**

	January 2019	April 2019
Number of Employed Clients/Non-Clients	41	38
Number Employed 0-91 Days with Firm	0	0
Number Employed 92-365 Days with Firm	1	0
Number Employed 366+ Days with Firm	40	38
Associated Apple Health Care Clients	74	66
Family Medical/Pregnant Women	3	2
Children's Medical and SCHIP	64	57
New Adult	5	5
Persons with Disabilities	2	2
Other Coverage	0	0
Monthly Medical and MH Expenditures - All Funds	\$16,877	\$15,206
General Fund-Federal	\$10,013	\$8,996
General Fund-State and Other Sources	\$6,864	\$6,211

#### 648. CENTRAL KITSAP SCHOOL DISTRICT

# Clients and non-clients with dependents with Apple Health Care coverage, by type of coverage

Associated Apple Health Care clients and estimated medical and mental health expenditures PREPARED BY: DSHS Research and Data Analysis Division, September 2019

### Employed Apple Health Care (AHC) clients and their AHC-covered dependents


	January 2019	April 2019
Number of Employed Clients	26	23
Number Employed 0-91 Days with Firm	1	0
Number Employed 92-365 Days with Firm	2	2
Number Employed 366+ Days with Firm	23	21
Associated Apple Health Care Clients	45	49
Family Medical/Pregnant Women	3	4
Children's Medical and SCHIP	24	27
New Adult	16	16
Persons with Disabilities	1	1
Other Coverage	1	1
Monthly Medical and MH Expenditures - All Funds	\$14,197	\$15,200
General Fund-Federal	\$10,575	\$11,077
General Fund-State and Other Sources	\$3,622	\$4,123

# Non-client individuals with dependents with Apple Health Care coverage

	January 2019	April 2019
Number of Employed Non-Clients	15	15
Number Employed 0-91 Days with Firm	0	0
Number Employed 92-365 Days with Firm	0	0
Number Employed 366+ Days with Firm	15	15
Associated Apple Health Care Clients	29	29
Family Medical/Pregnant Women	0	0
Children's Medical and SCHIP	28	28
New Adult	1	1
Persons with Disabilities	0	0
Other Coverage	0	0
Monthly Medical and MH Expenditures - All Funds	\$5,542	\$5,514
General Fund-Federal	\$3,092	\$3,156
General Fund-State and Other Sources	\$2,450	\$2,358

# **TOTAL**

	January 2019	April 2019
Number of Employed Clients/Non-Clients	41	38
Number Employed 0-91 Days with Firm	1	0
Number Employed 92-365 Days with Firm	2	2
Number Employed 366+ Days with Firm	38	36
Associated Apple Health Care Clients	74	78
Family Medical/Pregnant Women	3	4
Children's Medical and SCHIP	52	55
New Adult	17	17
Persons with Disabilities	1	1
Other Coverage	1	1
Monthly Medical and MH Expenditures - All Funds	\$19,739	\$20,714
General Fund-Federal	\$13,667	\$14,233
General Fund-State and Other Sources	\$6,071	\$6,481





#### 648. DICK'S SPORTING GOODS

### Clients and non-clients with dependents with Apple Health Care coverage, by type of coverage

Associated Apple Health Care clients and estimated medical and mental health expenditures PREPARED BY: DSHS Research and Data Analysis Division, September 2019

### Employed Apple Health Care (AHC) clients and their AHC-covered dependents

	January 2019	April 2019
Number of Employed Clients	33	30
Number Employed 0-91 Days with Firm	6	1
Number Employed 92-365 Days with Firm	7	10
Number Employed 366+ Days with Firm	20	19
Associated Apple Health Care Clients	48	37
Family Medical/Pregnant Women	8	5
Children's Medical and SCHIP	16	10
New Adult	23	21
Persons with Disabilities	1	1
Other Coverage	0	0
Monthly Medical and MH Expenditures - All Funds	\$17,837	\$14,474
General Fund-Federal	\$13,906	\$11,790
General Fund-State and Other Sources	\$3,932	\$2,683

# Non-client individuals with dependents with Apple Health Care coverage

	January 2019	April 2019
Number of Employed Non-Clients	8	8
Number Employed 0-91 Days with Firm	0	0
Number Employed 92-365 Days with Firm	0	1
Number Employed 366+ Days with Firm	8	7
Associated Apple Health Care Clients	11	10
Family Medical/Pregnant Women	0	0
Children's Medical and SCHIP	11	10
New Adult	0	0
Persons with Disabilities	0	0
Other Coverage	0	0
Monthly Medical and MH Expenditures - All Funds	\$2,014	\$1,822
General Fund-Federal	\$1,007	\$937
General Fund-State and Other Sources	\$1,007	\$885

# **TOTAL**

	January 2019	April 2019
Number of Employed Clients/Non-Clients	41	38
Number Employed 0-91 Days with Firm	6	1
Number Employed 92-365 Days with Firm	7	11
Number Employed 366+ Days with Firm	28	26
Associated Apple Health Care Clients	59	47
Family Medical/Pregnant Women	8	5
Children's Medical and SCHIP	27	20
New Adult	23	21
Persons with Disabilities	1	1
Other Coverage	0	0
Monthly Medical and MH Expenditures - All Funds	\$19,852	\$16,296
General Fund-Federal	\$14,913	\$12,727
General Fund-State and Other Sources	\$4,939	\$3,568

#### **648. HOLLANDER INVESTMENTS**

## Clients and non-clients with dependents with Apple Health Care coverage, by type of coverage

Associated Apple Health Care clients and estimated medical and mental health expenditures PREPARED BY: DSHS Research and Data Analysis Division, September 2019

### Employed Apple Health Care (AHC) clients and their AHC-covered dependents

	January 2019	April 2019
Number of Employed Clients	23	22
Number Employed 0-91 Days with Firm	1	2
Number Employed 92-365 Days with Firm	5	6
Number Employed 366+ Days with Firm	17	14
Associated Apple Health Care Clients	66	68
Family Medical/Pregnant Women	3	5
Children's Medical and SCHIP	42	43
New Adult	20	19
Persons with Disabilities	1	1
Other Coverage	0	0
Monthly Medical and MH Expenditures - All Funds	\$18,975	\$19,614
General Fund-Federal	\$13,824	\$13,927
General Fund-State and Other Sources	\$5,151	\$5,687

# Non-client individuals with dependents with Apple Health Care coverage

	January 2019	April 2019
Number of Employed Non-Clients	16	18
Number Employed 0-91 Days with Firm	0	0
Number Employed 92-365 Days with Firm	0	1
Number Employed 366+ Days with Firm	16	17
Associated Apple Health Care Clients	35	45
Family Medical/Pregnant Women	0	0
Children's Medical and SCHIP	34	44
New Adult	1	1
Persons with Disabilities	0	0
Other Coverage	0	0
Monthly Medical and MH Expenditures - All Funds	\$6,547	\$8,378
General Fund-Federal	\$3,855	\$4,771
General Fund-State and Other Sources	\$2,692	\$3,607

# **TOTAL**

	January 2019	April 2019
Number of Employed Clients/Non-Clients	39	40
Number Employed 0-91 Days with Firm	1	2
Number Employed 92-365 Days with Firm	5	7
Number Employed 366+ Days with Firm	33	31
Associated Apple Health Care Clients	101	113
Family Medical/Pregnant Women	3	5
Children's Medical and SCHIP	76	87
New Adult	21	20
Persons with Disabilities	1	1
Other Coverage	0	0
Monthly Medical and MH Expenditures - All Funds	\$25,522	\$27,992
General Fund-Federal	\$17,679	\$18,698
General Fund-State and Other Sources	\$7,843	\$9,295

#### 648. LA PETITE ACADEMY

## Clients and non-clients with dependents with Apple Health Care coverage, by type of coverage

Associated Apple Health Care clients and estimated medical and mental health expenditures PREPARED BY: DSHS Research and Data Analysis Division, September 2019

# Employed Apple Health Care (AHC) clients and their AHC-covered dependents

	January 2019	April 2019
Number of Employed Clients	29	28
Number Employed 0-91 Days with Firm	0	1
Number Employed 92-365 Days with Firm	6	5
Number Employed 366+ Days with Firm	23	22
Associated Apple Health Care Clients	70	63
Family Medical/Pregnant Women	8	8
Children's Medical and SCHIP	40	35
New Adult	22	20
Persons with Disabilities	0	0
Other Coverage	0	0
Monthly Medical and MH Expenditures - All Funds	\$20,885	\$19,065
General Fund-Federal	\$15,239	\$13,895
General Fund-State and Other Sources	\$5,646	\$5,170

# Non-client individuals with dependents with Apple Health Care coverage

	January 2019	April 2019
Number of Employed Non-Clients	9	13
Number Employed 0-91 Days with Firm	0	0
Number Employed 92-365 Days with Firm	0	0
Number Employed 366+ Days with Firm	9	13
Associated Apple Health Care Clients	10	17
Family Medical/Pregnant Women	0	0
Children's Medical and SCHIP	10	17
New Adult	0	0
Persons with Disabilities	0	0
Other Coverage	0	0
Monthly Medical and MH Expenditures - All Funds	\$1,831	\$3,113
General Fund-Federal	\$916	\$1,557
General Fund-State and Other Sources	\$916	\$1,557

# **TOTAL**

	January 2019	April 2019
Number of Employed Clients/Non-Clients	38	41
Number Employed 0-91 Days with Firm	0	1
Number Employed 92-365 Days with Firm	6	5
Number Employed 366+ Days with Firm	32	35
Associated Apple Health Care Clients	80	80
Family Medical/Pregnant Women	8	8
Children's Medical and SCHIP	50	52
New Adult	22	20
Persons with Disabilities	0	0
Other Coverage	0	0
Monthly Medical and MH Expenditures - All Funds	\$22,716	\$22,179
General Fund-Federal	\$16,154	\$15,452
General Fund-State and Other Sources	\$6,562	\$6,727

#### **648. OCEAN BEAUTY SEAFOODS**

## Clients and non-clients with dependents with Apple Health Care coverage, by type of coverage

Associated Apple Health Care clients and estimated medical and mental health expenditures PREPARED BY: DSHS Research and Data Analysis Division, September 2019

### Employed Apple Health Care (AHC) clients and their AHC-covered dependents

	January 2019	April 2019
Number of Employed Clients	19	18
Number Employed 0-91 Days with Firm	2	1
Number Employed 92-365 Days with Firm	3	4
Number Employed 366+ Days with Firm	14	13
Associated Apple Health Care Clients	58	44
Family Medical/Pregnant Women	6	4
Children's Medical and SCHIP	34	24
New Adult	18	15
Persons with Disabilities	0	0
Other Coverage	0	1
Monthly Medical and MH Expenditures - All Funds	\$17,081	\$13,340
General Fund-Federal	\$12,443	\$9,852
General Fund-State and Other Sources	\$4,637	\$3,488

# Non-client individuals with dependents with Apple Health Care coverage

	January 2019	April 2019
Number of Employed Non-Clients	20	22
Number Employed 0-91 Days with Firm	0	0
Number Employed 92-365 Days with Firm	0	0
Number Employed 366+ Days with Firm	20	22
Associated Apple Health Care Clients	34	39
Family Medical/Pregnant Women	0	1
Children's Medical and SCHIP	33	37
New Adult	1	1
Persons with Disabilities	0	0
Other Coverage	0	0
Monthly Medical and MH Expenditures - All Funds	\$6,298	\$7,503
General Fund-Federal	\$3,913	\$4,464
General Fund-State and Other Sources	\$2,385	\$3,040

# **TOTAL**

	January 2019	April 2019
Number of Employed Clients/Non-Clients	39	40
Number Employed 0-91 Days with Firm	2	1
Number Employed 92-365 Days with Firm	3	4
Number Employed 366+ Days with Firm	34	35
Associated Apple Health Care Clients	92	83
Family Medical/Pregnant Women	6	5
Children's Medical and SCHIP	67	61
New Adult	19	16
Persons with Disabilities	0	0
Other Coverage	0	1
Monthly Medical and MH Expenditures - All Funds	\$23,379	\$20,843
General Fund-Federal	\$16,357	\$14,315
General Fund-State and Other Sources	\$7,022	\$6,528

#### 648. PIER 1 IMPORTS

### Clients and non-clients with dependents with Apple Health Care coverage, by type of coverage

Associated Apple Health Care clients and estimated medical and mental health expenditures PREPARED BY: DSHS Research and Data Analysis Division, September 2019

# Employed Apple Health Care (AHC) clients and their AHC-covered dependents

	January 2019	April 2019
Number of Employed Clients	30	26
Number Employed 0-91 Days with Firm	1	1
Number Employed 92-365 Days with Firm	4	2
Number Employed 366+ Days with Firm	25	23
Associated Apple Health Care Clients	52	49
Family Medical/Pregnant Women	3	5
Children's Medical and SCHIP	22	23
New Adult	25	20
Persons with Disabilities	2	0
Other Coverage	0	1
Monthly Medical and MH Expenditures - All Funds	\$18,096	\$15,842
General Fund-Federal	\$14,469	\$12,192
General Fund-State and Other Sources	\$3,627	\$3,650

# Non-client individuals with dependents with Apple Health Care coverage

	January 2019	April 2019
Number of Employed Non-Clients	11	12
Number Employed 0-91 Days with Firm	0	0
Number Employed 92-365 Days with Firm	0	1
Number Employed 366+ Days with Firm	11	11
Associated Apple Health Care Clients	21	24
Family Medical/Pregnant Women	0	0
Children's Medical and SCHIP	21	24
New Adult	0	0
Persons with Disabilities	0	0
Other Coverage	0	0
Monthly Medical and MH Expenditures - All Funds	\$3,752	\$4,301
General Fund-Federal	\$2,137	\$2,411
General Fund-State and Other Sources	\$1,615	\$1,890

# **TOTAL**

	January 2019	April 2019
Number of Employed Clients/Non-Clients	41	38
Number Employed 0-91 Days with Firm	1	1
Number Employed 92-365 Days with Firm	4	3
Number Employed 366+ Days with Firm	36	34
Associated Apple Health Care Clients	73	73
Family Medical/Pregnant Women	3	5
Children's Medical and SCHIP	43	47
New Adult	25	20
Persons with Disabilities	2	0
Other Coverage	0	1
Monthly Medical and MH Expenditures - All Funds	\$21,848	\$20,144
General Fund-Federal	\$16,606	\$14,604
General Fund-State and Other Sources	\$5,243	\$5,540

#### 648. QUIZNO'S SUB

## Clients and non-clients with dependents with Apple Health Care coverage, by type of coverage

Associated Apple Health Care clients and estimated medical and mental health expenditures PREPARED BY: DSHS Research and Data Analysis Division, September 2019

# Employed Apple Health Care (AHC) clients and their AHC-covered dependents

	January 2019	April 2019
Number of Employed Clients	28	26
Number Employed 0-91 Days with Firm	0	0
Number Employed 92-365 Days with Firm	4	3
Number Employed 366+ Days with Firm	24	23
Associated Apple Health Care Clients	40	35
Family Medical/Pregnant Women	6	5
Children's Medical and SCHIP	13	10
New Adult	21	20
Persons with Disabilities	0	0
Other Coverage	0	0
Monthly Medical and MH Expenditures - All Funds	\$14,590	\$13,135
General Fund-Federal	\$11,848	\$10,904
General Fund-State and Other Sources	\$2,742	\$2,231

# Non-client individuals with dependents with Apple Health Care coverage

	January 2019	April 2019
Number of Employed Non-Clients	12	13
Number Employed 0-91 Days with Firm	0	0
Number Employed 92-365 Days with Firm	0	0
Number Employed 366+ Days with Firm	12	13
Associated Apple Health Care Clients	11	11
Family Medical/Pregnant Women	0	0
Children's Medical and SCHIP	11	10
New Adult	0	1
Persons with Disabilities	0	0
Other Coverage	0	0
Monthly Medical and MH Expenditures - All Funds	\$1,986	\$2,255
General Fund-Federal	\$1,071	\$1,422
General Fund-State and Other Sources	\$915	\$832

# **TOTAL**

	January 2019	April 2019
Number of Employed Clients/Non-Clients	40	39
Number Employed 0-91 Days with Firm	0	0
Number Employed 92-365 Days with Firm	4	3
Number Employed 366+ Days with Firm	36	36
Associated Apple Health Care Clients	51	46
Family Medical/Pregnant Women	6	5
Children's Medical and SCHIP	24	20
New Adult	21	21
Persons with Disabilities	0	0
Other Coverage	0	0
Monthly Medical and MH Expenditures - All Funds	\$16,576	\$15,390
General Fund-Federal	\$12,920	\$12,327
General Fund-State and Other Sources	\$3,657	\$3,063

#### 648. SEATTLE CHILDREN'S HOSPITAL

## Clients and non-clients with dependents with Apple Health Care coverage, by type of coverage

Associated Apple Health Care clients and estimated medical and mental health expenditures PREPARED BY: DSHS Research and Data Analysis Division, September 2019

### Employed Apple Health Care (AHC) clients and their AHC-covered dependents

	January 2019	April 2019
Number of Employed Clients	26	22
Number Employed 0-91 Days with Firm	1	0
Number Employed 92-365 Days with Firm	5	4
Number Employed 366+ Days with Firm	20	18
Associated Apple Health Care Clients	67	53
Family Medical/Pregnant Women	15	9
Children's Medical and SCHIP	39	32
New Adult	10	10
Persons with Disabilities	3	2
Other Coverage	0	0
Monthly Medical and MH Expenditures - All Funds	\$19,842	\$14,950
General Fund-Federal	\$11,976	\$9,530
General Fund-State and Other Sources	\$7,866	\$5,420

# Non-client individuals with dependents with Apple Health Care coverage

	January 2019	April 2019
Number of Employed Non-Clients	15	16
Number Employed 0-91 Days with Firm	0	0
Number Employed 92-365 Days with Firm	1	1
Number Employed 366+ Days with Firm	14	15
Associated Apple Health Care Clients	34	37
Family Medical/Pregnant Women	0	0
Children's Medical and SCHIP	34	37
New Adult	0	0
Persons with Disabilities	0	0
Other Coverage	0	0
Monthly Medical and MH Expenditures - All Funds	\$6,208	\$6,767
General Fund-Federal	\$3,156	\$3,409
General Fund-State and Other Sources	\$3,052	\$3,357

# **TOTAL**

	January 2019	April 2019
Number of Employed Clients/Non-Clients	41	38
Number Employed 0-91 Days with Firm	1	0
Number Employed 92-365 Days with Firm	6	5
Number Employed 366+ Days with Firm	34	33
Associated Apple Health Care Clients	101	90
Family Medical/Pregnant Women	15	9
Children's Medical and SCHIP	73	69
New Adult	10	10
Persons with Disabilities	3	2
Other Coverage	0	0
Monthly Medical and MH Expenditures - All Funds	\$26,050	\$21,716
General Fund-Federal	\$15,132	\$12,939
General Fund-State and Other Sources	\$10,918	\$8,777

#### 648. SHORELINE SCHOOL DISTRICT

## Clients and non-clients with dependents with Apple Health Care coverage, by type of coverage

Associated Apple Health Care clients and estimated medical and mental health expenditures PREPARED BY: DSHS Research and Data Analysis Division, September 2019

### Employed Apple Health Care (AHC) clients and their AHC-covered dependents

	January 2019	April 2019
Number of Employed Clients	20	24
Number Employed 0-91 Days with Firm	0	0
Number Employed 92-365 Days with Firm	0	5
Number Employed 366+ Days with Firm	20	19
Associated Apple Health Care Clients	28	35
Family Medical/Pregnant Women	3	2
Children's Medical and SCHIP	9	12
New Adult	16	21
Persons with Disabilities	0	0
Other Coverage	0	0
Monthly Medical and MH Expenditures - All Funds	\$10,237	\$12,591
General Fund-Federal	\$8,588	\$10,849
General Fund-State and Other Sources	\$1,649	\$1,742

# Non-client individuals with dependents with Apple Health Care coverage

	January 2019	April 2019
Number of Employed Non-Clients	17	18
Number Employed 0-91 Days with Firm	0	1
Number Employed 92-365 Days with Firm	0	0
Number Employed 366+ Days with Firm	17	17
Associated Apple Health Care Clients	26	27
Family Medical/Pregnant Women	0	0
Children's Medical and SCHIP	25	26
New Adult	1	1
Persons with Disabilities	0	0
Other Coverage	0	0
Monthly Medical and MH Expenditures - All Funds	\$4,993	\$5,176
General Fund-Federal	\$2,817	\$2,909
General Fund-State and Other Sources	\$2,175	\$2,267

# **TOTAL**

	January 2019	April 2019
Number of Employed Clients/Non-Clients	37	42
Number Employed 0-91 Days with Firm	0	1
Number Employed 92-365 Days with Firm	0	5
Number Employed 366+ Days with Firm	37	36
Associated Apple Health Care Clients	54	62
Family Medical/Pregnant Women	3	2
Children's Medical and SCHIP	34	38
New Adult	17	22
Persons with Disabilities	0	0
Other Coverage	0	0
Monthly Medical and MH Expenditures - All Funds	\$15,230	\$17,767
General Fund-Federal	\$11,405	\$13,758
General Fund-State and Other Sources	\$3,825	\$4,009

#### **648. SKAGIT HORTICULTURE**

# Clients and non-clients with dependents with Apple Health Care coverage, by type of coverage

Associated Apple Health Care clients and estimated medical and mental health expenditures PREPARED BY: DSHS Research and Data Analysis Division, September 2019

# Employed Apple Health Care (AHC) clients and their AHC-covered dependents

	January 2019	April 2019
Number of Employed Clients	18	22
Number Employed 0-91 Days with Firm	0	7
Number Employed 92-365 Days with Firm	15	3
Number Employed 366+ Days with Firm	3	12
Associated Apple Health Care Clients	42	48
Family Medical/Pregnant Women	6	9
Children's Medical and SCHIP	26	31
New Adult	9	8
Persons with Disabilities	1	0
Other Coverage	0	0
Monthly Medical and MH Expenditures - All Funds	\$12,076	\$13,375
General Fund-Federal	\$7,989	\$8,422
General Fund-State and Other Sources	\$4,086	\$4,953

# Non-client individuals with dependents with Apple Health Care coverage

	January 2019	April 2019
Number of Employed Non-Clients	18	21
Number Employed 0-91 Days with Firm	0	4
Number Employed 92-365 Days with Firm	6	4
Number Employed 366+ Days with Firm	12	13
Associated Apple Health Care Clients	32	45
Family Medical/Pregnant Women	0	0
Children's Medical and SCHIP	32	44
New Adult	0	0
Persons with Disabilities	0	1
Other Coverage	0	0
Monthly Medical and MH Expenditures - All Funds	\$5,819	\$8,542
General Fund-Federal	\$2,853	\$4,214
General Fund-State and Other Sources	\$2,966	\$4,328

# **TOTAL**

	January 2019	April 2019
Number of Employed Clients/Non-Clients	36	43
Number Employed 0-91 Days with Firm	0	11
Number Employed 92-365 Days with Firm	21	7
Number Employed 366+ Days with Firm	15	25
Associated Apple Health Care Clients	74	93
Family Medical/Pregnant Women	6	9
Children's Medical and SCHIP	58	75
New Adult	9	8
Persons with Disabilities	1	1
Other Coverage	0	0
Monthly Medical and MH Expenditures - All Funds	\$17,895	\$21,918
General Fund-Federal	\$10,842	\$12,637
General Fund-State and Other Sources	\$7,053	\$9,281

#### 648. SKAMANIA LODGE

### Clients and non-clients with dependents with Apple Health Care coverage, by type of coverage

Associated Apple Health Care clients and estimated medical and mental health expenditures PREPARED BY: DSHS Research and Data Analysis Division, September 2019

# Employed Apple Health Care (AHC) clients and their AHC-covered dependents

	January 2019	April 2019
Number of Employed Clients	34	28
Number Employed 0-91 Days with Firm	6	1
Number Employed 92-365 Days with Firm	12	13
Number Employed 366+ Days with Firm	16	14
Associated Apple Health Care Clients	49	49
Family Medical/Pregnant Women	8	7
Children's Medical and SCHIP	18	21
New Adult	23	21
Persons with Disabilities	0	0
Other Coverage	0	0
Monthly Medical and MH Expenditures - All Funds	\$17,317	\$16,509
General Fund-Federal	\$13,645	\$12,808
General Fund-State and Other Sources	\$3,671	\$3,701

# Non-client individuals with dependents with Apple Health Care coverage

	January 2019	April 2019
Number of Employed Non-Clients	8	9
Number Employed 0-91 Days with Firm	0	0
Number Employed 92-365 Days with Firm	0	1
Number Employed 366+ Days with Firm	8	8
Associated Apple Health Care Clients	8	8
Family Medical/Pregnant Women	0	0
Children's Medical and SCHIP	8	8
New Adult	0	0
Persons with Disabilities	0	0
Other Coverage	0	0
Monthly Medical and MH Expenditures - All Funds	\$1,446	\$1,446
General Fund-Federal	\$775	\$775
General Fund-State and Other Sources	\$671	\$671

# **TOTAL**

	January 2019	April 2019
Number of Employed Clients/Non-Clients	42	37
Number Employed 0-91 Days with Firm	6	1
Number Employed 92-365 Days with Firm	12	14
Number Employed 366+ Days with Firm	24	22
Associated Apple Health Care Clients	57	57
Family Medical/Pregnant Women	8	7
Children's Medical and SCHIP	26	29
New Adult	23	21
Persons with Disabilities	0	0
Other Coverage	0	0
Monthly Medical and MH Expenditures - All Funds	\$18,763	\$17,955
General Fund-Federal	\$14,421	\$13,583
General Fund-State and Other Sources	\$4,342	\$4,372

#### 648. WESTPORT SHIPYARD

## Clients and non-clients with dependents with Apple Health Care coverage, by type of coverage

Associated Apple Health Care clients and estimated medical and mental health expenditures PREPARED BY: DSHS Research and Data Analysis Division, September 2019

### Employed Apple Health Care (AHC) clients and their AHC-covered dependents

	January 2019	April 2019
Number of Employed Clients	11	9
Number Employed 0-91 Days with Firm	1	0
Number Employed 92-365 Days with Firm	2	2
Number Employed 366+ Days with Firm	8	7
Associated Apple Health Care Clients	29	23
Family Medical/Pregnant Women	2	1
Children's Medical and SCHIP	15	12
New Adult	12	10
Persons with Disabilities	0	0
Other Coverage	0	0
Monthly Medical and MH Expenditures - All Funds	\$9,259	\$7,169
General Fund-Federal	\$7,231	\$5,753
General Fund-State and Other Sources	\$2,027	\$1,416

# Non-client individuals with dependents with Apple Health Care coverage

	January 2019	April 2019
Number of Employed Non-Clients	29	30
Number Employed 0-91 Days with Firm	0	0
Number Employed 92-365 Days with Firm	0	0
Number Employed 366+ Days with Firm	29	30
Associated Apple Health Care Clients	61	62
Family Medical/Pregnant Women	0	0
Children's Medical and SCHIP	61	62
New Adult	0	0
Persons with Disabilities	0	0
Other Coverage	0	0
Monthly Medical and MH Expenditures - All Funds	\$10,789	\$10,962
General Fund-Federal	\$6,115	\$6,228
General Fund-State and Other Sources	\$4,674	\$4,735

# **TOTAL**

	January 2019	April 2019
Number of Employed Clients/Non-Clients	40	39
Number Employed 0-91 Days with Firm	1	0
Number Employed 92-365 Days with Firm	2	2
Number Employed 366+ Days with Firm	37	37
Associated Apple Health Care Clients	90	85
Family Medical/Pregnant Women	2	1
Children's Medical and SCHIP	76	74
New Adult	12	10
Persons with Disabilities	0	0
Other Coverage	0	0
Monthly Medical and MH Expenditures - All Funds	\$20,047	\$18,131
General Fund-Federal	\$13,346	\$11,980
General Fund-State and Other Sources	\$6,701	\$6,151

#### 661. AMERICAN MEDICAL RESPONSE INC

# Clients and non-clients with dependents with Apple Health Care coverage, by type of coverage

Associated Apple Health Care clients and estimated medical and mental health expenditures PREPARED BY: DSHS Research and Data Analysis Division, September 2019

### Employed Apple Health Care (AHC) clients and their AHC-covered dependents

	January 2019	April 2019
Number of Employed Clients	18	20
Number Employed 0-91 Days with Firm	0	2
Number Employed 92-365 Days with Firm	5	4
Number Employed 366+ Days with Firm	13	14
Associated Apple Health Care Clients	66	60
Family Medical/Pregnant Women	11	9
Children's Medical and SCHIP	40	33
New Adult	15	18
Persons with Disabilities	0	0
Other Coverage	0	0
Monthly Medical and MH Expenditures - All Funds	\$19,093	\$18,259
General Fund-Federal	\$12,799	\$13,032
General Fund-State and Other Sources	\$6,294	\$5,227

# Non-client individuals with dependents with Apple Health Care coverage

	January 2019	April 2019
Number of Employed Non-Clients	19	21
Number Employed 0-91 Days with Firm	0	1
Number Employed 92-365 Days with Firm	1	1
Number Employed 366+ Days with Firm	18	19
Associated Apple Health Care Clients	32	40
Family Medical/Pregnant Women	1	2
Children's Medical and SCHIP	30	37
New Adult	1	1
Persons with Disabilities	0	0
Other Coverage	0	0
Monthly Medical and MH Expenditures - All Funds	\$6,381	\$8,107
General Fund-Federal	\$3,459	\$4,349
General Fund-State and Other Sources	\$2,921	\$3,759

# **TOTAL**

	January 2019	April 2019
Number of Employed Clients/Non-Clients	37	41
Number Employed 0-91 Days with Firm	0	3
Number Employed 92-365 Days with Firm	6	5
Number Employed 366+ Days with Firm	31	33
Associated Apple Health Care Clients	98	100
Family Medical/Pregnant Women	12	11
Children's Medical and SCHIP	70	70
New Adult	16	19
Persons with Disabilities	0	0
Other Coverage	0	0
Monthly Medical and MH Expenditures - All Funds	\$25,474	\$26,366
General Fund-Federal	\$16,258	\$17,381
General Fund-State and Other Sources	\$9,216	\$8,985

#### 661. CODY STAFFING

## Clients and non-clients with dependents with Apple Health Care coverage, by type of coverage

Associated Apple Health Care clients and estimated medical and mental health expenditures PREPARED BY: DSHS Research and Data Analysis Division, September 2019

# Employed Apple Health Care (AHC) clients and their AHC-covered dependents

	January 2019	April 2019
Number of Employed Clients	24	23
Number Employed 0-91 Days with Firm	4	2
Number Employed 92-365 Days with Firm	7	10
Number Employed 366+ Days with Firm	13	11
Associated Apple Health Care Clients	47	55
Family Medical/Pregnant Women	7	9
Children's Medical and SCHIP	25	30
New Adult	15	16
Persons with Disabilities	0	0
Other Coverage	0	0
Monthly Medical and MH Expenditures - All Funds	\$14,531	\$16,806
General Fund-Federal	\$10,518	\$11,872
General Fund-State and Other Sources	\$4,013	\$4,934

# Non-client individuals with dependents with Apple Health Care coverage

	January 2019	April 2019
Number of Employed Non-Clients	16	15
Number Employed 0-91 Days with Firm	2	0
Number Employed 92-365 Days with Firm	2	4
Number Employed 366+ Days with Firm	12	11
Associated Apple Health Care Clients	33	31
Family Medical/Pregnant Women	0	0
Children's Medical and SCHIP	31	29
New Adult	2	2
Persons with Disabilities	0	0
Other Coverage	0	0
Monthly Medical and MH Expenditures - All Funds	\$6,530	\$6,173
General Fund-Federal	\$3,668	\$3,463
General Fund-State and Other Sources	\$2,862	\$2,710

# **TOTAL**

	January 2019	April 2019
Number of Employed Clients/Non-Clients	40	38
Number Employed 0-91 Days with Firm	6	2
Number Employed 92-365 Days with Firm	9	14
Number Employed 366+ Days with Firm	25	22
Associated Apple Health Care Clients	80	86
Family Medical/Pregnant Women	7	9
Children's Medical and SCHIP	56	59
New Adult	17	18
Persons with Disabilities	0	0
Other Coverage	0	0
Monthly Medical and MH Expenditures - All Funds	\$21,061	\$22,979
General Fund-Federal	\$14,186	\$15,336
General Fund-State and Other Sources	\$6,875	\$7,643

#### 661. DURHAM SCHOOL SERVICES

## Clients and non-clients with dependents with Apple Health Care coverage, by type of coverage

Associated Apple Health Care clients and estimated medical and mental health expenditures PREPARED BY: DSHS Research and Data Analysis Division, September 2019

# Employed Apple Health Care (AHC) clients and their AHC-covered dependents

	January 2019	April 2019
Number of Employed Clients	23	24
Number Employed 0-91 Days with Firm	2	1
Number Employed 92-365 Days with Firm	5	6
Number Employed 366+ Days with Firm	16	17
Associated Apple Health Care Clients	51	48
Family Medical/Pregnant Women	2	3
Children's Medical and SCHIP	24	19
New Adult	22	23
Persons with Disabilities	3	3
Other Coverage	0	0
Monthly Medical and MH Expenditures - All Funds	\$17,902	\$17,530
General Fund-Federal	\$13,721	\$13,752
General Fund-State and Other Sources	\$4,181	\$3,778

# Non-client individuals with dependents with Apple Health Care coverage

	January 2019	April 2019
Number of Employed Non-Clients	15	16
Number Employed 0-91 Days with Firm	0	0
Number Employed 92-365 Days with Firm	2	2
Number Employed 366+ Days with Firm	13	14
Associated Apple Health Care Clients	23	22
Family Medical/Pregnant Women	1	1
Children's Medical and SCHIP	21	21
New Adult	1	0
Persons with Disabilities	0	0
Other Coverage	0	0
Monthly Medical and MH Expenditures - All Funds	\$4,686	\$4,234
General Fund-Federal	\$2,742	\$2,299
General Fund-State and Other Sources	\$1,944	\$1,935

# **TOTAL**

	January 2019	April 2019
Number of Employed Clients/Non-Clients	38	40
Number Employed 0-91 Days with Firm	2	1
Number Employed 92-365 Days with Firm	7	8
Number Employed 366+ Days with Firm	29	31
Associated Apple Health Care Clients	74	70
Family Medical/Pregnant Women	3	4
Children's Medical and SCHIP	45	40
New Adult	23	23
Persons with Disabilities	3	3
Other Coverage	0	0
Monthly Medical and MH Expenditures - All Funds	\$22,588	\$21,764
General Fund-Federal	\$16,463	\$16,052
General Fund-State and Other Sources	\$6,124	\$5,713

#### **661. HANNAH MOTORS**

### Clients and non-clients with dependents with Apple Health Care coverage, by type of coverage

Associated Apple Health Care clients and estimated medical and mental health expenditures PREPARED BY: DSHS Research and Data Analysis Division, September 2019

# Employed Apple Health Care (AHC) clients and their AHC-covered dependents

	January 2019	April 2019
Number of Employed Clients	17	14
Number Employed 0-91 Days with Firm	2	0
Number Employed 92-365 Days with Firm	1	2
Number Employed 366+ Days with Firm	14	12
Associated Apple Health Care Clients	54	35
Family Medical/Pregnant Women	9	6
Children's Medical and SCHIP	31	17
New Adult	13	11
Persons with Disabilities	1	1
Other Coverage	0	0
Monthly Medical and MH Expenditures - All Funds	\$16,521	\$11,692
General Fund-Federal	\$11,079	\$8,231
General Fund-State and Other Sources	\$5,442	\$3,461

# Non-client individuals with dependents with Apple Health Care coverage

	January 2019	April 2019
Number of Employed Non-Clients	24	23
Number Employed 0-91 Days with Firm	0	1
Number Employed 92-365 Days with Firm	2	0
Number Employed 366+ Days with Firm	22	22
Associated Apple Health Care Clients	53	59
Family Medical/Pregnant Women	0	0
Children's Medical and SCHIP	51	58
New Adult	1	0
Persons with Disabilities	1	1
Other Coverage	0	0
Monthly Medical and MH Expenditures - All Funds	\$10,497	\$11,355
General Fund-Federal	\$5,799	\$5,934
General Fund-State and Other Sources	\$4,697	\$5,422

# **TOTAL**

	January 2019	April 2019
Number of Employed Clients/Non-Clients	41	37
Number Employed 0-91 Days with Firm	2	1
Number Employed 92-365 Days with Firm	3	2
Number Employed 366+ Days with Firm	36	34
Associated Apple Health Care Clients	107	94
Family Medical/Pregnant Women	9	6
Children's Medical and SCHIP	82	75
New Adult	14	11
Persons with Disabilities	2	2
Other Coverage	0	0
Monthly Medical and MH Expenditures - All Funds	\$27,018	\$23,047
General Fund-Federal	\$16,879	\$14,165
General Fund-State and Other Sources	\$10,139	\$8,882

#### 661. HUMANIX

## Clients and non-clients with dependents with Apple Health Care coverage, by type of coverage

Associated Apple Health Care clients and estimated medical and mental health expenditures PREPARED BY: DSHS Research and Data Analysis Division, September 2019

# Employed Apple Health Care (AHC) clients and their AHC-covered dependents

	January 2019	April 2019
Number of Employed Clients	31	23
Number Employed 0-91 Days with Firm	6	4
Number Employed 92-365 Days with Firm	12	6
Number Employed 366+ Days with Firm	13	13
Associated Apple Health Care Clients	61	44
Family Medical/Pregnant Women	11	5
Children's Medical and SCHIP	26	17
New Adult	23	21
Persons with Disabilities	1	1
Other Coverage	0	0
Monthly Medical and MH Expenditures - All Funds	\$21,030	\$15,756
General Fund-Federal	\$15,502	\$12,431
General Fund-State and Other Sources	\$5,528	\$3,324

# Non-client individuals with dependents with Apple Health Care coverage

	January 2019	April 2019
Number of Employed Non-Clients	12	12
Number Employed 0-91 Days with Firm	0	0
Number Employed 92-365 Days with Firm	3	2
Number Employed 366+ Days with Firm	9	10
Associated Apple Health Care Clients	24	20
Family Medical/Pregnant Women	1	1
Children's Medical and SCHIP	22	19
New Adult	1	0
Persons with Disabilities	0	0
Other Coverage	0	0
Monthly Medical and MH Expenditures - All Funds	\$4,856	\$3,896
General Fund-Federal	\$2,692	\$2,052
General Fund-State and Other Sources	\$2,164	\$1,844

# **TOTAL**

	January 2019	April 2019
Number of Employed Clients/Non-Clients	43	35
Number Employed 0-91 Days with Firm	6	4
Number Employed 92-365 Days with Firm	15	8
Number Employed 366+ Days with Firm	22	23
Associated Apple Health Care Clients	85	64
Family Medical/Pregnant Women	12	6
Children's Medical and SCHIP	48	36
New Adult	24	21
Persons with Disabilities	1	1
Other Coverage	0	0
Monthly Medical and MH Expenditures - All Funds	\$25,886	\$19,652
General Fund-Federal	\$18,194	\$14,483
General Fund-State and Other Sources	\$7,692	\$5,168

#### 661. K-L MANUFACTURING CO INC

## Clients and non-clients with dependents with Apple Health Care coverage, by type of coverage

Associated Apple Health Care clients and estimated medical and mental health expenditures PREPARED BY: DSHS Research and Data Analysis Division, September 2019

### Employed Apple Health Care (AHC) clients and their AHC-covered dependents

	January 2019	April 2019
Number of Employed Clients	27	21
Number Employed 0-91 Days with Firm	3	0
Number Employed 92-365 Days with Firm	9	7
Number Employed 366+ Days with Firm	15	14
Associated Apple Health Care Clients	67	66
Family Medical/Pregnant Women	8	10
Children's Medical and SCHIP	34	36
New Adult	25	20
Persons with Disabilities	0	0
Other Coverage	0	0
Monthly Medical and MH Expenditures - All Funds	\$21,150	\$20,166
General Fund-Federal	\$15,996	\$14,419
General Fund-State and Other Sources	\$5,154	\$5,746

# Non-client individuals with dependents with Apple Health Care coverage

	January 2019	April 2019
Number of Employed Non-Clients	16	14
Number Employed 0-91 Days with Firm	0	0
Number Employed 92-365 Days with Firm	2	3
Number Employed 366+ Days with Firm	14	11
Associated Apple Health Care Clients	19	18
Family Medical/Pregnant Women	0	0
Children's Medical and SCHIP	17	16
New Adult	2	2
Persons with Disabilities	0	0
Other Coverage	0	0
Monthly Medical and MH Expenditures - All Funds	\$3,970	\$3,805
General Fund-Federal	\$2,549	\$2,415
General Fund-State and Other Sources	\$1,421	\$1,391

# **TOTAL**

	January 2019	April 2019
Number of Employed Clients/Non-Clients	43	35
Number Employed 0-91 Days with Firm	3	0
Number Employed 92-365 Days with Firm	11	10
Number Employed 366+ Days with Firm	29	25
Associated Apple Health Care Clients	86	84
Family Medical/Pregnant Women	8	10
Children's Medical and SCHIP	51	52
New Adult	27	22
Persons with Disabilities	0	0
Other Coverage	0	0
Monthly Medical and MH Expenditures - All Funds	\$25,120	\$23,971
General Fund-Federal	\$18,545	\$16,834
General Fund-State and Other Sources	\$6,575	\$7,137

#### **661. MANAGEMENT SERVICES**

## Clients and non-clients with dependents with Apple Health Care coverage, by type of coverage

Associated Apple Health Care clients and estimated medical and mental health expenditures PREPARED BY: DSHS Research and Data Analysis Division, September 2019

### Employed Apple Health Care (AHC) clients and their AHC-covered dependents

	January 2019	April 2019
Number of Employed Clients	27	24
Number Employed 0-91 Days with Firm	0	0
Number Employed 92-365 Days with Firm	3	3
Number Employed 366+ Days with Firm	24	21
Associated Apple Health Care Clients	48	40
Family Medical/Pregnant Women	6	4
Children's Medical and SCHIP	21	18
New Adult	19	16
Persons with Disabilities	1	1
Other Coverage	1	1
Monthly Medical and MH Expenditures - All Funds	\$16,365	\$13,553
General Fund-Federal	\$12,237	\$10,180
General Fund-State and Other Sources	\$4,128	\$3,373

# Non-client individuals with dependents with Apple Health Care coverage

	January 2019	April 2019
Number of Employed Non-Clients	13	14
Number Employed 0-91 Days with Firm	0	0
Number Employed 92-365 Days with Firm	1	1
Number Employed 366+ Days with Firm	12	13
Associated Apple Health Care Clients	13	16
Family Medical/Pregnant Women	0	0
Children's Medical and SCHIP	13	16
New Adult	0	0
Persons with Disabilities	0	0
Other Coverage	0	0
Monthly Medical and MH Expenditures - All Funds	\$2,293	\$2,842
General Fund-Federal	\$1,220	\$1,495
General Fund-State and Other Sources	\$1,073	\$1,347

# **TOTAL**

	January 2019	April 2019
Number of Employed Clients/Non-Clients	40	38
Number Employed 0-91 Days with Firm	0	0
Number Employed 92-365 Days with Firm	4	4
Number Employed 366+ Days with Firm	36	34
Associated Apple Health Care Clients	61	56
Family Medical/Pregnant Women	6	4
Children's Medical and SCHIP	34	34
New Adult	19	16
Persons with Disabilities	1	1
Other Coverage	1	1
Monthly Medical and MH Expenditures - All Funds	\$18,658	\$16,395
General Fund-Federal	\$13,457	\$11,675
General Fund-State and Other Sources	\$5,201	\$4,720

#### 661. REPUBLIC PARKING

## Clients and non-clients with dependents with Apple Health Care coverage, by type of coverage

Associated Apple Health Care clients and estimated medical and mental health expenditures PREPARED BY: DSHS Research and Data Analysis Division, September 2019

# Employed Apple Health Care (AHC) clients and their AHC-covered dependents

	January 2019	April 2019
Number of Employed Clients	16	20
Number Employed 0-91 Days with Firm	0	2
Number Employed 92-365 Days with Firm	1	2
Number Employed 366+ Days with Firm	15	16
Associated Apple Health Care Clients	36	41
Family Medical/Pregnant Women	3	3
Children's Medical and SCHIP	20	21
New Adult	12	15
Persons with Disabilities	1	2
Other Coverage	0	0
Monthly Medical and MH Expenditures - All Funds	\$11,332	\$13,757
General Fund-Federal	\$8,268	\$10,131
General Fund-State and Other Sources	\$3,064	\$3,626

# Non-client individuals with dependents with Apple Health Care coverage

	January 2019	April 2019
Number of Employed Non-Clients	22	20
Number Employed 0-91 Days with Firm	0	0
Number Employed 92-365 Days with Firm	0	0
Number Employed 366+ Days with Firm	22	20
Associated Apple Health Care Clients	34	31
Family Medical/Pregnant Women	0	0
Children's Medical and SCHIP	34	31
New Adult	0	0
Persons with Disabilities	0	0
Other Coverage	0	0
Monthly Medical and MH Expenditures - All Funds	\$6,114	\$5,574
General Fund-Federal	\$3,370	\$3,074
General Fund-State and Other Sources	\$2,744	\$2,500

# **TOTAL**

	January 2019	April 2019
Number of Employed Clients/Non-Clients	38	40
Number Employed 0-91 Days with Firm	0	2
Number Employed 92-365 Days with Firm	1	2
Number Employed 366+ Days with Firm	37	36
Associated Apple Health Care Clients	70	72
Family Medical/Pregnant Women	3	3
Children's Medical and SCHIP	54	52
New Adult	12	15
Persons with Disabilities	1	2
Other Coverage	0	0
Monthly Medical and MH Expenditures - All Funds	\$17,446	\$19,331
General Fund-Federal	\$11,638	\$13,205
General Fund-State and Other Sources	\$5,808	\$6,127

#### 661. SELAH SCHOOL DISTRICT

## Clients and non-clients with dependents with Apple Health Care coverage, by type of coverage

Associated Apple Health Care clients and estimated medical and mental health expenditures PREPARED BY: DSHS Research and Data Analysis Division, September 2019

### Employed Apple Health Care (AHC) clients and their AHC-covered dependents

	January 2019	April 2019
Number of Employed Clients	20	23
Number Employed 0-91 Days with Firm	0	0
Number Employed 92-365 Days with Firm	3	7
Number Employed 366+ Days with Firm	17	16
Associated Apple Health Care Clients	51	64
Family Medical/Pregnant Women	4	10
Children's Medical and SCHIP	32	41
New Adult	15	13
Persons with Disabilities	0	0
Other Coverage	0	0
Monthly Medical and MH Expenditures - All Funds	\$14,451	\$17,919
General Fund-Federal	\$10,478	\$11,778
General Fund-State and Other Sources	\$3,973	\$6,141

# Non-client individuals with dependents with Apple Health Care coverage

	January 2019	April 2019
Number of Employed Non-Clients	18	17
Number Employed 0-91 Days with Firm	0	0
Number Employed 92-365 Days with Firm	1	0
Number Employed 366+ Days with Firm	17	17
Associated Apple Health Care Clients	34	34
Family Medical/Pregnant Women	1	1
Children's Medical and SCHIP	32	32
New Adult	1	1
Persons with Disabilities	0	0
Other Coverage	0	0
Monthly Medical and MH Expenditures - All Funds	\$6,756	\$6,756
General Fund-Federal	\$3,621	\$3,621
General Fund-State and Other Sources	\$3,135	\$3,135

# **TOTAL**

	January 2019	April 2019
Number of Employed Clients/Non-Clients	38	40
Number Employed 0-91 Days with Firm	0	0
Number Employed 92-365 Days with Firm	4	7
Number Employed 366+ Days with Firm	34	33
Associated Apple Health Care Clients	85	98
Family Medical/Pregnant Women	5	11
Children's Medical and SCHIP	64	73
New Adult	16	14
Persons with Disabilities	0	0
Other Coverage	0	0
Monthly Medical and MH Expenditures - All Funds	\$21,208	\$24,676
General Fund-Federal	\$14,099	\$15,399
General Fund-State and Other Sources	\$7,109	\$9,276

#### 661. SUNRISE SENIOR LIVING

## Clients and non-clients with dependents with Apple Health Care coverage, by type of coverage

Associated Apple Health Care clients and estimated medical and mental health expenditures PREPARED BY: DSHS Research and Data Analysis Division, September 2019

# Employed Apple Health Care (AHC) clients and their AHC-covered dependents

	January 2019	April 2019
Number of Employed Clients	19	22
Number Employed 0-91 Days with Firm	1	1
Number Employed 92-365 Days with Firm	7	6
Number Employed 366+ Days with Firm	11	15
Associated Apple Health Care Clients	47	54
Family Medical/Pregnant Women	5	4
Children's Medical and SCHIP	25	32
New Adult	17	18
Persons with Disabilities	0	0
Other Coverage	0	0
Monthly Medical and MH Expenditures - All Funds	\$14,444	\$15,807
General Fund-Federal	\$10,795	\$11,806
General Fund-State and Other Sources	\$3,650	\$4,000

# Non-client individuals with dependents with Apple Health Care coverage

	January 2019	April 2019
Number of Employed Non-Clients	19	18
Number Employed 0-91 Days with Firm	0	0
Number Employed 92-365 Days with Firm	2	2
Number Employed 366+ Days with Firm	17	16
Associated Apple Health Care Clients	36	36
Family Medical/Pregnant Women	0	0
Children's Medical and SCHIP	35	35
New Adult	0	0
Persons with Disabilities	0	0
Other Coverage	1	1
Monthly Medical and MH Expenditures - All Funds	\$6,641	\$6,632
General Fund-Federal	\$3,589	\$3,610
General Fund-State and Other Sources	\$3,052	\$3,022

# **TOTAL**

	January 2019	April 2019
Number of Employed Clients/Non-Clients	38	40
Number Employed 0-91 Days with Firm	1	1
Number Employed 92-365 Days with Firm	9	8
Number Employed 366+ Days with Firm	28	31
Associated Apple Health Care Clients	83	90
Family Medical/Pregnant Women	5	4
Children's Medical and SCHIP	60	67
New Adult	17	18
Persons with Disabilities	0	0
Other Coverage	1	1
Monthly Medical and MH Expenditures - All Funds	\$21,086	\$22,439
General Fund-Federal	\$14,384	\$15,416
General Fund-State and Other Sources	\$6,702	\$7,022

#### **661. TRIUMPH TREATMENT**

# Clients and non-clients with dependents with Apple Health Care coverage, by type of coverage

Associated Apple Health Care clients and estimated medical and mental health expenditures PREPARED BY: DSHS Research and Data Analysis Division, September 2019

# Employed Apple Health Care (AHC) clients and their AHC-covered dependents

	January 2019	April 2019
Number of Employed Clients	20	18
Number Employed 0-91 Days with Firm	2	2
Number Employed 92-365 Days with Firm	5	5
Number Employed 366+ Days with Firm	13	11
Associated Apple Health Care Clients	61	53
Family Medical/Pregnant Women	4	6
Children's Medical and SCHIP	43	37
New Adult	14	9
Persons with Disabilities	0	1
Other Coverage	0	0
Monthly Medical and MH Expenditures - All Funds	\$16,014	\$14,451
General Fund-Federal	\$11,043	\$9,177
General Fund-State and Other Sources	\$4,972	\$5,274

# Non-client individuals with dependents with Apple Health Care coverage

	January 2019	April 2019
Number of Employed Non-Clients	19	21
Number Employed 0-91 Days with Firm	1	1
Number Employed 92-365 Days with Firm	1	0
Number Employed 366+ Days with Firm	17	20
Associated Apple Health Care Clients	34	37
Family Medical/Pregnant Women	0	0
Children's Medical and SCHIP	33	36
New Adult	1	1
Persons with Disabilities	0	0
Other Coverage	0	0
Monthly Medical and MH Expenditures - All Funds	\$6,458	\$7,007
General Fund-Federal	\$3,550	\$3,825
General Fund-State and Other Sources	\$2,908	\$3,182

# **TOTAL**

	January 2019	April 2019
Number of Employed Clients/Non-Clients	39	39
Number Employed 0-91 Days with Firm	3	3
Number Employed 92-365 Days with Firm	6	5
Number Employed 366+ Days with Firm	30	31
Associated Apple Health Care Clients	95	90
Family Medical/Pregnant Women	4	6
Children's Medical and SCHIP	76	73
New Adult	15	10
Persons with Disabilities	0	1
Other Coverage	0	0
Monthly Medical and MH Expenditures - All Funds	\$22,472	\$21,459
General Fund-Federal	\$14,593	\$13,002
General Fund-State and Other Sources	\$7,879	\$8,457

#### 661. WENATCHEE VALLEY COLLEGE

### Clients and non-clients with dependents with Apple Health Care coverage, by type of coverage

Associated Apple Health Care clients and estimated medical and mental health expenditures PREPARED BY: DSHS Research and Data Analysis Division, September 2019

### Employed Apple Health Care (AHC) clients and their AHC-covered dependents

	January 2019	April 2019
Number of Employed Clients	29	27
Number Employed 0-91 Days with Firm	2	1
Number Employed 92-365 Days with Firm	15	11
Number Employed 366+ Days with Firm	12	15
Associated Apple Health Care Clients	53	44
Family Medical/Pregnant Women	9	5
Children's Medical and SCHIP	25	19
New Adult	19	20
Persons with Disabilities	0	0
Other Coverage	0	0
Monthly Medical and MH Expenditures - All Funds	\$17,246	\$14,783
General Fund-Federal	\$12,742	\$11,728
General Fund-State and Other Sources	\$4,503	\$3,055

# Non-client individuals with dependents with Apple Health Care coverage

	January 2019	April 2019
Number of Employed Non-Clients	11	11
Number Employed 0-91 Days with Firm	0	0
Number Employed 92-365 Days with Firm	0	0
Number Employed 366+ Days with Firm	11	11
Associated Apple Health Care Clients	12	12
Family Medical/Pregnant Women	1	1
Children's Medical and SCHIP	11	11
New Adult	0	0
Persons with Disabilities	0	0
Other Coverage	0	0
Monthly Medical and MH Expenditures - All Funds	\$2,450	\$2,450
General Fund-Federal	\$1,277	\$1,277
General Fund-State and Other Sources	\$1,173	\$1,173

# **TOTAL**

	January 2019	April 2019
Number of Employed Clients/Non-Clients	40	38
Number Employed 0-91 Days with Firm	2	1
Number Employed 92-365 Days with Firm	15	11
Number Employed 366+ Days with Firm	23	26
Associated Apple Health Care Clients	65	56
Family Medical/Pregnant Women	10	6
Children's Medical and SCHIP	36	30
New Adult	19	20
Persons with Disabilities	0	0
Other Coverage	0	0
Monthly Medical and MH Expenditures - All Funds	\$19,695	\$17,233
General Fund-Federal	\$14,019	\$13,005
General Fund-State and Other Sources	\$5,676	\$4,228

#### **673. ALKI BAKERY**

## Clients and non-clients with dependents with Apple Health Care coverage, by type of coverage

Associated Apple Health Care clients and estimated medical and mental health expenditures PREPARED BY: DSHS Research and Data Analysis Division, September 2019

# Employed Apple Health Care (AHC) clients and their AHC-covered dependents

	January 2019	April 2019
Number of Employed Clients	24	27
Number Employed 0-91 Days with Firm	1	2
Number Employed 92-365 Days with Firm	7	6
Number Employed 366+ Days with Firm	16	19
Associated Apple Health Care Clients	84	72
Family Medical/Pregnant Women	8	8
Children's Medical and SCHIP	55	44
New Adult	21	20
Persons with Disabilities	0	0
Other Coverage	0	0
Monthly Medical and MH Expenditures - All Funds	\$23,189	\$20,723
General Fund-Federal	\$16,148	\$14,698
General Fund-State and Other Sources	\$7,041	\$6,025

# Non-client individuals with dependents with Apple Health Care coverage

	January 2019	April 2019
Number of Employed Non-Clients	14	12
Number Employed 0-91 Days with Firm	0	1
Number Employed 92-365 Days with Firm	2	2
Number Employed 366+ Days with Firm	12	9
Associated Apple Health Care Clients	21	15
Family Medical/Pregnant Women	0	0
Children's Medical and SCHIP	21	15
New Adult	0	0
Persons with Disabilities	0	0
Other Coverage	0	0
Monthly Medical and MH Expenditures - All Funds	\$3,776	\$2,719
General Fund-Federal	\$1,910	\$1,438
General Fund-State and Other Sources	\$1,867	\$1,281

# **TOTAL**

	January 2019	April 2019
Number of Employed Clients/Non-Clients	38	39
Number Employed 0-91 Days with Firm	1	3
Number Employed 92-365 Days with Firm	9	8
Number Employed 366+ Days with Firm	28	28
Associated Apple Health Care Clients	105	87
Family Medical/Pregnant Women	8	8
Children's Medical and SCHIP	76	59
New Adult	21	20
Persons with Disabilities	0	0
Other Coverage	0	0
Monthly Medical and MH Expenditures - All Funds	\$26,966	\$23,442
General Fund-Federal	\$18,058	\$16,136
General Fund-State and Other Sources	\$8,908	\$7,306

#### **673. AMERICAN WORKFORCE GROUP**

### Clients and non-clients with dependents with Apple Health Care coverage, by type of coverage

Associated Apple Health Care clients and estimated medical and mental health expenditures PREPARED BY: DSHS Research and Data Analysis Division, September 2019

### Employed Apple Health Care (AHC) clients and their AHC-covered dependents

	January 2019	April 2019
Number of Employed Clients	31	31
Number Employed 0-91 Days with Firm	6	6
Number Employed 92-365 Days with Firm	17	16
Number Employed 366+ Days with Firm	8	9
Associated Apple Health Care Clients	54	55
Family Medical/Pregnant Women	6	6
Children's Medical and SCHIP	20	20
New Adult	27	28
Persons with Disabilities	1	1
Other Coverage	0	0
Monthly Medical and MH Expenditures - All Funds	\$19,469	\$19,921
General Fund-Federal	\$15,589	\$16,032
General Fund-State and Other Sources	\$3,880	\$3,889

# Non-client individuals with dependents with Apple Health Care coverage

	January 2019	April 2019
Number of Employed Non-Clients	6	9
Number Employed 0-91 Days with Firm	2	2
Number Employed 92-365 Days with Firm	1	0
Number Employed 366+ Days with Firm	3	7
Associated Apple Health Care Clients	7	13
Family Medical/Pregnant Women	0	0
Children's Medical and SCHIP	7	13
New Adult	0	0
Persons with Disabilities	0	0
Other Coverage	0	0
Monthly Medical and MH Expenditures - All Funds	\$1,273	\$2,371
General Fund-Federal	\$662	\$1,212
General Fund-State and Other Sources	\$610	\$1,160

# **TOTAL**

	January 2019	April 2019
Number of Employed Clients/Non-Clients	37	40
Number Employed 0-91 Days with Firm	8	8
Number Employed 92-365 Days with Firm	18	16
Number Employed 366+ Days with Firm	11	16
Associated Apple Health Care Clients	61	68
Family Medical/Pregnant Women	6	6
Children's Medical and SCHIP	27	33
New Adult	27	28
Persons with Disabilities	1	1
Other Coverage	0	0
Monthly Medical and MH Expenditures - All Funds	\$20,742	\$22,292
General Fund-Federal	\$16,251	\$17,243
General Fund-State and Other Sources	\$4,490	\$5,049

#### **673. CASH AMERICA**

## Clients and non-clients with dependents with Apple Health Care coverage, by type of coverage

Associated Apple Health Care clients and estimated medical and mental health expenditures PREPARED BY: DSHS Research and Data Analysis Division, September 2019

# Employed Apple Health Care (AHC) clients and their AHC-covered dependents

	January 2019	April 2019
Number of Employed Clients	23	17
Number Employed 0-91 Days with Firm	0	0
Number Employed 92-365 Days with Firm	4	0
Number Employed 366+ Days with Firm	19	17
Associated Apple Health Care Clients	50	31
Family Medical/Pregnant Women	7	4
Children's Medical and SCHIP	26	13
New Adult	17	14
Persons with Disabilities	0	0
Other Coverage	0	0
Monthly Medical and MH Expenditures - All Funds	\$15,618	\$10,520
General Fund-Federal	\$11,495	\$8,296
General Fund-State and Other Sources	\$4,123	\$2,224

# Non-client individuals with dependents with Apple Health Care coverage

	January 2019	April 2019
Number of Employed Non-Clients	18	19
Number Employed 0-91 Days with Firm	0	0
Number Employed 92-365 Days with Firm	1	1
Number Employed 366+ Days with Firm	17	18
Associated Apple Health Care Clients	28	33
Family Medical/Pregnant Women	2	2
Children's Medical and SCHIP	25	30
New Adult	1	1
Persons with Disabilities	0	0
Other Coverage	0	0
Monthly Medical and MH Expenditures - All Funds	\$5,919	\$6,844
General Fund-Federal	\$3,228	\$3,665
General Fund-State and Other Sources	\$2,691	\$3,179

# **TOTAL**

	January 2019	April 2019
Number of Employed Clients/Non-Clients	41	36
Number Employed 0-91 Days with Firm	0	0
Number Employed 92-365 Days with Firm	5	1
Number Employed 366+ Days with Firm	36	35
Associated Apple Health Care Clients	78	64
Family Medical/Pregnant Women	9	6
Children's Medical and SCHIP	51	43
New Adult	18	15
Persons with Disabilities	0	0
Other Coverage	0	0
Monthly Medical and MH Expenditures - All Funds	\$21,537	\$17,364
General Fund-Federal	\$14,723	\$11,961
General Fund-State and Other Sources	\$6,813	\$5,404

#### **673. RIVERSIDE CASINO**

## Clients and non-clients with dependents with Apple Health Care coverage, by type of coverage

Associated Apple Health Care clients and estimated medical and mental health expenditures PREPARED BY: DSHS Research and Data Analysis Division, September 2019

# Employed Apple Health Care (AHC) clients and their AHC-covered dependents

	January 2019	April 2019
Number of Employed Clients	21	19
Number Employed 0-91 Days with Firm	0	1
Number Employed 92-365 Days with Firm	3	2
Number Employed 366+ Days with Firm	18	16
Associated Apple Health Care Clients	56	52
Family Medical/Pregnant Women	6	7
Children's Medical and SCHIP	35	32
New Adult	15	13
Persons with Disabilities	0	0
Other Coverage	0	0
Monthly Medical and MH Expenditures - All Funds	\$15,867	\$14,909
General Fund-Federal	\$11,129	\$10,274
General Fund-State and Other Sources	\$4,738	\$4,636

# Non-client individuals with dependents with Apple Health Care coverage

	January 2019	April 2019
Number of Employed Non-Clients	17	20
Number Employed 0-91 Days with Firm	0	0
Number Employed 92-365 Days with Firm	1	1
Number Employed 366+ Days with Firm	16	19
Associated Apple Health Care Clients	24	33
Family Medical/Pregnant Women	1	1
Children's Medical and SCHIP	23	32
New Adult	0	0
Persons with Disabilities	0	0
Other Coverage	0	0
Monthly Medical and MH Expenditures - All Funds	\$4,553	\$6,174
General Fund-Federal	\$2,589	\$3,478
General Fund-State and Other Sources	\$1,964	\$2,696

# **TOTAL**

	January 2019	April 2019
Number of Employed Clients/Non-Clients	38	39
Number Employed 0-91 Days with Firm	0	1
Number Employed 92-365 Days with Firm	4	3
Number Employed 366+ Days with Firm	34	35
Associated Apple Health Care Clients	80	85
Family Medical/Pregnant Women	7	8
Children's Medical and SCHIP	58	64
New Adult	15	13
Persons with Disabilities	0	0
Other Coverage	0	0
Monthly Medical and MH Expenditures - All Funds	\$20,421	\$21,083
General Fund-Federal	\$13,719	\$13,751
General Fund-State and Other Sources	\$6,702	\$7,332

#### **673. SPOKANE COUNTY**

## Clients and non-clients with dependents with Apple Health Care coverage, by type of coverage

Associated Apple Health Care clients and estimated medical and mental health expenditures PREPARED BY: DSHS Research and Data Analysis Division, September 2019

# Employed Apple Health Care (AHC) clients and their AHC-covered dependents

	January 2019	April 2019
Number of Employed Clients	22	22
Number Employed 0-91 Days with Firm	0	3
Number Employed 92-365 Days with Firm	5	2
Number Employed 366+ Days with Firm	17	17
Associated Apple Health Care Clients	46	43
Family Medical/Pregnant Women	6	7
Children's Medical and SCHIP	23	20
New Adult	14	13
Persons with Disabilities	3	3
Other Coverage	0	0
Monthly Medical and MH Expenditures - All Funds	\$14,717	\$14,169
General Fund-Federal	\$10,394	\$9,903
General Fund-State and Other Sources	\$4,323	\$4,266

# Non-client individuals with dependents with Apple Health Care coverage

	January 2019	April 2019
Number of Employed Non-Clients	16	17
Number Employed 0-91 Days with Firm	0	0
Number Employed 92-365 Days with Firm	0	0
Number Employed 366+ Days with Firm	16	17
Associated Apple Health Care Clients	34	34
Family Medical/Pregnant Women	0	1
Children's Medical and SCHIP	33	32
New Adult	1	1
Persons with Disabilities	0	0
Other Coverage	0	0
Monthly Medical and MH Expenditures - All Funds	\$6,486	\$6,756
General Fund-Federal	\$3,486	\$3,621
General Fund-State and Other Sources	\$3,000	\$3,135

# **TOTAL**

	January 2019	April 2019
Number of Employed Clients/Non-Clients	38	39
Number Employed 0-91 Days with Firm	0	3
Number Employed 92-365 Days with Firm	5	2
Number Employed 366+ Days with Firm	33	34
Associated Apple Health Care Clients	80	77
Family Medical/Pregnant Women	6	8
Children's Medical and SCHIP	56	52
New Adult	15	14
Persons with Disabilities	3	3
Other Coverage	0	0
Monthly Medical and MH Expenditures - All Funds	\$21,203	\$20,926
General Fund-Federal	\$13,880	\$13,525
General Fund-State and Other Sources	\$7,323	\$7,401

#### **673. STANDARD PARKING**

# Clients and non-clients with dependents with Apple Health Care coverage, by type of coverage

Associated Apple Health Care clients and estimated medical and mental health expenditures PREPARED BY: DSHS Research and Data Analysis Division, September 2019

# Employed Apple Health Care (AHC) clients and their AHC-covered dependents

	January 2019	April 2019
Number of Employed Clients	17	16
Number Employed 0-91 Days with Firm	0	0
Number Employed 92-365 Days with Firm	0	0
Number Employed 366+ Days with Firm	17	16
Associated Apple Health Care Clients	53	51
Family Medical/Pregnant Women	2	1
Children's Medical and SCHIP	30	29
New Adult	21	21
Persons with Disabilities	0	0
Other Coverage	0	0
Monthly Medical and MH Expenditures - All Funds	\$15,888	\$15,251
General Fund-Federal	\$12,497	\$12,179
General Fund-State and Other Sources	\$3,391	\$3,072

# Non-client individuals with dependents with Apple Health Care coverage

	January 2019	April 2019
Number of Employed Non-Clients	22	22
Number Employed 0-91 Days with Firm	0	0
Number Employed 92-365 Days with Firm	0	0
Number Employed 366+ Days with Firm	22	22
Associated Apple Health Care Clients	32	33
Family Medical/Pregnant Women	0	1
Children's Medical and SCHIP	32	32
New Adult	0	0
Persons with Disabilities	0	0
Other Coverage	0	0
Monthly Medical and MH Expenditures - All Funds	\$5,776	\$6,258
General Fund-Federal	\$3,123	\$3,285
General Fund-State and Other Sources	\$2,653	\$2,973

# **TOTAL**

	January 2019	April 2019
Number of Employed Clients/Non-Clients	39	38
Number Employed 0-91 Days with Firm	0	0
Number Employed 92-365 Days with Firm	0	0
Number Employed 366+ Days with Firm	39	38
Associated Apple Health Care Clients	85	84
Family Medical/Pregnant Women	2	2
Children's Medical and SCHIP	62	61
New Adult	21	21
Persons with Disabilities	0	0
Other Coverage	0	0
Monthly Medical and MH Expenditures - All Funds	\$21,664	\$21,509
General Fund-Federal	\$15,620	\$15,464
General Fund-State and Other Sources	\$6,044	\$6,045

#### 679. 12 TRIBES CASINO

## Clients and non-clients with dependents with Apple Health Care coverage, by type of coverage

Associated Apple Health Care clients and estimated medical and mental health expenditures PREPARED BY: DSHS Research and Data Analysis Division, September 2019

# Employed Apple Health Care (AHC) clients and their AHC-covered dependents

	January 2019	April 2019
Number of Employed Clients	28	25
Number Employed 0-91 Days with Firm	2	0
Number Employed 92-365 Days with Firm	13	10
Number Employed 366+ Days with Firm	13	15
Associated Apple Health Care Clients	88	70
Family Medical/Pregnant Women	14	8
Children's Medical and SCHIP	54	42
New Adult	20	20
Persons with Disabilities	0	0
Other Coverage	0	0
Monthly Medical and MH Expenditures - All Funds	\$25,277	\$20,357
General Fund-Federal	\$16,975	\$14,515
General Fund-State and Other Sources	\$8,302	\$5,842

# Non-client individuals with dependents with Apple Health Care coverage

	January 2019	April 2019
Number of Employed Non-Clients	11	12
Number Employed 0-91 Days with Firm	0	0
Number Employed 92-365 Days with Firm	2	1
Number Employed 366+ Days with Firm	9	11
Associated Apple Health Care Clients	20	25
Family Medical/Pregnant Women	0	1
Children's Medical and SCHIP	20	24
New Adult	0	0
Persons with Disabilities	0	0
Other Coverage	0	0
Monthly Medical and MH Expenditures - All Funds	\$3,663	\$4,849
General Fund-Federal	\$1,831	\$2,425
General Fund-State and Other Sources	\$1,831	\$2,425

# **TOTAL**

	January 2019	April 2019
Number of Employed Clients/Non-Clients	39	37
Number Employed 0-91 Days with Firm	2	0
Number Employed 92-365 Days with Firm	15	11
Number Employed 366+ Days with Firm	22	26
Associated Apple Health Care Clients	108	95
Family Medical/Pregnant Women	14	9
Children's Medical and SCHIP	74	66
New Adult	20	20
Persons with Disabilities	0	0
Other Coverage	0	0
Monthly Medical and MH Expenditures - All Funds	\$28,940	\$25,206
General Fund-Federal	\$18,807	\$16,939
General Fund-State and Other Sources	\$10,133	\$8,266

#### **679. EVERETT COMMUNITY COLLEGE**

### Clients and non-clients with dependents with Apple Health Care coverage, by type of coverage

Associated Apple Health Care clients and estimated medical and mental health expenditures PREPARED BY: DSHS Research and Data Analysis Division, September 2019

### Employed Apple Health Care (AHC) clients and their AHC-covered dependents

	January 2019	April 2019
Number of Employed Clients	30	31
Number Employed 0-91 Days with Firm	1	2
Number Employed 92-365 Days with Firm	9	8
Number Employed 366+ Days with Firm	20	21
Associated Apple Health Care Clients	78	90
Family Medical/Pregnant Women	10	15
Children's Medical and SCHIP	43	51
New Adult	24	23
Persons with Disabilities	1	1
Other Coverage	0	0
Monthly Medical and MH Expenditures - All Funds	\$24,141	\$27,424
General Fund-Federal	\$17,275	\$18,699
General Fund-State and Other Sources	\$6,867	\$8,725

# Non-client individuals with dependents with Apple Health Care coverage

	January 2019	April 2019
Number of Employed Non-Clients	8	7
Number Employed 0-91 Days with Firm	0	0
Number Employed 92-365 Days with Firm	1	0
Number Employed 366+ Days with Firm	7	7
Associated Apple Health Care Clients	20	13
Family Medical/Pregnant Women	1	0
Children's Medical and SCHIP	19	13
New Adult	0	0
Persons with Disabilities	0	0
Other Coverage	0	0
Monthly Medical and MH Expenditures - All Funds	\$3,933	\$2,381
General Fund-Federal	\$1,967	\$1,190
General Fund-State and Other Sources	\$1,967	\$1,190

## **TOTAL**

	January 2019	April 2019
Number of Employed Clients/Non-Clients	38	38
Number Employed 0-91 Days with Firm	1	2
Number Employed 92-365 Days with Firm	10	8
Number Employed 366+ Days with Firm	27	28
Associated Apple Health Care Clients	98	103
Family Medical/Pregnant Women	11	15
Children's Medical and SCHIP	62	64
New Adult	24	23
Persons with Disabilities	1	1
Other Coverage	0	0
Monthly Medical and MH Expenditures - All Funds	\$28,075	\$29,805
General Fund-Federal	\$19,241	\$19,889
General Fund-State and Other Sources	\$8,834	\$9,915

#### **679. OASIS FARMS INC**

## Clients and non-clients with dependents with Apple Health Care coverage, by type of coverage

Associated Apple Health Care clients and estimated medical and mental health expenditures PREPARED BY: DSHS Research and Data Analysis Division, September 2019

## Employed Apple Health Care (AHC) clients and their AHC-covered dependents

	January 2019	April 2019
Number of Employed Clients	7	12
Number Employed 0-91 Days with Firm	0	3
Number Employed 92-365 Days with Firm	2	1
Number Employed 366+ Days with Firm	5	8
Associated Apple Health Care Clients	4	17
Family Medical/Pregnant Women	0	2
Children's Medical and SCHIP	0	9
New Adult	4	6
Persons with Disabilities	0	0
Other Coverage	0	0
Monthly Medical and MH Expenditures - All Funds	\$1,807	\$5,266
General Fund-Federal	\$1,771	\$3,934
General Fund-State and Other Sources	\$36	\$1,332

# Non-client individuals with dependents with Apple Health Care coverage

	January 2019	April 2019
Number of Employed Non-Clients	31	26
Number Employed 0-91 Days with Firm	0	1
Number Employed 92-365 Days with Firm	8	2
Number Employed 366+ Days with Firm	23	23
Associated Apple Health Care Clients	61	57
Family Medical/Pregnant Women	1	1
Children's Medical and SCHIP	60	56
New Adult	0	0
Persons with Disabilities	0	0
Other Coverage	0	0
Monthly Medical and MH Expenditures - All Funds	\$11,281	\$10,567
General Fund-Federal	\$5,574	\$5,165
General Fund-State and Other Sources	\$5,706	\$5,401

## **TOTAL**

	January 2019	April 2019
Number of Employed Clients/Non-Clients	38	38
Number Employed 0-91 Days with Firm	0	4
Number Employed 92-365 Days with Firm	10	3
Number Employed 366+ Days with Firm	28	31
Associated Apple Health Care Clients	65	74
Family Medical/Pregnant Women	1	3
Children's Medical and SCHIP	60	65
New Adult	4	6
Persons with Disabilities	0	0
Other Coverage	0	0
Monthly Medical and MH Expenditures - All Funds	\$13,087	\$15,833
General Fund-Federal	\$7,345	\$9,099
General Fund-State and Other Sources	\$5,742	\$6,734

#### 679. OLYMPIC MANAGEMENT COMPANY

## Clients and non-clients with dependents with Apple Health Care coverage, by type of coverage

Associated Apple Health Care clients and estimated medical and mental health expenditures PREPARED BY: DSHS Research and Data Analysis Division, September 2019

### Employed Apple Health Care (AHC) clients and their AHC-covered dependents

	January 2019	April 2019
Number of Employed Clients	18	15
Number Employed 0-91 Days with Firm	1	0
Number Employed 92-365 Days with Firm	5	5
Number Employed 366+ Days with Firm	12	10
Associated Apple Health Care Clients	26	20
Family Medical/Pregnant Women	3	2
Children's Medical and SCHIP	11	9
New Adult	12	9
Persons with Disabilities	0	0
Other Coverage	0	0
Monthly Medical and MH Expenditures - All Funds	\$8,797	\$6,621
General Fund-Federal	\$7,000	\$5,262
General Fund-State and Other Sources	\$1,796	\$1,359

# Non-client individuals with dependents with Apple Health Care coverage

	January 2019	April 2019
Number of Employed Non-Clients	21	22
Number Employed 0-91 Days with Firm	0	0
Number Employed 92-365 Days with Firm	0	0
Number Employed 366+ Days with Firm	21	22
Associated Apple Health Care Clients	34	37
Family Medical/Pregnant Women	1	0
Children's Medical and SCHIP	32	35
New Adult	0	1
Persons with Disabilities	1	1
Other Coverage	0	0
Monthly Medical and MH Expenditures - All Funds	\$7,107	\$7,645
General Fund-Federal	\$3,814	\$4,326
General Fund-State and Other Sources	\$3,293	\$3,319

## **TOTAL**

	January 2019	April 2019
Number of Employed Clients/Non-Clients	39	37
Number Employed 0-91 Days with Firm	1	0
Number Employed 92-365 Days with Firm	5	5
Number Employed 366+ Days with Firm	33	32
Associated Apple Health Care Clients	60	57
Family Medical/Pregnant Women	4	2
Children's Medical and SCHIP	43	44
New Adult	12	10
Persons with Disabilities	1	1
Other Coverage	0	0
Monthly Medical and MH Expenditures - All Funds	\$15,904	\$14,267
General Fund-Federal	\$10,815	\$9,588
General Fund-State and Other Sources	\$5,089	\$4,678

#### **679. SNOHOMISH COUNTY**

### Clients and non-clients with dependents with Apple Health Care coverage, by type of coverage

Associated Apple Health Care clients and estimated medical and mental health expenditures PREPARED BY: DSHS Research and Data Analysis Division, September 2019

## Employed Apple Health Care (AHC) clients and their AHC-covered dependents

	January 2019	April 2019
Number of Employed Clients	23	21
Number Employed 0-91 Days with Firm	2	2
Number Employed 92-365 Days with Firm	5	4
Number Employed 366+ Days with Firm	16	15
Associated Apple Health Care Clients	50	42
Family Medical/Pregnant Women	6	4
Children's Medical and SCHIP	23	19
New Adult	17	15
Persons with Disabilities	4	4
Other Coverage	0	0
Monthly Medical and MH Expenditures - All Funds	\$16,357	\$13,814
General Fund-Federal	\$11,865	\$10,159
General Fund-State and Other Sources	\$4,492	\$3,654

# Non-client individuals with dependents with Apple Health Care coverage

	January 2019	April 2019
Number of Employed Non-Clients	14	18
Number Employed 0-91 Days with Firm	0	1
Number Employed 92-365 Days with Firm	2	3
Number Employed 366+ Days with Firm	12	14
Associated Apple Health Care Clients	33	43
Family Medical/Pregnant Women	2	2
Children's Medical and SCHIP	30	41
New Adult	0	0
Persons with Disabilities	1	0
Other Coverage	0	0
Monthly Medical and MH Expenditures - All Funds	\$7,270	\$8,369
General Fund-Federal	\$3,687	\$4,315
General Fund-State and Other Sources	\$3,583	\$4,054

## **TOTAL**

	January 2019	April 2019
Number of Employed Clients/Non-Clients	37	39
Number Employed 0-91 Days with Firm	2	3
Number Employed 92-365 Days with Firm	7	7
Number Employed 366+ Days with Firm	28	29
Associated Apple Health Care Clients	83	85
Family Medical/Pregnant Women	8	6
Children's Medical and SCHIP	53	60
New Adult	17	15
Persons with Disabilities	5	4
Other Coverage	0	0
Monthly Medical and MH Expenditures - All Funds	\$23,627	\$22,183
General Fund-Federal	\$15,552	\$14,474
General Fund-State and Other Sources	\$8,075	\$7,709

#### 684. CARLISLE INTERCONNECT TECHNOLOGIES

### Clients and non-clients with dependents with Apple Health Care coverage, by type of coverage

Associated Apple Health Care clients and estimated medical and mental health expenditures PREPARED BY: DSHS Research and Data Analysis Division, September 2019

## Employed Apple Health Care (AHC) clients and their AHC-covered dependents

	January 2019	April 2019
Number of Employed Clients	12	14
Number Employed 0-91 Days with Firm	1	0
Number Employed 92-365 Days with Firm	2	7
Number Employed 366+ Days with Firm	9	7
Associated Apple Health Care Clients	30	41
Family Medical/Pregnant Women	5	5
Children's Medical and SCHIP	16	22
New Adult	9	14
Persons with Disabilities	0	0
Other Coverage	0	0
Monthly Medical and MH Expenditures - All Funds	\$9,265	\$12,622
General Fund-Federal	\$6,584	\$9,347
General Fund-State and Other Sources	\$2,681	\$3,276

# Non-client individuals with dependents with Apple Health Care coverage

	January 2019	April 2019
Number of Employed Non-Clients	25	24
Number Employed 0-91 Days with Firm	1	0
Number Employed 92-365 Days with Firm	0	2
Number Employed 366+ Days with Firm	24	22
Associated Apple Health Care Clients	41	44
Family Medical/Pregnant Women	0	2
Children's Medical and SCHIP	41	42
New Adult	0	0
Persons with Disabilities	0	0
Other Coverage	0	0
Monthly Medical and MH Expenditures - All Funds	\$7,383	\$8,515
General Fund-Federal	\$3,869	\$4,492
General Fund-State and Other Sources	\$3,514	\$4,023

## **TOTAL**

	January 2019	April 2019
Number of Employed Clients/Non-Clients	37	38
Number Employed 0-91 Days with Firm	2	0
Number Employed 92-365 Days with Firm	2	9
Number Employed 366+ Days with Firm	33	29
Associated Apple Health Care Clients	71	85
Family Medical/Pregnant Women	5	7
Children's Medical and SCHIP	57	64
New Adult	9	14
Persons with Disabilities	0	0
Other Coverage	0	0
Monthly Medical and MH Expenditures - All Funds	\$16,648	\$21,137
General Fund-Federal	\$10,453	\$13,839
General Fund-State and Other Sources	\$6,195	\$7,298

#### 684. CARTER'S

### Clients and non-clients with dependents with Apple Health Care coverage, by type of coverage

Associated Apple Health Care clients and estimated medical and mental health expenditures PREPARED BY: DSHS Research and Data Analysis Division, September 2019

## Employed Apple Health Care (AHC) clients and their AHC-covered dependents

	January 2019	April 2019
Number of Employed Clients	31	29
Number Employed 0-91 Days with Firm	6	1
Number Employed 92-365 Days with Firm	11	15
Number Employed 366+ Days with Firm	14	13
Associated Apple Health Care Clients	54	49
Family Medical/Pregnant Women	13	11
Children's Medical and SCHIP	28	24
New Adult	13	14
Persons with Disabilities	0	0
Other Coverage	0	0
Monthly Medical and MH Expenditures - All Funds	\$16,900	\$15,711
General Fund-Federal	\$11,269	\$10,891
General Fund-State and Other Sources	\$5,631	\$4,820

# Non-client individuals with dependents with Apple Health Care coverage

	January 2019	April 2019
Number of Employed Non-Clients	7	8
Number Employed 0-91 Days with Firm	0	0
Number Employed 92-365 Days with Firm	1	1
Number Employed 366+ Days with Firm	6	7
Associated Apple Health Care Clients	7	8
Family Medical/Pregnant Women	0	0
Children's Medical and SCHIP	7	8
New Adult	0	0
Persons with Disabilities	0	0
Other Coverage	0	0
Monthly Medical and MH Expenditures - All Funds	\$1,273	\$1,456
General Fund-Federal	\$662	\$754
General Fund-State and Other Sources	\$610	\$702

## **TOTAL**

	January 2019	April 2019
Number of Employed Clients/Non-Clients	38	37
Number Employed 0-91 Days with Firm	6	1
Number Employed 92-365 Days with Firm	12	16
Number Employed 366+ Days with Firm	20	20
Associated Apple Health Care Clients	61	57
Family Medical/Pregnant Women	13	11
Children's Medical and SCHIP	35	32
New Adult	13	14
Persons with Disabilities	0	0
Other Coverage	0	0
Monthly Medical and MH Expenditures - All Funds	\$18,172	\$17,167
General Fund-Federal	\$11,931	\$11,645
General Fund-State and Other Sources	\$6,241	\$5,522

#### 684. FANEUIL

### Clients and non-clients with dependents with Apple Health Care coverage, by type of coverage

Associated Apple Health Care clients and estimated medical and mental health expenditures PREPARED BY: DSHS Research and Data Analysis Division, September 2019

## Employed Apple Health Care (AHC) clients and their AHC-covered dependents

	January 2019	April 2019
Number of Employed Clients	35	28
Number Employed 0-91 Days with Firm	0	0
Number Employed 92-365 Days with Firm	12	9
Number Employed 366+ Days with Firm	23	19
Associated Apple Health Care Clients	86	64
Family Medical/Pregnant Women	10	5
Children's Medical and SCHIP	47	35
New Adult	28	23
Persons with Disabilities	1	1
Other Coverage	0	0
Monthly Medical and MH Expenditures - All Funds	\$26,681	\$19,956
General Fund-Federal	\$19,412	\$14,965
General Fund-State and Other Sources	\$7,269	\$4,991

# Non-client individuals with dependents with Apple Health Care coverage

	January 2019	April 2019
Number of Employed Non-Clients	5	7
Number Employed 0-91 Days with Firm	0	0
Number Employed 92-365 Days with Firm	1	0
Number Employed 366+ Days with Firm	4	7
Associated Apple Health Care Clients	6	12
Family Medical/Pregnant Women	0	0
Children's Medical and SCHIP	6	12
New Adult	0	0
Persons with Disabilities	0	0
Other Coverage	0	0
Monthly Medical and MH Expenditures - All Funds	\$1,099	\$2,179
General Fund-Federal	\$549	\$1,142
General Fund-State and Other Sources	\$549	\$1,037

## **TOTAL**

	January 2019	April 2019
Number of Employed Clients/Non-Clients	40	35
Number Employed 0-91 Days with Firm	0	0
Number Employed 92-365 Days with Firm	13	9
Number Employed 366+ Days with Firm	27	26
Associated Apple Health Care Clients	92	76
Family Medical/Pregnant Women	10	5
Children's Medical and SCHIP	53	47
New Adult	28	23
Persons with Disabilities	1	1
Other Coverage	0	0
Monthly Medical and MH Expenditures - All Funds	\$27,780	\$22,134
General Fund-Federal	\$19,961	\$16,106
General Fund-State and Other Sources	\$7,819	\$6,028

#### **684. ORANGE CAB**

### Clients and non-clients with dependents with Apple Health Care coverage, by type of coverage

Associated Apple Health Care clients and estimated medical and mental health expenditures PREPARED BY: DSHS Research and Data Analysis Division, September 2019

## Employed Apple Health Care (AHC) clients and their AHC-covered dependents

	January 2019	April 2019
Number of Employed Clients	28	27
Number Employed 0-91 Days with Firm	0	0
Number Employed 92-365 Days with Firm	3	3
Number Employed 366+ Days with Firm	25	24
Associated Apple Health Care Clients	87	86
Family Medical/Pregnant Women	4	2
Children's Medical and SCHIP	46	45
New Adult	37	39
Persons with Disabilities	0	0
Other Coverage	0	0
Monthly Medical and MH Expenditures - All Funds	\$26,953	\$26,766
General Fund-Federal	\$21,499	\$21,839
General Fund-State and Other Sources	\$5,454	\$4,927

# Non-client individuals with dependents with Apple Health Care coverage

	January 2019	April 2019
Number of Employed Non-Clients	10	10
Number Employed 0-91 Days with Firm	0	0
Number Employed 92-365 Days with Firm	0	0
Number Employed 366+ Days with Firm	10	10
Associated Apple Health Care Clients	24	21
Family Medical/Pregnant Women	0	0
Children's Medical and SCHIP	24	21
New Adult	0	0
Persons with Disabilities	0	0
Other Coverage	0	0
Monthly Medical and MH Expenditures - All Funds	\$4,367	\$3,818
General Fund-Federal	\$2,262	\$1,987
General Fund-State and Other Sources	\$2,105	\$1,831

## **TOTAL**

	January 2019	April 2019
Number of Employed Clients/Non-Clients	38	37
Number Employed 0-91 Days with Firm	0	0
Number Employed 92-365 Days with Firm	3	3
Number Employed 366+ Days with Firm	35	34
Associated Apple Health Care Clients	111	107
Family Medical/Pregnant Women	4	2
Children's Medical and SCHIP	70	66
New Adult	37	39
Persons with Disabilities	0	0
Other Coverage	0	0
Monthly Medical and MH Expenditures - All Funds	\$31,320	\$30,584
General Fund-Federal	\$23,761	\$23,826
General Fund-State and Other Sources	\$7,559	\$6,757

#### **684. PORT GAMBLE S'KLALLAM**

## Clients and non-clients with dependents with Apple Health Care coverage, by type of coverage

Associated Apple Health Care clients and estimated medical and mental health expenditures PREPARED BY: DSHS Research and Data Analysis Division, September 2019

## Employed Apple Health Care (AHC) clients and their AHC-covered dependents

	January 2019	April 2019
Number of Employed Clients	21	17
Number Employed 0-91 Days with Firm	1	0
Number Employed 92-365 Days with Firm	2	2
Number Employed 366+ Days with Firm	18	15
Associated Apple Health Care Clients	52	48
Family Medical/Pregnant Women	7	7
Children's Medical and SCHIP	30	30
New Adult	13	10
Persons with Disabilities	2	1
Other Coverage	0	0
Monthly Medical and MH Expenditures - All Funds	\$16,317	\$14,075
General Fund-Federal	\$10,977	\$9,206
General Fund-State and Other Sources	\$5,340	\$4,869

# Non-client individuals with dependents with Apple Health Care coverage

	January 2019	April 2019
Number of Employed Non-Clients	18	19
Number Employed 0-91 Days with Firm	0	0
Number Employed 92-365 Days with Firm	0	0
Number Employed 366+ Days with Firm	18	19
Associated Apple Health Care Clients	41	41
Family Medical/Pregnant Women	0	0
Children's Medical and SCHIP	41	41
New Adult	0	0
Persons with Disabilities	0	0
Other Coverage	0	0
Monthly Medical and MH Expenditures - All Funds	\$7,424	\$7,434
General Fund-Federal	\$3,947	\$3,925
General Fund-State and Other Sources	\$3,478	\$3,508

## **TOTAL**

	January 2019	April 2019
Number of Employed Clients/Non-Clients	39	36
Number Employed 0-91 Days with Firm	1	0
Number Employed 92-365 Days with Firm	2	2
Number Employed 366+ Days with Firm	36	34
Associated Apple Health Care Clients	93	89
Family Medical/Pregnant Women	7	7
Children's Medical and SCHIP	71	71
New Adult	13	10
Persons with Disabilities	2	1
Other Coverage	0	0
Monthly Medical and MH Expenditures - All Funds	\$23,741	\$21,509
General Fund-Federal	\$14,924	\$13,131
General Fund-State and Other Sources	\$8,817	\$8,377

#### 684. RADIO SHACK

### Clients and non-clients with dependents with Apple Health Care coverage, by type of coverage

Associated Apple Health Care clients and estimated medical and mental health expenditures PREPARED BY: DSHS Research and Data Analysis Division, September 2019

## Employed Apple Health Care (AHC) clients and their AHC-covered dependents

	January 2019	April 2019
Number of Employed Clients	25	26
Number Employed 0-91 Days with Firm	0	0
Number Employed 92-365 Days with Firm	0	0
Number Employed 366+ Days with Firm	25	26
Associated Apple Health Care Clients	36	36
Family Medical/Pregnant Women	2	3
Children's Medical and SCHIP	13	13
New Adult	21	20
Persons with Disabilities	0	0
Other Coverage	0	0
Monthly Medical and MH Expenditures - All Funds	\$12,775	\$12,777
General Fund-Federal	\$10,941	\$10,725
General Fund-State and Other Sources	\$1,834	\$2,052

# Non-client individuals with dependents with Apple Health Care coverage

	January 2019	April 2019
Number of Employed Non-Clients	13	11
Number Employed 0-91 Days with Firm	0	0
Number Employed 92-365 Days with Firm	0	0
Number Employed 366+ Days with Firm	13	11
Associated Apple Health Care Clients	14	12
Family Medical/Pregnant Women	1	1
Children's Medical and SCHIP	13	11
New Adult	0	0
Persons with Disabilities	0	0
Other Coverage	0	0
Monthly Medical and MH Expenditures - All Funds	\$2,825	\$2,450
General Fund-Federal	\$1,439	\$1,277
General Fund-State and Other Sources	\$1,387	\$1,173

## **TOTAL**

	January 2019	April 2019
Number of Employed Clients/Non-Clients	38	37
Number Employed 0-91 Days with Firm	0	0
Number Employed 92-365 Days with Firm	0	0
Number Employed 366+ Days with Firm	38	37
Associated Apple Health Care Clients	50	48
Family Medical/Pregnant Women	3	4
Children's Medical and SCHIP	26	24
New Adult	21	20
Persons with Disabilities	0	0
Other Coverage	0	0
Monthly Medical and MH Expenditures - All Funds	\$15,600	\$15,226
General Fund-Federal	\$12,379	\$12,002
General Fund-State and Other Sources	\$3,220	\$3,224

#### 684. SWINOMISH CASINO

## Clients and non-clients with dependents with Apple Health Care coverage, by type of coverage

Associated Apple Health Care clients and estimated medical and mental health expenditures PREPARED BY: DSHS Research and Data Analysis Division, September 2019

## Employed Apple Health Care (AHC) clients and their AHC-covered dependents

	January 2019	April 2019
Number of Employed Clients	20	18
Number Employed 0-91 Days with Firm	3	0
Number Employed 92-365 Days with Firm	5	3
Number Employed 366+ Days with Firm	12	15
Associated Apple Health Care Clients	42	34
Family Medical/Pregnant Women	8	7
Children's Medical and SCHIP	21	15
New Adult	13	11
Persons with Disabilities	0	0
Other Coverage	0	1
Monthly Medical and MH Expenditures - All Funds	\$13,349	\$11,246
General Fund-Federal	\$9,493	\$7,938
General Fund-State and Other Sources	\$3,856	\$3,309

# Non-client individuals with dependents with Apple Health Care coverage

	January 2019	April 2019
Number of Employed Non-Clients	20	17
Number Employed 0-91 Days with Firm	0	0
Number Employed 92-365 Days with Firm	1	0
Number Employed 366+ Days with Firm	19	17
Associated Apple Health Care Clients	33	25
Family Medical/Pregnant Women	2	1
Children's Medical and SCHIP	31	24
New Adult	0	0
Persons with Disabilities	0	0
Other Coverage	0	0
Monthly Medical and MH Expenditures - All Funds	\$6,547	\$4,821
General Fund-Federal	\$3,378	\$2,489
General Fund-State and Other Sources	\$3,169	\$2,332

## **TOTAL**

	January 2019	April 2019
Number of Employed Clients/Non-Clients	40	35
Number Employed 0-91 Days with Firm	3	0
Number Employed 92-365 Days with Firm	6	3
Number Employed 366+ Days with Firm	31	32
Associated Apple Health Care Clients	75	59
Family Medical/Pregnant Women	10	8
Children's Medical and SCHIP	52	39
New Adult	13	11
Persons with Disabilities	0	0
Other Coverage	0	1
Monthly Medical and MH Expenditures - All Funds	\$19,896	\$16,067
General Fund-Federal	\$12,871	\$10,426
General Fund-State and Other Sources	\$7,025	\$5,641

#### 684. TUMWATER SCHOOL DISTRICT

### Clients and non-clients with dependents with Apple Health Care coverage, by type of coverage

Associated Apple Health Care clients and estimated medical and mental health expenditures PREPARED BY: DSHS Research and Data Analysis Division, September 2019

## Employed Apple Health Care (AHC) clients and their AHC-covered dependents

	January 2019	April 2019
Number of Employed Clients	20	19
Number Employed 0-91 Days with Firm	0	2
Number Employed 92-365 Days with Firm	3	4
Number Employed 366+ Days with Firm	17	13
Associated Apple Health Care Clients	40	42
Family Medical/Pregnant Women	2	4
Children's Medical and SCHIP	18	20
New Adult	20	18
Persons with Disabilities	0	0
Other Coverage	0	0
Monthly Medical and MH Expenditures - All Funds	\$13,239	\$13,609
General Fund-Federal	\$10,956	\$10,707
General Fund-State and Other Sources	\$2,283	\$2,902

# Non-client individuals with dependents with Apple Health Care coverage

	January 2019	April 2019
Number of Employed Non-Clients	17	19
Number Employed 0-91 Days with Firm	0	0
Number Employed 92-365 Days with Firm	0	0
Number Employed 366+ Days with Firm	17	19
Associated Apple Health Care Clients	16	18
Family Medical/Pregnant Women	0	0
Children's Medical and SCHIP	15	17
New Adult	0	0
Persons with Disabilities	1	1
Other Coverage	0	0
Monthly Medical and MH Expenditures - All Funds	\$3,606	\$3,972
General Fund-Federal	\$1,881	\$2,064
General Fund-State and Other Sources	\$1,725	\$1,908

## **TOTAL**

	January 2019	April 2019
Number of Employed Clients/Non-Clients	37	38
Number Employed 0-91 Days with Firm	0	2
Number Employed 92-365 Days with Firm	3	4
Number Employed 366+ Days with Firm	34	32
Associated Apple Health Care Clients	56	60
Family Medical/Pregnant Women	2	4
Children's Medical and SCHIP	33	37
New Adult	20	18
Persons with Disabilities	1	1
Other Coverage	0	0
Monthly Medical and MH Expenditures - All Funds	\$16,845	\$17,581
General Fund-Federal	\$12,837	\$12,772
General Fund-State and Other Sources	\$4,007	\$4,810

#### 692. COCA COLA

### Clients and non-clients with dependents with Apple Health Care coverage, by type of coverage

Associated Apple Health Care clients and estimated medical and mental health expenditures PREPARED BY: DSHS Research and Data Analysis Division, September 2019

## Employed Apple Health Care (AHC) clients and their AHC-covered dependents

	January 2019	April 2019
Number of Employed Clients	10	9
Number Employed 0-91 Days with Firm	0	0
Number Employed 92-365 Days with Firm	4	2
Number Employed 366+ Days with Firm	6	7
Associated Apple Health Care Clients	34	33
Family Medical/Pregnant Women	7	8
Children's Medical and SCHIP	18	18
New Adult	9	7
Persons with Disabilities	0	0
Other Coverage	0	0
Monthly Medical and MH Expenditures - All Funds	\$10,539	\$10,089
General Fund-Federal	\$7,221	\$6,562
General Fund-State and Other Sources	\$3,318	\$3,527

# Non-client individuals with dependents with Apple Health Care coverage

	January 2019	April 2019
Number of Employed Non-Clients	25	30
Number Employed 0-91 Days with Firm	0	1
Number Employed 92-365 Days with Firm	1	3
Number Employed 366+ Days with Firm	24	26
Associated Apple Health Care Clients	65	73
Family Medical/Pregnant Women	0	2
Children's Medical and SCHIP	64	69
New Adult	1	1
Persons with Disabilities	0	1
Other Coverage	0	0
Monthly Medical and MH Expenditures - All Funds	\$11,994	\$14,676
General Fund-Federal	\$6,709	\$8,128
General Fund-State and Other Sources	\$5,285	\$6,548

## **TOTAL**

	January 2019	April 2019
Number of Employed Clients/Non-Clients	35	39
Number Employed 0-91 Days with Firm	0	1
Number Employed 92-365 Days with Firm	5	5
Number Employed 366+ Days with Firm	30	33
Associated Apple Health Care Clients	99	106
Family Medical/Pregnant Women	7	10
Children's Medical and SCHIP	82	87
New Adult	10	8
Persons with Disabilities	0	1
Other Coverage	0	0
Monthly Medical and MH Expenditures - All Funds	\$22,533	\$24,765
General Fund-Federal	\$13,930	\$14,691
General Fund-State and Other Sources	\$8,603	\$10,075

#### 692. COLUMBIA BASIN HEALTH

### Clients and non-clients with dependents with Apple Health Care coverage, by type of coverage

Associated Apple Health Care clients and estimated medical and mental health expenditures PREPARED BY: DSHS Research and Data Analysis Division, September 2019

## Employed Apple Health Care (AHC) clients and their AHC-covered dependents

	January 2019	April 2019
Number of Employed Clients	13	16
Number Employed 0-91 Days with Firm	0	0
Number Employed 92-365 Days with Firm	2	3
Number Employed 366+ Days with Firm	11	13
Associated Apple Health Care Clients	40	51
Family Medical/Pregnant Women	5	8
Children's Medical and SCHIP	29	36
New Adult	6	7
Persons with Disabilities	0	0
Other Coverage	0	0
Monthly Medical and MH Expenditures - All Funds	\$10,290	\$13,348
General Fund-Federal	\$6,446	\$8,296
General Fund-State and Other Sources	\$3,844	\$5,052

# Non-client individuals with dependents with Apple Health Care coverage

	January 2019	April 2019
Number of Employed Non-Clients	24	21
Number Employed 0-91 Days with Firm	0	0
Number Employed 92-365 Days with Firm	0	0
Number Employed 366+ Days with Firm	24	21
Associated Apple Health Care Clients	39	31
Family Medical/Pregnant Women	0	0
Children's Medical and SCHIP	39	31
New Adult	0	0
Persons with Disabilities	0	0
Other Coverage	0	0
Monthly Medical and MH Expenditures - All Funds	\$7,011	\$5,602
General Fund-Federal	\$3,870	\$3,010
General Fund-State and Other Sources	\$3,141	\$2,593

## **TOTAL**

	January 2019	April 2019
Number of Employed Clients/Non-Clients	37	37
Number Employed 0-91 Days with Firm	0	0
Number Employed 92-365 Days with Firm	2	3
Number Employed 366+ Days with Firm	35	34
Associated Apple Health Care Clients	79	82
Family Medical/Pregnant Women	5	8
Children's Medical and SCHIP	68	67
New Adult	6	7
Persons with Disabilities	0	0
Other Coverage	0	0
Monthly Medical and MH Expenditures - All Funds	\$17,301	\$18,950
General Fund-Federal	\$10,317	\$11,306
General Fund-State and Other Sources	\$6,985	\$7,645

#### 692. INNOVATIVE SERVICES

### Clients and non-clients with dependents with Apple Health Care coverage, by type of coverage

Associated Apple Health Care clients and estimated medical and mental health expenditures PREPARED BY: DSHS Research and Data Analysis Division, September 2019

## Employed Apple Health Care (AHC) clients and their AHC-covered dependents

	January 2019	April 2019
Number of Employed Clients	26	26
Number Employed 0-91 Days with Firm	3	1
Number Employed 92-365 Days with Firm	9	7
Number Employed 366+ Days with Firm	14	18
Associated Apple Health Care Clients	51	49
Family Medical/Pregnant Women	6	6
Children's Medical and SCHIP	24	22
New Adult	20	20
Persons with Disabilities	1	1
Other Coverage	0	0
Monthly Medical and MH Expenditures - All Funds	\$17,223	\$16,857
General Fund-Federal	\$12,948	\$12,765
General Fund-State and Other Sources	\$4,275	\$4,092

# Non-client individuals with dependents with Apple Health Care coverage

	January 2019	April 2019
Number of Employed Non-Clients	10	12
Number Employed 0-91 Days with Firm	0	0
Number Employed 92-365 Days with Firm	1	1
Number Employed 366+ Days with Firm	9	11
Associated Apple Health Care Clients	14	17
Family Medical/Pregnant Women	0	0
Children's Medical and SCHIP	14	17
New Adult	0	0
Persons with Disabilities	0	0
Other Coverage	0	0
Monthly Medical and MH Expenditures - All Funds	\$2,526	\$3,076
General Fund-Federal	\$1,367	\$1,642
General Fund-State and Other Sources	\$1,159	\$1,434

## **TOTAL**

	January 2019	April 2019
Number of Employed Clients/Non-Clients	36	38
Number Employed 0-91 Days with Firm	3	1
Number Employed 92-365 Days with Firm	10	8
Number Employed 366+ Days with Firm	23	29
Associated Apple Health Care Clients	65	66
Family Medical/Pregnant Women	6	6
Children's Medical and SCHIP	38	39
New Adult	20	20
Persons with Disabilities	1	1
Other Coverage	0	0
Monthly Medical and MH Expenditures - All Funds	\$19,749	\$19,932
General Fund-Federal	\$14,315	\$14,407
General Fund-State and Other Sources	\$5,434	\$5,525

#### 692. LIBC

### Clients and non-clients with dependents with Apple Health Care coverage, by type of coverage

Associated Apple Health Care clients and estimated medical and mental health expenditures PREPARED BY: DSHS Research and Data Analysis Division, September 2019

## Employed Apple Health Care (AHC) clients and their AHC-covered dependents

	January 2019	April 2019
Number of Employed Clients	22	22
Number Employed 0-91 Days with Firm	1	0
Number Employed 92-365 Days with Firm	8	6
Number Employed 366+ Days with Firm	13	16
Associated Apple Health Care Clients	61	69
Family Medical/Pregnant Women	11	10
Children's Medical and SCHIP	40	44
New Adult	9	14
Persons with Disabilities	1	1
Other Coverage	0	0
Monthly Medical and MH Expenditures - All Funds	\$17,187	\$19,725
General Fund-Federal	\$10,432	\$12,784
General Fund-State and Other Sources	\$6,756	\$6,940

# Non-client individuals with dependents with Apple Health Care coverage

	January 2019	April 2019
Number of Employed Non-Clients	16	14
Number Employed 0-91 Days with Firm	0	0
Number Employed 92-365 Days with Firm	3	2
Number Employed 366+ Days with Firm	13	12
Associated Apple Health Care Clients	39	30
Family Medical/Pregnant Women	0	0
Children's Medical and SCHIP	39	30
New Adult	0	0
Persons with Disabilities	0	0
Other Coverage	0	0
Monthly Medical and MH Expenditures - All Funds	\$7,124	\$5,475
General Fund-Federal	\$3,614	\$2,790
General Fund-State and Other Sources	\$3,510	\$2,686

## **TOTAL**

	January 2019	April 2019
Number of Employed Clients/Non-Clients	38	36
Number Employed 0-91 Days with Firm	1	0
Number Employed 92-365 Days with Firm	11	8
Number Employed 366+ Days with Firm	26	28
Associated Apple Health Care Clients	100	99
Family Medical/Pregnant Women	11	10
Children's Medical and SCHIP	79	74
New Adult	9	14
Persons with Disabilities	1	1
Other Coverage	0	0
Monthly Medical and MH Expenditures - All Funds	\$24,311	\$25,200
General Fund-Federal	\$14,046	\$15,574
General Fund-State and Other Sources	\$10,265	\$9,626

#### **692. METROPOLITAN MARKET**

### Clients and non-clients with dependents with Apple Health Care coverage, by type of coverage

Associated Apple Health Care clients and estimated medical and mental health expenditures PREPARED BY: DSHS Research and Data Analysis Division, September 2019

### Employed Apple Health Care (AHC) clients and their AHC-covered dependents

	January 2019	April 2019
Number of Employed Clients	29	26
Number Employed 0-91 Days with Firm	1	1
Number Employed 92-365 Days with Firm	5	3
Number Employed 366+ Days with Firm	23	22
Associated Apple Health Care Clients	49	40
Family Medical/Pregnant Women	7	6
Children's Medical and SCHIP	18	14
New Adult	15	13
Persons with Disabilities	9	7
Other Coverage	0	0
Monthly Medical and MH Expenditures - All Funds	\$21,232	\$17,368
General Fund-Federal	\$13,869	\$11,503
General Fund-State and Other Sources	\$7,364	\$5,865

# Non-client individuals with dependents with Apple Health Care coverage

	January 2019	April 2019
Number of Employed Non-Clients	9	10
Number Employed 0-91 Days with Firm	0	1
Number Employed 92-365 Days with Firm	2	1
Number Employed 366+ Days with Firm	7	8
Associated Apple Health Care Clients	13	12
Family Medical/Pregnant Women	1	1
Children's Medical and SCHIP	11	11
New Adult	0	0
Persons with Disabilities	1	0
Other Coverage	0	0
Monthly Medical and MH Expenditures - All Funds	\$3,318	\$2,431
General Fund-Federal	\$1,763	\$1,320
General Fund-State and Other Sources	\$1,555	\$1,111

## **TOTAL**

	January 2019	April 2019
Number of Employed Clients/Non-Clients	38	36
Number Employed 0-91 Days with Firm	1	2
Number Employed 92-365 Days with Firm	7	4
Number Employed 366+ Days with Firm	30	30
Associated Apple Health Care Clients	62	52
Family Medical/Pregnant Women	8	7
Children's Medical and SCHIP	29	25
New Adult	15	13
Persons with Disabilities	10	7
Other Coverage	0	0
Monthly Medical and MH Expenditures - All Funds	\$24,550	\$19,799
General Fund-Federal	\$15,632	\$12,823
General Fund-State and Other Sources	\$8,918	\$6,977

#### 692. SUMNER SCHOOL DISTRICT

### Clients and non-clients with dependents with Apple Health Care coverage, by type of coverage

Associated Apple Health Care clients and estimated medical and mental health expenditures PREPARED BY: DSHS Research and Data Analysis Division, September 2019

### Employed Apple Health Care (AHC) clients and their AHC-covered dependents

	January 2019	April 2019
Number of Employed Clients	27	27
Number Employed 0-91 Days with Firm	0	1
Number Employed 92-365 Days with Firm	2	1
Number Employed 366+ Days with Firm	25	25
Associated Apple Health Care Clients	86	90
Family Medical/Pregnant Women	8	6
Children's Medical and SCHIP	52	57
New Adult	26	27
Persons with Disabilities	0	0
Other Coverage	0	0
Monthly Medical and MH Expenditures - All Funds	\$24,898	\$25,358
General Fund-Federal	\$18,087	\$18,533
General Fund-State and Other Sources	\$6,812	\$6,825

# Non-client individuals with dependents with Apple Health Care coverage

	January 2019	April 2019
Number of Employed Non-Clients	9	11
Number Employed 0-91 Days with Firm	0	0
Number Employed 92-365 Days with Firm	1	0
Number Employed 366+ Days with Firm	8	11
Associated Apple Health Care Clients	15	15
Family Medical/Pregnant Women	0	0
Children's Medical and SCHIP	15	14
New Adult	0	0
Persons with Disabilities	0	0
Other Coverage	0	1
Monthly Medical and MH Expenditures - All Funds	\$2,728	\$2,899
General Fund-Federal	\$1,416	\$1,431
General Fund-State and Other Sources	\$1,312	\$1,468

## **TOTAL**

	January 2019	April 2019
Number of Employed Clients/Non-Clients	36	38
Number Employed 0-91 Days with Firm	0	1
Number Employed 92-365 Days with Firm	3	1
Number Employed 366+ Days with Firm	33	36
Associated Apple Health Care Clients	101	105
Family Medical/Pregnant Women	8	6
Children's Medical and SCHIP	67	71
New Adult	26	27
Persons with Disabilities	0	0
Other Coverage	0	1
Monthly Medical and MH Expenditures - All Funds	\$27,627	\$28,257
General Fund-Federal	\$19,503	\$19,964
General Fund-State and Other Sources	\$8,124	\$8,293

#### **698. ALLSTATE INSURANCE**

### Clients and non-clients with dependents with Apple Health Care coverage, by type of coverage

Associated Apple Health Care clients and estimated medical and mental health expenditures PREPARED BY: DSHS Research and Data Analysis Division, September 2019

## Employed Apple Health Care (AHC) clients and their AHC-covered dependents

	January 2019	April 2019
Number of Employed Clients	20	16
Number Employed 0-91 Days with Firm	3	2
Number Employed 92-365 Days with Firm	8	5
Number Employed 366+ Days with Firm	9	9
Associated Apple Health Care Clients	34	27
Family Medical/Pregnant Women	5	6
Children's Medical and SCHIP	15	12
New Adult	13	9
Persons with Disabilities	1	0
Other Coverage	0	0
Monthly Medical and MH Expenditures - All Funds	\$11,776	\$8,986
General Fund-Federal	\$8,707	\$6,444
General Fund-State and Other Sources	\$3,069	\$2,542

# Non-client individuals with dependents with Apple Health Care coverage

	January 2019	April 2019
Number of Employed Non-Clients	17	20
Number Employed 0-91 Days with Firm	0	1
Number Employed 92-365 Days with Firm	2	3
Number Employed 366+ Days with Firm	15	16
Associated Apple Health Care Clients	30	33
Family Medical/Pregnant Women	1	1
Children's Medical and SCHIP	29	32
New Adult	0	0
Persons with Disabilities	0	0
Other Coverage	0	0
Monthly Medical and MH Expenditures - All Funds	\$5,708	\$6,286
General Fund-Federal	\$3,011	\$3,221
General Fund-State and Other Sources	\$2,698	\$3,065

## **TOTAL**

	January 2019	April 2019
Number of Employed Clients/Non-Clients	37	36
Number Employed 0-91 Days with Firm	3	3
Number Employed 92-365 Days with Firm	10	8
Number Employed 366+ Days with Firm	24	25
Associated Apple Health Care Clients	64	60
Family Medical/Pregnant Women	6	7
Children's Medical and SCHIP	44	44
New Adult	13	9
Persons with Disabilities	1	0
Other Coverage	0	0
Monthly Medical and MH Expenditures - All Funds	\$17,484	\$15,272
General Fund-Federal	\$11,717	\$9,666
General Fund-State and Other Sources	\$5,767	\$5,606

#### 698. ANDERSON HAY & GRAIN CO

### Clients and non-clients with dependents with Apple Health Care coverage, by type of coverage

Associated Apple Health Care clients and estimated medical and mental health expenditures PREPARED BY: DSHS Research and Data Analysis Division, September 2019

### Employed Apple Health Care (AHC) clients and their AHC-covered dependents

	January 2019	April 2019
Number of Employed Clients	4	4
Number Employed 0-91 Days with Firm	0	0
Number Employed 92-365 Days with Firm	2	1
Number Employed 366+ Days with Firm	2	3
Associated Apple Health Care Clients	6	5
Family Medical/Pregnant Women	2	2
Children's Medical and SCHIP	1	1
New Adult	3	2
Persons with Disabilities	0	0
Other Coverage	0	0
Monthly Medical and MH Expenditures - All Funds	\$2,446	\$1,994
General Fund-Federal	\$1,873	\$1,431
General Fund-State and Other Sources	\$572	\$563

# Non-client individuals with dependents with Apple Health Care coverage

	January 2019	April 2019
Number of Employed Non-Clients	33	32
Number Employed 0-91 Days with Firm	0	0
Number Employed 92-365 Days with Firm	2	0
Number Employed 366+ Days with Firm	31	32
Associated Apple Health Care Clients	69	71
Family Medical/Pregnant Women	1	1
Children's Medical and SCHIP	67	69
New Adult	1	1
Persons with Disabilities	0	0
Other Coverage	0	0
Monthly Medical and MH Expenditures - All Funds	\$12,894	\$13,270
General Fund-Federal	\$6,589	\$6,750
General Fund-State and Other Sources	\$6,305	\$6,519

## **TOTAL**

	January 2019	April 2019
Number of Employed Clients/Non-Clients	37	36
Number Employed 0-91 Days with Firm	0	0
Number Employed 92-365 Days with Firm	4	1
Number Employed 366+ Days with Firm	33	35
Associated Apple Health Care Clients	75	76
Family Medical/Pregnant Women	3	3
Children's Medical and SCHIP	68	70
New Adult	4	3
Persons with Disabilities	0	0
Other Coverage	0	0
Monthly Medical and MH Expenditures - All Funds	\$15,340	\$15,264
General Fund-Federal	\$8,462	\$8,181
General Fund-State and Other Sources	\$6,878	\$7,083

#### 698. C & D ZODIAC INC

## Clients and non-clients with dependents with Apple Health Care coverage, by type of coverage

Associated Apple Health Care clients and estimated medical and mental health expenditures PREPARED BY: DSHS Research and Data Analysis Division, September 2019

## Employed Apple Health Care (AHC) clients and their AHC-covered dependents

	January 2019	April 2019
Number of Employed Clients	10	12
Number Employed 0-91 Days with Firm	0	1
Number Employed 92-365 Days with Firm	7	8
Number Employed 366+ Days with Firm	3	3
Associated Apple Health Care Clients	35	36
Family Medical/Pregnant Women	10	9
Children's Medical and SCHIP	22	22
New Adult	3	5
Persons with Disabilities	0	0
Other Coverage	0	0
Monthly Medical and MH Expenditures - All Funds	\$9,922	\$10,372
General Fund-Federal	\$5,612	\$6,270
General Fund-State and Other Sources	\$4,311	\$4,102

# Non-client individuals with dependents with Apple Health Care coverage

	January 2019	April 2019
Number of Employed Non-Clients	25	26
Number Employed 0-91 Days with Firm	2	0
Number Employed 92-365 Days with Firm	1	3
Number Employed 366+ Days with Firm	22	23
Associated Apple Health Care Clients	50	52
Family Medical/Pregnant Women	1	2
Children's Medical and SCHIP	48	50
New Adult	1	0
Persons with Disabilities	0	0
Other Coverage	0	0
Monthly Medical and MH Expenditures - All Funds	\$9,520	\$9,948
General Fund-Federal	\$5,124	\$5,126
General Fund-State and Other Sources	\$4,396	\$4,822

## **TOTAL**

	January 2019	April 2019
Number of Employed Clients/Non-Clients	35	38
Number Employed 0-91 Days with Firm	2	1
Number Employed 92-365 Days with Firm	8	11
Number Employed 366+ Days with Firm	25	26
Associated Apple Health Care Clients	85	88
Family Medical/Pregnant Women	11	11
Children's Medical and SCHIP	70	72
New Adult	4	5
Persons with Disabilities	0	0
Other Coverage	0	0
Monthly Medical and MH Expenditures - All Funds	\$19,442	\$20,320
General Fund-Federal	\$10,735	\$11,396
General Fund-State and Other Sources	\$8,707	\$8,924

#### 698. CHILDREN'S HOSPITAL

### Clients and non-clients with dependents with Apple Health Care coverage, by type of coverage

Associated Apple Health Care clients and estimated medical and mental health expenditures PREPARED BY: DSHS Research and Data Analysis Division, September 2019

## Employed Apple Health Care (AHC) clients and their AHC-covered dependents

	January 2019	April 2019
Number of Employed Clients	16	15
Number Employed 0-91 Days with Firm	1	1
Number Employed 92-365 Days with Firm	4	5
Number Employed 366+ Days with Firm	11	9
Associated Apple Health Care Clients	37	32
Family Medical/Pregnant Women	4	4
Children's Medical and SCHIP	21	16
New Adult	8	9
Persons with Disabilities	4	3
Other Coverage	0	0
Monthly Medical and MH Expenditures - All Funds	\$12,221	\$11,472
General Fund-Federal	\$7,845	\$7,687
General Fund-State and Other Sources	\$4,376	\$3,785

# Non-client individuals with dependents with Apple Health Care coverage

	January 2019	April 2019
Number of Employed Non-Clients	20	22
Number Employed 0-91 Days with Firm	1	0
Number Employed 92-365 Days with Firm	0	1
Number Employed 366+ Days with Firm	19	21
Associated Apple Health Care Clients	37	42
Family Medical/Pregnant Women	1	0
Children's Medical and SCHIP	36	42
New Adult	0	0
Persons with Disabilities	0	0
Other Coverage	0	0
Monthly Medical and MH Expenditures - All Funds	\$7,037	\$7,682
General Fund-Federal	\$3,545	\$3,867
General Fund-State and Other Sources	\$3,493	\$3,815

## **TOTAL**

	January 2019	April 2019
Number of Employed Clients/Non-Clients	36	37
Number Employed 0-91 Days with Firm	2	1
Number Employed 92-365 Days with Firm	4	6
Number Employed 366+ Days with Firm	30	30
Associated Apple Health Care Clients	74	74
Family Medical/Pregnant Women	5	4
Children's Medical and SCHIP	57	58
New Adult	8	9
Persons with Disabilities	4	3
Other Coverage	0	0
Monthly Medical and MH Expenditures - All Funds	\$19,259	\$19,154
General Fund-Federal	\$11,390	\$11,555
General Fund-State and Other Sources	\$7,869	\$7,600

#### 698. EMPLOYER'S OVERLOAD

### Clients and non-clients with dependents with Apple Health Care coverage, by type of coverage

Associated Apple Health Care clients and estimated medical and mental health expenditures PREPARED BY: DSHS Research and Data Analysis Division, September 2019

## Employed Apple Health Care (AHC) clients and their AHC-covered dependents

	January 2019	April 2019
Number of Employed Clients	33	27
Number Employed 0-91 Days with Firm	5	1
Number Employed 92-365 Days with Firm	8	7
Number Employed 366+ Days with Firm	20	19
Associated Apple Health Care Clients	48	39
Family Medical/Pregnant Women	4	6
Children's Medical and SCHIP	12	11
New Adult	21	11
Persons with Disabilities	10	10
Other Coverage	1	1
Monthly Medical and MH Expenditures - All Funds	\$20,316	\$16,523
General Fund-Federal	\$14,641	\$10,576
General Fund-State and Other Sources	\$5,675	\$5,947

# Non-client individuals with dependents with Apple Health Care coverage

	January 2019	April 2019
Number of Employed Non-Clients	5	8
Number Employed 0-91 Days with Firm	0	1
Number Employed 92-365 Days with Firm	2	3
Number Employed 366+ Days with Firm	3	4
Associated Apple Health Care Clients	12	19
Family Medical/Pregnant Women	1	1
Children's Medical and SCHIP	11	17
New Adult	0	1
Persons with Disabilities	0	0
Other Coverage	0	0
Monthly Medical and MH Expenditures - All Funds	\$2,468	\$4,019
General Fund-Federal	\$1,234	\$2,226
General Fund-State and Other Sources	\$1,234	\$1,793

## **TOTAL**

	January 2019	April 2019
Number of Employed Clients/Non-Clients	38	35
Number Employed 0-91 Days with Firm	5	2
Number Employed 92-365 Days with Firm	10	10
Number Employed 366+ Days with Firm	23	23
Associated Apple Health Care Clients	60	58
Family Medical/Pregnant Women	5	7
Children's Medical and SCHIP	23	28
New Adult	21	12
Persons with Disabilities	10	10
Other Coverage	1	1
Monthly Medical and MH Expenditures - All Funds	\$22,784	\$20,542
General Fund-Federal	\$15,875	\$12,802
General Fund-State and Other Sources	\$6,909	\$7,740

#### 698. ISLAND HOSPITAL

## Clients and non-clients with dependents with Apple Health Care coverage, by type of coverage

Associated Apple Health Care clients and estimated medical and mental health expenditures PREPARED BY: DSHS Research and Data Analysis Division, September 2019

## Employed Apple Health Care (AHC) clients and their AHC-covered dependents

	January 2019	April 2019
Number of Employed Clients	14	13
Number Employed 0-91 Days with Firm	0	0
Number Employed 92-365 Days with Firm	3	2
Number Employed 366+ Days with Firm	11	11
Associated Apple Health Care Clients	40	36
Family Medical/Pregnant Women	6	4
Children's Medical and SCHIP	27	24
New Adult	6	7
Persons with Disabilities	1	1
Other Coverage	0	0
Monthly Medical and MH Expenditures - All Funds	\$11,265	\$10,260
General Fund-Federal	\$6,933	\$6,648
General Fund-State and Other Sources	\$4,331	\$3,612

# Non-client individuals with dependents with Apple Health Care coverage

	January 2019	April 2019
Number of Employed Non-Clients	22	24
Number Employed 0-91 Days with Firm	0	0
Number Employed 92-365 Days with Firm	0	0
Number Employed 366+ Days with Firm	22	24
Associated Apple Health Care Clients	39	44
Family Medical/Pregnant Women	0	0
Children's Medical and SCHIP	37	42
New Adult	2	2
Persons with Disabilities	0	0
Other Coverage	0	0
Monthly Medical and MH Expenditures - All Funds	\$7,651	\$8,558
General Fund-Federal	\$4,338	\$4,817
General Fund-State and Other Sources	\$3,314	\$3,741

## **TOTAL**

	January 2019	April 2019
Number of Employed Clients/Non-Clients	36	37
Number Employed 0-91 Days with Firm	0	0
Number Employed 92-365 Days with Firm	3	2
Number Employed 366+ Days with Firm	33	35
Associated Apple Health Care Clients	79	80
Family Medical/Pregnant Women	6	4
Children's Medical and SCHIP	64	66
New Adult	8	9
Persons with Disabilities	1	1
Other Coverage	0	0
Monthly Medical and MH Expenditures - All Funds	\$18,916	\$18,817
General Fund-Federal	\$11,271	\$11,464
General Fund-State and Other Sources	\$7,645	\$7,353

#### **698. PERSONNEL SOURCE**

### Clients and non-clients with dependents with Apple Health Care coverage, by type of coverage

Associated Apple Health Care clients and estimated medical and mental health expenditures PREPARED BY: DSHS Research and Data Analysis Division, September 2019

## Employed Apple Health Care (AHC) clients and their AHC-covered dependents

	January 2019	April 2019
Number of Employed Clients	17	16
Number Employed 0-91 Days with Firm	4	2
Number Employed 92-365 Days with Firm	6	8
Number Employed 366+ Days with Firm	7	6
Associated Apple Health Care Clients	42	34
Family Medical/Pregnant Women	6	6
Children's Medical and SCHIP	20	16
New Adult	16	12
Persons with Disabilities	0	0
Other Coverage	0	0
Monthly Medical and MH Expenditures - All Funds	\$13,613	\$11,074
General Fund-Federal	\$10,276	\$8,139
General Fund-State and Other Sources	\$3,337	\$2,935

# Non-client individuals with dependents with Apple Health Care coverage

	January 2019	April 2019
Number of Employed Non-Clients	21	19
Number Employed 0-91 Days with Firm	3	0
Number Employed 92-365 Days with Firm	6	7
Number Employed 366+ Days with Firm	12	12
Associated Apple Health Care Clients	37	35
Family Medical/Pregnant Women	2	2
Children's Medical and SCHIP	35	33
New Adult	0	0
Persons with Disabilities	0	0
Other Coverage	0	0
Monthly Medical and MH Expenditures - All Funds	\$7,248	\$6,872
General Fund-Federal	\$3,645	\$3,484
General Fund-State and Other Sources	\$3,603	\$3,389

## **TOTAL**

	January 2019	April 2019
Number of Employed Clients/Non-Clients	38	35
Number Employed 0-91 Days with Firm	7	2
Number Employed 92-365 Days with Firm	12	15
Number Employed 366+ Days with Firm	19	18
Associated Apple Health Care Clients	79	69
Family Medical/Pregnant Women	8	8
Children's Medical and SCHIP	55	49
New Adult	16	12
Persons with Disabilities	0	0
Other Coverage	0	0
Monthly Medical and MH Expenditures - All Funds	\$20,861	\$17,946
General Fund-Federal	\$13,921	\$11,622
General Fund-State and Other Sources	\$6,940	\$6,324

#### **698. PUBLIC STORAGE**

### Clients and non-clients with dependents with Apple Health Care coverage, by type of coverage

Associated Apple Health Care clients and estimated medical and mental health expenditures PREPARED BY: DSHS Research and Data Analysis Division, September 2019

## Employed Apple Health Care (AHC) clients and their AHC-covered dependents

	January 2019	April 2019
Number of Employed Clients	23	20
Number Employed 0-91 Days with Firm	1	0
Number Employed 92-365 Days with Firm	3	6
Number Employed 366+ Days with Firm	19	14
Associated Apple Health Care Clients	46	40
Family Medical/Pregnant Women	3	3
Children's Medical and SCHIP	23	20
New Adult	20	17
Persons with Disabilities	0	0
Other Coverage	0	0
Monthly Medical and MH Expenditures - All Funds	\$14,608	\$12,703
General Fund-Federal	\$11,641	\$10,038
General Fund-State and Other Sources	\$2,967	\$2,666

# Non-client individuals with dependents with Apple Health Care coverage

	January 2019	April 2019
Number of Employed Non-Clients	15	15
Number Employed 0-91 Days with Firm	0	0
Number Employed 92-365 Days with Firm	1	1
Number Employed 366+ Days with Firm	14	14
Associated Apple Health Care Clients	19	19
Family Medical/Pregnant Women	0	0
Children's Medical and SCHIP	19	19
New Adult	0	0
Persons with Disabilities	0	0
Other Coverage	0	0
Monthly Medical and MH Expenditures - All Funds	\$3,433	\$3,451
General Fund-Federal	\$1,847	\$1,804
General Fund-State and Other Sources	\$1,586	\$1,648

## **TOTAL**

	January 2019	April 2019
Number of Employed Clients/Non-Clients	38	35
Number Employed 0-91 Days with Firm	1	0
Number Employed 92-365 Days with Firm	4	7
Number Employed 366+ Days with Firm	33	28
Associated Apple Health Care Clients	65	59
Family Medical/Pregnant Women	3	3
Children's Medical and SCHIP	42	39
New Adult	20	17
Persons with Disabilities	0	0
Other Coverage	0	0
Monthly Medical and MH Expenditures - All Funds	\$18,041	\$16,155
General Fund-Federal	\$13,487	\$11,842
General Fund-State and Other Sources	\$4,553	\$4,313

#### 698. QUINCY FOODS

### Clients and non-clients with dependents with Apple Health Care coverage, by type of coverage

Associated Apple Health Care clients and estimated medical and mental health expenditures PREPARED BY: DSHS Research and Data Analysis Division, September 2019

## Employed Apple Health Care (AHC) clients and their AHC-covered dependents

	January 2019	April 2019
Number of Employed Clients	20	17
Number Employed 0-91 Days with Firm	1	0
Number Employed 92-365 Days with Firm	10	7
Number Employed 366+ Days with Firm	9	10
Associated Apple Health Care Clients	38	30
Family Medical/Pregnant Women	5	3
Children's Medical and SCHIP	21	15
New Adult	12	12
Persons with Disabilities	0	0
Other Coverage	0	0
Monthly Medical and MH Expenditures - All Funds	\$11,536	\$9,529
General Fund-Federal	\$8,370	\$7,367
General Fund-State and Other Sources	\$3,166	\$2,163

# Non-client individuals with dependents with Apple Health Care coverage

	January 2019	April 2019
Number of Employed Non-Clients	17	19
Number Employed 0-91 Days with Firm	0	0
Number Employed 92-365 Days with Firm	1	2
Number Employed 366+ Days with Firm	16	17
Associated Apple Health Care Clients	53	56
Family Medical/Pregnant Women	0	0
Children's Medical and SCHIP	50	53
New Adult	3	3
Persons with Disabilities	0	0
Other Coverage	0	0
Monthly Medical and MH Expenditures - All Funds	\$10,386	\$10,964
General Fund-Federal	\$6,021	\$6,232
General Fund-State and Other Sources	\$4,365	\$4,732

## **TOTAL**

	January 2019	April 2019
Number of Employed Clients/Non-Clients	37	36
Number Employed 0-91 Days with Firm	1	0
Number Employed 92-365 Days with Firm	11	9
Number Employed 366+ Days with Firm	25	27
Associated Apple Health Care Clients	91	86
Family Medical/Pregnant Women	5	3
Children's Medical and SCHIP	71	68
New Adult	15	15
Persons with Disabilities	0	0
Other Coverage	0	0
Monthly Medical and MH Expenditures - All Funds	\$21,922	\$20,493
General Fund-Federal	\$14,391	\$13,599
General Fund-State and Other Sources	\$7,531	\$6,894

#### 698. WEE CARE DAY CARE

### Clients and non-clients with dependents with Apple Health Care coverage, by type of coverage

Associated Apple Health Care clients and estimated medical and mental health expenditures PREPARED BY: DSHS Research and Data Analysis Division, September 2019

## Employed Apple Health Care (AHC) clients and their AHC-covered dependents

	January 2019	April 2019
Number of Employed Clients	27	26
Number Employed 0-91 Days with Firm	4	2
Number Employed 92-365 Days with Firm	8	9
Number Employed 366+ Days with Firm	15	15
Associated Apple Health Care Clients	66	66
Family Medical/Pregnant Women	10	9
Children's Medical and SCHIP	39	40
New Adult	17	17
Persons with Disabilities	0	0
Other Coverage	0	0
Monthly Medical and MH Expenditures - All Funds	\$19,360	\$19,089
General Fund-Federal	\$13,366	\$13,231
General Fund-State and Other Sources	\$5,994	\$5,858

# Non-client individuals with dependents with Apple Health Care coverage

	January 2019	April 2019
Number of Employed Non-Clients	10	10
Number Employed 0-91 Days with Firm	0	0
Number Employed 92-365 Days with Firm	1	1
Number Employed 366+ Days with Firm	9	9
Associated Apple Health Care Clients	16	16
Family Medical/Pregnant Women	0	0
Children's Medical and SCHIP	16	16
New Adult	0	0
Persons with Disabilities	0	0
Other Coverage	0	0
Monthly Medical and MH Expenditures - All Funds	\$2,930	\$2,930
General Fund-Federal	\$1,465	\$1,465
General Fund-State and Other Sources	\$1,465	\$1,465

## **TOTAL**

	January 2019	April 2019
Number of Employed Clients/Non-Clients	37	36
Number Employed 0-91 Days with Firm	4	2
Number Employed 92-365 Days with Firm	9	10
Number Employed 366+ Days with Firm	24	24
Associated Apple Health Care Clients	82	82
Family Medical/Pregnant Women	10	9
Children's Medical and SCHIP	55	56
New Adult	17	17
Persons with Disabilities	0	0
Other Coverage	0	0
Monthly Medical and MH Expenditures - All Funds	\$22,290	\$22,019
General Fund-Federal	\$14,831	\$14,696
General Fund-State and Other Sources	\$7,459	\$7,324

#### **708. BLACKBEAR DINER**

### Clients and non-clients with dependents with Apple Health Care coverage, by type of coverage

Associated Apple Health Care clients and estimated medical and mental health expenditures PREPARED BY: DSHS Research and Data Analysis Division, September 2019

## Employed Apple Health Care (AHC) clients and their AHC-covered dependents

	January 2019	April 2019
Number of Employed Clients	26	22
Number Employed 0-91 Days with Firm	3	1
Number Employed 92-365 Days with Firm	5	5
Number Employed 366+ Days with Firm	18	16
Associated Apple Health Care Clients	48	43
Family Medical/Pregnant Women	10	4
Children's Medical and SCHIP	24	25
New Adult	13	13
Persons with Disabilities	1	1
Other Coverage	0	0
Monthly Medical and MH Expenditures - All Funds	\$15,693	\$13,153
General Fund-Federal	\$10,665	\$9,395
General Fund-State and Other Sources	\$5,028	\$3,758

# Non-client individuals with dependents with Apple Health Care coverage

	January 2019	April 2019
Number of Employed Non-Clients	12	12
Number Employed 0-91 Days with Firm	1	0
Number Employed 92-365 Days with Firm	1	2
Number Employed 366+ Days with Firm	10	10
Associated Apple Health Care Clients	24	23
Family Medical/Pregnant Women	0	0
Children's Medical and SCHIP	22	21
New Adult	2	2
Persons with Disabilities	0	0
Other Coverage	0	0
Monthly Medical and MH Expenditures - All Funds	\$4,914	\$4,731
General Fund-Federal	\$2,943	\$2,851
General Fund-State and Other Sources	\$1,971	\$1,879

## **TOTAL**

	January 2019	April 2019
Number of Employed Clients/Non-Clients	38	34
Number Employed 0-91 Days with Firm	4	1
Number Employed 92-365 Days with Firm	6	7
Number Employed 366+ Days with Firm	28	26
Associated Apple Health Care Clients	72	66
Family Medical/Pregnant Women	10	4
Children's Medical and SCHIP	46	46
New Adult	15	15
Persons with Disabilities	1	1
Other Coverage	0	0
Monthly Medical and MH Expenditures - All Funds	\$20,607	\$17,884
General Fund-Federal	\$13,608	\$12,246
General Fund-State and Other Sources	\$6,999	\$5,637

#### 708. CASCADE CHRISTIAN

### Clients and non-clients with dependents with Apple Health Care coverage, by type of coverage

Associated Apple Health Care clients and estimated medical and mental health expenditures PREPARED BY: DSHS Research and Data Analysis Division, September 2019

## Employed Apple Health Care (AHC) clients and their AHC-covered dependents

	January 2019	April 2019
Number of Employed Clients	25	25
Number Employed 0-91 Days with Firm	0	0
Number Employed 92-365 Days with Firm	0	0
Number Employed 366+ Days with Firm	25	25
Associated Apple Health Care Clients	36	34
Family Medical/Pregnant Women	1	0
Children's Medical and SCHIP	10	8
New Adult	11	12
Persons with Disabilities	14	13
Other Coverage	0	1
Monthly Medical and MH Expenditures - All Funds	\$18,469	\$17,567
General Fund-Federal	\$11,620	\$11,315
General Fund-State and Other Sources	\$6,849	\$6,252

# Non-client individuals with dependents with Apple Health Care coverage

	January 2019	April 2019
Number of Employed Non-Clients	10	12
Number Employed 0-91 Days with Firm	0	0
Number Employed 92-365 Days with Firm	1	2
Number Employed 366+ Days with Firm	9	10
Associated Apple Health Care Clients	18	23
Family Medical/Pregnant Women	0	0
Children's Medical and SCHIP	16	20
New Adult	2	3
Persons with Disabilities	0	0
Other Coverage	0	0
Monthly Medical and MH Expenditures - All Funds	\$3,815	\$4,999
General Fund-Federal	\$2,393	\$3,202
General Fund-State and Other Sources	\$1,422	\$1,797

## **TOTAL**

	January 2019	April 2019
Number of Employed Clients/Non-Clients	35	37
Number Employed 0-91 Days with Firm	0	0
Number Employed 92-365 Days with Firm	1	2
Number Employed 366+ Days with Firm	34	35
Associated Apple Health Care Clients	54	57
Family Medical/Pregnant Women	1	0
Children's Medical and SCHIP	26	28
New Adult	13	15
Persons with Disabilities	14	13
Other Coverage	0	1
Monthly Medical and MH Expenditures - All Funds	\$22,284	\$22,566
General Fund-Federal	\$14,013	\$14,517
General Fund-State and Other Sources	\$8,271	\$8,049

#### 708. CASINO CARIBBEAN

### Clients and non-clients with dependents with Apple Health Care coverage, by type of coverage

Associated Apple Health Care clients and estimated medical and mental health expenditures PREPARED BY: DSHS Research and Data Analysis Division, September 2019

## Employed Apple Health Care (AHC) clients and their AHC-covered dependents

	January 2019	April 2019
Number of Employed Clients	14	17
Number Employed 0-91 Days with Firm	0	0
Number Employed 92-365 Days with Firm	2	1
Number Employed 366+ Days with Firm	12	16
Associated Apple Health Care Clients	41	46
Family Medical/Pregnant Women	2	3
Children's Medical and SCHIP	26	28
New Adult	13	15
Persons with Disabilities	0	0
Other Coverage	0	0
Monthly Medical and MH Expenditures - All Funds	\$11,542	\$13,265
General Fund-Federal	\$8,590	\$9,885
General Fund-State and Other Sources	\$2,952	\$3,380

# Non-client individuals with dependents with Apple Health Care coverage

	January 2019	April 2019
Number of Employed Non-Clients	21	20
Number Employed 0-91 Days with Firm	1	0
Number Employed 92-365 Days with Firm	1	2
Number Employed 366+ Days with Firm	19	18
Associated Apple Health Care Clients	34	30
Family Medical/Pregnant Women	1	1
Children's Medical and SCHIP	33	29
New Adult	0	0
Persons with Disabilities	0	0
Other Coverage	0	0
Monthly Medical and MH Expenditures - All Funds	\$6,385	\$5,690
General Fund-Federal	\$3,505	\$3,053
General Fund-State and Other Sources	\$2,880	\$2,636

## **TOTAL**

	January 2019	April 2019
Number of Employed Clients/Non-Clients	35	37
Number Employed 0-91 Days with Firm	1	0
Number Employed 92-365 Days with Firm	3	3
Number Employed 366+ Days with Firm	31	34
Associated Apple Health Care Clients	75	76
Family Medical/Pregnant Women	3	4
Children's Medical and SCHIP	59	57
New Adult	13	15
Persons with Disabilities	0	0
Other Coverage	0	0
Monthly Medical and MH Expenditures - All Funds	\$17,926	\$18,955
General Fund-Federal	\$12,095	\$12,938
General Fund-State and Other Sources	\$5,832	\$6,016

#### 708. DCYF

### Clients and non-clients with dependents with Apple Health Care coverage, by type of coverage

Associated Apple Health Care clients and estimated medical and mental health expenditures PREPARED BY: DSHS Research and Data Analysis Division, September 2019

## Employed Apple Health Care (AHC) clients and their AHC-covered dependents

	January 2019	April 2019
Number of Employed Clients	20	21
Number Employed 0-91 Days with Firm	4	2
Number Employed 92-365 Days with Firm	2	5
Number Employed 366+ Days with Firm	14	14
Associated Apple Health Care Clients	53	48
Family Medical/Pregnant Women	3	3
Children's Medical and SCHIP	34	28
New Adult	13	14
Persons with Disabilities	2	2
Other Coverage	1	1
Monthly Medical and MH Expenditures - All Funds	\$14,384	\$13,737
General Fund-Federal	\$9,940	\$9,834
General Fund-State and Other Sources	\$4,444	\$3,904

# Non-client individuals with dependents with Apple Health Care coverage

	January 2019	April 2019
Number of Employed Non-Clients	15	16
Number Employed 0-91 Days with Firm	0	1
Number Employed 92-365 Days with Firm	1	1
Number Employed 366+ Days with Firm	14	14
Associated Apple Health Care Clients	34	37
Family Medical/Pregnant Women	1	0
Children's Medical and SCHIP	33	37
New Adult	0	0
Persons with Disabilities	0	0
Other Coverage	0	0
Monthly Medical and MH Expenditures - All Funds	\$6,497	\$6,776
General Fund-Federal	\$3,249	\$3,388
General Fund-State and Other Sources	\$3,249	\$3,388

## **TOTAL**

	January 2019	April 2019
Number of Employed Clients/Non-Clients	35	37
Number Employed 0-91 Days with Firm	4	3
Number Employed 92-365 Days with Firm	3	6
Number Employed 366+ Days with Firm	28	28
Associated Apple Health Care Clients	87	85
Family Medical/Pregnant Women	4	3
Children's Medical and SCHIP	67	65
New Adult	13	14
Persons with Disabilities	2	2
Other Coverage	1	1
Monthly Medical and MH Expenditures - All Funds	\$20,882	\$20,513
General Fund-Federal	\$13,189	\$13,222
General Fund-State and Other Sources	\$7,693	\$7,292

#### **708. DEPT OF TRANSPORTATION**

### Clients and non-clients with dependents with Apple Health Care coverage, by type of coverage

Associated Apple Health Care clients and estimated medical and mental health expenditures PREPARED BY: DSHS Research and Data Analysis Division, September 2019

## Employed Apple Health Care (AHC) clients and their AHC-covered dependents

	January 2019	April 2019
Number of Employed Clients	16	16
Number Employed 0-91 Days with Firm	0	0
Number Employed 92-365 Days with Firm	1	3
Number Employed 366+ Days with Firm	15	13
Associated Apple Health Care Clients	44	56
Family Medical/Pregnant Women	5	7
Children's Medical and SCHIP	26	35
New Adult	11	13
Persons with Disabilities	2	1
Other Coverage	0	0
Monthly Medical and MH Expenditures - All Funds	\$13,162	\$15,744
General Fund-Federal	\$8,992	\$10,691
General Fund-State and Other Sources	\$4,170	\$5,053

# Non-client individuals with dependents with Apple Health Care coverage

	January 2019	April 2019
Number of Employed Non-Clients	18	22
Number Employed 0-91 Days with Firm	0	3
Number Employed 92-365 Days with Firm	1	1
Number Employed 366+ Days with Firm	17	18
Associated Apple Health Care Clients	43	49
Family Medical/Pregnant Women	0	0
Children's Medical and SCHIP	41	45
New Adult	1	2
Persons with Disabilities	1	2
Other Coverage	0	0
Monthly Medical and MH Expenditures - All Funds	\$8,772	\$10,844
General Fund-Federal	\$4,811	\$6,064
General Fund-State and Other Sources	\$3,961	\$4,780

## **TOTAL**

	January 2019	April 2019
Number of Employed Clients/Non-Clients	34	38
Number Employed 0-91 Days with Firm	0	3
Number Employed 92-365 Days with Firm	2	4
Number Employed 366+ Days with Firm	32	31
Associated Apple Health Care Clients	87	105
Family Medical/Pregnant Women	5	7
Children's Medical and SCHIP	67	80
New Adult	12	15
Persons with Disabilities	3	3
Other Coverage	0	0
Monthly Medical and MH Expenditures - All Funds	\$21,935	\$26,588
General Fund-Federal	\$13,804	\$16,755
General Fund-State and Other Sources	\$8,131	\$9,833

#### 708. MAID BRIGADE

### Clients and non-clients with dependents with Apple Health Care coverage, by type of coverage

Associated Apple Health Care clients and estimated medical and mental health expenditures PREPARED BY: DSHS Research and Data Analysis Division, September 2019

## Employed Apple Health Care (AHC) clients and their AHC-covered dependents

	January 2019	April 2019
Number of Employed Clients	3	4
Number Employed 0-91 Days with Firm	0	0
Number Employed 92-365 Days with Firm	0	1
Number Employed 366+ Days with Firm	3	3
Associated Apple Health Care Clients	6	6
Family Medical/Pregnant Women	0	0
Children's Medical and SCHIP	4	4
New Adult	2	2
Persons with Disabilities	0	0
Other Coverage	0	0
Monthly Medical and MH Expenditures - All Funds	\$1,627	\$1,627
General Fund-Federal	\$1,273	\$1,273
General Fund-State and Other Sources	\$354	\$354

# Non-client individuals with dependents with Apple Health Care coverage

	January 2019	April 2019
Number of Employed Non-Clients	31	34
Number Employed 0-91 Days with Firm	0	0
Number Employed 92-365 Days with Firm	0	1
Number Employed 366+ Days with Firm	31	33
Associated Apple Health Care Clients	49	54
Family Medical/Pregnant Women	0	0
Children's Medical and SCHIP	49	54
New Adult	0	0
Persons with Disabilities	0	0
Other Coverage	0	0
Monthly Medical and MH Expenditures - All Funds	\$8,885	\$9,741
General Fund-Federal	\$4,516	\$4,940
General Fund-State and Other Sources	\$4,369	\$4,802

## **TOTAL**

	January 2019	April 2019
Number of Employed Clients/Non-Clients	34	38
Number Employed 0-91 Days with Firm	0	0
Number Employed 92-365 Days with Firm	0	2
Number Employed 366+ Days with Firm	34	36
Associated Apple Health Care Clients	55	60
Family Medical/Pregnant Women	0	0
Children's Medical and SCHIP	53	58
New Adult	2	2
Persons with Disabilities	0	0
Other Coverage	0	0
Monthly Medical and MH Expenditures - All Funds	\$10,512	\$11,368
General Fund-Federal	\$5,789	\$6,213
General Fund-State and Other Sources	\$4,723	\$5,155

#### 708. MMP ORCHARDS

### Clients and non-clients with dependents with Apple Health Care coverage, by type of coverage

Associated Apple Health Care clients and estimated medical and mental health expenditures PREPARED BY: DSHS Research and Data Analysis Division, September 2019

## Employed Apple Health Care (AHC) clients and their AHC-covered dependents

	January 2019	April 2019
Number of Employed Clients	2	2
Number Employed 0-91 Days with Firm	0	0
Number Employed 92-365 Days with Firm	0	0
Number Employed 366+ Days with Firm	2	2
Associated Apple Health Care Clients	2	2
Family Medical/Pregnant Women	0	0
Children's Medical and SCHIP	0	0
New Adult	2	2
Persons with Disabilities	0	0
Other Coverage	0	0
Monthly Medical and MH Expenditures - All Funds	\$903	\$903
General Fund-Federal	\$885	\$885
General Fund-State and Other Sources	\$18	\$18

# Non-client individuals with dependents with Apple Health Care coverage

	January 2019	April 2019
Number of Employed Non-Clients	33	35
Number Employed 0-91 Days with Firm	1	4
Number Employed 92-365 Days with Firm	1	1
Number Employed 366+ Days with Firm	31	30
Associated Apple Health Care Clients	60	62
Family Medical/Pregnant Women	0	1
Children's Medical and SCHIP	59	60
New Adult	1	1
Persons with Disabilities	0	0
Other Coverage	0	0
Monthly Medical and MH Expenditures - All Funds	\$10,962	\$11,627
General Fund-Federal	\$5,488	\$5,742
General Fund-State and Other Sources	\$5,474	\$5,885

## **TOTAL**

	January 2019	April 2019
Number of Employed Clients/Non-Clients	35	37
Number Employed 0-91 Days with Firm	1	4
Number Employed 92-365 Days with Firm	1	1
Number Employed 366+ Days with Firm	33	32
Associated Apple Health Care Clients	62	64
Family Medical/Pregnant Women	0	1
Children's Medical and SCHIP	59	60
New Adult	3	3
Persons with Disabilities	0	0
Other Coverage	0	0
Monthly Medical and MH Expenditures - All Funds	\$11,866	\$12,531
General Fund-Federal	\$6,373	\$6,627
General Fund-State and Other Sources	\$5,492	\$5,903

#### 708. PIEPEL PREMIUM FRUIT

### Clients and non-clients with dependents with Apple Health Care coverage, by type of coverage

Associated Apple Health Care clients and estimated medical and mental health expenditures PREPARED BY: DSHS Research and Data Analysis Division, September 2019

## Employed Apple Health Care (AHC) clients and their AHC-covered dependents

	January 2019	April 2019
Number of Employed Clients	10	6
Number Employed 0-91 Days with Firm	1	1
Number Employed 92-365 Days with Firm	1	0
Number Employed 366+ Days with Firm	8	5
Associated Apple Health Care Clients	28	14
Family Medical/Pregnant Women	2	4
Children's Medical and SCHIP	15	7
New Adult	11	3
Persons with Disabilities	0	0
Other Coverage	0	0
Monthly Medical and MH Expenditures - All Funds	\$8,624	\$4,452
General Fund-Federal	\$6,697	\$2,877
General Fund-State and Other Sources	\$1,927	\$1,576

# Non-client individuals with dependents with Apple Health Care coverage

	January 2019	April 2019
Number of Employed Non-Clients	28	28
Number Employed 0-91 Days with Firm	1	3
Number Employed 92-365 Days with Firm	6	3
Number Employed 366+ Days with Firm	21	22
Associated Apple Health Care Clients	52	51
Family Medical/Pregnant Women	0	0
Children's Medical and SCHIP	51	50
New Adult	1	1
Persons with Disabilities	0	0
Other Coverage	0	0
Monthly Medical and MH Expenditures - All Funds	\$9,681	\$9,498
General Fund-Federal	\$5,022	\$4,930
General Fund-State and Other Sources	\$4,659	\$4,567

## **TOTAL**

	January 2019	April 2019
Number of Employed Clients/Non-Clients	38	34
Number Employed 0-91 Days with Firm	2	4
Number Employed 92-365 Days with Firm	7	3
Number Employed 366+ Days with Firm	29	27
Associated Apple Health Care Clients	80	65
Family Medical/Pregnant Women	2	4
Children's Medical and SCHIP	66	57
New Adult	12	4
Persons with Disabilities	0	0
Other Coverage	0	0
Monthly Medical and MH Expenditures - All Funds	\$18,305	\$13,950
General Fund-Federal	\$11,719	\$7,807
General Fund-State and Other Sources	\$6,586	\$6,143

#### **708. TRIPLE B CORPORATION**

### Clients and non-clients with dependents with Apple Health Care coverage, by type of coverage

Associated Apple Health Care clients and estimated medical and mental health expenditures PREPARED BY: DSHS Research and Data Analysis Division, September 2019

# Employed Apple Health Care (AHC) clients and their AHC-covered dependents

	January 2019	April 2019
Number of Employed Clients	13	12
Number Employed 0-91 Days with Firm	0	0
Number Employed 92-365 Days with Firm	1	1
Number Employed 366+ Days with Firm	12	11
Associated Apple Health Care Clients	41	42
Family Medical/Pregnant Women	3	4
Children's Medical and SCHIP	24	25
New Adult	14	13
Persons with Disabilities	0	0
Other Coverage	0	0
Monthly Medical and MH Expenditures - All Funds	\$12,081	\$12,266
General Fund-Federal	\$9,076	\$8,952
General Fund-State and Other Sources	\$3,005	\$3,314

# Non-client individuals with dependents with Apple Health Care coverage

	January 2019	April 2019
Number of Employed Non-Clients	24	23
Number Employed 0-91 Days with Firm	0	0
Number Employed 92-365 Days with Firm	0	0
Number Employed 366+ Days with Firm	24	23
Associated Apple Health Care Clients	43	41
Family Medical/Pregnant Women	1	1
Children's Medical and SCHIP	42	40
New Adult	0	0
Persons with Disabilities	0	0
Other Coverage	0	0
Monthly Medical and MH Expenditures - All Funds	\$7,808	\$7,470
General Fund-Federal	\$3,985	\$3,738
General Fund-State and Other Sources	\$3,823	\$3,732

# **TOTAL**

	January 2019	April 2019
Number of Employed Clients/Non-Clients	37	35
Number Employed 0-91 Days with Firm	0	0
Number Employed 92-365 Days with Firm	1	1
Number Employed 366+ Days with Firm	36	34
Associated Apple Health Care Clients	84	83
Family Medical/Pregnant Women	4	5
Children's Medical and SCHIP	66	65
New Adult	14	13
Persons with Disabilities	0	0
Other Coverage	0	0
Monthly Medical and MH Expenditures - All Funds	\$19,889	\$19,736
General Fund-Federal	\$13,061	\$12,690
General Fund-State and Other Sources	\$6,828	\$7,046

#### **708. TRUGREEN LAWN CARE**

# Clients and non-clients with dependents with Apple Health Care coverage, by type of coverage

Associated Apple Health Care clients and estimated medical and mental health expenditures PREPARED BY: DSHS Research and Data Analysis Division, September 2019

# Employed Apple Health Care (AHC) clients and their AHC-covered dependents

	January 2019	April 2019
Number of Employed Clients	18	14
Number Employed 0-91 Days with Firm	0	0
Number Employed 92-365 Days with Firm	5	2
Number Employed 366+ Days with Firm	13	12
Associated Apple Health Care Clients	40	32
Family Medical/Pregnant Women	3	2
Children's Medical and SCHIP	21	17
New Adult	16	13
Persons with Disabilities	0	0
Other Coverage	0	0
Monthly Medical and MH Expenditures - All Funds	\$12,394	\$9,852
General Fund-Federal	\$9,609	\$7,688
General Fund-State and Other Sources	\$2,784	\$2,164

# Non-client individuals with dependents with Apple Health Care coverage

	January 2019	April 2019
Number of Employed Non-Clients	20	20
Number Employed 0-91 Days with Firm	0	0
Number Employed 92-365 Days with Firm	0	0
Number Employed 366+ Days with Firm	20	20
Associated Apple Health Care Clients	32	31
Family Medical/Pregnant Women	0	0
Children's Medical and SCHIP	32	31
New Adult	0	0
Persons with Disabilities	0	0
Other Coverage	0	0
Monthly Medical and MH Expenditures - All Funds	\$5,785	\$5,593
General Fund-Federal	\$3,101	\$3,031
General Fund-State and Other Sources	\$2,684	\$2,562

# **TOTAL**

	January 2019	April 2019
Number of Employed Clients/Non-Clients	38	34
Number Employed 0-91 Days with Firm	0	0
Number Employed 92-365 Days with Firm	5	2
Number Employed 366+ Days with Firm	33	32
Associated Apple Health Care Clients	72	63
Family Medical/Pregnant Women	3	2
Children's Medical and SCHIP	53	48
New Adult	16	13
Persons with Disabilities	0	0
Other Coverage	0	0
Monthly Medical and MH Expenditures - All Funds	\$18,179	\$15,445
General Fund-Federal	\$12,710	\$10,719
General Fund-State and Other Sources	\$5,468	\$4,726

#### 708. TSA

## Clients and non-clients with dependents with Apple Health Care coverage, by type of coverage

Associated Apple Health Care clients and estimated medical and mental health expenditures PREPARED BY: DSHS Research and Data Analysis Division, September 2019

# Employed Apple Health Care (AHC) clients and their AHC-covered dependents

	January 2019	April 2019
Number of Employed Clients	14	11
Number Employed 0-91 Days with Firm	1	1
Number Employed 92-365 Days with Firm	6	4
Number Employed 366+ Days with Firm	7	6
Associated Apple Health Care Clients	36	28
Family Medical/Pregnant Women	5	4
Children's Medical and SCHIP	18	15
New Adult	13	9
Persons with Disabilities	0	0
Other Coverage	0	0
Monthly Medical and MH Expenditures - All Funds	\$11,438	\$8,628
General Fund-Federal	\$8,538	\$6,265
General Fund-State and Other Sources	\$2,900	\$2,362

# Non-client individuals with dependents with Apple Health Care coverage

	January 2019	April 2019
Number of Employed Non-Clients	23	24
Number Employed 0-91 Days with Firm	0	3
Number Employed 92-365 Days with Firm	2	1
Number Employed 366+ Days with Firm	21	20
Associated Apple Health Care Clients	53	55
Family Medical/Pregnant Women	0	0
Children's Medical and SCHIP	52	54
New Adult	1	1
Persons with Disabilities	0	0
Other Coverage	0	0
Monthly Medical and MH Expenditures - All Funds	\$9,918	\$10,313
General Fund-Federal	\$5,332	\$5,451
General Fund-State and Other Sources	\$4,586	\$4,861

# **TOTAL**

	January 2019	April 2019
Number of Employed Clients/Non-Clients	37	35
Number Employed 0-91 Days with Firm	1	4
Number Employed 92-365 Days with Firm	8	5
Number Employed 366+ Days with Firm	28	26
Associated Apple Health Care Clients	89	83
Family Medical/Pregnant Women	5	4
Children's Medical and SCHIP	70	69
New Adult	14	10
Persons with Disabilities	0	0
Other Coverage	0	0
Monthly Medical and MH Expenditures - All Funds	\$21,356	\$18,941
General Fund-Federal	\$13,870	\$11,717
General Fund-State and Other Sources	\$7,486	\$7,224

#### **719. ECOVA**

## Clients and non-clients with dependents with Apple Health Care coverage, by type of coverage

Associated Apple Health Care clients and estimated medical and mental health expenditures PREPARED BY: DSHS Research and Data Analysis Division, September 2019

# Employed Apple Health Care (AHC) clients and their AHC-covered dependents

	January 2019	April 2019
Number of Employed Clients	11	9
Number Employed 0-91 Days with Firm	0	0
Number Employed 92-365 Days with Firm	0	0
Number Employed 366+ Days with Firm	11	9
Associated Apple Health Care Clients	26	25
Family Medical/Pregnant Women	3	2
Children's Medical and SCHIP	16	16
New Adult	7	7
Persons with Disabilities	0	0
Other Coverage	0	0
Monthly Medical and MH Expenditures - All Funds	\$7,454	\$7,000
General Fund-Federal	\$5,245	\$5,018
General Fund-State and Other Sources	\$2,209	\$1,982

# Non-client individuals with dependents with Apple Health Care coverage

	January 2019	April 2019
Number of Employed Non-Clients	27	24
Number Employed 0-91 Days with Firm	0	0
Number Employed 92-365 Days with Firm	0	0
Number Employed 366+ Days with Firm	27	24
Associated Apple Health Care Clients	42	40
Family Medical/Pregnant Women	0	0
Children's Medical and SCHIP	41	39
New Adult	1	1
Persons with Disabilities	0	0
Other Coverage	0	0
Monthly Medical and MH Expenditures - All Funds	\$7,904	\$7,510
General Fund-Federal	\$4,325	\$4,206
General Fund-State and Other Sources	\$3,579	\$3,303

# **TOTAL**

	January 2019	April 2019
Number of Employed Clients/Non-Clients	38	33
Number Employed 0-91 Days with Firm	0	0
Number Employed 92-365 Days with Firm	0	0
Number Employed 366+ Days with Firm	38	33
Associated Apple Health Care Clients	68	65
Family Medical/Pregnant Women	3	2
Children's Medical and SCHIP	57	55
New Adult	8	8
Persons with Disabilities	0	0
Other Coverage	0	0
Monthly Medical and MH Expenditures - All Funds	\$15,358	\$14,509
General Fund-Federal	\$9,570	\$9,224
General Fund-State and Other Sources	\$5,788	\$5,286

#### 719. JOHN L SCOTT

## Clients and non-clients with dependents with Apple Health Care coverage, by type of coverage

Associated Apple Health Care clients and estimated medical and mental health expenditures PREPARED BY: DSHS Research and Data Analysis Division, September 2019

# Employed Apple Health Care (AHC) clients and their AHC-covered dependents

	January 2019	April 2019
Number of Employed Clients	26	24
Number Employed 0-91 Days with Firm	1	0
Number Employed 92-365 Days with Firm	1	3
Number Employed 366+ Days with Firm	24	21
Associated Apple Health Care Clients	61	54
Family Medical/Pregnant Women	7	8
Children's Medical and SCHIP	31	26
New Adult	22	19
Persons with Disabilities	1	1
Other Coverage	0	0
Monthly Medical and MH Expenditures - All Funds	\$19,679	\$17,862
General Fund-Federal	\$14,610	\$13,051
General Fund-State and Other Sources	\$5,069	\$4,811

# Non-client individuals with dependents with Apple Health Care coverage

	January 2019	April 2019
Number of Employed Non-Clients	10	11
Number Employed 0-91 Days with Firm	0	0
Number Employed 92-365 Days with Firm	0	0
Number Employed 366+ Days with Firm	10	11
Associated Apple Health Care Clients	16	19
Family Medical/Pregnant Women	0	0
Children's Medical and SCHIP	16	19
New Adult	0	0
Persons with Disabilities	0	0
Other Coverage	0	0
Monthly Medical and MH Expenditures - All Funds	\$2,883	\$3,442
General Fund-Federal	\$1,572	\$1,825
General Fund-State and Other Sources	\$1,311	\$1,617

# **TOTAL**

	January 2019	April 2019
Number of Employed Clients/Non-Clients	36	35
Number Employed 0-91 Days with Firm	1	0
Number Employed 92-365 Days with Firm	1	3
Number Employed 366+ Days with Firm	34	32
Associated Apple Health Care Clients	77	73
Family Medical/Pregnant Women	7	8
Children's Medical and SCHIP	47	45
New Adult	22	19
Persons with Disabilities	1	1
Other Coverage	0	0
Monthly Medical and MH Expenditures - All Funds	\$22,562	\$21,304
General Fund-Federal	\$16,182	\$14,876
General Fund-State and Other Sources	\$6,381	\$6,428

#### 719. KYLE MATHISON ORCHARDS

## Clients and non-clients with dependents with Apple Health Care coverage, by type of coverage

Associated Apple Health Care clients and estimated medical and mental health expenditures PREPARED BY: DSHS Research and Data Analysis Division, September 2019

### Employed Apple Health Care (AHC) clients and their AHC-covered dependents

	January 2019	April 2019
Number of Employed Clients	10	8
Number Employed 0-91 Days with Firm	0	0
Number Employed 92-365 Days with Firm	2	0
Number Employed 366+ Days with Firm	8	8
Associated Apple Health Care Clients	15	15
Family Medical/Pregnant Women	3	3
Children's Medical and SCHIP	9	8
New Adult	3	4
Persons with Disabilities	0	0
Other Coverage	0	0
Monthly Medical and MH Expenditures - All Funds	\$4,365	\$4,633
General Fund-Federal	\$2,833	\$3,184
General Fund-State and Other Sources	\$1,532	\$1,449

# Non-client individuals with dependents with Apple Health Care coverage

	January 2019	April 2019
Number of Employed Non-Clients	27	26
Number Employed 0-91 Days with Firm	0	0
Number Employed 92-365 Days with Firm	3	1
Number Employed 366+ Days with Firm	24	25
Associated Apple Health Care Clients	51	50
Family Medical/Pregnant Women	1	0
Children's Medical and SCHIP	50	49
New Adult	0	1
Persons with Disabilities	0	0
Other Coverage	0	0
Monthly Medical and MH Expenditures - All Funds	\$9,374	\$9,236
General Fund-Federal	\$4,830	\$4,847
General Fund-State and Other Sources	\$4,545	\$4,389

# **TOTAL**

	January 2019	April 2019
Number of Employed Clients/Non-Clients	37	34
Number Employed 0-91 Days with Firm	0	0
Number Employed 92-365 Days with Firm	5	1
Number Employed 366+ Days with Firm	32	33
Associated Apple Health Care Clients	66	65
Family Medical/Pregnant Women	4	3
Children's Medical and SCHIP	59	57
New Adult	3	5
Persons with Disabilities	0	0
Other Coverage	0	0
Monthly Medical and MH Expenditures - All Funds	\$13,739	\$13,869
General Fund-Federal	\$7,663	\$8,031
General Fund-State and Other Sources	\$6,076	\$5,838

#### 719. LAKE WASHINGTON SCHOOL DISTRICT

# Clients and non-clients with dependents with Apple Health Care coverage, by type of coverage

Associated Apple Health Care clients and estimated medical and mental health expenditures PREPARED BY: DSHS Research and Data Analysis Division, September 2019

### Employed Apple Health Care (AHC) clients and their AHC-covered dependents

	January 2019	April 2019
Number of Employed Clients	15	21
Number Employed 0-91 Days with Firm	1	1
Number Employed 92-365 Days with Firm	0	3
Number Employed 366+ Days with Firm	14	17
Associated Apple Health Care Clients	32	42
Family Medical/Pregnant Women	1	3
Children's Medical and SCHIP	15	18
New Adult	12	17
Persons with Disabilities	3	3
Other Coverage	1	1
Monthly Medical and MH Expenditures - All Funds	\$10,673	\$14,389
General Fund-Federal	\$7,868	\$10,810
General Fund-State and Other Sources	\$2,805	\$3,579

# Non-client individuals with dependents with Apple Health Care coverage

	January 2019	April 2019
Number of Employed Non-Clients	17	18
Number Employed 0-91 Days with Firm	0	0
Number Employed 92-365 Days with Firm	1	0
Number Employed 366+ Days with Firm	16	18
Associated Apple Health Care Clients	22	22
Family Medical/Pregnant Women	0	0
Children's Medical and SCHIP	21	21
New Adult	0	0
Persons with Disabilities	0	0
Other Coverage	1	1
Monthly Medical and MH Expenditures - All Funds	\$4,152	\$4,162
General Fund-Federal	\$2,136	\$2,114
General Fund-State and Other Sources	\$2,017	\$2,047

# **TOTAL**

	January 2019	April 2019
Number of Employed Clients/Non-Clients	32	39
Number Employed 0-91 Days with Firm	1	1
Number Employed 92-365 Days with Firm	1	3
Number Employed 366+ Days with Firm	30	35
Associated Apple Health Care Clients	54	64
Family Medical/Pregnant Women	1	3
Children's Medical and SCHIP	36	39
New Adult	12	17
Persons with Disabilities	3	3
Other Coverage	2	2
Monthly Medical and MH Expenditures - All Funds	\$14,825	\$18,550
General Fund-Federal	\$10,004	\$12,924
General Fund-State and Other Sources	\$4,822	\$5,626

#### 719. RIGHT AT HOME

## Clients and non-clients with dependents with Apple Health Care coverage, by type of coverage

Associated Apple Health Care clients and estimated medical and mental health expenditures PREPARED BY: DSHS Research and Data Analysis Division, September 2019

# Employed Apple Health Care (AHC) clients and their AHC-covered dependents

	January 2019	April 2019
Number of Employed Clients	29	32
Number Employed 0-91 Days with Firm	1	4
Number Employed 92-365 Days with Firm	7	5
Number Employed 366+ Days with Firm	21	23
Associated Apple Health Care Clients	53	68
Family Medical/Pregnant Women	7	9
Children's Medical and SCHIP	20	31
New Adult	23	26
Persons with Disabilities	3	2
Other Coverage	0	0
Monthly Medical and MH Expenditures - All Funds	\$18,927	\$22,679
General Fund-Federal	\$14,451	\$16,977
General Fund-State and Other Sources	\$4,476	\$5,702

# Non-client individuals with dependents with Apple Health Care coverage

	January 2019	April 2019
Number of Employed Non-Clients	5	5
Number Employed 0-91 Days with Firm	0	0
Number Employed 92-365 Days with Firm	0	0
Number Employed 366+ Days with Firm	5	5
Associated Apple Health Care Clients	7	7
Family Medical/Pregnant Women	0	0
Children's Medical and SCHIP	7	7
New Adult	0	0
Persons with Disabilities	0	0
Other Coverage	0	0
Monthly Medical and MH Expenditures - All Funds	\$1,282	\$1,282
General Fund-Federal	\$641	\$641
General Fund-State and Other Sources	\$641	\$641

# **TOTAL**

	January 2019	April 2019
Number of Employed Clients/Non-Clients	34	37
Number Employed 0-91 Days with Firm	1	4
Number Employed 92-365 Days with Firm	7	5
Number Employed 366+ Days with Firm	26	28
Associated Apple Health Care Clients	60	75
Family Medical/Pregnant Women	7	9
Children's Medical and SCHIP	27	38
New Adult	23	26
Persons with Disabilities	3	2
Other Coverage	0	0
Monthly Medical and MH Expenditures - All Funds	\$20,209	\$23,961
General Fund-Federal	\$15,092	\$17,618
General Fund-State and Other Sources	\$5,117	\$6,343

#### 719. TRANS OCEAN PRODUCTS

### Clients and non-clients with dependents with Apple Health Care coverage, by type of coverage

Associated Apple Health Care clients and estimated medical and mental health expenditures PREPARED BY: DSHS Research and Data Analysis Division, September 2019

### Employed Apple Health Care (AHC) clients and their AHC-covered dependents

	January 2019	April 2019
Number of Employed Clients	4	4
Number Employed 0-91 Days with Firm	0	0
Number Employed 92-365 Days with Firm	0	0
Number Employed 366+ Days with Firm	4	4
Associated Apple Health Care Clients	8	8
Family Medical/Pregnant Women	0	0
Children's Medical and SCHIP	4	4
New Adult	3	3
Persons with Disabilities	1	1
Other Coverage	0	0
Monthly Medical and MH Expenditures - All Funds	\$2,975	\$2,975
General Fund-Federal	\$2,138	\$2,138
General Fund-State and Other Sources	\$837	\$837

# Non-client individuals with dependents with Apple Health Care coverage

	January 2019	April 2019
Number of Employed Non-Clients	32	31
Number Employed 0-91 Days with Firm	1	0
Number Employed 92-365 Days with Firm	1	2
Number Employed 366+ Days with Firm	30	29
Associated Apple Health Care Clients	64	63
Family Medical/Pregnant Women	0	0
Children's Medical and SCHIP	60	59
New Adult	4	4
Persons with Disabilities	0	0
Other Coverage	0	0
Monthly Medical and MH Expenditures - All Funds	\$12,641	\$12,496
General Fund-Federal	\$7,444	\$7,267
General Fund-State and Other Sources	\$5,197	\$5,229

# **TOTAL**

	January 2019	April 2019
Number of Employed Clients/Non-Clients	36	35
Number Employed 0-91 Days with Firm	1	0
Number Employed 92-365 Days with Firm	1	2
Number Employed 366+ Days with Firm	34	33
Associated Apple Health Care Clients	72	71
Family Medical/Pregnant Women	0	0
Children's Medical and SCHIP	64	63
New Adult	7	7
Persons with Disabilities	1	1
Other Coverage	0	0
Monthly Medical and MH Expenditures - All Funds	\$15,616	\$15,470
General Fund-Federal	\$9,582	\$9,405
General Fund-State and Other Sources	\$6,034	\$6,066

#### 725. CROSSMARK

## Clients and non-clients with dependents with Apple Health Care coverage, by type of coverage

Associated Apple Health Care clients and estimated medical and mental health expenditures PREPARED BY: DSHS Research and Data Analysis Division, September 2019

# Employed Apple Health Care (AHC) clients and their AHC-covered dependents

	January 2019	April 2019
Number of Employed Clients	29	25
Number Employed 0-91 Days with Firm	3	1
Number Employed 92-365 Days with Firm	6	4
Number Employed 366+ Days with Firm	20	20
Associated Apple Health Care Clients	47	38
Family Medical/Pregnant Women	4	2
Children's Medical and SCHIP	17	13
New Adult	26	23
Persons with Disabilities	0	0
Other Coverage	0	0
Monthly Medical and MH Expenditures - All Funds	\$16,673	\$13,678
General Fund-Federal	\$13,974	\$11,826
General Fund-State and Other Sources	\$2,699	\$1,852

# Non-client individuals with dependents with Apple Health Care coverage

	January 2019	April 2019
Number of Employed Non-Clients	8	8
Number Employed 0-91 Days with Firm	0	0
Number Employed 92-365 Days with Firm	0	0
Number Employed 366+ Days with Firm	8	8
Associated Apple Health Care Clients	5	6
Family Medical/Pregnant Women	0	0
Children's Medical and SCHIP	5	6
New Adult	0	0
Persons with Disabilities	0	0
Other Coverage	0	0
Monthly Medical and MH Expenditures - All Funds	\$865	\$1,048
General Fund-Federal	\$402	\$493
General Fund-State and Other Sources	\$463	\$555

# **TOTAL**

	January 2019	April 2019
Number of Employed Clients/Non-Clients	37	33
Number Employed 0-91 Days with Firm	3	1
Number Employed 92-365 Days with Firm	6	4
Number Employed 366+ Days with Firm	28	28
Associated Apple Health Care Clients	52	44
Family Medical/Pregnant Women	4	2
Children's Medical and SCHIP	22	19
New Adult	26	23
Persons with Disabilities	0	0
Other Coverage	0	0
Monthly Medical and MH Expenditures - All Funds	\$17,538	\$14,726
General Fund-Federal	\$14,376	\$12,320
General Fund-State and Other Sources	\$3,162	\$2,407

#### **725. HERITAGE BANK**

## Clients and non-clients with dependents with Apple Health Care coverage, by type of coverage

Associated Apple Health Care clients and estimated medical and mental health expenditures PREPARED BY: DSHS Research and Data Analysis Division, September 2019

# Employed Apple Health Care (AHC) clients and their AHC-covered dependents

	January 2019	April 2019
Number of Employed Clients	13	12
Number Employed 0-91 Days with Firm	0	0
Number Employed 92-365 Days with Firm	3	2
Number Employed 366+ Days with Firm	10	10
Associated Apple Health Care Clients	41	42
Family Medical/Pregnant Women	3	2
Children's Medical and SCHIP	27	27
New Adult	11	13
Persons with Disabilities	0	0
Other Coverage	0	0
Monthly Medical and MH Expenditures - All Funds	\$11,275	\$11,697
General Fund-Federal	\$8,023	\$8,745
General Fund-State and Other Sources	\$3,252	\$2,951

# Non-client individuals with dependents with Apple Health Care coverage

	January 2019	April 2019
Number of Employed Non-Clients	23	22
Number Employed 0-91 Days with Firm	0	0
Number Employed 92-365 Days with Firm	0	0
Number Employed 366+ Days with Firm	23	22
Associated Apple Health Care Clients	39	35
Family Medical/Pregnant Women	0	0
Children's Medical and SCHIP	39	35
New Adult	0	0
Persons with Disabilities	0	0
Other Coverage	0	0
Monthly Medical and MH Expenditures - All Funds	\$7,077	\$6,335
General Fund-Federal	\$3,721	\$3,376
General Fund-State and Other Sources	\$3,356	\$2,959

# **TOTAL**

	January 2019	April 2019
Number of Employed Clients/Non-Clients	36	34
Number Employed 0-91 Days with Firm	0	0
Number Employed 92-365 Days with Firm	3	2
Number Employed 366+ Days with Firm	33	32
Associated Apple Health Care Clients	80	77
Family Medical/Pregnant Women	3	2
Children's Medical and SCHIP	66	62
New Adult	11	13
Persons with Disabilities	0	0
Other Coverage	0	0
Monthly Medical and MH Expenditures - All Funds	\$18,352	\$18,031
General Fund-Federal	\$11,743	\$12,121
General Fund-State and Other Sources	\$6,608	\$5,910

#### **725. KITSAP TENANT SUPPORT**

## Clients and non-clients with dependents with Apple Health Care coverage, by type of coverage

Associated Apple Health Care clients and estimated medical and mental health expenditures PREPARED BY: DSHS Research and Data Analysis Division, September 2019

### Employed Apple Health Care (AHC) clients and their AHC-covered dependents

	January 2019	April 2019
Number of Employed Clients	23	22
Number Employed 0-91 Days with Firm	1	0
Number Employed 92-365 Days with Firm	3	2
Number Employed 366+ Days with Firm	19	20
Associated Apple Health Care Clients	50	49
Family Medical/Pregnant Women	6	6
Children's Medical and SCHIP	27	26
New Adult	15	15
Persons with Disabilities	2	2
Other Coverage	0	0
Monthly Medical and MH Expenditures - All Funds	\$16,217	\$16,034
General Fund-Federal	\$11,361	\$11,270
General Fund-State and Other Sources	\$4,856	\$4,765

# Non-client individuals with dependents with Apple Health Care coverage

	January 2019	April 2019
Number of Employed Non-Clients	12	13
Number Employed 0-91 Days with Firm	0	0
Number Employed 92-365 Days with Firm	0	1
Number Employed 366+ Days with Firm	12	12
Associated Apple Health Care Clients	11	18
Family Medical/Pregnant Women	0	0
Children's Medical and SCHIP	10	18
New Adult	1	0
Persons with Disabilities	0	0
Other Coverage	0	0
Monthly Medical and MH Expenditures - All Funds	\$2,264	\$3,287
General Fund-Federal	\$1,401	\$1,670
General Fund-State and Other Sources	\$863	\$1,617

# **TOTAL**

	January 2019	April 2019
Number of Employed Clients/Non-Clients	35	35
Number Employed 0-91 Days with Firm	1	0
Number Employed 92-365 Days with Firm	3	3
Number Employed 366+ Days with Firm	31	32
Associated Apple Health Care Clients	61	67
Family Medical/Pregnant Women	6	6
Children's Medical and SCHIP	37	44
New Adult	16	15
Persons with Disabilities	2	2
Other Coverage	0	0
Monthly Medical and MH Expenditures - All Funds	\$18,482	\$19,321
General Fund-Federal	\$12,762	\$12,939
General Fund-State and Other Sources	\$5,720	\$6,382

#### 725. NORTH SEATTLE COMMUNITY COLLEGE

### Clients and non-clients with dependents with Apple Health Care coverage, by type of coverage

Associated Apple Health Care clients and estimated medical and mental health expenditures PREPARED BY: DSHS Research and Data Analysis Division, September 2019

# Employed Apple Health Care (AHC) clients and their AHC-covered dependents

	January 2019	April 2019
Number of Employed Clients	30	29
Number Employed 0-91 Days with Firm	1	1
Number Employed 92-365 Days with Firm	4	6
Number Employed 366+ Days with Firm	25	22
Associated Apple Health Care Clients	43	45
Family Medical/Pregnant Women	4	4
Children's Medical and SCHIP	14	17
New Adult	22	22
Persons with Disabilities	3	2
Other Coverage	0	0
Monthly Medical and MH Expenditures - All Funds	\$15,775	\$16,039
General Fund-Federal	\$12,658	\$12,790
General Fund-State and Other Sources	\$3,117	\$3,249

# Non-client individuals with dependents with Apple Health Care coverage

	January 2019	April 2019
Number of Employed Non-Clients	5	6
Number Employed 0-91 Days with Firm	0	1
Number Employed 92-365 Days with Firm	0	0
Number Employed 366+ Days with Firm	5	5
Associated Apple Health Care Clients	10	10
Family Medical/Pregnant Women	0	0
Children's Medical and SCHIP	9	8
New Adult	1	2
Persons with Disabilities	0	0
Other Coverage	0	0
Monthly Medical and MH Expenditures - All Funds	\$2,100	\$2,369
General Fund-Federal	\$1,267	\$1,618
General Fund-State and Other Sources	\$833	\$751

# **TOTAL**

	January 2019	April 2019
Number of Employed Clients/Non-Clients	35	35
Number Employed 0-91 Days with Firm	1	2
Number Employed 92-365 Days with Firm	4	6
Number Employed 366+ Days with Firm	30	27
Associated Apple Health Care Clients	53	55
Family Medical/Pregnant Women	4	4
Children's Medical and SCHIP	23	25
New Adult	23	24
Persons with Disabilities	3	2
Other Coverage	0	0
Monthly Medical and MH Expenditures - All Funds	\$17,875	\$18,407
General Fund-Federal	\$13,924	\$14,408
General Fund-State and Other Sources	\$3,950	\$4,000

#### 725. TAYLOR ORCHARDS LLC

### Clients and non-clients with dependents with Apple Health Care coverage, by type of coverage

Associated Apple Health Care clients and estimated medical and mental health expenditures PREPARED BY: DSHS Research and Data Analysis Division, September 2019

### Employed Apple Health Care (AHC) clients and their AHC-covered dependents

	January 2019	April 2019
Number of Employed Clients	5	6
Number Employed 0-91 Days with Firm	0	0
Number Employed 92-365 Days with Firm	0	0
Number Employed 366+ Days with Firm	5	6
Associated Apple Health Care Clients	13	17
Family Medical/Pregnant Women	2	2
Children's Medical and SCHIP	4	6
New Adult	6	8
Persons with Disabilities	1	1
Other Coverage	0	0
Monthly Medical and MH Expenditures - All Funds	\$5,238	\$6,507
General Fund-Federal	\$3,920	\$4,988
General Fund-State and Other Sources	\$1,318	\$1,519

# Non-client individuals with dependents with Apple Health Care coverage

	January 2019	April 2019
Number of Employed Non-Clients	32	27
Number Employed 0-91 Days with Firm	1	1
Number Employed 92-365 Days with Firm	3	1
Number Employed 366+ Days with Firm	28	25
Associated Apple Health Care Clients	51	49
Family Medical/Pregnant Women	0	0
Children's Medical and SCHIP	50	49
New Adult	0	0
Persons with Disabilities	1	0
Other Coverage	0	0
Monthly Medical and MH Expenditures - All Funds	\$9,470	\$8,771
General Fund-Federal	\$4,639	\$4,263
General Fund-State and Other Sources	\$4,832	\$4,508

# **TOTAL**

	January 2019	April 2019
Number of Employed Clients/Non-Clients	37	33
Number Employed 0-91 Days with Firm	1	1
Number Employed 92-365 Days with Firm	3	1
Number Employed 366+ Days with Firm	33	31
Associated Apple Health Care Clients	64	66
Family Medical/Pregnant Women	2	2
Children's Medical and SCHIP	54	55
New Adult	6	8
Persons with Disabilities	2	1
Other Coverage	0	0
Monthly Medical and MH Expenditures - All Funds	\$14,708	\$15,278
General Fund-Federal	\$8,558	\$9,251
General Fund-State and Other Sources	\$6,150	\$6,027

#### 730. CASCADE LIVING GROUP

## Clients and non-clients with dependents with Apple Health Care coverage, by type of coverage

Associated Apple Health Care clients and estimated medical and mental health expenditures PREPARED BY: DSHS Research and Data Analysis Division, September 2019

# Employed Apple Health Care (AHC) clients and their AHC-covered dependents

	January 2019	April 2019
Number of Employed Clients	23	20
Number Employed 0-91 Days with Firm	1	2
Number Employed 92-365 Days with Firm	10	6
Number Employed 366+ Days with Firm	12	12
Associated Apple Health Care Clients	40	38
Family Medical/Pregnant Women	2	3
Children's Medical and SCHIP	17	17
New Adult	19	16
Persons with Disabilities	2	2
Other Coverage	0	0
Monthly Medical and MH Expenditures - All Funds	\$14,378	\$13,476
General Fund-Federal	\$11,309	\$10,207
General Fund-State and Other Sources	\$3,069	\$3,269

# Non-client individuals with dependents with Apple Health Care coverage

	January 2019	April 2019
Number of Employed Non-Clients	13	13
Number Employed 0-91 Days with Firm	0	0
Number Employed 92-365 Days with Firm	1	1
Number Employed 366+ Days with Firm	12	12
Associated Apple Health Care Clients	17	15
Family Medical/Pregnant Women	0	0
Children's Medical and SCHIP	17	15
New Adult	0	0
Persons with Disabilities	0	0
Other Coverage	0	0
Monthly Medical and MH Expenditures - All Funds	\$3,066	\$2,719
General Fund-Federal	\$1,664	\$1,438
General Fund-State and Other Sources	\$1,403	\$1,281

# **TOTAL**

	January 2019	April 2019
Number of Employed Clients/Non-Clients	36	33
Number Employed 0-91 Days with Firm	1	2
Number Employed 92-365 Days with Firm	11	7
Number Employed 366+ Days with Firm	24	24
Associated Apple Health Care Clients	57	53
Family Medical/Pregnant Women	2	3
Children's Medical and SCHIP	34	32
New Adult	19	16
Persons with Disabilities	2	2
Other Coverage	0	0
Monthly Medical and MH Expenditures - All Funds	\$17,444	\$16,195
General Fund-Federal	\$12,972	\$11,645
General Fund-State and Other Sources	\$4,472	\$4,550

#### 730. CHARLIES PRODUCE

## Clients and non-clients with dependents with Apple Health Care coverage, by type of coverage

Associated Apple Health Care clients and estimated medical and mental health expenditures PREPARED BY: DSHS Research and Data Analysis Division, September 2019

# Employed Apple Health Care (AHC) clients and their AHC-covered dependents

	January 2019	April 2019
Number of Employed Clients	15	10
Number Employed 0-91 Days with Firm	2	0
Number Employed 92-365 Days with Firm	4	2
Number Employed 366+ Days with Firm	9	8
Associated Apple Health Care Clients	28	21
Family Medical/Pregnant Women	6	6
Children's Medical and SCHIP	11	9
New Adult	11	6
Persons with Disabilities	0	0
Other Coverage	0	0
Monthly Medical and MH Expenditures - All Funds	\$9,706	\$7,081
General Fund-Federal	\$7,238	\$4,842
General Fund-State and Other Sources	\$2,468	\$2,240

# Non-client individuals with dependents with Apple Health Care coverage

	January 2019	April 2019
Number of Employed Non-Clients	22	22
Number Employed 0-91 Days with Firm	0	0
Number Employed 92-365 Days with Firm	1	0
Number Employed 366+ Days with Firm	21	22
Associated Apple Health Care Clients	45	45
Family Medical/Pregnant Women	2	2
Children's Medical and SCHIP	42	42
New Adult	1	1
Persons with Disabilities	0	0
Other Coverage	0	0
Monthly Medical and MH Expenditures - All Funds	\$8,929	\$9,023
General Fund-Federal	\$5,020	\$4,806
General Fund-State and Other Sources	\$3,909	\$4,216

# **TOTAL**

	January 2019	April 2019
Number of Employed Clients/Non-Clients	37	32
Number Employed 0-91 Days with Firm	2	0
Number Employed 92-365 Days with Firm	5	2
Number Employed 366+ Days with Firm	30	30
Associated Apple Health Care Clients	73	66
Family Medical/Pregnant Women	8	8
Children's Medical and SCHIP	53	51
New Adult	12	7
Persons with Disabilities	0	0
Other Coverage	0	0
Monthly Medical and MH Expenditures - All Funds	\$18,636	\$16,104
General Fund-Federal	\$12,259	\$9,648
General Fund-State and Other Sources	\$6,377	\$6,456

#### 730. CHURCH AND DWIGHT

## Clients and non-clients with dependents with Apple Health Care coverage, by type of coverage

Associated Apple Health Care clients and estimated medical and mental health expenditures PREPARED BY: DSHS Research and Data Analysis Division, September 2019

# Employed Apple Health Care (AHC) clients and their AHC-covered dependents

	January 2019	April 2019
Number of Employed Clients	5	5
Number Employed 0-91 Days with Firm	0	1
Number Employed 92-365 Days with Firm	2	2
Number Employed 366+ Days with Firm	3	2
Associated Apple Health Care Clients	17	13
Family Medical/Pregnant Women	1	1
Children's Medical and SCHIP	10	7
New Adult	6	5
Persons with Disabilities	0	0
Other Coverage	0	0
Monthly Medical and MH Expenditures - All Funds	\$4,996	\$3,994
General Fund-Federal	\$3,799	\$3,081
General Fund-State and Other Sources	\$1,197	\$913

# Non-client individuals with dependents with Apple Health Care coverage

	January 2019	April 2019
Number of Employed Non-Clients	30	29
Number Employed 0-91 Days with Firm	0	0
Number Employed 92-365 Days with Firm	0	0
Number Employed 366+ Days with Firm	30	29
Associated Apple Health Care Clients	56	50
Family Medical/Pregnant Women	0	0
Children's Medical and SCHIP	56	50
New Adult	0	0
Persons with Disabilities	0	0
Other Coverage	0	0
Monthly Medical and MH Expenditures - All Funds	\$10,143	\$9,063
General Fund-Federal	\$5,384	\$4,792
General Fund-State and Other Sources	\$4,759	\$4,271

# **TOTAL**

	January 2019	April 2019
Number of Employed Clients/Non-Clients	35	34
Number Employed 0-91 Days with Firm	0	1
Number Employed 92-365 Days with Firm	2	2
Number Employed 366+ Days with Firm	33	31
Associated Apple Health Care Clients	73	63
Family Medical/Pregnant Women	1	1
Children's Medical and SCHIP	66	57
New Adult	6	5
Persons with Disabilities	0	0
Other Coverage	0	0
Monthly Medical and MH Expenditures - All Funds	\$15,139	\$13,057
General Fund-Federal	\$9,183	\$7,873
General Fund-State and Other Sources	\$5,956	\$5,184

#### 730. FEAST FOODS LLC

## Clients and non-clients with dependents with Apple Health Care coverage, by type of coverage

Associated Apple Health Care clients and estimated medical and mental health expenditures PREPARED BY: DSHS Research and Data Analysis Division, September 2019

# Employed Apple Health Care (AHC) clients and their AHC-covered dependents

	January 2019	April 2019
Number of Employed Clients	23	25
Number Employed 0-91 Days with Firm	0	1
Number Employed 92-365 Days with Firm	7	7
Number Employed 366+ Days with Firm	16	17
Associated Apple Health Care Clients	26	28
Family Medical/Pregnant Women	4	3
Children's Medical and SCHIP	10	10
New Adult	11	13
Persons with Disabilities	1	2
Other Coverage	0	0
Monthly Medical and MH Expenditures - All Funds	\$9,503	\$10,839
General Fund-Federal	\$7,136	\$8,238
General Fund-State and Other Sources	\$2,366	\$2,601

# Non-client individuals with dependents with Apple Health Care coverage

	January 2019	April 2019
Number of Employed Non-Clients	10	11
Number Employed 0-91 Days with Firm	1	0
Number Employed 92-365 Days with Firm	1	1
Number Employed 366+ Days with Firm	8	10
Associated Apple Health Care Clients	22	22
Family Medical/Pregnant Women	0	0
Children's Medical and SCHIP	22	22
New Adult	0	0
Persons with Disabilities	0	0
Other Coverage	0	0
Monthly Medical and MH Expenditures - All Funds	\$3,900	\$3,950
General Fund-Federal	\$1,967	\$2,023
General Fund-State and Other Sources	\$1,933	\$1,928

# **TOTAL**

	January 2019	April 2019
Number of Employed Clients/Non-Clients	33	36
Number Employed 0-91 Days with Firm	1	1
Number Employed 92-365 Days with Firm	8	8
Number Employed 366+ Days with Firm	24	27
Associated Apple Health Care Clients	48	50
Family Medical/Pregnant Women	4	3
Children's Medical and SCHIP	32	32
New Adult	11	13
Persons with Disabilities	1	2
Other Coverage	0	0
Monthly Medical and MH Expenditures - All Funds	\$13,402	\$14,789
General Fund-Federal	\$9,103	\$10,261
General Fund-State and Other Sources	\$4,299	\$4,528

#### 730. HOLLAND AMERICA LINE

## Clients and non-clients with dependents with Apple Health Care coverage, by type of coverage

Associated Apple Health Care clients and estimated medical and mental health expenditures PREPARED BY: DSHS Research and Data Analysis Division, September 2019

# Employed Apple Health Care (AHC) clients and their AHC-covered dependents

	January 2019	April 2019
Number of Employed Clients	16	14
Number Employed 0-91 Days with Firm	0	0
Number Employed 92-365 Days with Firm	2	2
Number Employed 366+ Days with Firm	14	12
Associated Apple Health Care Clients	51	41
Family Medical/Pregnant Women	6	4
Children's Medical and SCHIP	31	25
New Adult	14	12
Persons with Disabilities	0	0
Other Coverage	0	0
Monthly Medical and MH Expenditures - All Funds	\$14,724	\$11,814
General Fund-Federal	\$10,398	\$8,509
General Fund-State and Other Sources	\$4,327	\$3,305

# Non-client individuals with dependents with Apple Health Care coverage

	January 2019	April 2019
Number of Employed Non-Clients	19	20
Number Employed 0-91 Days with Firm	0	0
Number Employed 92-365 Days with Firm	0	0
Number Employed 366+ Days with Firm	19	20
Associated Apple Health Care Clients	34	36
Family Medical/Pregnant Women	0	0
Children's Medical and SCHIP	33	35
New Adult	0	0
Persons with Disabilities	1	1
Other Coverage	0	0
Monthly Medical and MH Expenditures - All Funds	\$6,865	\$7,250
General Fund-Federal	\$3,615	\$3,755
General Fund-State and Other Sources	\$3,250	\$3,495

# **TOTAL**

	January 2019	April 2019
Number of Employed Clients/Non-Clients	35	34
Number Employed 0-91 Days with Firm	0	0
Number Employed 92-365 Days with Firm	2	2
Number Employed 366+ Days with Firm	33	32
Associated Apple Health Care Clients	85	77
Family Medical/Pregnant Women	6	4
Children's Medical and SCHIP	64	60
New Adult	14	12
Persons with Disabilities	1	1
Other Coverage	0	0
Monthly Medical and MH Expenditures - All Funds	\$21,589	\$19,064
General Fund-Federal	\$14,013	\$12,264
General Fund-State and Other Sources	\$7,576	\$6,800

#### **730. SUNRISE DENTAL**

## Clients and non-clients with dependents with Apple Health Care coverage, by type of coverage

Associated Apple Health Care clients and estimated medical and mental health expenditures PREPARED BY: DSHS Research and Data Analysis Division, September 2019

# Employed Apple Health Care (AHC) clients and their AHC-covered dependents

	January 2019	April 2019
Number of Employed Clients	15	12
Number Employed 0-91 Days with Firm	1	0
Number Employed 92-365 Days with Firm	3	2
Number Employed 366+ Days with Firm	11	10
Associated Apple Health Care Clients	47	33
Family Medical/Pregnant Women	7	6
Children's Medical and SCHIP	34	22
New Adult	6	5
Persons with Disabilities	0	0
Other Coverage	0	0
Monthly Medical and MH Expenditures - All Funds	\$12,297	\$9,010
General Fund-Federal	\$7,449	\$5,589
General Fund-State and Other Sources	\$4,847	\$3,421

# Non-client individuals with dependents with Apple Health Care coverage

	January 2019	April 2019
Number of Employed Non-Clients	20	22
Number Employed 0-91 Days with Firm	0	0
Number Employed 92-365 Days with Firm	0	1
Number Employed 366+ Days with Firm	20	21
Associated Apple Health Care Clients	32	38
Family Medical/Pregnant Women	0	0
Children's Medical and SCHIP	32	38
New Adult	0	0
Persons with Disabilities	0	0
Other Coverage	0	0
Monthly Medical and MH Expenditures - All Funds	\$5,785	\$6,922
General Fund-Federal	\$3,101	\$3,565
General Fund-State and Other Sources	\$2,684	\$3,357

# **TOTAL**

	January 2019	April 2019
Number of Employed Clients/Non-Clients	35	34
Number Employed 0-91 Days with Firm	1	0
Number Employed 92-365 Days with Firm	3	3
Number Employed 366+ Days with Firm	31	31
Associated Apple Health Care Clients	79	71
Family Medical/Pregnant Women	7	6
Children's Medical and SCHIP	66	60
New Adult	6	5
Persons with Disabilities	0	0
Other Coverage	0	0
Monthly Medical and MH Expenditures - All Funds	\$18,082	\$15,932
General Fund-Federal	\$10,551	\$9,154
General Fund-State and Other Sources	\$7,532	\$6,778

#### 736. 7 CEDARS CASINO

# Clients and non-clients with dependents with Apple Health Care coverage, by type of coverage

Associated Apple Health Care clients and estimated medical and mental health expenditures PREPARED BY: DSHS Research and Data Analysis Division, September 2019

# Employed Apple Health Care (AHC) clients and their AHC-covered dependents

	January 2019	April 2019
Number of Employed Clients	22	16
Number Employed 0-91 Days with Firm	0	0
Number Employed 92-365 Days with Firm	4	3
Number Employed 366+ Days with Firm	18	13
Associated Apple Health Care Clients	42	35
Family Medical/Pregnant Women	3	4
Children's Medical and SCHIP	19	16
New Adult	20	15
Persons with Disabilities	0	0
Other Coverage	0	0
Monthly Medical and MH Expenditures - All Funds	\$13,876	\$11,521
General Fund-Federal	\$11,274	\$9,013
General Fund-State and Other Sources	\$2,601	\$2,508

# Non-client individuals with dependents with Apple Health Care coverage

	January 2019	April 2019
Number of Employed Non-Clients	14	16
Number Employed 0-91 Days with Firm	0	0
Number Employed 92-365 Days with Firm	0	0
Number Employed 366+ Days with Firm	14	16
Associated Apple Health Care Clients	29	29
Family Medical/Pregnant Women	0	0
Children's Medical and SCHIP	28	28
New Adult	1	1
Persons with Disabilities	0	0
Other Coverage	0	0
Monthly Medical and MH Expenditures - All Funds	\$5,476	\$5,476
General Fund-Federal	\$3,242	\$3,242
General Fund-State and Other Sources	\$2,235	\$2,235

# **TOTAL**

	January 2019	April 2019
Number of Employed Clients/Non-Clients	36	32
Number Employed 0-91 Days with Firm	0	0
Number Employed 92-365 Days with Firm	4	3
Number Employed 366+ Days with Firm	32	29
Associated Apple Health Care Clients	71	64
Family Medical/Pregnant Women	3	4
Children's Medical and SCHIP	47	44
New Adult	21	16
Persons with Disabilities	0	0
Other Coverage	0	0
Monthly Medical and MH Expenditures - All Funds	\$19,352	\$16,998
General Fund-Federal	\$14,516	\$12,255
General Fund-State and Other Sources	\$4,836	\$4,743

#### 736. DISH NETWORK

## Clients and non-clients with dependents with Apple Health Care coverage, by type of coverage

Associated Apple Health Care clients and estimated medical and mental health expenditures PREPARED BY: DSHS Research and Data Analysis Division, September 2019

# Employed Apple Health Care (AHC) clients and their AHC-covered dependents

	January 2019	April 2019
Number of Employed Clients	18	16
Number Employed 0-91 Days with Firm	1	0
Number Employed 92-365 Days with Firm	0	2
Number Employed 366+ Days with Firm	17	14
Associated Apple Health Care Clients	33	31
Family Medical/Pregnant Women	5	6
Children's Medical and SCHIP	13	13
New Adult	15	12
Persons with Disabilities	0	0
Other Coverage	0	0
Monthly Medical and MH Expenditures - All Funds	\$11,426	\$10,524
General Fund-Federal	\$8,965	\$7,864
General Fund-State and Other Sources	\$2,460	\$2,660

# Non-client individuals with dependents with Apple Health Care coverage

	January 2019	April 2019
Number of Employed Non-Clients	19	15
Number Employed 0-91 Days with Firm	1	0
Number Employed 92-365 Days with Firm	0	0
Number Employed 366+ Days with Firm	18	15
Associated Apple Health Care Clients	38	35
Family Medical/Pregnant Women	1	1
Children's Medical and SCHIP	37	34
New Adult	0	0
Persons with Disabilities	0	0
Other Coverage	0	0
Monthly Medical and MH Expenditures - All Funds	\$7,164	\$6,634
General Fund-Federal	\$3,765	\$3,447
General Fund-State and Other Sources	\$3,400	\$3,186

# **TOTAL**

	January 2019	April 2019
Number of Employed Clients/Non-Clients	37	31
Number Employed 0-91 Days with Firm	2	0
Number Employed 92-365 Days with Firm	0	2
Number Employed 366+ Days with Firm	35	29
Associated Apple Health Care Clients	71	66
Family Medical/Pregnant Women	6	7
Children's Medical and SCHIP	50	47
New Adult	15	12
Persons with Disabilities	0	0
Other Coverage	0	0
Monthly Medical and MH Expenditures - All Funds	\$18,590	\$17,158
General Fund-Federal	\$12,730	\$11,311
General Fund-State and Other Sources	\$5,860	\$5,847

#### 736. FERNDALE SCHOOL DISTRICT

### Clients and non-clients with dependents with Apple Health Care coverage, by type of coverage

Associated Apple Health Care clients and estimated medical and mental health expenditures PREPARED BY: DSHS Research and Data Analysis Division, September 2019

# Employed Apple Health Care (AHC) clients and their AHC-covered dependents

	January 2019	April 2019
Number of Employed Clients	14	12
Number Employed 0-91 Days with Firm	0	0
Number Employed 92-365 Days with Firm	3	3
Number Employed 366+ Days with Firm	11	9
Associated Apple Health Care Clients	18	11
Family Medical/Pregnant Women	0	0
Children's Medical and SCHIP	6	3
New Adult	12	8
Persons with Disabilities	0	0
Other Coverage	0	0
Monthly Medical and MH Expenditures - All Funds	\$6,520	\$4,163
General Fund-Federal	\$5,862	\$3,816
General Fund-State and Other Sources	\$658	\$347

# Non-client individuals with dependents with Apple Health Care coverage

	January 2019	April 2019
Number of Employed Non-Clients	21	21
Number Employed 0-91 Days with Firm	0	0
Number Employed 92-365 Days with Firm	1	0
Number Employed 366+ Days with Firm	20	21
Associated Apple Health Care Clients	32	35
Family Medical/Pregnant Women	0	0
Children's Medical and SCHIP	31	34
New Adult	1	1
Persons with Disabilities	0	0
Other Coverage	0	0
Monthly Medical and MH Expenditures - All Funds	\$6,022	\$6,585
General Fund-Federal	\$3,354	\$3,770
General Fund-State and Other Sources	\$2,668	\$2,815

# **TOTAL**

	January 2019	April 2019
Number of Employed Clients/Non-Clients	35	33
Number Employed 0-91 Days with Firm	0	0
Number Employed 92-365 Days with Firm	4	3
Number Employed 366+ Days with Firm	31	30
Associated Apple Health Care Clients	50	46
Family Medical/Pregnant Women	0	0
Children's Medical and SCHIP	37	37
New Adult	13	9
Persons with Disabilities	0	0
Other Coverage	0	0
Monthly Medical and MH Expenditures - All Funds	\$12,542	\$10,748
General Fund-Federal	\$9,215	\$7,586
General Fund-State and Other Sources	\$3,326	\$3,162

#### **739. EAGLE BEVERAGE**

## Clients and non-clients with dependents with Apple Health Care coverage, by type of coverage

Associated Apple Health Care clients and estimated medical and mental health expenditures PREPARED BY: DSHS Research and Data Analysis Division, September 2019

# Employed Apple Health Care (AHC) clients and their AHC-covered dependents

	January 2019	April 2019
Number of Employed Clients	19	20
Number Employed 0-91 Days with Firm	2	4
Number Employed 92-365 Days with Firm	11	4
Number Employed 366+ Days with Firm	6	12
Associated Apple Health Care Clients	66	73
Family Medical/Pregnant Women	9	11
Children's Medical and SCHIP	40	44
New Adult	17	18
Persons with Disabilities	0	0
Other Coverage	0	0
Monthly Medical and MH Expenditures - All Funds	\$19,089	\$21,181
General Fund-Federal	\$13,231	\$14,493
General Fund-State and Other Sources	\$5,858	\$6,688

# Non-client individuals with dependents with Apple Health Care coverage

	January 2019	April 2019
Number of Employed Non-Clients	15	13
Number Employed 0-91 Days with Firm	1	0
Number Employed 92-365 Days with Firm	3	3
Number Employed 366+ Days with Firm	11	10
Associated Apple Health Care Clients	25	23
Family Medical/Pregnant Women	2	1
Children's Medical and SCHIP	23	22
New Adult	0	0
Persons with Disabilities	0	0
Other Coverage	0	0
Monthly Medical and MH Expenditures - All Funds	\$5,013	\$4,366
General Fund-Federal	\$2,632	\$2,335
General Fund-State and Other Sources	\$2,381	\$2,031

# **TOTAL**

	January 2019	April 2019
Number of Employed Clients/Non-Clients	34	33
Number Employed 0-91 Days with Firm	3	4
Number Employed 92-365 Days with Firm	14	7
Number Employed 366+ Days with Firm	17	22
Associated Apple Health Care Clients	91	96
Family Medical/Pregnant Women	11	12
Children's Medical and SCHIP	63	66
New Adult	17	18
Persons with Disabilities	0	0
Other Coverage	0	0
Monthly Medical and MH Expenditures - All Funds	\$24,102	\$25,547
General Fund-Federal	\$15,863	\$16,828
General Fund-State and Other Sources	\$8,239	\$8,719

#### 739. IMPERIAL PARKING

## Clients and non-clients with dependents with Apple Health Care coverage, by type of coverage

Associated Apple Health Care clients and estimated medical and mental health expenditures PREPARED BY: DSHS Research and Data Analysis Division, September 2019

# Employed Apple Health Care (AHC) clients and their AHC-covered dependents

	January 2019	April 2019
Number of Employed Clients	23	17
Number Employed 0-91 Days with Firm	0	0
Number Employed 92-365 Days with Firm	4	1
Number Employed 366+ Days with Firm	19	16
Associated Apple Health Care Clients	52	39
Family Medical/Pregnant Women	6	4
Children's Medical and SCHIP	25	21
New Adult	19	14
Persons with Disabilities	1	0
Other Coverage	1	0
Monthly Medical and MH Expenditures - All Funds	\$17,060	\$11,903
General Fund-Federal	\$12,471	\$8,873
General Fund-State and Other Sources	\$4,589	\$3,029

# Non-client individuals with dependents with Apple Health Care coverage

	January 2019	April 2019
Number of Employed Non-Clients	14	13
Number Employed 0-91 Days with Firm	0	0
Number Employed 92-365 Days with Firm	1	0
Number Employed 366+ Days with Firm	13	13
Associated Apple Health Care Clients	27	29
Family Medical/Pregnant Women	2	0
Children's Medical and SCHIP	25	29
New Adult	0	0
Persons with Disabilities	0	0
Other Coverage	0	0
Monthly Medical and MH Expenditures - All Funds	\$5,430	\$5,264
General Fund-Federal	\$2,871	\$2,762
General Fund-State and Other Sources	\$2,558	\$2,502

# **TOTAL**

	January 2019	April 2019
Number of Employed Clients/Non-Clients	37	30
Number Employed 0-91 Days with Firm	0	0
Number Employed 92-365 Days with Firm	5	1
Number Employed 366+ Days with Firm	32	29
Associated Apple Health Care Clients	79	68
Family Medical/Pregnant Women	8	4
Children's Medical and SCHIP	50	50
New Adult	19	14
Persons with Disabilities	1	0
Other Coverage	1	0
Monthly Medical and MH Expenditures - All Funds	\$22,490	\$17,167
General Fund-Federal	\$15,342	\$11,636
General Fund-State and Other Sources	\$7,148	\$5,531

#### 739. LIFE FORCE SERVICES

# Clients and non-clients with dependents with Apple Health Care coverage, by type of coverage

Associated Apple Health Care clients and estimated medical and mental health expenditures PREPARED BY: DSHS Research and Data Analysis Division, September 2019

# Employed Apple Health Care (AHC) clients and their AHC-covered dependents

	January 2019	April 2019
Number of Employed Clients	20	16
Number Employed 0-91 Days with Firm	0	1
Number Employed 92-365 Days with Firm	5	4
Number Employed 366+ Days with Firm	15	11
Associated Apple Health Care Clients	47	37
Family Medical/Pregnant Women	7	8
Children's Medical and SCHIP	26	20
New Adult	14	8
Persons with Disabilities	0	1
Other Coverage	0	0
Monthly Medical and MH Expenditures - All Funds	\$14,262	\$11,794
General Fund-Federal	\$10,167	\$7,632
General Fund-State and Other Sources	\$4,096	\$4,162

# Non-client individuals with dependents with Apple Health Care coverage

	January 2019	April 2019
Number of Employed Non-Clients	14	17
Number Employed 0-91 Days with Firm	1	0
Number Employed 92-365 Days with Firm	1	2
Number Employed 366+ Days with Firm	12	15
Associated Apple Health Care Clients	22	25
Family Medical/Pregnant Women	0	0
Children's Medical and SCHIP	21	25
New Adult	1	0
Persons with Disabilities	0	0
Other Coverage	0	0
Monthly Medical and MH Expenditures - All Funds	\$4,288	\$4,560
General Fund-Federal	\$2,387	\$2,332
General Fund-State and Other Sources	\$1,901	\$2,228

# **TOTAL**

	January 2019	April 2019
Number of Employed Clients/Non-Clients	34	33
Number Employed 0-91 Days with Firm	1	1
Number Employed 92-365 Days with Firm	6	6
Number Employed 366+ Days with Firm	27	26
Associated Apple Health Care Clients	69	62
Family Medical/Pregnant Women	7	8
Children's Medical and SCHIP	47	45
New Adult	15	8
Persons with Disabilities	0	1
Other Coverage	0	0
Monthly Medical and MH Expenditures - All Funds	\$18,551	\$16,354
General Fund-Federal	\$12,554	\$9,964
General Fund-State and Other Sources	\$5,997	\$6,390

#### 739. PACIFIC MARITIME

## Clients and non-clients with dependents with Apple Health Care coverage, by type of coverage

Associated Apple Health Care clients and estimated medical and mental health expenditures PREPARED BY: DSHS Research and Data Analysis Division, September 2019

# Employed Apple Health Care (AHC) clients and their AHC-covered dependents

	January 2019	April 2019
Number of Employed Clients	25	25
Number Employed 0-91 Days with Firm	1	1
Number Employed 92-365 Days with Firm	2	4
Number Employed 366+ Days with Firm	22	20
Associated Apple Health Care Clients	42	41
Family Medical/Pregnant Women	7	6
Children's Medical and SCHIP	16	15
New Adult	19	20
Persons with Disabilities	0	0
Other Coverage	0	0
Monthly Medical and MH Expenditures - All Funds	\$14,690	\$14,504
General Fund-Federal	\$11,465	\$11,589
General Fund-State and Other Sources	\$3,225	\$2,916

# Non-client individuals with dependents with Apple Health Care coverage

	January 2019	April 2019
Number of Employed Non-Clients	9	8
Number Employed 0-91 Days with Firm	0	0
Number Employed 92-365 Days with Firm	0	0
Number Employed 366+ Days with Firm	9	8
Associated Apple Health Care Clients	14	12
Family Medical/Pregnant Women	0	0
Children's Medical and SCHIP	14	12
New Adult	0	0
Persons with Disabilities	0	0
Other Coverage	0	0
Monthly Medical and MH Expenditures - All Funds	\$2,508	\$2,160
General Fund-Federal	\$1,410	\$1,184
General Fund-State and Other Sources	\$1,097	\$976

# **TOTAL**

	January 2019	April 2019
Number of Employed Clients/Non-Clients	34	33
Number Employed 0-91 Days with Firm	1	1
Number Employed 92-365 Days with Firm	2	4
Number Employed 366+ Days with Firm	31	28
Associated Apple Health Care Clients	56	53
Family Medical/Pregnant Women	7	6
Children's Medical and SCHIP	30	27
New Adult	19	20
Persons with Disabilities	0	0
Other Coverage	0	0
Monthly Medical and MH Expenditures - All Funds	\$17,197	\$16,665
General Fund-Federal	\$12,875	\$12,773
General Fund-State and Other Sources	\$4,323	\$3,891

#### 739. PAML

## Clients and non-clients with dependents with Apple Health Care coverage, by type of coverage

Associated Apple Health Care clients and estimated medical and mental health expenditures PREPARED BY: DSHS Research and Data Analysis Division, September 2019

# Employed Apple Health Care (AHC) clients and their AHC-covered dependents

	January 2019	April 2019
Number of Employed Clients	10	10
Number Employed 0-91 Days with Firm	0	1
Number Employed 92-365 Days with Firm	1	1
Number Employed 366+ Days with Firm	9	8
Associated Apple Health Care Clients	17	13
Family Medical/Pregnant Women	2	1
Children's Medical and SCHIP	6	4
New Adult	9	8
Persons with Disabilities	0	0
Other Coverage	0	0
Monthly Medical and MH Expenditures - All Funds	\$6,072	\$4,800
General Fund-Federal	\$4,987	\$4,135
General Fund-State and Other Sources	\$1,085	\$665

# Non-client individuals with dependents with Apple Health Care coverage

	January 2019	April 2019
Number of Employed Non-Clients	25	22
Number Employed 0-91 Days with Firm	0	0
Number Employed 92-365 Days with Firm	1	1
Number Employed 366+ Days with Firm	24	21
Associated Apple Health Care Clients	34	30
Family Medical/Pregnant Women	0	0
Children's Medical and SCHIP	34	30
New Adult	0	0
Persons with Disabilities	0	0
Other Coverage	0	0
Monthly Medical and MH Expenditures - All Funds	\$6,142	\$5,400
General Fund-Federal	\$3,306	\$2,961
General Fund-State and Other Sources	\$2,837	\$2,440

# **TOTAL**

	January 2019	April 2019
Number of Employed Clients/Non-Clients	35	32
Number Employed 0-91 Days with Firm	0	1
Number Employed 92-365 Days with Firm	2	2
Number Employed 366+ Days with Firm	33	29
Associated Apple Health Care Clients	51	43
Family Medical/Pregnant Women	2	1
Children's Medical and SCHIP	40	34
New Adult	9	8
Persons with Disabilities	0	0
Other Coverage	0	0
Monthly Medical and MH Expenditures - All Funds	\$12,214	\$10,200
General Fund-Federal	\$8,293	\$7,096
General Fund-State and Other Sources	\$3,921	\$3,105

#### 739. RESERS FINE FOODS

## Clients and non-clients with dependents with Apple Health Care coverage, by type of coverage

Associated Apple Health Care clients and estimated medical and mental health expenditures PREPARED BY: DSHS Research and Data Analysis Division, September 2019

# Employed Apple Health Care (AHC) clients and their AHC-covered dependents

	January 2019	April 2019
Number of Employed Clients	8	12
Number Employed 0-91 Days with Firm	0	2
Number Employed 92-365 Days with Firm	2	2
Number Employed 366+ Days with Firm	6	8
Associated Apple Health Care Clients	25	32
Family Medical/Pregnant Women	1	1
Children's Medical and SCHIP	18	22
New Adult	6	9
Persons with Disabilities	0	0
Other Coverage	0	0
Monthly Medical and MH Expenditures - All Funds	\$6,461	\$8,548
General Fund-Federal	\$4,531	\$6,226
General Fund-State and Other Sources	\$1,929	\$2,323

# Non-client individuals with dependents with Apple Health Care coverage

	January 2019	April 2019
Number of Employed Non-Clients	24	23
Number Employed 0-91 Days with Firm	1	0
Number Employed 92-365 Days with Firm	0	1
Number Employed 366+ Days with Firm	23	22
Associated Apple Health Care Clients	56	55
Family Medical/Pregnant Women	0	0
Children's Medical and SCHIP	56	55
New Adult	0	0
Persons with Disabilities	0	0
Other Coverage	0	0
Monthly Medical and MH Expenditures - All Funds	\$10,030	\$9,847
General Fund-Federal	\$4,784	\$4,692
General Fund-State and Other Sources	\$5,247	\$5,155

# **TOTAL**

	January 2019	April 2019
Number of Employed Clients/Non-Clients	32	35
Number Employed 0-91 Days with Firm	1	2
Number Employed 92-365 Days with Firm	2	3
Number Employed 366+ Days with Firm	29	30
Associated Apple Health Care Clients	81	87
Family Medical/Pregnant Women	1	1
Children's Medical and SCHIP	74	77
New Adult	6	9
Persons with Disabilities	0	0
Other Coverage	0	0
Monthly Medical and MH Expenditures - All Funds	\$16,491	\$18,396
General Fund-Federal	\$9,315	\$10,918
General Fund-State and Other Sources	\$7,176	\$7,478

#### 739. SKAGIT GARDENS

### Clients and non-clients with dependents with Apple Health Care coverage, by type of coverage

Associated Apple Health Care clients and estimated medical and mental health expenditures PREPARED BY: DSHS Research and Data Analysis Division, September 2019

# Employed Apple Health Care (AHC) clients and their AHC-covered dependents

	January 2019	April 2019
Number of Employed Clients	12	11
Number Employed 0-91 Days with Firm	0	0
Number Employed 92-365 Days with Firm	3	1
Number Employed 366+ Days with Firm	9	10
Associated Apple Health Care Clients	26	22
Family Medical/Pregnant Women	0	0
Children's Medical and SCHIP	11	7
New Adult	13	13
Persons with Disabilities	2	2
Other Coverage	0	0
Monthly Medical and MH Expenditures - All Funds	\$9,059	\$8,327
General Fund-Federal	\$7,348	\$6,982
General Fund-State and Other Sources	\$1,711	\$1,345

# Non-client individuals with dependents with Apple Health Care coverage

	January 2019	April 2019
Number of Employed Non-Clients	25	19
Number Employed 0-91 Days with Firm	0	0
Number Employed 92-365 Days with Firm	0	0
Number Employed 366+ Days with Firm	25	19
Associated Apple Health Care Clients	28	24
Family Medical/Pregnant Women	0	0
Children's Medical and SCHIP	28	24
New Adult	0	0
Persons with Disabilities	0	0
Other Coverage	0	0
Monthly Medical and MH Expenditures - All Funds	\$5,072	\$4,358
General Fund-Federal	\$2,692	\$2,283
General Fund-State and Other Sources	\$2,379	\$2,075

# **TOTAL**

	January 2019	April 2019
Number of Employed Clients/Non-Clients	37	30
Number Employed 0-91 Days with Firm	0	0
Number Employed 92-365 Days with Firm	3	1
Number Employed 366+ Days with Firm	34	29
Associated Apple Health Care Clients	54	46
Family Medical/Pregnant Women	0	0
Children's Medical and SCHIP	39	31
New Adult	13	13
Persons with Disabilities	2	2
Other Coverage	0	0
Monthly Medical and MH Expenditures - All Funds	\$14,131	\$12,684
General Fund-Federal	\$10,041	\$9,265
General Fund-State and Other Sources	\$4,090	\$3,419

#### 739. STERLING INTERNATIONAL

## Clients and non-clients with dependents with Apple Health Care coverage, by type of coverage

Associated Apple Health Care clients and estimated medical and mental health expenditures PREPARED BY: DSHS Research and Data Analysis Division, September 2019

### Employed Apple Health Care (AHC) clients and their AHC-covered dependents

	January 2019	April 2019
Number of Employed Clients	12	19
Number Employed 0-91 Days with Firm	0	6
Number Employed 92-365 Days with Firm	3	2
Number Employed 366+ Days with Firm	9	11
Associated Apple Health Care Clients	38	67
Family Medical/Pregnant Women	2	6
Children's Medical and SCHIP	21	40
New Adult	14	19
Persons with Disabilities	1	2
Other Coverage	0	0
Monthly Medical and MH Expenditures - All Funds	\$11,965	\$20,405
General Fund-Federal	\$9,018	\$14,322
General Fund-State and Other Sources	\$2,947	\$6,083

# Non-client individuals with dependents with Apple Health Care coverage

	January 2019	April 2019
Number of Employed Non-Clients	16	20
Number Employed 0-91 Days with Firm	0	0
Number Employed 92-365 Days with Firm	1	0
Number Employed 366+ Days with Firm	15	20
Associated Apple Health Care Clients	25	29
Family Medical/Pregnant Women	0	0
Children's Medical and SCHIP	24	28
New Adult	1	1
Persons with Disabilities	0	0
Other Coverage	0	0
Monthly Medical and MH Expenditures - All Funds	\$4,781	\$5,435
General Fund-Federal	\$2,790	\$3,164
General Fund-State and Other Sources	\$1,991	\$2,271

# **TOTAL**

	January 2019	April 2019
Number of Employed Clients/Non-Clients	28	39
Number Employed 0-91 Days with Firm	0	6
Number Employed 92-365 Days with Firm	4	2
Number Employed 366+ Days with Firm	24	31
Associated Apple Health Care Clients	63	96
Family Medical/Pregnant Women	2	6
Children's Medical and SCHIP	45	68
New Adult	15	20
Persons with Disabilities	1	2
Other Coverage	0	0
Monthly Medical and MH Expenditures - All Funds	\$16,746	\$25,840
General Fund-Federal	\$11,808	\$17,487
General Fund-State and Other Sources	\$4,938	\$8,354

#### 747. ARTHUR J DENHOED INC

## Clients and non-clients with dependents with Apple Health Care coverage, by type of coverage

Associated Apple Health Care clients and estimated medical and mental health expenditures PREPARED BY: DSHS Research and Data Analysis Division, September 2019

### Employed Apple Health Care (AHC) clients and their AHC-covered dependents

	January 2019	April 2019
Number of Employed Clients	5	3
Number Employed 0-91 Days with Firm	1	0
Number Employed 92-365 Days with Firm	3	1
Number Employed 366+ Days with Firm	1	2
Associated Apple Health Care Clients	9	7
Family Medical/Pregnant Women	1	1
Children's Medical and SCHIP	6	4
New Adult	2	2
Persons with Disabilities	0	0
Other Coverage	0	0
Monthly Medical and MH Expenditures - All Funds	\$2,456	\$2,090
General Fund-Federal	\$1,662	\$1,479
General Fund-State and Other Sources	\$794	\$611

# Non-client individuals with dependents with Apple Health Care coverage

	January 2019	April 2019
Number of Employed Non-Clients	28	30
Number Employed 0-91 Days with Firm	1	6
Number Employed 92-365 Days with Firm	10	3
Number Employed 366+ Days with Firm	17	21
Associated Apple Health Care Clients	55	58
Family Medical/Pregnant Women	1	1
Children's Medical and SCHIP	53	55
New Adult	1	2
Persons with Disabilities	0	0
Other Coverage	0	0
Monthly Medical and MH Expenditures - All Funds	\$10,482	\$11,328
General Fund-Federal	\$5,475	\$6,036
General Fund-State and Other Sources	\$5,007	\$5,292

# **TOTAL**

	January 2019	April 2019
Number of Employed Clients/Non-Clients	33	33
Number Employed 0-91 Days with Firm	2	6
Number Employed 92-365 Days with Firm	13	4
Number Employed 366+ Days with Firm	18	23
Associated Apple Health Care Clients	64	65
Family Medical/Pregnant Women	2	2
Children's Medical and SCHIP	59	59
New Adult	3	4
Persons with Disabilities	0	0
Other Coverage	0	0
Monthly Medical and MH Expenditures - All Funds	\$12,938	\$13,418
General Fund-Federal	\$7,136	\$7,515
General Fund-State and Other Sources	\$5,802	\$5,903

#### 747. CAR TOYS

## Clients and non-clients with dependents with Apple Health Care coverage, by type of coverage

Associated Apple Health Care clients and estimated medical and mental health expenditures PREPARED BY: DSHS Research and Data Analysis Division, September 2019

# Employed Apple Health Care (AHC) clients and their AHC-covered dependents

	January 2019	April 2019
Number of Employed Clients	13	11
Number Employed 0-91 Days with Firm	2	1
Number Employed 92-365 Days with Firm	4	4
Number Employed 366+ Days with Firm	7	6
Associated Apple Health Care Clients	29	23
Family Medical/Pregnant Women	2	3
Children's Medical and SCHIP	14	9
New Adult	13	11
Persons with Disabilities	0	0
Other Coverage	0	0
Monthly Medical and MH Expenditures - All Funds	\$9,344	\$7,979
General Fund-Federal	\$7,491	\$6,374
General Fund-State and Other Sources	\$1,853	\$1,604

# Non-client individuals with dependents with Apple Health Care coverage

	January 2019	April 2019
Number of Employed Non-Clients	20	22
Number Employed 0-91 Days with Firm	0	0
Number Employed 92-365 Days with Firm	0	1
Number Employed 366+ Days with Firm	20	21
Associated Apple Health Care Clients	30	34
Family Medical/Pregnant Women	1	1
Children's Medical and SCHIP	27	33
New Adult	2	0
Persons with Disabilities	0	0
Other Coverage	0	0
Monthly Medical and MH Expenditures - All Funds	\$6,255	\$6,450
General Fund-Federal	\$3,691	\$3,356
General Fund-State and Other Sources	\$2,564	\$3,095

# **TOTAL**

	January 2019	April 2019
Number of Employed Clients/Non-Clients	33	33
Number Employed 0-91 Days with Firm	2	1
Number Employed 92-365 Days with Firm	4	5
Number Employed 366+ Days with Firm	27	27
Associated Apple Health Care Clients	59	57
Family Medical/Pregnant Women	3	4
Children's Medical and SCHIP	41	42
New Adult	15	11
Persons with Disabilities	0	0
Other Coverage	0	0
Monthly Medical and MH Expenditures - All Funds	\$15,599	\$14,429
General Fund-Federal	\$11,182	\$9,730
General Fund-State and Other Sources	\$4,417	\$4,699

#### 747. ISS FACILITY SERVICES

## Clients and non-clients with dependents with Apple Health Care coverage, by type of coverage

Associated Apple Health Care clients and estimated medical and mental health expenditures PREPARED BY: DSHS Research and Data Analysis Division, September 2019

# Employed Apple Health Care (AHC) clients and their AHC-covered dependents

	January 2019	April 2019
Number of Employed Clients	26	26
Number Employed 0-91 Days with Firm	1	0
Number Employed 92-365 Days with Firm	7	7
Number Employed 366+ Days with Firm	18	19
Associated Apple Health Care Clients	58	55
Family Medical/Pregnant Women	12	9
Children's Medical and SCHIP	30	29
New Adult	15	16
Persons with Disabilities	1	1
Other Coverage	0	0
Monthly Medical and MH Expenditures - All Funds	\$18,603	\$16,908
General Fund-Federal	\$12,554	\$11,923
General Fund-State and Other Sources	\$6,049	\$4,985

# Non-client individuals with dependents with Apple Health Care coverage

	January 2019	April 2019
Number of Employed Non-Clients	7	7
Number Employed 0-91 Days with Firm	0	0
Number Employed 92-365 Days with Firm	4	3
Number Employed 366+ Days with Firm	3	4
Associated Apple Health Care Clients	9	6
Family Medical/Pregnant Women	0	0
Children's Medical and SCHIP	9	6
New Adult	0	0
Persons with Disabilities	0	0
Other Coverage	0	0
Monthly Medical and MH Expenditures - All Funds	\$1,648	\$1,099
General Fund-Federal	\$824	\$549
General Fund-State and Other Sources	\$824	\$549

# **TOTAL**

	January 2019	April 2019
Number of Employed Clients/Non-Clients	33	33
Number Employed 0-91 Days with Firm	1	0
Number Employed 92-365 Days with Firm	11	10
Number Employed 366+ Days with Firm	21	23
Associated Apple Health Care Clients	67	61
Family Medical/Pregnant Women	12	9
Children's Medical and SCHIP	39	35
New Adult	15	16
Persons with Disabilities	1	1
Other Coverage	0	0
Monthly Medical and MH Expenditures - All Funds	\$20,251	\$18,007
General Fund-Federal	\$13,378	\$12,473
General Fund-State and Other Sources	\$6,873	\$5,534

#### **750. CASCADE GASKET**

## Clients and non-clients with dependents with Apple Health Care coverage, by type of coverage

Associated Apple Health Care clients and estimated medical and mental health expenditures PREPARED BY: DSHS Research and Data Analysis Division, September 2019

# Employed Apple Health Care (AHC) clients and their AHC-covered dependents

	January 2019	April 2019
Number of Employed Clients	14	12
Number Employed 0-91 Days with Firm	0	1
Number Employed 92-365 Days with Firm	6	3
Number Employed 366+ Days with Firm	8	8
Associated Apple Health Care Clients	42	41
Family Medical/Pregnant Women	12	15
Children's Medical and SCHIP	22	21
New Adult	8	5
Persons with Disabilities	0	0
Other Coverage	0	0
Monthly Medical and MH Expenditures - All Funds	\$13,089	\$12,912
General Fund-Federal	\$8,279	\$7,540
General Fund-State and Other Sources	\$4,810	\$5,372

# Non-client individuals with dependents with Apple Health Care coverage

	January 2019	April 2019
Number of Employed Non-Clients	18	21
Number Employed 0-91 Days with Firm	2	0
Number Employed 92-365 Days with Firm	1	3
Number Employed 366+ Days with Firm	15	18
Associated Apple Health Care Clients	37	40
Family Medical/Pregnant Women	0	0
Children's Medical and SCHIP	37	40
New Adult	0	0
Persons with Disabilities	0	0
Other Coverage	0	0
Monthly Medical and MH Expenditures - All Funds	\$6,729	\$7,213
General Fund-Federal	\$3,495	\$3,919
General Fund-State and Other Sources	\$3,234	\$3,294

# **TOTAL**

	January 2019	April 2019
Number of Employed Clients/Non-Clients	32	33
Number Employed 0-91 Days with Firm	2	1
Number Employed 92-365 Days with Firm	7	6
Number Employed 366+ Days with Firm	23	26
Associated Apple Health Care Clients	79	81
Family Medical/Pregnant Women	12	15
Children's Medical and SCHIP	59	61
New Adult	8	5
Persons with Disabilities	0	0
Other Coverage	0	0
Monthly Medical and MH Expenditures - All Funds	\$19,818	\$20,125
General Fund-Federal	\$11,774	\$11,459
General Fund-State and Other Sources	\$8,044	\$8,665

#### 750. CATHOLIC HEALTH INITIATIVES

## Clients and non-clients with dependents with Apple Health Care coverage, by type of coverage

Associated Apple Health Care clients and estimated medical and mental health expenditures PREPARED BY: DSHS Research and Data Analysis Division, September 2019

### Employed Apple Health Care (AHC) clients and their AHC-covered dependents

	January 2019	April 2019
Number of Employed Clients	13	16
Number Employed 0-91 Days with Firm	1	0
Number Employed 92-365 Days with Firm	1	1
Number Employed 366+ Days with Firm	11	15
Associated Apple Health Care Clients	37	40
Family Medical/Pregnant Women	5	6
Children's Medical and SCHIP	25	25
New Adult	6	7
Persons with Disabilities	0	1
Other Coverage	1	1
Monthly Medical and MH Expenditures - All Funds	\$9,911	\$11,704
General Fund-Federal	\$6,186	\$7,299
General Fund-State and Other Sources	\$3,725	\$4,405

# Non-client individuals with dependents with Apple Health Care coverage

	January 2019	April 2019
Number of Employed Non-Clients	18	18
Number Employed 0-91 Days with Firm	0	1
Number Employed 92-365 Days with Firm	1	0
Number Employed 366+ Days with Firm	17	17
Associated Apple Health Care Clients	34	31
Family Medical/Pregnant Women	0	0
Children's Medical and SCHIP	34	30
New Adult	0	0
Persons with Disabilities	0	1
Other Coverage	0	0
Monthly Medical and MH Expenditures - All Funds	\$6,189	\$6,344
General Fund-Federal	\$3,199	\$3,276
General Fund-State and Other Sources	\$2,990	\$3,068

# **TOTAL**

	January 2019	April 2019
Number of Employed Clients/Non-Clients	31	34
Number Employed 0-91 Days with Firm	1	1
Number Employed 92-365 Days with Firm	2	1
Number Employed 366+ Days with Firm	28	32
Associated Apple Health Care Clients	71	71
Family Medical/Pregnant Women	5	6
Children's Medical and SCHIP	59	55
New Adult	6	7
Persons with Disabilities	0	2
Other Coverage	1	1
Monthly Medical and MH Expenditures - All Funds	\$16,100	\$18,047
General Fund-Federal	\$9,385	\$10,575
General Fund-State and Other Sources	\$6,716	\$7,472

#### **750. DOVEX FRUIT COMPANY**

## Clients and non-clients with dependents with Apple Health Care coverage, by type of coverage

Associated Apple Health Care clients and estimated medical and mental health expenditures PREPARED BY: DSHS Research and Data Analysis Division, September 2019

# Employed Apple Health Care (AHC) clients and their AHC-covered dependents

	January 2019	April 2019
Number of Employed Clients	5	5
Number Employed 0-91 Days with Firm	0	0
Number Employed 92-365 Days with Firm	0	0
Number Employed 366+ Days with Firm	5	5
Associated Apple Health Care Clients	6	7
Family Medical/Pregnant Women	0	2
Children's Medical and SCHIP	2	2
New Adult	4	3
Persons with Disabilities	0	0
Other Coverage	0	0
Monthly Medical and MH Expenditures - All Funds	\$2,173	\$2,629
General Fund-Federal	\$1,954	\$1,965
General Fund-State and Other Sources	\$219	\$664

# Non-client individuals with dependents with Apple Health Care coverage

	January 2019	April 2019
Number of Employed Non-Clients	27	28
Number Employed 0-91 Days with Firm	0	0
Number Employed 92-365 Days with Firm	1	0
Number Employed 366+ Days with Firm	26	28
Associated Apple Health Care Clients	43	45
Family Medical/Pregnant Women	0	0
Children's Medical and SCHIP	43	45
New Adult	0	0
Persons with Disabilities	0	0
Other Coverage	0	0
Monthly Medical and MH Expenditures - All Funds	\$7,764	\$8,130
General Fund-Federal	\$3,847	\$4,030
General Fund-State and Other Sources	\$3,917	\$4,100

# **TOTAL**

	January 2019	April 2019
Number of Employed Clients/Non-Clients	32	33
Number Employed 0-91 Days with Firm	0	0
Number Employed 92-365 Days with Firm	1	0
Number Employed 366+ Days with Firm	31	33
Associated Apple Health Care Clients	49	52
Family Medical/Pregnant Women	0	2
Children's Medical and SCHIP	45	47
New Adult	4	3
Persons with Disabilities	0	0
Other Coverage	0	0
Monthly Medical and MH Expenditures - All Funds	\$9,937	\$10,759
General Fund-Federal	\$5,801	\$5,995
General Fund-State and Other Sources	\$4,137	\$4,765

#### **750. SENECA FOODS**

## Clients and non-clients with dependents with Apple Health Care coverage, by type of coverage

Associated Apple Health Care clients and estimated medical and mental health expenditures PREPARED BY: DSHS Research and Data Analysis Division, September 2019

# Employed Apple Health Care (AHC) clients and their AHC-covered dependents

	January 2019	April 2019
Number of Employed Clients	16	18
Number Employed 0-91 Days with Firm	1	0
Number Employed 92-365 Days with Firm	6	6
Number Employed 366+ Days with Firm	9	12
Associated Apple Health Care Clients	40	42
Family Medical/Pregnant Women	3	3
Children's Medical and SCHIP	20	21
New Adult	16	17
Persons with Disabilities	0	0
Other Coverage	1	1
Monthly Medical and MH Expenditures - All Funds	\$12,579	\$13,204
General Fund-Federal	\$9,693	\$10,249
General Fund-State and Other Sources	\$2,885	\$2,955

# Non-client individuals with dependents with Apple Health Care coverage

	January 2019	April 2019
Number of Employed Non-Clients	18	13
Number Employed 0-91 Days with Firm	0	1
Number Employed 92-365 Days with Firm	2	0
Number Employed 366+ Days with Firm	16	12
Associated Apple Health Care Clients	37	32
Family Medical/Pregnant Women	0	0
Children's Medical and SCHIP	36	31
New Adult	1	0
Persons with Disabilities	0	1
Other Coverage	0	0
Monthly Medical and MH Expenditures - All Funds	\$6,951	\$6,571
General Fund-Federal	\$3,953	\$3,390
General Fund-State and Other Sources	\$2,998	\$3,181

# **TOTAL**

	January 2019	April 2019
Number of Employed Clients/Non-Clients	34	31
Number Employed 0-91 Days with Firm	1	1
Number Employed 92-365 Days with Firm	8	6
Number Employed 366+ Days with Firm	25	24
Associated Apple Health Care Clients	77	74
Family Medical/Pregnant Women	3	3
Children's Medical and SCHIP	56	52
New Adult	17	17
Persons with Disabilities	0	1
Other Coverage	1	1
Monthly Medical and MH Expenditures - All Funds	\$19,529	\$19,775
General Fund-Federal	\$13,646	\$13,639
General Fund-State and Other Sources	\$5,883	\$6,137

#### **750. VAN WELL NURSERY**

## Clients and non-clients with dependents with Apple Health Care coverage, by type of coverage

Associated Apple Health Care clients and estimated medical and mental health expenditures PREPARED BY: DSHS Research and Data Analysis Division, September 2019

# Employed Apple Health Care (AHC) clients and their AHC-covered dependents

	January 2019	April 2019
Number of Employed Clients	3	3
Number Employed 0-91 Days with Firm	0	0
Number Employed 92-365 Days with Firm	0	0
Number Employed 366+ Days with Firm	3	3
Associated Apple Health Care Clients	4	3
Family Medical/Pregnant Women	1	1
Children's Medical and SCHIP	2	1
New Adult	1	1
Persons with Disabilities	0	0
Other Coverage	0	0
Monthly Medical and MH Expenditures - All Funds	\$1,272	\$1,089
General Fund-Federal	\$853	\$761
General Fund-State and Other Sources	\$419	\$328

# Non-client individuals with dependents with Apple Health Care coverage

	January 2019	April 2019
Number of Employed Non-Clients	29	30
Number Employed 0-91 Days with Firm	3	0
Number Employed 92-365 Days with Firm	2	5
Number Employed 366+ Days with Firm	24	25
Associated Apple Health Care Clients	45	48
Family Medical/Pregnant Women	0	0
Children's Medical and SCHIP	44	47
New Adult	1	1
Persons with Disabilities	0	0
Other Coverage	0	0
Monthly Medical and MH Expenditures - All Funds	\$8,367	\$8,907
General Fund-Federal	\$4,282	\$4,578
General Fund-State and Other Sources	\$4,085	\$4,329

# **TOTAL**

	January 2019	April 2019
Number of Employed Clients/Non-Clients	32	33
Number Employed 0-91 Days with Firm	3	0
Number Employed 92-365 Days with Firm	2	5
Number Employed 366+ Days with Firm	27	28
Associated Apple Health Care Clients	49	51
Family Medical/Pregnant Women	1	1
Children's Medical and SCHIP	46	48
New Adult	2	2
Persons with Disabilities	0	0
Other Coverage	0	0
Monthly Medical and MH Expenditures - All Funds	\$9,639	\$9,996
General Fund-Federal	\$5,135	\$5,340
General Fund-State and Other Sources	\$4,504	\$4,656

### 750. WASHOUGAL SCHOOL DISTRICT

## Clients and non-clients with dependents with Apple Health Care coverage, by type of coverage

Associated Apple Health Care clients and estimated medical and mental health expenditures PREPARED BY: DSHS Research and Data Analysis Division, September 2019

# Employed Apple Health Care (AHC) clients and their AHC-covered dependents

	January 2019	April 2019
Number of Employed Clients	19	22
Number Employed 0-91 Days with Firm	0	1
Number Employed 92-365 Days with Firm	2	3
Number Employed 366+ Days with Firm	17	18
Associated Apple Health Care Clients	55	61
Family Medical/Pregnant Women	5	6
Children's Medical and SCHIP	33	36
New Adult	17	19
Persons with Disabilities	0	0
Other Coverage	0	0
Monthly Medical and MH Expenditures - All Funds	\$15,992	\$17,899
General Fund-Federal	\$11,682	\$13,069
General Fund-State and Other Sources	\$4,310	\$4,830

# Non-client individuals with dependents with Apple Health Care coverage

	January 2019	April 2019
Number of Employed Non-Clients	13	11
Number Employed 0-91 Days with Firm	0	0
Number Employed 92-365 Days with Firm	0	0
Number Employed 366+ Days with Firm	13	11
Associated Apple Health Care Clients	16	13
Family Medical/Pregnant Women	0	0
Children's Medical and SCHIP	16	13
New Adult	0	0
Persons with Disabilities	0	0
Other Coverage	0	0
Monthly Medical and MH Expenditures - All Funds	\$2,833	\$2,283
General Fund-Federal	\$1,516	\$1,241
General Fund-State and Other Sources	\$1,317	\$1,042

# **TOTAL**

	January 2019	April 2019
Number of Employed Clients/Non-Clients	32	33
Number Employed 0-91 Days with Firm	0	1
Number Employed 92-365 Days with Firm	2	3
Number Employed 366+ Days with Firm	30	29
Associated Apple Health Care Clients	71	74
Family Medical/Pregnant Women	5	6
Children's Medical and SCHIP	49	49
New Adult	17	19
Persons with Disabilities	0	0
Other Coverage	0	0
Monthly Medical and MH Expenditures - All Funds	\$18,824	\$20,182
General Fund-Federal	\$13,198	\$14,310
General Fund-State and Other Sources	\$5,627	\$5,871

#### 750. YELM SCHOOL DISTRICT

## Clients and non-clients with dependents with Apple Health Care coverage, by type of coverage

Associated Apple Health Care clients and estimated medical and mental health expenditures PREPARED BY: DSHS Research and Data Analysis Division, September 2019

# Employed Apple Health Care (AHC) clients and their AHC-covered dependents

	January 2019	April 2019
Number of Employed Clients	18	17
Number Employed 0-91 Days with Firm	1	0
Number Employed 92-365 Days with Firm	4	3
Number Employed 366+ Days with Firm	13	14
Associated Apple Health Care Clients	42	40
Family Medical/Pregnant Women	5	4
Children's Medical and SCHIP	24	22
New Adult	12	13
Persons with Disabilities	0	0
Other Coverage	1	1
Monthly Medical and MH Expenditures - All Funds	\$12,438	\$12,070
General Fund-Federal	\$8,750	\$8,783
General Fund-State and Other Sources	\$3,688	\$3,287

# Non-client individuals with dependents with Apple Health Care coverage

	January 2019	April 2019
Number of Employed Non-Clients	15	15
Number Employed 0-91 Days with Firm	0	0
Number Employed 92-365 Days with Firm	0	0
Number Employed 366+ Days with Firm	15	15
Associated Apple Health Care Clients	18	20
Family Medical/Pregnant Women	0	0
Children's Medical and SCHIP	17	19
New Adult	1	1
Persons with Disabilities	0	0
Other Coverage	0	0
Monthly Medical and MH Expenditures - All Funds	\$3,546	\$3,913
General Fund-Federal	\$2,042	\$2,225
General Fund-State and Other Sources	\$1,504	\$1,687

# **TOTAL**

	January 2019	April 2019
Number of Employed Clients/Non-Clients	33	32
Number Employed 0-91 Days with Firm	1	0
Number Employed 92-365 Days with Firm	4	3
Number Employed 366+ Days with Firm	28	29
Associated Apple Health Care Clients	60	60
Family Medical/Pregnant Women	5	4
Children's Medical and SCHIP	41	41
New Adult	13	14
Persons with Disabilities	0	0
Other Coverage	1	1
Monthly Medical and MH Expenditures - All Funds	\$15,985	\$15,983
General Fund-Federal	\$10,793	\$11,008
General Fund-State and Other Sources	\$5,192	\$4,974

#### 757. ALLIED BARTON SECURITY

### Clients and non-clients with dependents with Apple Health Care coverage, by type of coverage

Associated Apple Health Care clients and estimated medical and mental health expenditures PREPARED BY: DSHS Research and Data Analysis Division, September 2019

### Employed Apple Health Care (AHC) clients and their AHC-covered dependents

	January 2019	April 2019
Number of Employed Clients	20	17
Number Employed 0-91 Days with Firm	1	0
Number Employed 92-365 Days with Firm	1	2
Number Employed 366+ Days with Firm	18	15
Associated Apple Health Care Clients	44	34
Family Medical/Pregnant Women	1	1
Children's Medical and SCHIP	18	13
New Adult	25	20
Persons with Disabilities	0	0
Other Coverage	0	0
Monthly Medical and MH Expenditures - All Funds	\$15,043	\$11,869
General Fund-Federal	\$12,942	\$10,271
General Fund-State and Other Sources	\$2,101	\$1,598

# Non-client individuals with dependents with Apple Health Care coverage

	January 2019	April 2019
Number of Employed Non-Clients	14	13
Number Employed 0-91 Days with Firm	0	0
Number Employed 92-365 Days with Firm	0	1
Number Employed 366+ Days with Firm	14	12
Associated Apple Health Care Clients	36	27
Family Medical/Pregnant Women	3	2
Children's Medical and SCHIP	33	25
New Adult	0	0
Persons with Disabilities	0	0
Other Coverage	0	0
Monthly Medical and MH Expenditures - All Funds	\$7,358	\$5,458
General Fund-Federal	\$3,809	\$2,807
General Fund-State and Other Sources	\$3,549	\$2,651

# **TOTAL**

	January 2019	April 2019
Number of Employed Clients/Non-Clients	34	30
Number Employed 0-91 Days with Firm	1	0
Number Employed 92-365 Days with Firm	1	3
Number Employed 366+ Days with Firm	32	27
Associated Apple Health Care Clients	80	61
Family Medical/Pregnant Women	4	3
Children's Medical and SCHIP	51	38
New Adult	25	20
Persons with Disabilities	0	0
Other Coverage	0	0
Monthly Medical and MH Expenditures - All Funds	\$22,401	\$17,327
General Fund-Federal	\$16,752	\$13,078
General Fund-State and Other Sources	\$5,650	\$4,249

#### **757. JANICKI INDUSTRIES**

# Clients and non-clients with dependents with Apple Health Care coverage, by type of coverage

Associated Apple Health Care clients and estimated medical and mental health expenditures PREPARED BY: DSHS Research and Data Analysis Division, September 2019

# Employed Apple Health Care (AHC) clients and their AHC-covered dependents

	January 2019	April 2019
Number of Employed Clients	7	7
Number Employed 0-91 Days with Firm	0	0
Number Employed 92-365 Days with Firm	3	4
Number Employed 366+ Days with Firm	4	3
Associated Apple Health Care Clients	25	24
Family Medical/Pregnant Women	3	1
Children's Medical and SCHIP	14	13
New Adult	8	10
Persons with Disabilities	0	0
Other Coverage	0	0
Monthly Medical and MH Expenditures - All Funds	\$7,539	\$7,352
General Fund-Federal	\$5,504	\$5,844
General Fund-State and Other Sources	\$2,035	\$1,508

# Non-client individuals with dependents with Apple Health Care coverage

	January 2019	April 2019
Number of Employed Non-Clients	23	27
Number Employed 0-91 Days with Firm	0	0
Number Employed 92-365 Days with Firm	3	2
Number Employed 366+ Days with Firm	20	25
Associated Apple Health Care Clients	47	54
Family Medical/Pregnant Women	2	2
Children's Medical and SCHIP	42	49
New Adult	3	3
Persons with Disabilities	0	0
Other Coverage	0	0
Monthly Medical and MH Expenditures - All Funds	\$9,814	\$11,068
General Fund-Federal	\$5,948	\$6,653
General Fund-State and Other Sources	\$3,865	\$4,414

# **TOTAL**

	January 2019	April 2019
Number of Employed Clients/Non-Clients	30	34
Number Employed 0-91 Days with Firm	0	0
Number Employed 92-365 Days with Firm	6	6
Number Employed 366+ Days with Firm	24	28
Associated Apple Health Care Clients	72	78
Family Medical/Pregnant Women	5	3
Children's Medical and SCHIP	56	62
New Adult	11	13
Persons with Disabilities	0	0
Other Coverage	0	0
Monthly Medical and MH Expenditures - All Funds	\$17,353	\$18,420
General Fund-Federal	\$11,453	\$12,498
General Fund-State and Other Sources	\$5,900	\$5,922

#### **757. MOLINA HEALTHCARE**

## Clients and non-clients with dependents with Apple Health Care coverage, by type of coverage

Associated Apple Health Care clients and estimated medical and mental health expenditures PREPARED BY: DSHS Research and Data Analysis Division, September 2019

# Employed Apple Health Care (AHC) clients and their AHC-covered dependents

	January 2019	April 2019
Number of Employed Clients	12	12
Number Employed 0-91 Days with Firm	0	0
Number Employed 92-365 Days with Firm	5	4
Number Employed 366+ Days with Firm	7	8
Associated Apple Health Care Clients	37	34
Family Medical/Pregnant Women	3	3
Children's Medical and SCHIP	23	21
New Adult	10	10
Persons with Disabilities	1	0
Other Coverage	0	0
Monthly Medical and MH Expenditures - All Funds	\$10,978	\$9,725
General Fund-Federal	\$7,657	\$7,031
General Fund-State and Other Sources	\$3,321	\$2,694

# Non-client individuals with dependents with Apple Health Care coverage

	January 2019	April 2019
Number of Employed Non-Clients	19	21
Number Employed 0-91 Days with Firm	1	2
Number Employed 92-365 Days with Firm	4	5
Number Employed 366+ Days with Firm	14	14
Associated Apple Health Care Clients	33	38
Family Medical/Pregnant Women	0	0
Children's Medical and SCHIP	33	38
New Adult	0	0
Persons with Disabilities	0	0
Other Coverage	0	0
Monthly Medical and MH Expenditures - All Funds	\$5,959	\$6,875
General Fund-Federal	\$3,214	\$3,672
General Fund-State and Other Sources	\$2,745	\$3,203

# **TOTAL**

	January 2019	April 2019
Number of Employed Clients/Non-Clients	31	33
Number Employed 0-91 Days with Firm	1	2
Number Employed 92-365 Days with Firm	9	9
Number Employed 366+ Days with Firm	21	22
Associated Apple Health Care Clients	70	72
Family Medical/Pregnant Women	3	3
Children's Medical and SCHIP	56	59
New Adult	10	10
Persons with Disabilities	1	0
Other Coverage	0	0
Monthly Medical and MH Expenditures - All Funds	\$16,937	\$16,599
General Fund-Federal	\$10,871	\$10,703
General Fund-State and Other Sources	\$6,066	\$5,897

#### 757. PROVAIL

### Clients and non-clients with dependents with Apple Health Care coverage, by type of coverage

Associated Apple Health Care clients and estimated medical and mental health expenditures PREPARED BY: DSHS Research and Data Analysis Division, September 2019

# Employed Apple Health Care (AHC) clients and their AHC-covered dependents

	January 2019	April 2019
Number of Employed Clients	10	12
Number Employed 0-91 Days with Firm	0	1
Number Employed 92-365 Days with Firm	1	0
Number Employed 366+ Days with Firm	9	11
Associated Apple Health Care Clients	24	29
Family Medical/Pregnant Women	3	3
Children's Medical and SCHIP	16	19
New Adult	5	7
Persons with Disabilities	0	0
Other Coverage	0	0
Monthly Medical and MH Expenditures - All Funds	\$6,550	\$8,003
General Fund-Federal	\$4,359	\$5,519
General Fund-State and Other Sources	\$2,191	\$2,484

# Non-client individuals with dependents with Apple Health Care coverage

	January 2019	April 2019
Number of Employed Non-Clients	22	20
Number Employed 0-91 Days with Firm	0	0
Number Employed 92-365 Days with Firm	2	2
Number Employed 366+ Days with Firm	20	18
Associated Apple Health Care Clients	45	45
Family Medical/Pregnant Women	1	2
Children's Medical and SCHIP	44	43
New Adult	0	0
Persons with Disabilities	0	0
Other Coverage	0	0
Monthly Medical and MH Expenditures - All Funds	\$8,364	\$8,653
General Fund-Federal	\$4,251	\$4,343
General Fund-State and Other Sources	\$4,113	\$4,310

# **TOTAL**

	January 2019	April 2019
Number of Employed Clients/Non-Clients	32	32
Number Employed 0-91 Days with Firm	0	1
Number Employed 92-365 Days with Firm	3	2
Number Employed 366+ Days with Firm	29	29
Associated Apple Health Care Clients	69	74
Family Medical/Pregnant Women	4	5
Children's Medical and SCHIP	60	62
New Adult	5	7
Persons with Disabilities	0	0
Other Coverage	0	0
Monthly Medical and MH Expenditures - All Funds	\$14,914	\$16,656
General Fund-Federal	\$8,610	\$9,863
General Fund-State and Other Sources	\$6,304	\$6,793

#### 757. SCAFCO CORPORATION

# Clients and non-clients with dependents with Apple Health Care coverage, by type of coverage

Associated Apple Health Care clients and estimated medical and mental health expenditures PREPARED BY: DSHS Research and Data Analysis Division, September 2019

### Employed Apple Health Care (AHC) clients and their AHC-covered dependents


	January 2019	April 2019
Number of Employed Clients	15	15
Number Employed 0-91 Days with Firm	0	0
Number Employed 92-365 Days with Firm	8	4
Number Employed 366+ Days with Firm	7	11
Associated Apple Health Care Clients	65	64
Family Medical/Pregnant Women	9	6
Children's Medical and SCHIP	37	36
New Adult	19	22
Persons with Disabilities	0	0
Other Coverage	0	0
Monthly Medical and MH Expenditures - All Funds	\$19,443	\$19,254
General Fund-Federal	\$13,841	\$14,397
General Fund-State and Other Sources	\$5,602	\$4,857

# Non-client individuals with dependents with Apple Health Care coverage

	January 2019	April 2019
Number of Employed Non-Clients	19	15
Number Employed 0-91 Days with Firm	0	0
Number Employed 92-365 Days with Firm	2	0
Number Employed 366+ Days with Firm	17	15
Associated Apple Health Care Clients	37	30
Family Medical/Pregnant Women	1	0
Children's Medical and SCHIP	32	28
New Adult	3	2
Persons with Disabilities	0	0
Other Coverage	1	0
Monthly Medical and MH Expenditures - All Funds	\$7,949	\$5,984
General Fund-Federal	\$4,690	\$3,556
General Fund-State and Other Sources	\$3,259	\$2,428

# **TOTAL**

	January 2019	April 2019
Number of Employed Clients/Non-Clients	34	30
Number Employed 0-91 Days with Firm	0	0
Number Employed 92-365 Days with Firm	10	4
Number Employed 366+ Days with Firm	24	26
Associated Apple Health Care Clients	102	94
Family Medical/Pregnant Women	10	6
Children's Medical and SCHIP	69	64
New Adult	22	24
Persons with Disabilities	0	0
Other Coverage	1	0
Monthly Medical and MH Expenditures - All Funds	\$27,392	\$25,238
General Fund-Federal	\$18,531	\$17,953
General Fund-State and Other Sources	\$8,861	\$7,285





#### 757. SUNOPTA

## Clients and non-clients with dependents with Apple Health Care coverage, by type of coverage

Associated Apple Health Care clients and estimated medical and mental health expenditures PREPARED BY: DSHS Research and Data Analysis Division, September 2019

# Employed Apple Health Care (AHC) clients and their AHC-covered dependents

	January 2019	April 2019
Number of Employed Clients	23	19
Number Employed 0-91 Days with Firm	1	1
Number Employed 92-365 Days with Firm	8	6
Number Employed 366+ Days with Firm	14	12
Associated Apple Health Care Clients	52	43
Family Medical/Pregnant Women	4	1
Children's Medical and SCHIP	24	21
New Adult	24	21
Persons with Disabilities	0	0
Other Coverage	0	0
Monthly Medical and MH Expenditures - All Funds	\$17,011	\$13,745
General Fund-Federal	\$13,652	\$11,369
General Fund-State and Other Sources	\$3,358	\$2,376

# Non-client individuals with dependents with Apple Health Care coverage

	January 2019	April 2019
Number of Employed Non-Clients	11	11
Number Employed 0-91 Days with Firm	0	0
Number Employed 92-365 Days with Firm	0	0
Number Employed 366+ Days with Firm	11	11
Associated Apple Health Care Clients	12	12
Family Medical/Pregnant Women	0	0
Children's Medical and SCHIP	11	11
New Adult	0	0
Persons with Disabilities	1	1
Other Coverage	0	0
Monthly Medical and MH Expenditures - All Funds	\$2,873	\$2,855
General Fund-Federal	\$1,515	\$1,558
General Fund-State and Other Sources	\$1,359	\$1,297

# **TOTAL**

	January 2019	April 2019
Number of Employed Clients/Non-Clients	34	30
Number Employed 0-91 Days with Firm	1	1
Number Employed 92-365 Days with Firm	8	6
Number Employed 366+ Days with Firm	25	23
Associated Apple Health Care Clients	64	55
Family Medical/Pregnant Women	4	1
Children's Medical and SCHIP	35	32
New Adult	24	21
Persons with Disabilities	1	1
Other Coverage	0	0
Monthly Medical and MH Expenditures - All Funds	\$19,884	\$16,599
General Fund-Federal	\$15,167	\$12,927
General Fund-State and Other Sources	\$4,717	\$3,673

#### 763. COLUMBIA BASIN COLLEGE

## Clients and non-clients with dependents with Apple Health Care coverage, by type of coverage

Associated Apple Health Care clients and estimated medical and mental health expenditures PREPARED BY: DSHS Research and Data Analysis Division, September 2019

### Employed Apple Health Care (AHC) clients and their AHC-covered dependents

	January 2019	April 2019
Number of Employed Clients	23	21
Number Employed 0-91 Days with Firm	0	0
Number Employed 92-365 Days with Firm	6	4
Number Employed 366+ Days with Firm	17	17
Associated Apple Health Care Clients	37	31
Family Medical/Pregnant Women	7	5
Children's Medical and SCHIP	15	10
New Adult	15	16
Persons with Disabilities	0	0
Other Coverage	0	0
Monthly Medical and MH Expenditures - All Funds	\$12,700	\$11,328
General Fund-Federal	\$9,602	\$9,133
General Fund-State and Other Sources	\$3,097	\$2,195

# Non-client individuals with dependents with Apple Health Care coverage

	January 2019	April 2019
Number of Employed Non-Clients	10	9
Number Employed 0-91 Days with Firm	0	0
Number Employed 92-365 Days with Firm	0	0
Number Employed 366+ Days with Firm	10	9
Associated Apple Health Care Clients	17	18
Family Medical/Pregnant Women	0	1
Children's Medical and SCHIP	17	17
New Adult	0	0
Persons with Disabilities	0	0
Other Coverage	0	0
Monthly Medical and MH Expenditures - All Funds	\$3,113	\$3,567
General Fund-Federal	\$1,557	\$1,784
General Fund-State and Other Sources	\$1,557	\$1,784

# **TOTAL**

	January 2019	April 2019
Number of Employed Clients/Non-Clients	33	30
Number Employed 0-91 Days with Firm	0	0
Number Employed 92-365 Days with Firm	6	4
Number Employed 366+ Days with Firm	27	26
Associated Apple Health Care Clients	54	49
Family Medical/Pregnant Women	7	6
Children's Medical and SCHIP	32	27
New Adult	15	16
Persons with Disabilities	0	0
Other Coverage	0	0
Monthly Medical and MH Expenditures - All Funds	\$15,813	\$14,895
General Fund-Federal	\$11,159	\$10,917
General Fund-State and Other Sources	\$4,654	\$3,978

#### **763. CONCERNED CITIZENS**

## Clients and non-clients with dependents with Apple Health Care coverage, by type of coverage

Associated Apple Health Care clients and estimated medical and mental health expenditures PREPARED BY: DSHS Research and Data Analysis Division, September 2019

# Employed Apple Health Care (AHC) clients and their AHC-covered dependents

	January 2019	April 2019
Number of Employed Clients	22	20
Number Employed 0-91 Days with Firm	0	1
Number Employed 92-365 Days with Firm	6	5
Number Employed 366+ Days with Firm	16	14
Associated Apple Health Care Clients	52	47
Family Medical/Pregnant Women	5	5
Children's Medical and SCHIP	26	23
New Adult	20	18
Persons with Disabilities	1	1
Other Coverage	0	0
Monthly Medical and MH Expenditures - All Funds	\$16,952	\$15,499
General Fund-Federal	\$12,813	\$11,653
General Fund-State and Other Sources	\$4,139	\$3,847

# Non-client individuals with dependents with Apple Health Care coverage

	January 2019	April 2019
Number of Employed Non-Clients	10	11
Number Employed 0-91 Days with Firm	0	0
Number Employed 92-365 Days with Firm	0	1
Number Employed 366+ Days with Firm	10	10
Associated Apple Health Care Clients	15	14
Family Medical/Pregnant Women	0	0
Children's Medical and SCHIP	14	13
New Adult	0	0
Persons with Disabilities	1	1
Other Coverage	0	0
Monthly Medical and MH Expenditures - All Funds	\$2,840	\$2,666
General Fund-Federal	\$1,446	\$1,333
General Fund-State and Other Sources	\$1,394	\$1,333

# **TOTAL**

	January 2019	April 2019
Number of Employed Clients/Non-Clients	32	31
Number Employed 0-91 Days with Firm	0	1
Number Employed 92-365 Days with Firm	6	6
Number Employed 366+ Days with Firm	26	24
Associated Apple Health Care Clients	67	61
Family Medical/Pregnant Women	5	5
Children's Medical and SCHIP	40	36
New Adult	20	18
Persons with Disabilities	2	2
Other Coverage	0	0
Monthly Medical and MH Expenditures - All Funds	\$19,792	\$18,165
General Fund-Federal	\$14,259	\$12,986
General Fund-State and Other Sources	\$5,533	\$5,180

#### **763. LOURDES HEALTH NETWORK**

## Clients and non-clients with dependents with Apple Health Care coverage, by type of coverage

Associated Apple Health Care clients and estimated medical and mental health expenditures PREPARED BY: DSHS Research and Data Analysis Division, September 2019

### Employed Apple Health Care (AHC) clients and their AHC-covered dependents

	January 2019	April 2019
Number of Employed Clients	19	16
Number Employed 0-91 Days with Firm	3	0
Number Employed 92-365 Days with Firm	2	3
Number Employed 366+ Days with Firm	14	13
Associated Apple Health Care Clients	67	55
Family Medical/Pregnant Women	6	4
Children's Medical and SCHIP	46	38
New Adult	14	12
Persons with Disabilities	1	1
Other Coverage	0	0
Monthly Medical and MH Expenditures - All Funds	\$18,340	\$15,063
General Fund-Federal	\$12,258	\$10,186
General Fund-State and Other Sources	\$6,082	\$4,878

# Non-client individuals with dependents with Apple Health Care coverage

	January 2019	April 2019
Number of Employed Non-Clients	14	14
Number Employed 0-91 Days with Firm	0	1
Number Employed 92-365 Days with Firm	0	0
Number Employed 366+ Days with Firm	14	13
Associated Apple Health Care Clients	25	32
Family Medical/Pregnant Women	0	0
Children's Medical and SCHIP	25	32
New Adult	0	0
Persons with Disabilities	0	0
Other Coverage	0	0
Monthly Medical and MH Expenditures - All Funds	\$4,560	\$5,860
General Fund-Federal	\$2,332	\$2,930
General Fund-State and Other Sources	\$2,228	\$2,930

# **TOTAL**

	January 2019	April 2019
Number of Employed Clients/Non-Clients	33	30
Number Employed 0-91 Days with Firm	3	1
Number Employed 92-365 Days with Firm	2	3
Number Employed 366+ Days with Firm	28	26
Associated Apple Health Care Clients	92	87
Family Medical/Pregnant Women	6	4
Children's Medical and SCHIP	71	70
New Adult	14	12
Persons with Disabilities	1	1
Other Coverage	0	0
Monthly Medical and MH Expenditures - All Funds	\$22,899	\$20,924
General Fund-Federal	\$14,589	\$13,116
General Fund-State and Other Sources	\$8,310	\$7,808

#### **763. LOWER ELWHA KLALLAM TRIBE**

### Clients and non-clients with dependents with Apple Health Care coverage, by type of coverage

Associated Apple Health Care clients and estimated medical and mental health expenditures PREPARED BY: DSHS Research and Data Analysis Division, September 2019

### Employed Apple Health Care (AHC) clients and their AHC-covered dependents

	January 2019	April 2019
Number of Employed Clients	14	15
Number Employed 0-91 Days with Firm	1	0
Number Employed 92-365 Days with Firm	5	4
Number Employed 366+ Days with Firm	8	11
Associated Apple Health Care Clients	37	41
Family Medical/Pregnant Women	5	5
Children's Medical and SCHIP	23	26
New Adult	9	10
Persons with Disabilities	0	0
Other Coverage	0	0
Monthly Medical and MH Expenditures - All Funds	\$10,547	\$11,548
General Fund-Federal	\$7,225	\$7,942
General Fund-State and Other Sources	\$3,322	\$3,606

# Non-client individuals with dependents with Apple Health Care coverage

	January 2019	April 2019
Number of Employed Non-Clients	19	15
Number Employed 0-91 Days with Firm	0	0
Number Employed 92-365 Days with Firm	1	0
Number Employed 366+ Days with Firm	18	15
Associated Apple Health Care Clients	30	21
Family Medical/Pregnant Women	0	0
Children's Medical and SCHIP	29	21
New Adult	1	0
Persons with Disabilities	0	0
Other Coverage	0	0
Monthly Medical and MH Expenditures - All Funds	\$5,744	\$3,790
General Fund-Federal	\$3,141	\$2,051
General Fund-State and Other Sources	\$2,603	\$1,738

# **TOTAL**

	January 2019	April 2019
Number of Employed Clients/Non-Clients	33	30
Number Employed 0-91 Days with Firm	1	0
Number Employed 92-365 Days with Firm	6	4
Number Employed 366+ Days with Firm	26	26
Associated Apple Health Care Clients	67	62
Family Medical/Pregnant Women	5	5
Children's Medical and SCHIP	52	47
New Adult	10	10
Persons with Disabilities	0	0
Other Coverage	0	0
Monthly Medical and MH Expenditures - All Funds	\$16,291	\$15,337
General Fund-Federal	\$10,366	\$9,993
General Fund-State and Other Sources	\$5,925	\$5,344

#### 763. ODDFELLOWS

### Clients and non-clients with dependents with Apple Health Care coverage, by type of coverage

Associated Apple Health Care clients and estimated medical and mental health expenditures PREPARED BY: DSHS Research and Data Analysis Division, September 2019

# Employed Apple Health Care (AHC) clients and their AHC-covered dependents

	January 2019	April 2019
Number of Employed Clients	18	21
Number Employed 0-91 Days with Firm	1	2
Number Employed 92-365 Days with Firm	3	6
Number Employed 366+ Days with Firm	14	13
Associated Apple Health Care Clients	40	41
Family Medical/Pregnant Women	3	3
Children's Medical and SCHIP	22	21
New Adult	13	15
Persons with Disabilities	2	2
Other Coverage	0	0
Monthly Medical and MH Expenditures - All Funds	\$13,037	\$13,757
General Fund-Federal	\$9,337	\$10,131
General Fund-State and Other Sources	\$3,700	\$3,626

# Non-client individuals with dependents with Apple Health Care coverage

	January 2019	April 2019
Number of Employed Non-Clients	11	13
Number Employed 0-91 Days with Firm	0	0
Number Employed 92-365 Days with Firm	1	1
Number Employed 366+ Days with Firm	10	12
Associated Apple Health Care Clients	17	21
Family Medical/Pregnant Women	0	0
Children's Medical and SCHIP	17	21
New Adult	0	0
Persons with Disabilities	0	0
Other Coverage	0	0
Monthly Medical and MH Expenditures - All Funds	\$3,066	\$3,799
General Fund-Federal	\$1,664	\$2,030
General Fund-State and Other Sources	\$1,403	\$1,769

# **TOTAL**

	January 2019	April 2019
Number of Employed Clients/Non-Clients	29	34
Number Employed 0-91 Days with Firm	1	2
Number Employed 92-365 Days with Firm	4	7
Number Employed 366+ Days with Firm	24	25
Associated Apple Health Care Clients	57	62
Family Medical/Pregnant Women	3	3
Children's Medical and SCHIP	39	42
New Adult	13	15
Persons with Disabilities	2	2
Other Coverage	0	0
Monthly Medical and MH Expenditures - All Funds	\$16,103	\$17,556
General Fund-Federal	\$11,001	\$12,161
General Fund-State and Other Sources	\$5,103	\$5,395

#### **763. OXFORD SUITES**

## Clients and non-clients with dependents with Apple Health Care coverage, by type of coverage

Associated Apple Health Care clients and estimated medical and mental health expenditures PREPARED BY: DSHS Research and Data Analysis Division, September 2019

# Employed Apple Health Care (AHC) clients and their AHC-covered dependents

	January 2019	April 2019
Number of Employed Clients	21	19
Number Employed 0-91 Days with Firm	1	0
Number Employed 92-365 Days with Firm	5	5
Number Employed 366+ Days with Firm	15	14
Associated Apple Health Care Clients	47	44
Family Medical/Pregnant Women	4	5
Children's Medical and SCHIP	26	22
New Adult	17	17
Persons with Disabilities	0	0
Other Coverage	0	0
Monthly Medical and MH Expenditures - All Funds	\$14,256	\$13,977
General Fund-Federal	\$10,814	\$10,675
General Fund-State and Other Sources	\$3,442	\$3,303

# Non-client individuals with dependents with Apple Health Care coverage

	January 2019	April 2019
Number of Employed Non-Clients	12	11
Number Employed 0-91 Days with Firm	0	1
Number Employed 92-365 Days with Firm	2	0
Number Employed 366+ Days with Firm	10	10
Associated Apple Health Care Clients	27	24
Family Medical/Pregnant Women	2	1
Children's Medical and SCHIP	23	22
New Adult	2	1
Persons with Disabilities	0	0
Other Coverage	0	0
Monthly Medical and MH Expenditures - All Funds	\$6,014	\$4,935
General Fund-Federal	\$3,467	\$2,684
General Fund-State and Other Sources	\$2,547	\$2,250

# **TOTAL**

	January 2019	April 2019
Number of Employed Clients/Non-Clients	33	30
Number Employed 0-91 Days with Firm	1	1
Number Employed 92-365 Days with Firm	7	5
Number Employed 366+ Days with Firm	25	24
Associated Apple Health Care Clients	74	68
Family Medical/Pregnant Women	6	6
Children's Medical and SCHIP	49	44
New Adult	19	18
Persons with Disabilities	0	0
Other Coverage	0	0
Monthly Medical and MH Expenditures - All Funds	\$20,270	\$18,912
General Fund-Federal	\$14,281	\$13,359
General Fund-State and Other Sources	\$5,989	\$5,553

#### **769. ADAMS COUNTY**

## Clients and non-clients with dependents with Apple Health Care coverage, by type of coverage

Associated Apple Health Care clients and estimated medical and mental health expenditures PREPARED BY: DSHS Research and Data Analysis Division, September 2019

# Employed Apple Health Care (AHC) clients and their AHC-covered dependents


	January 2019	April 2019
Number of Employed Clients	14	12
Number Employed 0-91 Days with Firm	1	0
Number Employed 92-365 Days with Firm	0	1
Number Employed 366+ Days with Firm	13	11
Associated Apple Health Care Clients	25	23
Family Medical/Pregnant Women	3	3
Children's Medical and SCHIP	11	11
New Adult	5	5
Persons with Disabilities	6	4
Other Coverage	0	0
Monthly Medical and MH Expenditures - All Funds	\$10,957	\$9,183
General Fund-Federal	\$6,563	\$5,675
General Fund-State and Other Sources	\$4,394	\$3,507

# Non-client individuals with dependents with Apple Health Care coverage

	January 2019	April 2019
Number of Employed Non-Clients	18	18
Number Employed 0-91 Days with Firm	0	0
Number Employed 92-365 Days with Firm	0	0
Number Employed 366+ Days with Firm	18	18
Associated Apple Health Care Clients	30	30
Family Medical/Pregnant Women	0	0
Children's Medical and SCHIP	30	30
New Adult	0	0
Persons with Disabilities	0	0
Other Coverage	0	0
Monthly Medical and MH Expenditures - All Funds	\$5,457	\$5,457
General Fund-Federal	\$2,833	\$2,833
General Fund-State and Other Sources	\$2,624	\$2,624

# **TOTAL**

	January 2019	April 2019
Number of Employed Clients/Non-Clients	32	30
Number Employed 0-91 Days with Firm	1	0
Number Employed 92-365 Days with Firm	0	1
Number Employed 366+ Days with Firm	31	29
Associated Apple Health Care Clients	55	53
Family Medical/Pregnant Women	3	3
Children's Medical and SCHIP	41	41
New Adult	5	5
Persons with Disabilities	6	4
Other Coverage	0	0
Monthly Medical and MH Expenditures - All Funds	\$16,413	\$14,639
General Fund-Federal	\$9,395	\$8,508
General Fund-State and Other Sources	\$7,018	\$6,131





#### **769. CARDINAL GLASS**

## Clients and non-clients with dependents with Apple Health Care coverage, by type of coverage

Associated Apple Health Care clients and estimated medical and mental health expenditures PREPARED BY: DSHS Research and Data Analysis Division, September 2019

### Employed Apple Health Care (AHC) clients and their AHC-covered dependents

	January 2019	April 2019
Number of Employed Clients	6	6
Number Employed 0-91 Days with Firm	0	0
Number Employed 92-365 Days with Firm	0	0
Number Employed 366+ Days with Firm	6	6
Associated Apple Health Care Clients	19	24
Family Medical/Pregnant Women	3	4
Children's Medical and SCHIP	11	14
New Adult	5	6
Persons with Disabilities	0	0
Other Coverage	0	0
Monthly Medical and MH Expenditures - All Funds	\$5,635	\$7,090
General Fund-Federal	\$3,901	\$4,846
General Fund-State and Other Sources	\$1,733	\$2,244

# Non-client individuals with dependents with Apple Health Care coverage

	January 2019	April 2019
Number of Employed Non-Clients	25	25
Number Employed 0-91 Days with Firm	0	0
Number Employed 92-365 Days with Firm	0	0
Number Employed 366+ Days with Firm	25	25
Associated Apple Health Care Clients	60	57
Family Medical/Pregnant Women	1	1
Children's Medical and SCHIP	58	55
New Adult	1	1
Persons with Disabilities	0	0
Other Coverage	0	0
Monthly Medical and MH Expenditures - All Funds	\$11,434	\$10,884
General Fund-Federal	\$6,194	\$5,920
General Fund-State and Other Sources	\$5,239	\$4,965

# **TOTAL**

	January 2019	April 2019
Number of Employed Clients/Non-Clients	31	31
Number Employed 0-91 Days with Firm	0	0
Number Employed 92-365 Days with Firm	0	0
Number Employed 366+ Days with Firm	31	31
Associated Apple Health Care Clients	79	81
Family Medical/Pregnant Women	4	5
Children's Medical and SCHIP	69	69
New Adult	6	7
Persons with Disabilities	0	0
Other Coverage	0	0
Monthly Medical and MH Expenditures - All Funds	\$17,068	\$17,974
General Fund-Federal	\$10,096	\$10,765
General Fund-State and Other Sources	\$6,972	\$7,208

#### **769. MERCER CANYON**

## Clients and non-clients with dependents with Apple Health Care coverage, by type of coverage

Associated Apple Health Care clients and estimated medical and mental health expenditures PREPARED BY: DSHS Research and Data Analysis Division, September 2019

# Employed Apple Health Care (AHC) clients and their AHC-covered dependents

	January 2019	April 2019
Number of Employed Clients	1	1
Number Employed 0-91 Days with Firm	0	0
Number Employed 92-365 Days with Firm	0	0
Number Employed 366+ Days with Firm	1	1
Associated Apple Health Care Clients	1	1
Family Medical/Pregnant Women	0	0
Children's Medical and SCHIP	0	0
New Adult	1	1
Persons with Disabilities	0	0
Other Coverage	0	0
Monthly Medical and MH Expenditures - All Funds	\$452	\$452
General Fund-Federal	\$443	\$443
General Fund-State and Other Sources	\$9	\$9

# Non-client individuals with dependents with Apple Health Care coverage

	January 2019	April 2019
Number of Employed Non-Clients	31	29
Number Employed 0-91 Days with Firm	0	0
Number Employed 92-365 Days with Firm	1	1
Number Employed 366+ Days with Firm	30	28
Associated Apple Health Care Clients	63	57
Family Medical/Pregnant Women	1	0
Children's Medical and SCHIP	62	57
New Adult	0	0
Persons with Disabilities	0	0
Other Coverage	0	0
Monthly Medical and MH Expenditures - All Funds	\$11,572	\$10,212
General Fund-Federal	\$5,928	\$5,222
General Fund-State and Other Sources	\$5,643	\$4,989

# **TOTAL**

	January 2019	April 2019
Number of Employed Clients/Non-Clients	32	30
Number Employed 0-91 Days with Firm	0	0
Number Employed 92-365 Days with Firm	1	1
Number Employed 366+ Days with Firm	31	29
Associated Apple Health Care Clients	64	58
Family Medical/Pregnant Women	1	0
Children's Medical and SCHIP	62	57
New Adult	1	1
Persons with Disabilities	0	0
Other Coverage	0	0
Monthly Medical and MH Expenditures - All Funds	\$12,024	\$10,663
General Fund-Federal	\$6,371	\$5,665
General Fund-State and Other Sources	\$5,652	\$4,998

#### 769. SEATTLE CHILDREN'S

## Clients and non-clients with dependents with Apple Health Care coverage, by type of coverage

Associated Apple Health Care clients and estimated medical and mental health expenditures PREPARED BY: DSHS Research and Data Analysis Division, September 2019

# Employed Apple Health Care (AHC) clients and their AHC-covered dependents

	January 2019	April 2019
Number of Employed Clients	19	12
Number Employed 0-91 Days with Firm	3	0
Number Employed 92-365 Days with Firm	2	2
Number Employed 366+ Days with Firm	14	10
Associated Apple Health Care Clients	50	31
Family Medical/Pregnant Women	4	1
Children's Medical and SCHIP	34	21
New Adult	7	5
Persons with Disabilities	5	4
Other Coverage	0	0
Monthly Medical and MH Expenditures - All Funds	\$13,834	\$8,903
General Fund-Federal	\$8,435	\$5,536
General Fund-State and Other Sources	\$5,399	\$3,367

# Non-client individuals with dependents with Apple Health Care coverage

	January 2019	April 2019
Number of Employed Non-Clients	16	15
Number Employed 0-91 Days with Firm	0	0
Number Employed 92-365 Days with Firm	2	1
Number Employed 366+ Days with Firm	14	14
Associated Apple Health Care Clients	28	31
Family Medical/Pregnant Women	0	0
Children's Medical and SCHIP	28	30
New Adult	0	1
Persons with Disabilities	0	0
Other Coverage	0	0
Monthly Medical and MH Expenditures - All Funds	\$5,100	\$5,927
General Fund-Federal	\$2,628	\$3,232
General Fund-State and Other Sources	\$2,472	\$2,695

# **TOTAL**

	January 2019	April 2019
Number of Employed Clients/Non-Clients	35	27
Number Employed 0-91 Days with Firm	3	0
Number Employed 92-365 Days with Firm	4	3
Number Employed 366+ Days with Firm	28	24
Associated Apple Health Care Clients	78	62
Family Medical/Pregnant Women	4	1
Children's Medical and SCHIP	62	51
New Adult	7	6
Persons with Disabilities	5	4
Other Coverage	0	0
Monthly Medical and MH Expenditures - All Funds	\$18,933	\$14,830
General Fund-Federal	\$11,063	\$8,768
General Fund-State and Other Sources	\$7,871	\$6,062

### **769. VEOLIA TRANSPORTATION**

## Clients and non-clients with dependents with Apple Health Care coverage, by type of coverage

Associated Apple Health Care clients and estimated medical and mental health expenditures PREPARED BY: DSHS Research and Data Analysis Division, September 2019

### Employed Apple Health Care (AHC) clients and their AHC-covered dependents

	January 2019	April 2019
Number of Employed Clients	8	7
Number Employed 0-91 Days with Firm	0	0
Number Employed 92-365 Days with Firm	0	0
Number Employed 366+ Days with Firm	8	7
Associated Apple Health Care Clients	15	14
Family Medical/Pregnant Women	0	0
Children's Medical and SCHIP	7	7
New Adult	7	6
Persons with Disabilities	1	1
Other Coverage	0	0
Monthly Medical and MH Expenditures - All Funds	\$4,729	\$4,278
General Fund-Federal	\$3,882	\$3,440
General Fund-State and Other Sources	\$847	\$838

# Non-client individuals with dependents with Apple Health Care coverage

	January 2019	April 2019
Number of Employed Non-Clients	26	21
Number Employed 0-91 Days with Firm	0	0
Number Employed 92-365 Days with Firm	0	0
Number Employed 366+ Days with Firm	26	21
Associated Apple Health Care Clients	66	53
Family Medical/Pregnant Women	2	1
Children's Medical and SCHIP	58	48
New Adult	5	3
Persons with Disabilities	1	1
Other Coverage	0	0
Monthly Medical and MH Expenditures - All Funds	\$14,534	\$11,337
General Fund-Federal	\$8,742	\$6,736
General Fund-State and Other Sources	\$5,792	\$4,601

# **TOTAL**

	January 2019	April 2019
Number of Employed Clients/Non-Clients	34	28
Number Employed 0-91 Days with Firm	0	0
Number Employed 92-365 Days with Firm	0	0
Number Employed 366+ Days with Firm	34	28
Associated Apple Health Care Clients	81	67
Family Medical/Pregnant Women	2	1
Children's Medical and SCHIP	65	55
New Adult	12	9
Persons with Disabilities	2	2
Other Coverage	0	0
Monthly Medical and MH Expenditures - All Funds	\$19,264	\$15,614
General Fund-Federal	\$12,625	\$10,176
General Fund-State and Other Sources	\$6,639	\$5,439

#### **769. WHATCOM COUNTY**

## Clients and non-clients with dependents with Apple Health Care coverage, by type of coverage

Associated Apple Health Care clients and estimated medical and mental health expenditures PREPARED BY: DSHS Research and Data Analysis Division, September 2019

# Employed Apple Health Care (AHC) clients and their AHC-covered dependents

	January 2019	April 2019
Number of Employed Clients	21	20
Number Employed 0-91 Days with Firm	1	0
Number Employed 92-365 Days with Firm	1	2
Number Employed 366+ Days with Firm	19	18
Associated Apple Health Care Clients	28	26
Family Medical/Pregnant Women	2	2
Children's Medical and SCHIP	7	7
New Adult	17	15
Persons with Disabilities	2	2
Other Coverage	0	0
Monthly Medical and MH Expenditures - All Funds	\$11,041	\$10,138
General Fund-Federal	\$9,207	\$8,321
General Fund-State and Other Sources	\$1,835	\$1,816

# Non-client individuals with dependents with Apple Health Care coverage

	January 2019	April 2019
Number of Employed Non-Clients	10	11
Number Employed 0-91 Days with Firm	0	0
Number Employed 92-365 Days with Firm	0	0
Number Employed 366+ Days with Firm	10	11
Associated Apple Health Care Clients	24	25
Family Medical/Pregnant Women	1	2
Children's Medical and SCHIP	23	23
New Adult	0	0
Persons with Disabilities	0	0
Other Coverage	0	0
Monthly Medical and MH Expenditures - All Funds	\$4,657	\$5,110
General Fund-Federal	\$2,354	\$2,581
General Fund-State and Other Sources	\$2,302	\$2,529

# **TOTAL**

	January 2019	April 2019
Number of Employed Clients/Non-Clients	31	31
Number Employed 0-91 Days with Firm	1	0
Number Employed 92-365 Days with Firm	1	2
Number Employed 366+ Days with Firm	29	29
Associated Apple Health Care Clients	52	51
Family Medical/Pregnant Women	3	4
Children's Medical and SCHIP	30	30
New Adult	17	15
Persons with Disabilities	2	2
Other Coverage	0	0
Monthly Medical and MH Expenditures - All Funds	\$15,698	\$15,248
General Fund-Federal	\$11,561	\$10,903
General Fund-State and Other Sources	\$4,137	\$4,346

#### **775. BJ'S BINGO**

## Clients and non-clients with dependents with Apple Health Care coverage, by type of coverage

Associated Apple Health Care clients and estimated medical and mental health expenditures PREPARED BY: DSHS Research and Data Analysis Division, September 2019

# Employed Apple Health Care (AHC) clients and their AHC-covered dependents

	January 2019	April 2019
Number of Employed Clients	16	19
Number Employed 0-91 Days with Firm	1	1
Number Employed 92-365 Days with Firm	3	7
Number Employed 366+ Days with Firm	12	11
Associated Apple Health Care Clients	31	47
Family Medical/Pregnant Women	5	7
Children's Medical and SCHIP	15	28
New Adult	11	12
Persons with Disabilities	0	0
Other Coverage	0	0
Monthly Medical and MH Expenditures - All Funds	\$9,985	\$13,725
General Fund-Federal	\$7,378	\$9,465
General Fund-State and Other Sources	\$2,607	\$4,261

# Non-client individuals with dependents with Apple Health Care coverage

	January 2019	April 2019
Number of Employed Non-Clients	13	13
Number Employed 0-91 Days with Firm	0	0
Number Employed 92-365 Days with Firm	1	1
Number Employed 366+ Days with Firm	12	12
Associated Apple Health Care Clients	18	15
Family Medical/Pregnant Women	0	0
Children's Medical and SCHIP	18	15
New Adult	0	0
Persons with Disabilities	0	0
Other Coverage	0	0
Monthly Medical and MH Expenditures - All Funds	\$3,287	\$2,747
General Fund-Federal	\$1,670	\$1,374
General Fund-State and Other Sources	\$1,617	\$1,374

# **TOTAL**

	January 2019	April 2019
Number of Employed Clients/Non-Clients	29	32
Number Employed 0-91 Days with Firm	1	1
Number Employed 92-365 Days with Firm	4	8
Number Employed 366+ Days with Firm	24	23
Associated Apple Health Care Clients	49	62
Family Medical/Pregnant Women	5	7
Children's Medical and SCHIP	33	43
New Adult	11	12
Persons with Disabilities	0	0
Other Coverage	0	0
Monthly Medical and MH Expenditures - All Funds	\$13,272	\$16,472
General Fund-Federal	\$9,047	\$10,838
General Fund-State and Other Sources	\$4,225	\$5,634

#### 775. BRIGHT NOW DENTAL

## Clients and non-clients with dependents with Apple Health Care coverage, by type of coverage

Associated Apple Health Care clients and estimated medical and mental health expenditures PREPARED BY: DSHS Research and Data Analysis Division, September 2019

### Employed Apple Health Care (AHC) clients and their AHC-covered dependents

	January 2019	April 2019
Number of Employed Clients	10	15
Number Employed 0-91 Days with Firm	1	1
Number Employed 92-365 Days with Firm	0	3
Number Employed 366+ Days with Firm	9	11
Associated Apple Health Care Clients	18	32
Family Medical/Pregnant Women	2	6
Children's Medical and SCHIP	11	18
New Adult	5	8
Persons with Disabilities	0	0
Other Coverage	0	0
Monthly Medical and MH Expenditures - All Funds	\$5,171	\$9,614
General Fund-Federal	\$3,696	\$6,594
General Fund-State and Other Sources	\$1,475	\$3,020

# Non-client individuals with dependents with Apple Health Care coverage

	January 2019	April 2019
Number of Employed Non-Clients	18	18
Number Employed 0-91 Days with Firm	1	0
Number Employed 92-365 Days with Firm	1	1
Number Employed 366+ Days with Firm	16	17
Associated Apple Health Care Clients	30	28
Family Medical/Pregnant Women	0	0
Children's Medical and SCHIP	30	28
New Adult	0	0
Persons with Disabilities	0	0
Other Coverage	0	0
Monthly Medical and MH Expenditures - All Funds	\$5,410	\$5,015
General Fund-Federal	\$2,939	\$2,820
General Fund-State and Other Sources	\$2,470	\$2,195

# **TOTAL**

	January 2019	April 2019
Number of Employed Clients/Non-Clients	28	33
Number Employed 0-91 Days with Firm	2	1
Number Employed 92-365 Days with Firm	1	4
Number Employed 366+ Days with Firm	25	28
Associated Apple Health Care Clients	48	60
Family Medical/Pregnant Women	2	6
Children's Medical and SCHIP	41	46
New Adult	5	8
Persons with Disabilities	0	0
Other Coverage	0	0
Monthly Medical and MH Expenditures - All Funds	\$10,581	\$14,630
General Fund-Federal	\$6,635	\$9,414
General Fund-State and Other Sources	\$3,946	\$5,215

#### **775. CHS INC**

## Clients and non-clients with dependents with Apple Health Care coverage, by type of coverage

Associated Apple Health Care clients and estimated medical and mental health expenditures PREPARED BY: DSHS Research and Data Analysis Division, September 2019

# Employed Apple Health Care (AHC) clients and their AHC-covered dependents

	January 2019	April 2019
Number of Employed Clients	14	15
Number Employed 0-91 Days with Firm	0	0
Number Employed 92-365 Days with Firm	1	1
Number Employed 366+ Days with Firm	13	14
Associated Apple Health Care Clients	40	44
Family Medical/Pregnant Women	5	4
Children's Medical and SCHIP	22	24
New Adult	13	16
Persons with Disabilities	0	0
Other Coverage	0	0
Monthly Medical and MH Expenditures - All Funds	\$12,152	\$13,419
General Fund-Federal	\$8,947	\$10,231
General Fund-State and Other Sources	\$3,205	\$3,188

# Non-client individuals with dependents with Apple Health Care coverage

	January 2019	April 2019
Number of Employed Non-Clients	16	16
Number Employed 0-91 Days with Firm	1	1
Number Employed 92-365 Days with Firm	0	1
Number Employed 366+ Days with Firm	15	14
Associated Apple Health Care Clients	37	38
Family Medical/Pregnant Women	1	1
Children's Medical and SCHIP	36	36
New Adult	0	1
Persons with Disabilities	0	0
Other Coverage	0	0
Monthly Medical and MH Expenditures - All Funds	\$6,915	\$7,405
General Fund-Federal	\$3,823	\$4,180
General Fund-State and Other Sources	\$3,093	\$3,225

# **TOTAL**

	January 2019	April 2019
Number of Employed Clients/Non-Clients	30	31
Number Employed 0-91 Days with Firm	1	1
Number Employed 92-365 Days with Firm	1	2
Number Employed 366+ Days with Firm	28	28
Associated Apple Health Care Clients	77	82
Family Medical/Pregnant Women	6	5
Children's Medical and SCHIP	58	60
New Adult	13	17
Persons with Disabilities	0	0
Other Coverage	0	0
Monthly Medical and MH Expenditures - All Funds	\$19,067	\$20,824
General Fund-Federal	\$12,769	\$14,411
General Fund-State and Other Sources	\$6,298	\$6,413

#### 775. DOUGLAS AG SERVICES

## Clients and non-clients with dependents with Apple Health Care coverage, by type of coverage

Associated Apple Health Care clients and estimated medical and mental health expenditures PREPARED BY: DSHS Research and Data Analysis Division, September 2019

### Employed Apple Health Care (AHC) clients and their AHC-covered dependents

	January 2019	April 2019
Number of Employed Clients	7	5
Number Employed 0-91 Days with Firm	0	0
Number Employed 92-365 Days with Firm	2	0
Number Employed 366+ Days with Firm	5	5
Associated Apple Health Care Clients	24	16
Family Medical/Pregnant Women	4	1
Children's Medical and SCHIP	17	11
New Adult	3	4
Persons with Disabilities	0	0
Other Coverage	0	0
Monthly Medical and MH Expenditures - All Funds	\$6,284	\$4,275
General Fund-Federal	\$3,792	\$3,005
General Fund-State and Other Sources	\$2,491	\$1,270

# Non-client individuals with dependents with Apple Health Care coverage

	January 2019	April 2019
Number of Employed Non-Clients	24	25
Number Employed 0-91 Days with Firm	0	3
Number Employed 92-365 Days with Firm	4	2
Number Employed 366+ Days with Firm	20	20
Associated Apple Health Care Clients	42	43
Family Medical/Pregnant Women	0	0
Children's Medical and SCHIP	42	43
New Adult	0	0
Persons with Disabilities	0	0
Other Coverage	0	0
Monthly Medical and MH Expenditures - All Funds	\$7,527	\$7,792
General Fund-Federal	\$3,536	\$3,783
General Fund-State and Other Sources	\$3,990	\$4,010

# **TOTAL**

	January 2019	April 2019
Number of Employed Clients/Non-Clients	31	30
Number Employed 0-91 Days with Firm	0	3
Number Employed 92-365 Days with Firm	6	2
Number Employed 366+ Days with Firm	25	25
Associated Apple Health Care Clients	66	59
Family Medical/Pregnant Women	4	1
Children's Medical and SCHIP	59	54
New Adult	3	4
Persons with Disabilities	0	0
Other Coverage	0	0
Monthly Medical and MH Expenditures - All Funds	\$13,810	\$12,067
General Fund-Federal	\$7,329	\$6,788
General Fund-State and Other Sources	\$6,482	\$5,280

#### 775. GESA CREDIT UNION

## Clients and non-clients with dependents with Apple Health Care coverage, by type of coverage

Associated Apple Health Care clients and estimated medical and mental health expenditures PREPARED BY: DSHS Research and Data Analysis Division, September 2019

# Employed Apple Health Care (AHC) clients and their AHC-covered dependents

	January 2019	April 2019
Number of Employed Clients	10	8
Number Employed 0-91 Days with Firm	1	0
Number Employed 92-365 Days with Firm	1	1
Number Employed 366+ Days with Firm	8	7
Associated Apple Health Care Clients	35	28
Family Medical/Pregnant Women	1	1
Children's Medical and SCHIP	25	20
New Adult	9	7
Persons with Disabilities	0	0
Other Coverage	0	0
Monthly Medical and MH Expenditures - All Funds	\$9,098	\$7,279
General Fund-Federal	\$6,500	\$5,157
General Fund-State and Other Sources	\$2,597	\$2,121

# Non-client individuals with dependents with Apple Health Care coverage

	January 2019	April 2019
Number of Employed Non-Clients	22	21
Number Employed 0-91 Days with Firm	0	0
Number Employed 92-365 Days with Firm	2	2
Number Employed 366+ Days with Firm	20	19
Associated Apple Health Care Clients	37	36
Family Medical/Pregnant Women	0	0
Children's Medical and SCHIP	37	36
New Adult	0	0
Persons with Disabilities	0	0
Other Coverage	0	0
Monthly Medical and MH Expenditures - All Funds	\$6,701	\$6,555
General Fund-Federal	\$3,559	\$3,382
General Fund-State and Other Sources	\$3,142	\$3,173

# **TOTAL**

	January 2019	April 2019
Number of Employed Clients/Non-Clients	32	29
Number Employed 0-91 Days with Firm	1	0
Number Employed 92-365 Days with Firm	3	3
Number Employed 366+ Days with Firm	28	26
Associated Apple Health Care Clients	72	64
Family Medical/Pregnant Women	1	1
Children's Medical and SCHIP	62	56
New Adult	9	7
Persons with Disabilities	0	0
Other Coverage	0	0
Monthly Medical and MH Expenditures - All Funds	\$15,799	\$13,834
General Fund-Federal	\$10,059	\$8,539
General Fund-State and Other Sources	\$5,739	\$5,295

#### 775. LIFELINE CONNECTIONS

## Clients and non-clients with dependents with Apple Health Care coverage, by type of coverage

Associated Apple Health Care clients and estimated medical and mental health expenditures PREPARED BY: DSHS Research and Data Analysis Division, September 2019

# Employed Apple Health Care (AHC) clients and their AHC-covered dependents

	January 2019	April 2019
Number of Employed Clients	14	18
Number Employed 0-91 Days with Firm	3	2
Number Employed 92-365 Days with Firm	7	12
Number Employed 366+ Days with Firm	4	4
Associated Apple Health Care Clients	34	42
Family Medical/Pregnant Women	6	7
Children's Medical and SCHIP	20	24
New Adult	7	9
Persons with Disabilities	1	2
Other Coverage	0	0
Monthly Medical and MH Expenditures - All Funds	\$10,435	\$13,412
General Fund-Federal	\$6,735	\$8,657
General Fund-State and Other Sources	\$3,700	\$4,754

# Non-client individuals with dependents with Apple Health Care coverage

	January 2019	April 2019
Number of Employed Non-Clients	15	14
Number Employed 0-91 Days with Firm	0	1
Number Employed 92-365 Days with Firm	2	1
Number Employed 366+ Days with Firm	13	12
Associated Apple Health Care Clients	21	18
Family Medical/Pregnant Women	0	0
Children's Medical and SCHIP	20	18
New Adult	1	0
Persons with Disabilities	0	0
Other Coverage	0	0
Monthly Medical and MH Expenditures - All Funds	\$4,086	\$3,268
General Fund-Federal	\$2,338	\$1,712
General Fund-State and Other Sources	\$1,748	\$1,556

# **TOTAL**

	January 2019	April 2019
Number of Employed Clients/Non-Clients	29	32
Number Employed 0-91 Days with Firm	3	3
Number Employed 92-365 Days with Firm	9	13
Number Employed 366+ Days with Firm	17	16
Associated Apple Health Care Clients	55	60
Family Medical/Pregnant Women	6	7
Children's Medical and SCHIP	40	42
New Adult	8	9
Persons with Disabilities	1	2
Other Coverage	0	0
Monthly Medical and MH Expenditures - All Funds	\$14,521	\$16,680
General Fund-Federal	\$9,073	\$10,370
General Fund-State and Other Sources	\$5,448	\$6,310

#### 775. SILVER DOLLAR CASINO

## Clients and non-clients with dependents with Apple Health Care coverage, by type of coverage

Associated Apple Health Care clients and estimated medical and mental health expenditures PREPARED BY: DSHS Research and Data Analysis Division, September 2019

### Employed Apple Health Care (AHC) clients and their AHC-covered dependents

	January 2019	April 2019
Number of Employed Clients	14	14
Number Employed 0-91 Days with Firm	0	0
Number Employed 92-365 Days with Firm	3	4
Number Employed 366+ Days with Firm	11	10
Associated Apple Health Care Clients	35	32
Family Medical/Pregnant Women	7	5
Children's Medical and SCHIP	21	19
New Adult	7	8
Persons with Disabilities	0	0
Other Coverage	0	0
Monthly Medical and MH Expenditures - All Funds	\$10,156	\$9,362
General Fund-Federal	\$6,674	\$6,416
General Fund-State and Other Sources	\$3,482	\$2,947

# Non-client individuals with dependents with Apple Health Care coverage

	January 2019	April 2019
Number of Employed Non-Clients	16	17
Number Employed 0-91 Days with Firm	0	0
Number Employed 92-365 Days with Firm	0	0
Number Employed 366+ Days with Firm	16	17
Associated Apple Health Care Clients	32	36
Family Medical/Pregnant Women	1	1
Children's Medical and SCHIP	31	35
New Adult	0	0
Persons with Disabilities	0	0
Other Coverage	0	0
Monthly Medical and MH Expenditures - All Funds	\$5,940	\$6,644
General Fund-Federal	\$3,330	\$3,761
General Fund-State and Other Sources	\$2,610	\$2,884

# **TOTAL**

	January 2019	April 2019
Number of Employed Clients/Non-Clients	30	31
Number Employed 0-91 Days with Firm	0	0
Number Employed 92-365 Days with Firm	3	4
Number Employed 366+ Days with Firm	27	27
Associated Apple Health Care Clients	67	68
Family Medical/Pregnant Women	8	6
Children's Medical and SCHIP	52	54
New Adult	7	8
Persons with Disabilities	0	0
Other Coverage	0	0
Monthly Medical and MH Expenditures - All Funds	\$16,096	\$16,007
General Fund-Federal	\$10,004	\$10,176
General Fund-State and Other Sources	\$6,092	\$5,830

#### 775. SUMMIT DRYWALL INC

## Clients and non-clients with dependents with Apple Health Care coverage, by type of coverage

Associated Apple Health Care clients and estimated medical and mental health expenditures PREPARED BY: DSHS Research and Data Analysis Division, September 2019

### Employed Apple Health Care (AHC) clients and their AHC-covered dependents

	January 2019	April 2019
Number of Employed Clients	2	2
Number Employed 0-91 Days with Firm	0	0
Number Employed 92-365 Days with Firm	0	0
Number Employed 366+ Days with Firm	2	2
Associated Apple Health Care Clients	7	7
Family Medical/Pregnant Women	1	0
Children's Medical and SCHIP	4	4
New Adult	2	3
Persons with Disabilities	0	0
Other Coverage	0	0
Monthly Medical and MH Expenditures - All Funds	\$2,090	\$2,088
General Fund-Federal	\$1,479	\$1,694
General Fund-State and Other Sources	\$611	\$393

# Non-client individuals with dependents with Apple Health Care coverage

	January 2019	April 2019
Number of Employed Non-Clients	28	29
Number Employed 0-91 Days with Firm	0	0
Number Employed 92-365 Days with Firm	0	1
Number Employed 366+ Days with Firm	28	28
Associated Apple Health Care Clients	67	67
Family Medical/Pregnant Women	0	0
Children's Medical and SCHIP	67	67
New Adult	0	0
Persons with Disabilities	0	0
Other Coverage	0	0
Monthly Medical and MH Expenditures - All Funds	\$11,865	\$11,887
General Fund-Federal	\$6,544	\$6,664
General Fund-State and Other Sources	\$5,321	\$5,223

# **TOTAL**

	January 2019	April 2019
Number of Employed Clients/Non-Clients	30	31
Number Employed 0-91 Days with Firm	0	0
Number Employed 92-365 Days with Firm	0	1
Number Employed 366+ Days with Firm	30	30
Associated Apple Health Care Clients	74	74
Family Medical/Pregnant Women	1	0
Children's Medical and SCHIP	71	71
New Adult	2	3
Persons with Disabilities	0	0
Other Coverage	0	0
Monthly Medical and MH Expenditures - All Funds	\$13,955	\$13,975
General Fund-Federal	\$8,023	\$8,359
General Fund-State and Other Sources	\$5,932	\$5,617

#### 775. VA HOSPITAL

## Clients and non-clients with dependents with Apple Health Care coverage, by type of coverage

Associated Apple Health Care clients and estimated medical and mental health expenditures PREPARED BY: DSHS Research and Data Analysis Division, September 2019

# Employed Apple Health Care (AHC) clients and their AHC-covered dependents

	January 2019	April 2019
Number of Employed Clients	9	6
Number Employed 0-91 Days with Firm	1	1
Number Employed 92-365 Days with Firm	3	2
Number Employed 366+ Days with Firm	5	3
Associated Apple Health Care Clients	23	17
Family Medical/Pregnant Women	2	2
Children's Medical and SCHIP	14	11
New Adult	6	3
Persons with Disabilities	1	1
Other Coverage	0	0
Monthly Medical and MH Expenditures - All Funds	\$7,069	\$5,164
General Fund-Federal	\$4,835	\$3,233
General Fund-State and Other Sources	\$2,233	\$1,932

# Non-client individuals with dependents with Apple Health Care coverage

	January 2019	April 2019
Number of Employed Non-Clients	23	23
Number Employed 0-91 Days with Firm	0	0
Number Employed 92-365 Days with Firm	2	0
Number Employed 366+ Days with Firm	21	23
Associated Apple Health Care Clients	43	40
Family Medical/Pregnant Women	0	0
Children's Medical and SCHIP	40	38
New Adult	3	2
Persons with Disabilities	0	0
Other Coverage	0	0
Monthly Medical and MH Expenditures - All Funds	\$8,634	\$7,816
General Fund-Federal	\$5,098	\$4,472
General Fund-State and Other Sources	\$3,536	\$3,344

# **TOTAL**

	January 2019	April 2019
Number of Employed Clients/Non-Clients	32	29
Number Employed 0-91 Days with Firm	1	1
Number Employed 92-365 Days with Firm	5	2
Number Employed 366+ Days with Firm	26	26
Associated Apple Health Care Clients	66	57
Family Medical/Pregnant Women	2	2
Children's Medical and SCHIP	54	49
New Adult	9	5
Persons with Disabilities	1	1
Other Coverage	0	0
Monthly Medical and MH Expenditures - All Funds	\$15,703	\$12,980
General Fund-Federal	\$9,933	\$7,704
General Fund-State and Other Sources	\$5,770	\$5,276

#### 775. WASHINGTON TRUST BANK

## Clients and non-clients with dependents with Apple Health Care coverage, by type of coverage

Associated Apple Health Care clients and estimated medical and mental health expenditures PREPARED BY: DSHS Research and Data Analysis Division, September 2019

### Employed Apple Health Care (AHC) clients and their AHC-covered dependents

	January 2019	April 2019
Number of Employed Clients	8	9
Number Employed 0-91 Days with Firm	0	0
Number Employed 92-365 Days with Firm	1	1
Number Employed 366+ Days with Firm	7	8
Associated Apple Health Care Clients	22	25
Family Medical/Pregnant Women	3	4
Children's Medical and SCHIP	15	16
New Adult	4	5
Persons with Disabilities	0	0
Other Coverage	0	0
Monthly Medical and MH Expenditures - All Funds	\$5,878	\$6,985
General Fund-Federal	\$3,911	\$4,629
General Fund-State and Other Sources	\$1,967	\$2,356

# Non-client individuals with dependents with Apple Health Care coverage

	January 2019	April 2019
Number of Employed Non-Clients	21	23
Number Employed 0-91 Days with Firm	0	0
Number Employed 92-365 Days with Firm	1	1
Number Employed 366+ Days with Firm	20	22
Associated Apple Health Care Clients	40	43
Family Medical/Pregnant Women	0	0
Children's Medical and SCHIP	40	43
New Adult	0	0
Persons with Disabilities	0	0
Other Coverage	0	0
Monthly Medical and MH Expenditures - All Funds	\$7,175	\$7,725
General Fund-Federal	\$4,005	\$4,279
General Fund-State and Other Sources	\$3,171	\$3,445

# **TOTAL**

	January 2019	April 2019
Number of Employed Clients/Non-Clients	29	32
Number Employed 0-91 Days with Firm	0	0
Number Employed 92-365 Days with Firm	2	2
Number Employed 366+ Days with Firm	27	30
Associated Apple Health Care Clients	62	68
Family Medical/Pregnant Women	3	4
Children's Medical and SCHIP	55	59
New Adult	4	5
Persons with Disabilities	0	0
Other Coverage	0	0
Monthly Medical and MH Expenditures - All Funds	\$13,053	\$14,710
General Fund-Federal	\$7,915	\$8,908
General Fund-State and Other Sources	\$5,138	\$5,802

#### 775. WILLOW SPRINGS

### Clients and non-clients with dependents with Apple Health Care coverage, by type of coverage

Associated Apple Health Care clients and estimated medical and mental health expenditures PREPARED BY: DSHS Research and Data Analysis Division, September 2019

# Employed Apple Health Care (AHC) clients and their AHC-covered dependents

	January 2019	April 2019
Number of Employed Clients	13	15
Number Employed 0-91 Days with Firm	1	1
Number Employed 92-365 Days with Firm	6	4
Number Employed 366+ Days with Firm	6	10
Associated Apple Health Care Clients	29	34
Family Medical/Pregnant Women	5	5
Children's Medical and SCHIP	19	22
New Adult	5	7
Persons with Disabilities	0	0
Other Coverage	0	0
Monthly Medical and MH Expenditures - All Funds	\$8,007	\$9,460
General Fund-Federal	\$5,088	\$6,248
General Fund-State and Other Sources	\$2,919	\$3,212

# Non-client individuals with dependents with Apple Health Care coverage

	January 2019	April 2019
Number of Employed Non-Clients	18	15
Number Employed 0-91 Days with Firm	1	0
Number Employed 92-365 Days with Firm	0	1
Number Employed 366+ Days with Firm	17	14
Associated Apple Health Care Clients	40	36
Family Medical/Pregnant Women	0	0
Children's Medical and SCHIP	40	36
New Adult	0	0
Persons with Disabilities	0	0
Other Coverage	0	0
Monthly Medical and MH Expenditures - All Funds	\$7,307	\$6,565
General Fund-Federal	\$3,705	\$3,361
General Fund-State and Other Sources	\$3,601	\$3,204

# **TOTAL**

	January 2019	April 2019
Number of Employed Clients/Non-Clients	31	30
Number Employed 0-91 Days with Firm	2	1
Number Employed 92-365 Days with Firm	6	5
Number Employed 366+ Days with Firm	23	24
Associated Apple Health Care Clients	69	70
Family Medical/Pregnant Women	5	5
Children's Medical and SCHIP	59	58
New Adult	5	7
Persons with Disabilities	0	0
Other Coverage	0	0
Monthly Medical and MH Expenditures - All Funds	\$15,314	\$16,025
General Fund-Federal	\$8,793	\$9,608
General Fund-State and Other Sources	\$6,521	\$6,416

#### 775. YAKIMA VALLEY SCHOOL DISTRICT

# Clients and non-clients with dependents with Apple Health Care coverage, by type of coverage

Associated Apple Health Care clients and estimated medical and mental health expenditures PREPARED BY: DSHS Research and Data Analysis Division, September 2019

### Employed Apple Health Care (AHC) clients and their AHC-covered dependents

	January 2019	April 2019
Number of Employed Clients	13	14
Number Employed 0-91 Days with Firm	1	1
Number Employed 92-365 Days with Firm	2	2
Number Employed 366+ Days with Firm	10	11
Associated Apple Health Care Clients	35	35
Family Medical/Pregnant Women	2	3
Children's Medical and SCHIP	22	22
New Adult	11	10
Persons with Disabilities	0	0
Other Coverage	0	0
Monthly Medical and MH Expenditures - All Funds	\$9,906	\$9,908
General Fund-Federal	\$7,338	\$7,122
General Fund-State and Other Sources	\$2,568	\$2,786

# Non-client individuals with dependents with Apple Health Care coverage

	January 2019	April 2019
Number of Employed Non-Clients	18	16
Number Employed 0-91 Days with Firm	0	0
Number Employed 92-365 Days with Firm	0	0
Number Employed 366+ Days with Firm	18	16
Associated Apple Health Care Clients	40	37
Family Medical/Pregnant Women	2	1
Children's Medical and SCHIP	38	36
New Adult	0	0
Persons with Disabilities	0	0
Other Coverage	0	0
Monthly Medical and MH Expenditures - All Funds	\$7,857	\$7,047
General Fund-Federal	\$3,955	\$3,523
General Fund-State and Other Sources	\$3,903	\$3,523

# **TOTAL**

	January 2019	April 2019
Number of Employed Clients/Non-Clients	31	30
Number Employed 0-91 Days with Firm	1	1
Number Employed 92-365 Days with Firm	2	2
Number Employed 366+ Days with Firm	28	27
Associated Apple Health Care Clients	75	72
Family Medical/Pregnant Women	4	4
Children's Medical and SCHIP	60	58
New Adult	11	10
Persons with Disabilities	0	0
Other Coverage	0	0
Monthly Medical and MH Expenditures - All Funds	\$17,763	\$16,954
General Fund-Federal	\$11,293	\$10,645
General Fund-State and Other Sources	\$6,470	\$6,309

#### **787. BOISE CASCADE**

### Clients and non-clients with dependents with Apple Health Care coverage, by type of coverage

Associated Apple Health Care clients and estimated medical and mental health expenditures PREPARED BY: DSHS Research and Data Analysis Division, September 2019

# Employed Apple Health Care (AHC) clients and their AHC-covered dependents

	January 2019	April 2019
Number of Employed Clients	8	6
Number Employed 0-91 Days with Firm	0	0
Number Employed 92-365 Days with Firm	2	0
Number Employed 366+ Days with Firm	6	6
Associated Apple Health Care Clients	26	20
Family Medical/Pregnant Women	4	4
Children's Medical and SCHIP	12	9
New Adult	10	7
Persons with Disabilities	0	0
Other Coverage	0	0
Monthly Medical and MH Expenditures - All Funds	\$8,530	\$6,626
General Fund-Federal	\$6,433	\$4,831
General Fund-State and Other Sources	\$2,097	\$1,795

# Non-client individuals with dependents with Apple Health Care coverage

	January 2019	April 2019
Number of Employed Non-Clients	23	23
Number Employed 0-91 Days with Firm	0	0
Number Employed 92-365 Days with Firm	1	2
Number Employed 366+ Days with Firm	22	21
Associated Apple Health Care Clients	65	67
Family Medical/Pregnant Women	3	3
Children's Medical and SCHIP	59	60
New Adult	2	3
Persons with Disabilities	1	1
Other Coverage	0	0
Monthly Medical and MH Expenditures - All Funds	\$13,891	\$14,564
General Fund-Federal	\$7,562	\$8,010
General Fund-State and Other Sources	\$6,330	\$6,553

# **TOTAL**

	January 2019	April 2019
Number of Employed Clients/Non-Clients	31	29
Number Employed 0-91 Days with Firm	0	0
Number Employed 92-365 Days with Firm	3	2
Number Employed 366+ Days with Firm	28	27
Associated Apple Health Care Clients	91	87
Family Medical/Pregnant Women	7	7
Children's Medical and SCHIP	71	69
New Adult	12	10
Persons with Disabilities	1	1
Other Coverage	0	0
Monthly Medical and MH Expenditures - All Funds	\$22,421	\$21,189
General Fund-Federal	\$13,995	\$12,841
General Fund-State and Other Sources	\$8,426	\$8,348

#### 787. COLUMBIA COLSTOR

### Clients and non-clients with dependents with Apple Health Care coverage, by type of coverage

Associated Apple Health Care clients and estimated medical and mental health expenditures PREPARED BY: DSHS Research and Data Analysis Division, September 2019

## Employed Apple Health Care (AHC) clients and their AHC-covered dependents

	January 2019	April 2019
Number of Employed Clients	3	5
Number Employed 0-91 Days with Firm	0	0
Number Employed 92-365 Days with Firm	0	0
Number Employed 366+ Days with Firm	3	5
Associated Apple Health Care Clients	9	11
Family Medical/Pregnant Women	2	2
Children's Medical and SCHIP	4	4
New Adult	3	5
Persons with Disabilities	0	0
Other Coverage	0	0
Monthly Medical and MH Expenditures - All Funds	\$2,995	\$3,899
General Fund-Federal	\$2,148	\$3,034
General Fund-State and Other Sources	\$847	\$865

# Non-client individuals with dependents with Apple Health Care coverage

	January 2019	April 2019
Number of Employed Non-Clients	27	25
Number Employed 0-91 Days with Firm	0	0
Number Employed 92-365 Days with Firm	0	0
Number Employed 366+ Days with Firm	27	25
Associated Apple Health Care Clients	61	55
Family Medical/Pregnant Women	1	1
Children's Medical and SCHIP	60	54
New Adult	0	0
Persons with Disabilities	0	0
Other Coverage	0	0
Monthly Medical and MH Expenditures - All Funds	\$11,185	\$10,124
General Fund-Federal	\$6,135	\$5,500
General Fund-State and Other Sources	\$5,050	\$4,623

## **TOTAL**

	January 2019	April 2019
Number of Employed Clients/Non-Clients	30	30
Number Employed 0-91 Days with Firm	0	0
Number Employed 92-365 Days with Firm	0	0
Number Employed 366+ Days with Firm	30	30
Associated Apple Health Care Clients	70	66
Family Medical/Pregnant Women	3	3
Children's Medical and SCHIP	64	58
New Adult	3	5
Persons with Disabilities	0	0
Other Coverage	0	0
Monthly Medical and MH Expenditures - All Funds	\$14,180	\$14,022
General Fund-Federal	\$8,283	\$8,534
General Fund-State and Other Sources	\$5,897	\$5,489

#### 787. ELDORADO STONE LLC

### Clients and non-clients with dependents with Apple Health Care coverage, by type of coverage

Associated Apple Health Care clients and estimated medical and mental health expenditures PREPARED BY: DSHS Research and Data Analysis Division, September 2019

### Employed Apple Health Care (AHC) clients and their AHC-covered dependents

	January 2019	April 2019
Number of Employed Clients	7	6
Number Employed 0-91 Days with Firm	0	0
Number Employed 92-365 Days with Firm	0	0
Number Employed 366+ Days with Firm	7	6
Associated Apple Health Care Clients	18	18
Family Medical/Pregnant Women	1	1
Children's Medical and SCHIP	15	14
New Adult	2	3
Persons with Disabilities	0	0
Other Coverage	0	0
Monthly Medical and MH Expenditures - All Funds	\$4,063	\$4,332
General Fund-Federal	\$2,408	\$2,760
General Fund-State and Other Sources	\$1,655	\$1,572

# Non-client individuals with dependents with Apple Health Care coverage

	January 2019	April 2019
Number of Employed Non-Clients	24	23
Number Employed 0-91 Days with Firm	1	0
Number Employed 92-365 Days with Firm	2	3
Number Employed 366+ Days with Firm	21	20
Associated Apple Health Care Clients	50	50
Family Medical/Pregnant Women	0	1
Children's Medical and SCHIP	50	49
New Adult	0	0
Persons with Disabilities	0	0
Other Coverage	0	0
Monthly Medical and MH Expenditures - All Funds	\$9,024	\$9,377
General Fund-Federal	\$4,368	\$4,658
General Fund-State and Other Sources	\$4,656	\$4,719

## **TOTAL**

	January 2019	April 2019
Number of Employed Clients/Non-Clients	31	29
Number Employed 0-91 Days with Firm	1	0
Number Employed 92-365 Days with Firm	2	3
Number Employed 366+ Days with Firm	28	26
Associated Apple Health Care Clients	68	68
Family Medical/Pregnant Women	1	2
Children's Medical and SCHIP	65	63
New Adult	2	3
Persons with Disabilities	0	0
Other Coverage	0	0
Monthly Medical and MH Expenditures - All Funds	\$13,087	\$13,708
General Fund-Federal	\$6,776	\$7,417
General Fund-State and Other Sources	\$6,310	\$6,291

#### 787. GONZAGA UNIVERSITY

### Clients and non-clients with dependents with Apple Health Care coverage, by type of coverage

Associated Apple Health Care clients and estimated medical and mental health expenditures PREPARED BY: DSHS Research and Data Analysis Division, September 2019

## Employed Apple Health Care (AHC) clients and their AHC-covered dependents

	January 2019	April 2019
Number of Employed Clients	9	8
Number Employed 0-91 Days with Firm	0	0
Number Employed 92-365 Days with Firm	0	0
Number Employed 366+ Days with Firm	9	8
Associated Apple Health Care Clients	26	21
Family Medical/Pregnant Women	1	2
Children's Medical and SCHIP	14	11
New Adult	10	7
Persons with Disabilities	1	1
Other Coverage	0	0
Monthly Medical and MH Expenditures - All Funds	\$7,820	\$6,369
General Fund-Federal	\$6,078	\$4,703
General Fund-State and Other Sources	\$1,742	\$1,667

# Non-client individuals with dependents with Apple Health Care coverage

	January 2019	April 2019
Number of Employed Non-Clients	21	22
Number Employed 0-91 Days with Firm	1	0
Number Employed 92-365 Days with Firm	0	1
Number Employed 366+ Days with Firm	20	21
Associated Apple Health Care Clients	51	55
Family Medical/Pregnant Women	0	0
Children's Medical and SCHIP	49	53
New Adult	2	2
Persons with Disabilities	0	0
Other Coverage	0	0
Monthly Medical and MH Expenditures - All Funds	\$9,661	\$10,413
General Fund-Federal	\$5,864	\$6,187
General Fund-State and Other Sources	\$3,798	\$4,225

## **TOTAL**

	January 2019	April 2019
Number of Employed Clients/Non-Clients	30	30
Number Employed 0-91 Days with Firm	1	0
Number Employed 92-365 Days with Firm	0	1
Number Employed 366+ Days with Firm	29	29
Associated Apple Health Care Clients	77	76
Family Medical/Pregnant Women	1	2
Children's Medical and SCHIP	63	64
New Adult	12	9
Persons with Disabilities	1	1
Other Coverage	0	0
Monthly Medical and MH Expenditures - All Funds	\$17,482	\$16,782
General Fund-Federal	\$11,942	\$10,890
General Fund-State and Other Sources	\$5,539	\$5,892

#### 787. PRO BUILD

### Clients and non-clients with dependents with Apple Health Care coverage, by type of coverage

Associated Apple Health Care clients and estimated medical and mental health expenditures PREPARED BY: DSHS Research and Data Analysis Division, September 2019

### Employed Apple Health Care (AHC) clients and their AHC-covered dependents

	January 2019	April 2019
Number of Employed Clients	14	15
Number Employed 0-91 Days with Firm	0	0
Number Employed 92-365 Days with Firm	1	1
Number Employed 366+ Days with Firm	13	14
Associated Apple Health Care Clients	37	37
Family Medical/Pregnant Women	1	2
Children's Medical and SCHIP	20	18
New Adult	16	17
Persons with Disabilities	0	0
Other Coverage	0	0
Monthly Medical and MH Expenditures - All Funds	\$11,344	\$11,883
General Fund-Federal	\$9,141	\$9,628
General Fund-State and Other Sources	\$2,203	\$2,256

# Non-client individuals with dependents with Apple Health Care coverage

	January 2019	April 2019
Number of Employed Non-Clients	17	14
Number Employed 0-91 Days with Firm	0	0
Number Employed 92-365 Days with Firm	1	0
Number Employed 366+ Days with Firm	16	14
Associated Apple Health Care Clients	28	21
Family Medical/Pregnant Women	1	0
Children's Medical and SCHIP	27	21
New Adult	0	0
Persons with Disabilities	0	0
Other Coverage	0	0
Monthly Medical and MH Expenditures - All Funds	\$5,370	\$3,808
General Fund-Federal	\$2,763	\$2,008
General Fund-State and Other Sources	\$2,607	\$1,800

## **TOTAL**

	January 2019	April 2019
Number of Employed Clients/Non-Clients	31	29
Number Employed 0-91 Days with Firm	0	0
Number Employed 92-365 Days with Firm	2	1
Number Employed 366+ Days with Firm	29	28
Associated Apple Health Care Clients	65	58
Family Medical/Pregnant Women	2	2
Children's Medical and SCHIP	47	39
New Adult	16	17
Persons with Disabilities	0	0
Other Coverage	0	0
Monthly Medical and MH Expenditures - All Funds	\$16,714	\$15,692
General Fund-Federal	\$11,905	\$11,636
General Fund-State and Other Sources	\$4,810	\$4,056

#### **787. TEXAS ROADHOUSE**

### Clients and non-clients with dependents with Apple Health Care coverage, by type of coverage

Associated Apple Health Care clients and estimated medical and mental health expenditures PREPARED BY: DSHS Research and Data Analysis Division, September 2019

## Employed Apple Health Care (AHC) clients and their AHC-covered dependents

	January 2019	April 2019
Number of Employed Clients	20	18
Number Employed 0-91 Days with Firm	2	1
Number Employed 92-365 Days with Firm	8	5
Number Employed 366+ Days with Firm	10	12
Associated Apple Health Care Clients	47	43
Family Medical/Pregnant Women	6	3
Children's Medical and SCHIP	27	25
New Adult	13	14
Persons with Disabilities	1	1
Other Coverage	0	0
Monthly Medical and MH Expenditures - All Funds	\$13,825	\$12,549
General Fund-Federal	\$9,731	\$9,310
General Fund-State and Other Sources	\$4,094	\$3,239

# Non-client individuals with dependents with Apple Health Care coverage

	January 2019	April 2019
Number of Employed Non-Clients	11	11
Number Employed 0-91 Days with Firm	0	0
Number Employed 92-365 Days with Firm	1	0
Number Employed 366+ Days with Firm	10	11
Associated Apple Health Care Clients	24	22
Family Medical/Pregnant Women	1	1
Children's Medical and SCHIP	22	20
New Adult	1	1
Persons with Disabilities	0	0
Other Coverage	0	0
Monthly Medical and MH Expenditures - All Funds	\$4,811	\$4,444
General Fund-Federal	\$2,452	\$2,269
General Fund-State and Other Sources	\$2,359	\$2,176

## **TOTAL**

	January 2019	April 2019
Number of Employed Clients/Non-Clients	31	29
Number Employed 0-91 Days with Firm	2	1
Number Employed 92-365 Days with Firm	9	5
Number Employed 366+ Days with Firm	20	23
Associated Apple Health Care Clients	71	65
Family Medical/Pregnant Women	7	4
Children's Medical and SCHIP	49	45
New Adult	14	15
Persons with Disabilities	1	1
Other Coverage	0	0
Monthly Medical and MH Expenditures - All Funds	\$18,636	\$16,994
General Fund-Federal	\$12,183	\$11,579
General Fund-State and Other Sources	\$6,453	\$5,415

#### **793. FARWEST TAXI**

### Clients and non-clients with dependents with Apple Health Care coverage, by type of coverage

Associated Apple Health Care clients and estimated medical and mental health expenditures PREPARED BY: DSHS Research and Data Analysis Division, September 2019

## Employed Apple Health Care (AHC) clients and their AHC-covered dependents

	January 2019	April 2019
Number of Employed Clients	22	21
Number Employed 0-91 Days with Firm	0	0
Number Employed 92-365 Days with Firm	0	0
Number Employed 366+ Days with Firm	22	21
Associated Apple Health Care Clients	60	55
Family Medical/Pregnant Women	0	0
Children's Medical and SCHIP	24	21
New Adult	36	34
Persons with Disabilities	0	0
Other Coverage	0	0
Monthly Medical and MH Expenditures - All Funds	\$20,657	\$19,205
General Fund-Federal	\$18,135	\$16,974
General Fund-State and Other Sources	\$2,523	\$2,230

# Non-client individuals with dependents with Apple Health Care coverage

	January 2019	April 2019
Number of Employed Non-Clients	7	9
Number Employed 0-91 Days with Firm	0	0
Number Employed 92-365 Days with Firm	0	0
Number Employed 366+ Days with Firm	7	9
Associated Apple Health Care Clients	14	18
Family Medical/Pregnant Women	0	0
Children's Medical and SCHIP	14	18
New Adult	0	0
Persons with Disabilities	0	0
Other Coverage	0	0
Monthly Medical and MH Expenditures - All Funds	\$2,508	\$3,240
General Fund-Federal	\$1,410	\$1,776
General Fund-State and Other Sources	\$1,097	\$1,464

## **TOTAL**

	January 2019	April 2019
Number of Employed Clients/Non-Clients	29	30
Number Employed 0-91 Days with Firm	0	0
Number Employed 92-365 Days with Firm	0	0
Number Employed 366+ Days with Firm	29	30
Associated Apple Health Care Clients	74	73
Family Medical/Pregnant Women	0	0
Children's Medical and SCHIP	38	39
New Adult	36	34
Persons with Disabilities	0	0
Other Coverage	0	0
Monthly Medical and MH Expenditures - All Funds	\$23,165	\$22,445
General Fund-Federal	\$19,545	\$18,751
General Fund-State and Other Sources	\$3,620	\$3,694

#### 793. GOLD'S GYM

### Clients and non-clients with dependents with Apple Health Care coverage, by type of coverage

Associated Apple Health Care clients and estimated medical and mental health expenditures PREPARED BY: DSHS Research and Data Analysis Division, September 2019

### Employed Apple Health Care (AHC) clients and their AHC-covered dependents

	January 2019	April 2019
Number of Employed Clients	25	22
Number Employed 0-91 Days with Firm	3	2
Number Employed 92-365 Days with Firm	3	1
Number Employed 366+ Days with Firm	19	19
Associated Apple Health Care Clients	51	50
Family Medical/Pregnant Women	8	7
Children's Medical and SCHIP	26	26
New Adult	17	17
Persons with Disabilities	0	0
Other Coverage	0	0
Monthly Medical and MH Expenditures - All Funds	\$16,071	\$15,618
General Fund-Federal	\$11,722	\$11,495
General Fund-State and Other Sources	\$4,350	\$4,123

# Non-client individuals with dependents with Apple Health Care coverage

	January 2019	April 2019
Number of Employed Non-Clients	6	6
Number Employed 0-91 Days with Firm	0	0
Number Employed 92-365 Days with Firm	0	0
Number Employed 366+ Days with Firm	6	6
Associated Apple Health Care Clients	8	6
Family Medical/Pregnant Women	1	0
Children's Medical and SCHIP	7	6
New Adult	0	0
Persons with Disabilities	0	0
Other Coverage	0	0
Monthly Medical and MH Expenditures - All Funds	\$1,726	\$1,089
General Fund-Federal	\$889	\$571
General Fund-State and Other Sources	\$837	\$519

## **TOTAL**

	January 2019	April 2019
Number of Employed Clients/Non-Clients	31	28
Number Employed 0-91 Days with Firm	3	2
Number Employed 92-365 Days with Firm	3	1
Number Employed 366+ Days with Firm	25	25
Associated Apple Health Care Clients	59	56
Family Medical/Pregnant Women	9	7
Children's Medical and SCHIP	33	32
New Adult	17	17
Persons with Disabilities	0	0
Other Coverage	0	0
Monthly Medical and MH Expenditures - All Funds	\$17,798	\$16,707
General Fund-Federal	\$12,611	\$12,066
General Fund-State and Other Sources	\$5,187	\$4,641

#### **793. KOKUA**

### Clients and non-clients with dependents with Apple Health Care coverage, by type of coverage

Associated Apple Health Care clients and estimated medical and mental health expenditures PREPARED BY: DSHS Research and Data Analysis Division, September 2019

## Employed Apple Health Care (AHC) clients and their AHC-covered dependents

	January 2019	April 2019
Number of Employed Clients	21	22
Number Employed 0-91 Days with Firm	1	3
Number Employed 92-365 Days with Firm	4	2
Number Employed 366+ Days with Firm	16	17
Associated Apple Health Care Clients	39	41
Family Medical/Pregnant Women	3	5
Children's Medical and SCHIP	19	19
New Adult	16	16
Persons with Disabilities	1	1
Other Coverage	0	0
Monthly Medical and MH Expenditures - All Funds	\$12,956	\$13,863
General Fund-Federal	\$9,947	\$10,401
General Fund-State and Other Sources	\$3,009	\$3,462

# Non-client individuals with dependents with Apple Health Care coverage

	January 2019	April 2019
Number of Employed Non-Clients	8	8
Number Employed 0-91 Days with Firm	1	1
Number Employed 92-365 Days with Firm	0	0
Number Employed 366+ Days with Firm	7	7
Associated Apple Health Care Clients	20	16
Family Medical/Pregnant Women	0	0
Children's Medical and SCHIP	20	16
New Adult	0	0
Persons with Disabilities	0	0
Other Coverage	0	0
Monthly Medical and MH Expenditures - All Funds	\$3,644	\$2,911
General Fund-Federal	\$1,874	\$1,508
General Fund-State and Other Sources	\$1,770	\$1,404

## **TOTAL**

	January 2019	April 2019
Number of Employed Clients/Non-Clients	29	30
Number Employed 0-91 Days with Firm	2	4
Number Employed 92-365 Days with Firm	4	2
Number Employed 366+ Days with Firm	23	24
Associated Apple Health Care Clients	59	57
Family Medical/Pregnant Women	3	5
Children's Medical and SCHIP	39	35
New Adult	16	16
Persons with Disabilities	1	1
Other Coverage	0	0
Monthly Medical and MH Expenditures - All Funds	\$16,600	\$16,775
General Fund-Federal	\$11,821	\$11,909
General Fund-State and Other Sources	\$4,778	\$4,866

### 793. LAKE STEVENS SCHOOL DISTRICT

### Clients and non-clients with dependents with Apple Health Care coverage, by type of coverage

Associated Apple Health Care clients and estimated medical and mental health expenditures PREPARED BY: DSHS Research and Data Analysis Division, September 2019

### Employed Apple Health Care (AHC) clients and their AHC-covered dependents

	January 2019	April 2019
Number of Employed Clients	17	21
Number Employed 0-91 Days with Firm	0	0
Number Employed 92-365 Days with Firm	2	2
Number Employed 366+ Days with Firm	15	19
Associated Apple Health Care Clients	30	40
Family Medical/Pregnant Women	4	5
Children's Medical and SCHIP	14	20
New Adult	12	15
Persons with Disabilities	0	0
Other Coverage	0	0
Monthly Medical and MH Expenditures - All Funds	\$9,781	\$12,689
General Fund-Federal	\$7,545	\$9,649
General Fund-State and Other Sources	\$2,236	\$3,040

# Non-client individuals with dependents with Apple Health Care coverage

	January 2019	April 2019
Number of Employed Non-Clients	12	9
Number Employed 0-91 Days with Firm	0	0
Number Employed 92-365 Days with Firm	0	0
Number Employed 366+ Days with Firm	12	9
Associated Apple Health Care Clients	19	17
Family Medical/Pregnant Women	0	0
Children's Medical and SCHIP	18	16
New Adult	1	1
Persons with Disabilities	0	0
Other Coverage	0	0
Monthly Medical and MH Expenditures - All Funds	\$3,692	\$3,326
General Fund-Federal	\$2,219	\$2,036
General Fund-State and Other Sources	\$1,473	\$1,290

## **TOTAL**

	January 2019	April 2019
Number of Employed Clients/Non-Clients	29	30
Number Employed 0-91 Days with Firm	0	0
Number Employed 92-365 Days with Firm	2	2
Number Employed 366+ Days with Firm	27	28
Associated Apple Health Care Clients	49	57
Family Medical/Pregnant Women	4	5
Children's Medical and SCHIP	32	36
New Adult	13	16
Persons with Disabilities	0	0
Other Coverage	0	0
Monthly Medical and MH Expenditures - All Funds	\$13,473	\$16,015
General Fund-Federal	\$9,764	\$11,685
General Fund-State and Other Sources	\$3,709	\$4,330

#### **793. MASON GENERAL HOSPITAL**

### Clients and non-clients with dependents with Apple Health Care coverage, by type of coverage

Associated Apple Health Care clients and estimated medical and mental health expenditures PREPARED BY: DSHS Research and Data Analysis Division, September 2019

### Employed Apple Health Care (AHC) clients and their AHC-covered dependents

	January 2019	April 2019
Number of Employed Clients	11	14
Number Employed 0-91 Days with Firm	0	1
Number Employed 92-365 Days with Firm	1	1
Number Employed 366+ Days with Firm	10	12
Associated Apple Health Care Clients	23	30
Family Medical/Pregnant Women	2	3
Children's Medical and SCHIP	12	15
New Adult	9	12
Persons with Disabilities	0	0
Other Coverage	0	0
Monthly Medical and MH Expenditures - All Funds	\$7,171	\$9,529
General Fund-Federal	\$5,537	\$7,367
General Fund-State and Other Sources	\$1,634	\$2,163

# Non-client individuals with dependents with Apple Health Care coverage

	January 2019	April 2019
Number of Employed Non-Clients	16	18
Number Employed 0-91 Days with Firm	0	0
Number Employed 92-365 Days with Firm	1	2
Number Employed 366+ Days with Firm	15	16
Associated Apple Health Care Clients	28	31
Family Medical/Pregnant Women	0	1
Children's Medical and SCHIP	28	30
New Adult	0	0
Persons with Disabilities	0	0
Other Coverage	0	0
Monthly Medical and MH Expenditures - All Funds	\$5,128	\$5,910
General Fund-Federal	\$2,564	\$3,059
General Fund-State and Other Sources	\$2,564	\$2,851

## **TOTAL**

	January 2019	April 2019
Number of Employed Clients/Non-Clients	27	32
Number Employed 0-91 Days with Firm	0	1
Number Employed 92-365 Days with Firm	2	3
Number Employed 366+ Days with Firm	25	28
Associated Apple Health Care Clients	51	61
Family Medical/Pregnant Women	2	4
Children's Medical and SCHIP	40	45
New Adult	9	12
Persons with Disabilities	0	0
Other Coverage	0	0
Monthly Medical and MH Expenditures - All Funds	\$12,299	\$15,440
General Fund-Federal	\$8,101	\$10,426
General Fund-State and Other Sources	\$4,198	\$5,014

#### **793. ORION INDUSTRIES**

### Clients and non-clients with dependents with Apple Health Care coverage, by type of coverage

Associated Apple Health Care clients and estimated medical and mental health expenditures PREPARED BY: DSHS Research and Data Analysis Division, September 2019

## Employed Apple Health Care (AHC) clients and their AHC-covered dependents

	January 2019	April 2019
Number of Employed Clients	24	19
Number Employed 0-91 Days with Firm	2	1
Number Employed 92-365 Days with Firm	11	7
Number Employed 366+ Days with Firm	11	11
Associated Apple Health Care Clients	37	26
Family Medical/Pregnant Women	3	1
Children's Medical and SCHIP	13	7
New Adult	15	11
Persons with Disabilities	4	5
Other Coverage	2	2
Monthly Medical and MH Expenditures - All Funds	\$13,570	\$10,643
General Fund-Federal	\$9,896	\$7,565
General Fund-State and Other Sources	\$3,674	\$3,078

# Non-client individuals with dependents with Apple Health Care coverage

	January 2019	April 2019
Number of Employed Non-Clients	8	8
Number Employed 0-91 Days with Firm	0	0
Number Employed 92-365 Days with Firm	1	1
Number Employed 366+ Days with Firm	7	7
Associated Apple Health Care Clients	19	16
Family Medical/Pregnant Women	4	2
Children's Medical and SCHIP	14	13
New Adult	1	1
Persons with Disabilities	0	0
Other Coverage	0	0
Monthly Medical and MH Expenditures - All Funds	\$4,803	\$3,712
General Fund-Federal	\$2,696	\$2,151
General Fund-State and Other Sources	\$2,106	\$1,561

## **TOTAL**

	January 2019	April 2019
Number of Employed Clients/Non-Clients	32	27
Number Employed 0-91 Days with Firm	2	1
Number Employed 92-365 Days with Firm	12	8
Number Employed 366+ Days with Firm	18	18
Associated Apple Health Care Clients	56	42
Family Medical/Pregnant Women	7	3
Children's Medical and SCHIP	27	20
New Adult	16	12
Persons with Disabilities	4	5
Other Coverage	2	2
Monthly Medical and MH Expenditures - All Funds	\$18,372	\$14,355
General Fund-Federal	\$12,592	\$9,716
General Fund-State and Other Sources	\$5,780	\$4,639

#### 793. SKAGIT REGIONAL HEALTH

### Clients and non-clients with dependents with Apple Health Care coverage, by type of coverage

Associated Apple Health Care clients and estimated medical and mental health expenditures PREPARED BY: DSHS Research and Data Analysis Division, September 2019

### Employed Apple Health Care (AHC) clients and their AHC-covered dependents

	January 2019	April 2019
Number of Employed Clients	9	15
Number Employed 0-91 Days with Firm	1	2
Number Employed 92-365 Days with Firm	1	5
Number Employed 366+ Days with Firm	7	8
Associated Apple Health Care Clients	27	44
Family Medical/Pregnant Women	2	5
Children's Medical and SCHIP	18	30
New Adult	7	9
Persons with Disabilities	0	0
Other Coverage	0	0
Monthly Medical and MH Expenditures - All Funds	\$7,366	\$11,829
General Fund-Federal	\$5,201	\$7,866
General Fund-State and Other Sources	\$2,165	\$3,963

# Non-client individuals with dependents with Apple Health Care coverage

	January 2019	April 2019
Number of Employed Non-Clients	18	17
Number Employed 0-91 Days with Firm	1	0
Number Employed 92-365 Days with Firm	2	2
Number Employed 366+ Days with Firm	15	15
Associated Apple Health Care Clients	36	28
Family Medical/Pregnant Women	0	0
Children's Medical and SCHIP	36	28
New Adult	0	0
Persons with Disabilities	0	0
Other Coverage	0	0
Monthly Medical and MH Expenditures - All Funds	\$6,565	\$5,128
General Fund-Federal	\$3,361	\$2,564
General Fund-State and Other Sources	\$3,204	\$2,564

## **TOTAL**

	January 2019	April 2019
Number of Employed Clients/Non-Clients	27	32
Number Employed 0-91 Days with Firm	2	2
Number Employed 92-365 Days with Firm	3	7
Number Employed 366+ Days with Firm	22	23
Associated Apple Health Care Clients	63	72
Family Medical/Pregnant Women	2	5
Children's Medical and SCHIP	54	58
New Adult	7	9
Persons with Disabilities	0	0
Other Coverage	0	0
Monthly Medical and MH Expenditures - All Funds	\$13,931	\$16,956
General Fund-Federal	\$8,561	\$10,430
General Fund-State and Other Sources	\$5,369	\$6,527

#### 793. WAFERTECH

### Clients and non-clients with dependents with Apple Health Care coverage, by type of coverage

Associated Apple Health Care clients and estimated medical and mental health expenditures PREPARED BY: DSHS Research and Data Analysis Division, September 2019

## Employed Apple Health Care (AHC) clients and their AHC-covered dependents

	January 2019	April 2019
Number of Employed Clients	11	10
Number Employed 0-91 Days with Firm	0	0
Number Employed 92-365 Days with Firm	4	2
Number Employed 366+ Days with Firm	7	8
Associated Apple Health Care Clients	40	35
Family Medical/Pregnant Women	2	3
Children's Medical and SCHIP	27	24
New Adult	11	8
Persons with Disabilities	0	0
Other Coverage	0	0
Monthly Medical and MH Expenditures - All Funds	\$11,188	\$9,737
General Fund-Federal	\$7,979	\$6,603
General Fund-State and Other Sources	\$3,209	\$3,134

# Non-client individuals with dependents with Apple Health Care coverage

	January 2019	April 2019
Number of Employed Non-Clients	19	19
Number Employed 0-91 Days with Firm	0	0
Number Employed 92-365 Days with Firm	1	1
Number Employed 366+ Days with Firm	18	18
Associated Apple Health Care Clients	47	47
Family Medical/Pregnant Women	1	1
Children's Medical and SCHIP	44	45
New Adult	2	1
Persons with Disabilities	0	0
Other Coverage	0	0
Monthly Medical and MH Expenditures - All Funds	\$9,312	\$9,015
General Fund-Federal	\$5,376	\$5,089
General Fund-State and Other Sources	\$3,936	\$3,926

## **TOTAL**

	January 2019	April 2019
Number of Employed Clients/Non-Clients	30	29
Number Employed 0-91 Days with Firm	0	0
Number Employed 92-365 Days with Firm	5	3
Number Employed 366+ Days with Firm	25	26
Associated Apple Health Care Clients	87	82
Family Medical/Pregnant Women	3	4
Children's Medical and SCHIP	71	69
New Adult	13	9
Persons with Disabilities	0	0
Other Coverage	0	0
Monthly Medical and MH Expenditures - All Funds	\$20,500	\$18,752
General Fund-Federal	\$13,355	\$11,692
General Fund-State and Other Sources	\$7,144	\$7,060

#### **793. WASHINGTON FEDERAL**

### Clients and non-clients with dependents with Apple Health Care coverage, by type of coverage

Associated Apple Health Care clients and estimated medical and mental health expenditures PREPARED BY: DSHS Research and Data Analysis Division, September 2019

### Employed Apple Health Care (AHC) clients and their AHC-covered dependents

	January 2019	April 2019
Number of Employed Clients	10	9
Number Employed 0-91 Days with Firm	1	1
Number Employed 92-365 Days with Firm	3	1
Number Employed 366+ Days with Firm	6	7
Associated Apple Health Care Clients	28	25
Family Medical/Pregnant Women	4	3
Children's Medical and SCHIP	16	14
New Adult	8	8
Persons with Disabilities	0	0
Other Coverage	0	0
Monthly Medical and MH Expenditures - All Funds	\$8,359	\$7,539
General Fund-Federal	\$5,914	\$5,504
General Fund-State and Other Sources	\$2,445	\$2,035

# Non-client individuals with dependents with Apple Health Care coverage

	January 2019	April 2019
Number of Employed Non-Clients	21	19
Number Employed 0-91 Days with Firm	0	1
Number Employed 92-365 Days with Firm	2	2
Number Employed 366+ Days with Firm	19	16
Associated Apple Health Care Clients	31	25
Family Medical/Pregnant Women	0	0
Children's Medical and SCHIP	31	25
New Adult	0	0
Persons with Disabilities	0	0
Other Coverage	0	0
Monthly Medical and MH Expenditures - All Funds	\$5,589	\$4,509
General Fund-Federal	\$2,868	\$2,276
General Fund-State and Other Sources	\$2,721	\$2,233

## **TOTAL**

	January 2019	April 2019
Number of Employed Clients/Non-Clients	31	28
Number Employed 0-91 Days with Firm	1	2
Number Employed 92-365 Days with Firm	5	3
Number Employed 366+ Days with Firm	25	23
Associated Apple Health Care Clients	59	50
Family Medical/Pregnant Women	4	3
Children's Medical and SCHIP	47	39
New Adult	8	8
Persons with Disabilities	0	0
Other Coverage	0	0
Monthly Medical and MH Expenditures - All Funds	\$13,948	\$12,048
General Fund-Federal	\$8,782	\$7,780
General Fund-State and Other Sources	\$5,166	\$4,268

#### **802. BATES TECHNICAL COLLEGE**

### Clients and non-clients with dependents with Apple Health Care coverage, by type of coverage

Associated Apple Health Care clients and estimated medical and mental health expenditures PREPARED BY: DSHS Research and Data Analysis Division, September 2019

### Employed Apple Health Care (AHC) clients and their AHC-covered dependents

	January 2019	April 2019
Number of Employed Clients	23	20
Number Employed 0-91 Days with Firm	2	1
Number Employed 92-365 Days with Firm	7	5
Number Employed 366+ Days with Firm	14	14
Associated Apple Health Care Clients	55	48
Family Medical/Pregnant Women	10	6
Children's Medical and SCHIP	28	27
New Adult	16	14
Persons with Disabilities	0	0
Other Coverage	1	1
Monthly Medical and MH Expenditures - All Funds	\$17,247	\$14,345
General Fund-Federal	\$12,022	\$10,137
General Fund-State and Other Sources	\$5,225	\$4,208

# Non-client individuals with dependents with Apple Health Care coverage

	January 2019	April 2019
Number of Employed Non-Clients	8	7
Number Employed 0-91 Days with Firm	0	0
Number Employed 92-365 Days with Firm	2	1
Number Employed 366+ Days with Firm	6	6
Associated Apple Health Care Clients	16	15
Family Medical/Pregnant Women	0	0
Children's Medical and SCHIP	15	14
New Adult	1	1
Persons with Disabilities	0	0
Other Coverage	0	0
Monthly Medical and MH Expenditures - All Funds	\$3,180	\$2,997
General Fund-Federal	\$1,859	\$1,767
General Fund-State and Other Sources	\$1,321	\$1,229

## **TOTAL**

	January 2019	April 2019
Number of Employed Clients/Non-Clients	31	27
Number Employed 0-91 Days with Firm	2	1
Number Employed 92-365 Days with Firm	9	6
Number Employed 366+ Days with Firm	20	20
Associated Apple Health Care Clients	71	63
Family Medical/Pregnant Women	10	6
Children's Medical and SCHIP	43	41
New Adult	17	15
Persons with Disabilities	0	0
Other Coverage	1	1
Monthly Medical and MH Expenditures - All Funds	\$20,427	\$17,342
General Fund-Federal	\$13,881	\$11,905
General Fund-State and Other Sources	\$6,546	\$5,437

#### **802. FANCY NAILS**

### Clients and non-clients with dependents with Apple Health Care coverage, by type of coverage

Associated Apple Health Care clients and estimated medical and mental health expenditures PREPARED BY: DSHS Research and Data Analysis Division, September 2019

## Employed Apple Health Care (AHC) clients and their AHC-covered dependents

	January 2019	April 2019
Number of Employed Clients	17	16
Number Employed 0-91 Days with Firm	0	0
Number Employed 92-365 Days with Firm	0	0
Number Employed 366+ Days with Firm	17	16
Associated Apple Health Care Clients	48	45
Family Medical/Pregnant Women	2	2
Children's Medical and SCHIP	25	23
New Adult	21	19
Persons with Disabilities	0	0
Other Coverage	0	1
Monthly Medical and MH Expenditures - All Funds	\$14,972	\$14,056
General Fund-Federal	\$12,040	\$11,077
General Fund-State and Other Sources	\$2,933	\$2,979

# Non-client individuals with dependents with Apple Health Care coverage

	January 2019	April 2019
Number of Employed Non-Clients	12	13
Number Employed 0-91 Days with Firm	0	0
Number Employed 92-365 Days with Firm	0	0
Number Employed 366+ Days with Firm	12	13
Associated Apple Health Care Clients	16	18
Family Medical/Pregnant Women	0	0
Children's Medical and SCHIP	15	17
New Adult	1	1
Persons with Disabilities	0	0
Other Coverage	0	0
Monthly Medical and MH Expenditures - All Funds	\$3,161	\$3,528
General Fund-Federal	\$1,902	\$2,085
General Fund-State and Other Sources	\$1,260	\$1,443

## **TOTAL**

	January 2019	April 2019
Number of Employed Clients/Non-Clients	29	29
Number Employed 0-91 Days with Firm	0	0
Number Employed 92-365 Days with Firm	0	0
Number Employed 366+ Days with Firm	29	29
Associated Apple Health Care Clients	64	63
Family Medical/Pregnant Women	2	2
Children's Medical and SCHIP	40	40
New Adult	22	20
Persons with Disabilities	0	0
Other Coverage	0	1
Monthly Medical and MH Expenditures - All Funds	\$18,134	\$17,583
General Fund-Federal	\$13,941	\$13,162
General Fund-State and Other Sources	\$4,192	\$4,422

#### **802. GREAT FLOORS**

### Clients and non-clients with dependents with Apple Health Care coverage, by type of coverage

Associated Apple Health Care clients and estimated medical and mental health expenditures PREPARED BY: DSHS Research and Data Analysis Division, September 2019

## Employed Apple Health Care (AHC) clients and their AHC-covered dependents

	January 2019	April 2019
Number of Employed Clients	11	10
Number Employed 0-91 Days with Firm	1	3
Number Employed 92-365 Days with Firm	3	2
Number Employed 366+ Days with Firm	7	5
Associated Apple Health Care Clients	33	25
Family Medical/Pregnant Women	4	4
Children's Medical and SCHIP	21	13
New Adult	8	8
Persons with Disabilities	0	0
Other Coverage	0	0
Monthly Medical and MH Expenditures - All Funds	\$9,275	\$7,810
General Fund-Federal	\$6,372	\$5,640
General Fund-State and Other Sources	\$2,903	\$2,170

# Non-client individuals with dependents with Apple Health Care coverage

	January 2019	April 2019
Number of Employed Non-Clients	18	19
Number Employed 0-91 Days with Firm	0	0
Number Employed 92-365 Days with Firm	1	0
Number Employed 366+ Days with Firm	17	19
Associated Apple Health Care Clients	31	35
Family Medical/Pregnant Women	0	0
Children's Medical and SCHIP	30	34
New Adult	1	1
Persons with Disabilities	0	0
Other Coverage	0	0
Monthly Medical and MH Expenditures - All Funds	\$5,861	\$6,594
General Fund-Federal	\$3,382	\$3,748
General Fund-State and Other Sources	\$2,479	\$2,846

## **TOTAL**

	January 2019	April 2019
Number of Employed Clients/Non-Clients	29	29
Number Employed 0-91 Days with Firm	1	3
Number Employed 92-365 Days with Firm	4	2
Number Employed 366+ Days with Firm	24	24
Associated Apple Health Care Clients	64	60
Family Medical/Pregnant Women	4	4
Children's Medical and SCHIP	51	47
New Adult	9	9
Persons with Disabilities	0	0
Other Coverage	0	0
Monthly Medical and MH Expenditures - All Funds	\$15,136	\$14,404
General Fund-Federal	\$9,754	\$9,388
General Fund-State and Other Sources	\$5,382	\$5,016

#### 802. GRUBHUB

### Clients and non-clients with dependents with Apple Health Care coverage, by type of coverage

Associated Apple Health Care clients and estimated medical and mental health expenditures PREPARED BY: DSHS Research and Data Analysis Division, September 2019

## Employed Apple Health Care (AHC) clients and their AHC-covered dependents

	January 2019	April 2019
Number of Employed Clients	25	28
Number Employed 0-91 Days with Firm	9	5
Number Employed 92-365 Days with Firm	13	19
Number Employed 366+ Days with Firm	3	4
Associated Apple Health Care Clients	51	48
Family Medical/Pregnant Women	9	8
Children's Medical and SCHIP	24	21
New Adult	17	18
Persons with Disabilities	1	1
Other Coverage	0	0
Monthly Medical and MH Expenditures - All Funds	\$17,046	\$16,494
General Fund-Federal	\$12,209	\$12,150
General Fund-State and Other Sources	\$4,837	\$4,344

# Non-client individuals with dependents with Apple Health Care coverage

	January 2019	April 2019
Number of Employed Non-Clients	1	4
Number Employed 0-91 Days with Firm	0	1
Number Employed 92-365 Days with Firm	1	3
Number Employed 366+ Days with Firm	0	0
Associated Apple Health Care Clients	2	8
Family Medical/Pregnant Women	0	1
Children's Medical and SCHIP	2	7
New Adult	0	0
Persons with Disabilities	0	0
Other Coverage	0	0
Monthly Medical and MH Expenditures - All Funds	\$366	\$1,612
General Fund-Federal	\$183	\$636
General Fund-State and Other Sources	\$183	\$976

## **TOTAL**

	January 2019	April 2019
Number of Employed Clients/Non-Clients	26	32
Number Employed 0-91 Days with Firm	9	6
Number Employed 92-365 Days with Firm	14	22
Number Employed 366+ Days with Firm	3	4
Associated Apple Health Care Clients	53	56
Family Medical/Pregnant Women	9	9
Children's Medical and SCHIP	26	28
New Adult	17	18
Persons with Disabilities	1	1
Other Coverage	0	0
Monthly Medical and MH Expenditures - All Funds	\$17,412	\$18,106
General Fund-Federal	\$12,392	\$12,786
General Fund-State and Other Sources	\$5,020	\$5,320

#### **802. ICTS INTERNATIONAL**

## Clients and non-clients with dependents with Apple Health Care coverage, by type of coverage

Associated Apple Health Care clients and estimated medical and mental health expenditures PREPARED BY: DSHS Research and Data Analysis Division, September 2019

## Employed Apple Health Care (AHC) clients and their AHC-covered dependents

	January 2019	April 2019
Number of Employed Clients	19	20
Number Employed 0-91 Days with Firm	1	1
Number Employed 92-365 Days with Firm	3	4
Number Employed 366+ Days with Firm	15	15
Associated Apple Health Care Clients	36	36
Family Medical/Pregnant Women	4	5
Children's Medical and SCHIP	17	17
New Adult	15	14
Persons with Disabilities	0	0
Other Coverage	0	0
Monthly Medical and MH Expenditures - All Funds	\$11,704	\$11,707
General Fund-Federal	\$9,105	\$8,889
General Fund-State and Other Sources	\$2,600	\$2,818

# Non-client individuals with dependents with Apple Health Care coverage

	January 2019	April 2019
Number of Employed Non-Clients	10	9
Number Employed 0-91 Days with Firm	0	0
Number Employed 92-365 Days with Firm	4	2
Number Employed 366+ Days with Firm	6	7
Associated Apple Health Care Clients	22	19
Family Medical/Pregnant Women	1	0
Children's Medical and SCHIP	20	18
New Adult	0	0
Persons with Disabilities	1	1
Other Coverage	0	0
Monthly Medical and MH Expenditures - All Funds	\$4,994	\$4,174
General Fund-Federal	\$2,523	\$2,113
General Fund-State and Other Sources	\$2,471	\$2,061

## **TOTAL**

	January 2019	April 2019
Number of Employed Clients/Non-Clients	29	29
Number Employed 0-91 Days with Firm	1	1
Number Employed 92-365 Days with Firm	7	6
Number Employed 366+ Days with Firm	21	22
Associated Apple Health Care Clients	58	55
Family Medical/Pregnant Women	5	5
Children's Medical and SCHIP	37	35
New Adult	15	14
Persons with Disabilities	1	1
Other Coverage	0	0
Monthly Medical and MH Expenditures - All Funds	\$16,699	\$15,881
General Fund-Federal	\$11,628	\$11,002
General Fund-State and Other Sources	\$5,071	\$4,879

#### **802. NUMERICA CREDIT UNION**

### Clients and non-clients with dependents with Apple Health Care coverage, by type of coverage

Associated Apple Health Care clients and estimated medical and mental health expenditures PREPARED BY: DSHS Research and Data Analysis Division, September 2019

### Employed Apple Health Care (AHC) clients and their AHC-covered dependents

	January 2019	April 2019
Number of Employed Clients	3	3
Number Employed 0-91 Days with Firm	0	0
Number Employed 92-365 Days with Firm	1	0
Number Employed 366+ Days with Firm	2	3
Associated Apple Health Care Clients	13	14
Family Medical/Pregnant Women	1	1
Children's Medical and SCHIP	8	9
New Adult	4	4
Persons with Disabilities	0	0
Other Coverage	0	0
Monthly Medical and MH Expenditures - All Funds	\$3,726	\$3,909
General Fund-Federal	\$2,730	\$2,822
General Fund-State and Other Sources	\$996	\$1,087

# Non-client individuals with dependents with Apple Health Care coverage

	January 2019	April 2019
Number of Employed Non-Clients	26	26
Number Employed 0-91 Days with Firm	0	0
Number Employed 92-365 Days with Firm	0	0
Number Employed 366+ Days with Firm	26	26
Associated Apple Health Care Clients	51	53
Family Medical/Pregnant Women	2	1
Children's Medical and SCHIP	47	51
New Adult	2	1
Persons with Disabilities	0	0
Other Coverage	0	0
Monthly Medical and MH Expenditures - All Funds	\$10,231	\$10,049
General Fund-Federal	\$6,070	\$5,788
General Fund-State and Other Sources	\$4,161	\$4,260

## **TOTAL**

	January 2019	April 2019
Number of Employed Clients/Non-Clients	29	29
Number Employed 0-91 Days with Firm	0	0
Number Employed 92-365 Days with Firm	1	0
Number Employed 366+ Days with Firm	28	29
Associated Apple Health Care Clients	64	67
Family Medical/Pregnant Women	3	2
Children's Medical and SCHIP	55	60
New Adult	6	5
Persons with Disabilities	0	0
Other Coverage	0	0
Monthly Medical and MH Expenditures - All Funds	\$13,957	\$13,957
General Fund-Federal	\$8,801	\$8,610
General Fund-State and Other Sources	\$5,156	\$5,347

#### **802. RADER FARMS**

### Clients and non-clients with dependents with Apple Health Care coverage, by type of coverage

Associated Apple Health Care clients and estimated medical and mental health expenditures PREPARED BY: DSHS Research and Data Analysis Division, September 2019

## Employed Apple Health Care (AHC) clients and their AHC-covered dependents

	January 2019	April 2019
Number of Employed Clients	9	6
Number Employed 0-91 Days with Firm	1	0
Number Employed 92-365 Days with Firm	1	2
Number Employed 366+ Days with Firm	7	4
Associated Apple Health Care Clients	22	15
Family Medical/Pregnant Women	1	1
Children's Medical and SCHIP	13	10
New Adult	8	4
Persons with Disabilities	0	0
Other Coverage	0	0
Monthly Medical and MH Expenditures - All Funds	\$6,448	\$4,092
General Fund-Federal	\$4,959	\$2,913
General Fund-State and Other Sources	\$1,490	\$1,179

# Non-client individuals with dependents with Apple Health Care coverage

	January 2019	April 2019
Number of Employed Non-Clients	21	22
Number Employed 0-91 Days with Firm	1	0
Number Employed 92-365 Days with Firm	3	4
Number Employed 366+ Days with Firm	17	18
Associated Apple Health Care Clients	40	45
Family Medical/Pregnant Women	0	0
Children's Medical and SCHIP	40	45
New Adult	0	0
Persons with Disabilities	0	0
Other Coverage	0	0
Monthly Medical and MH Expenditures - All Funds	\$7,247	\$8,162
General Fund-Federal	\$3,671	\$4,129
General Fund-State and Other Sources	\$3,576	\$4,034

## **TOTAL**

	January 2019	April 2019
Number of Employed Clients/Non-Clients	30	28
Number Employed 0-91 Days with Firm	2	0
Number Employed 92-365 Days with Firm	4	6
Number Employed 366+ Days with Firm	24	22
Associated Apple Health Care Clients	62	60
Family Medical/Pregnant Women	1	1
Children's Medical and SCHIP	53	55
New Adult	8	4
Persons with Disabilities	0	0
Other Coverage	0	0
Monthly Medical and MH Expenditures - All Funds	\$13,695	\$12,254
General Fund-Federal	\$8,630	\$7,042
General Fund-State and Other Sources	\$5,065	\$5,212

#### **802. VALLEY MANUFACTURED HOUSING**

### Clients and non-clients with dependents with Apple Health Care coverage, by type of coverage

Associated Apple Health Care clients and estimated medical and mental health expenditures PREPARED BY: DSHS Research and Data Analysis Division, September 2019

### Employed Apple Health Care (AHC) clients and their AHC-covered dependents

	January 2019	April 2019
Number of Employed Clients	19	16
Number Employed 0-91 Days with Firm	0	0
Number Employed 92-365 Days with Firm	6	3
Number Employed 366+ Days with Firm	13	13
Associated Apple Health Care Clients	42	39
Family Medical/Pregnant Women	0	2
Children's Medical and SCHIP	21	20
New Adult	21	17
Persons with Disabilities	0	0
Other Coverage	0	0
Monthly Medical and MH Expenditures - All Funds	\$13,332	\$12,250
General Fund-Federal	\$11,219	\$9,811
General Fund-State and Other Sources	\$2,113	\$2,439

# Non-client individuals with dependents with Apple Health Care coverage

	January 2019	April 2019
Number of Employed Non-Clients	11	12
Number Employed 0-91 Days with Firm	1	0
Number Employed 92-365 Days with Firm	1	1
Number Employed 366+ Days with Firm	9	11
Associated Apple Health Care Clients	17	18
Family Medical/Pregnant Women	0	0
Children's Medical and SCHIP	16	17
New Adult	1	1
Persons with Disabilities	0	0
Other Coverage	0	0
Monthly Medical and MH Expenditures - All Funds	\$3,373	\$3,556
General Fund-Federal	\$1,929	\$2,021
General Fund-State and Other Sources	\$1,443	\$1,535

## **TOTAL**

	January 2019	April 2019
Number of Employed Clients/Non-Clients	30	28
Number Employed 0-91 Days with Firm	1	0
Number Employed 92-365 Days with Firm	7	4
Number Employed 366+ Days with Firm	22	24
Associated Apple Health Care Clients	59	57
Family Medical/Pregnant Women	0	2
Children's Medical and SCHIP	37	37
New Adult	22	18
Persons with Disabilities	0	0
Other Coverage	0	0
Monthly Medical and MH Expenditures - All Funds	\$16,705	\$15,805
General Fund-Federal	\$13,149	\$11,832
General Fund-State and Other Sources	\$3,556	\$3,974

#### **810. EMERALD CARE**

### Clients and non-clients with dependents with Apple Health Care coverage, by type of coverage

Associated Apple Health Care clients and estimated medical and mental health expenditures PREPARED BY: DSHS Research and Data Analysis Division, September 2019

## Employed Apple Health Care (AHC) clients and their AHC-covered dependents

	January 2019	April 2019
Number of Employed Clients	19	17
Number Employed 0-91 Days with Firm	1	0
Number Employed 92-365 Days with Firm	2	2
Number Employed 366+ Days with Firm	16	15
Associated Apple Health Care Clients	49	43
Family Medical/Pregnant Women	7	4
Children's Medical and SCHIP	31	28
New Adult	11	11
Persons with Disabilities	0	0
Other Coverage	0	0
Monthly Medical and MH Expenditures - All Funds	\$13,823	\$11,912
General Fund-Federal	\$9,297	\$8,341
General Fund-State and Other Sources	\$4,526	\$3,571

# Non-client individuals with dependents with Apple Health Care coverage

	January 2019	April 2019
Number of Employed Non-Clients	11	10
Number Employed 0-91 Days with Firm	0	0
Number Employed 92-365 Days with Firm	1	1
Number Employed 366+ Days with Firm	10	9
Associated Apple Health Care Clients	23	21
Family Medical/Pregnant Women	0	0
Children's Medical and SCHIP	23	21
New Adult	0	0
Persons with Disabilities	0	0
Other Coverage	0	0
Monthly Medical and MH Expenditures - All Funds	\$4,184	\$3,818
General Fund-Federal	\$2,170	\$1,987
General Fund-State and Other Sources	\$2,014	\$1,831

## **TOTAL**

	January 2019	April 2019
Number of Employed Clients/Non-Clients	30	27
Number Employed 0-91 Days with Firm	1	0
Number Employed 92-365 Days with Firm	3	3
Number Employed 366+ Days with Firm	26	24
Associated Apple Health Care Clients	72	64
Family Medical/Pregnant Women	7	4
Children's Medical and SCHIP	54	49
New Adult	11	11
Persons with Disabilities	0	0
Other Coverage	0	0
Monthly Medical and MH Expenditures - All Funds	\$18,007	\$15,730
General Fund-Federal	\$11,467	\$10,328
General Fund-State and Other Sources	\$6,540	\$5,402

#### 810. INLAND IMAGING

### Clients and non-clients with dependents with Apple Health Care coverage, by type of coverage

Associated Apple Health Care clients and estimated medical and mental health expenditures PREPARED BY: DSHS Research and Data Analysis Division, September 2019

## Employed Apple Health Care (AHC) clients and their AHC-covered dependents


	January 2019	April 2019
Number of Employed Clients	11	8
Number Employed 0-91 Days with Firm	0	0
Number Employed 92-365 Days with Firm	3	3
Number Employed 366+ Days with Firm	8	5
Associated Apple Health Care Clients	22	16
Family Medical/Pregnant Women	4	3
Children's Medical and SCHIP	11	8
New Adult	7	5
Persons with Disabilities	0	0
Other Coverage	0	0
Monthly Medical and MH Expenditures - All Funds	\$6,992	\$5,085
General Fund-Federal	\$5,014	\$3,627
General Fund-State and Other Sources	\$1,978	\$1,458

# Non-client individuals with dependents with Apple Health Care coverage

	January 2019	April 2019
Number of Employed Non-Clients	19	19
Number Employed 0-91 Days with Firm	0	0
Number Employed 92-365 Days with Firm	1	1
Number Employed 366+ Days with Firm	18	18
Associated Apple Health Care Clients	31	31
Family Medical/Pregnant Women	1	1
Children's Medical and SCHIP	30	30
New Adult	0	0
Persons with Disabilities	0	0
Other Coverage	0	0
Monthly Medical and MH Expenditures - All Funds	\$5,882	\$5,873
General Fund-Federal	\$3,124	\$3,145
General Fund-State and Other Sources	\$2,759	\$2,728

## **TOTAL**

	January 2019	April 2019
Number of Employed Clients/Non-Clients	30	27
Number Employed 0-91 Days with Firm	0	0
Number Employed 92-365 Days with Firm	4	4
Number Employed 366+ Days with Firm	26	23
Associated Apple Health Care Clients	53	47
Family Medical/Pregnant Women	5	4
Children's Medical and SCHIP	41	38
New Adult	7	5
Persons with Disabilities	0	0
Other Coverage	0	0
Monthly Medical and MH Expenditures - All Funds	\$12,874	\$10,958
General Fund-Federal	\$8,137	\$6,772
General Fund-State and Other Sources	\$4,737	\$4,186





#### 810. PUGET SOUND NAVAL SHIPYARD

### Clients and non-clients with dependents with Apple Health Care coverage, by type of coverage

Associated Apple Health Care clients and estimated medical and mental health expenditures PREPARED BY: DSHS Research and Data Analysis Division, September 2019

### Employed Apple Health Care (AHC) clients and their AHC-covered dependents

	January 2019	April 2019
Number of Employed Clients	6	4
Number Employed 0-91 Days with Firm	0	0
Number Employed 92-365 Days with Firm	0	0
Number Employed 366+ Days with Firm	6	4
Associated Apple Health Care Clients	25	22
Family Medical/Pregnant Women	2	2
Children's Medical and SCHIP	15	14
New Adult	8	6
Persons with Disabilities	0	0
Other Coverage	0	0
Monthly Medical and MH Expenditures - All Funds	\$7,268	\$6,182
General Fund-Federal	\$5,369	\$4,392
General Fund-State and Other Sources	\$1,900	\$1,790

# Non-client individuals with dependents with Apple Health Care coverage

	January 2019	April 2019
Number of Employed Non-Clients	24	23
Number Employed 0-91 Days with Firm	0	0
Number Employed 92-365 Days with Firm	2	1
Number Employed 366+ Days with Firm	22	22
Associated Apple Health Care Clients	63	54
Family Medical/Pregnant Women	0	0
Children's Medical and SCHIP	61	51
New Adult	1	1
Persons with Disabilities	0	0
Other Coverage	1	2
Monthly Medical and MH Expenditures - All Funds	\$11,845	\$10,377
General Fund-Federal	\$6,434	\$5,603
General Fund-State and Other Sources	\$5,412	\$4,774

## **TOTAL**

	January 2019	April 2019
Number of Employed Clients/Non-Clients	30	27
Number Employed 0-91 Days with Firm	0	0
Number Employed 92-365 Days with Firm	2	1
Number Employed 366+ Days with Firm	28	26
Associated Apple Health Care Clients	88	76
Family Medical/Pregnant Women	2	2
Children's Medical and SCHIP	76	65
New Adult	9	7
Persons with Disabilities	0	0
Other Coverage	1	2
Monthly Medical and MH Expenditures - All Funds	\$19,114	\$16,558
General Fund-Federal	\$11,802	\$9,994
General Fund-State and Other Sources	\$7,311	\$6,564

#### **810. US DEPT OF AGRICULTURE**

### Clients and non-clients with dependents with Apple Health Care coverage, by type of coverage

Associated Apple Health Care clients and estimated medical and mental health expenditures PREPARED BY: DSHS Research and Data Analysis Division, September 2019

### Employed Apple Health Care (AHC) clients and their AHC-covered dependents

	January 2019	April 2019
Number of Employed Clients	22	18
Number Employed 0-91 Days with Firm	3	1
Number Employed 92-365 Days with Firm	2	5
Number Employed 366+ Days with Firm	17	12
Associated Apple Health Care Clients	50	43
Family Medical/Pregnant Women	9	9
Children's Medical and SCHIP	23	20
New Adult	16	12
Persons with Disabilities	1	1
Other Coverage	1	1
Monthly Medical and MH Expenditures - All Funds	\$16,765	\$14,408
General Fund-Federal	\$11,781	\$9,735
General Fund-State and Other Sources	\$4,984	\$4,673

# Non-client individuals with dependents with Apple Health Care coverage

	January 2019	April 2019
Number of Employed Non-Clients	9	8
Number Employed 0-91 Days with Firm	0	0
Number Employed 92-365 Days with Firm	0	0
Number Employed 366+ Days with Firm	9	8
Associated Apple Health Care Clients	19	16
Family Medical/Pregnant Women	1	0
Children's Medical and SCHIP	18	16
New Adult	0	0
Persons with Disabilities	0	0
Other Coverage	0	0
Monthly Medical and MH Expenditures - All Funds	\$3,750	\$2,930
General Fund-Federal	\$1,875	\$1,465
General Fund-State and Other Sources	\$1,875	\$1,465

## **TOTAL**

	January 2019	April 2019
Number of Employed Clients/Non-Clients	31	26
Number Employed 0-91 Days with Firm	3	1
Number Employed 92-365 Days with Firm	2	5
Number Employed 366+ Days with Firm	26	20
Associated Apple Health Care Clients	69	59
Family Medical/Pregnant Women	10	9
Children's Medical and SCHIP	41	36
New Adult	16	12
Persons with Disabilities	1	1
Other Coverage	1	1
Monthly Medical and MH Expenditures - All Funds	\$20,515	\$17,338
General Fund-Federal	\$13,656	\$11,200
General Fund-State and Other Sources	\$6,859	\$6,138

#### **814. BROADWAY CAB**

### Clients and non-clients with dependents with Apple Health Care coverage, by type of coverage

Associated Apple Health Care clients and estimated medical and mental health expenditures PREPARED BY: DSHS Research and Data Analysis Division, September 2019

## Employed Apple Health Care (AHC) clients and their AHC-covered dependents


	January 2019	April 2019
Number of Employed Clients	19	17
Number Employed 0-91 Days with Firm	0	0
Number Employed 92-365 Days with Firm	0	0
Number Employed 366+ Days with Firm	19	17
Associated Apple Health Care Clients	72	69
Family Medical/Pregnant Women	1	1
Children's Medical and SCHIP	38	38
New Adult	33	30
Persons with Disabilities	0	0
Other Coverage	0	0
Monthly Medical and MH Expenditures - All Funds	\$22,320	\$20,923
General Fund-Federal	\$18,315	\$16,910
General Fund-State and Other Sources	\$4,005	\$4,014

# Non-client individuals with dependents with Apple Health Care coverage

	January 2019	April 2019
Number of Employed Non-Clients	10	10
Number Employed 0-91 Days with Firm	0	0
Number Employed 92-365 Days with Firm	0	0
Number Employed 366+ Days with Firm	10	10
Associated Apple Health Care Clients	20	17
Family Medical/Pregnant Women	0	0
Children's Medical and SCHIP	20	17
New Adult	0	0
Persons with Disabilities	0	0
Other Coverage	0	0
Monthly Medical and MH Expenditures - All Funds	\$3,653	\$3,104
General Fund-Federal	\$1,853	\$1,578
General Fund-State and Other Sources	\$1,801	\$1,526

## **TOTAL**

	January 2019	April 2019
Number of Employed Clients/Non-Clients	29	27
Number Employed 0-91 Days with Firm	0	0
Number Employed 92-365 Days with Firm	0	0
Number Employed 366+ Days with Firm	29	27
Associated Apple Health Care Clients	92	86
Family Medical/Pregnant Women	1	1
Children's Medical and SCHIP	58	55
New Adult	33	30
Persons with Disabilities	0	0
Other Coverage	0	0
Monthly Medical and MH Expenditures - All Funds	\$25,973	\$24,027
General Fund-Federal	\$20,168	\$18,488
General Fund-State and Other Sources	\$5,805	\$5,539





#### 814. CAMAS SCHOOL DISRICT

### Clients and non-clients with dependents with Apple Health Care coverage, by type of coverage

Associated Apple Health Care clients and estimated medical and mental health expenditures PREPARED BY: DSHS Research and Data Analysis Division, September 2019

## Employed Apple Health Care (AHC) clients and their AHC-covered dependents

	January 2019	April 2019
Number of Employed Clients	17	15
Number Employed 0-91 Days with Firm	0	0
Number Employed 92-365 Days with Firm	2	2
Number Employed 366+ Days with Firm	15	13
Associated Apple Health Care Clients	46	35
Family Medical/Pregnant Women	2	2
Children's Medical and SCHIP	27	19
New Adult	17	13
Persons with Disabilities	0	1
Other Coverage	0	0
Monthly Medical and MH Expenditures - All Funds	\$13,532	\$10,545
General Fund-Federal	\$10,452	\$8,091
General Fund-State and Other Sources	\$3,080	\$2,454

# Non-client individuals with dependents with Apple Health Care coverage

	January 2019	April 2019
Number of Employed Non-Clients	11	13
Number Employed 0-91 Days with Firm	0	0
Number Employed 92-365 Days with Firm	0	0
Number Employed 366+ Days with Firm	11	13
Associated Apple Health Care Clients	9	13
Family Medical/Pregnant Women	0	0
Children's Medical and SCHIP	9	13
New Adult	0	0
Persons with Disabilities	0	0
Other Coverage	0	0
Monthly Medical and MH Expenditures - All Funds	\$1,639	\$2,371
General Fund-Federal	\$845	\$1,212
General Fund-State and Other Sources	\$793	\$1,160

## **TOTAL**

	January 2019	April 2019
Number of Employed Clients/Non-Clients	28	28
Number Employed 0-91 Days with Firm	0	0
Number Employed 92-365 Days with Firm	2	2
Number Employed 366+ Days with Firm	26	26
Associated Apple Health Care Clients	55	48
Family Medical/Pregnant Women	2	2
Children's Medical and SCHIP	36	32
New Adult	17	13
Persons with Disabilities	0	1
Other Coverage	0	0
Monthly Medical and MH Expenditures - All Funds	\$15,170	\$12,916
General Fund-Federal	\$11,297	\$9,303
General Fund-State and Other Sources	\$3,873	\$3,613

#### 814. CASCADE WINDOWS

### Clients and non-clients with dependents with Apple Health Care coverage, by type of coverage

Associated Apple Health Care clients and estimated medical and mental health expenditures PREPARED BY: DSHS Research and Data Analysis Division, September 2019

## Employed Apple Health Care (AHC) clients and their AHC-covered dependents


	January 2019	April 2019
Number of Employed Clients	18	16
Number Employed 0-91 Days with Firm	1	0
Number Employed 92-365 Days with Firm	3	6
Number Employed 366+ Days with Firm	14	10
Associated Apple Health Care Clients	38	36
Family Medical/Pregnant Women	1	2
Children's Medical and SCHIP	17	16
New Adult	19	18
Persons with Disabilities	1	0
Other Coverage	0	0
Monthly Medical and MH Expenditures - All Funds	\$13,037	\$11,969
General Fund-Federal	\$10,638	\$9,887
General Fund-State and Other Sources	\$2,399	\$2,082

# Non-client individuals with dependents with Apple Health Care coverage

	January 2019	April 2019
Number of Employed Non-Clients	10	12
Number Employed 0-91 Days with Firm	0	0
Number Employed 92-365 Days with Firm	0	0
Number Employed 366+ Days with Firm	10	12
Associated Apple Health Care Clients	24	29
Family Medical/Pregnant Women	2	1
Children's Medical and SCHIP	22	28
New Adult	0	0
Persons with Disabilities	0	0
Other Coverage	0	0
Monthly Medical and MH Expenditures - All Funds	\$4,927	\$5,572
General Fund-Federal	\$2,490	\$2,812
General Fund-State and Other Sources	\$2,438	\$2,760

## **TOTAL**

	January 2019	April 2019
Number of Employed Clients/Non-Clients	28	28
Number Employed 0-91 Days with Firm	1	0
Number Employed 92-365 Days with Firm	3	6
Number Employed 366+ Days with Firm	24	22
Associated Apple Health Care Clients	62	65
Family Medical/Pregnant Women	3	3
Children's Medical and SCHIP	39	44
New Adult	19	18
Persons with Disabilities	1	0
Other Coverage	0	0
Monthly Medical and MH Expenditures - All Funds	\$17,964	\$17,541
General Fund-Federal	\$13,128	\$12,700
General Fund-State and Other Sources	\$4,836	\$4,842



#### 814. HOPELINK

### Clients and non-clients with dependents with Apple Health Care coverage, by type of coverage

Associated Apple Health Care clients and estimated medical and mental health expenditures PREPARED BY: DSHS Research and Data Analysis Division, September 2019

## Employed Apple Health Care (AHC) clients and their AHC-covered dependents

	January 2019	April 2019
Number of Employed Clients	14	13
Number Employed 0-91 Days with Firm	1	2
Number Employed 92-365 Days with Firm	5	5
Number Employed 366+ Days with Firm	8	6
Associated Apple Health Care Clients	55	54
Family Medical/Pregnant Women	6	6
Children's Medical and SCHIP	36	35
New Adult	12	12
Persons with Disabilities	1	1
Other Coverage	0	0
Monthly Medical and MH Expenditures - All Funds	\$15,022	\$14,839
General Fund-Federal	\$10,113	\$10,021
General Fund-State and Other Sources	\$4,909	\$4,817

# Non-client individuals with dependents with Apple Health Care coverage

	January 2019	April 2019
Number of Employed Non-Clients	12	17
Number Employed 0-91 Days with Firm	1	0
Number Employed 92-365 Days with Firm	0	3
Number Employed 366+ Days with Firm	11	14
Associated Apple Health Care Clients	19	26
Family Medical/Pregnant Women	1	1
Children's Medical and SCHIP	18	25
New Adult	0	0
Persons with Disabilities	0	0
Other Coverage	0	0
Monthly Medical and MH Expenditures - All Funds	\$3,713	\$4,985
General Fund-Federal	\$1,961	\$2,623
General Fund-State and Other Sources	\$1,752	\$2,362

## **TOTAL**

	January 2019	April 2019
Number of Employed Clients/Non-Clients	26	30
Number Employed 0-91 Days with Firm	2	2
Number Employed 92-365 Days with Firm	5	8
Number Employed 366+ Days with Firm	19	20
Associated Apple Health Care Clients	74	80
Family Medical/Pregnant Women	7	7
Children's Medical and SCHIP	54	60
New Adult	12	12
Persons with Disabilities	1	1
Other Coverage	0	0
Monthly Medical and MH Expenditures - All Funds	\$18,734	\$19,824
General Fund-Federal	\$12,073	\$12,644
General Fund-State and Other Sources	\$6,661	\$7,180

#### 814. MC CAIN FOODS

### Clients and non-clients with dependents with Apple Health Care coverage, by type of coverage

Associated Apple Health Care clients and estimated medical and mental health expenditures PREPARED BY: DSHS Research and Data Analysis Division, September 2019

## Employed Apple Health Care (AHC) clients and their AHC-covered dependents

	January 2019	April 2019
Number of Employed Clients	7	8
Number Employed 0-91 Days with Firm	0	0
Number Employed 92-365 Days with Firm	0	1
Number Employed 366+ Days with Firm	7	7
Associated Apple Health Care Clients	21	19
Family Medical/Pregnant Women	3	3
Children's Medical and SCHIP	14	10
New Adult	4	6
Persons with Disabilities	0	0
Other Coverage	0	0
Monthly Medical and MH Expenditures - All Funds	\$5,732	\$5,903
General Fund-Federal	\$3,733	\$4,253
General Fund-State and Other Sources	\$1,999	\$1,651

# Non-client individuals with dependents with Apple Health Care coverage

	January 2019	April 2019
Number of Employed Non-Clients	21	20
Number Employed 0-91 Days with Firm	0	0
Number Employed 92-365 Days with Firm	0	0
Number Employed 366+ Days with Firm	21	20
Associated Apple Health Care Clients	43	41
Family Medical/Pregnant Women	0	0
Children's Medical and SCHIP	43	41
New Adult	0	0
Persons with Disabilities	0	0
Other Coverage	0	0
Monthly Medical and MH Expenditures - All Funds	\$7,753	\$7,396
General Fund-Federal	\$4,215	\$4,011
General Fund-State and Other Sources	\$3,538	\$3,385

## **TOTAL**

	January 2019	April 2019
Number of Employed Clients/Non-Clients	28	28
Number Employed 0-91 Days with Firm	0	0
Number Employed 92-365 Days with Firm	0	1
Number Employed 366+ Days with Firm	28	27
Associated Apple Health Care Clients	64	60
Family Medical/Pregnant Women	3	3
Children's Medical and SCHIP	57	51
New Adult	4	6
Persons with Disabilities	0	0
Other Coverage	0	0
Monthly Medical and MH Expenditures - All Funds	\$13,485	\$13,299
General Fund-Federal	\$7,949	\$8,263
General Fund-State and Other Sources	\$5,536	\$5,036

#### **814. SOUND FAMILY MEDICINE**

### Clients and non-clients with dependents with Apple Health Care coverage, by type of coverage

Associated Apple Health Care clients and estimated medical and mental health expenditures PREPARED BY: DSHS Research and Data Analysis Division, September 2019

### Employed Apple Health Care (AHC) clients and their AHC-covered dependents


	January 2019	April 2019
Number of Employed Clients	7	7
Number Employed 0-91 Days with Firm	0	2
Number Employed 92-365 Days with Firm	3	1
Number Employed 366+ Days with Firm	4	4
Associated Apple Health Care Clients	18	16
Family Medical/Pregnant Women	3	4
Children's Medical and SCHIP	11	10
New Adult	4	2
Persons with Disabilities	0	0
Other Coverage	0	0
Monthly Medical and MH Expenditures - All Funds	\$5,183	\$4,550
General Fund-Federal	\$3,459	\$2,709
General Fund-State and Other Sources	\$1,724	\$1,841

# Non-client individuals with dependents with Apple Health Care coverage

	January 2019	April 2019
Number of Employed Non-Clients	21	21
Number Employed 0-91 Days with Firm	0	0
Number Employed 92-365 Days with Firm	1	0
Number Employed 366+ Days with Firm	20	21
Associated Apple Health Care Clients	33	30
Family Medical/Pregnant Women	0	0
Children's Medical and SCHIP	32	30
New Adult	1	0
Persons with Disabilities	0	0
Other Coverage	0	0
Monthly Medical and MH Expenditures - All Funds	\$6,246	\$5,438
General Fund-Federal	\$3,522	\$2,875
General Fund-State and Other Sources	\$2,724	\$2,563

## **TOTAL**

	January 2019	April 2019
Number of Employed Clients/Non-Clients	28	28
Number Employed 0-91 Days with Firm	0	2
Number Employed 92-365 Days with Firm	4	1
Number Employed 366+ Days with Firm	24	25
Associated Apple Health Care Clients	51	46
Family Medical/Pregnant Women	3	4
Children's Medical and SCHIP	43	40
New Adult	5	2
Persons with Disabilities	0	0
Other Coverage	0	0
Monthly Medical and MH Expenditures - All Funds	\$11,429	\$9,988
General Fund-Federal	\$6,981	\$5,584
General Fund-State and Other Sources	\$4,448	\$4,404





#### 814. SUPERMEX

### Clients and non-clients with dependents with Apple Health Care coverage, by type of coverage

Associated Apple Health Care clients and estimated medical and mental health expenditures PREPARED BY: DSHS Research and Data Analysis Division, September 2019

## Employed Apple Health Care (AHC) clients and their AHC-covered dependents


	January 2019	April 2019
Number of Employed Clients	9	7
Number Employed 0-91 Days with Firm	0	0
Number Employed 92-365 Days with Firm	3	2
Number Employed 366+ Days with Firm	6	5
Associated Apple Health Care Clients	13	12
Family Medical/Pregnant Women	3	2
Children's Medical and SCHIP	7	7
New Adult	3	3
Persons with Disabilities	0	0
Other Coverage	0	0
Monthly Medical and MH Expenditures - All Funds	\$3,999	\$3,545
General Fund-Federal	\$2,650	\$2,423
General Fund-State and Other Sources	\$1,349	\$1,122

# Non-client individuals with dependents with Apple Health Care coverage

	January 2019	April 2019
Number of Employed Non-Clients	20	20
Number Employed 0-91 Days with Firm	0	0
Number Employed 92-365 Days with Firm	4	3
Number Employed 366+ Days with Firm	16	17
Associated Apple Health Care Clients	41	41
Family Medical/Pregnant Women	1	1
Children's Medical and SCHIP	40	40
New Adult	0	0
Persons with Disabilities	0	0
Other Coverage	0	0
Monthly Medical and MH Expenditures - All Funds	\$7,481	\$7,481
General Fund-Federal	\$3,369	\$3,369
General Fund-State and Other Sources	\$4,112	\$4,112

## **TOTAL**

	January 2019	April 2019
Number of Employed Clients/Non-Clients	29	27
Number Employed 0-91 Days with Firm	0	0
Number Employed 92-365 Days with Firm	7	5
Number Employed 366+ Days with Firm	22	22
Associated Apple Health Care Clients	54	53
Family Medical/Pregnant Women	4	3
Children's Medical and SCHIP	47	47
New Adult	3	3
Persons with Disabilities	0	0
Other Coverage	0	0
Monthly Medical and MH Expenditures - All Funds	\$11,479	\$11,026
General Fund-Federal	\$6,019	\$5,792
General Fund-State and Other Sources	\$5,460	\$5,233





#### 814. WORLDWIDE FLIGHT SERVICES

### Clients and non-clients with dependents with Apple Health Care coverage, by type of coverage

Associated Apple Health Care clients and estimated medical and mental health expenditures PREPARED BY: DSHS Research and Data Analysis Division, September 2019

### Employed Apple Health Care (AHC) clients and their AHC-covered dependents


	January 2019	April 2019
Number of Employed Clients	20	17
Number Employed 0-91 Days with Firm	3	1
Number Employed 92-365 Days with Firm	4	7
Number Employed 366+ Days with Firm	13	9
Associated Apple Health Care Clients	57	42
Family Medical/Pregnant Women	9	7
Children's Medical and SCHIP	34	23
New Adult	13	12
Persons with Disabilities	0	0
Other Coverage	1	0
Monthly Medical and MH Expenditures - All Funds	\$16,537	\$12,810
General Fund-Federal	\$11,016	\$9,007
General Fund-State and Other Sources	\$5,520	\$3,803

# Non-client individuals with dependents with Apple Health Care coverage

	January 2019	April 2019
Number of Employed Non-Clients	9	10
Number Employed 0-91 Days with Firm	1	0
Number Employed 92-365 Days with Firm	3	2
Number Employed 366+ Days with Firm	5	8
Associated Apple Health Care Clients	12	19
Family Medical/Pregnant Women	0	0
Children's Medical and SCHIP	12	19
New Adult	0	0
Persons with Disabilities	0	0
Other Coverage	0	0
Monthly Medical and MH Expenditures - All Funds	\$2,198	\$3,480
General Fund-Federal	\$1,099	\$1,740
General Fund-State and Other Sources	\$1,099	\$1,740

## **TOTAL**

	January 2019	April 2019
Number of Employed Clients/Non-Clients	29	27
Number Employed 0-91 Days with Firm	4	1
Number Employed 92-365 Days with Firm	7	9
Number Employed 366+ Days with Firm	18	17
Associated Apple Health Care Clients	69	61
Family Medical/Pregnant Women	9	7
Children's Medical and SCHIP	46	42
New Adult	13	12
Persons with Disabilities	0	0
Other Coverage	1	0
Monthly Medical and MH Expenditures - All Funds	\$18,734	\$16,289
General Fund-Federal	\$12,115	\$10,746
General Fund-State and Other Sources	\$6,619	\$5,543



#### 822. COLUMBIA VALLEY FRUIT

### Clients and non-clients with dependents with Apple Health Care coverage, by type of coverage

Associated Apple Health Care clients and estimated medical and mental health expenditures PREPARED BY: DSHS Research and Data Analysis Division, September 2019

### Employed Apple Health Care (AHC) clients and their AHC-covered dependents

	January 2019	April 2019
Number of Employed Clients	19	17
Number Employed 0-91 Days with Firm	1	1
Number Employed 92-365 Days with Firm	11	3
Number Employed 366+ Days with Firm	7	13
Associated Apple Health Care Clients	53	44
Family Medical/Pregnant Women	9	1
Children's Medical and SCHIP	31	25
New Adult	13	18
Persons with Disabilities	0	0
Other Coverage	0	0
Monthly Medical and MH Expenditures - All Funds	\$15,634	\$13,163
General Fund-Federal	\$10,636	\$10,485
General Fund-State and Other Sources	\$4,998	\$2,679

# Non-client individuals with dependents with Apple Health Care coverage

	January 2019	April 2019
Number of Employed Non-Clients	10	9
Number Employed 0-91 Days with Firm	0	0
Number Employed 92-365 Days with Firm	1	1
Number Employed 366+ Days with Firm	9	8
Associated Apple Health Care Clients	12	12
Family Medical/Pregnant Women	0	0
Children's Medical and SCHIP	12	12
New Adult	0	0
Persons with Disabilities	0	0
Other Coverage	0	0
Monthly Medical and MH Expenditures - All Funds	\$2,169	\$2,169
General Fund-Federal	\$1,163	\$1,163
General Fund-State and Other Sources	\$1,007	\$1,007

## **TOTAL**

	January 2019	April 2019
Number of Employed Clients/Non-Clients	29	26
Number Employed 0-91 Days with Firm	1	1
Number Employed 92-365 Days with Firm	12	4
Number Employed 366+ Days with Firm	16	21
Associated Apple Health Care Clients	65	56
Family Medical/Pregnant Women	9	1
Children's Medical and SCHIP	43	37
New Adult	13	18
Persons with Disabilities	0	0
Other Coverage	0	0
Monthly Medical and MH Expenditures - All Funds	\$17,803	\$15,333
General Fund-Federal	\$11,799	\$11,647
General Fund-State and Other Sources	\$6,005	\$3,685

#### 822. COWICHE GROWERS

### Clients and non-clients with dependents with Apple Health Care coverage, by type of coverage

Associated Apple Health Care clients and estimated medical and mental health expenditures PREPARED BY: DSHS Research and Data Analysis Division, September 2019

### Employed Apple Health Care (AHC) clients and their AHC-covered dependents

	January 2019	April 2019
Number of Employed Clients	14	14
Number Employed 0-91 Days with Firm	0	0
Number Employed 92-365 Days with Firm	5	4
Number Employed 366+ Days with Firm	9	10
Associated Apple Health Care Clients	29	32
Family Medical/Pregnant Women	0	1
Children's Medical and SCHIP	17	19
New Adult	12	12
Persons with Disabilities	0	0
Other Coverage	0	0
Monthly Medical and MH Expenditures - All Funds	\$8,534	\$9,354
General Fund-Federal	\$6,869	\$7,279
General Fund-State and Other Sources	\$1,665	\$2,075

# Non-client individuals with dependents with Apple Health Care coverage

	January 2019	April 2019
Number of Employed Non-Clients	13	14
Number Employed 0-91 Days with Firm	0	1
Number Employed 92-365 Days with Firm	1	2
Number Employed 366+ Days with Firm	12	11
Associated Apple Health Care Clients	27	27
Family Medical/Pregnant Women	0	0
Children's Medical and SCHIP	26	26
New Adult	1	1
Persons with Disabilities	0	0
Other Coverage	0	0
Monthly Medical and MH Expenditures - All Funds	\$5,052	\$5,071
General Fund-Federal	\$2,677	\$2,634
General Fund-State and Other Sources	\$2,375	\$2,437

## **TOTAL**

	January 2019	April 2019
Number of Employed Clients/Non-Clients	27	28
Number Employed 0-91 Days with Firm	0	1
Number Employed 92-365 Days with Firm	6	6
Number Employed 366+ Days with Firm	21	21
Associated Apple Health Care Clients	56	59
Family Medical/Pregnant Women	0	1
Children's Medical and SCHIP	43	45
New Adult	13	13
Persons with Disabilities	0	0
Other Coverage	0	0
Monthly Medical and MH Expenditures - All Funds	\$13,586	\$14,425
General Fund-Federal	\$9,546	\$9,913
General Fund-State and Other Sources	\$4,040	\$4,512

#### 822. PRO SPORTS CLUB

### Clients and non-clients with dependents with Apple Health Care coverage, by type of coverage

Associated Apple Health Care clients and estimated medical and mental health expenditures PREPARED BY: DSHS Research and Data Analysis Division, September 2019

### Employed Apple Health Care (AHC) clients and their AHC-covered dependents

	January 2019	April 2019
Number of Employed Clients	11	11
Number Employed 0-91 Days with Firm	0	0
Number Employed 92-365 Days with Firm	1	1
Number Employed 366+ Days with Firm	10	10
Associated Apple Health Care Clients	29	28
Family Medical/Pregnant Women	4	2
Children's Medical and SCHIP	17	16
New Adult	8	10
Persons with Disabilities	0	0
Other Coverage	0	0
Monthly Medical and MH Expenditures - All Funds	\$8,542	\$8,355
General Fund-Federal	\$6,006	\$6,346
General Fund-State and Other Sources	\$2,537	\$2,009

# Non-client individuals with dependents with Apple Health Care coverage

	January 2019	April 2019
Number of Employed Non-Clients	16	17
Number Employed 0-91 Days with Firm	0	0
Number Employed 92-365 Days with Firm	0	0
Number Employed 366+ Days with Firm	16	17
Associated Apple Health Care Clients	29	30
Family Medical/Pregnant Women	0	0
Children's Medical and SCHIP	27	28
New Adult	1	1
Persons with Disabilities	1	1
Other Coverage	0	0
Monthly Medical and MH Expenditures - All Funds	\$5,579	\$5,809
General Fund-Federal	\$3,293	\$3,277
General Fund-State and Other Sources	\$2,286	\$2,531

## **TOTAL**

	January 2019	April 2019
Number of Employed Clients/Non-Clients	27	28
Number Employed 0-91 Days with Firm	0	0
Number Employed 92-365 Days with Firm	1	1
Number Employed 366+ Days with Firm	26	27
Associated Apple Health Care Clients	58	58
Family Medical/Pregnant Women	4	2
Children's Medical and SCHIP	44	44
New Adult	9	11
Persons with Disabilities	1	1
Other Coverage	0	0
Monthly Medical and MH Expenditures - All Funds	\$14,121	\$14,164
General Fund-Federal	\$9,299	\$9,623
General Fund-State and Other Sources	\$4,822	\$4,540

#### 822. PUGET SOUND SECURITY

### Clients and non-clients with dependents with Apple Health Care coverage, by type of coverage

Associated Apple Health Care clients and estimated medical and mental health expenditures PREPARED BY: DSHS Research and Data Analysis Division, September 2019

### Employed Apple Health Care (AHC) clients and their AHC-covered dependents

	January 2019	April 2019
Number of Employed Clients	22	20
Number Employed 0-91 Days with Firm	0	0
Number Employed 92-365 Days with Firm	5	3
Number Employed 366+ Days with Firm	17	17
Associated Apple Health Care Clients	52	43
Family Medical/Pregnant Women	4	3
Children's Medical and SCHIP	24	19
New Adult	23	21
Persons with Disabilities	1	0
Other Coverage	0	0
Monthly Medical and MH Expenditures - All Funds	\$17,487	\$14,327
General Fund-Federal	\$13,731	\$11,717
General Fund-State and Other Sources	\$3,757	\$2,610

# Non-client individuals with dependents with Apple Health Care coverage

	January 2019	April 2019
Number of Employed Non-Clients	6	7
Number Employed 0-91 Days with Firm	0	0
Number Employed 92-365 Days with Firm	1	0
Number Employed 366+ Days with Firm	5	7
Associated Apple Health Care Clients	13	14
Family Medical/Pregnant Women	1	1
Children's Medical and SCHIP	11	12
New Adult	1	1
Persons with Disabilities	0	0
Other Coverage	0	0
Monthly Medical and MH Expenditures - All Funds	\$2,892	\$3,094
General Fund-Federal	\$1,741	\$1,790
General Fund-State and Other Sources	\$1,151	\$1,304

## **TOTAL**

	January 2019	April 2019
Number of Employed Clients/Non-Clients	28	27
Number Employed 0-91 Days with Firm	0	0
Number Employed 92-365 Days with Firm	6	3
Number Employed 366+ Days with Firm	22	24
Associated Apple Health Care Clients	65	57
Family Medical/Pregnant Women	5	4
Children's Medical and SCHIP	35	31
New Adult	24	22
Persons with Disabilities	1	0
Other Coverage	0	0
Monthly Medical and MH Expenditures - All Funds	\$20,379	\$17,421
General Fund-Federal	\$15,472	\$13,507
General Fund-State and Other Sources	\$4,907	\$3,914

#### 822. REAL TIME STAFFING

### Clients and non-clients with dependents with Apple Health Care coverage, by type of coverage

Associated Apple Health Care clients and estimated medical and mental health expenditures PREPARED BY: DSHS Research and Data Analysis Division, September 2019

## Employed Apple Health Care (AHC) clients and their AHC-covered dependents


	January 2019	April 2019
Number of Employed Clients	11	15
Number Employed 0-91 Days with Firm	1	1
Number Employed 92-365 Days with Firm	3	5
Number Employed 366+ Days with Firm	7	9
Associated Apple Health Care Clients	19	29
Family Medical/Pregnant Women	4	6
Children's Medical and SCHIP	8	14
New Adult	7	9
Persons with Disabilities	0	0
Other Coverage	0	0
Monthly Medical and MH Expenditures - All Funds	\$6,442	\$9,343
General Fund-Federal	\$4,739	\$6,649
General Fund-State and Other Sources	\$1,703	\$2,694

# Non-client individuals with dependents with Apple Health Care coverage

	January 2019	April 2019
Number of Employed Non-Clients	16	13
Number Employed 0-91 Days with Firm	0	0
Number Employed 92-365 Days with Firm	2	2
Number Employed 366+ Days with Firm	14	11
Associated Apple Health Care Clients	27	21
Family Medical/Pregnant Women	1	0
Children's Medical and SCHIP	26	21
New Adult	0	0
Persons with Disabilities	0	0
Other Coverage	0	0
Monthly Medical and MH Expenditures - All Funds	\$5,168	\$3,754
General Fund-Federal	\$2,715	\$1,790
General Fund-State and Other Sources	\$2,454	\$1,964

## **TOTAL**

	January 2019	April 2019
Number of Employed Clients/Non-Clients	27	28
Number Employed 0-91 Days with Firm	1	1
Number Employed 92-365 Days with Firm	5	7
Number Employed 366+ Days with Firm	21	20
Associated Apple Health Care Clients	46	50
Family Medical/Pregnant Women	5	6
Children's Medical and SCHIP	34	35
New Adult	7	9
Persons with Disabilities	0	0
Other Coverage	0	0
Monthly Medical and MH Expenditures - All Funds	\$11,611	\$13,097
General Fund-Federal	\$7,454	\$8,439
General Fund-State and Other Sources	\$4,157	\$4,658





#### 822. REGENCY

### Clients and non-clients with dependents with Apple Health Care coverage, by type of coverage

Associated Apple Health Care clients and estimated medical and mental health expenditures PREPARED BY: DSHS Research and Data Analysis Division, September 2019

## Employed Apple Health Care (AHC) clients and their AHC-covered dependents

	January 2019	April 2019
Number of Employed Clients	21	19
Number Employed 0-91 Days with Firm	1	1
Number Employed 92-365 Days with Firm	6	7
Number Employed 366+ Days with Firm	14	11
Associated Apple Health Care Clients	51	45
Family Medical/Pregnant Women	4	4
Children's Medical and SCHIP	30	26
New Adult	17	15
Persons with Disabilities	0	0
Other Coverage	0	0
Monthly Medical and MH Expenditures - All Funds	\$14,989	\$13,353
General Fund-Federal	\$11,180	\$9,929
General Fund-State and Other Sources	\$3,808	\$3,424

# Non-client individuals with dependents with Apple Health Care coverage

	January 2019	April 2019
Number of Employed Non-Clients	8	7
Number Employed 0-91 Days with Firm	0	0
Number Employed 92-365 Days with Firm	0	0
Number Employed 366+ Days with Firm	8	7
Associated Apple Health Care Clients	13	10
Family Medical/Pregnant Women	0	0
Children's Medical and SCHIP	13	10
New Adult	0	0
Persons with Disabilities	0	0
Other Coverage	0	0
Monthly Medical and MH Expenditures - All Funds	\$2,371	\$1,822
General Fund-Federal	\$1,212	\$937
General Fund-State and Other Sources	\$1,160	\$885

## **TOTAL**

	January 2019	April 2019
Number of Employed Clients/Non-Clients	29	26
Number Employed 0-91 Days with Firm	1	1
Number Employed 92-365 Days with Firm	6	7
Number Employed 366+ Days with Firm	22	18
Associated Apple Health Care Clients	64	55
Family Medical/Pregnant Women	4	4
Children's Medical and SCHIP	43	36
New Adult	17	15
Persons with Disabilities	0	0
Other Coverage	0	0
Monthly Medical and MH Expenditures - All Funds	\$17,360	\$15,175
General Fund-Federal	\$12,392	\$10,866
General Fund-State and Other Sources	\$4,968	\$4,309

#### **822. RESTAURANTS UNLIMITED**

### Clients and non-clients with dependents with Apple Health Care coverage, by type of coverage

Associated Apple Health Care clients and estimated medical and mental health expenditures PREPARED BY: DSHS Research and Data Analysis Division, September 2019

### Employed Apple Health Care (AHC) clients and their AHC-covered dependents

	January 2019	April 2019
Number of Employed Clients	12	11
Number Employed 0-91 Days with Firm	0	0
Number Employed 92-365 Days with Firm	2	1
Number Employed 366+ Days with Firm	10	10
Associated Apple Health Care Clients	20	19
Family Medical/Pregnant Women	5	5
Children's Medical and SCHIP	7	7
New Adult	7	6
Persons with Disabilities	1	1
Other Coverage	0	0
Monthly Medical and MH Expenditures - All Funds	\$7,600	\$7,148
General Fund-Federal	\$5,318	\$4,875
General Fund-State and Other Sources	\$2,282	\$2,273

# Non-client individuals with dependents with Apple Health Care coverage

	January 2019	April 2019
Number of Employed Non-Clients	17	15
Number Employed 0-91 Days with Firm	0	0
Number Employed 92-365 Days with Firm	0	0
Number Employed 366+ Days with Firm	17	15
Associated Apple Health Care Clients	33	29
Family Medical/Pregnant Women	0	0
Children's Medical and SCHIP	33	29
New Adult	0	0
Persons with Disabilities	0	0
Other Coverage	0	0
Monthly Medical and MH Expenditures - All Funds	\$5,807	\$5,093
General Fund-Federal	\$3,046	\$2,637
General Fund-State and Other Sources	\$2,761	\$2,456

## **TOTAL**

	January 2019	April 2019
Number of Employed Clients/Non-Clients	29	26
Number Employed 0-91 Days with Firm	0	0
Number Employed 92-365 Days with Firm	2	1
Number Employed 366+ Days with Firm	27	25
Associated Apple Health Care Clients	53	48
Family Medical/Pregnant Women	5	5
Children's Medical and SCHIP	40	36
New Adult	7	6
Persons with Disabilities	1	1
Other Coverage	0	0
Monthly Medical and MH Expenditures - All Funds	\$13,407	\$12,242
General Fund-Federal	\$8,364	\$7,512
General Fund-State and Other Sources	\$5,043	\$4,729

#### **822. SPRINT**

### Clients and non-clients with dependents with Apple Health Care coverage, by type of coverage

Associated Apple Health Care clients and estimated medical and mental health expenditures PREPARED BY: DSHS Research and Data Analysis Division, September 2019

### Employed Apple Health Care (AHC) clients and their AHC-covered dependents


	January 2019	April 2019
Number of Employed Clients	16	17
Number Employed 0-91 Days with Firm	0	1
Number Employed 92-365 Days with Firm	8	7
Number Employed 366+ Days with Firm	8	9
Associated Apple Health Care Clients	37	36
Family Medical/Pregnant Women	7	5
Children's Medical and SCHIP	20	18
New Adult	10	13
Persons with Disabilities	0	0
Other Coverage	0	0
Monthly Medical and MH Expenditures - All Funds	\$11,357	\$11,438
General Fund-Federal	\$7,847	\$8,538
General Fund-State and Other Sources	\$3,510	\$2,900

# Non-client individuals with dependents with Apple Health Care coverage

	January 2019	April 2019
Number of Employed Non-Clients	11	11
Number Employed 0-91 Days with Firm	0	1
Number Employed 92-365 Days with Firm	1	0
Number Employed 366+ Days with Firm	10	10
Associated Apple Health Care Clients	21	22
Family Medical/Pregnant Women	2	1
Children's Medical and SCHIP	19	21
New Adult	0	0
Persons with Disabilities	0	0
Other Coverage	0	0
Monthly Medical and MH Expenditures - All Funds	\$4,387	\$4,272
General Fund-Federal	\$2,194	\$2,214
General Fund-State and Other Sources	\$2,194	\$2,058

## **TOTAL**

	January 2019	April 2019
Number of Employed Clients/Non-Clients	27	28
Number Employed 0-91 Days with Firm	0	2
Number Employed 92-365 Days with Firm	9	7
Number Employed 366+ Days with Firm	18	19
Associated Apple Health Care Clients	58	58
Family Medical/Pregnant Women	9	6
Children's Medical and SCHIP	39	39
New Adult	10	13
Persons with Disabilities	0	0
Other Coverage	0	0
Monthly Medical and MH Expenditures - All Funds	\$15,744	\$15,709
General Fund-Federal	\$10,040	\$10,752
General Fund-State and Other Sources	\$5,704	\$4,958





#### **822. TOMATO STREET**

### Clients and non-clients with dependents with Apple Health Care coverage, by type of coverage

Associated Apple Health Care clients and estimated medical and mental health expenditures PREPARED BY: DSHS Research and Data Analysis Division, September 2019

## Employed Apple Health Care (AHC) clients and their AHC-covered dependents

	January 2019	April 2019
Number of Employed Clients	20	20
Number Employed 0-91 Days with Firm	0	1
Number Employed 92-365 Days with Firm	6	4
Number Employed 366+ Days with Firm	14	15
Associated Apple Health Care Clients	44	39
Family Medical/Pregnant Women	2	1
Children's Medical and SCHIP	23	18
New Adult	18	19
Persons with Disabilities	1	1
Other Coverage	0	0
Monthly Medical and MH Expenditures - All Funds	\$13,536	\$12,618
General Fund-Federal	\$10,671	\$10,429
General Fund-State and Other Sources	\$2,865	\$2,189

# Non-client individuals with dependents with Apple Health Care coverage

	January 2019	April 2019
Number of Employed Non-Clients	7	8
Number Employed 0-91 Days with Firm	0	1
Number Employed 92-365 Days with Firm	0	0
Number Employed 366+ Days with Firm	7	7
Associated Apple Health Care Clients	8	11
Family Medical/Pregnant Women	0	0
Children's Medical and SCHIP	7	10
New Adult	1	1
Persons with Disabilities	0	0
Other Coverage	0	0
Monthly Medical and MH Expenditures - All Funds	\$1,734	\$2,283
General Fund-Federal	\$1,084	\$1,358
General Fund-State and Other Sources	\$650	\$925

## **TOTAL**

	January 2019	April 2019
Number of Employed Clients/Non-Clients	27	28
Number Employed 0-91 Days with Firm	0	2
Number Employed 92-365 Days with Firm	6	4
Number Employed 366+ Days with Firm	21	22
Associated Apple Health Care Clients	52	50
Family Medical/Pregnant Women	2	1
Children's Medical and SCHIP	30	28
New Adult	19	20
Persons with Disabilities	1	1
Other Coverage	0	0
Monthly Medical and MH Expenditures - All Funds	\$15,270	\$14,901
General Fund-Federal	\$11,755	\$11,787
General Fund-State and Other Sources	\$3,515	\$3,114

#### **822. US HEALTHWORKS**

### Clients and non-clients with dependents with Apple Health Care coverage, by type of coverage

Associated Apple Health Care clients and estimated medical and mental health expenditures PREPARED BY: DSHS Research and Data Analysis Division, September 2019

## Employed Apple Health Care (AHC) clients and their AHC-covered dependents

	January 2019	April 2019
Number of Employed Clients	8	8
Number Employed 0-91 Days with Firm	0	0
Number Employed 92-365 Days with Firm	2	1
Number Employed 366+ Days with Firm	6	7
Associated Apple Health Care Clients	29	30
Family Medical/Pregnant Women	3	4
Children's Medical and SCHIP	21	21
New Adult	5	5
Persons with Disabilities	0	0
Other Coverage	0	0
Monthly Medical and MH Expenditures - All Funds	\$7,466	\$7,920
General Fund-Federal	\$4,817	\$5,044
General Fund-State and Other Sources	\$2,649	\$2,876

# Non-client individuals with dependents with Apple Health Care coverage

	January 2019	April 2019
Number of Employed Non-Clients	20	19
Number Employed 0-91 Days with Firm	0	0
Number Employed 92-365 Days with Firm	0	0
Number Employed 366+ Days with Firm	20	19
Associated Apple Health Care Clients	34	31
Family Medical/Pregnant Women	0	0
Children's Medical and SCHIP	34	31
New Adult	0	0
Persons with Disabilities	0	0
Other Coverage	0	0
Monthly Medical and MH Expenditures - All Funds	\$6,077	\$5,527
General Fund-Federal	\$3,455	\$3,181
General Fund-State and Other Sources	\$2,621	\$2,347

## **TOTAL**

	January 2019	April 2019
Number of Employed Clients/Non-Clients	28	27
Number Employed 0-91 Days with Firm	0	0
Number Employed 92-365 Days with Firm	2	1
Number Employed 366+ Days with Firm	26	26
Associated Apple Health Care Clients	63	61
Family Medical/Pregnant Women	3	4
Children's Medical and SCHIP	55	52
New Adult	5	5
Persons with Disabilities	0	0
Other Coverage	0	0
Monthly Medical and MH Expenditures - All Funds	\$13,542	\$13,447
General Fund-Federal	\$8,272	\$8,225
General Fund-State and Other Sources	\$5,270	\$5,222

#### 822. WENATCHEE VALLEY MEDICAL CENTER

### Clients and non-clients with dependents with Apple Health Care coverage, by type of coverage

Associated Apple Health Care clients and estimated medical and mental health expenditures PREPARED BY: DSHS Research and Data Analysis Division, September 2019

### Employed Apple Health Care (AHC) clients and their AHC-covered dependents

	January 2019	April 2019
Number of Employed Clients	6	7
Number Employed 0-91 Days with Firm	0	0
Number Employed 92-365 Days with Firm	0	0
Number Employed 366+ Days with Firm	6	7
Associated Apple Health Care Clients	18	19
Family Medical/Pregnant Women	0	0
Children's Medical and SCHIP	12	14
New Adult	6	5
Persons with Disabilities	0	0
Other Coverage	0	0
Monthly Medical and MH Expenditures - All Funds	\$4,889	\$4,823
General Fund-Federal	\$3,798	\$3,495
General Fund-State and Other Sources	\$1,092	\$1,327

# Non-client individuals with dependents with Apple Health Care coverage

	January 2019	April 2019
Number of Employed Non-Clients	21	21
Number Employed 0-91 Days with Firm	0	0
Number Employed 92-365 Days with Firm	0	0
Number Employed 366+ Days with Firm	21	21
Associated Apple Health Care Clients	37	36
Family Medical/Pregnant Women	0	0
Children's Medical and SCHIP	37	36
New Adult	0	0
Persons with Disabilities	0	0
Other Coverage	0	0
Monthly Medical and MH Expenditures - All Funds	\$6,607	\$6,415
General Fund-Federal	\$3,773	\$3,703
General Fund-State and Other Sources	\$2,834	\$2,712

## **TOTAL**

	January 2019	April 2019
Number of Employed Clients/Non-Clients	27	28
Number Employed 0-91 Days with Firm	0	0
Number Employed 92-365 Days with Firm	0	0
Number Employed 366+ Days with Firm	27	28
Associated Apple Health Care Clients	55	55
Family Medical/Pregnant Women	0	0
Children's Medical and SCHIP	49	50
New Adult	6	5
Persons with Disabilities	0	0
Other Coverage	0	0
Monthly Medical and MH Expenditures - All Funds	\$11,496	\$11,237
General Fund-Federal	\$7,570	\$7,198
General Fund-State and Other Sources	\$3,926	\$4,039

#### 833. ADVENTURER LP

### Clients and non-clients with dependents with Apple Health Care coverage, by type of coverage

Associated Apple Health Care clients and estimated medical and mental health expenditures PREPARED BY: DSHS Research and Data Analysis Division, September 2019

## Employed Apple Health Care (AHC) clients and their AHC-covered dependents

	January 2019	April 2019
Number of Employed Clients	10	9
Number Employed 0-91 Days with Firm	0	1
Number Employed 92-365 Days with Firm	3	2
Number Employed 366+ Days with Firm	7	6
Associated Apple Health Care Clients	34	28
Family Medical/Pregnant Women	1	2
Children's Medical and SCHIP	20	17
New Adult	13	9
Persons with Disabilities	0	0
Other Coverage	0	0
Monthly Medical and MH Expenditures - All Funds	\$9,989	\$8,086
General Fund-Federal	\$7,813	\$5,995
General Fund-State and Other Sources	\$2,176	\$2,092

# Non-client individuals with dependents with Apple Health Care coverage

	January 2019	April 2019
Number of Employed Non-Clients	17	18
Number Employed 0-91 Days with Firm	0	0
Number Employed 92-365 Days with Firm	2	2
Number Employed 366+ Days with Firm	15	16
Associated Apple Health Care Clients	33	39
Family Medical/Pregnant Women	1	2
Children's Medical and SCHIP	30	34
New Adult	2	3
Persons with Disabilities	0	0
Other Coverage	0	0
Monthly Medical and MH Expenditures - All Funds	\$6,804	\$8,461
General Fund-Federal	\$3,966	\$4,959
General Fund-State and Other Sources	\$2,838	\$3,502

## **TOTAL**

	January 2019	April 2019
Number of Employed Clients/Non-Clients	27	27
Number Employed 0-91 Days with Firm	0	1
Number Employed 92-365 Days with Firm	5	4
Number Employed 366+ Days with Firm	22	22
Associated Apple Health Care Clients	67	67
Family Medical/Pregnant Women	2	4
Children's Medical and SCHIP	50	51
New Adult	15	12
Persons with Disabilities	0	0
Other Coverage	0	0
Monthly Medical and MH Expenditures - All Funds	\$16,793	\$16,548
General Fund-Federal	\$11,779	\$10,954
General Fund-State and Other Sources	\$5,014	\$5,594

#### 833. APPLUS+ TECHNOLOGIES

### Clients and non-clients with dependents with Apple Health Care coverage, by type of coverage

Associated Apple Health Care clients and estimated medical and mental health expenditures PREPARED BY: DSHS Research and Data Analysis Division, September 2019

### Employed Apple Health Care (AHC) clients and their AHC-covered dependents

	January 2019	April 2019
Number of Employed Clients	18	14
Number Employed 0-91 Days with Firm	1	1
Number Employed 92-365 Days with Firm	3	2
Number Employed 366+ Days with Firm	14	11
Associated Apple Health Care Clients	46	34
Family Medical/Pregnant Women	6	5
Children's Medical and SCHIP	25	17
New Adult	14	11
Persons with Disabilities	0	0
Other Coverage	1	1
Monthly Medical and MH Expenditures - All Funds	\$13,952	\$10,705
General Fund-Federal	\$9,946	\$7,667
General Fund-State and Other Sources	\$4,006	\$3,038

# Non-client individuals with dependents with Apple Health Care coverage

	January 2019	April 2019
Number of Employed Non-Clients	10	12
Number Employed 0-91 Days with Firm	0	1
Number Employed 92-365 Days with Firm	0	0
Number Employed 366+ Days with Firm	10	11
Associated Apple Health Care Clients	18	25
Family Medical/Pregnant Women	1	1
Children's Medical and SCHIP	16	23
New Adult	1	1
Persons with Disabilities	0	0
Other Coverage	0	0
Monthly Medical and MH Expenditures - All Funds	\$3,826	\$5,108
General Fund-Federal	\$2,156	\$2,797
General Fund-State and Other Sources	\$1,670	\$2,311

## **TOTAL**

	January 2019	April 2019
Number of Employed Clients/Non-Clients	28	26
Number Employed 0-91 Days with Firm	1	2
Number Employed 92-365 Days with Firm	3	2
Number Employed 366+ Days with Firm	24	22
Associated Apple Health Care Clients	64	59
Family Medical/Pregnant Women	7	6
Children's Medical and SCHIP	41	40
New Adult	15	12
Persons with Disabilities	0	0
Other Coverage	1	1
Monthly Medical and MH Expenditures - All Funds	\$17,779	\$15,813
General Fund-Federal	\$12,102	\$10,464
General Fund-State and Other Sources	\$5,676	\$5,349

#### 833. PIONEER CABLE

### Clients and non-clients with dependents with Apple Health Care coverage, by type of coverage

Associated Apple Health Care clients and estimated medical and mental health expenditures PREPARED BY: DSHS Research and Data Analysis Division, September 2019

## Employed Apple Health Care (AHC) clients and their AHC-covered dependents

	January 2019	April 2019
Number of Employed Clients	4	5
Number Employed 0-91 Days with Firm	1	0
Number Employed 92-365 Days with Firm	2	2
Number Employed 366+ Days with Firm	1	3
Associated Apple Health Care Clients	10	10
Family Medical/Pregnant Women	3	2
Children's Medical and SCHIP	5	5
New Adult	2	3
Persons with Disabilities	0	0
Other Coverage	0	0
Monthly Medical and MH Expenditures - All Funds	\$3,181	\$3,178
General Fund-Federal	\$2,024	\$2,240
General Fund-State and Other Sources	\$1,157	\$939

# Non-client individuals with dependents with Apple Health Care coverage

	January 2019	April 2019
Number of Employed Non-Clients	22	23
Number Employed 0-91 Days with Firm	0	0
Number Employed 92-365 Days with Firm	0	2
Number Employed 366+ Days with Firm	22	21
Associated Apple Health Care Clients	53	59
Family Medical/Pregnant Women	1	3
Children's Medical and SCHIP	49	53
New Adult	3	3
Persons with Disabilities	0	0
Other Coverage	0	0
Monthly Medical and MH Expenditures - All Funds	\$10,708	\$12,338
General Fund-Federal	\$6,213	\$7,054
General Fund-State and Other Sources	\$4,495	\$5,284

## **TOTAL**

	January 2019	April 2019
Number of Employed Clients/Non-Clients	26	28
Number Employed 0-91 Days with Firm	1	0
Number Employed 92-365 Days with Firm	2	4
Number Employed 366+ Days with Firm	23	24
Associated Apple Health Care Clients	63	69
Family Medical/Pregnant Women	4	5
Children's Medical and SCHIP	54	58
New Adult	5	6
Persons with Disabilities	0	0
Other Coverage	0	0
Monthly Medical and MH Expenditures - All Funds	\$13,888	\$15,517
General Fund-Federal	\$8,237	\$9,294
General Fund-State and Other Sources	\$5,651	\$6,223

#### 833. SAMARITAN HOSPITAL

### Clients and non-clients with dependents with Apple Health Care coverage, by type of coverage

Associated Apple Health Care clients and estimated medical and mental health expenditures PREPARED BY: DSHS Research and Data Analysis Division, September 2019

## Employed Apple Health Care (AHC) clients and their AHC-covered dependents

	January 2019	April 2019
Number of Employed Clients	9	8
Number Employed 0-91 Days with Firm	0	0
Number Employed 92-365 Days with Firm	3	1
Number Employed 366+ Days with Firm	6	7
Associated Apple Health Care Clients	27	24
Family Medical/Pregnant Women	2	1
Children's Medical and SCHIP	17	15
New Adult	8	8
Persons with Disabilities	0	0
Other Coverage	0	0
Monthly Medical and MH Expenditures - All Funds	\$7,635	\$6,815
General Fund-Federal	\$5,552	\$5,142
General Fund-State and Other Sources	\$2,083	\$1,673

# Non-client individuals with dependents with Apple Health Care coverage

	January 2019	April 2019
Number of Employed Non-Clients	19	18
Number Employed 0-91 Days with Firm	0	0
Number Employed 92-365 Days with Firm	1	1
Number Employed 366+ Days with Firm	18	17
Associated Apple Health Care Clients	38	35
Family Medical/Pregnant Women	0	0
Children's Medical and SCHIP	38	35
New Adult	0	0
Persons with Disabilities	0	0
Other Coverage	0	0
Monthly Medical and MH Expenditures - All Funds	\$6,884	\$6,316
General Fund-Federal	\$3,651	\$3,419
General Fund-State and Other Sources	\$3,234	\$2,897

## **TOTAL**

	January 2019	April 2019
Number of Employed Clients/Non-Clients	28	26
Number Employed 0-91 Days with Firm	0	0
Number Employed 92-365 Days with Firm	4	2
Number Employed 366+ Days with Firm	24	24
Associated Apple Health Care Clients	65	59
Family Medical/Pregnant Women	2	1
Children's Medical and SCHIP	55	50
New Adult	8	8
Persons with Disabilities	0	0
Other Coverage	0	0
Monthly Medical and MH Expenditures - All Funds	\$14,519	\$13,131
General Fund-Federal	\$9,203	\$8,561
General Fund-State and Other Sources	\$5,316	\$4,570

#### 833. TRI-CITIES RESIDENTIAL SERVICES

### Clients and non-clients with dependents with Apple Health Care coverage, by type of coverage

Associated Apple Health Care clients and estimated medical and mental health expenditures PREPARED BY: DSHS Research and Data Analysis Division, September 2019

### Employed Apple Health Care (AHC) clients and their AHC-covered dependents

	January 2019	April 2019
Number of Employed Clients	20	21
Number Employed 0-91 Days with Firm	0	0
Number Employed 92-365 Days with Firm	4	4
Number Employed 366+ Days with Firm	16	17
Associated Apple Health Care Clients	47	58
Family Medical/Pregnant Women	5	7
Children's Medical and SCHIP	30	33
New Adult	11	17
Persons with Disabilities	1	1
Other Coverage	0	0
Monthly Medical and MH Expenditures - All Funds	\$13,619	\$17,787
General Fund-Federal	\$9,195	\$12,579
General Fund-State and Other Sources	\$4,424	\$5,207

# Non-client individuals with dependents with Apple Health Care coverage

	January 2019	April 2019
Number of Employed Non-Clients	6	7
Number Employed 0-91 Days with Firm	0	0
Number Employed 92-365 Days with Firm	0	0
Number Employed 366+ Days with Firm	6	7
Associated Apple Health Care Clients	6	9
Family Medical/Pregnant Women	1	1
Children's Medical and SCHIP	5	8
New Adult	0	0
Persons with Disabilities	0	0
Other Coverage	0	0
Monthly Medical and MH Expenditures - All Funds	\$1,369	\$1,919
General Fund-Federal	\$685	\$959
General Fund-State and Other Sources	\$685	\$959

## **TOTAL**

	January 2019	April 2019
Number of Employed Clients/Non-Clients	26	28
Number Employed 0-91 Days with Firm	0	0
Number Employed 92-365 Days with Firm	4	4
Number Employed 366+ Days with Firm	22	24
Associated Apple Health Care Clients	53	67
Family Medical/Pregnant Women	6	8
Children's Medical and SCHIP	35	41
New Adult	11	17
Persons with Disabilities	1	1
Other Coverage	0	0
Monthly Medical and MH Expenditures - All Funds	\$14,989	\$19,705
General Fund-Federal	\$9,879	\$13,539
General Fund-State and Other Sources	\$5,109	\$6,167

#### 838. ABHS SPECIALTY SERVICES

### Clients and non-clients with dependents with Apple Health Care coverage, by type of coverage

Associated Apple Health Care clients and estimated medical and mental health expenditures PREPARED BY: DSHS Research and Data Analysis Division, September 2019

## Employed Apple Health Care (AHC) clients and their AHC-covered dependents

	January 2019	April 2019
Number of Employed Clients	17	19
Number Employed 0-91 Days with Firm	1	2
Number Employed 92-365 Days with Firm	6	9
Number Employed 366+ Days with Firm	10	8
Associated Apple Health Care Clients	53	57
Family Medical/Pregnant Women	6	8
Children's Medical and SCHIP	31	32
New Adult	16	17
Persons with Disabilities	0	0
Other Coverage	0	0
Monthly Medical and MH Expenditures - All Funds	\$15,628	\$17,170
General Fund-Federal	\$11,283	\$12,271
General Fund-State and Other Sources	\$4,345	\$4,899

# Non-client individuals with dependents with Apple Health Care coverage

	January 2019	April 2019
Number of Employed Non-Clients	8	9
Number Employed 0-91 Days with Firm	0	0
Number Employed 92-365 Days with Firm	1	1
Number Employed 366+ Days with Firm	7	8
Associated Apple Health Care Clients	10	12
Family Medical/Pregnant Women	0	0
Children's Medical and SCHIP	10	12
New Adult	0	0
Persons with Disabilities	0	0
Other Coverage	0	0
Monthly Medical and MH Expenditures - All Funds	\$1,822	\$2,188
General Fund-Federal	\$937	\$1,120
General Fund-State and Other Sources	\$885	\$1,068

## **TOTAL**

	January 2019	April 2019
Number of Employed Clients/Non-Clients	25	28
Number Employed 0-91 Days with Firm	1	2
Number Employed 92-365 Days with Firm	7	10
Number Employed 366+ Days with Firm	17	16
Associated Apple Health Care Clients	63	69
Family Medical/Pregnant Women	6	8
Children's Medical and SCHIP	41	44
New Adult	16	17
Persons with Disabilities	0	0
Other Coverage	0	0
Monthly Medical and MH Expenditures - All Funds	\$17,450	\$19,358
General Fund-Federal	\$12,220	\$13,391
General Fund-State and Other Sources	\$5,230	\$5,967

### 838. CAMBRIDGE MANAGEMENT

### Clients and non-clients with dependents with Apple Health Care coverage, by type of coverage

Associated Apple Health Care clients and estimated medical and mental health expenditures PREPARED BY: DSHS Research and Data Analysis Division, September 2019

### Employed Apple Health Care (AHC) clients and their AHC-covered dependents

	January 2019	April 2019
Number of Employed Clients	12	14
Number Employed 0-91 Days with Firm	0	2
Number Employed 92-365 Days with Firm	4	2
Number Employed 366+ Days with Firm	8	10
Associated Apple Health Care Clients	24	31
Family Medical/Pregnant Women	1	1
Children's Medical and SCHIP	13	17
New Adult	10	13
Persons with Disabilities	0	0
Other Coverage	0	0
Monthly Medical and MH Expenditures - All Funds	\$7,352	\$9,440
General Fund-Federal	\$5,844	\$7,539
General Fund-State and Other Sources	\$1,508	\$1,901

# Non-client individuals with dependents with Apple Health Care coverage

	January 2019	April 2019
Number of Employed Non-Clients	14	13
Number Employed 0-91 Days with Firm	0	0
Number Employed 92-365 Days with Firm	2	1
Number Employed 366+ Days with Firm	12	12
Associated Apple Health Care Clients	23	21
Family Medical/Pregnant Women	0	0
Children's Medical and SCHIP	21	19
New Adult	2	2
Persons with Disabilities	0	0
Other Coverage	0	0
Monthly Medical and MH Expenditures - All Funds	\$4,740	\$4,374
General Fund-Federal	\$2,830	\$2,647
General Fund-State and Other Sources	\$1,910	\$1,727

## **TOTAL**

	January 2019	April 2019
Number of Employed Clients/Non-Clients	26	27
Number Employed 0-91 Days with Firm	0	2
Number Employed 92-365 Days with Firm	6	3
Number Employed 366+ Days with Firm	20	22
Associated Apple Health Care Clients	47	52
Family Medical/Pregnant Women	1	1
Children's Medical and SCHIP	34	36
New Adult	12	15
Persons with Disabilities	0	0
Other Coverage	0	0
Monthly Medical and MH Expenditures - All Funds	\$12,092	\$13,813
General Fund-Federal	\$8,674	\$10,185
General Fund-State and Other Sources	\$3,418	\$3,628

#### 838. CAREER PATH SERVICES

### Clients and non-clients with dependents with Apple Health Care coverage, by type of coverage

Associated Apple Health Care clients and estimated medical and mental health expenditures PREPARED BY: DSHS Research and Data Analysis Division, September 2019

## Employed Apple Health Care (AHC) clients and their AHC-covered dependents

	January 2019	April 2019
Number of Employed Clients	19	16
Number Employed 0-91 Days with Firm	11	9
Number Employed 92-365 Days with Firm	7	6
Number Employed 366+ Days with Firm	1	1
Associated Apple Health Care Clients	50	48
Family Medical/Pregnant Women	17	15
Children's Medical and SCHIP	29	30
New Adult	4	3
Persons with Disabilities	0	0
Other Coverage	0	0
Monthly Medical and MH Expenditures - All Funds	\$14,833	\$13,656
General Fund-Federal	\$8,284	\$7,479
General Fund-State and Other Sources	\$6,549	\$6,178

# Non-client individuals with dependents with Apple Health Care coverage

	January 2019	April 2019
Number of Employed Non-Clients	9	9
Number Employed 0-91 Days with Firm	1	0
Number Employed 92-365 Days with Firm	1	1
Number Employed 366+ Days with Firm	7	8
Associated Apple Health Care Clients	17	16
Family Medical/Pregnant Women	0	0
Children's Medical and SCHIP	17	16
New Adult	0	0
Persons with Disabilities	0	0
Other Coverage	0	0
Monthly Medical and MH Expenditures - All Funds	\$3,038	\$2,865
General Fund-Federal	\$1,728	\$1,615
General Fund-State and Other Sources	\$1,311	\$1,250

## **TOTAL**

	January 2019	April 2019
Number of Employed Clients/Non-Clients	28	25
Number Employed 0-91 Days with Firm	12	9
Number Employed 92-365 Days with Firm	8	7
Number Employed 366+ Days with Firm	8	9
Associated Apple Health Care Clients	67	64
Family Medical/Pregnant Women	17	15
Children's Medical and SCHIP	46	46
New Adult	4	3
Persons with Disabilities	0	0
Other Coverage	0	0
Monthly Medical and MH Expenditures - All Funds	\$17,871	\$16,521
General Fund-Federal	\$10,011	\$9,093
General Fund-State and Other Sources	\$7,860	\$7,428

#### 838. CHELAN COUNTY

### Clients and non-clients with dependents with Apple Health Care coverage, by type of coverage

Associated Apple Health Care clients and estimated medical and mental health expenditures PREPARED BY: DSHS Research and Data Analysis Division, September 2019

### Employed Apple Health Care (AHC) clients and their AHC-covered dependents


	January 2019	April 2019
Number of Employed Clients	9	9
Number Employed 0-91 Days with Firm	0	0
Number Employed 92-365 Days with Firm	2	2
Number Employed 366+ Days with Firm	7	7
Associated Apple Health Care Clients	23	24
Family Medical/Pregnant Women	3	3
Children's Medical and SCHIP	12	13
New Adult	8	8
Persons with Disabilities	0	0
Other Coverage	0	0
Monthly Medical and MH Expenditures - All Funds	\$7,173	\$7,356
General Fund-Federal	\$5,321	\$5,413
General Fund-State and Other Sources	\$1,852	\$1,943

# Non-client individuals with dependents with Apple Health Care coverage

	January 2019	April 2019
Number of Employed Non-Clients	17	18
Number Employed 0-91 Days with Firm	0	1
Number Employed 92-365 Days with Firm	0	0
Number Employed 366+ Days with Firm	17	17
Associated Apple Health Care Clients	38	37
Family Medical/Pregnant Women	2	1
Children's Medical and SCHIP	36	34
New Adult	0	1
Persons with Disabilities	0	1
Other Coverage	0	0
Monthly Medical and MH Expenditures - All Funds	\$7,332	\$7,489
General Fund-Federal	\$4,135	\$4,431
General Fund-State and Other Sources	\$3,197	\$3,059

## **TOTAL**

	January 2019	April 2019
Number of Employed Clients/Non-Clients	26	27
Number Employed 0-91 Days with Firm	0	1
Number Employed 92-365 Days with Firm	2	2
Number Employed 366+ Days with Firm	24	24
Associated Apple Health Care Clients	61	61
Family Medical/Pregnant Women	5	4
Children's Medical and SCHIP	48	47
New Adult	8	9
Persons with Disabilities	0	1
Other Coverage	0	0
Monthly Medical and MH Expenditures - All Funds	\$14,505	\$14,845
General Fund-Federal	\$9,456	\$9,843
General Fund-State and Other Sources	\$5,049	\$5,002





#### 838. CITY OF YAKIMA

### Clients and non-clients with dependents with Apple Health Care coverage, by type of coverage

Associated Apple Health Care clients and estimated medical and mental health expenditures PREPARED BY: DSHS Research and Data Analysis Division, September 2019

## Employed Apple Health Care (AHC) clients and their AHC-covered dependents

	January 2019	April 2019
Number of Employed Clients	12	12
Number Employed 0-91 Days with Firm	0	0
Number Employed 92-365 Days with Firm	4	2
Number Employed 366+ Days with Firm	8	10
Associated Apple Health Care Clients	23	24
Family Medical/Pregnant Women	6	7
Children's Medical and SCHIP	11	12
New Adult	6	5
Persons with Disabilities	0	0
Other Coverage	0	0
Monthly Medical and MH Expenditures - All Funds	\$7,448	\$7,633
General Fund-Federal	\$5,025	\$4,901
General Fund-State and Other Sources	\$2,423	\$2,732

# Non-client individuals with dependents with Apple Health Care coverage

	January 2019	April 2019
Number of Employed Non-Clients	14	15
Number Employed 0-91 Days with Firm	0	0
Number Employed 92-365 Days with Firm	0	1
Number Employed 366+ Days with Firm	14	14
Associated Apple Health Care Clients	29	31
Family Medical/Pregnant Women	0	0
Children's Medical and SCHIP	29	31
New Adult	0	0
Persons with Disabilities	0	0
Other Coverage	0	0
Monthly Medical and MH Expenditures - All Funds	\$5,245	\$5,640
General Fund-Federal	\$2,805	\$2,924
General Fund-State and Other Sources	\$2,440	\$2,716

## **TOTAL**

	January 2019	April 2019
Number of Employed Clients/Non-Clients	26	27
Number Employed 0-91 Days with Firm	0	0
Number Employed 92-365 Days with Firm	4	3
Number Employed 366+ Days with Firm	22	24
Associated Apple Health Care Clients	52	55
Family Medical/Pregnant Women	6	7
Children's Medical and SCHIP	40	43
New Adult	6	5
Persons with Disabilities	0	0
Other Coverage	0	0
Monthly Medical and MH Expenditures - All Funds	\$12,693	\$13,273
General Fund-Federal	\$7,830	\$7,825
General Fund-State and Other Sources	\$4,863	\$5,448

#### 838. COAST REAL ESTATE

## Clients and non-clients with dependents with Apple Health Care coverage, by type of coverage

Associated Apple Health Care clients and estimated medical and mental health expenditures PREPARED BY: DSHS Research and Data Analysis Division, September 2019

## Employed Apple Health Care (AHC) clients and their AHC-covered dependents

	January 2019	April 2019
Number of Employed Clients	14	14
Number Employed 0-91 Days with Firm	1	0
Number Employed 92-365 Days with Firm	1	2
Number Employed 366+ Days with Firm	12	12
Associated Apple Health Care Clients	40	41
Family Medical/Pregnant Women	10	9
Children's Medical and SCHIP	23	25
New Adult	6	6
Persons with Disabilities	0	0
Other Coverage	1	1
Monthly Medical and MH Expenditures - All Funds	\$11,814	\$11,726
General Fund-Federal	\$7,137	\$7,094
General Fund-State and Other Sources	\$4,677	\$4,633

# Non-client individuals with dependents with Apple Health Care coverage

	January 2019	April 2019
Number of Employed Non-Clients	15	10
Number Employed 0-91 Days with Firm	0	0
Number Employed 92-365 Days with Firm	0	0
Number Employed 366+ Days with Firm	15	10
Associated Apple Health Care Clients	25	15
Family Medical/Pregnant Women	1	0
Children's Medical and SCHIP	24	15
New Adult	0	0
Persons with Disabilities	0	0
Other Coverage	0	0
Monthly Medical and MH Expenditures - All Funds	\$4,840	\$2,738
General Fund-Federal	\$2,446	\$1,395
General Fund-State and Other Sources	\$2,394	\$1,343

## **TOTAL**

	January 2019	April 2019
Number of Employed Clients/Non-Clients	29	24
Number Employed 0-91 Days with Firm	1	0
Number Employed 92-365 Days with Firm	1	2
Number Employed 366+ Days with Firm	27	22
Associated Apple Health Care Clients	65	56
Family Medical/Pregnant Women	11	9
Children's Medical and SCHIP	47	40
New Adult	6	6
Persons with Disabilities	0	0
Other Coverage	1	1
Monthly Medical and MH Expenditures - All Funds	\$16,654	\$14,464
General Fund-Federal	\$9,583	\$8,488
General Fund-State and Other Sources	\$7,071	\$5,976

#### 838. COAST SEAFOODS

### Clients and non-clients with dependents with Apple Health Care coverage, by type of coverage

Associated Apple Health Care clients and estimated medical and mental health expenditures PREPARED BY: DSHS Research and Data Analysis Division, September 2019

## Employed Apple Health Care (AHC) clients and their AHC-covered dependents


	January 2019	April 2019
Number of Employed Clients	11	10
Number Employed 0-91 Days with Firm	2	1
Number Employed 92-365 Days with Firm	1	2
Number Employed 366+ Days with Firm	8	7
Associated Apple Health Care Clients	23	24
Family Medical/Pregnant Women	1	1
Children's Medical and SCHIP	12	13
New Adult	10	10
Persons with Disabilities	0	0
Other Coverage	0	0
Monthly Medical and MH Expenditures - All Funds	\$7,169	\$7,352
General Fund-Federal	\$5,753	\$5,844
General Fund-State and Other Sources	\$1,416	\$1,508

# Non-client individuals with dependents with Apple Health Care coverage

	January 2019	April 2019
Number of Employed Non-Clients	16	16
Number Employed 0-91 Days with Firm	0	0
Number Employed 92-365 Days with Firm	0	0
Number Employed 366+ Days with Firm	16	16
Associated Apple Health Care Clients	34	34
Family Medical/Pregnant Women	0	0
Children's Medical and SCHIP	33	33
New Adult	1	1
Persons with Disabilities	0	0
Other Coverage	0	0
Monthly Medical and MH Expenditures - All Funds	\$6,426	\$6,426
General Fund-Federal	\$3,451	\$3,451
General Fund-State and Other Sources	\$2,975	\$2,975

## **TOTAL**

	January 2019	April 2019
Number of Employed Clients/Non-Clients	27	26
Number Employed 0-91 Days with Firm	2	1
Number Employed 92-365 Days with Firm	1	2
Number Employed 366+ Days with Firm	24	23
Associated Apple Health Care Clients	57	58
Family Medical/Pregnant Women	1	1
Children's Medical and SCHIP	45	46
New Adult	11	11
Persons with Disabilities	0	0
Other Coverage	0	0
Monthly Medical and MH Expenditures - All Funds	\$13,594	\$13,778
General Fund-Federal	\$9,204	\$9,295
General Fund-State and Other Sources	\$4,391	\$4,482





#### 838. HUMANE SOCIETY

### Clients and non-clients with dependents with Apple Health Care coverage, by type of coverage

Associated Apple Health Care clients and estimated medical and mental health expenditures PREPARED BY: DSHS Research and Data Analysis Division, September 2019

## Employed Apple Health Care (AHC) clients and their AHC-covered dependents

	January 2019	April 2019
Number of Employed Clients	21	22
Number Employed 0-91 Days with Firm	5	4
Number Employed 92-365 Days with Firm	5	6
Number Employed 366+ Days with Firm	11	12
Associated Apple Health Care Clients	41	48
Family Medical/Pregnant Women	11	15
Children's Medical and SCHIP	19	24
New Adult	11	9
Persons with Disabilities	0	0
Other Coverage	0	0
Monthly Medical and MH Expenditures - All Funds	\$13,441	\$15,268
General Fund-Federal	\$9,105	\$9,585
General Fund-State and Other Sources	\$4,335	\$5,683

# Non-client individuals with dependents with Apple Health Care coverage

	January 2019	April 2019
Number of Employed Non-Clients	5	5
Number Employed 0-91 Days with Firm	0	0
Number Employed 92-365 Days with Firm	0	0
Number Employed 366+ Days with Firm	5	5
Associated Apple Health Care Clients	8	8
Family Medical/Pregnant Women	0	0
Children's Medical and SCHIP	7	7
New Adult	1	1
Persons with Disabilities	0	0
Other Coverage	0	0
Monthly Medical and MH Expenditures - All Funds	\$1,734	\$1,734
General Fund-Federal	\$1,084	\$1,084
General Fund-State and Other Sources	\$650	\$650

## **TOTAL**

	January 2019	April 2019
Number of Employed Clients/Non-Clients	26	27
Number Employed 0-91 Days with Firm	5	4
Number Employed 92-365 Days with Firm	5	6
Number Employed 366+ Days with Firm	16	17
Associated Apple Health Care Clients	49	56
Family Medical/Pregnant Women	11	15
Children's Medical and SCHIP	26	31
New Adult	12	10
Persons with Disabilities	0	0
Other Coverage	0	0
Monthly Medical and MH Expenditures - All Funds	\$15,174	\$17,002
General Fund-Federal	\$10,189	\$10,669
General Fund-State and Other Sources	\$4,985	\$6,333

#### 838. JOHN I HAAS INC

### Clients and non-clients with dependents with Apple Health Care coverage, by type of coverage

Associated Apple Health Care clients and estimated medical and mental health expenditures PREPARED BY: DSHS Research and Data Analysis Division, September 2019

### Employed Apple Health Care (AHC) clients and their AHC-covered dependents


	January 2019	April 2019
Number of Employed Clients	7	10
Number Employed 0-91 Days with Firm	0	2
Number Employed 92-365 Days with Firm	2	1
Number Employed 366+ Days with Firm	5	7
Associated Apple Health Care Clients	10	24
Family Medical/Pregnant Women	0	2
Children's Medical and SCHIP	2	11
New Adult	8	11
Persons with Disabilities	0	0
Other Coverage	0	0
Monthly Medical and MH Expenditures - All Funds	\$3,980	\$7,891
General Fund-Federal	\$3,725	\$6,331
General Fund-State and Other Sources	\$255	\$1,560

# Non-client individuals with dependents with Apple Health Care coverage

	January 2019	April 2019
Number of Employed Non-Clients	18	18
Number Employed 0-91 Days with Firm	1	2
Number Employed 92-365 Days with Firm	2	1
Number Employed 366+ Days with Firm	15	15
Associated Apple Health Care Clients	33	38
Family Medical/Pregnant Women	0	1
Children's Medical and SCHIP	32	37
New Adult	1	0
Persons with Disabilities	0	0
Other Coverage	0	0
Monthly Medical and MH Expenditures - All Funds	\$6,215	\$7,119
General Fund-Federal	\$3,424	\$3,524
General Fund-State and Other Sources	\$2,791	\$3,595

## **TOTAL**

	January 2019	April 2019
Number of Employed Clients/Non-Clients	25	28
Number Employed 0-91 Days with Firm	1	4
Number Employed 92-365 Days with Firm	4	2
Number Employed 366+ Days with Firm	20	22
Associated Apple Health Care Clients	43	62
Family Medical/Pregnant Women	0	3
Children's Medical and SCHIP	34	48
New Adult	9	11
Persons with Disabilities	0	0
Other Coverage	0	0
Monthly Medical and MH Expenditures - All Funds	\$10,195	\$15,010
General Fund-Federal	\$7,148	\$9,855
General Fund-State and Other Sources	\$3,046	\$5,155





#### 838. KENNEWICK GENERAL HOSPITAL

### Clients and non-clients with dependents with Apple Health Care coverage, by type of coverage

Associated Apple Health Care clients and estimated medical and mental health expenditures PREPARED BY: DSHS Research and Data Analysis Division, September 2019

### Employed Apple Health Care (AHC) clients and their AHC-covered dependents

	January 2019	April 2019
Number of Employed Clients	11	11
Number Employed 0-91 Days with Firm	0	0
Number Employed 92-365 Days with Firm	0	1
Number Employed 366+ Days with Firm	11	10
Associated Apple Health Care Clients	35	32
Family Medical/Pregnant Women	0	0
Children's Medical and SCHIP	23	20
New Adult	12	12
Persons with Disabilities	0	0
Other Coverage	0	0
Monthly Medical and MH Expenditures - All Funds	\$9,633	\$9,083
General Fund-Federal	\$7,418	\$7,144
General Fund-State and Other Sources	\$2,214	\$1,940

# Non-client individuals with dependents with Apple Health Care coverage

	January 2019	April 2019
Number of Employed Non-Clients	17	14
Number Employed 0-91 Days with Firm	0	0
Number Employed 92-365 Days with Firm	0	0
Number Employed 366+ Days with Firm	17	14
Associated Apple Health Care Clients	27	22
Family Medical/Pregnant Women	0	0
Children's Medical and SCHIP	27	22
New Adult	0	0
Persons with Disabilities	0	0
Other Coverage	0	0
Monthly Medical and MH Expenditures - All Funds	\$4,832	\$3,926
General Fund-Federal	\$2,729	\$2,250
General Fund-State and Other Sources	\$2,103	\$1,676

## **TOTAL**

	January 2019	April 2019
Number of Employed Clients/Non-Clients	28	25
Number Employed 0-91 Days with Firm	0	0
Number Employed 92-365 Days with Firm	0	1
Number Employed 366+ Days with Firm	28	24
Associated Apple Health Care Clients	62	54
Family Medical/Pregnant Women	0	0
Children's Medical and SCHIP	50	42
New Adult	12	12
Persons with Disabilities	0	0
Other Coverage	0	0
Monthly Medical and MH Expenditures - All Funds	\$14,465	\$13,009
General Fund-Federal	\$10,147	\$9,393
General Fund-State and Other Sources	\$4,318	\$3,616

#### 838. POSTAL EXPRESS

### Clients and non-clients with dependents with Apple Health Care coverage, by type of coverage

Associated Apple Health Care clients and estimated medical and mental health expenditures PREPARED BY: DSHS Research and Data Analysis Division, September 2019

## Employed Apple Health Care (AHC) clients and their AHC-covered dependents

	January 2019	April 2019
Number of Employed Clients	12	13
Number Employed 0-91 Days with Firm	1	0
Number Employed 92-365 Days with Firm	0	3
Number Employed 366+ Days with Firm	11	10
Associated Apple Health Care Clients	43	39
Family Medical/Pregnant Women	3	0
Children's Medical and SCHIP	24	21
New Adult	16	18
Persons with Disabilities	0	0
Other Coverage	0	0
Monthly Medical and MH Expenditures - All Funds	\$12,984	\$11,977
General Fund-Federal	\$9,961	\$9,891
General Fund-State and Other Sources	\$3,023	\$2,086

# Non-client individuals with dependents with Apple Health Care coverage

	January 2019	April 2019
Number of Employed Non-Clients	14	14
Number Employed 0-91 Days with Firm	0	0
Number Employed 92-365 Days with Firm	1	0
Number Employed 366+ Days with Firm	13	14
Associated Apple Health Care Clients	20	21
Family Medical/Pregnant Women	1	1
Children's Medical and SCHIP	18	19
New Adult	1	1
Persons with Disabilities	0	0
Other Coverage	0	0
Monthly Medical and MH Expenditures - All Funds	\$4,146	\$4,338
General Fund-Federal	\$2,446	\$2,516
General Fund-State and Other Sources	\$1,700	\$1,822

## **TOTAL**

	January 2019	April 2019
Number of Employed Clients/Non-Clients	26	27
Number Employed 0-91 Days with Firm	1	0
Number Employed 92-365 Days with Firm	1	3
Number Employed 366+ Days with Firm	24	24
Associated Apple Health Care Clients	63	60
Family Medical/Pregnant Women	4	1
Children's Medical and SCHIP	42	40
New Adult	17	19
Persons with Disabilities	0	0
Other Coverage	0	0
Monthly Medical and MH Expenditures - All Funds	\$17,130	\$16,315
General Fund-Federal	\$12,407	\$12,408
General Fund-State and Other Sources	\$4,723	\$3,908

#### 838. THE ROCK

### Clients and non-clients with dependents with Apple Health Care coverage, by type of coverage

Associated Apple Health Care clients and estimated medical and mental health expenditures PREPARED BY: DSHS Research and Data Analysis Division, September 2019

### Employed Apple Health Care (AHC) clients and their AHC-covered dependents


	January 2019	April 2019
Number of Employed Clients	15	18
Number Employed 0-91 Days with Firm	1	2
Number Employed 92-365 Days with Firm	3	3
Number Employed 366+ Days with Firm	11	13
Associated Apple Health Care Clients	28	35
Family Medical/Pregnant Women	3	1
Children's Medical and SCHIP	13	17
New Adult	11	16
Persons with Disabilities	1	1
Other Coverage	0	0
Monthly Medical and MH Expenditures - All Funds	\$9,598	\$11,682
General Fund-Federal	\$7,184	\$9,310
General Fund-State and Other Sources	\$2,414	\$2,372

# Non-client individuals with dependents with Apple Health Care coverage

	January 2019	April 2019
Number of Employed Non-Clients	11	9
Number Employed 0-91 Days with Firm	0	1
Number Employed 92-365 Days with Firm	0	0
Number Employed 366+ Days with Firm	11	8
Associated Apple Health Care Clients	23	17
Family Medical/Pregnant Women	0	0
Children's Medical and SCHIP	23	17
New Adult	0	0
Persons with Disabilities	0	0
Other Coverage	0	0
Monthly Medical and MH Expenditures - All Funds	\$4,203	\$3,113
General Fund-Federal	\$2,127	\$1,557
General Fund-State and Other Sources	\$2,075	\$1,557

## **TOTAL**

	January 2019	April 2019
Number of Employed Clients/Non-Clients	26	27
Number Employed 0-91 Days with Firm	1	3
Number Employed 92-365 Days with Firm	3	3
Number Employed 366+ Days with Firm	22	21
Associated Apple Health Care Clients	51	52
Family Medical/Pregnant Women	3	1
Children's Medical and SCHIP	36	34
New Adult	11	16
Persons with Disabilities	1	1
Other Coverage	0	0
Monthly Medical and MH Expenditures - All Funds	\$13,801	\$14,795
General Fund-Federal	\$9,312	\$10,867
General Fund-State and Other Sources	\$4,489	\$3,928





#### 838. US DEPT OF VETERANS AFFAIRS

### Clients and non-clients with dependents with Apple Health Care coverage, by type of coverage

Associated Apple Health Care clients and estimated medical and mental health expenditures PREPARED BY: DSHS Research and Data Analysis Division, September 2019

### Employed Apple Health Care (AHC) clients and their AHC-covered dependents


	January 2019	April 2019
Number of Employed Clients	10	12
Number Employed 0-91 Days with Firm	0	1
Number Employed 92-365 Days with Firm	4	4
Number Employed 366+ Days with Firm	6	7
Associated Apple Health Care Clients	23	33
Family Medical/Pregnant Women	4	5
Children's Medical and SCHIP	11	18
New Adult	8	10
Persons with Disabilities	0	0
Other Coverage	0	0
Monthly Medical and MH Expenditures - All Funds	\$7,444	\$10,083
General Fund-Federal	\$5,456	\$7,210
General Fund-State and Other Sources	\$1,987	\$2,873

# Non-client individuals with dependents with Apple Health Care coverage

	January 2019	April 2019
Number of Employed Non-Clients	15	16
Number Employed 0-91 Days with Firm	0	0
Number Employed 92-365 Days with Firm	1	1
Number Employed 366+ Days with Firm	14	15
Associated Apple Health Care Clients	30	31
Family Medical/Pregnant Women	0	0
Children's Medical and SCHIP	28	29
New Adult	2	2
Persons with Disabilities	0	0
Other Coverage	0	0
Monthly Medical and MH Expenditures - All Funds	\$6,022	\$6,196
General Fund-Federal	\$3,471	\$3,584
General Fund-State and Other Sources	\$2,551	\$2,612

## **TOTAL**

	January 2019	April 2019
Number of Employed Clients/Non-Clients	25	28
Number Employed 0-91 Days with Firm	0	1
Number Employed 92-365 Days with Firm	5	5
Number Employed 366+ Days with Firm	20	22
Associated Apple Health Care Clients	53	64
Family Medical/Pregnant Women	4	5
Children's Medical and SCHIP	39	47
New Adult	10	12
Persons with Disabilities	0	0
Other Coverage	0	0
Monthly Medical and MH Expenditures - All Funds	\$13,465	\$16,278
General Fund-Federal	\$8,927	\$10,793
General Fund-State and Other Sources	\$4,538	\$5,485



#### **851. FRANZ BAKERY**

### Clients and non-clients with dependents with Apple Health Care coverage, by type of coverage

Associated Apple Health Care clients and estimated medical and mental health expenditures PREPARED BY: DSHS Research and Data Analysis Division, September 2019

## Employed Apple Health Care (AHC) clients and their AHC-covered dependents

	January 2019	April 2019
Number of Employed Clients	17	15
Number Employed 0-91 Days with Firm	3	2
Number Employed 92-365 Days with Firm	4	5
Number Employed 366+ Days with Firm	10	8
Associated Apple Health Care Clients	61	55
Family Medical/Pregnant Women	5	6
Children's Medical and SCHIP	38	35
New Adult	18	14
Persons with Disabilities	0	0
Other Coverage	0	0
Monthly Medical and MH Expenditures - All Funds	\$17,318	\$15,457
General Fund-Federal	\$12,505	\$10,764
General Fund-State and Other Sources	\$4,813	\$4,693

# Non-client individuals with dependents with Apple Health Care coverage

	January 2019	April 2019
Number of Employed Non-Clients	10	10
Number Employed 0-91 Days with Firm	1	0
Number Employed 92-365 Days with Firm	1	2
Number Employed 366+ Days with Firm	8	8
Associated Apple Health Care Clients	22	25
Family Medical/Pregnant Women	3	3
Children's Medical and SCHIP	18	22
New Adult	0	0
Persons with Disabilities	1	0
Other Coverage	0	0
Monthly Medical and MH Expenditures - All Funds	\$5,507	\$5,340
General Fund-Federal	\$2,858	\$2,639
General Fund-State and Other Sources	\$2,649	\$2,701

## **TOTAL**

	January 2019	April 2019
Number of Employed Clients/Non-Clients	27	25
Number Employed 0-91 Days with Firm	4	2
Number Employed 92-365 Days with Firm	5	7
Number Employed 366+ Days with Firm	18	16
Associated Apple Health Care Clients	83	80
Family Medical/Pregnant Women	8	9
Children's Medical and SCHIP	56	57
New Adult	18	14
Persons with Disabilities	1	0
Other Coverage	0	0
Monthly Medical and MH Expenditures - All Funds	\$22,825	\$20,797
General Fund-Federal	\$15,363	\$13,403
General Fund-State and Other Sources	\$7,462	\$7,393

#### **851. YAKIMA VALLEY ORCHARDS**

### Clients and non-clients with dependents with Apple Health Care coverage, by type of coverage

Associated Apple Health Care clients and estimated medical and mental health expenditures PREPARED BY: DSHS Research and Data Analysis Division, September 2019

### Employed Apple Health Care (AHC) clients and their AHC-covered dependents

	January 2019	April 2019
Number of Employed Clients	1	1
Number Employed 0-91 Days with Firm	0	0
Number Employed 92-365 Days with Firm	0	0
Number Employed 366+ Days with Firm	1	1
Associated Apple Health Care Clients	3	3
Family Medical/Pregnant Women	0	0
Children's Medical and SCHIP	1	1
New Adult	2	2
Persons with Disabilities	0	0
Other Coverage	0	0
Monthly Medical and MH Expenditures - All Funds	\$1,087	\$1,087
General Fund-Federal	\$977	\$977
General Fund-State and Other Sources	\$110	\$110

# Non-client individuals with dependents with Apple Health Care coverage

	January 2019	April 2019
Number of Employed Non-Clients	26	24
Number Employed 0-91 Days with Firm	0	0
Number Employed 92-365 Days with Firm	0	0
Number Employed 366+ Days with Firm	26	24
Associated Apple Health Care Clients	53	49
Family Medical/Pregnant Women	0	0
Children's Medical and SCHIP	52	48
New Adult	1	1
Persons with Disabilities	0	0
Other Coverage	0	0
Monthly Medical and MH Expenditures - All Funds	\$9,905	\$9,192
General Fund-Federal	\$5,191	\$4,782
General Fund-State and Other Sources	\$4,714	\$4,410

## **TOTAL**

	January 2019	April 2019
Number of Employed Clients/Non-Clients	27	25
Number Employed 0-91 Days with Firm	0	0
Number Employed 92-365 Days with Firm	0	0
Number Employed 366+ Days with Firm	27	25
Associated Apple Health Care Clients	56	52
Family Medical/Pregnant Women	0	0
Children's Medical and SCHIP	53	49
New Adult	3	3
Persons with Disabilities	0	0
Other Coverage	0	0
Monthly Medical and MH Expenditures - All Funds	\$10,992	\$10,278
General Fund-Federal	\$6,168	\$5,759
General Fund-State and Other Sources	\$4,824	\$4,519

#### **853. CASHMERE VALLEY BANK**

### Clients and non-clients with dependents with Apple Health Care coverage, by type of coverage

Associated Apple Health Care clients and estimated medical and mental health expenditures PREPARED BY: DSHS Research and Data Analysis Division, September 2019

### Employed Apple Health Care (AHC) clients and their AHC-covered dependents

	January 2019	April 2019
Number of Employed Clients	4	4
Number Employed 0-91 Days with Firm	0	1
Number Employed 92-365 Days with Firm	0	0
Number Employed 366+ Days with Firm	4	3
Associated Apple Health Care Clients	11	9
Family Medical/Pregnant Women	1	1
Children's Medical and SCHIP	7	5
New Adult	3	3
Persons with Disabilities	0	0
Other Coverage	0	0
Monthly Medical and MH Expenditures - All Funds	\$3,091	\$2,725
General Fund-Federal	\$2,196	\$2,013
General Fund-State and Other Sources	\$895	\$712

# Non-client individuals with dependents with Apple Health Care coverage

	January 2019	April 2019
Number of Employed Non-Clients	22	21
Number Employed 0-91 Days with Firm	0	0
Number Employed 92-365 Days with Firm	0	0
Number Employed 366+ Days with Firm	22	21
Associated Apple Health Care Clients	39	38
Family Medical/Pregnant Women	0	0
Children's Medical and SCHIP	38	37
New Adult	1	1
Persons with Disabilities	0	0
Other Coverage	0	0
Monthly Medical and MH Expenditures - All Funds	\$7,298	\$7,115
General Fund-Federal	\$4,179	\$4,087
General Fund-State and Other Sources	\$3,120	\$3,028

## **TOTAL**

	January 2019	April 2019
Number of Employed Clients/Non-Clients	26	25
Number Employed 0-91 Days with Firm	0	1
Number Employed 92-365 Days with Firm	0	0
Number Employed 366+ Days with Firm	26	24
Associated Apple Health Care Clients	50	47
Family Medical/Pregnant Women	1	1
Children's Medical and SCHIP	45	42
New Adult	4	4
Persons with Disabilities	0	0
Other Coverage	0	0
Monthly Medical and MH Expenditures - All Funds	\$10,389	\$9,840
General Fund-Federal	\$6,375	\$6,100
General Fund-State and Other Sources	\$4,015	\$3,740

#### 853. FRONTIER BEHAVIORAL HEALTH

### Clients and non-clients with dependents with Apple Health Care coverage, by type of coverage

Associated Apple Health Care clients and estimated medical and mental health expenditures PREPARED BY: DSHS Research and Data Analysis Division, September 2019

### Employed Apple Health Care (AHC) clients and their AHC-covered dependents

	January 2019	April 2019
Number of Employed Clients	12	10
Number Employed 0-91 Days with Firm	1	1
Number Employed 92-365 Days with Firm	3	3
Number Employed 366+ Days with Firm	8	6
Associated Apple Health Care Clients	29	23
Family Medical/Pregnant Women	6	5
Children's Medical and SCHIP	14	11
New Adult	7	6
Persons with Disabilities	2	1
Other Coverage	0	0
Monthly Medical and MH Expenditures - All Funds	\$9,612	\$7,881
General Fund-Federal	\$6,350	\$5,241
General Fund-State and Other Sources	\$3,262	\$2,640

# Non-client individuals with dependents with Apple Health Care coverage

	January 2019	April 2019
Number of Employed Non-Clients	13	16
Number Employed 0-91 Days with Firm	1	1
Number Employed 92-365 Days with Firm	2	2
Number Employed 366+ Days with Firm	10	13
Associated Apple Health Care Clients	22	27
Family Medical/Pregnant Women	0	0
Children's Medical and SCHIP	21	26
New Adult	1	1
Persons with Disabilities	0	0
Other Coverage	0	0
Monthly Medical and MH Expenditures - All Funds	\$4,279	\$5,194
General Fund-Federal	\$2,408	\$2,866
General Fund-State and Other Sources	\$1,870	\$2,328

## **TOTAL**

	January 2019	April 2019
Number of Employed Clients/Non-Clients	25	26
Number Employed 0-91 Days with Firm	2	2
Number Employed 92-365 Days with Firm	5	5
Number Employed 366+ Days with Firm	18	19
Associated Apple Health Care Clients	51	50
Family Medical/Pregnant Women	6	5
Children's Medical and SCHIP	35	37
New Adult	8	7
Persons with Disabilities	2	1
Other Coverage	0	0
Monthly Medical and MH Expenditures - All Funds	\$13,891	\$13,075
General Fund-Federal	\$8,758	\$8,108
General Fund-State and Other Sources	\$5,132	\$4,968

#### **853. GARDEN VILLAGE**

### Clients and non-clients with dependents with Apple Health Care coverage, by type of coverage

Associated Apple Health Care clients and estimated medical and mental health expenditures PREPARED BY: DSHS Research and Data Analysis Division, September 2019

## Employed Apple Health Care (AHC) clients and their AHC-covered dependents

	January 2019	April 2019
Number of Employed Clients	15	15
Number Employed 0-91 Days with Firm	4	1
Number Employed 92-365 Days with Firm	3	4
Number Employed 366+ Days with Firm	8	10
Associated Apple Health Care Clients	48	46
Family Medical/Pregnant Women	8	6
Children's Medical and SCHIP	32	30
New Adult	8	10
Persons with Disabilities	0	0
Other Coverage	0	0
Monthly Medical and MH Expenditures - All Funds	\$13,105	\$12,734
General Fund-Federal	\$8,287	\$8,535
General Fund-State and Other Sources	\$4,818	\$4,199

# Non-client individuals with dependents with Apple Health Care coverage

	January 2019	April 2019
Number of Employed Non-Clients	11	10
Number Employed 0-91 Days with Firm	1	0
Number Employed 92-365 Days with Firm	0	1
Number Employed 366+ Days with Firm	10	9
Associated Apple Health Care Clients	22	20
Family Medical/Pregnant Women	0	0
Children's Medical and SCHIP	22	20
New Adult	0	0
Persons with Disabilities	0	0
Other Coverage	0	0
Monthly Medical and MH Expenditures - All Funds	\$4,010	\$3,644
General Fund-Federal	\$2,057	\$1,874
General Fund-State and Other Sources	\$1,953	\$1,770

## **TOTAL**

	January 2019	April 2019
Number of Employed Clients/Non-Clients	26	25
Number Employed 0-91 Days with Firm	5	1
Number Employed 92-365 Days with Firm	3	5
Number Employed 366+ Days with Firm	18	19
Associated Apple Health Care Clients	70	66
Family Medical/Pregnant Women	8	6
Children's Medical and SCHIP	54	50
New Adult	8	10
Persons with Disabilities	0	0
Other Coverage	0	0
Monthly Medical and MH Expenditures - All Funds	\$17,115	\$16,378
General Fund-Federal	\$10,344	\$10,409
General Fund-State and Other Sources	\$6,771	\$5,969

#### 853. HIGHGATE SENIOR LIVING

### Clients and non-clients with dependents with Apple Health Care coverage, by type of coverage

Associated Apple Health Care clients and estimated medical and mental health expenditures PREPARED BY: DSHS Research and Data Analysis Division, September 2019

### Employed Apple Health Care (AHC) clients and their AHC-covered dependents

	January 2019	April 2019
Number of Employed Clients	17	17
Number Employed 0-91 Days with Firm	2	0
Number Employed 92-365 Days with Firm	5	5
Number Employed 366+ Days with Firm	10	12
Associated Apple Health Care Clients	37	38
Family Medical/Pregnant Women	3	3
Children's Medical and SCHIP	20	22
New Adult	14	13
Persons with Disabilities	0	0
Other Coverage	0	0
Monthly Medical and MH Expenditures - All Funds	\$11,348	\$11,263
General Fund-Federal	\$8,710	\$8,450
General Fund-State and Other Sources	\$2,639	\$2,813

# Non-client individuals with dependents with Apple Health Care coverage

	January 2019	April 2019
Number of Employed Non-Clients	9	8
Number Employed 0-91 Days with Firm	0	0
Number Employed 92-365 Days with Firm	0	0
Number Employed 366+ Days with Firm	9	8
Associated Apple Health Care Clients	15	13
Family Medical/Pregnant Women	0	0
Children's Medical and SCHIP	13	11
New Adult	1	1
Persons with Disabilities	1	1
Other Coverage	0	0
Monthly Medical and MH Expenditures - All Funds	\$3,108	\$2,742
General Fund-Federal	\$1,797	\$1,614
General Fund-State and Other Sources	\$1,311	\$1,128

## **TOTAL**

	January 2019	April 2019
Number of Employed Clients/Non-Clients	26	25
Number Employed 0-91 Days with Firm	2	0
Number Employed 92-365 Days with Firm	5	5
Number Employed 366+ Days with Firm	19	20
Associated Apple Health Care Clients	52	51
Family Medical/Pregnant Women	3	3
Children's Medical and SCHIP	33	33
New Adult	15	14
Persons with Disabilities	1	1
Other Coverage	0	0
Monthly Medical and MH Expenditures - All Funds	\$14,457	\$14,005
General Fund-Federal	\$10,507	\$10,064
General Fund-State and Other Sources	\$3,950	\$3,941

#### **853. RURAL RESOURCES**

### Clients and non-clients with dependents with Apple Health Care coverage, by type of coverage

Associated Apple Health Care clients and estimated medical and mental health expenditures PREPARED BY: DSHS Research and Data Analysis Division, September 2019

## Employed Apple Health Care (AHC) clients and their AHC-covered dependents

	January 2019	April 2019
Number of Employed Clients	18	17
Number Employed 0-91 Days with Firm	2	7
Number Employed 92-365 Days with Firm	8	3
Number Employed 366+ Days with Firm	8	7
Associated Apple Health Care Clients	50	39
Family Medical/Pregnant Women	13	10
Children's Medical and SCHIP	27	21
New Adult	9	7
Persons with Disabilities	1	1
Other Coverage	0	0
Monthly Medical and MH Expenditures - All Funds	\$15,787	\$12,433
General Fund-Federal	\$9,871	\$7,734
General Fund-State and Other Sources	\$5,916	\$4,699

# Non-client individuals with dependents with Apple Health Care coverage

	January 2019	April 2019
Number of Employed Non-Clients	8	8
Number Employed 0-91 Days with Firm	0	0
Number Employed 92-365 Days with Firm	0	0
Number Employed 366+ Days with Firm	8	8
Associated Apple Health Care Clients	10	10
Family Medical/Pregnant Women	0	0
Children's Medical and SCHIP	8	9
New Adult	2	1
Persons with Disabilities	0	0
Other Coverage	0	0
Monthly Medical and MH Expenditures - All Funds	\$2,359	\$2,091
General Fund-Federal	\$1,639	\$1,288
General Fund-State and Other Sources	\$720	\$802

## **TOTAL**

	January 2019	April 2019
Number of Employed Clients/Non-Clients	26	25
Number Employed 0-91 Days with Firm	2	7
Number Employed 92-365 Days with Firm	8	3
Number Employed 366+ Days with Firm	16	15
Associated Apple Health Care Clients	60	49
Family Medical/Pregnant Women	13	10
Children's Medical and SCHIP	35	30
New Adult	11	8
Persons with Disabilities	1	1
Other Coverage	0	0
Monthly Medical and MH Expenditures - All Funds	\$18,147	\$14,524
General Fund-Federal	\$11,511	\$9,023
General Fund-State and Other Sources	\$6,636	\$5,501

#### **853. UNITED NATURAL FOODS**

### Clients and non-clients with dependents with Apple Health Care coverage, by type of coverage

Associated Apple Health Care clients and estimated medical and mental health expenditures PREPARED BY: DSHS Research and Data Analysis Division, September 2019

### Employed Apple Health Care (AHC) clients and their AHC-covered dependents

	January 2019	April 2019
Number of Employed Clients	12	14
Number Employed 0-91 Days with Firm	1	1
Number Employed 92-365 Days with Firm	8	10
Number Employed 366+ Days with Firm	3	3
Associated Apple Health Care Clients	39	47
Family Medical/Pregnant Women	8	10
Children's Medical and SCHIP	23	28
New Adult	8	9
Persons with Disabilities	0	0
Other Coverage	0	0
Monthly Medical and MH Expenditures - All Funds	\$11,456	\$13,731
General Fund-Federal	\$7,463	\$8,817
General Fund-State and Other Sources	\$3,994	\$4,914

# Non-client individuals with dependents with Apple Health Care coverage

	January 2019	April 2019
Number of Employed Non-Clients	13	12
Number Employed 0-91 Days with Firm	0	0
Number Employed 92-365 Days with Firm	1	0
Number Employed 366+ Days with Firm	12	12
Associated Apple Health Care Clients	32	29
Family Medical/Pregnant Women	0	1
Children's Medical and SCHIP	32	28
New Adult	0	0
Persons with Disabilities	0	0
Other Coverage	0	0
Monthly Medical and MH Expenditures - All Funds	\$5,842	\$5,525
General Fund-Federal	\$2,973	\$2,919
General Fund-State and Other Sources	\$2,869	\$2,606

## **TOTAL**

	January 2019	April 2019
Number of Employed Clients/Non-Clients	25	26
Number Employed 0-91 Days with Firm	1	1
Number Employed 92-365 Days with Firm	9	10
Number Employed 366+ Days with Firm	15	15
Associated Apple Health Care Clients	71	76
Family Medical/Pregnant Women	8	11
Children's Medical and SCHIP	55	56
New Adult	8	9
Persons with Disabilities	0	0
Other Coverage	0	0
Monthly Medical and MH Expenditures - All Funds	\$17,298	\$19,257
General Fund-Federal	\$10,436	\$11,736
General Fund-State and Other Sources	\$6,862	\$7,521

#### 859. COLUMBIA SPORTSWEAR

### Clients and non-clients with dependents with Apple Health Care coverage, by type of coverage

Associated Apple Health Care clients and estimated medical and mental health expenditures PREPARED BY: DSHS Research and Data Analysis Division, September 2019

### Employed Apple Health Care (AHC) clients and their AHC-covered dependents


	January 2019	April 2019
Number of Employed Clients	17	18
Number Employed 0-91 Days with Firm	2	3
Number Employed 92-365 Days with Firm	2	2
Number Employed 366+ Days with Firm	13	13
Associated Apple Health Care Clients	40	43
Family Medical/Pregnant Women	1	3
Children's Medical and SCHIP	20	22
New Adult	18	17
Persons with Disabilities	1	1
Other Coverage	0	0
Monthly Medical and MH Expenditures - All Funds	\$13,116	\$13,957
General Fund-Federal	\$10,513	\$10,664
General Fund-State and Other Sources	\$2,603	\$3,292

# Non-client individuals with dependents with Apple Health Care coverage

	January 2019	April 2019
Number of Employed Non-Clients	8	7
Number Employed 0-91 Days with Firm	0	0
Number Employed 92-365 Days with Firm	0	0
Number Employed 366+ Days with Firm	8	7
Associated Apple Health Care Clients	13	13
Family Medical/Pregnant Women	0	0
Children's Medical and SCHIP	13	13
New Adult	0	0
Persons with Disabilities	0	0
Other Coverage	0	0
Monthly Medical and MH Expenditures - All Funds	\$2,353	\$2,353
General Fund-Federal	\$1,255	\$1,255
General Fund-State and Other Sources	\$1,098	\$1,098

## **TOTAL**

	January 2019	April 2019
Number of Employed Clients/Non-Clients	25	25
Number Employed 0-91 Days with Firm	2	3
Number Employed 92-365 Days with Firm	2	2
Number Employed 366+ Days with Firm	21	20
Associated Apple Health Care Clients	53	56
Family Medical/Pregnant Women	1	3
Children's Medical and SCHIP	33	35
New Adult	18	17
Persons with Disabilities	1	1
Other Coverage	0	0
Monthly Medical and MH Expenditures - All Funds	\$15,468	\$16,309
General Fund-Federal	\$11,767	\$11,919
General Fund-State and Other Sources	\$3,701	\$4,390





#### 859. EOCF

### Clients and non-clients with dependents with Apple Health Care coverage, by type of coverage

Associated Apple Health Care clients and estimated medical and mental health expenditures PREPARED BY: DSHS Research and Data Analysis Division, September 2019

## Employed Apple Health Care (AHC) clients and their AHC-covered dependents


	January 2019	April 2019
Number of Employed Clients	18	17
Number Employed 0-91 Days with Firm	3	1
Number Employed 92-365 Days with Firm	7	8
Number Employed 366+ Days with Firm	8	8
Associated Apple Health Care Clients	41	41
Family Medical/Pregnant Women	6	5
Children's Medical and SCHIP	25	26
New Adult	10	10
Persons with Disabilities	0	0
Other Coverage	0	0
Monthly Medical and MH Expenditures - All Funds	\$11,819	\$11,548
General Fund-Federal	\$8,078	\$7,942
General Fund-State and Other Sources	\$3,741	\$3,606

# Non-client individuals with dependents with Apple Health Care coverage

	January 2019	April 2019
Number of Employed Non-Clients	7	8
Number Employed 0-91 Days with Firm	0	0
Number Employed 92-365 Days with Firm	0	0
Number Employed 366+ Days with Firm	7	8
Associated Apple Health Care Clients	11	11
Family Medical/Pregnant Women	0	0
Children's Medical and SCHIP	11	11
New Adult	0	0
Persons with Disabilities	0	0
Other Coverage	0	0
Monthly Medical and MH Expenditures - All Funds	\$1,986	\$1,986
General Fund-Federal	\$1,071	\$1,071
General Fund-State and Other Sources	\$915	\$915

## **TOTAL**

	January 2019	April 2019
Number of Employed Clients/Non-Clients	25	25
Number Employed 0-91 Days with Firm	3	1
Number Employed 92-365 Days with Firm	7	8
Number Employed 366+ Days with Firm	15	16
Associated Apple Health Care Clients	52	52
Family Medical/Pregnant Women	6	5
Children's Medical and SCHIP	36	37
New Adult	10	10
Persons with Disabilities	0	0
Other Coverage	0	0
Monthly Medical and MH Expenditures - All Funds	\$13,805	\$13,534
General Fund-Federal	\$9,149	\$9,014
General Fund-State and Other Sources	\$4,656	\$4,521





#### 859. PRESTIGE

### Clients and non-clients with dependents with Apple Health Care coverage, by type of coverage

Associated Apple Health Care clients and estimated medical and mental health expenditures PREPARED BY: DSHS Research and Data Analysis Division, September 2019

## Employed Apple Health Care (AHC) clients and their AHC-covered dependents

	January 2019	April 2019
Number of Employed Clients	15	20
Number Employed 0-91 Days with Firm	1	3
Number Employed 92-365 Days with Firm	6	8
Number Employed 366+ Days with Firm	8	9
Associated Apple Health Care Clients	35	43
Family Medical/Pregnant Women	2	5
Children's Medical and SCHIP	20	25
New Adult	13	13
Persons with Disabilities	0	0
Other Coverage	0	0
Monthly Medical and MH Expenditures - All Funds	\$10,443	\$12,720
General Fund-Federal	\$8,040	\$9,179
General Fund-State and Other Sources	\$2,403	\$3,541

# Non-client individuals with dependents with Apple Health Care coverage

	January 2019	April 2019
Number of Employed Non-Clients	8	7
Number Employed 0-91 Days with Firm	0	0
Number Employed 92-365 Days with Firm	1	0
Number Employed 366+ Days with Firm	7	7
Associated Apple Health Care Clients	13	12
Family Medical/Pregnant Women	0	0
Children's Medical and SCHIP	12	11
New Adult	1	1
Persons with Disabilities	0	0
Other Coverage	0	0
Monthly Medical and MH Expenditures - All Funds	\$2,649	\$2,466
General Fund-Federal	\$1,542	\$1,450
General Fund-State and Other Sources	\$1,108	\$1,016

## **TOTAL**

	January 2019	April 2019
Number of Employed Clients/Non-Clients	23	27
Number Employed 0-91 Days with Firm	1	3
Number Employed 92-365 Days with Firm	7	8
Number Employed 366+ Days with Firm	15	16
Associated Apple Health Care Clients	48	55
Family Medical/Pregnant Women	2	5
Children's Medical and SCHIP	32	36
New Adult	14	14
Persons with Disabilities	0	0
Other Coverage	0	0
Monthly Medical and MH Expenditures - All Funds	\$13,092	\$15,186
General Fund-Federal	\$9,582	\$10,629
General Fund-State and Other Sources	\$3,510	\$4,557

#### **859. SEATTLE GOURMET FOODS**

### Clients and non-clients with dependents with Apple Health Care coverage, by type of coverage

Associated Apple Health Care clients and estimated medical and mental health expenditures PREPARED BY: DSHS Research and Data Analysis Division, September 2019

### Employed Apple Health Care (AHC) clients and their AHC-covered dependents

	January 2019	April 2019
Number of Employed Clients	10	9
Number Employed 0-91 Days with Firm	1	0
Number Employed 92-365 Days with Firm	0	1
Number Employed 366+ Days with Firm	9	8
Associated Apple Health Care Clients	43	41
Family Medical/Pregnant Women	2	2
Children's Medical and SCHIP	26	27
New Adult	15	12
Persons with Disabilities	0	0
Other Coverage	0	0
Monthly Medical and MH Expenditures - All Funds	\$12,445	\$11,273
General Fund-Federal	\$9,475	\$8,238
General Fund-State and Other Sources	\$2,970	\$3,035

# Non-client individuals with dependents with Apple Health Care coverage

	January 2019	April 2019
Number of Employed Non-Clients	17	14
Number Employed 0-91 Days with Firm	0	0
Number Employed 92-365 Days with Firm	0	0
Number Employed 366+ Days with Firm	17	14
Associated Apple Health Care Clients	28	24
Family Medical/Pregnant Women	1	0
Children's Medical and SCHIP	26	23
New Adult	1	1
Persons with Disabilities	0	0
Other Coverage	0	0
Monthly Medical and MH Expenditures - All Funds	\$5,547	\$4,544
General Fund-Federal	\$2,981	\$2,479
General Fund-State and Other Sources	\$2,566	\$2,064

## **TOTAL**

	January 2019	April 2019
Number of Employed Clients/Non-Clients	27	23
Number Employed 0-91 Days with Firm	1	0
Number Employed 92-365 Days with Firm	0	1
Number Employed 366+ Days with Firm	26	22
Associated Apple Health Care Clients	71	65
Family Medical/Pregnant Women	3	2
Children's Medical and SCHIP	52	50
New Adult	16	13
Persons with Disabilities	0	0
Other Coverage	0	0
Monthly Medical and MH Expenditures - All Funds	\$17,992	\$15,817
General Fund-Federal	\$12,456	\$10,718
General Fund-State and Other Sources	\$5,536	\$5,099

#### 859. SEDRO WOOLLEY SCHOOL DISTRICT

## Clients and non-clients with dependents with Apple Health Care coverage, by type of coverage

Associated Apple Health Care clients and estimated medical and mental health expenditures PREPARED BY: DSHS Research and Data Analysis Division, September 2019

### Employed Apple Health Care (AHC) clients and their AHC-covered dependents

	January 2019	April 2019
Number of Employed Clients	13	16
Number Employed 0-91 Days with Firm	2	2
Number Employed 92-365 Days with Firm	1	4
Number Employed 366+ Days with Firm	10	10
Associated Apple Health Care Clients	30	35
Family Medical/Pregnant Women	5	4
Children's Medical and SCHIP	16	18
New Adult	8	12
Persons with Disabilities	1	1
Other Coverage	0	0
Monthly Medical and MH Expenditures - All Funds	\$9,700	\$11,419
General Fund-Federal	\$6,585	\$8,312
General Fund-State and Other Sources	\$3,115	\$3,108

# Non-client individuals with dependents with Apple Health Care coverage

	January 2019	April 2019
Number of Employed Non-Clients	11	10
Number Employed 0-91 Days with Firm	0	0
Number Employed 92-365 Days with Firm	0	0
Number Employed 366+ Days with Firm	11	10
Associated Apple Health Care Clients	19	19
Family Medical/Pregnant Women	0	0
Children's Medical and SCHIP	19	19
New Adult	0	0
Persons with Disabilities	0	0
Other Coverage	0	0
Monthly Medical and MH Expenditures - All Funds	\$3,367	\$3,386
General Fund-Federal	\$1,996	\$1,954
General Fund-State and Other Sources	\$1,371	\$1,432

## **TOTAL**

	January 2019	April 2019
Number of Employed Clients/Non-Clients	24	26
Number Employed 0-91 Days with Firm	2	2
Number Employed 92-365 Days with Firm	1	4
Number Employed 366+ Days with Firm	21	20
Associated Apple Health Care Clients	49	54
Family Medical/Pregnant Women	5	4
Children's Medical and SCHIP	35	37
New Adult	8	12
Persons with Disabilities	1	1
Other Coverage	0	0
Monthly Medical and MH Expenditures - All Funds	\$13,067	\$14,805
General Fund-Federal	\$8,581	\$10,265
General Fund-State and Other Sources	\$4,486	\$4,540

#### 859. SYNERGY HOME CARE

### Clients and non-clients with dependents with Apple Health Care coverage, by type of coverage

Associated Apple Health Care clients and estimated medical and mental health expenditures PREPARED BY: DSHS Research and Data Analysis Division, September 2019

## Employed Apple Health Care (AHC) clients and their AHC-covered dependents

	January 2019	April 2019
Number of Employed Clients	16	19
Number Employed 0-91 Days with Firm	3	3
Number Employed 92-365 Days with Firm	4	8
Number Employed 366+ Days with Firm	9	8
Associated Apple Health Care Clients	38	40
Family Medical/Pregnant Women	6	3
Children's Medical and SCHIP	20	23
New Adult	11	13
Persons with Disabilities	1	1
Other Coverage	0	0
Monthly Medical and MH Expenditures - All Funds	\$11,640	\$12,333
General Fund-Federal	\$8,205	\$8,985
General Fund-State and Other Sources	\$3,435	\$3,348

# Non-client individuals with dependents with Apple Health Care coverage

	January 2019	April 2019
Number of Employed Non-Clients	8	7
Number Employed 0-91 Days with Firm	0	0
Number Employed 92-365 Days with Firm	1	0
Number Employed 366+ Days with Firm	7	7
Associated Apple Health Care Clients	13	10
Family Medical/Pregnant Women	0	0
Children's Medical and SCHIP	13	10
New Adult	0	0
Persons with Disabilities	0	0
Other Coverage	0	0
Monthly Medical and MH Expenditures - All Funds	\$2,343	\$1,794
General Fund-Federal	\$1,276	\$1,001
General Fund-State and Other Sources	\$1,067	\$793

## **TOTAL**

	January 2019	April 2019
Number of Employed Clients/Non-Clients	24	26
Number Employed 0-91 Days with Firm	3	3
Number Employed 92-365 Days with Firm	5	8
Number Employed 366+ Days with Firm	16	15
Associated Apple Health Care Clients	51	50
Family Medical/Pregnant Women	6	3
Children's Medical and SCHIP	33	33
New Adult	11	13
Persons with Disabilities	1	1
Other Coverage	0	0
Monthly Medical and MH Expenditures - All Funds	\$13,983	\$14,127
General Fund-Federal	\$9,481	\$9,986
General Fund-State and Other Sources	\$4,502	\$4,140

#### 859. THAI BAMBOO

### Clients and non-clients with dependents with Apple Health Care coverage, by type of coverage

Associated Apple Health Care clients and estimated medical and mental health expenditures PREPARED BY: DSHS Research and Data Analysis Division, September 2019

## Employed Apple Health Care (AHC) clients and their AHC-covered dependents

	January 2019	April 2019
Number of Employed Clients	20	18
Number Employed 0-91 Days with Firm	2	2
Number Employed 92-365 Days with Firm	5	4
Number Employed 366+ Days with Firm	13	12
Associated Apple Health Care Clients	57	54
Family Medical/Pregnant Women	8	8
Children's Medical and SCHIP	30	29
New Adult	19	17
Persons with Disabilities	0	0
Other Coverage	0	0
Monthly Medical and MH Expenditures - All Funds	\$17,707	\$16,621
General Fund-Federal	\$12,973	\$11,996
General Fund-State and Other Sources	\$4,734	\$4,624

# Non-client individuals with dependents with Apple Health Care coverage

	January 2019	April 2019
Number of Employed Non-Clients	6	6
Number Employed 0-91 Days with Firm	0	0
Number Employed 92-365 Days with Firm	0	0
Number Employed 366+ Days with Firm	6	6
Associated Apple Health Care Clients	9	8
Family Medical/Pregnant Women	0	0
Children's Medical and SCHIP	9	8
New Adult	0	0
Persons with Disabilities	0	0
Other Coverage	0	0
Monthly Medical and MH Expenditures - All Funds	\$1,639	\$1,456
General Fund-Federal	\$845	\$754
General Fund-State and Other Sources	\$793	\$702

## **TOTAL**

	January 2019	April 2019
Number of Employed Clients/Non-Clients	26	24
Number Employed 0-91 Days with Firm	2	2
Number Employed 92-365 Days with Firm	5	4
Number Employed 366+ Days with Firm	19	18
Associated Apple Health Care Clients	66	62
Family Medical/Pregnant Women	8	8
Children's Medical and SCHIP	39	37
New Adult	19	17
Persons with Disabilities	0	0
Other Coverage	0	0
Monthly Medical and MH Expenditures - All Funds	\$19,346	\$18,076
General Fund-Federal	\$13,819	\$12,750
General Fund-State and Other Sources	\$5,527	\$5,326

#### 859. WENATCHEE VALLEY CLINIC

### Clients and non-clients with dependents with Apple Health Care coverage, by type of coverage

Associated Apple Health Care clients and estimated medical and mental health expenditures PREPARED BY: DSHS Research and Data Analysis Division, September 2019

### Employed Apple Health Care (AHC) clients and their AHC-covered dependents


	January 2019	April 2019
Number of Employed Clients	7	6
Number Employed 0-91 Days with Firm	0	0
Number Employed 92-365 Days with Firm	0	0
Number Employed 366+ Days with Firm	7	6
Associated Apple Health Care Clients	26	25
Family Medical/Pregnant Women	0	0
Children's Medical and SCHIP	18	19
New Adult	8	6
Persons with Disabilities	0	0
Other Coverage	0	0
Monthly Medical and MH Expenditures - All Funds	\$6,910	\$6,190
General Fund-Federal	\$5,190	\$4,396
General Fund-State and Other Sources	\$1,720	\$1,794

# Non-client individuals with dependents with Apple Health Care coverage

	January 2019	April 2019
Number of Employed Non-Clients	19	18
Number Employed 0-91 Days with Firm	0	0
Number Employed 92-365 Days with Firm	0	0
Number Employed 366+ Days with Firm	19	18
Associated Apple Health Care Clients	27	25
Family Medical/Pregnant Women	0	0
Children's Medical and SCHIP	27	25
New Adult	0	0
Persons with Disabilities	0	0
Other Coverage	0	0
Monthly Medical and MH Expenditures - All Funds	\$4,851	\$4,475
General Fund-Federal	\$2,686	\$2,524
General Fund-State and Other Sources	\$2,165	\$1,951

## **TOTAL**

	January 2019	April 2019
Number of Employed Clients/Non-Clients	26	24
Number Employed 0-91 Days with Firm	0	0
Number Employed 92-365 Days with Firm	0	0
Number Employed 366+ Days with Firm	26	24
Associated Apple Health Care Clients	53	50
Family Medical/Pregnant Women	0	0
Children's Medical and SCHIP	45	44
New Adult	8	6
Persons with Disabilities	0	0
Other Coverage	0	0
Monthly Medical and MH Expenditures - All Funds	\$11,761	\$10,665
General Fund-Federal	\$7,876	\$6,920
General Fund-State and Other Sources	\$3,885	\$3,745



#### 859. WORLD VISION

### Clients and non-clients with dependents with Apple Health Care coverage, by type of coverage

Associated Apple Health Care clients and estimated medical and mental health expenditures PREPARED BY: DSHS Research and Data Analysis Division, September 2019

## Employed Apple Health Care (AHC) clients and their AHC-covered dependents

	January 2019	April 2019
Number of Employed Clients	8	5
Number Employed 0-91 Days with Firm	3	0
Number Employed 92-365 Days with Firm	1	2
Number Employed 366+ Days with Firm	4	3
Associated Apple Health Care Clients	18	11
Family Medical/Pregnant Women	1	1
Children's Medical and SCHIP	9	6
New Adult	8	4
Persons with Disabilities	0	0
Other Coverage	0	0
Monthly Medical and MH Expenditures - All Funds	\$5,716	\$3,360
General Fund-Federal	\$4,593	\$2,547
General Fund-State and Other Sources	\$1,123	\$812

# Non-client individuals with dependents with Apple Health Care coverage

	January 2019	April 2019
Number of Employed Non-Clients	18	19
Number Employed 0-91 Days with Firm	0	0
Number Employed 92-365 Days with Firm	0	0
Number Employed 366+ Days with Firm	18	19
Associated Apple Health Care Clients	42	43
Family Medical/Pregnant Women	1	0
Children's Medical and SCHIP	40	42
New Adult	1	1
Persons with Disabilities	0	0
Other Coverage	0	0
Monthly Medical and MH Expenditures - All Funds	\$8,055	\$7,995
General Fund-Federal	\$4,391	\$4,283
General Fund-State and Other Sources	\$3,663	\$3,712

## **TOTAL**

	January 2019	April 2019
Number of Employed Clients/Non-Clients	26	24
Number Employed 0-91 Days with Firm	3	0
Number Employed 92-365 Days with Firm	1	2
Number Employed 366+ Days with Firm	22	22
Associated Apple Health Care Clients	60	54
Family Medical/Pregnant Women	2	1
Children's Medical and SCHIP	49	48
New Adult	9	5
Persons with Disabilities	0	0
Other Coverage	0	0
Monthly Medical and MH Expenditures - All Funds	\$13,770	\$11,355
General Fund-Federal	\$8,984	\$6,830
General Fund-State and Other Sources	\$4,787	\$4,524

#### **859. YAKAMA FOREST PRODUCTS**

### Clients and non-clients with dependents with Apple Health Care coverage, by type of coverage

Associated Apple Health Care clients and estimated medical and mental health expenditures PREPARED BY: DSHS Research and Data Analysis Division, September 2019

### Employed Apple Health Care (AHC) clients and their AHC-covered dependents

	January 2019	April 2019
Number of Employed Clients	21	13
Number Employed 0-91 Days with Firm	2	0
Number Employed 92-365 Days with Firm	7	4
Number Employed 366+ Days with Firm	12	9
Associated Apple Health Care Clients	64	39
Family Medical/Pregnant Women	8	5
Children's Medical and SCHIP	37	23
New Adult	19	11
Persons with Disabilities	0	0
Other Coverage	0	0
Monthly Medical and MH Expenditures - All Funds	\$18,989	\$11,450
General Fund-Federal	\$13,614	\$8,110
General Fund-State and Other Sources	\$5,375	\$3,340

# Non-client individuals with dependents with Apple Health Care coverage

	January 2019	April 2019
Number of Employed Non-Clients	8	8
Number Employed 0-91 Days with Firm	0	0
Number Employed 92-365 Days with Firm	0	1
Number Employed 366+ Days with Firm	8	7
Associated Apple Health Care Clients	13	16
Family Medical/Pregnant Women	0	0
Children's Medical and SCHIP	12	15
New Adult	1	1
Persons with Disabilities	0	0
Other Coverage	0	0
Monthly Medical and MH Expenditures - All Funds	\$2,621	\$3,180
General Fund-Federal	\$1,606	\$1,859
General Fund-State and Other Sources	\$1,016	\$1,321

## **TOTAL**

	January 2019	April 2019
Number of Employed Clients/Non-Clients	29	21
Number Employed 0-91 Days with Firm	2	0
Number Employed 92-365 Days with Firm	7	5
Number Employed 366+ Days with Firm	20	16
Associated Apple Health Care Clients	77	55
Family Medical/Pregnant Women	8	5
Children's Medical and SCHIP	49	38
New Adult	20	12
Persons with Disabilities	0	0
Other Coverage	0	0
Monthly Medical and MH Expenditures - All Funds	\$21,611	\$14,630
General Fund-Federal	\$15,220	\$9,969
General Fund-State and Other Sources	\$6,390	\$4,661

#### 869. BETHLEHEM CONSTRUCTION

### Clients and non-clients with dependents with Apple Health Care coverage, by type of coverage

Associated Apple Health Care clients and estimated medical and mental health expenditures PREPARED BY: DSHS Research and Data Analysis Division, September 2019

### Employed Apple Health Care (AHC) clients and their AHC-covered dependents


	January 2019	April 2019
Number of Employed Clients	7	10
Number Employed 0-91 Days with Firm	0	2
Number Employed 92-365 Days with Firm	4	4
Number Employed 366+ Days with Firm	3	4
Associated Apple Health Care Clients	15	18
Family Medical/Pregnant Women	3	3
Children's Medical and SCHIP	6	6
New Adult	6	9
Persons with Disabilities	0	0
Other Coverage	0	0
Monthly Medical and MH Expenditures - All Funds	\$5,171	\$6,526
General Fund-Federal	\$3,886	\$5,214
General Fund-State and Other Sources	\$1,284	\$1,311

# Non-client individuals with dependents with Apple Health Care coverage

	January 2019	April 2019
Number of Employed Non-Clients	16	16
Number Employed 0-91 Days with Firm	1	0
Number Employed 92-365 Days with Firm	0	2
Number Employed 366+ Days with Firm	15	14
Associated Apple Health Care Clients	37	36
Family Medical/Pregnant Women	1	0
Children's Medical and SCHIP	36	35
New Adult	0	1
Persons with Disabilities	0	0
Other Coverage	0	0
Monthly Medical and MH Expenditures - All Funds	\$6,906	\$6,674
General Fund-Federal	\$3,844	\$4,075
General Fund-State and Other Sources	\$3,062	\$2,599

## **TOTAL**

	January 2019	April 2019
Number of Employed Clients/Non-Clients	23	26
Number Employed 0-91 Days with Firm	1	2
Number Employed 92-365 Days with Firm	4	6
Number Employed 366+ Days with Firm	18	18
Associated Apple Health Care Clients	52	54
Family Medical/Pregnant Women	4	3
Children's Medical and SCHIP	42	41
New Adult	6	10
Persons with Disabilities	0	0
Other Coverage	0	0
Monthly Medical and MH Expenditures - All Funds	\$12,077	\$13,200
General Fund-Federal	\$7,730	\$9,289
General Fund-State and Other Sources	\$4,346	\$3,910



#### 869. COLUMBIA BASIN HOSPITAL

### Clients and non-clients with dependents with Apple Health Care coverage, by type of coverage

Associated Apple Health Care clients and estimated medical and mental health expenditures PREPARED BY: DSHS Research and Data Analysis Division, September 2019

### Employed Apple Health Care (AHC) clients and their AHC-covered dependents


	January 2019	April 2019
Number of Employed Clients	15	12
Number Employed 0-91 Days with Firm	1	0
Number Employed 92-365 Days with Firm	1	2
Number Employed 366+ Days with Firm	13	10
Associated Apple Health Care Clients	42	35
Family Medical/Pregnant Women	10	4
Children's Medical and SCHIP	21	18
New Adult	11	13
Persons with Disabilities	0	0
Other Coverage	0	0
Monthly Medical and MH Expenditures - All Funds	\$13,353	\$10,984
General Fund-Federal	\$9,062	\$8,311
General Fund-State and Other Sources	\$4,291	\$2,673

# Non-client individuals with dependents with Apple Health Care coverage

	January 2019	April 2019
Number of Employed Non-Clients	11	11
Number Employed 0-91 Days with Firm	0	0
Number Employed 92-365 Days with Firm	0	0
Number Employed 366+ Days with Firm	11	11
Associated Apple Health Care Clients	25	24
Family Medical/Pregnant Women	0	0
Children's Medical and SCHIP	24	23
New Adult	0	0
Persons with Disabilities	0	0
Other Coverage	1	1
Monthly Medical and MH Expenditures - All Funds	\$4,608	\$4,434
General Fund-Federal	\$2,624	\$2,511
General Fund-State and Other Sources	\$1,984	\$1,923

## **TOTAL**

	January 2019	April 2019
Number of Employed Clients/Non-Clients	26	23
Number Employed 0-91 Days with Firm	1	0
Number Employed 92-365 Days with Firm	1	2
Number Employed 366+ Days with Firm	24	21
Associated Apple Health Care Clients	67	59
Family Medical/Pregnant Women	10	4
Children's Medical and SCHIP	45	41
New Adult	11	13
Persons with Disabilities	0	0
Other Coverage	1	1
Monthly Medical and MH Expenditures - All Funds	\$17,961	\$15,418
General Fund-Federal	\$11,686	\$10,822
General Fund-State and Other Sources	\$6,275	\$4,596



#### 869. EMPLOYMENT SECURITY DEPT

### Clients and non-clients with dependents with Apple Health Care coverage, by type of coverage

Associated Apple Health Care clients and estimated medical and mental health expenditures PREPARED BY: DSHS Research and Data Analysis Division, September 2019

### Employed Apple Health Care (AHC) clients and their AHC-covered dependents

	January 2019	April 2019
Number of Employed Clients	15	13
Number Employed 0-91 Days with Firm	1	1
Number Employed 92-365 Days with Firm	4	3
Number Employed 366+ Days with Firm	10	9
Associated Apple Health Care Clients	51	37
Family Medical/Pregnant Women	6	5
Children's Medical and SCHIP	29	21
New Adult	15	10
Persons with Disabilities	1	1
Other Coverage	0	0
Monthly Medical and MH Expenditures - All Funds	\$15,697	\$11,519
General Fund-Federal	\$11,101	\$7,928
General Fund-State and Other Sources	\$4,596	\$3,591

# Non-client individuals with dependents with Apple Health Care coverage

	January 2019	April 2019
Number of Employed Non-Clients	8	13
Number Employed 0-91 Days with Firm	0	1
Number Employed 92-365 Days with Firm	1	1
Number Employed 366+ Days with Firm	7	11
Associated Apple Health Care Clients	20	29
Family Medical/Pregnant Women	1	1
Children's Medical and SCHIP	19	27
New Adult	0	0
Persons with Disabilities	0	0
Other Coverage	0	1
Monthly Medical and MH Expenditures - All Funds	\$3,924	\$5,743
General Fund-Federal	\$1,988	\$2,827
General Fund-State and Other Sources	\$1,936	\$2,916

## **TOTAL**

	January 2019	April 2019
Number of Employed Clients/Non-Clients	23	26
Number Employed 0-91 Days with Firm	1	2
Number Employed 92-365 Days with Firm	5	4
Number Employed 366+ Days with Firm	17	20
Associated Apple Health Care Clients	71	66
Family Medical/Pregnant Women	7	6
Children's Medical and SCHIP	48	48
New Adult	15	10
Persons with Disabilities	1	1
Other Coverage	0	1
Monthly Medical and MH Expenditures - All Funds	\$19,621	\$17,262
General Fund-Federal	\$13,089	\$10,755
General Fund-State and Other Sources	\$6,532	\$6,507

#### 869. HOUSING HOPE

### Clients and non-clients with dependents with Apple Health Care coverage, by type of coverage

Associated Apple Health Care clients and estimated medical and mental health expenditures PREPARED BY: DSHS Research and Data Analysis Division, September 2019

## Employed Apple Health Care (AHC) clients and their AHC-covered dependents

	January 2019	April 2019
Number of Employed Clients	11	14
Number Employed 0-91 Days with Firm	0	2
Number Employed 92-365 Days with Firm	4	5
Number Employed 366+ Days with Firm	7	7
Associated Apple Health Care Clients	30	32
Family Medical/Pregnant Women	5	5
Children's Medical and SCHIP	16	17
New Adult	8	9
Persons with Disabilities	1	1
Other Coverage	0	0
Monthly Medical and MH Expenditures - All Funds	\$9,700	\$10,335
General Fund-Federal	\$6,585	\$7,119
General Fund-State and Other Sources	\$3,115	\$3,216

# Non-client individuals with dependents with Apple Health Care coverage

	January 2019	April 2019
Number of Employed Non-Clients	11	13
Number Employed 0-91 Days with Firm	1	1
Number Employed 92-365 Days with Firm	1	1
Number Employed 366+ Days with Firm	9	11
Associated Apple Health Care Clients	27	28
Family Medical/Pregnant Women	1	1
Children's Medical and SCHIP	25	26
New Adult	1	1
Persons with Disabilities	0	0
Other Coverage	0	0
Monthly Medical and MH Expenditures - All Funds	\$5,390	\$5,573
General Fund-Federal	\$3,173	\$3,264
General Fund-State and Other Sources	\$2,218	\$2,309

## **TOTAL**

	January 2019	April 2019
Number of Employed Clients/Non-Clients	22	27
Number Employed 0-91 Days with Firm	1	3
Number Employed 92-365 Days with Firm	5	6
Number Employed 366+ Days with Firm	16	18
Associated Apple Health Care Clients	57	60
Family Medical/Pregnant Women	6	6
Children's Medical and SCHIP	41	43
New Adult	9	10
Persons with Disabilities	1	1
Other Coverage	0	0
Monthly Medical and MH Expenditures - All Funds	\$15,090	\$15,908
General Fund-Federal	\$9,757	\$10,383
General Fund-State and Other Sources	\$5,333	\$5,525

#### **869. SUN PACIFIC ENERGY**

### Clients and non-clients with dependents with Apple Health Care coverage, by type of coverage

Associated Apple Health Care clients and estimated medical and mental health expenditures PREPARED BY: DSHS Research and Data Analysis Division, September 2019

## Employed Apple Health Care (AHC) clients and their AHC-covered dependents

	January 2019	April 2019
Number of Employed Clients	14	15
Number Employed 0-91 Days with Firm	1	2
Number Employed 92-365 Days with Firm	4	3
Number Employed 366+ Days with Firm	9	10
Associated Apple Health Care Clients	24	29
Family Medical/Pregnant Women	2	4
Children's Medical and SCHIP	8	11
New Adult	13	13
Persons with Disabilities	1	1
Other Coverage	0	0
Monthly Medical and MH Expenditures - All Funds	\$9,132	\$10,589
General Fund-Federal	\$7,385	\$8,113
General Fund-State and Other Sources	\$1,747	\$2,476

# Non-client individuals with dependents with Apple Health Care coverage

	January 2019	April 2019
Number of Employed Non-Clients	10	10
Number Employed 0-91 Days with Firm	0	0
Number Employed 92-365 Days with Firm	1	1
Number Employed 366+ Days with Firm	9	9
Associated Apple Health Care Clients	28	27
Family Medical/Pregnant Women	0	0
Children's Medical and SCHIP	26	25
New Adult	2	2
Persons with Disabilities	0	0
Other Coverage	0	0
Monthly Medical and MH Expenditures - All Funds	\$5,627	\$5,416
General Fund-Federal	\$3,352	\$3,324
General Fund-State and Other Sources	\$2,276	\$2,092

## **TOTAL**

	January 2019	April 2019
Number of Employed Clients/Non-Clients	24	25
Number Employed 0-91 Days with Firm	1	2
Number Employed 92-365 Days with Firm	5	4
Number Employed 366+ Days with Firm	18	19
Associated Apple Health Care Clients	52	56
Family Medical/Pregnant Women	2	4
Children's Medical and SCHIP	34	36
New Adult	15	15
Persons with Disabilities	1	1
Other Coverage	0	0
Monthly Medical and MH Expenditures - All Funds	\$14,760	\$16,005
General Fund-Federal	\$10,737	\$11,438
General Fund-State and Other Sources	\$4,023	\$4,568

#### **869. TOTAL EMPLOYMENT**

### Clients and non-clients with dependents with Apple Health Care coverage, by type of coverage

Associated Apple Health Care clients and estimated medical and mental health expenditures PREPARED BY: DSHS Research and Data Analysis Division, September 2019

## Employed Apple Health Care (AHC) clients and their AHC-covered dependents

	January 2019	April 2019
Number of Employed Clients	13	13
Number Employed 0-91 Days with Firm	3	1
Number Employed 92-365 Days with Firm	3	4
Number Employed 366+ Days with Firm	7	8
Associated Apple Health Care Clients	24	23
Family Medical/Pregnant Women	1	1
Children's Medical and SCHIP	9	10
New Adult	14	12
Persons with Disabilities	0	0
Other Coverage	0	0
Monthly Medical and MH Expenditures - All Funds	\$8,426	\$7,706
General Fund-Federal	\$7,249	\$6,455
General Fund-State and Other Sources	\$1,177	\$1,251

# Non-client individuals with dependents with Apple Health Care coverage

	January 2019	April 2019
Number of Employed Non-Clients	12	11
Number Employed 0-91 Days with Firm	0	0
Number Employed 92-365 Days with Firm	3	2
Number Employed 366+ Days with Firm	9	9
Associated Apple Health Care Clients	30	25
Family Medical/Pregnant Women	0	0
Children's Medical and SCHIP	29	24
New Adult	1	1
Persons with Disabilities	0	0
Other Coverage	0	0
Monthly Medical and MH Expenditures - All Funds	\$5,629	\$4,755
General Fund-Federal	\$2,887	\$2,507
General Fund-State and Other Sources	\$2,742	\$2,248

## **TOTAL**

	January 2019	April 2019
Number of Employed Clients/Non-Clients	25	24
Number Employed 0-91 Days with Firm	3	1
Number Employed 92-365 Days with Firm	6	6
Number Employed 366+ Days with Firm	16	17
Associated Apple Health Care Clients	54	48
Family Medical/Pregnant Women	1	1
Children's Medical and SCHIP	38	34
New Adult	15	13
Persons with Disabilities	0	0
Other Coverage	0	0
Monthly Medical and MH Expenditures - All Funds	\$14,056	\$12,461
General Fund-Federal	\$10,136	\$8,962
General Fund-State and Other Sources	\$3,920	\$3,499

#### **875. AMERICAN LEGION**

### Clients and non-clients with dependents with Apple Health Care coverage, by type of coverage

Associated Apple Health Care clients and estimated medical and mental health expenditures PREPARED BY: DSHS Research and Data Analysis Division, September 2019

## Employed Apple Health Care (AHC) clients and their AHC-covered dependents

	January 2019	April 2019
Number of Employed Clients	20	19
Number Employed 0-91 Days with Firm	1	1
Number Employed 92-365 Days with Firm	5	6
Number Employed 366+ Days with Firm	14	12
Associated Apple Health Care Clients	47	36
Family Medical/Pregnant Women	8	5
Children's Medical and SCHIP	28	19
New Adult	11	12
Persons with Disabilities	0	0
Other Coverage	0	0
Monthly Medical and MH Expenditures - All Funds	\$13,709	\$11,169
General Fund-Federal	\$9,292	\$8,187
General Fund-State and Other Sources	\$4,417	\$2,983

# Non-client individuals with dependents with Apple Health Care coverage

	January 2019	April 2019
Number of Employed Non-Clients	3	6
Number Employed 0-91 Days with Firm	0	0
Number Employed 92-365 Days with Firm	0	0
Number Employed 366+ Days with Firm	3	6
Associated Apple Health Care Clients	4	8
Family Medical/Pregnant Women	1	1
Children's Medical and SCHIP	3	6
New Adult	0	1
Persons with Disabilities	0	0
Other Coverage	0	0
Monthly Medical and MH Expenditures - All Funds	\$1,003	\$2,004
General Fund-Federal	\$502	\$1,219
General Fund-State and Other Sources	\$502	\$785

## **TOTAL**

	January 2019	April 2019
Number of Employed Clients/Non-Clients	23	25
Number Employed 0-91 Days with Firm	1	1
Number Employed 92-365 Days with Firm	5	6
Number Employed 366+ Days with Firm	17	18
Associated Apple Health Care Clients	51	44
Family Medical/Pregnant Women	9	6
Children's Medical and SCHIP	31	25
New Adult	11	13
Persons with Disabilities	0	0
Other Coverage	0	0
Monthly Medical and MH Expenditures - All Funds	\$14,712	\$13,174
General Fund-Federal	\$9,793	\$9,406
General Fund-State and Other Sources	\$4,919	\$3,768

#### 875. ATKINSON STAFFING

### Clients and non-clients with dependents with Apple Health Care coverage, by type of coverage

Associated Apple Health Care clients and estimated medical and mental health expenditures PREPARED BY: DSHS Research and Data Analysis Division, September 2019

## Employed Apple Health Care (AHC) clients and their AHC-covered dependents

	January 2019	April 2019
Number of Employed Clients	4	3
Number Employed 0-91 Days with Firm	0	0
Number Employed 92-365 Days with Firm	2	0
Number Employed 366+ Days with Firm	2	3
Associated Apple Health Care Clients	6	4
Family Medical/Pregnant Women	0	0
Children's Medical and SCHIP	5	3
New Adult	1	1
Persons with Disabilities	0	0
Other Coverage	0	0
Monthly Medical and MH Expenditures - All Funds	\$1,367	\$1,001
General Fund-Federal	\$901	\$717
General Fund-State and Other Sources	\$467	\$284

# Non-client individuals with dependents with Apple Health Care coverage

	January 2019	April 2019
Number of Employed Non-Clients	21	20
Number Employed 0-91 Days with Firm	0	0
Number Employed 92-365 Days with Firm	2	2
Number Employed 366+ Days with Firm	19	18
Associated Apple Health Care Clients	44	41
Family Medical/Pregnant Women	1	1
Children's Medical and SCHIP	43	40
New Adult	0	0
Persons with Disabilities	0	0
Other Coverage	0	0
Monthly Medical and MH Expenditures - All Funds	\$8,038	\$7,567
General Fund-Federal	\$3,970	\$3,687
General Fund-State and Other Sources	\$4,068	\$3,880

## **TOTAL**

	January 2019	April 2019
Number of Employed Clients/Non-Clients	25	23
Number Employed 0-91 Days with Firm	0	0
Number Employed 92-365 Days with Firm	4	2
Number Employed 366+ Days with Firm	21	21
Associated Apple Health Care Clients	50	45
Family Medical/Pregnant Women	1	1
Children's Medical and SCHIP	48	43
New Adult	1	1
Persons with Disabilities	0	0
Other Coverage	0	0
Monthly Medical and MH Expenditures - All Funds	\$9,405	\$8,568
General Fund-Federal	\$4,870	\$4,404
General Fund-State and Other Sources	\$4,535	\$4,164

#### 875. CBHA

### Clients and non-clients with dependents with Apple Health Care coverage, by type of coverage

Associated Apple Health Care clients and estimated medical and mental health expenditures PREPARED BY: DSHS Research and Data Analysis Division, September 2019

## Employed Apple Health Care (AHC) clients and their AHC-covered dependents

	January 2019	April 2019
Number of Employed Clients	5	6
Number Employed 0-91 Days with Firm	0	0
Number Employed 92-365 Days with Firm	0	0
Number Employed 366+ Days with Firm	5	6
Associated Apple Health Care Clients	16	20
Family Medical/Pregnant Women	1	1
Children's Medical and SCHIP	11	14
New Adult	4	5
Persons with Disabilities	0	0
Other Coverage	0	0
Monthly Medical and MH Expenditures - All Funds	\$4,256	\$5,276
General Fund-Federal	\$3,048	\$3,722
General Fund-State and Other Sources	\$1,209	\$1,554

# Non-client individuals with dependents with Apple Health Care coverage

	January 2019	April 2019
Number of Employed Non-Clients	19	18
Number Employed 0-91 Days with Firm	0	0
Number Employed 92-365 Days with Firm	0	0
Number Employed 366+ Days with Firm	19	18
Associated Apple Health Care Clients	34	32
Family Medical/Pregnant Women	0	0
Children's Medical and SCHIP	33	31
New Adult	1	1
Persons with Disabilities	0	0
Other Coverage	0	0
Monthly Medical and MH Expenditures - All Funds	\$6,448	\$6,101
General Fund-Federal	\$3,571	\$3,345
General Fund-State and Other Sources	\$2,877	\$2,755

## **TOTAL**

	January 2019	April 2019
Number of Employed Clients/Non-Clients	24	24
Number Employed 0-91 Days with Firm	0	0
Number Employed 92-365 Days with Firm	0	0
Number Employed 366+ Days with Firm	24	24
Associated Apple Health Care Clients	50	52
Family Medical/Pregnant Women	1	1
Children's Medical and SCHIP	44	45
New Adult	5	6
Persons with Disabilities	0	0
Other Coverage	0	0
Monthly Medical and MH Expenditures - All Funds	\$10,705	\$11,377
General Fund-Federal	\$6,619	\$7,068
General Fund-State and Other Sources	\$4,086	\$4,309

#### **875. HOGUE RANCHES INC**

### Clients and non-clients with dependents with Apple Health Care coverage, by type of coverage

Associated Apple Health Care clients and estimated medical and mental health expenditures PREPARED BY: DSHS Research and Data Analysis Division, September 2019

## Employed Apple Health Care (AHC) clients and their AHC-covered dependents

	January 2019	April 2019
Number of Employed Clients	6	7
Number Employed 0-91 Days with Firm	0	0
Number Employed 92-365 Days with Firm	1	1
Number Employed 366+ Days with Firm	5	6
Associated Apple Health Care Clients	19	20
Family Medical/Pregnant Women	2	0
Children's Medical and SCHIP	12	12
New Adult	5	8
Persons with Disabilities	0	0
Other Coverage	0	0
Monthly Medical and MH Expenditures - All Funds	\$5,323	\$5,770
General Fund-Federal	\$3,689	\$4,563
General Fund-State and Other Sources	\$1,634	\$1,207

# Non-client individuals with dependents with Apple Health Care coverage

	January 2019	April 2019
Number of Employed Non-Clients	18	17
Number Employed 0-91 Days with Firm	1	2
Number Employed 92-365 Days with Firm	2	1
Number Employed 366+ Days with Firm	15	14
Associated Apple Health Care Clients	41	38
Family Medical/Pregnant Women	1	1
Children's Medical and SCHIP	38	35
New Adult	2	2
Persons with Disabilities	0	0
Other Coverage	0	0
Monthly Medical and MH Expenditures - All Funds	\$8,256	\$7,707
General Fund-Federal	\$4,557	\$4,283
General Fund-State and Other Sources	\$3,699	\$3,424

## **TOTAL**

	January 2019	April 2019
Number of Employed Clients/Non-Clients	24	24
Number Employed 0-91 Days with Firm	1	2
Number Employed 92-365 Days with Firm	3	2
Number Employed 366+ Days with Firm	20	20
Associated Apple Health Care Clients	60	58
Family Medical/Pregnant Women	3	1
Children's Medical and SCHIP	50	47
New Adult	7	10
Persons with Disabilities	0	0
Other Coverage	0	0
Monthly Medical and MH Expenditures - All Funds	\$13,579	\$13,477
General Fund-Federal	\$8,246	\$8,845
General Fund-State and Other Sources	\$5,333	\$4,632

#### 875. RIGHT AT SCHOOL

## Clients and non-clients with dependents with Apple Health Care coverage, by type of coverage

Associated Apple Health Care clients and estimated medical and mental health expenditures PREPARED BY: DSHS Research and Data Analysis Division, September 2019

## Employed Apple Health Care (AHC) clients and their AHC-covered dependents

	January 2019	April 2019
Number of Employed Clients	19	20
Number Employed 0-91 Days with Firm	3	2
Number Employed 92-365 Days with Firm	12	13
Number Employed 366+ Days with Firm	4	5
Associated Apple Health Care Clients	42	51
Family Medical/Pregnant Women	5	7
Children's Medical and SCHIP	23	30
New Adult	13	14
Persons with Disabilities	1	0
Other Coverage	0	0
Monthly Medical and MH Expenditures - All Funds	\$13,241	\$14,986
General Fund-Federal	\$9,439	\$10,554
General Fund-State and Other Sources	\$3,802	\$4,431

# Non-client individuals with dependents with Apple Health Care coverage

	January 2019	April 2019
Number of Employed Non-Clients	3	6
Number Employed 0-91 Days with Firm	1	0
Number Employed 92-365 Days with Firm	0	4
Number Employed 366+ Days with Firm	2	2
Associated Apple Health Care Clients	2	6
Family Medical/Pregnant Women	0	0
Children's Medical and SCHIP	2	6
New Adult	0	0
Persons with Disabilities	0	0
Other Coverage	0	0
Monthly Medical and MH Expenditures - All Funds	\$366	\$1,099
General Fund-Federal	\$183	\$549
General Fund-State and Other Sources	\$183	\$549

## **TOTAL**

	January 2019	April 2019
Number of Employed Clients/Non-Clients	22	26
Number Employed 0-91 Days with Firm	4	2
Number Employed 92-365 Days with Firm	12	17
Number Employed 366+ Days with Firm	6	7
Associated Apple Health Care Clients	44	57
Family Medical/Pregnant Women	5	7
Children's Medical and SCHIP	25	36
New Adult	13	14
Persons with Disabilities	1	0
Other Coverage	0	0
Monthly Medical and MH Expenditures - All Funds	\$13,607	\$16,084
General Fund-Federal	\$9,622	\$11,104
General Fund-State and Other Sources	\$3,985	\$4,981

#### **875. STAFFORD HEALTHCARE**

### Clients and non-clients with dependents with Apple Health Care coverage, by type of coverage

Associated Apple Health Care clients and estimated medical and mental health expenditures PREPARED BY: DSHS Research and Data Analysis Division, September 2019

## Employed Apple Health Care (AHC) clients and their AHC-covered dependents

	January 2019	April 2019
Number of Employed Clients	17	15
Number Employed 0-91 Days with Firm	0	1
Number Employed 92-365 Days with Firm	7	5
Number Employed 366+ Days with Firm	10	9
Associated Apple Health Care Clients	40	32
Family Medical/Pregnant Women	3	4
Children's Medical and SCHIP	21	16
New Adult	16	12
Persons with Disabilities	0	0
Other Coverage	0	0
Monthly Medical and MH Expenditures - All Funds	\$12,435	\$10,166
General Fund-Federal	\$9,687	\$7,685
General Fund-State and Other Sources	\$2,748	\$2,481

# Non-client individuals with dependents with Apple Health Care coverage

	January 2019	April 2019
Number of Employed Non-Clients	8	8
Number Employed 0-91 Days with Firm	0	0
Number Employed 92-365 Days with Firm	0	0
Number Employed 366+ Days with Firm	8	8
Associated Apple Health Care Clients	10	10
Family Medical/Pregnant Women	0	0
Children's Medical and SCHIP	10	10
New Adult	0	0
Persons with Disabilities	0	0
Other Coverage	0	0
Monthly Medical and MH Expenditures - All Funds	\$1,813	\$1,803
General Fund-Federal	\$958	\$980
General Fund-State and Other Sources	\$854	\$823

## **TOTAL**

	January 2019	April 2019
Number of Employed Clients/Non-Clients	25	23
Number Employed 0-91 Days with Firm	0	1
Number Employed 92-365 Days with Firm	7	5
Number Employed 366+ Days with Firm	18	17
Associated Apple Health Care Clients	50	42
Family Medical/Pregnant Women	3	4
Children's Medical and SCHIP	31	26
New Adult	16	12
Persons with Disabilities	0	0
Other Coverage	0	0
Monthly Medical and MH Expenditures - All Funds	\$14,247	\$11,969
General Fund-Federal	\$10,645	\$8,665
General Fund-State and Other Sources	\$3,602	\$3,305

#### **875. TACOMA RESCUE MISSION**

### Clients and non-clients with dependents with Apple Health Care coverage, by type of coverage

Associated Apple Health Care clients and estimated medical and mental health expenditures PREPARED BY: DSHS Research and Data Analysis Division, September 2019

### Employed Apple Health Care (AHC) clients and their AHC-covered dependents

	January 2019	April 2019
Number of Employed Clients	18	22
Number Employed 0-91 Days with Firm	4	9
Number Employed 92-365 Days with Firm	8	7
Number Employed 366+ Days with Firm	6	6
Associated Apple Health Care Clients	49	52
Family Medical/Pregnant Women	13	18
Children's Medical and SCHIP	30	29
New Adult	6	5
Persons with Disabilities	0	0
Other Coverage	0	0
Monthly Medical and MH Expenditures - All Funds	\$14,104	\$15,738
General Fund-Federal	\$8,353	\$8,953
General Fund-State and Other Sources	\$5,751	\$6,785

# Non-client individuals with dependents with Apple Health Care coverage

	January 2019	April 2019
Number of Employed Non-Clients	5	3
Number Employed 0-91 Days with Firm	1	0
Number Employed 92-365 Days with Firm	1	1
Number Employed 366+ Days with Firm	3	2
Associated Apple Health Care Clients	4	4
Family Medical/Pregnant Women	0	0
Children's Medical and SCHIP	4	4
New Adult	0	0
Persons with Disabilities	0	0
Other Coverage	0	0
Monthly Medical and MH Expenditures - All Funds	\$723	\$723
General Fund-Federal	\$388	\$388
General Fund-State and Other Sources	\$336	\$336

## **TOTAL**

	January 2019	April 2019
Number of Employed Clients/Non-Clients	23	25
Number Employed 0-91 Days with Firm	5	9
Number Employed 92-365 Days with Firm	9	8
Number Employed 366+ Days with Firm	9	8
Associated Apple Health Care Clients	53	56
Family Medical/Pregnant Women	13	18
Children's Medical and SCHIP	34	33
New Adult	6	5
Persons with Disabilities	0	0
Other Coverage	0	0
Monthly Medical and MH Expenditures - All Funds	\$14,827	\$16,461
General Fund-Federal	\$8,741	\$9,341
General Fund-State and Other Sources	\$6,087	\$7,120

#### **875. WAVE BROADBAND**

### Clients and non-clients with dependents with Apple Health Care coverage, by type of coverage

Associated Apple Health Care clients and estimated medical and mental health expenditures PREPARED BY: DSHS Research and Data Analysis Division, September 2019

## Employed Apple Health Care (AHC) clients and their AHC-covered dependents

	January 2019	April 2019
Number of Employed Clients	10	12
Number Employed 0-91 Days with Firm	0	1
Number Employed 92-365 Days with Firm	4	4
Number Employed 366+ Days with Firm	6	7
Associated Apple Health Care Clients	27	33
Family Medical/Pregnant Women	1	2
Children's Medical and SCHIP	15	18
New Adult	11	13
Persons with Disabilities	0	0
Other Coverage	0	0
Monthly Medical and MH Expenditures - All Funds	\$8,170	\$10,076
General Fund-Federal	\$6,470	\$7,857
General Fund-State and Other Sources	\$1,700	\$2,219

# Non-client individuals with dependents with Apple Health Care coverage

	January 2019	April 2019
Number of Employed Non-Clients	14	12
Number Employed 0-91 Days with Firm	0	0
Number Employed 92-365 Days with Firm	2	1
Number Employed 366+ Days with Firm	12	11
Associated Apple Health Care Clients	28	25
Family Medical/Pregnant Women	1	0
Children's Medical and SCHIP	27	24
New Adult	0	1
Persons with Disabilities	0	0
Other Coverage	0	0
Monthly Medical and MH Expenditures - All Funds	\$5,389	\$4,838
General Fund-Federal	\$2,721	\$2,662
General Fund-State and Other Sources	\$2,668	\$2,176

## **TOTAL**

	January 2019	April 2019
Number of Employed Clients/Non-Clients	24	24
Number Employed 0-91 Days with Firm	0	1
Number Employed 92-365 Days with Firm	6	5
Number Employed 366+ Days with Firm	18	18
Associated Apple Health Care Clients	55	58
Family Medical/Pregnant Women	2	2
Children's Medical and SCHIP	42	42
New Adult	11	14
Persons with Disabilities	0	0
Other Coverage	0	0
Monthly Medical and MH Expenditures - All Funds	\$13,559	\$14,914
General Fund-Federal	\$9,191	\$10,519
General Fund-State and Other Sources	\$4,368	\$4,395

#### **875. YORK BUILDING SERVICES**

### Clients and non-clients with dependents with Apple Health Care coverage, by type of coverage

Associated Apple Health Care clients and estimated medical and mental health expenditures PREPARED BY: DSHS Research and Data Analysis Division, September 2019

### Employed Apple Health Care (AHC) clients and their AHC-covered dependents

	January 2019	April 2019
Number of Employed Clients	14	10
Number Employed 0-91 Days with Firm	0	0
Number Employed 92-365 Days with Firm	3	2
Number Employed 366+ Days with Firm	11	8
Associated Apple Health Care Clients	35	30
Family Medical/Pregnant Women	2	2
Children's Medical and SCHIP	21	18
New Adult	12	10
Persons with Disabilities	0	0
Other Coverage	0	0
Monthly Medical and MH Expenditures - All Funds	\$10,092	\$8,721
General Fund-Federal	\$7,534	\$6,529
General Fund-State and Other Sources	\$2,557	\$2,192

# Non-client individuals with dependents with Apple Health Care coverage

	January 2019	April 2019
Number of Employed Non-Clients	11	13
Number Employed 0-91 Days with Firm	0	0
Number Employed 92-365 Days with Firm	1	2
Number Employed 366+ Days with Firm	10	11
Associated Apple Health Care Clients	16	19
Family Medical/Pregnant Women	0	0
Children's Medical and SCHIP	16	19
New Adult	0	0
Persons with Disabilities	0	0
Other Coverage	0	0
Monthly Medical and MH Expenditures - All Funds	\$2,883	\$3,369
General Fund-Federal	\$1,572	\$1,649
General Fund-State and Other Sources	\$1,311	\$1,720

## **TOTAL**

	January 2019	April 2019
Number of Employed Clients/Non-Clients	25	23
Number Employed 0-91 Days with Firm	0	0
Number Employed 92-365 Days with Firm	4	4
Number Employed 366+ Days with Firm	21	19
Associated Apple Health Care Clients	51	49
Family Medical/Pregnant Women	2	2
Children's Medical and SCHIP	37	37
New Adult	12	10
Persons with Disabilities	0	0
Other Coverage	0	0
Monthly Medical and MH Expenditures - All Funds	\$12,975	\$12,090
General Fund-Federal	\$9,106	\$8,178
General Fund-State and Other Sources	\$3,869	\$3,912

#### 884. FIRST BAPTIST CHURCH

### Clients and non-clients with dependents with Apple Health Care coverage, by type of coverage

Associated Apple Health Care clients and estimated medical and mental health expenditures PREPARED BY: DSHS Research and Data Analysis Division, September 2019

## Employed Apple Health Care (AHC) clients and their AHC-covered dependents

	January 2019	April 2019
Number of Employed Clients	17	18
Number Employed 0-91 Days with Firm	0	0
Number Employed 92-365 Days with Firm	3	1
Number Employed 366+ Days with Firm	14	17
Associated Apple Health Care Clients	54	55
Family Medical/Pregnant Women	1	1
Children's Medical and SCHIP	29	29
New Adult	22	23
Persons with Disabilities	1	1
Other Coverage	1	1
Monthly Medical and MH Expenditures - All Funds	\$16,943	\$17,395
General Fund-Federal	\$13,171	\$13,614
General Fund-State and Other Sources	\$3,772	\$3,781

# Non-client individuals with dependents with Apple Health Care coverage

	January 2019	April 2019
Number of Employed Non-Clients	7	5
Number Employed 0-91 Days with Firm	0	0
Number Employed 92-365 Days with Firm	0	0
Number Employed 366+ Days with Firm	7	5
Associated Apple Health Care Clients	6	3
Family Medical/Pregnant Women	0	0
Children's Medical and SCHIP	6	3
New Adult	0	0
Persons with Disabilities	0	0
Other Coverage	0	0
Monthly Medical and MH Expenditures - All Funds	\$1,099	\$540
General Fund-Federal	\$549	\$296
General Fund-State and Other Sources	\$549	\$244

## **TOTAL**

	January 2019	April 2019
Number of Employed Clients/Non-Clients	24	23
Number Employed 0-91 Days with Firm	0	0
Number Employed 92-365 Days with Firm	3	1
Number Employed 366+ Days with Firm	21	22
Associated Apple Health Care Clients	60	58
Family Medical/Pregnant Women	1	1
Children's Medical and SCHIP	35	32
New Adult	22	23
Persons with Disabilities	1	1
Other Coverage	1	1
Monthly Medical and MH Expenditures - All Funds	\$18,042	\$17,935
General Fund-Federal	\$13,721	\$13,910
General Fund-State and Other Sources	\$4,321	\$4,025

#### **884. JELD-WEN**

### Clients and non-clients with dependents with Apple Health Care coverage, by type of coverage

Associated Apple Health Care clients and estimated medical and mental health expenditures PREPARED BY: DSHS Research and Data Analysis Division, September 2019

## Employed Apple Health Care (AHC) clients and their AHC-covered dependents

	January 2019	April 2019
Number of Employed Clients	15	11
Number Employed 0-91 Days with Firm	0	1
Number Employed 92-365 Days with Firm	4	2
Number Employed 366+ Days with Firm	11	8
Associated Apple Health Care Clients	40	28
Family Medical/Pregnant Women	3	2
Children's Medical and SCHIP	21	15
New Adult	16	11
Persons with Disabilities	0	0
Other Coverage	0	0
Monthly Medical and MH Expenditures - All Funds	\$12,435	\$8,624
General Fund-Federal	\$9,687	\$6,697
General Fund-State and Other Sources	\$2,748	\$1,927

# Non-client individuals with dependents with Apple Health Care coverage

	January 2019	April 2019
Number of Employed Non-Clients	10	11
Number Employed 0-91 Days with Firm	0	0
Number Employed 92-365 Days with Firm	1	1
Number Employed 366+ Days with Firm	9	10
Associated Apple Health Care Clients	21	19
Family Medical/Pregnant Women	1	1
Children's Medical and SCHIP	18	16
New Adult	2	2
Persons with Disabilities	0	0
Other Coverage	0	0
Monthly Medical and MH Expenditures - All Funds	\$4,616	\$4,250
General Fund-Federal	\$2,846	\$2,663
General Fund-State and Other Sources	\$1,770	\$1,587

## **TOTAL**

	January 2019	April 2019
Number of Employed Clients/Non-Clients	25	22
Number Employed 0-91 Days with Firm	0	1
Number Employed 92-365 Days with Firm	5	3
Number Employed 366+ Days with Firm	20	18
Associated Apple Health Care Clients	61	47
Family Medical/Pregnant Women	4	3
Children's Medical and SCHIP	39	31
New Adult	18	13
Persons with Disabilities	0	0
Other Coverage	0	0
Monthly Medical and MH Expenditures - All Funds	\$17,051	\$12,874
General Fund-Federal	\$12,533	\$9,360
General Fund-State and Other Sources	\$4,518	\$3,514

#### **884. KIDS N US**

### Clients and non-clients with dependents with Apple Health Care coverage, by type of coverage

Associated Apple Health Care clients and estimated medical and mental health expenditures PREPARED BY: DSHS Research and Data Analysis Division, September 2019

## Employed Apple Health Care (AHC) clients and their AHC-covered dependents

	January 2019	April 2019
Number of Employed Clients	17	19
Number Employed 0-91 Days with Firm	1	2
Number Employed 92-365 Days with Firm	5	5
Number Employed 366+ Days with Firm	11	12
Associated Apple Health Care Clients	44	47
Family Medical/Pregnant Women	6	8
Children's Medical and SCHIP	27	30
New Adult	11	8
Persons with Disabilities	0	1
Other Coverage	0	0
Monthly Medical and MH Expenditures - All Funds	\$12,820	\$13,799
General Fund-Federal	\$8,795	\$8,660
General Fund-State and Other Sources	\$4,025	\$5,139

# Non-client individuals with dependents with Apple Health Care coverage

	January 2019	April 2019
Number of Employed Non-Clients	5	6
Number Employed 0-91 Days with Firm	0	0
Number Employed 92-365 Days with Firm	2	3
Number Employed 366+ Days with Firm	3	3
Associated Apple Health Care Clients	9	11
Family Medical/Pregnant Women	0	0
Children's Medical and SCHIP	9	11
New Adult	0	0
Persons with Disabilities	0	0
Other Coverage	0	0
Monthly Medical and MH Expenditures - All Funds	\$1,648	\$2,014
General Fund-Federal	\$824	\$1,007
General Fund-State and Other Sources	\$824	\$1,007

## **TOTAL**

	January 2019	April 2019
Number of Employed Clients/Non-Clients	22	25
Number Employed 0-91 Days with Firm	1	2
Number Employed 92-365 Days with Firm	7	8
Number Employed 366+ Days with Firm	14	15
Associated Apple Health Care Clients	53	58
Family Medical/Pregnant Women	6	8
Children's Medical and SCHIP	36	41
New Adult	11	8
Persons with Disabilities	0	1
Other Coverage	0	0
Monthly Medical and MH Expenditures - All Funds	\$14,468	\$15,814
General Fund-Federal	\$9,619	\$9,668
General Fund-State and Other Sources	\$4,849	\$6,146

#### 884. MID-VALLEY HOSPITAL

### Clients and non-clients with dependents with Apple Health Care coverage, by type of coverage

Associated Apple Health Care clients and estimated medical and mental health expenditures PREPARED BY: DSHS Research and Data Analysis Division, September 2019

## Employed Apple Health Care (AHC) clients and their AHC-covered dependents

	January 2019	April 2019
Number of Employed Clients	12	9
Number Employed 0-91 Days with Firm	1	0
Number Employed 92-365 Days with Firm	1	1
Number Employed 366+ Days with Firm	10	8
Associated Apple Health Care Clients	36	26
Family Medical/Pregnant Women	5	3
Children's Medical and SCHIP	21	14
New Adult	10	9
Persons with Disabilities	0	0
Other Coverage	0	0
Monthly Medical and MH Expenditures - All Funds	\$10,632	\$7,991
General Fund-Federal	\$7,484	\$5,947
General Fund-State and Other Sources	\$3,148	\$2,044

# Non-client individuals with dependents with Apple Health Care coverage

	January 2019	April 2019
Number of Employed Non-Clients	12	14
Number Employed 0-91 Days with Firm	0	1
Number Employed 92-365 Days with Firm	0	0
Number Employed 366+ Days with Firm	12	13
Associated Apple Health Care Clients	21	30
Family Medical/Pregnant Women	0	0
Children's Medical and SCHIP	21	30
New Adult	0	0
Persons with Disabilities	0	0
Other Coverage	0	0
Monthly Medical and MH Expenditures - All Funds	\$3,827	\$5,475
General Fund-Federal	\$1,966	\$2,790
General Fund-State and Other Sources	\$1,861	\$2,686

## **TOTAL**

	January 2019	April 2019
Number of Employed Clients/Non-Clients	24	23
Number Employed 0-91 Days with Firm	1	1
Number Employed 92-365 Days with Firm	1	1
Number Employed 366+ Days with Firm	22	21
Associated Apple Health Care Clients	57	56
Family Medical/Pregnant Women	5	3
Children's Medical and SCHIP	42	44
New Adult	10	9
Persons with Disabilities	0	0
Other Coverage	0	0
Monthly Medical and MH Expenditures - All Funds	\$14,459	\$13,466
General Fund-Federal	\$9,450	\$8,737
General Fund-State and Other Sources	\$5,009	\$4,729

#### 884. SAMARITAN HEALTHCARE

### Clients and non-clients with dependents with Apple Health Care coverage, by type of coverage

Associated Apple Health Care clients and estimated medical and mental health expenditures PREPARED BY: DSHS Research and Data Analysis Division, September 2019

### Employed Apple Health Care (AHC) clients and their AHC-covered dependents

	January 2019	April 2019
Number of Employed Clients	15	16
Number Employed 0-91 Days with Firm	1	0
Number Employed 92-365 Days with Firm	4	5
Number Employed 366+ Days with Firm	10	11
Associated Apple Health Care Clients	39	43
Family Medical/Pregnant Women	3	3
Children's Medical and SCHIP	22	27
New Adult	14	13
Persons with Disabilities	0	0
Other Coverage	0	0
Monthly Medical and MH Expenditures - All Funds	\$11,715	\$12,179
General Fund-Federal	\$8,893	\$8,908
General Fund-State and Other Sources	\$2,822	\$3,270

# Non-client individuals with dependents with Apple Health Care coverage

	January 2019	April 2019
Number of Employed Non-Clients	8	8
Number Employed 0-91 Days with Firm	0	0
Number Employed 92-365 Days with Firm	0	0
Number Employed 366+ Days with Firm	8	8
Associated Apple Health Care Clients	19	19
Family Medical/Pregnant Women	0	0
Children's Medical and SCHIP	18	18
New Adult	0	0
Persons with Disabilities	1	1
Other Coverage	0	0
Monthly Medical and MH Expenditures - All Funds	\$4,127	\$4,118
General Fund-Federal	\$2,220	\$2,241
General Fund-State and Other Sources	\$1,907	\$1,876

## **TOTAL**

	January 2019	April 2019
Number of Employed Clients/Non-Clients	23	24
Number Employed 0-91 Days with Firm	1	0
Number Employed 92-365 Days with Firm	4	5
Number Employed 366+ Days with Firm	18	19
Associated Apple Health Care Clients	58	62
Family Medical/Pregnant Women	3	3
Children's Medical and SCHIP	40	45
New Adult	14	13
Persons with Disabilities	1	1
Other Coverage	0	0
Monthly Medical and MH Expenditures - All Funds	\$15,842	\$16,296
General Fund-Federal	\$11,113	\$11,149
General Fund-State and Other Sources	\$4,729	\$5,147

#### 884. US CELLULAR

### Clients and non-clients with dependents with Apple Health Care coverage, by type of coverage

Associated Apple Health Care clients and estimated medical and mental health expenditures PREPARED BY: DSHS Research and Data Analysis Division, September 2019

## Employed Apple Health Care (AHC) clients and their AHC-covered dependents

	January 2019	April 2019
Number of Employed Clients	8	10
Number Employed 0-91 Days with Firm	0	1
Number Employed 92-365 Days with Firm	1	2
Number Employed 366+ Days with Firm	7	7
Associated Apple Health Care Clients	23	23
Family Medical/Pregnant Women	5	3
Children's Medical and SCHIP	15	14
New Adult	3	6
Persons with Disabilities	0	0
Other Coverage	0	0
Monthly Medical and MH Expenditures - All Funds	\$6,371	\$6,636
General Fund-Federal	\$3,836	\$4,619
General Fund-State and Other Sources	\$2,535	\$2,017

# Non-client individuals with dependents with Apple Health Care coverage

	January 2019	April 2019
Number of Employed Non-Clients	16	13
Number Employed 0-91 Days with Firm	0	0
Number Employed 92-365 Days with Firm	1	0
Number Employed 366+ Days with Firm	15	13
Associated Apple Health Care Clients	32	26
Family Medical/Pregnant Women	1	0
Children's Medical and SCHIP	31	26
New Adult	0	0
Persons with Disabilities	0	0
Other Coverage	0	0
Monthly Medical and MH Expenditures - All Funds	\$6,065	\$4,733
General Fund-Federal	\$3,215	\$2,445
General Fund-State and Other Sources	\$2,850	\$2,288

## **TOTAL**

	January 2019	April 2019
Number of Employed Clients/Non-Clients	24	23
Number Employed 0-91 Days with Firm	0	1
Number Employed 92-365 Days with Firm	2	2
Number Employed 366+ Days with Firm	22	20
Associated Apple Health Care Clients	55	49
Family Medical/Pregnant Women	6	3
Children's Medical and SCHIP	46	40
New Adult	3	6
Persons with Disabilities	0	0
Other Coverage	0	0
Monthly Medical and MH Expenditures - All Funds	\$12,437	\$11,369
General Fund-Federal	\$7,051	\$7,064
General Fund-State and Other Sources	\$5,385	\$4,305

#### 890. BENEFICIAL

### Clients and non-clients with dependents with Apple Health Care coverage, by type of coverage

Associated Apple Health Care clients and estimated medical and mental health expenditures PREPARED BY: DSHS Research and Data Analysis Division, September 2019

## Employed Apple Health Care (AHC) clients and their AHC-covered dependents

	January 2019	April 2019
Number of Employed Clients	19	18
Number Employed 0-91 Days with Firm	1	2
Number Employed 92-365 Days with Firm	8	5
Number Employed 366+ Days with Firm	10	11
Associated Apple Health Care Clients	52	48
Family Medical/Pregnant Women	3	4
Children's Medical and SCHIP	28	27
New Adult	19	16
Persons with Disabilities	2	1
Other Coverage	0	0
Monthly Medical and MH Expenditures - All Funds	\$16,485	\$14,513
General Fund-Federal	\$12,362	\$10,726
General Fund-State and Other Sources	\$4,123	\$3,787

# Non-client individuals with dependents with Apple Health Care coverage

	January 2019	April 2019
Number of Employed Non-Clients	5	4
Number Employed 0-91 Days with Firm	0	0
Number Employed 92-365 Days with Firm	0	0
Number Employed 366+ Days with Firm	5	4
Associated Apple Health Care Clients	5	4
Family Medical/Pregnant Women	0	0
Children's Medical and SCHIP	5	3
New Adult	0	1
Persons with Disabilities	0	0
Other Coverage	0	0
Monthly Medical and MH Expenditures - All Funds	\$916	\$1,001
General Fund-Federal	\$458	\$717
General Fund-State and Other Sources	\$458	\$284

## **TOTAL**

	January 2019	April 2019
Number of Employed Clients/Non-Clients	24	22
Number Employed 0-91 Days with Firm	1	2
Number Employed 92-365 Days with Firm	8	5
Number Employed 366+ Days with Firm	15	15
Associated Apple Health Care Clients	57	52
Family Medical/Pregnant Women	3	4
Children's Medical and SCHIP	33	30
New Adult	19	17
Persons with Disabilities	2	1
Other Coverage	0	0
Monthly Medical and MH Expenditures - All Funds	\$17,400	\$15,514
General Fund-Federal	\$12,820	\$11,443
General Fund-State and Other Sources	\$4,580	\$4,071

#### 890. C & O NURSERY

### Clients and non-clients with dependents with Apple Health Care coverage, by type of coverage

Associated Apple Health Care clients and estimated medical and mental health expenditures PREPARED BY: DSHS Research and Data Analysis Division, September 2019

## Employed Apple Health Care (AHC) clients and their AHC-covered dependents

	January 2019	April 2019
Number of Employed Clients	1	1
Number Employed 0-91 Days with Firm	0	0
Number Employed 92-365 Days with Firm	0	0
Number Employed 366+ Days with Firm	1	1
Associated Apple Health Care Clients	5	5
Family Medical/Pregnant Women	0	0
Children's Medical and SCHIP	4	4
New Adult	1	1
Persons with Disabilities	0	0
Other Coverage	0	0
Monthly Medical and MH Expenditures - All Funds	\$1,184	\$1,184
General Fund-Federal	\$809	\$809
General Fund-State and Other Sources	\$375	\$375

# Non-client individuals with dependents with Apple Health Care coverage

	January 2019	April 2019
Number of Employed Non-Clients	21	23
Number Employed 0-91 Days with Firm	2	1
Number Employed 92-365 Days with Firm	2	3
Number Employed 366+ Days with Firm	17	19
Associated Apple Health Care Clients	39	47
Family Medical/Pregnant Women	0	0
Children's Medical and SCHIP	38	46
New Adult	1	1
Persons with Disabilities	0	0
Other Coverage	0	0
Monthly Medical and MH Expenditures - All Funds	\$7,240	\$8,705
General Fund-Federal	\$3,797	\$4,530
General Fund-State and Other Sources	\$3,443	\$4,176

## **TOTAL**

	January 2019	April 2019
Number of Employed Clients/Non-Clients	22	24
Number Employed 0-91 Days with Firm	2	1
Number Employed 92-365 Days with Firm	2	3
Number Employed 366+ Days with Firm	18	20
Associated Apple Health Care Clients	44	52
Family Medical/Pregnant Women	0	0
Children's Medical and SCHIP	42	50
New Adult	2	2
Persons with Disabilities	0	0
Other Coverage	0	0
Monthly Medical and MH Expenditures - All Funds	\$8,424	\$9,889
General Fund-Federal	\$4,606	\$5,338
General Fund-State and Other Sources	\$3,818	\$4,551

#### 890. EDWARD JONES

### Clients and non-clients with dependents with Apple Health Care coverage, by type of coverage

Associated Apple Health Care clients and estimated medical and mental health expenditures PREPARED BY: DSHS Research and Data Analysis Division, September 2019

## Employed Apple Health Care (AHC) clients and their AHC-covered dependents

	January 2019	April 2019
Number of Employed Clients	14	11
Number Employed 0-91 Days with Firm	0	0
Number Employed 92-365 Days with Firm	2	2
Number Employed 366+ Days with Firm	12	9
Associated Apple Health Care Clients	35	29
Family Medical/Pregnant Women	6	6
Children's Medical and SCHIP	20	16
New Adult	9	7
Persons with Disabilities	0	0
Other Coverage	0	0
Monthly Medical and MH Expenditures - All Funds	\$10,451	\$8,815
General Fund-Federal	\$7,177	\$5,925
General Fund-State and Other Sources	\$3,274	\$2,890

# Non-client individuals with dependents with Apple Health Care coverage

	January 2019	April 2019
Number of Employed Non-Clients	11	10
Number Employed 0-91 Days with Firm	0	0
Number Employed 92-365 Days with Firm	0	0
Number Employed 366+ Days with Firm	11	10
Associated Apple Health Care Clients	23	20
Family Medical/Pregnant Women	0	0
Children's Medical and SCHIP	23	20
New Adult	0	0
Persons with Disabilities	0	0
Other Coverage	0	0
Monthly Medical and MH Expenditures - All Funds	\$4,146	\$3,653
General Fund-Federal	\$2,256	\$1,853
General Fund-State and Other Sources	\$1,891	\$1,801

## **TOTAL**

	January 2019	April 2019
Number of Employed Clients/Non-Clients	25	21
Number Employed 0-91 Days with Firm	0	0
Number Employed 92-365 Days with Firm	2	2
Number Employed 366+ Days with Firm	23	19
Associated Apple Health Care Clients	58	49
Family Medical/Pregnant Women	6	6
Children's Medical and SCHIP	43	36
New Adult	9	7
Persons with Disabilities	0	0
Other Coverage	0	0
Monthly Medical and MH Expenditures - All Funds	\$14,598	\$12,468
General Fund-Federal	\$9,433	\$7,778
General Fund-State and Other Sources	\$5,165	\$4,690

#### 890. IDEAL OPTION

### Clients and non-clients with dependents with Apple Health Care coverage, by type of coverage

Associated Apple Health Care clients and estimated medical and mental health expenditures PREPARED BY: DSHS Research and Data Analysis Division, September 2019

## Employed Apple Health Care (AHC) clients and their AHC-covered dependents

	January 2019	April 2019
Number of Employed Clients	14	18
Number Employed 0-91 Days with Firm	1	3
Number Employed 92-365 Days with Firm	11	11
Number Employed 366+ Days with Firm	2	4
Associated Apple Health Care Clients	41	52
Family Medical/Pregnant Women	9	10
Children's Medical and SCHIP	24	32
New Adult	8	10
Persons with Disabilities	0	0
Other Coverage	0	0
Monthly Medical and MH Expenditures - All Funds	\$12,093	\$14,916
General Fund-Federal	\$7,781	\$9,626
General Fund-State and Other Sources	\$4,312	\$5,290

# Non-client individuals with dependents with Apple Health Care coverage

	January 2019	April 2019
Number of Employed Non-Clients	6	8
Number Employed 0-91 Days with Firm	1	0
Number Employed 92-365 Days with Firm	2	3
Number Employed 366+ Days with Firm	3	5
Associated Apple Health Care Clients	9	13
Family Medical/Pregnant Women	0	0
Children's Medical and SCHIP	9	13
New Adult	0	0
Persons with Disabilities	0	0
Other Coverage	0	0
Monthly Medical and MH Expenditures - All Funds	\$1,648	\$2,381
General Fund-Federal	\$824	\$1,190
General Fund-State and Other Sources	\$824	\$1,190

## **TOTAL**

	January 2019	April 2019
Number of Employed Clients/Non-Clients	20	26
Number Employed 0-91 Days with Firm	2	3
Number Employed 92-365 Days with Firm	13	14
Number Employed 366+ Days with Firm	5	9
Associated Apple Health Care Clients	50	65
Family Medical/Pregnant Women	9	10
Children's Medical and SCHIP	33	45
New Adult	8	10
Persons with Disabilities	0	0
Other Coverage	0	0
Monthly Medical and MH Expenditures - All Funds	\$13,742	\$17,296
General Fund-Federal	\$8,605	\$10,817
General Fund-State and Other Sources	\$5,136	\$6,480

#### 890. REGENCY AT THE PARK

### Clients and non-clients with dependents with Apple Health Care coverage, by type of coverage

Associated Apple Health Care clients and estimated medical and mental health expenditures PREPARED BY: DSHS Research and Data Analysis Division, September 2019

### Employed Apple Health Care (AHC) clients and their AHC-covered dependents

	January 2019	April 2019
Number of Employed Clients	14	14
Number Employed 0-91 Days with Firm	0	0
Number Employed 92-365 Days with Firm	1	3
Number Employed 366+ Days with Firm	13	11
Associated Apple Health Care Clients	34	37
Family Medical/Pregnant Women	4	7
Children's Medical and SCHIP	20	22
New Adult	10	8
Persons with Disabilities	0	0
Other Coverage	0	0
Monthly Medical and MH Expenditures - All Funds	\$9,995	\$10,819
General Fund-Federal	\$7,166	\$7,144
General Fund-State and Other Sources	\$2,829	\$3,675

# Non-client individuals with dependents with Apple Health Care coverage

	January 2019	April 2019
Number of Employed Non-Clients	8	10
Number Employed 0-91 Days with Firm	0	0
Number Employed 92-365 Days with Firm	0	0
Number Employed 366+ Days with Firm	8	10
Associated Apple Health Care Clients	15	16
Family Medical/Pregnant Women	0	0
Children's Medical and SCHIP	15	16
New Adult	0	0
Persons with Disabilities	0	0
Other Coverage	0	0
Monthly Medical and MH Expenditures - All Funds	\$2,710	\$2,874
General Fund-Federal	\$1,459	\$1,593
General Fund-State and Other Sources	\$1,251	\$1,281

## **TOTAL**

	January 2019	April 2019
Number of Employed Clients/Non-Clients	22	24
Number Employed 0-91 Days with Firm	0	0
Number Employed 92-365 Days with Firm	1	3
Number Employed 366+ Days with Firm	21	21
Associated Apple Health Care Clients	49	53
Family Medical/Pregnant Women	4	7
Children's Medical and SCHIP	35	38
New Adult	10	8
Persons with Disabilities	0	0
Other Coverage	0	0
Monthly Medical and MH Expenditures - All Funds	\$12,705	\$13,693
General Fund-Federal	\$8,625	\$8,738
General Fund-State and Other Sources	\$4,080	\$4,956

#### 890. SCHWEITZER ENGINEERING LABORATORIES

### Clients and non-clients with dependents with Apple Health Care coverage, by type of coverage

Associated Apple Health Care clients and estimated medical and mental health expenditures PREPARED BY: DSHS Research and Data Analysis Division, September 2019

## Employed Apple Health Care (AHC) clients and their AHC-covered dependents

	January 2019	April 2019
Number of Employed Clients	7	7
Number Employed 0-91 Days with Firm	1	0
Number Employed 92-365 Days with Firm	1	3
Number Employed 366+ Days with Firm	5	4
Associated Apple Health Care Clients	27	29
Family Medical/Pregnant Women	0	2
Children's Medical and SCHIP	17	18
New Adult	10	9
Persons with Disabilities	0	0
Other Coverage	0	0
Monthly Medical and MH Expenditures - All Funds	\$7,631	\$8,270
General Fund-Federal	\$5,984	\$6,086
General Fund-State and Other Sources	\$1,647	\$2,183

# Non-client individuals with dependents with Apple Health Care coverage

	January 2019	April 2019
Number of Employed Non-Clients	15	17
Number Employed 0-91 Days with Firm	0	0
Number Employed 92-365 Days with Firm	1	2
Number Employed 366+ Days with Firm	14	15
Associated Apple Health Care Clients	42	49
Family Medical/Pregnant Women	0	1
Children's Medical and SCHIP	42	48
New Adult	0	0
Persons with Disabilities	0	0
Other Coverage	0	0
Monthly Medical and MH Expenditures - All Funds	\$7,654	\$9,207
General Fund-Federal	\$3,931	\$4,708
General Fund-State and Other Sources	\$3,723	\$4,499

## **TOTAL**

	January 2019	April 2019
Number of Employed Clients/Non-Clients	22	24
Number Employed 0-91 Days with Firm	1	0
Number Employed 92-365 Days with Firm	2	5
Number Employed 366+ Days with Firm	19	19
Associated Apple Health Care Clients	69	78
Family Medical/Pregnant Women	0	3
Children's Medical and SCHIP	59	66
New Adult	10	9
Persons with Disabilities	0	0
Other Coverage	0	0
Monthly Medical and MH Expenditures - All Funds	\$15,285	\$17,476
General Fund-Federal	\$9,915	\$10,794
General Fund-State and Other Sources	\$5,370	\$6,682

#### 890. WALT'S WHOLESALE MEATS

## Clients and non-clients with dependents with Apple Health Care coverage, by type of coverage

Associated Apple Health Care clients and estimated medical and mental health expenditures PREPARED BY: DSHS Research and Data Analysis Division, September 2019

### Employed Apple Health Care (AHC) clients and their AHC-covered dependents

	January 2019	April 2019
Number of Employed Clients	3	3
Number Employed 0-91 Days with Firm	0	0
Number Employed 92-365 Days with Firm	1	1
Number Employed 366+ Days with Firm	2	2
Associated Apple Health Care Clients	5	7
Family Medical/Pregnant Women	0	0
Children's Medical and SCHIP	2	3
New Adult	3	4
Persons with Disabilities	0	0
Other Coverage	0	0
Monthly Medical and MH Expenditures - All Funds	\$1,721	\$2,356
General Fund-Federal	\$1,511	\$2,045
General Fund-State and Other Sources	\$210	\$311

# Non-client individuals with dependents with Apple Health Care coverage

	January 2019	April 2019
Number of Employed Non-Clients	20	20
Number Employed 0-91 Days with Firm	0	0
Number Employed 92-365 Days with Firm	1	0
Number Employed 366+ Days with Firm	19	20
Associated Apple Health Care Clients	53	49
Family Medical/Pregnant Women	0	0
Children's Medical and SCHIP	51	48
New Adult	2	1
Persons with Disabilities	0	0
Other Coverage	0	0
Monthly Medical and MH Expenditures - All Funds	\$10,058	\$9,066
General Fund-Federal	\$5,636	\$4,897
General Fund-State and Other Sources	\$4,422	\$4,169

# **TOTAL**

	January 2019	April 2019
Number of Employed Clients/Non-Clients	23	23
Number Employed 0-91 Days with Firm	0	0
Number Employed 92-365 Days with Firm	2	1
Number Employed 366+ Days with Firm	21	22
Associated Apple Health Care Clients	58	56
Family Medical/Pregnant Women	0	0
Children's Medical and SCHIP	53	51
New Adult	5	5
Persons with Disabilities	0	0
Other Coverage	0	0
Monthly Medical and MH Expenditures - All Funds	\$11,779	\$11,422
General Fund-Federal	\$7,147	\$6,942
General Fund-State and Other Sources	\$4,632	\$4,480

### 897. ACP

## Clients and non-clients with dependents with Apple Health Care coverage, by type of coverage

Associated Apple Health Care clients and estimated medical and mental health expenditures PREPARED BY: DSHS Research and Data Analysis Division, September 2019

# Employed Apple Health Care (AHC) clients and their AHC-covered dependents

	January 2019	April 2019
Number of Employed Clients	19	23
Number Employed 0-91 Days with Firm	1	4
Number Employed 92-365 Days with Firm	9	9
Number Employed 366+ Days with Firm	9	10
Associated Apple Health Care Clients	44	47
Family Medical/Pregnant Women	11	11
Children's Medical and SCHIP	27	28
New Adult	6	8
Persons with Disabilities	0	0
Other Coverage	0	0
Monthly Medical and MH Expenditures - All Funds	\$12,647	\$13,734
General Fund-Federal	\$7,624	\$8,601
General Fund-State and Other Sources	\$5,023	\$5,132

# Non-client individuals with dependents with Apple Health Care coverage

	January 2019	April 2019
Number of Employed Non-Clients	1	2
Number Employed 0-91 Days with Firm	0	0
Number Employed 92-365 Days with Firm	0	1
Number Employed 366+ Days with Firm	1	1
Associated Apple Health Care Clients	5	3
Family Medical/Pregnant Women	0	0
Children's Medical and SCHIP	4	2
New Adult	1	1
Persons with Disabilities	0	0
Other Coverage	0	0
Monthly Medical and MH Expenditures - All Funds	\$1,184	\$818
General Fund-Federal	\$809	\$626
General Fund-State and Other Sources	\$375	\$192

# **TOTAL**

	January 2019	April 2019
Number of Employed Clients/Non-Clients	20	25
Number Employed 0-91 Days with Firm	1	4
Number Employed 92-365 Days with Firm	9	10
Number Employed 366+ Days with Firm	10	11
Associated Apple Health Care Clients	49	50
Family Medical/Pregnant Women	11	11
Children's Medical and SCHIP	31	30
New Adult	7	9
Persons with Disabilities	0	0
Other Coverage	0	0
Monthly Medical and MH Expenditures - All Funds	\$13,831	\$14,552
General Fund-Federal	\$8,433	\$9,227
General Fund-State and Other Sources	\$5,398	\$5,324

#### 897. FARWEST STEEL

## Clients and non-clients with dependents with Apple Health Care coverage, by type of coverage

Associated Apple Health Care clients and estimated medical and mental health expenditures PREPARED BY: DSHS Research and Data Analysis Division, September 2019

# Employed Apple Health Care (AHC) clients and their AHC-covered dependents

	January 2019	April 2019
Number of Employed Clients	8	9
Number Employed 0-91 Days with Firm	2	2
Number Employed 92-365 Days with Firm	2	1
Number Employed 366+ Days with Firm	4	6
Associated Apple Health Care Clients	29	30
Family Medical/Pregnant Women	1	3
Children's Medical and SCHIP	18	18
New Adult	9	8
Persons with Disabilities	1	1
Other Coverage	0	0
Monthly Medical and MH Expenditures - All Funds	\$8,703	\$9,159
General Fund-Federal	\$6,303	\$6,314
General Fund-State and Other Sources	\$2,400	\$2,845

# Non-client individuals with dependents with Apple Health Care coverage

	January 2019	April 2019
Number of Employed Non-Clients	14	14
Number Employed 0-91 Days with Firm	0	0
Number Employed 92-365 Days with Firm	0	0
Number Employed 366+ Days with Firm	14	14
Associated Apple Health Care Clients	37	37
Family Medical/Pregnant Women	1	1
Children's Medical and SCHIP	35	35
New Adult	1	1
Persons with Disabilities	0	0
Other Coverage	0	0
Monthly Medical and MH Expenditures - All Funds	\$7,184	\$7,193
General Fund-Federal	\$4,174	\$4,152
General Fund-State and Other Sources	\$3,010	\$3,041

# **TOTAL**

	January 2019	April 2019
Number of Employed Clients/Non-Clients	22	23
Number Employed 0-91 Days with Firm	2	2
Number Employed 92-365 Days with Firm	2	1
Number Employed 366+ Days with Firm	18	20
Associated Apple Health Care Clients	66	67
Family Medical/Pregnant Women	2	4
Children's Medical and SCHIP	53	53
New Adult	10	9
Persons with Disabilities	1	1
Other Coverage	0	0
Monthly Medical and MH Expenditures - All Funds	\$15,887	\$16,352
General Fund-Federal	\$10,477	\$10,466
General Fund-State and Other Sources	\$5,410	\$5,886

#### 897. RALPHS GREENHOUSE

## Clients and non-clients with dependents with Apple Health Care coverage, by type of coverage

Associated Apple Health Care clients and estimated medical and mental health expenditures PREPARED BY: DSHS Research and Data Analysis Division, September 2019

# Employed Apple Health Care (AHC) clients and their AHC-covered dependents

	January 2019	April 2019
Number of Employed Clients	1	1
Number Employed 0-91 Days with Firm	0	0
Number Employed 92-365 Days with Firm	0	0
Number Employed 366+ Days with Firm	1	1
Associated Apple Health Care Clients	6	5
Family Medical/Pregnant Women	0	0
Children's Medical and SCHIP	4	3
New Adult	2	2
Persons with Disabilities	0	0
Other Coverage	0	0
Monthly Medical and MH Expenditures - All Funds	\$1,636	\$1,453
General Fund-Federal	\$1,252	\$1,160
General Fund-State and Other Sources	\$384	\$293

# Non-client individuals with dependents with Apple Health Care coverage

	January 2019	April 2019
Number of Employed Non-Clients	24	19
Number Employed 0-91 Days with Firm	0	0
Number Employed 92-365 Days with Firm	5	0
Number Employed 366+ Days with Firm	19	19
Associated Apple Health Care Clients	54	44
Family Medical/Pregnant Women	0	0
Children's Medical and SCHIP	54	44
New Adult	0	0
Persons with Disabilities	0	0
Other Coverage	0	0
Monthly Medical and MH Expenditures - All Funds	\$9,732	\$7,900
General Fund-Federal	\$4,961	\$4,045
General Fund-State and Other Sources	\$4,771	\$3,855

# **TOTAL**

	January 2019	April 2019
Number of Employed Clients/Non-Clients	25	20
Number Employed 0-91 Days with Firm	0	0
Number Employed 92-365 Days with Firm	5	0
Number Employed 366+ Days with Firm	20	20
Associated Apple Health Care Clients	60	49
Family Medical/Pregnant Women	0	0
Children's Medical and SCHIP	58	47
New Adult	2	2
Persons with Disabilities	0	0
Other Coverage	0	0
Monthly Medical and MH Expenditures - All Funds	\$11,368	\$9,353
General Fund-Federal	\$6,213	\$5,205
General Fund-State and Other Sources	\$5,155	\$4,148

#### 897. THE MAIDS

## Clients and non-clients with dependents with Apple Health Care coverage, by type of coverage

Associated Apple Health Care clients and estimated medical and mental health expenditures PREPARED BY: DSHS Research and Data Analysis Division, September 2019

# Employed Apple Health Care (AHC) clients and their AHC-covered dependents

	January 2019	April 2019
Number of Employed Clients	12	11
Number Employed 0-91 Days with Firm	0	0
Number Employed 92-365 Days with Firm	4	2
Number Employed 366+ Days with Firm	8	9
Associated Apple Health Care Clients	29	25
Family Medical/Pregnant Women	2	2
Children's Medical and SCHIP	20	16
New Adult	7	7
Persons with Disabilities	0	0
Other Coverage	0	0
Monthly Medical and MH Expenditures - All Funds	\$7,732	\$6,959
General Fund-Federal	\$5,384	\$4,940
General Fund-State and Other Sources	\$2,348	\$2,018

# Non-client individuals with dependents with Apple Health Care coverage

	January 2019	April 2019
Number of Employed Non-Clients	12	10
Number Employed 0-91 Days with Firm	0	0
Number Employed 92-365 Days with Firm	0	0
Number Employed 366+ Days with Firm	12	10
Associated Apple Health Care Clients	24	20
Family Medical/Pregnant Women	0	0
Children's Medical and SCHIP	24	20
New Adult	0	0
Persons with Disabilities	0	0
Other Coverage	0	0
Monthly Medical and MH Expenditures - All Funds	\$4,395	\$3,663
General Fund-Federal	\$2,198	\$1,831
General Fund-State and Other Sources	\$2,198	\$1,831

# **TOTAL**

	January 2019	April 2019
Number of Employed Clients/Non-Clients	24	21
Number Employed 0-91 Days with Firm	0	0
Number Employed 92-365 Days with Firm	4	2
Number Employed 366+ Days with Firm	20	19
Associated Apple Health Care Clients	53	45
Family Medical/Pregnant Women	2	2
Children's Medical and SCHIP	44	36
New Adult	7	7
Persons with Disabilities	0	0
Other Coverage	0	0
Monthly Medical and MH Expenditures - All Funds	\$12,128	\$10,621
General Fund-Federal	\$7,582	\$6,772
General Fund-State and Other Sources	\$4,546	\$3,850

#### 901. AMADA SENIOR CARE

## Clients and non-clients with dependents with Apple Health Care coverage, by type of coverage

Associated Apple Health Care clients and estimated medical and mental health expenditures PREPARED BY: DSHS Research and Data Analysis Division, September 2019

# Employed Apple Health Care (AHC) clients and their AHC-covered dependents

	January 2019	April 2019
Number of Employed Clients	19	18
Number Employed 0-91 Days with Firm	6	4
Number Employed 92-365 Days with Firm	4	6
Number Employed 366+ Days with Firm	9	8
Associated Apple Health Care Clients	46	41
Family Medical/Pregnant Women	6	5
Children's Medical and SCHIP	27	22
New Adult	13	14
Persons with Disabilities	0	0
Other Coverage	0	0
Monthly Medical and MH Expenditures - All Funds	\$13,540	\$12,622
General Fund-Federal	\$9,589	\$9,347
General Fund-State and Other Sources	\$3,951	\$3,276

# Non-client individuals with dependents with Apple Health Care coverage

	January 2019	April 2019
Number of Employed Non-Clients	4	3
Number Employed 0-91 Days with Firm	1	0
Number Employed 92-365 Days with Firm	2	2
Number Employed 366+ Days with Firm	1	1
Associated Apple Health Care Clients	5	4
Family Medical/Pregnant Women	0	0
Children's Medical and SCHIP	5	4
New Adult	0	0
Persons with Disabilities	0	0
Other Coverage	0	0
Monthly Medical and MH Expenditures - All Funds	\$916	\$733
General Fund-Federal	\$458	\$366
General Fund-State and Other Sources	\$458	\$366

# **TOTAL**

	January 2019	April 2019
Number of Employed Clients/Non-Clients	23	21
Number Employed 0-91 Days with Firm	7	4
Number Employed 92-365 Days with Firm	6	8
Number Employed 366+ Days with Firm	10	9
Associated Apple Health Care Clients	51	45
Family Medical/Pregnant Women	6	5
Children's Medical and SCHIP	32	26
New Adult	13	14
Persons with Disabilities	0	0
Other Coverage	0	0
Monthly Medical and MH Expenditures - All Funds	\$14,456	\$13,355
General Fund-Federal	\$10,047	\$9,713
General Fund-State and Other Sources	\$4,409	\$3,642

#### 901. KITSAP CREDIT UNION

## Clients and non-clients with dependents with Apple Health Care coverage, by type of coverage

Associated Apple Health Care clients and estimated medical and mental health expenditures PREPARED BY: DSHS Research and Data Analysis Division, September 2019

# Employed Apple Health Care (AHC) clients and their AHC-covered dependents

	January 2019	April 2019
Number of Employed Clients	10	7
Number Employed 0-91 Days with Firm	1	1
Number Employed 92-365 Days with Firm	0	0
Number Employed 366+ Days with Firm	9	6
Associated Apple Health Care Clients	29	20
Family Medical/Pregnant Women	2	2
Children's Medical and SCHIP	18	13
New Adult	9	5
Persons with Disabilities	0	0
Other Coverage	0	0
Monthly Medical and MH Expenditures - All Funds	\$8,270	\$5,547
General Fund-Federal	\$6,086	\$3,858
General Fund-State and Other Sources	\$2,183	\$1,689

# Non-client individuals with dependents with Apple Health Care coverage

	January 2019	April 2019
Number of Employed Non-Clients	12	15
Number Employed 0-91 Days with Firm	0	0
Number Employed 92-365 Days with Firm	0	0
Number Employed 366+ Days with Firm	12	15
Associated Apple Health Care Clients	21	29
Family Medical/Pregnant Women	0	0
Children's Medical and SCHIP	21	29
New Adult	0	0
Persons with Disabilities	0	0
Other Coverage	0	0
Monthly Medical and MH Expenditures - All Funds	\$3,799	\$5,236
General Fund-Federal	\$2,030	\$2,826
General Fund-State and Other Sources	\$1,769	\$2,409

# **TOTAL**

	January 2019	April 2019
Number of Employed Clients/Non-Clients	22	22
Number Employed 0-91 Days with Firm	1	1
Number Employed 92-365 Days with Firm	0	0
Number Employed 366+ Days with Firm	21	21
Associated Apple Health Care Clients	50	49
Family Medical/Pregnant Women	2	2
Children's Medical and SCHIP	39	42
New Adult	9	5
Persons with Disabilities	0	0
Other Coverage	0	0
Monthly Medical and MH Expenditures - All Funds	\$12,069	\$10,783
General Fund-Federal	\$8,116	\$6,684
General Fund-State and Other Sources	\$3,952	\$4,099

#### 901. LIBERTY DAIRY

### Clients and non-clients with dependents with Apple Health Care coverage, by type of coverage

Associated Apple Health Care clients and estimated medical and mental health expenditures PREPARED BY: DSHS Research and Data Analysis Division, September 2019

# Employed Apple Health Care (AHC) clients and their AHC-covered dependents

	January 2019	April 2019
Number of Employed Clients	1	1
Number Employed 0-91 Days with Firm	0	0
Number Employed 92-365 Days with Firm	0	0
Number Employed 366+ Days with Firm	1	1
Associated Apple Health Care Clients	5	5
Family Medical/Pregnant Women	0	0
Children's Medical and SCHIP	3	3
New Adult	2	2
Persons with Disabilities	0	0
Other Coverage	0	0
Monthly Medical and MH Expenditures - All Funds	\$1,453	\$1,453
General Fund-Federal	\$1,160	\$1,160
General Fund-State and Other Sources	\$293	\$293

# Non-client individuals with dependents with Apple Health Care coverage

	January 2019	April 2019
Number of Employed Non-Clients	21	21
Number Employed 0-91 Days with Firm	0	0
Number Employed 92-365 Days with Firm	1	1
Number Employed 366+ Days with Firm	20	20
Associated Apple Health Care Clients	50	48
Family Medical/Pregnant Women	0	0
Children's Medical and SCHIP	48	46
New Adult	2	2
Persons with Disabilities	0	0
Other Coverage	0	0
Monthly Medical and MH Expenditures - All Funds	\$9,422	\$9,065
General Fund-Federal	\$5,043	\$4,839
General Fund-State and Other Sources	\$4,379	\$4,226

# **TOTAL**

	January 2019	April 2019
Number of Employed Clients/Non-Clients	22	22
Number Employed 0-91 Days with Firm	0	0
Number Employed 92-365 Days with Firm	1	1
Number Employed 366+ Days with Firm	21	21
Associated Apple Health Care Clients	55	53
Family Medical/Pregnant Women	0	0
Children's Medical and SCHIP	51	49
New Adult	4	4
Persons with Disabilities	0	0
Other Coverage	0	0
Monthly Medical and MH Expenditures - All Funds	\$10,875	\$10,518
General Fund-Federal	\$6,203	\$5,999
General Fund-State and Other Sources	\$4,671	\$4,519

#### 901. MAVERICK

## Clients and non-clients with dependents with Apple Health Care coverage, by type of coverage

Associated Apple Health Care clients and estimated medical and mental health expenditures PREPARED BY: DSHS Research and Data Analysis Division, September 2019

# Employed Apple Health Care (AHC) clients and their AHC-covered dependents

	January 2019	April 2019
Number of Employed Clients	18	14
Number Employed 0-91 Days with Firm	1	2
Number Employed 92-365 Days with Firm	5	5
Number Employed 366+ Days with Firm	12	7
Associated Apple Health Care Clients	49	41
Family Medical/Pregnant Women	3	3
Children's Medical and SCHIP	30	26
New Adult	16	12
Persons with Disabilities	0	0
Other Coverage	0	0
Monthly Medical and MH Expenditures - All Funds	\$14,074	\$11,534
General Fund-Federal	\$10,532	\$8,395
General Fund-State and Other Sources	\$3,542	\$3,139

# Non-client individuals with dependents with Apple Health Care coverage

	January 2019	April 2019
Number of Employed Non-Clients	4	8
Number Employed 0-91 Days with Firm	0	2
Number Employed 92-365 Days with Firm	1	1
Number Employed 366+ Days with Firm	3	5
Associated Apple Health Care Clients	4	10
Family Medical/Pregnant Women	0	0
Children's Medical and SCHIP	3	9
New Adult	1	1
Persons with Disabilities	0	0
Other Coverage	0	0
Monthly Medical and MH Expenditures - All Funds	\$1,001	\$2,100
General Fund-Federal	\$717	\$1,267
General Fund-State and Other Sources	\$284	\$833

# **TOTAL**

	January 2019	April 2019
Number of Employed Clients/Non-Clients	22	22
Number Employed 0-91 Days with Firm	1	4
Number Employed 92-365 Days with Firm	6	6
Number Employed 366+ Days with Firm	15	12
Associated Apple Health Care Clients	53	51
Family Medical/Pregnant Women	3	3
Children's Medical and SCHIP	33	35
New Adult	17	13
Persons with Disabilities	0	0
Other Coverage	0	0
Monthly Medical and MH Expenditures - All Funds	\$15,075	\$13,634
General Fund-Federal	\$11,250	\$9,662
General Fund-State and Other Sources	\$3,825	\$3,972

### 901. SCI

## Clients and non-clients with dependents with Apple Health Care coverage, by type of coverage

Associated Apple Health Care clients and estimated medical and mental health expenditures PREPARED BY: DSHS Research and Data Analysis Division, September 2019

# Employed Apple Health Care (AHC) clients and their AHC-covered dependents

	January 2019	April 2019
Number of Employed Clients	14	13
Number Employed 0-91 Days with Firm	0	0
Number Employed 92-365 Days with Firm	1	0
Number Employed 366+ Days with Firm	13	13
Associated Apple Health Care Clients	46	40
Family Medical/Pregnant Women	2	1
Children's Medical and SCHIP	26	21
New Adult	18	18
Persons with Disabilities	0	0
Other Coverage	0	0
Monthly Medical and MH Expenditures - All Funds	\$13,800	\$12,431
General Fund-Federal	\$10,803	\$10,118
General Fund-State and Other Sources	\$2,997	\$2,312

# Non-client individuals with dependents with Apple Health Care coverage

	January 2019	April 2019
Number of Employed Non-Clients	9	8
Number Employed 0-91 Days with Firm	0	0
Number Employed 92-365 Days with Firm	0	0
Number Employed 366+ Days with Firm	9	8
Associated Apple Health Care Clients	13	12
Family Medical/Pregnant Women	0	0
Children's Medical and SCHIP	13	12
New Adult	0	0
Persons with Disabilities	0	0
Other Coverage	0	0
Monthly Medical and MH Expenditures - All Funds	\$2,362	\$2,160
General Fund-Federal	\$1,233	\$1,184
General Fund-State and Other Sources	\$1,129	\$976

# **TOTAL**

	January 2019	April 2019
Number of Employed Clients/Non-Clients	23	21
Number Employed 0-91 Days with Firm	0	0
Number Employed 92-365 Days with Firm	1	0
Number Employed 366+ Days with Firm	22	21
Associated Apple Health Care Clients	59	52
Family Medical/Pregnant Women	2	1
Children's Medical and SCHIP	39	33
New Adult	18	18
Persons with Disabilities	0	0
Other Coverage	0	0
Monthly Medical and MH Expenditures - All Funds	\$16,162	\$14,591
General Fund-Federal	\$12,036	\$11,303
General Fund-State and Other Sources	\$4,126	\$3,288

#### 901. SOUTH BEND PRODUCTS

## Clients and non-clients with dependents with Apple Health Care coverage, by type of coverage

Associated Apple Health Care clients and estimated medical and mental health expenditures PREPARED BY: DSHS Research and Data Analysis Division, September 2019

# Employed Apple Health Care (AHC) clients and their AHC-covered dependents

	January 2019	April 2019
Number of Employed Clients	9	8
Number Employed 0-91 Days with Firm	2	0
Number Employed 92-365 Days with Firm	6	7
Number Employed 366+ Days with Firm	1	1
Associated Apple Health Care Clients	16	15
Family Medical/Pregnant Women	1	1
Children's Medical and SCHIP	6	6
New Adult	9	8
Persons with Disabilities	0	0
Other Coverage	0	0
Monthly Medical and MH Expenditures - All Funds	\$5,618	\$5,166
General Fund-Federal	\$4,761	\$4,318
General Fund-State and Other Sources	\$858	\$849

# Non-client individuals with dependents with Apple Health Care coverage

	January 2019	April 2019
Number of Employed Non-Clients	14	13
Number Employed 0-91 Days with Firm	0	0
Number Employed 92-365 Days with Firm	4	1
Number Employed 366+ Days with Firm	10	12
Associated Apple Health Care Clients	34	28
Family Medical/Pregnant Women	0	0
Children's Medical and SCHIP	34	28
New Adult	0	0
Persons with Disabilities	0	0
Other Coverage	0	0
Monthly Medical and MH Expenditures - All Funds	\$6,116	\$5,077
General Fund-Federal	\$3,023	\$2,508
General Fund-State and Other Sources	\$3,093	\$2,569

# **TOTAL**

	January 2019	April 2019
Number of Employed Clients/Non-Clients	23	21
Number Employed 0-91 Days with Firm	2	0
Number Employed 92-365 Days with Firm	10	8
Number Employed 366+ Days with Firm	11	13
Associated Apple Health Care Clients	50	43
Family Medical/Pregnant Women	1	1
Children's Medical and SCHIP	40	34
New Adult	9	8
Persons with Disabilities	0	0
Other Coverage	0	0
Monthly Medical and MH Expenditures - All Funds	\$11,734	\$10,244
General Fund-Federal	\$7,783	\$6,826
General Fund-State and Other Sources	\$3,951	\$3,418

### **901. ZIP TRIP**

## Clients and non-clients with dependents with Apple Health Care coverage, by type of coverage

Associated Apple Health Care clients and estimated medical and mental health expenditures PREPARED BY: DSHS Research and Data Analysis Division, September 2019

# Employed Apple Health Care (AHC) clients and their AHC-covered dependents

	January 2019	April 2019
Number of Employed Clients	15	15
Number Employed 0-91 Days with Firm	2	2
Number Employed 92-365 Days with Firm	5	3
Number Employed 366+ Days with Firm	8	10
Associated Apple Health Care Clients	42	38
Family Medical/Pregnant Women	6	4
Children's Medical and SCHIP	22	19
New Adult	14	15
Persons with Disabilities	0	0
Other Coverage	0	0
Monthly Medical and MH Expenditures - All Funds	\$13,076	\$12,071
General Fund-Federal	\$9,574	\$9,288
General Fund-State and Other Sources	\$3,502	\$2,783

# Non-client individuals with dependents with Apple Health Care coverage

	January 2019	April 2019
Number of Employed Non-Clients	8	6
Number Employed 0-91 Days with Firm	0	0
Number Employed 92-365 Days with Firm	0	0
Number Employed 366+ Days with Firm	8	6
Associated Apple Health Care Clients	16	13
Family Medical/Pregnant Women	0	0
Children's Medical and SCHIP	16	13
New Adult	0	0
Persons with Disabilities	0	0
Other Coverage	0	0
Monthly Medical and MH Expenditures - All Funds	\$2,902	\$2,381
General Fund-Federal	\$1,529	\$1,190
General Fund-State and Other Sources	\$1,373	\$1,190

# **TOTAL**

	January 2019	April 2019
Number of Employed Clients/Non-Clients	23	21
Number Employed 0-91 Days with Firm	2	2
Number Employed 92-365 Days with Firm	5	3
Number Employed 366+ Days with Firm	16	16
Associated Apple Health Care Clients	58	51
Family Medical/Pregnant Women	6	4
Children's Medical and SCHIP	38	32
New Adult	14	15
Persons with Disabilities	0	0
Other Coverage	0	0
Monthly Medical and MH Expenditures - All Funds	\$15,978	\$14,451
General Fund-Federal	\$11,103	\$10,478
General Fund-State and Other Sources	\$4,875	\$3,973

#### 908. CHEWELAH CASINO

## Clients and non-clients with dependents with Apple Health Care coverage, by type of coverage

Associated Apple Health Care clients and estimated medical and mental health expenditures PREPARED BY: DSHS Research and Data Analysis Division, September 2019

# Employed Apple Health Care (AHC) clients and their AHC-covered dependents

	January 2019	April 2019
Number of Employed Clients	8	7
Number Employed 0-91 Days with Firm	0	0
Number Employed 92-365 Days with Firm	1	1
Number Employed 366+ Days with Firm	7	6
Associated Apple Health Care Clients	25	24
Family Medical/Pregnant Women	1	2
Children's Medical and SCHIP	13	13
New Adult	9	8
Persons with Disabilities	2	1
Other Coverage	0	0
Monthly Medical and MH Expenditures - All Funds	\$8,072	\$7,187
General Fund-Federal	\$5,988	\$5,328
General Fund-State and Other Sources	\$2,085	\$1,859

# Non-client individuals with dependents with Apple Health Care coverage

	January 2019	April 2019
Number of Employed Non-Clients	14	14
Number Employed 0-91 Days with Firm	0	0
Number Employed 92-365 Days with Firm	1	0
Number Employed 366+ Days with Firm	13	14
Associated Apple Health Care Clients	30	28
Family Medical/Pregnant Women	0	0
Children's Medical and SCHIP	29	28
New Adult	1	0
Persons with Disabilities	0	0
Other Coverage	0	0
Monthly Medical and MH Expenditures - All Funds	\$5,697	\$5,062
General Fund-Federal	\$3,248	\$2,714
General Fund-State and Other Sources	\$2,449	\$2,349

# **TOTAL**

	January 2019	April 2019
Number of Employed Clients/Non-Clients	22	21
Number Employed 0-91 Days with Firm	0	0
Number Employed 92-365 Days with Firm	2	1
Number Employed 366+ Days with Firm	20	20
Associated Apple Health Care Clients	55	52
Family Medical/Pregnant Women	1	2
Children's Medical and SCHIP	42	41
New Adult	10	8
Persons with Disabilities	2	1
Other Coverage	0	0
Monthly Medical and MH Expenditures - All Funds	\$13,769	\$12,250
General Fund-Federal	\$9,235	\$8,042
General Fund-State and Other Sources	\$4,534	\$4,208

#### 908. FRESENIUS MEDICAL CARE

## Clients and non-clients with dependents with Apple Health Care coverage, by type of coverage

Associated Apple Health Care clients and estimated medical and mental health expenditures PREPARED BY: DSHS Research and Data Analysis Division, September 2019

# Employed Apple Health Care (AHC) clients and their AHC-covered dependents

	January 2019	April 2019
Number of Employed Clients	11	12
Number Employed 0-91 Days with Firm	1	1
Number Employed 92-365 Days with Firm	1	1
Number Employed 366+ Days with Firm	9	10
Associated Apple Health Care Clients	34	42
Family Medical/Pregnant Women	3	4
Children's Medical and SCHIP	22	29
New Adult	9	9
Persons with Disabilities	0	0
Other Coverage	0	0
Monthly Medical and MH Expenditures - All Funds	\$9,456	\$11,192
General Fund-Federal	\$6,679	\$7,547
General Fund-State and Other Sources	\$2,777	\$3,644

# Non-client individuals with dependents with Apple Health Care coverage

	January 2019	April 2019
Number of Employed Non-Clients	9	11
Number Employed 0-91 Days with Firm	0	0
Number Employed 92-365 Days with Firm	1	2
Number Employed 366+ Days with Firm	8	9
Associated Apple Health Care Clients	16	20
Family Medical/Pregnant Women	0	1
Children's Medical and SCHIP	16	18
New Adult	0	0
Persons with Disabilities	0	1
Other Coverage	0	0
Monthly Medical and MH Expenditures - All Funds	\$2,893	\$4,628
General Fund-Federal	\$1,551	\$2,340
General Fund-State and Other Sources	\$1,342	\$2,288

# **TOTAL**

	January 2019	April 2019
Number of Employed Clients/Non-Clients	20	23
Number Employed 0-91 Days with Firm	1	1
Number Employed 92-365 Days with Firm	2	3
Number Employed 366+ Days with Firm	17	19
Associated Apple Health Care Clients	50	62
Family Medical/Pregnant Women	3	5
Children's Medical and SCHIP	38	47
New Adult	9	9
Persons with Disabilities	0	1
Other Coverage	0	0
Monthly Medical and MH Expenditures - All Funds	\$12,349	\$15,820
General Fund-Federal	\$8,230	\$9,887
General Fund-State and Other Sources	\$4,119	\$5,932

#### 908. PARTNERS IN CAREERS

## Clients and non-clients with dependents with Apple Health Care coverage, by type of coverage

Associated Apple Health Care clients and estimated medical and mental health expenditures PREPARED BY: DSHS Research and Data Analysis Division, September 2019

# Employed Apple Health Care (AHC) clients and their AHC-covered dependents

	January 2019	April 2019
Number of Employed Clients	21	17
Number Employed 0-91 Days with Firm	15	10
Number Employed 92-365 Days with Firm	5	6
Number Employed 366+ Days with Firm	1	1
Associated Apple Health Care Clients	54	47
Family Medical/Pregnant Women	19	15
Children's Medical and SCHIP	29	26
New Adult	5	4
Persons with Disabilities	1	2
Other Coverage	0	0
Monthly Medical and MH Expenditures - All Funds	\$17,079	\$15,150
General Fund-Federal	\$9,624	\$8,442
General Fund-State and Other Sources	\$7,455	\$6,708

# Non-client individuals with dependents with Apple Health Care coverage

	January 2019	April 2019
Number of Employed Non-Clients	2	3
Number Employed 0-91 Days with Firm	0	1
Number Employed 92-365 Days with Firm	0	0
Number Employed 366+ Days with Firm	2	2
Associated Apple Health Care Clients	3	4
Family Medical/Pregnant Women	0	0
Children's Medical and SCHIP	3	4
New Adult	0	0
Persons with Disabilities	0	0
Other Coverage	0	0
Monthly Medical and MH Expenditures - All Funds	\$549	\$733
General Fund-Federal	\$275	\$366
General Fund-State and Other Sources	\$275	\$366

# **TOTAL**

	January 2019	April 2019
Number of Employed Clients/Non-Clients	23	20
Number Employed 0-91 Days with Firm	15	11
Number Employed 92-365 Days with Firm	5	6
Number Employed 366+ Days with Firm	3	3
Associated Apple Health Care Clients	57	51
Family Medical/Pregnant Women	19	15
Children's Medical and SCHIP	32	30
New Adult	5	4
Persons with Disabilities	1	2
Other Coverage	0	0
Monthly Medical and MH Expenditures - All Funds	\$17,628	\$15,882
General Fund-Federal	\$9,898	\$8,808
General Fund-State and Other Sources	\$7,730	\$7,074

#### 908. RAILEX

## Clients and non-clients with dependents with Apple Health Care coverage, by type of coverage

Associated Apple Health Care clients and estimated medical and mental health expenditures PREPARED BY: DSHS Research and Data Analysis Division, September 2019

# Employed Apple Health Care (AHC) clients and their AHC-covered dependents

	January 2019	April 2019
Number of Employed Clients	8	10
Number Employed 0-91 Days with Firm	0	0
Number Employed 92-365 Days with Firm	0	0
Number Employed 366+ Days with Firm	8	10
Associated Apple Health Care Clients	21	24
Family Medical/Pregnant Women	0	0
Children's Medical and SCHIP	12	13
New Adult	9	11
Persons with Disabilities	0	0
Other Coverage	0	0
Monthly Medical and MH Expenditures - All Funds	\$6,263	\$7,350
General Fund-Federal	\$5,083	\$6,060
General Fund-State and Other Sources	\$1,180	\$1,290

# Non-client individuals with dependents with Apple Health Care coverage

	January 2019	April 2019
Number of Employed Non-Clients	13	12
Number Employed 0-91 Days with Firm	0	0
Number Employed 92-365 Days with Firm	0	0
Number Employed 366+ Days with Firm	13	12
Associated Apple Health Care Clients	33	29
Family Medical/Pregnant Women	2	1
Children's Medical and SCHIP	31	27
New Adult	0	1
Persons with Disabilities	0	0
Other Coverage	0	0
Monthly Medical and MH Expenditures - All Funds	\$6,585	\$5,822
General Fund-Federal	\$3,292	\$3,206
General Fund-State and Other Sources	\$3,292	\$2,616

# **TOTAL**

	January 2019	April 2019
Number of Employed Clients/Non-Clients	21	22
Number Employed 0-91 Days with Firm	0	0
Number Employed 92-365 Days with Firm	0	0
Number Employed 366+ Days with Firm	21	22
Associated Apple Health Care Clients	54	53
Family Medical/Pregnant Women	2	1
Children's Medical and SCHIP	43	40
New Adult	9	12
Persons with Disabilities	0	0
Other Coverage	0	0
Monthly Medical and MH Expenditures - All Funds	\$12,848	\$13,172
General Fund-Federal	\$8,375	\$9,266
General Fund-State and Other Sources	\$4,473	\$3,906

#### 908. YUSEN LOGISTICS

## Clients and non-clients with dependents with Apple Health Care coverage, by type of coverage

Associated Apple Health Care clients and estimated medical and mental health expenditures PREPARED BY: DSHS Research and Data Analysis Division, September 2019

# Employed Apple Health Care (AHC) clients and their AHC-covered dependents

	January 2019	April 2019
Number of Employed Clients	15	15
Number Employed 0-91 Days with Firm	2	0
Number Employed 92-365 Days with Firm	8	10
Number Employed 366+ Days with Firm	5	5
Associated Apple Health Care Clients	38	39
Family Medical/Pregnant Women	5	7
Children's Medical and SCHIP	23	22
New Adult	10	10
Persons with Disabilities	0	0
Other Coverage	0	0
Monthly Medical and MH Expenditures - All Funds	\$10,998	\$11,723
General Fund-Federal	\$7,668	\$8,030
General Fund-State and Other Sources	\$3,331	\$3,693

# Non-client individuals with dependents with Apple Health Care coverage

	January 2019	April 2019
Number of Employed Non-Clients	5	8
Number Employed 0-91 Days with Firm	0	0
Number Employed 92-365 Days with Firm	0	1
Number Employed 366+ Days with Firm	5	7
Associated Apple Health Care Clients	13	20
Family Medical/Pregnant Women	0	0
Children's Medical and SCHIP	11	18
New Adult	2	2
Persons with Disabilities	0	0
Other Coverage	0	0
Monthly Medical and MH Expenditures - All Funds	\$2,918	\$4,200
General Fund-Federal	\$1,893	\$2,534
General Fund-State and Other Sources	\$1,025	\$1,666

# **TOTAL**

	January 2019	April 2019
Number of Employed Clients/Non-Clients	20	23
Number Employed 0-91 Days with Firm	2	0
Number Employed 92-365 Days with Firm	8	11
Number Employed 366+ Days with Firm	10	12
Associated Apple Health Care Clients	51	59
Family Medical/Pregnant Women	5	7
Children's Medical and SCHIP	34	40
New Adult	12	12
Persons with Disabilities	0	0
Other Coverage	0	0
Monthly Medical and MH Expenditures - All Funds	\$13,916	\$15,923
General Fund-Federal	\$9,560	\$10,563
General Fund-State and Other Sources	\$4,356	\$5,359

#### 913. EQUITY RESIDENTIAL

# Clients and non-clients with dependents with Apple Health Care coverage, by type of coverage

Associated Apple Health Care clients and estimated medical and mental health expenditures PREPARED BY: DSHS Research and Data Analysis Division, September 2019

# Employed Apple Health Care (AHC) clients and their AHC-covered dependents

	January 2019	April 2019
Number of Employed Clients	7	6
Number Employed 0-91 Days with Firm	1	0
Number Employed 92-365 Days with Firm	3	2
Number Employed 366+ Days with Firm	3	4
Associated Apple Health Care Clients	29	22
Family Medical/Pregnant Women	7	4
Children's Medical and SCHIP	17	12
New Adult	5	6
Persons with Disabilities	0	0
Other Coverage	0	0
Monthly Medical and MH Expenditures - All Funds	\$8,549	\$6,723
General Fund-Federal	\$5,358	\$4,663
General Fund-State and Other Sources	\$3,190	\$2,061

# Non-client individuals with dependents with Apple Health Care coverage

	January 2019	April 2019
Number of Employed Non-Clients	16	13
Number Employed 0-91 Days with Firm	0	0
Number Employed 92-365 Days with Firm	1	0
Number Employed 366+ Days with Firm	15	13
Associated Apple Health Care Clients	34	31
Family Medical/Pregnant Women	1	1
Children's Medical and SCHIP	33	30
New Adult	0	0
Persons with Disabilities	0	0
Other Coverage	0	0
Monthly Medical and MH Expenditures - All Funds	\$6,375	\$5,835
General Fund-Federal	\$3,527	\$3,230
General Fund-State and Other Sources	\$2,849	\$2,605

# **TOTAL**

	January 2019	April 2019
Number of Employed Clients/Non-Clients	23	19
Number Employed 0-91 Days with Firm	1	0
Number Employed 92-365 Days with Firm	4	2
Number Employed 366+ Days with Firm	18	17
Associated Apple Health Care Clients	63	53
Family Medical/Pregnant Women	8	5
Children's Medical and SCHIP	50	42
New Adult	5	6
Persons with Disabilities	0	0
Other Coverage	0	0
Monthly Medical and MH Expenditures - All Funds	\$14,924	\$12,559
General Fund-Federal	\$8,885	\$7,893
General Fund-State and Other Sources	\$6,039	\$4,666

#### 913. GENIE MANUFACTURING

## Clients and non-clients with dependents with Apple Health Care coverage, by type of coverage

Associated Apple Health Care clients and estimated medical and mental health expenditures PREPARED BY: DSHS Research and Data Analysis Division, September 2019

# Employed Apple Health Care (AHC) clients and their AHC-covered dependents

	January 2019	April 2019
Number of Employed Clients	6	5
Number Employed 0-91 Days with Firm	0	0
Number Employed 92-365 Days with Firm	0	1
Number Employed 366+ Days with Firm	6	4
Associated Apple Health Care Clients	33	26
Family Medical/Pregnant Women	0	0
Children's Medical and SCHIP	22	18
New Adult	11	8
Persons with Disabilities	0	0
Other Coverage	0	0
Monthly Medical and MH Expenditures - All Funds	\$8,998	\$6,910
General Fund-Federal	\$6,884	\$5,190
General Fund-State and Other Sources	\$2,114	\$1,720

# Non-client individuals with dependents with Apple Health Care coverage

	January 2019	April 2019
Number of Employed Non-Clients	15	16
Number Employed 0-91 Days with Firm	0	0
Number Employed 92-365 Days with Firm	0	0
Number Employed 366+ Days with Firm	15	16
Associated Apple Health Care Clients	40	41
Family Medical/Pregnant Women	0	0
Children's Medical and SCHIP	40	41
New Adult	0	0
Persons with Disabilities	0	0
Other Coverage	0	0
Monthly Medical and MH Expenditures - All Funds	\$7,222	\$7,415
General Fund-Federal	\$3,898	\$3,968
General Fund-State and Other Sources	\$3,324	\$3,447

# **TOTAL**

	January 2019	April 2019
Number of Employed Clients/Non-Clients	21	21
Number Employed 0-91 Days with Firm	0	0
Number Employed 92-365 Days with Firm	0	1
Number Employed 366+ Days with Firm	21	20
Associated Apple Health Care Clients	73	67
Family Medical/Pregnant Women	0	0
Children's Medical and SCHIP	62	59
New Adult	11	8
Persons with Disabilities	0	0
Other Coverage	0	0
Monthly Medical and MH Expenditures - All Funds	\$16,220	\$14,325
General Fund-Federal	\$10,782	\$9,158
General Fund-State and Other Sources	\$5,438	\$5,167

#### 915. LINEAGE LOGISTICS

## Clients and non-clients with dependents with Apple Health Care coverage, by type of coverage

Associated Apple Health Care clients and estimated medical and mental health expenditures PREPARED BY: DSHS Research and Data Analysis Division, September 2019

# Employed Apple Health Care (AHC) clients and their AHC-covered dependents

	January 2019	April 2019
Number of Employed Clients	10	9
Number Employed 0-91 Days with Firm	1	0
Number Employed 92-365 Days with Firm	5	4
Number Employed 366+ Days with Firm	4	5
Associated Apple Health Care Clients	31	24
Family Medical/Pregnant Women	2	2
Children's Medical and SCHIP	20	13
New Adult	8	8
Persons with Disabilities	1	1
Other Coverage	0	0
Monthly Medical and MH Expenditures - All Funds	\$9,071	\$7,789
General Fund-Federal	\$6,270	\$5,629
General Fund-State and Other Sources	\$2,801	\$2,160

# Non-client individuals with dependents with Apple Health Care coverage

	January 2019	April 2019
Number of Employed Non-Clients	10	12
Number Employed 0-91 Days with Firm	0	0
Number Employed 92-365 Days with Firm	2	2
Number Employed 366+ Days with Firm	8	10
Associated Apple Health Care Clients	28	34
Family Medical/Pregnant Women	1	1
Children's Medical and SCHIP	25	31
New Adult	2	2
Persons with Disabilities	0	0
Other Coverage	0	0
Monthly Medical and MH Expenditures - All Funds	\$5,936	\$7,034
General Fund-Federal	\$3,401	\$3,951
General Fund-State and Other Sources	\$2,534	\$3,084

# **TOTAL**

	January 2019	April 2019
Number of Employed Clients/Non-Clients	20	21
Number Employed 0-91 Days with Firm	1	0
Number Employed 92-365 Days with Firm	7	6
Number Employed 366+ Days with Firm	12	15
Associated Apple Health Care Clients	59	58
Family Medical/Pregnant Women	3	3
Children's Medical and SCHIP	45	44
New Adult	10	10
Persons with Disabilities	1	1
Other Coverage	0	0
Monthly Medical and MH Expenditures - All Funds	\$15,007	\$14,824
General Fund-Federal	\$9,672	\$9,580
General Fund-State and Other Sources	\$5,335	\$5,244

#### 915. WEYERHAEUSER COMPANY LIMITED

# Clients and non-clients with dependents with Apple Health Care coverage, by type of coverage

Associated Apple Health Care clients and estimated medical and mental health expenditures PREPARED BY: DSHS Research and Data Analysis Division, September 2019

### Employed Apple Health Care (AHC) clients and their AHC-covered dependents


	January 2019	April 2019
Number of Employed Clients	6	5
Number Employed 0-91 Days with Firm	0	0
Number Employed 92-365 Days with Firm	2	1
Number Employed 366+ Days with Firm	4	4
Associated Apple Health Care Clients	15	11
Family Medical/Pregnant Women	4	3
Children's Medical and SCHIP	7	5
New Adult	3	2
Persons with Disabilities	0	0
Other Coverage	1	1
Monthly Medical and MH Expenditures - All Funds	\$4,806	\$3,534
General Fund-Federal	\$2,983	\$2,130
General Fund-State and Other Sources	\$1,823	\$1,404

# Non-client individuals with dependents with Apple Health Care coverage

	January 2019	April 2019
Number of Employed Non-Clients	15	15
Number Employed 0-91 Days with Firm	0	0
Number Employed 92-365 Days with Firm	2	1
Number Employed 366+ Days with Firm	13	14
Associated Apple Health Care Clients	45	47
Family Medical/Pregnant Women	1	1
Children's Medical and SCHIP	41	41
New Adult	3	5
Persons with Disabilities	0	0
Other Coverage	0	0
Monthly Medical and MH Expenditures - All Funds	\$9,261	\$10,165
General Fund-Federal	\$5,438	\$6,323
General Fund-State and Other Sources	\$3,824	\$3,842

# **TOTAL**

	January 2019	April 2019
Number of Employed Clients/Non-Clients	21	20
Number Employed 0-91 Days with Firm	0	0
Number Employed 92-365 Days with Firm	4	2
Number Employed 366+ Days with Firm	17	18
Associated Apple Health Care Clients	60	58
Family Medical/Pregnant Women	5	4
Children's Medical and SCHIP	48	46
New Adult	6	7
Persons with Disabilities	0	0
Other Coverage	1	1
Monthly Medical and MH Expenditures - All Funds	\$14,067	\$13,699
General Fund-Federal	\$8,420	\$8,453
General Fund-State and Other Sources	\$5,647	\$5,246



#### 917. AMERISTAR MEATS INC

## Clients and non-clients with dependents with Apple Health Care coverage, by type of coverage

Associated Apple Health Care clients and estimated medical and mental health expenditures PREPARED BY: DSHS Research and Data Analysis Division, September 2019

# Employed Apple Health Care (AHC) clients and their AHC-covered dependents

	January 2019	April 2019
Number of Employed Clients	3	4
Number Employed 0-91 Days with Firm	0	1
Number Employed 92-365 Days with Firm	0	1
Number Employed 366+ Days with Firm	3	2
Associated Apple Health Care Clients	13	23
Family Medical/Pregnant Women	0	3
Children's Medical and SCHIP	9	16
New Adult	4	4
Persons with Disabilities	0	0
Other Coverage	0	0
Monthly Medical and MH Expenditures - All Funds	\$3,455	\$6,099
General Fund-Federal	\$2,595	\$3,917
General Fund-State and Other Sources	\$860	\$2,182

# Non-client individuals with dependents with Apple Health Care coverage

	January 2019	April 2019
Number of Employed Non-Clients	16	17
Number Employed 0-91 Days with Firm	0	0
Number Employed 92-365 Days with Firm	1	0
Number Employed 366+ Days with Firm	15	17
Associated Apple Health Care Clients	37	36
Family Medical/Pregnant Women	2	1
Children's Medical and SCHIP	35	33
New Adult	0	2
Persons with Disabilities	0	0
Other Coverage	0	0
Monthly Medical and MH Expenditures - All Funds	\$7,299	\$7,391
General Fund-Federal	\$3,701	\$4,155
General Fund-State and Other Sources	\$3,597	\$3,236

# **TOTAL**

	January 2019	April 2019
Number of Employed Clients/Non-Clients	19	21
Number Employed 0-91 Days with Firm	0	1
Number Employed 92-365 Days with Firm	1	1
Number Employed 366+ Days with Firm	18	19
Associated Apple Health Care Clients	50	59
Family Medical/Pregnant Women	2	4
Children's Medical and SCHIP	44	49
New Adult	4	6
Persons with Disabilities	0	0
Other Coverage	0	0
Monthly Medical and MH Expenditures - All Funds	\$10,754	\$13,490
General Fund-Federal	\$6,296	\$8,072
General Fund-State and Other Sources	\$4,457	\$5,418

#### 917. COMMUNITY ACTION

## Clients and non-clients with dependents with Apple Health Care coverage, by type of coverage

Associated Apple Health Care clients and estimated medical and mental health expenditures PREPARED BY: DSHS Research and Data Analysis Division, September 2019

# Employed Apple Health Care (AHC) clients and their AHC-covered dependents

	January 2019	April 2019
Number of Employed Clients	11	8
Number Employed 0-91 Days with Firm	0	3
Number Employed 92-365 Days with Firm	4	1
Number Employed 366+ Days with Firm	7	4
Associated Apple Health Care Clients	34	29
Family Medical/Pregnant Women	4	5
Children's Medical and SCHIP	24	19
New Adult	6	5
Persons with Disabilities	0	0
Other Coverage	0	0
Monthly Medical and MH Expenditures - All Funds	\$8,921	\$8,007
General Fund-Federal	\$5,761	\$5,088
General Fund-State and Other Sources	\$3,159	\$2,919

# Non-client individuals with dependents with Apple Health Care coverage

	January 2019	April 2019
Number of Employed Non-Clients	9	12
Number Employed 0-91 Days with Firm	0	0
Number Employed 92-365 Days with Firm	2	1
Number Employed 366+ Days with Firm	7	11
Associated Apple Health Care Clients	16	22
Family Medical/Pregnant Women	0	0
Children's Medical and SCHIP	13	19
New Adult	3	3
Persons with Disabilities	0	0
Other Coverage	0	0
Monthly Medical and MH Expenditures - All Funds	\$3,717	\$4,797
General Fund-Federal	\$2,561	\$3,153
General Fund-State and Other Sources	\$1,156	\$1,644

# **TOTAL**

	January 2019	April 2019
Number of Employed Clients/Non-Clients	20	20
Number Employed 0-91 Days with Firm	0	3
Number Employed 92-365 Days with Firm	6	2
Number Employed 366+ Days with Firm	14	15
Associated Apple Health Care Clients	50	51
Family Medical/Pregnant Women	4	5
Children's Medical and SCHIP	37	38
New Adult	9	8
Persons with Disabilities	0	0
Other Coverage	0	0
Monthly Medical and MH Expenditures - All Funds	\$12,638	\$12,805
General Fund-Federal	\$8,323	\$8,241
General Fund-State and Other Sources	\$4,315	\$4,563

#### 917. MAKSU INC

## Clients and non-clients with dependents with Apple Health Care coverage, by type of coverage

Associated Apple Health Care clients and estimated medical and mental health expenditures PREPARED BY: DSHS Research and Data Analysis Division, September 2019

# Employed Apple Health Care (AHC) clients and their AHC-covered dependents


	January 2019	April 2019
Number of Employed Clients	10	11
Number Employed 0-91 Days with Firm	0	1
Number Employed 92-365 Days with Firm	0	0
Number Employed 366+ Days with Firm	10	10
Associated Apple Health Care Clients	33	33
Family Medical/Pregnant Women	3	3
Children's Medical and SCHIP	22	22
New Adult	8	8
Persons with Disabilities	0	0
Other Coverage	0	0
Monthly Medical and MH Expenditures - All Funds	\$9,004	\$9,004
General Fund-Federal	\$6,237	\$6,237
General Fund-State and Other Sources	\$2,767	\$2,767

# Non-client individuals with dependents with Apple Health Care coverage

	January 2019	April 2019
Number of Employed Non-Clients	10	9
Number Employed 0-91 Days with Firm	0	0
Number Employed 92-365 Days with Firm	0	0
Number Employed 366+ Days with Firm	10	9
Associated Apple Health Care Clients	19	15
Family Medical/Pregnant Women	0	0
Children's Medical and SCHIP	19	15
New Adult	0	0
Persons with Disabilities	0	0
Other Coverage	0	0
Monthly Medical and MH Expenditures - All Funds	\$3,423	\$3,245
General Fund-Federal	\$1,868	\$1,700
General Fund-State and Other Sources	\$1,555	\$1,544

# **TOTAL**

	January 2019	April 2019
Number of Employed Clients/Non-Clients	20	20
Number Employed 0-91 Days with Firm	0	1
Number Employed 92-365 Days with Firm	0	0
Number Employed 366+ Days with Firm	20	19
Associated Apple Health Care Clients	52	48
Family Medical/Pregnant Women	3	3
Children's Medical and SCHIP	41	37
New Adult	8	8
Persons with Disabilities	0	0
Other Coverage	0	0
Monthly Medical and MH Expenditures - All Funds	\$12,428	\$12,249
General Fund-Federal	\$8,105	\$7,937
General Fund-State and Other Sources	\$4,323	\$4,312





#### 917. NORTH FRANKLIN SCHOOL

## Clients and non-clients with dependents with Apple Health Care coverage, by type of coverage

Associated Apple Health Care clients and estimated medical and mental health expenditures PREPARED BY: DSHS Research and Data Analysis Division, September 2019

### Employed Apple Health Care (AHC) clients and their AHC-covered dependents

	January 2019	April 2019
Number of Employed Clients	7	9
Number Employed 0-91 Days with Firm	1	0
Number Employed 92-365 Days with Firm	1	1
Number Employed 366+ Days with Firm	5	8
Associated Apple Health Care Clients	21	26
Family Medical/Pregnant Women	1	1
Children's Medical and SCHIP	14	18
New Adult	6	7
Persons with Disabilities	0	0
Other Coverage	0	0
Monthly Medical and MH Expenditures - All Funds	\$5,728	\$6,894
General Fund-Federal	\$4,165	\$5,017
General Fund-State and Other Sources	\$1,563	\$1,877

# Non-client individuals with dependents with Apple Health Care coverage

	January 2019	April 2019
Number of Employed Non-Clients	12	12
Number Employed 0-91 Days with Firm	0	0
Number Employed 92-365 Days with Firm	1	0
Number Employed 366+ Days with Firm	11	12
Associated Apple Health Care Clients	26	26
Family Medical/Pregnant Women	0	0
Children's Medical and SCHIP	26	26
New Adult	0	0
Persons with Disabilities	0	0
Other Coverage	0	0
Monthly Medical and MH Expenditures - All Funds	\$4,762	\$4,762
General Fund-Federal	\$2,381	\$2,381
General Fund-State and Other Sources	\$2,381	\$2,381

# **TOTAL**

	January 2019	April 2019
Number of Employed Clients/Non-Clients	19	21
Number Employed 0-91 Days with Firm	1	0
Number Employed 92-365 Days with Firm	2	1
Number Employed 366+ Days with Firm	16	20
Associated Apple Health Care Clients	47	52
Family Medical/Pregnant Women	1	1
Children's Medical and SCHIP	40	44
New Adult	6	7
Persons with Disabilities	0	0
Other Coverage	0	0
Monthly Medical and MH Expenditures - All Funds	\$10,490	\$11,655
General Fund-Federal	\$6,546	\$7,397
General Fund-State and Other Sources	\$3,944	\$4,258

#### 917. US AIR FORCE

## Clients and non-clients with dependents with Apple Health Care coverage, by type of coverage

Associated Apple Health Care clients and estimated medical and mental health expenditures PREPARED BY: DSHS Research and Data Analysis Division, September 2019

# Employed Apple Health Care (AHC) clients and their AHC-covered dependents

	January 2019	April 2019
Number of Employed Clients	9	10
Number Employed 0-91 Days with Firm	0	0
Number Employed 92-365 Days with Firm	0	0
Number Employed 366+ Days with Firm	9	10
Associated Apple Health Care Clients	21	24
Family Medical/Pregnant Women	4	5
Children's Medical and SCHIP	11	13
New Adult	6	6
Persons with Disabilities	0	0
Other Coverage	0	0
Monthly Medical and MH Expenditures - All Funds	\$6,540	\$7,360
General Fund-Federal	\$4,571	\$4,981
General Fund-State and Other Sources	\$1,969	\$2,379

# Non-client individuals with dependents with Apple Health Care coverage

	January 2019	April 2019
Number of Employed Non-Clients	12	9
Number Employed 0-91 Days with Firm	0	0
Number Employed 92-365 Days with Firm	0	0
Number Employed 366+ Days with Firm	12	9
Associated Apple Health Care Clients	29	18
Family Medical/Pregnant Women	2	2
Children's Medical and SCHIP	25	15
New Adult	2	1
Persons with Disabilities	0	0
Other Coverage	0	0
Monthly Medical and MH Expenditures - All Funds	\$6,361	\$4,097
General Fund-Federal	\$3,693	\$2,291
General Fund-State and Other Sources	\$2,669	\$1,806

# **TOTAL**

	January 2019	April 2019
Number of Employed Clients/Non-Clients	21	19
Number Employed 0-91 Days with Firm	0	0
Number Employed 92-365 Days with Firm	0	0
Number Employed 366+ Days with Firm	21	19
Associated Apple Health Care Clients	50	42
Family Medical/Pregnant Women	6	7
Children's Medical and SCHIP	36	28
New Adult	8	7
Persons with Disabilities	0	0
Other Coverage	0	0
Monthly Medical and MH Expenditures - All Funds	\$12,901	\$11,457
General Fund-Federal	\$8,264	\$7,272
General Fund-State and Other Sources	\$4,638	\$4,185

#### 922. COUNTRY MORNING FARMS

## Clients and non-clients with dependents with Apple Health Care coverage, by type of coverage

Associated Apple Health Care clients and estimated medical and mental health expenditures PREPARED BY: DSHS Research and Data Analysis Division, September 2019

# Employed Apple Health Care (AHC) clients and their AHC-covered dependents

	January 2019	April 2019
Number of Employed Clients	1	1
Number Employed 0-91 Days with Firm	0	0
Number Employed 92-365 Days with Firm	1	0
Number Employed 366+ Days with Firm	0	1
Associated Apple Health Care Clients	4	4
Family Medical/Pregnant Women	0	0
Children's Medical and SCHIP	3	3
New Adult	1	1
Persons with Disabilities	0	0
Other Coverage	0	0
Monthly Medical and MH Expenditures - All Funds	\$1,001	\$1,001
General Fund-Federal	\$717	\$717
General Fund-State and Other Sources	\$284	\$284

# Non-client individuals with dependents with Apple Health Care coverage

	January 2019	April 2019
Number of Employed Non-Clients	18	19
Number Employed 0-91 Days with Firm	0	0
Number Employed 92-365 Days with Firm	1	0
Number Employed 366+ Days with Firm	17	19
Associated Apple Health Care Clients	53	55
Family Medical/Pregnant Women	0	0
Children's Medical and SCHIP	51	53
New Adult	2	2
Persons with Disabilities	0	0
Other Coverage	0	0
Monthly Medical and MH Expenditures - All Funds	\$10,187	\$10,553
General Fund-Federal	\$5,684	\$5,867
General Fund-State and Other Sources	\$4,504	\$4,687

# **TOTAL**

	January 2019	April 2019
Number of Employed Clients/Non-Clients	19	20
Number Employed 0-91 Days with Firm	0	0
Number Employed 92-365 Days with Firm	2	0
Number Employed 366+ Days with Firm	17	20
Associated Apple Health Care Clients	57	59
Family Medical/Pregnant Women	0	0
Children's Medical and SCHIP	54	56
New Adult	3	3
Persons with Disabilities	0	0
Other Coverage	0	0
Monthly Medical and MH Expenditures - All Funds	\$11,188	\$11,554
General Fund-Federal	\$6,401	\$6,584
General Fund-State and Other Sources	\$4,787	\$4,970

#### 922. D & L FOUNDRY

## Clients and non-clients with dependents with Apple Health Care coverage, by type of coverage

Associated Apple Health Care clients and estimated medical and mental health expenditures PREPARED BY: DSHS Research and Data Analysis Division, September 2019

# Employed Apple Health Care (AHC) clients and their AHC-covered dependents

	January 2019	April 2019
Number of Employed Clients	9	8
Number Employed 0-91 Days with Firm	2	0
Number Employed 92-365 Days with Firm	4	4
Number Employed 366+ Days with Firm	3	4
Associated Apple Health Care Clients	21	21
Family Medical/Pregnant Women	1	2
Children's Medical and SCHIP	10	11
New Adult	10	8
Persons with Disabilities	0	0
Other Coverage	0	0
Monthly Medical and MH Expenditures - All Funds	\$6,802	\$6,536
General Fund-Federal	\$5,569	\$5,003
General Fund-State and Other Sources	\$1,233	\$1,533

# Non-client individuals with dependents with Apple Health Care coverage

	January 2019	April 2019
Number of Employed Non-Clients	11	11
Number Employed 0-91 Days with Firm	0	0
Number Employed 92-365 Days with Firm	0	1
Number Employed 366+ Days with Firm	11	10
Associated Apple Health Care Clients	32	28
Family Medical/Pregnant Women	2	1
Children's Medical and SCHIP	29	27
New Adult	1	0
Persons with Disabilities	0	0
Other Coverage	0	0
Monthly Medical and MH Expenditures - All Funds	\$6,610	\$5,357
General Fund-Federal	\$3,517	\$2,622
General Fund-State and Other Sources	\$3,093	\$2,735

# **TOTAL**

	January 2019	April 2019
Number of Employed Clients/Non-Clients	20	19
Number Employed 0-91 Days with Firm	2	0
Number Employed 92-365 Days with Firm	4	5
Number Employed 366+ Days with Firm	14	14
Associated Apple Health Care Clients	53	49
Family Medical/Pregnant Women	3	3
Children's Medical and SCHIP	39	38
New Adult	11	8
Persons with Disabilities	0	0
Other Coverage	0	0
Monthly Medical and MH Expenditures - All Funds	\$13,413	\$11,893
General Fund-Federal	\$9,087	\$7,624
General Fund-State and Other Sources	\$4,326	\$4,269

#### 922. MILL BAY CASINO

## Clients and non-clients with dependents with Apple Health Care coverage, by type of coverage

Associated Apple Health Care clients and estimated medical and mental health expenditures PREPARED BY: DSHS Research and Data Analysis Division, September 2019

# Employed Apple Health Care (AHC) clients and their AHC-covered dependents

	January 2019	April 2019
Number of Employed Clients	12	14
Number Employed 0-91 Days with Firm	0	2
Number Employed 92-365 Days with Firm	3	1
Number Employed 366+ Days with Firm	9	11
Associated Apple Health Care Clients	34	46
Family Medical/Pregnant Women	3	6
Children's Medical and SCHIP	20	28
New Adult	11	12
Persons with Disabilities	0	0
Other Coverage	0	0
Monthly Medical and MH Expenditures - All Funds	\$9,974	\$13,253
General Fund-Federal	\$7,424	\$9,280
General Fund-State and Other Sources	\$2,550	\$3,972

# Non-client individuals with dependents with Apple Health Care coverage

	January 2019	April 2019
Number of Employed Non-Clients	7	6
Number Employed 0-91 Days with Firm	0	0
Number Employed 92-365 Days with Firm	0	0
Number Employed 366+ Days with Firm	7	6
Associated Apple Health Care Clients	12	10
Family Medical/Pregnant Women	0	0
Children's Medical and SCHIP	12	10
New Adult	0	0
Persons with Disabilities	0	0
Other Coverage	0	0
Monthly Medical and MH Expenditures - All Funds	\$2,188	\$1,822
General Fund-Federal	\$1,120	\$937
General Fund-State and Other Sources	\$1,068	\$885

# **TOTAL**

	January 2019	April 2019
Number of Employed Clients/Non-Clients	19	20
Number Employed 0-91 Days with Firm	0	2
Number Employed 92-365 Days with Firm	3	1
Number Employed 366+ Days with Firm	16	17
Associated Apple Health Care Clients	46	56
Family Medical/Pregnant Women	3	6
Children's Medical and SCHIP	32	38
New Adult	11	12
Persons with Disabilities	0	0
Other Coverage	0	0
Monthly Medical and MH Expenditures - All Funds	\$12,163	\$15,075
General Fund-Federal	\$8,545	\$10,217
General Fund-State and Other Sources	\$3,618	\$4,857

#### 922. ROTSCHY INC

## Clients and non-clients with dependents with Apple Health Care coverage, by type of coverage

Associated Apple Health Care clients and estimated medical and mental health expenditures PREPARED BY: DSHS Research and Data Analysis Division, September 2019

# Employed Apple Health Care (AHC) clients and their AHC-covered dependents

	January 2019	April 2019
Number of Employed Clients	4	3
Number Employed 0-91 Days with Firm	0	0
Number Employed 92-365 Days with Firm	1	1
Number Employed 366+ Days with Firm	3	2
Associated Apple Health Care Clients	11	4
Family Medical/Pregnant Women	4	1
Children's Medical and SCHIP	6	1
New Adult	1	2
Persons with Disabilities	0	0
Other Coverage	0	0
Monthly Medical and MH Expenditures - All Funds	\$3,366	\$1,540
General Fund-Federal	\$1,900	\$1,204
General Fund-State and Other Sources	\$1,466	\$337

# Non-client individuals with dependents with Apple Health Care coverage

	January 2019	April 2019
Number of Employed Non-Clients	17	15
Number Employed 0-91 Days with Firm	0	0
Number Employed 92-365 Days with Firm	0	0
Number Employed 366+ Days with Firm	17	15
Associated Apple Health Care Clients	82	80
Family Medical/Pregnant Women	1	0
Children's Medical and SCHIP	81	80
New Adult	0	0
Persons with Disabilities	0	0
Other Coverage	0	0
Monthly Medical and MH Expenditures - All Funds	\$15,044	\$14,435
General Fund-Federal	\$8,200	\$7,817
General Fund-State and Other Sources	\$6,844	\$6,618

# **TOTAL**

	January 2019	April 2019
Number of Employed Clients/Non-Clients	21	18
Number Employed 0-91 Days with Firm	0	0
Number Employed 92-365 Days with Firm	1	1
Number Employed 366+ Days with Firm	20	17
Associated Apple Health Care Clients	93	84
Family Medical/Pregnant Women	5	1
Children's Medical and SCHIP	87	81
New Adult	1	2
Persons with Disabilities	0	0
Other Coverage	0	0
Monthly Medical and MH Expenditures - All Funds	\$18,410	\$15,976
General Fund-Federal	\$10,099	\$9,021
General Fund-State and Other Sources	\$8,310	\$6,955

#### 926. CAMERON NURSERY

# Clients and non-clients with dependents with Apple Health Care coverage, by type of coverage

Associated Apple Health Care clients and estimated medical and mental health expenditures PREPARED BY: DSHS Research and Data Analysis Division, September 2019

# Employed Apple Health Care (AHC) clients and their AHC-covered dependents

	January 2019	April 2019
Number of Employed Clients	3	2
Number Employed 0-91 Days with Firm	0	0
Number Employed 92-365 Days with Firm	2	1
Number Employed 366+ Days with Firm	1	1
Associated Apple Health Care Clients	13	5
Family Medical/Pregnant Women	0	0
Children's Medical and SCHIP	11	4
New Adult	2	1
Persons with Disabilities	0	0
Other Coverage	0	0
Monthly Medical and MH Expenditures - All Funds	\$2,918	\$1,184
General Fund-Federal	\$1,893	\$809
General Fund-State and Other Sources	\$1,025	\$375

# Non-client individuals with dependents with Apple Health Care coverage

	January 2019	April 2019
Number of Employed Non-Clients	17	16
Number Employed 0-91 Days with Firm	0	0
Number Employed 92-365 Days with Firm	1	0
Number Employed 366+ Days with Firm	16	16
Associated Apple Health Care Clients	43	44
Family Medical/Pregnant Women	0	0
Children's Medical and SCHIP	42	44
New Adult	1	0
Persons with Disabilities	0	0
Other Coverage	0	0
Monthly Medical and MH Expenditures - All Funds	\$8,023	\$7,957
General Fund-Federal	\$4,219	\$3,917
General Fund-State and Other Sources	\$3,804	\$4,040

# **TOTAL**

	January 2019	April 2019
Number of Employed Clients/Non-Clients	20	18
Number Employed 0-91 Days with Firm	0	0
Number Employed 92-365 Days with Firm	3	1
Number Employed 366+ Days with Firm	17	17
Associated Apple Health Care Clients	56	49
Family Medical/Pregnant Women	0	0
Children's Medical and SCHIP	53	48
New Adult	3	1
Persons with Disabilities	0	0
Other Coverage	0	0
Monthly Medical and MH Expenditures - All Funds	\$10,941	\$9,141
General Fund-Federal	\$6,112	\$4,726
General Fund-State and Other Sources	\$4,829	\$4,415

### **926. JB HUNT**

## Clients and non-clients with dependents with Apple Health Care coverage, by type of coverage

Associated Apple Health Care clients and estimated medical and mental health expenditures PREPARED BY: DSHS Research and Data Analysis Division, September 2019

# Employed Apple Health Care (AHC) clients and their AHC-covered dependents

	January 2019	April 2019
Number of Employed Clients	4	5
Number Employed 0-91 Days with Firm	1	1
Number Employed 92-365 Days with Firm	2	2
Number Employed 366+ Days with Firm	1	2
Associated Apple Health Care Clients	12	19
Family Medical/Pregnant Women	0	3
Children's Medical and SCHIP	6	11
New Adult	6	5
Persons with Disabilities	0	0
Other Coverage	0	0
Monthly Medical and MH Expenditures - All Funds	\$3,809	\$5,635
General Fund-Federal	\$3,206	\$3,901
General Fund-State and Other Sources	\$604	\$1,733

# Non-client individuals with dependents with Apple Health Care coverage

	January 2019	April 2019
Number of Employed Non-Clients	14	15
Number Employed 0-91 Days with Firm	0	1
Number Employed 92-365 Days with Firm	1	0
Number Employed 366+ Days with Firm	13	14
Associated Apple Health Care Clients	33	37
Family Medical/Pregnant Women	1	1
Children's Medical and SCHIP	31	35
New Adult	1	1
Persons with Disabilities	0	0
Other Coverage	0	0
Monthly Medical and MH Expenditures - All Funds	\$6,564	\$7,268
General Fund-Federal	\$3,551	\$3,981
General Fund-State and Other Sources	\$3,013	\$3,287

# **TOTAL**

	January 2019	April 2019
Number of Employed Clients/Non-Clients	18	20
Number Employed 0-91 Days with Firm	1	2
Number Employed 92-365 Days with Firm	3	2
Number Employed 366+ Days with Firm	14	16
Associated Apple Health Care Clients	45	56
Family Medical/Pregnant Women	1	4
Children's Medical and SCHIP	37	46
New Adult	7	6
Persons with Disabilities	0	0
Other Coverage	0	0
Monthly Medical and MH Expenditures - All Funds	\$10,373	\$12,903
General Fund-Federal	\$6,756	\$7,883
General Fund-State and Other Sources	\$3,617	\$5,020

#### 926. OCEAN GOLD

## Clients and non-clients with dependents with Apple Health Care coverage, by type of coverage

Associated Apple Health Care clients and estimated medical and mental health expenditures PREPARED BY: DSHS Research and Data Analysis Division, September 2019

# Employed Apple Health Care (AHC) clients and their AHC-covered dependents

	January 2019	April 2019
Number of Employed Clients	13	16
Number Employed 0-91 Days with Firm	2	1
Number Employed 92-365 Days with Firm	3	6
Number Employed 366+ Days with Firm	8	9
Associated Apple Health Care Clients	28	36
Family Medical/Pregnant Women	1	1
Children's Medical and SCHIP	14	19
New Adult	13	16
Persons with Disabilities	0	0
Other Coverage	0	0
Monthly Medical and MH Expenditures - All Funds	\$8,890	\$11,161
General Fund-Federal	\$7,264	\$9,050
General Fund-State and Other Sources	\$1,626	\$2,111

# Non-client individuals with dependents with Apple Health Care coverage

	January 2019	April 2019
Number of Employed Non-Clients	4	5
Number Employed 0-91 Days with Firm	0	0
Number Employed 92-365 Days with Firm	1	1
Number Employed 366+ Days with Firm	3	4
Associated Apple Health Care Clients	11	14
Family Medical/Pregnant Women	1	0
Children's Medical and SCHIP	10	14
New Adult	0	0
Persons with Disabilities	0	0
Other Coverage	0	0
Monthly Medical and MH Expenditures - All Funds	\$2,161	\$2,316
General Fund-Federal	\$910	\$818
General Fund-State and Other Sources	\$1,251	\$1,499

# **TOTAL**

	January 2019	April 2019
Number of Employed Clients/Non-Clients	17	21
Number Employed 0-91 Days with Firm	2	1
Number Employed 92-365 Days with Firm	4	7
Number Employed 366+ Days with Firm	11	13
Associated Apple Health Care Clients	39	50
Family Medical/Pregnant Women	2	1
Children's Medical and SCHIP	24	33
New Adult	13	16
Persons with Disabilities	0	0
Other Coverage	0	0
Monthly Medical and MH Expenditures - All Funds	\$11,051	\$13,477
General Fund-Federal	\$8,174	\$9,867
General Fund-State and Other Sources	\$2,877	\$3,610

#### 929. BLUE CASCADE ORCHARDS

### Clients and non-clients with dependents with Apple Health Care coverage, by type of coverage

Associated Apple Health Care clients and estimated medical and mental health expenditures PREPARED BY: DSHS Research and Data Analysis Division, September 2019

### Employed Apple Health Care (AHC) clients and their AHC-covered dependents


	January 2019	April 2019
Number of Employed Clients	1	0
Number Employed 0-91 Days with Firm	0	0
Number Employed 92-365 Days with Firm	1	0
Number Employed 366+ Days with Firm	0	0
Associated Apple Health Care Clients	4	0
Family Medical/Pregnant Women	0	0
Children's Medical and SCHIP	4	0
New Adult	0	0
Persons with Disabilities	0	0
Other Coverage	0	0
Monthly Medical and MH Expenditures - All Funds	\$733	\$0
General Fund-Federal	\$366	\$0
General Fund-State and Other Sources	\$366	\$0

# Non-client individuals with dependents with Apple Health Care coverage

	January 2019	April 2019
Number of Employed Non-Clients	16	20
Number Employed 0-91 Days with Firm	2	2
Number Employed 92-365 Days with Firm	4	5
Number Employed 366+ Days with Firm	10	13
Associated Apple Health Care Clients	43	55
Family Medical/Pregnant Women	2	3
Children's Medical and SCHIP	39	50
New Adult	2	2
Persons with Disabilities	0	0
Other Coverage	0	0
Monthly Medical and MH Expenditures - All Funds	\$8,829	\$11,257
General Fund-Federal	\$4,678	\$5,835
General Fund-State and Other Sources	\$4,151	\$5,422

# **TOTAL**

	January 2019	April 2019
Number of Employed Clients/Non-Clients	17	20
Number Employed 0-91 Days with Firm	2	2
Number Employed 92-365 Days with Firm	5	5
Number Employed 366+ Days with Firm	10	13
Associated Apple Health Care Clients	47	55
Family Medical/Pregnant Women	2	3
Children's Medical and SCHIP	43	50
New Adult	2	2
Persons with Disabilities	0	0
Other Coverage	0	0
Monthly Medical and MH Expenditures - All Funds	\$9,562	\$11,257
General Fund-Federal	\$5,044	\$5,835
General Fund-State and Other Sources	\$4,518	\$5,422



#### 929. FRONTIER CONSTRUCTION

### Clients and non-clients with dependents with Apple Health Care coverage, by type of coverage

Associated Apple Health Care clients and estimated medical and mental health expenditures PREPARED BY: DSHS Research and Data Analysis Division, September 2019

# Employed Apple Health Care (AHC) clients and their AHC-covered dependents

	January 2019	April 2019
Number of Employed Clients	0	0
Number Employed 0-91 Days with Firm	0	0
Number Employed 92-365 Days with Firm	0	0
Number Employed 366+ Days with Firm	0	0
Associated Apple Health Care Clients	0	0
Family Medical/Pregnant Women	0	0
Children's Medical and SCHIP	0	0
New Adult	0	0
Persons with Disabilities	0	0
Other Coverage	0	0
Monthly Medical and MH Expenditures - All Funds	\$0	\$0
General Fund-Federal	\$0	\$0
General Fund-State and Other Sources	\$0	\$0

# Non-client individuals with dependents with Apple Health Care coverage

	January 2019	April 2019
Number of Employed Non-Clients	19	18
Number Employed 0-91 Days with Firm	0	0
Number Employed 92-365 Days with Firm	0	0
Number Employed 366+ Days with Firm	19	18
Associated Apple Health Care Clients	53	49
Family Medical/Pregnant Women	0	0
Children's Medical and SCHIP	53	49
New Adult	0	0
Persons with Disabilities	0	0
Other Coverage	0	0
Monthly Medical and MH Expenditures - All Funds	\$9,470	\$8,724
General Fund-Federal	\$4,877	\$4,370
General Fund-State and Other Sources	\$4,592	\$4,354

# **TOTAL**

	January 2019	April 2019
Number of Employed Clients/Non-Clients	19	18
Number Employed 0-91 Days with Firm	0	0
Number Employed 92-365 Days with Firm	0	0
Number Employed 366+ Days with Firm	19	18
Associated Apple Health Care Clients	53	49
Family Medical/Pregnant Women	0	0
Children's Medical and SCHIP	53	49
New Adult	0	0
Persons with Disabilities	0	0
Other Coverage	0	0
Monthly Medical and MH Expenditures - All Funds	\$9,470	\$8,724
General Fund-Federal	\$4,877	\$4,370
General Fund-State and Other Sources	\$4,592	\$4,354

#### 929. MAGIC METALS

## Clients and non-clients with dependents with Apple Health Care coverage, by type of coverage

Associated Apple Health Care clients and estimated medical and mental health expenditures PREPARED BY: DSHS Research and Data Analysis Division, September 2019

# Employed Apple Health Care (AHC) clients and their AHC-covered dependents

	January 2019	April 2019
Number of Employed Clients	4	6
Number Employed 0-91 Days with Firm	0	0
Number Employed 92-365 Days with Firm	0	0
Number Employed 366+ Days with Firm	4	6
Associated Apple Health Care Clients	20	27
Family Medical/Pregnant Women	2	1
Children's Medical and SCHIP	13	16
New Adult	5	10
Persons with Disabilities	0	0
Other Coverage	0	0
Monthly Medical and MH Expenditures - All Funds	\$5,547	\$7,901
General Fund-Federal	\$3,858	\$6,119
General Fund-State and Other Sources	\$1,689	\$1,782

# Non-client individuals with dependents with Apple Health Care coverage

	January 2019	April 2019
Number of Employed Non-Clients	14	13
Number Employed 0-91 Days with Firm	0	0
Number Employed 92-365 Days with Firm	0	0
Number Employed 366+ Days with Firm	14	13
Associated Apple Health Care Clients	36	30
Family Medical/Pregnant Women	2	2
Children's Medical and SCHIP	33	27
New Adult	1	1
Persons with Disabilities	0	0
Other Coverage	0	0
Monthly Medical and MH Expenditures - All Funds	\$7,300	\$6,173
General Fund-Federal	\$4,153	\$3,668
General Fund-State and Other Sources	\$3,146	\$2,505

# **TOTAL**

	January 2019	April 2019
Number of Employed Clients/Non-Clients	18	19
Number Employed 0-91 Days with Firm	0	0
Number Employed 92-365 Days with Firm	0	0
Number Employed 366+ Days with Firm	18	19
Associated Apple Health Care Clients	56	57
Family Medical/Pregnant Women	4	3
Children's Medical and SCHIP	46	43
New Adult	6	11
Persons with Disabilities	0	0
Other Coverage	0	0
Monthly Medical and MH Expenditures - All Funds	\$12,847	\$14,074
General Fund-Federal	\$8,011	\$9,787
General Fund-State and Other Sources	\$4,836	\$4,287

#### 932. ENGIE NORTH AMERICA

### Clients and non-clients with dependents with Apple Health Care coverage, by type of coverage

Associated Apple Health Care clients and estimated medical and mental health expenditures PREPARED BY: DSHS Research and Data Analysis Division, September 2019

## Employed Apple Health Care (AHC) clients and their AHC-covered dependents

	January 2019	April 2019
Number of Employed Clients	12	11
Number Employed 0-91 Days with Firm	1	0
Number Employed 92-365 Days with Firm	3	0
Number Employed 366+ Days with Firm	8	11
Associated Apple Health Care Clients	42	38
Family Medical/Pregnant Women	1	2
Children's Medical and SCHIP	27	24
New Adult	14	12
Persons with Disabilities	0	0
Other Coverage	0	0
Monthly Medical and MH Expenditures - All Funds	\$11,723	\$10,724
General Fund-Federal	\$8,897	\$7,964
General Fund-State and Other Sources	\$2,826	\$2,760

# Non-client individuals with dependents with Apple Health Care coverage

	January 2019	April 2019
Number of Employed Non-Clients	6	7
Number Employed 0-91 Days with Firm	0	0
Number Employed 92-365 Days with Firm	0	0
Number Employed 366+ Days with Firm	6	7
Associated Apple Health Care Clients	12	14
Family Medical/Pregnant Women	0	0
Children's Medical and SCHIP	12	14
New Adult	0	0
Persons with Disabilities	0	0
Other Coverage	0	0
Monthly Medical and MH Expenditures - All Funds	\$2,198	\$2,564
General Fund-Federal	\$1,099	\$1,282
General Fund-State and Other Sources	\$1,099	\$1,282

## **TOTAL**

	January 2019	April 2019
Number of Employed Clients/Non-Clients	18	18
Number Employed 0-91 Days with Firm	1	0
Number Employed 92-365 Days with Firm	3	0
Number Employed 366+ Days with Firm	14	18
Associated Apple Health Care Clients	54	52
Family Medical/Pregnant Women	1	2
Children's Medical and SCHIP	39	38
New Adult	14	12
Persons with Disabilities	0	0
Other Coverage	0	0
Monthly Medical and MH Expenditures - All Funds	\$13,920	\$13,287
General Fund-Federal	\$9,996	\$9,246
General Fund-State and Other Sources	\$3,925	\$4,042

#### 932. PORT OF SEATTLE

### Clients and non-clients with dependents with Apple Health Care coverage, by type of coverage

Associated Apple Health Care clients and estimated medical and mental health expenditures PREPARED BY: DSHS Research and Data Analysis Division, September 2019

## Employed Apple Health Care (AHC) clients and their AHC-covered dependents

	January 2019	April 2019
Number of Employed Clients	5	5
Number Employed 0-91 Days with Firm	0	0
Number Employed 92-365 Days with Firm	1	1
Number Employed 366+ Days with Firm	4	4
Associated Apple Health Care Clients	19	17
Family Medical/Pregnant Women	2	1
Children's Medical and SCHIP	11	9
New Adult	5	5
Persons with Disabilities	1	2
Other Coverage	0	0
Monthly Medical and MH Expenditures - All Funds	\$5,466	\$5,533
General Fund-Federal	\$3,817	\$3,851
General Fund-State and Other Sources	\$1,649	\$1,682

# Non-client individuals with dependents with Apple Health Care coverage

	January 2019	April 2019
Number of Employed Non-Clients	12	14
Number Employed 0-91 Days with Firm	0	0
Number Employed 92-365 Days with Firm	0	0
Number Employed 366+ Days with Firm	12	14
Associated Apple Health Care Clients	35	39
Family Medical/Pregnant Women	1	1
Children's Medical and SCHIP	34	38
New Adult	0	0
Persons with Disabilities	0	0
Other Coverage	0	0
Monthly Medical and MH Expenditures - All Funds	\$6,605	\$7,338
General Fund-Federal	\$3,511	\$3,877
General Fund-State and Other Sources	\$3,094	\$3,460

## **TOTAL**

	January 2019	April 2019
Number of Employed Clients/Non-Clients	17	19
Number Employed 0-91 Days with Firm	0	0
Number Employed 92-365 Days with Firm	1	1
Number Employed 366+ Days with Firm	16	18
Associated Apple Health Care Clients	54	56
Family Medical/Pregnant Women	3	2
Children's Medical and SCHIP	45	47
New Adult	5	5
Persons with Disabilities	1	2
Other Coverage	0	0
Monthly Medical and MH Expenditures - All Funds	\$12,071	\$12,871
General Fund-Federal	\$7,328	\$7,728
General Fund-State and Other Sources	\$4,743	\$5,143

#### 934. BUILDERS FIRST SOURCE

### Clients and non-clients with dependents with Apple Health Care coverage, by type of coverage

Associated Apple Health Care clients and estimated medical and mental health expenditures PREPARED BY: DSHS Research and Data Analysis Division, September 2019

## Employed Apple Health Care (AHC) clients and their AHC-covered dependents

	January 2019	April 2019
Number of Employed Clients	10	15
Number Employed 0-91 Days with Firm	2	1
Number Employed 92-365 Days with Firm	4	6
Number Employed 366+ Days with Firm	4	8
Associated Apple Health Care Clients	29	38
Family Medical/Pregnant Women	2	3
Children's Medical and SCHIP	13	18
New Adult	10	13
Persons with Disabilities	3	3
Other Coverage	1	1
Monthly Medical and MH Expenditures - All Funds	\$10,218	\$12,943
General Fund-Federal	\$7,207	\$9,220
General Fund-State and Other Sources	\$3,012	\$3,723

# Non-client individuals with dependents with Apple Health Care coverage

	January 2019	April 2019
Number of Employed Non-Clients	4	6
Number Employed 0-91 Days with Firm	0	0
Number Employed 92-365 Days with Firm	0	1
Number Employed 366+ Days with Firm	4	5
Associated Apple Health Care Clients	6	12
Family Medical/Pregnant Women	1	2
Children's Medical and SCHIP	5	10
New Adult	0	0
Persons with Disabilities	0	0
Other Coverage	0	0
Monthly Medical and MH Expenditures - All Funds	\$1,369	\$2,739
General Fund-Federal	\$685	\$1,369
General Fund-State and Other Sources	\$685	\$1,369

## **TOTAL**

	January 2019	April 2019
Number of Employed Clients/Non-Clients	14	21
Number Employed 0-91 Days with Firm	2	1
Number Employed 92-365 Days with Firm	4	7
Number Employed 366+ Days with Firm	8	13
Associated Apple Health Care Clients	35	50
Family Medical/Pregnant Women	3	5
Children's Medical and SCHIP	18	28
New Adult	10	13
Persons with Disabilities	3	3
Other Coverage	1	1
Monthly Medical and MH Expenditures - All Funds	\$11,588	\$15,682
General Fund-Federal	\$7,892	\$10,589
General Fund-State and Other Sources	\$3,696	\$5,093

#### 934. GOLDEN GATE AMERICA

### Clients and non-clients with dependents with Apple Health Care coverage, by type of coverage

Associated Apple Health Care clients and estimated medical and mental health expenditures PREPARED BY: DSHS Research and Data Analysis Division, September 2019

## Employed Apple Health Care (AHC) clients and their AHC-covered dependents

	January 2019	April 2019
Number of Employed Clients	18	10
Number Employed 0-91 Days with Firm	1	0
Number Employed 92-365 Days with Firm	6	2
Number Employed 366+ Days with Firm	11	8
Associated Apple Health Care Clients	49	33
Family Medical/Pregnant Women	14	9
Children's Medical and SCHIP	25	19
New Adult	10	5
Persons with Disabilities	0	0
Other Coverage	0	0
Monthly Medical and MH Expenditures - All Funds	\$15,449	\$9,823
General Fund-Federal	\$9,893	\$5,995
General Fund-State and Other Sources	\$5,556	\$3,827

# Non-client individuals with dependents with Apple Health Care coverage

	January 2019	April 2019
Number of Employed Non-Clients	4	3
Number Employed 0-91 Days with Firm	0	0
Number Employed 92-365 Days with Firm	0	0
Number Employed 366+ Days with Firm	4	3
Associated Apple Health Care Clients	10	9
Family Medical/Pregnant Women	0	0
Children's Medical and SCHIP	10	9
New Adult	0	0
Persons with Disabilities	0	0
Other Coverage	0	0
Monthly Medical and MH Expenditures - All Funds	\$1,831	\$1,648
General Fund-Federal	\$916	\$824
General Fund-State and Other Sources	\$916	\$824

## **TOTAL**

	January 2019	April 2019
Number of Employed Clients/Non-Clients	22	13
Number Employed 0-91 Days with Firm	1	0
Number Employed 92-365 Days with Firm	6	2
Number Employed 366+ Days with Firm	15	11
Associated Apple Health Care Clients	59	42
Family Medical/Pregnant Women	14	9
Children's Medical and SCHIP	35	28
New Adult	10	5
Persons with Disabilities	0	0
Other Coverage	0	0
Monthly Medical and MH Expenditures - All Funds	\$17,280	\$11,471
General Fund-Federal	\$10,808	\$6,820
General Fund-State and Other Sources	\$6,472	\$4,651

### 934. SELCO

### Clients and non-clients with dependents with Apple Health Care coverage, by type of coverage

Associated Apple Health Care clients and estimated medical and mental health expenditures PREPARED BY: DSHS Research and Data Analysis Division, September 2019

## Employed Apple Health Care (AHC) clients and their AHC-covered dependents

	January 2019	April 2019
Number of Employed Clients	4	4
Number Employed 0-91 Days with Firm	0	0
Number Employed 92-365 Days with Firm	1	1
Number Employed 366+ Days with Firm	3	3
Associated Apple Health Care Clients	16	16
Family Medical/Pregnant Women	2	2
Children's Medical and SCHIP	8	8
New Adult	6	6
Persons with Disabilities	0	0
Other Coverage	0	0
Monthly Medical and MH Expenditures - All Funds	\$5,083	\$5,083
General Fund-Federal	\$3,843	\$3,843
General Fund-State and Other Sources	\$1,241	\$1,241

# Non-client individuals with dependents with Apple Health Care coverage

	January 2019	April 2019
Number of Employed Non-Clients	14	13
Number Employed 0-91 Days with Firm	0	0
Number Employed 92-365 Days with Firm	0	0
Number Employed 366+ Days with Firm	14	13
Associated Apple Health Care Clients	38	36
Family Medical/Pregnant Women	1	2
Children's Medical and SCHIP	34	32
New Adult	2	1
Persons with Disabilities	0	0
Other Coverage	1	1
Monthly Medical and MH Expenditures - All Funds	\$7,919	\$7,554
General Fund-Federal	\$4,374	\$3,975
General Fund-State and Other Sources	\$3,544	\$3,579

## **TOTAL**

	January 2019	April 2019
Number of Employed Clients/Non-Clients	18	17
Number Employed 0-91 Days with Firm	0	0
Number Employed 92-365 Days with Firm	1	1
Number Employed 366+ Days with Firm	17	16
Associated Apple Health Care Clients	54	52
Family Medical/Pregnant Women	3	4
Children's Medical and SCHIP	42	40
New Adult	8	7
Persons with Disabilities	0	0
Other Coverage	1	1
Monthly Medical and MH Expenditures - All Funds	\$13,002	\$12,637
General Fund-Federal	\$8,217	\$7,818
General Fund-State and Other Sources	\$4,785	\$4,819

#### 937. COYOTE RIDGE CORRECTION

### Clients and non-clients with dependents with Apple Health Care coverage, by type of coverage

Associated Apple Health Care clients and estimated medical and mental health expenditures PREPARED BY: DSHS Research and Data Analysis Division, September 2019

## Employed Apple Health Care (AHC) clients and their AHC-covered dependents

	January 2019	April 2019
Number of Employed Clients	4	4
Number Employed 0-91 Days with Firm	0	0
Number Employed 92-365 Days with Firm	0	0
Number Employed 366+ Days with Firm	4	4
Associated Apple Health Care Clients	17	16
Family Medical/Pregnant Women	0	1
Children's Medical and SCHIP	13	12
New Adult	3	3
Persons with Disabilities	1	0
Other Coverage	0	0
Monthly Medical and MH Expenditures - All Funds	\$4,262	\$4,007
General Fund-Federal	\$2,781	\$2,654
General Fund-State and Other Sources	\$1,480	\$1,353

# Non-client individuals with dependents with Apple Health Care coverage

	January 2019	April 2019
Number of Employed Non-Clients	13	13
Number Employed 0-91 Days with Firm	0	0
Number Employed 92-365 Days with Firm	0	0
Number Employed 366+ Days with Firm	13	13
Associated Apple Health Care Clients	33	32
Family Medical/Pregnant Women	2	2
Children's Medical and SCHIP	31	30
New Adult	0	0
Persons with Disabilities	0	0
Other Coverage	0	0
Monthly Medical and MH Expenditures - All Funds	\$6,585	\$6,402
General Fund-Federal	\$3,292	\$3,201
General Fund-State and Other Sources	\$3,292	\$3,201

## **TOTAL**

	January 2019	April 2019
Number of Employed Clients/Non-Clients	17	17
Number Employed 0-91 Days with Firm	0	0
Number Employed 92-365 Days with Firm	0	0
Number Employed 366+ Days with Firm	17	17
Associated Apple Health Care Clients	50	48
Family Medical/Pregnant Women	2	3
Children's Medical and SCHIP	44	42
New Adult	3	3
Persons with Disabilities	1	0
Other Coverage	0	0
Monthly Medical and MH Expenditures - All Funds	\$10,846	\$10,408
General Fund-Federal	\$6,074	\$5,855
General Fund-State and Other Sources	\$4,773	\$4,554

#### 938. PRECISION COUNTER TOPS

### Clients and non-clients with dependents with Apple Health Care coverage, by type of coverage

Associated Apple Health Care clients and estimated medical and mental health expenditures PREPARED BY: DSHS Research and Data Analysis Division, September 2019

## Employed Apple Health Care (AHC) clients and their AHC-covered dependents

	January 2019	April 2019
Number of Employed Clients	5	1
Number Employed 0-91 Days with Firm	0	0
Number Employed 92-365 Days with Firm	1	0
Number Employed 366+ Days with Firm	4	1
Associated Apple Health Care Clients	23	5
Family Medical/Pregnant Women	1	0
Children's Medical and SCHIP	15	3
New Adult	7	2
Persons with Disabilities	0	0
Other Coverage	0	0
Monthly Medical and MH Expenditures - All Funds	\$6,363	\$1,453
General Fund-Federal	\$4,699	\$1,160
General Fund-State and Other Sources	\$1,664	\$293

# Non-client individuals with dependents with Apple Health Care coverage

	January 2019	April 2019
Number of Employed Non-Clients	12	15
Number Employed 0-91 Days with Firm	0	0
Number Employed 92-365 Days with Firm	0	0
Number Employed 366+ Days with Firm	12	15
Associated Apple Health Care Clients	27	32
Family Medical/Pregnant Women	0	0
Children's Medical and SCHIP	26	32
New Adult	1	0
Persons with Disabilities	0	0
Other Coverage	0	0
Monthly Medical and MH Expenditures - All Funds	\$5,093	\$5,750
General Fund-Federal	\$2,754	\$2,840
General Fund-State and Other Sources	\$2,339	\$2,910

## **TOTAL**

	January 2019	April 2019
Number of Employed Clients/Non-Clients	17	16
Number Employed 0-91 Days with Firm	0	0
Number Employed 92-365 Days with Firm	1	0
Number Employed 366+ Days with Firm	16	16
Associated Apple Health Care Clients	50	37
Family Medical/Pregnant Women	1	0
Children's Medical and SCHIP	41	35
New Adult	8	2
Persons with Disabilities	0	0
Other Coverage	0	0
Monthly Medical and MH Expenditures - All Funds	\$11,456	\$7,202
General Fund-Federal	\$7,453	\$4,000
General Fund-State and Other Sources	\$4,003	\$3,203

#### 939. FLYING FOOD GROUP

## Clients and non-clients with dependents with Apple Health Care coverage, by type of coverage

Associated Apple Health Care clients and estimated medical and mental health expenditures PREPARED BY: DSHS Research and Data Analysis Division, September 2019

## Employed Apple Health Care (AHC) clients and their AHC-covered dependents

	January 2019	April 2019
Number of Employed Clients	10	8
Number Employed 0-91 Days with Firm	1	1
Number Employed 92-365 Days with Firm	2	1
Number Employed 366+ Days with Firm	7	6
Associated Apple Health Care Clients	47	36
Family Medical/Pregnant Women	10	0
Children's Medical and SCHIP	29	22
New Adult	8	14
Persons with Disabilities	0	0
Other Coverage	0	0
Monthly Medical and MH Expenditures - All Funds	\$13,463	\$10,353
General Fund-Federal	\$8,466	\$8,212
General Fund-State and Other Sources	\$4,997	\$2,141

# Non-client individuals with dependents with Apple Health Care coverage

	January 2019	April 2019
Number of Employed Non-Clients	7	7
Number Employed 0-91 Days with Firm	0	0
Number Employed 92-365 Days with Firm	0	0
Number Employed 366+ Days with Firm	7	7
Associated Apple Health Care Clients	13	13
Family Medical/Pregnant Women	0	0
Children's Medical and SCHIP	13	13
New Adult	0	0
Persons with Disabilities	0	0
Other Coverage	0	0
Monthly Medical and MH Expenditures - All Funds	\$2,334	\$2,334
General Fund-Federal	\$1,297	\$1,297
General Fund-State and Other Sources	\$1,037	\$1,037

## **TOTAL**

	January 2019	April 2019
Number of Employed Clients/Non-Clients	17	15
Number Employed 0-91 Days with Firm	1	1
Number Employed 92-365 Days with Firm	2	1
Number Employed 366+ Days with Firm	14	13
Associated Apple Health Care Clients	60	49
Family Medical/Pregnant Women	10	0
Children's Medical and SCHIP	42	35
New Adult	8	14
Persons with Disabilities	0	0
Other Coverage	0	0
Monthly Medical and MH Expenditures - All Funds	\$15,797	\$12,687
General Fund-Federal	\$9,763	\$9,509
General Fund-State and Other Sources	\$6,033	\$3,178

#### 939. HOPE HUMAN SERVICES

### Clients and non-clients with dependents with Apple Health Care coverage, by type of coverage

Associated Apple Health Care clients and estimated medical and mental health expenditures PREPARED BY: DSHS Research and Data Analysis Division, September 2019

## Employed Apple Health Care (AHC) clients and their AHC-covered dependents

	January 2019	April 2019
Number of Employed Clients	13	18
Number Employed 0-91 Days with Firm	1	3
Number Employed 92-365 Days with Firm	6	7
Number Employed 366+ Days with Firm	6	8
Associated Apple Health Care Clients	37	52
Family Medical/Pregnant Women	9	8
Children's Medical and SCHIP	22	31
New Adult	6	12
Persons with Disabilities	0	1
Other Coverage	0	0
Monthly Medical and MH Expenditures - All Funds	\$10,824	\$15,660
General Fund-Federal	\$6,713	\$10,432
General Fund-State and Other Sources	\$4,111	\$5,228

# Non-client individuals with dependents with Apple Health Care coverage

	January 2019	April 2019
Number of Employed Non-Clients	0	1
Number Employed 0-91 Days with Firm	0	0
Number Employed 92-365 Days with Firm	0	0
Number Employed 366+ Days with Firm	0	1
Associated Apple Health Care Clients	0	3
Family Medical/Pregnant Women	0	0
Children's Medical and SCHIP	0	3
New Adult	0	0
Persons with Disabilities	0	0
Other Coverage	0	0
Monthly Medical and MH Expenditures - All Funds	\$0	\$549
General Fund-Federal	\$0	\$275
General Fund-State and Other Sources	\$0	\$275

## **TOTAL**

	January 2019	April 2019
Number of Employed Clients/Non-Clients	13	19
Number Employed 0-91 Days with Firm	1	3
Number Employed 92-365 Days with Firm	6	7
Number Employed 366+ Days with Firm	6	9
Associated Apple Health Care Clients	37	55
Family Medical/Pregnant Women	9	8
Children's Medical and SCHIP	22	34
New Adult	6	12
Persons with Disabilities	0	1
Other Coverage	0	0
Monthly Medical and MH Expenditures - All Funds	\$10,824	\$16,210
General Fund-Federal	\$6,713	\$10,707
General Fund-State and Other Sources	\$4,111	\$5,503

#### **939. NORCO**

### Clients and non-clients with dependents with Apple Health Care coverage, by type of coverage

Associated Apple Health Care clients and estimated medical and mental health expenditures PREPARED BY: DSHS Research and Data Analysis Division, September 2019

## Employed Apple Health Care (AHC) clients and their AHC-covered dependents


	January 2019	April 2019
Number of Employed Clients	7	7
Number Employed 0-91 Days with Firm	0	1
Number Employed 92-365 Days with Firm	3	1
Number Employed 366+ Days with Firm	4	5
Associated Apple Health Care Clients	30	29
Family Medical/Pregnant Women	3	1
Children's Medical and SCHIP	20	20
New Adult	7	8
Persons with Disabilities	0	0
Other Coverage	0	0
Monthly Medical and MH Expenditures - All Funds	\$8,186	\$7,730
General Fund-Federal	\$5,611	\$5,600
General Fund-State and Other Sources	\$2,575	\$2,131

# Non-client individuals with dependents with Apple Health Care coverage

	January 2019	April 2019
Number of Employed Non-Clients	9	9
Number Employed 0-91 Days with Firm	0	0
Number Employed 92-365 Days with Firm	0	0
Number Employed 366+ Days with Firm	9	9
Associated Apple Health Care Clients	24	25
Family Medical/Pregnant Women	0	0
Children's Medical and SCHIP	22	23
New Adult	2	2
Persons with Disabilities	0	0
Other Coverage	0	0
Monthly Medical and MH Expenditures - All Funds	\$4,867	\$5,012
General Fund-Federal	\$3,050	\$3,227
General Fund-State and Other Sources	\$1,817	\$1,786

## **TOTAL**

	January 2019	April 2019
Number of Employed Clients/Non-Clients	16	16
Number Employed 0-91 Days with Firm	0	1
Number Employed 92-365 Days with Firm	3	1
Number Employed 366+ Days with Firm	13	14
Associated Apple Health Care Clients	54	54
Family Medical/Pregnant Women	3	1
Children's Medical and SCHIP	42	43
New Adult	9	10
Persons with Disabilities	0	0
Other Coverage	0	0
Monthly Medical and MH Expenditures - All Funds	\$13,053	\$12,743
General Fund-Federal	\$8,660	\$8,826
General Fund-State and Other Sources	\$4,393	\$3,916



#### 939. QUALITY FLOORS

### Clients and non-clients with dependents with Apple Health Care coverage, by type of coverage

Associated Apple Health Care clients and estimated medical and mental health expenditures PREPARED BY: DSHS Research and Data Analysis Division, September 2019

## Employed Apple Health Care (AHC) clients and their AHC-covered dependents

	January 2019	April 2019
Number of Employed Clients	10	12
Number Employed 0-91 Days with Firm	0	1
Number Employed 92-365 Days with Firm	2	1
Number Employed 366+ Days with Firm	8	10
Associated Apple Health Care Clients	36	45
Family Medical/Pregnant Women	5	8
Children's Medical and SCHIP	18	23
New Adult	13	14
Persons with Disabilities	0	0
Other Coverage	0	0
Monthly Medical and MH Expenditures - All Funds	\$11,438	\$14,167
General Fund-Federal	\$8,538	\$10,119
General Fund-State and Other Sources	\$2,900	\$4,048

# Non-client individuals with dependents with Apple Health Care coverage

	January 2019	April 2019
Number of Employed Non-Clients	6	4
Number Employed 0-91 Days with Firm	0	0
Number Employed 92-365 Days with Firm	0	0
Number Employed 366+ Days with Firm	6	4
Associated Apple Health Care Clients	12	10
Family Medical/Pregnant Women	1	1
Children's Medical and SCHIP	10	9
New Adult	0	0
Persons with Disabilities	0	0
Other Coverage	1	0
Monthly Medical and MH Expenditures - All Funds	\$2,629	\$2,093
General Fund-Federal	\$1,270	\$1,072
General Fund-State and Other Sources	\$1,359	\$1,020

## **TOTAL**

	January 2019	April 2019
Number of Employed Clients/Non-Clients	16	16
Number Employed 0-91 Days with Firm	0	1
Number Employed 92-365 Days with Firm	2	1
Number Employed 366+ Days with Firm	14	14
Associated Apple Health Care Clients	48	55
Family Medical/Pregnant Women	6	9
Children's Medical and SCHIP	28	32
New Adult	13	14
Persons with Disabilities	0	0
Other Coverage	1	0
Monthly Medical and MH Expenditures - All Funds	\$14,067	\$16,259
General Fund-Federal	\$9,808	\$11,191
General Fund-State and Other Sources	\$4,259	\$5,068

#### 939. SAFE TRANSPORTATION

### Clients and non-clients with dependents with Apple Health Care coverage, by type of coverage

Associated Apple Health Care clients and estimated medical and mental health expenditures PREPARED BY: DSHS Research and Data Analysis Division, September 2019

## Employed Apple Health Care (AHC) clients and their AHC-covered dependents

	January 2019	April 2019
Number of Employed Clients	16	14
Number Employed 0-91 Days with Firm	0	0
Number Employed 92-365 Days with Firm	4	3
Number Employed 366+ Days with Firm	12	11
Associated Apple Health Care Clients	55	50
Family Medical/Pregnant Women	5	3
Children's Medical and SCHIP	29	26
New Adult	21	21
Persons with Disabilities	0	0
Other Coverage	0	0
Monthly Medical and MH Expenditures - All Funds	\$17,066	\$15,609
General Fund-Federal	\$13,087	\$12,358
General Fund-State and Other Sources	\$3,980	\$3,251

# Non-client individuals with dependents with Apple Health Care coverage

	January 2019	April 2019
Number of Employed Non-Clients	1	1
Number Employed 0-91 Days with Firm	0	0
Number Employed 92-365 Days with Firm	0	0
Number Employed 366+ Days with Firm	1	1
Associated Apple Health Care Clients	4	4
Family Medical/Pregnant Women	0	0
Children's Medical and SCHIP	4	4
New Adult	0	0
Persons with Disabilities	0	0
Other Coverage	0	0
Monthly Medical and MH Expenditures - All Funds	\$733	\$733
General Fund-Federal	\$366	\$366
General Fund-State and Other Sources	\$366	\$366

## **TOTAL**

	January 2019	April 2019
Number of Employed Clients/Non-Clients	17	15
Number Employed 0-91 Days with Firm	0	0
Number Employed 92-365 Days with Firm	4	3
Number Employed 366+ Days with Firm	13	12
Associated Apple Health Care Clients	59	54
Family Medical/Pregnant Women	5	3
Children's Medical and SCHIP	33	30
New Adult	21	21
Persons with Disabilities	0	0
Other Coverage	0	0
Monthly Medical and MH Expenditures - All Funds	\$17,799	\$16,342
General Fund-Federal	\$13,453	\$12,724
General Fund-State and Other Sources	\$4,346	\$3,617

#### 944. VPI QUALITY WINDOWS

### Clients and non-clients with dependents with Apple Health Care coverage, by type of coverage

Associated Apple Health Care clients and estimated medical and mental health expenditures PREPARED BY: DSHS Research and Data Analysis Division, September 2019

## Employed Apple Health Care (AHC) clients and their AHC-covered dependents

	January 2019	April 2019
Number of Employed Clients	6	6
Number Employed 0-91 Days with Firm	0	0
Number Employed 92-365 Days with Firm	1	1
Number Employed 366+ Days with Firm	5	5
Associated Apple Health Care Clients	27	26
Family Medical/Pregnant Women	0	0
Children's Medical and SCHIP	15	14
New Adult	12	12
Persons with Disabilities	0	0
Other Coverage	0	0
Monthly Medical and MH Expenditures - All Funds	\$8,168	\$7,985
General Fund-Federal	\$6,686	\$6,594
General Fund-State and Other Sources	\$1,482	\$1,390

# Non-client individuals with dependents with Apple Health Care coverage

	January 2019	April 2019
Number of Employed Non-Clients	10	9
Number Employed 0-91 Days with Firm	0	0
Number Employed 92-365 Days with Firm	0	0
Number Employed 366+ Days with Firm	10	9
Associated Apple Health Care Clients	26	21
Family Medical/Pregnant Women	0	0
Children's Medical and SCHIP	25	20
New Adult	1	1
Persons with Disabilities	0	0
Other Coverage	0	0
Monthly Medical and MH Expenditures - All Funds	\$4,974	\$4,096
General Fund-Federal	\$2,860	\$2,317
General Fund-State and Other Sources	\$2,114	\$1,779

## **TOTAL**

	January 2019	April 2019
Number of Employed Clients/Non-Clients	16	15
Number Employed 0-91 Days with Firm	0	0
Number Employed 92-365 Days with Firm	1	1
Number Employed 366+ Days with Firm	15	14
Associated Apple Health Care Clients	53	47
Family Medical/Pregnant Women	0	0
Children's Medical and SCHIP	40	34
New Adult	13	13
Persons with Disabilities	0	0
Other Coverage	0	0
Monthly Medical and MH Expenditures - All Funds	\$13,142	\$12,080
General Fund-Federal	\$9,546	\$8,911
General Fund-State and Other Sources	\$3,596	\$3,169

#### 945. MOSES LAKE COMMUNITY

### Clients and non-clients with dependents with Apple Health Care coverage, by type of coverage

Associated Apple Health Care clients and estimated medical and mental health expenditures PREPARED BY: DSHS Research and Data Analysis Division, September 2019

### Employed Apple Health Care (AHC) clients and their AHC-covered dependents

	January 2019	April 2019
Number of Employed Clients	8	7
Number Employed 0-91 Days with Firm	0	0
Number Employed 92-365 Days with Firm	1	1
Number Employed 366+ Days with Firm	7	6
Associated Apple Health Care Clients	33	27
Family Medical/Pregnant Women	3	4
Children's Medical and SCHIP	23	19
New Adult	7	4
Persons with Disabilities	0	0
Other Coverage	0	0
Monthly Medical and MH Expenditures - All Funds	\$8,736	\$7,102
General Fund-Federal	\$5,886	\$4,418
General Fund-State and Other Sources	\$2,850	\$2,684

# Non-client individuals with dependents with Apple Health Care coverage

	January 2019	April 2019
Number of Employed Non-Clients	7	7
Number Employed 0-91 Days with Firm	0	0
Number Employed 92-365 Days with Firm	0	0
Number Employed 366+ Days with Firm	7	7
Associated Apple Health Care Clients	17	19
Family Medical/Pregnant Women	0	0
Children's Medical and SCHIP	17	19
New Adult	0	0
Persons with Disabilities	0	0
Other Coverage	0	0
Monthly Medical and MH Expenditures - All Funds	\$3,113	\$3,480
General Fund-Federal	\$1,557	\$1,740
General Fund-State and Other Sources	\$1,557	\$1,740

## **TOTAL**

	January 2019	April 2019
Number of Employed Clients/Non-Clients	15	14
Number Employed 0-91 Days with Firm	0	0
Number Employed 92-365 Days with Firm	1	1
Number Employed 366+ Days with Firm	14	13
Associated Apple Health Care Clients	50	46
Family Medical/Pregnant Women	3	4
Children's Medical and SCHIP	40	38
New Adult	7	4
Persons with Disabilities	0	0
Other Coverage	0	0
Monthly Medical and MH Expenditures - All Funds	\$11,849	\$10,581
General Fund-Federal	\$7,442	\$6,158
General Fund-State and Other Sources	\$4,407	\$4,423

#### 945. PARR LUMBER

### Clients and non-clients with dependents with Apple Health Care coverage, by type of coverage

Associated Apple Health Care clients and estimated medical and mental health expenditures PREPARED BY: DSHS Research and Data Analysis Division, September 2019

## Employed Apple Health Care (AHC) clients and their AHC-covered dependents

	January 2019	April 2019
Number of Employed Clients	4	5
Number Employed 0-91 Days with Firm	0	0
Number Employed 92-365 Days with Firm	0	1
Number Employed 366+ Days with Firm	4	4
Associated Apple Health Care Clients	18	24
Family Medical/Pregnant Women	4	4
Children's Medical and SCHIP	10	14
New Adult	4	6
Persons with Disabilities	0	0
Other Coverage	0	0
Monthly Medical and MH Expenditures - All Funds	\$5,454	\$7,090
General Fund-Federal	\$3,594	\$4,846
General Fund-State and Other Sources	\$1,859	\$2,244

# Non-client individuals with dependents with Apple Health Care coverage

	January 2019	April 2019
Number of Employed Non-Clients	10	10
Number Employed 0-91 Days with Firm	0	0
Number Employed 92-365 Days with Firm	2	1
Number Employed 366+ Days with Firm	8	9
Associated Apple Health Care Clients	32	29
Family Medical/Pregnant Women	3	2
Children's Medical and SCHIP	28	27
New Adult	1	0
Persons with Disabilities	0	0
Other Coverage	0	0
Monthly Medical and MH Expenditures - All Funds	\$6,922	\$5,834
General Fund-Federal	\$3,730	\$2,969
General Fund-State and Other Sources	\$3,192	\$2,865

## **TOTAL**

	January 2019	April 2019
Number of Employed Clients/Non-Clients	14	15
Number Employed 0-91 Days with Firm	0	0
Number Employed 92-365 Days with Firm	2	2
Number Employed 366+ Days with Firm	12	13
Associated Apple Health Care Clients	50	53
Family Medical/Pregnant Women	7	6
Children's Medical and SCHIP	38	41
New Adult	5	6
Persons with Disabilities	0	0
Other Coverage	0	0
Monthly Medical and MH Expenditures - All Funds	\$12,376	\$12,923
General Fund-Federal	\$7,324	\$7,815
General Fund-State and Other Sources	\$5,052	\$5,108

#### 947. PRAIRIE ELECTRIC

### Clients and non-clients with dependents with Apple Health Care coverage, by type of coverage

Associated Apple Health Care clients and estimated medical and mental health expenditures PREPARED BY: DSHS Research and Data Analysis Division, September 2019

## Employed Apple Health Care (AHC) clients and their AHC-covered dependents

	January 2019	April 2019
Number of Employed Clients	2	1
Number Employed 0-91 Days with Firm	0	0
Number Employed 92-365 Days with Firm	0	0
Number Employed 366+ Days with Firm	2	1
Associated Apple Health Care Clients	7	6
Family Medical/Pregnant Women	0	0
Children's Medical and SCHIP	4	4
New Adult	3	2
Persons with Disabilities	0	0
Other Coverage	0	0
Monthly Medical and MH Expenditures - All Funds	\$2,088	\$1,636
General Fund-Federal	\$1,694	\$1,252
General Fund-State and Other Sources	\$393	\$384

# Non-client individuals with dependents with Apple Health Care coverage

	January 2019	April 2019
Number of Employed Non-Clients	11	13
Number Employed 0-91 Days with Firm	0	0
Number Employed 92-365 Days with Firm	0	0
Number Employed 366+ Days with Firm	11	13
Associated Apple Health Care Clients	43	51
Family Medical/Pregnant Women	1	0
Children's Medical and SCHIP	42	51
New Adult	0	0
Persons with Disabilities	0	0
Other Coverage	0	0
Monthly Medical and MH Expenditures - All Funds	\$8,076	\$9,242
General Fund-Federal	\$4,059	\$4,721
General Fund-State and Other Sources	\$4,017	\$4,522

## **TOTAL**

	January 2019	April 2019
Number of Employed Clients/Non-Clients	13	14
Number Employed 0-91 Days with Firm	0	0
Number Employed 92-365 Days with Firm	0	0
Number Employed 366+ Days with Firm	13	14
Associated Apple Health Care Clients	50	57
Family Medical/Pregnant Women	1	0
Children's Medical and SCHIP	46	55
New Adult	3	2
Persons with Disabilities	0	0
Other Coverage	0	0
Monthly Medical and MH Expenditures - All Funds	\$10,164	\$10,878
General Fund-Federal	\$5,754	\$5,972
General Fund-State and Other Sources	\$4,410	\$4,906

#### 948. FOX RENT A CAR

### Clients and non-clients with dependents with Apple Health Care coverage, by type of coverage

Associated Apple Health Care clients and estimated medical and mental health expenditures PREPARED BY: DSHS Research and Data Analysis Division, September 2019

## Employed Apple Health Care (AHC) clients and their AHC-covered dependents

	January 2019	April 2019
Number of Employed Clients	7	8
Number Employed 0-91 Days with Firm	0	0
Number Employed 92-365 Days with Firm	1	1
Number Employed 366+ Days with Firm	6	7
Associated Apple Health Care Clients	47	57
Family Medical/Pregnant Women	0	0
Children's Medical and SCHIP	33	41
New Adult	14	16
Persons with Disabilities	0	0
Other Coverage	0	0
Monthly Medical and MH Expenditures - All Funds	\$12,368	\$14,736
General Fund-Federal	\$9,219	\$10,837
General Fund-State and Other Sources	\$3,148	\$3,899

# Non-client individuals with dependents with Apple Health Care coverage

	January 2019	April 2019
Number of Employed Non-Clients	5	4
Number Employed 0-91 Days with Firm	0	0
Number Employed 92-365 Days with Firm	1	1
Number Employed 366+ Days with Firm	4	3
Associated Apple Health Care Clients	16	9
Family Medical/Pregnant Women	2	1
Children's Medical and SCHIP	14	8
New Adult	0	0
Persons with Disabilities	0	0
Other Coverage	0	0
Monthly Medical and MH Expenditures - All Funds	\$3,472	\$1,919
General Fund-Federal	\$1,736	\$959
General Fund-State and Other Sources	\$1,736	\$959

## **TOTAL**

	January 2019	April 2019
Number of Employed Clients/Non-Clients	12	12
Number Employed 0-91 Days with Firm	0	0
Number Employed 92-365 Days with Firm	2	2
Number Employed 366+ Days with Firm	10	10
Associated Apple Health Care Clients	63	66
Family Medical/Pregnant Women	2	1
Children's Medical and SCHIP	47	49
New Adult	14	16
Persons with Disabilities	0	0
Other Coverage	0	0
Monthly Medical and MH Expenditures - All Funds	\$15,839	\$16,655
General Fund-Federal	\$10,955	\$11,797
General Fund-State and Other Sources	\$4,884	\$4,858

