

Employment Status of Washington Apple Health (Medicaid) Clients and Non-Client Individuals with Dependents Who Are Medicaid Clients

Statewide Data for Calendar Year 2020 By Firm Detail for January 2021 and April 2021

Full Version with Detail for All Firms in Washington State

Engrossed Substitute House Bill 3079; Section 2; Chapter 264; Laws of 2006

November 2021

Employment Status of Washington Apple Health (Medicaid) Clients and Non-Client Individuals with Dependents Who Are Apple Health Clients

Statewide Data for Calendar Year 2020
By Firm Detail for January 2021 and April 2021

Full Version with Detail for All Firms in Washington State

Data for this report was prepared by:

Department of Social and Health Services Research and Data Analysis Division

David Mancuso, PhD Barbara E.M. Felver, MES, MPA

for the Washington State Health Care Authority and Washington State Employment Security Department

RDA Report Number 9.121





Medicaid Program Operations and Integrity

P.O. Box 45502 Olympia, WA 98504-5204

Phone: (360) 725-1786

Fax: (360) 586-9551

http://hca.wa.gov

Research and Data Analysis

Division

P.O. Box 45204

Olympia, WA 98504-5204

Phone: (360) 902-0701

Fax: (360) 902-0705

https://www.dshs.wa.gov/rda

Contents

Introduction3
Key Findings4
Employment Trends for Washington Apple Health (Medicaid) Clients and Non-Clients with Covered Dependents
Data Sources and Limitations7
Aggregate Tables9
Employment Status of Washington Apple Health (Medicaid) Clients and Non-Client Individuals with Dependents Who are Apple Health Clients: Calendar Year 2020
Table 1A. Total Employed Washington Apple Health (Medicaid) Clients and Non-Client Individuals with Dependents Who Are Apple Health Clients: Yearly Average per Quarter10
Table 1B. Total Employed Washington Apple Health (Medicaid) Clients and Non-Client Individuals with Dependents Who Are Apple Health Clients: Annual Profile
Table 2A. Employed Washington Apple Health (Medicaid) Clients: Yearly Average per Quarter12
Table 2B. Employed Washington Apple Health (Medicaid) Clients: Annual Profile13
Table 3A. Non-Client Individuals with Dependents Who Are Apple Health Clients: Yearly Average per Quarter14
Table 3B. Employed Non-Client Individuals with Dependents Who Are Apple Health Clients: Annual Profile15
By-Firm Tables17
Employment Status of Washington Apple Health (Medicaid) Clients and Non-Client Individuals with Dependents Who Are Apple Health Clients by Firm: January and April 2021
Table 4. Rank of Firms by Number of Employed Individuals Associated with Washington Apple Health (Medicaid) Clients, High to Low19
Aggregate Table. Washington State Roll-up39
Supplemental Tables. Following Rank Order Presented in Table 4Page 41 to End

Introduction

There have been longstanding national trends—predating the passage of the Affordable Care Act and implementation of Medicaid Expansion—toward an increasing number of employers faced with rising employee health care costs choosing to (a) drop health care benefits for their employees or (b) pass on to their employees a greater share of coverage costs. As a consequence, there have been trends towards more employees and their dependents applying for health care supported with public funds. In response to these trends, the 2006 State Legislature enacted Engrossed Substitute House Bill (ESHB) 3079. This legislation directed the Department of Social and Health Services (DSHS) and the Health Care Authority (HCA), in coordination with the Employment Security Department (ESD), to report annually on the employment of Medical Assistance clients.

This report provides both aggregate and employer-specific data related to clients covered by the Washington State Health Care Authority's Washington Apple Health (Medicaid) program, and non-client individuals with dependents who have Medicaid coverage, as specified in the legislation (enacted as Chapter 264, Laws of 2006 and codified in RCW 74.09.053 and RCW 70.47.170). Governor Gregoire signed ESHB 3079, but vetoed the emergency clause included in the bill. The Governor's veto message urged caution when interpreting data provided in this report:

The employer information to be provided by the Health Care Authority (HCA) and the Department of Social and Health Services (DSHS) is not a requirement for enrollment or eligibility. Consequently, data contained in the reports will have been provided on a voluntary basis, and will be unverified. The two reports—an employer specific report and an aggregated report—will originate from separate sources. Therefore, they will not be comparable. The reports will also be based on a point-in-time data collection and will therefore not reflect changes in employment status. These data limitations must be considered when interpreting the reports.

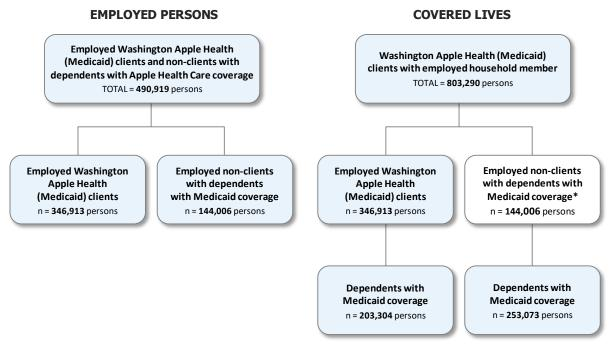
Please see the Data Sources and Limitations section on page 6 for a discussion of additional data limitations associated with this report.

ESHB 3079 directs the provision of two separate sets of information related to Medicaid clients and non-client individuals with dependents who are Medicaid clients:

- Aggregate data for calendar year (CY) 2020 by industry, firm size, and public/private ownership type. These data are based on ESD quarterly wage data.
- By-firm data for January and June 2021 for employers associated with 50 or more persons with Medicaid coverage. These data are derived from the DSHS Automated Client Eligibility System (ACES). Due to the required reporting deadline and data availability limitations, April 2021 data are reported in place of June 2021.

Key Findings

Figure 1. Overview of Counts of Employed Individuals with Washington Apple Health (Medicaid) Coverage and Covered Dependents of Employed Non-Client Individuals – Average per quarter in CY 2020



*Does not add to covered lives count.

- 1. In the average quarter in CY 2020, there were 1,861,372 persons with Washington Apple Health (Medicaid) coverage, excluding clients who received only family planning coverage.
- 2. In the average quarter in CY 2020, there were 346,913 persons with Washington Apple Health (Medicaid) coverage and ESD-reported earnings in the quarter (see Table 2A "All Firms"). This represents about 19 percent of all persons with Washington Apple Health (Medicaid) coverage in the average quarter in CY 2020.
- 3. The 346,913 employed Washington Apple Health (Medicaid) clients had 203,304 dependents with Washington Apple Health (Medicaid) coverage, for an average quarterly total of 550,217 covered lives (see Table 2B "All Firms"). This is 30 percent of all persons with Washington Apple Health (Medicaid) coverage in the average quarter in CY 2020.
- 4. We use the term "employed non-client individuals with dependents with Washington Apple Health (Medicaid) coverage" to refer to employed persons who do not have Washington Apple Health (Medicaid) coverage, but who have dependents with Washington Apple Health (Medicaid) coverage. In the average quarter in CY 2020, there were 144,006 employed non-client individuals with dependents with Washington Apple Health (Medicaid) coverage (see Table 3A "All Firms"). There were 253,073 dependents with Washington Apple Health

- (Medicaid) coverage associated with these employed non-clients (see Table 3B "All Firms"). This represents 14 percent of all persons with Washington Apple Health (Medicaid) coverage in the average quarter in CY 2020.
- 5. Combining employed Washington Apple Health (Medicaid) clients and non-clients, there were 490,919 employed Washington Apple Health (Medicaid) clients or non-client individuals with dependents with Washington Apple Health (Medicaid) coverage in the average calendar quarter in CY 2020 (see Table 1A "All Firms").
- 6. In the average quarter in CY 2020, there were 803,290 Washington Apple Health (Medicaid) covered lives associated with the 490,919 employed Washington Apple Health (Medicaid) clients and non-client individuals with dependents with Washington Apple Health (Medicaid) coverage (Table 1B "All Firms"). This represents 43 percent of all persons with Washington Apple Health (Medicaid) coverage in the average quarter in CY 2020.
- 7. The 490,919 employed Washington Apple Health (Medicaid) clients and non-client individuals with dependents with Washington Apple Health (Medicaid) coverage in CY 2020 represented a two percent decline relative to the 500,729 employed clients and non-clients observed in CY 2019. This slight decline may be associated with the employment effects of the COVID-19 pandemic.
- 8. In CY 2020, about 60 percent of employed Washington Apple Health (Medicaid) clients and non-client individuals with dependents with Washington Apple Health (Medicaid) coverage worked for firms with more than 50 employees (see Table 1A "By Firm Size").
- 9. Employed non-client individuals with dependents with Washington Apple Health (Medicaid) coverage worked more hours than employed Washington Apple Health (Medicaid) medical clients. More than half (51 percent) of non-client individuals with dependents with Washington Apple Health (Medicaid) coverage worked full-time (more than 455 hours) in the quarter (Table 3A "All Firms"), compared to only 21 percent of employed Washington Apple Health (Medicaid) clients (Table 2A "All Firms").
- 10. There were about 9.4 million months of HCA medical coverage in CY 2020 associated with employed Washington Apple Health (Medicaid) clients and non-client individuals with dependents with Washington Apple Health (Medicaid) coverage. About 69 percent of the months were associated with employed Washington Apple Health (Medicaid) clients (6.5 million coverage months), and about 31 percent were associated with employed non-client individuals with dependents with Washington Apple Health (Medicaid) coverage (2.9 million coverage months).
- 11. Estimated HCA medical and DSHS mental health expenditures for the months of coverage associated with employed Washington Apple Health (Medicaid) clients and non-client individuals with dependents with Washington Apple Health (Medicaid) coverage were \$1.529 billion in CY 2020 (all funds). Of this total, approximately \$543 million were associated with employed Washington Apple Health (Medicaid) clients, and \$986 million

- were associated with employed non-client individuals with dependents with Washington Apple Health (Medicaid) coverage.
- 12. Associated annual Washington Apple Health (Medicaid) coverage costs were greatest for persons employed in the following industries: Retail Trade (\$275 million); Health and Social Assistance (\$262 million); and Accommodation and Food Services (\$218 million).
- 13. Almost all (93.0 percent) of the annual Washington Apple Health (Medicaid) coverage costs were associated with private employers (\$1.421 billion), as opposed to public employers (\$108 million).
- 14. Detailed information for the largest employers of Washington Apple Health (Medicaid) clients and non-client individuals with dependents with Washington Apple Health (Medicaid) coverage can be found in the supplemental tables at the end of this report.

Employment Trends for Washington Apple Health (Medicaid) Clients and Non-Clients with Covered Dependents

The table below provides an overview of the trend in the proportion of HCA medical clients associated with employment from 2005 to 2020, as identified using ESD quarterly earnings data. Some of the year-to-year variation in the table below is the result of slight changes in data processing methods over the reporting period. Since the Basic Health Plan (BHP) has been eliminated, BHP enrollees are excluded and the data only reflects HCA Medicaid trend information.

Table 1. Employment and Coverage Trends for Washington Apple Health (Medicaid) Clients and Non-Clients with Covered Dependents

	Employed Clients and Non-Clients with Covered Dependents	Average Quarterly Covered Lives Associated with Employment	Average Quarterly Total Washington Apple Health (Medicaid) Enrollment	Percent of Total Washington Apple Health (Medicaid) Enrollment Associated with Employment
CY 2005	240,062	425,765	936,860	45%
CY 2006	243,114	427,448	908,870	47%
CY 2007	231,111	404,026	915,322	44%
CY 2008	256,489	440,925	975,218	45%
CY 2009	259,628	453,695	1,054,239	43%
CY 2011	307,202	504,926	1,165,487	43%
CY 2012	308,822	515,264	1,165,942	44%
CY 2013	301,389	484,328	1,166,612	42%
CY 2014	416,521	705,696	1,622,883	43%
CY 2015	489,391	818,539	1,806,243	45%
CY 2016	523,104	859,052	1,869,927	46%
CY 2017	522,503	853,062	1,878,129	45%
CY 2018	509,300	829,837	1,837,077	45%
CY 2019	500,729	815,704	1,803,147	45%
CY 2020	490,919	803,290	1,861,372	43%

Data Sources and Limitations

Aggregate data by industry, firm size, and public/private ownership type are based on ESD quarterly earnings data and monthly medical eligibility data for CY 2020. ESD earnings data do not include self-employment, federal government employment, or unreported earnings.

By-firm data are based on ACES employer name data linked to medical eligibility data for January and April 2021. ACES employer name information does not permit the identification of separately owned franchises operating under the same business name. The employer name information used in this report is self-reported, is not a required element of the application for public assistance and is not independently verified by staff. With the increased use of independent contractors, it is important to note that ACES data does not distinguish between employees and independent contractors who may self-identify as employees. Employer rankings are based on the average monthly number of employed persons associated with HCA medical clients in January and April 2021.

The creation of "households" for these analyses depends on assistance unit information in the ACES data system. From the perspective of creating household units from ACES data, limitations are likely to become more significant for measurement as more covered lives have medical eligibility determined outside of the ACES data system.

The tables report the number of employed Washington Apple Health (Medicaid) clients and nonclients with covered Dependents, and the associated "member months" by type of coverage. Coverage type was determined based on ProviderOne Recipient Aid Category (RAC) codes.

The Family Medical / Pregnant Women coverage group includes persons receiving TANF and related "classic" Medicaid medical coverage, as well as persons enrolled in Medicaid coverage for low-income pregnant women.

The Apple Health for Kids program provides medical coverage to children in families that do not meet Temporary Assistance for Needy Families (TANF) eligibility criteria but have household income below 200 percent of the Federal Poverty Guideline (FPL) through Medicaid funding, 300 percent of FPL through the Children's Health Insurance Program (CHIP) funding, and up to 300 percent of the FPL for non-citizen children through the Children's Health Program (CHP). This coverage group also includes a small number of children enrolled in Foster Care or Adoptions Support coverage.

The New Adult coverage group includes adults eligible for expanded Medicaid coverage under the Affordable Care Act.

The Persons with Disabilities coverage group includes persons enrolled in Medicaid Disabled or Blind coverage groups.

The "Other" coverage group includes a small number of persons receiving HCA medical coverage through programs for refugees and the elderly. Clients who received family planning coverage only were excluded from the analysis.

Employed non-client individuals with dependents with Washington Apple Health (Medicaid) coverage were counted if they were part of a household with at least one person who received Washington Apple Health (Medicaid) coverage. To be counted, the employed person had to be identified as the head of household, spouse, or unmarried co-parent of a child in common with the head of household.

Counts of employed clients or non-client individuals with dependents with Washington Apple Health (Medicaid) coverage were associated with a single "primary employer" in each month. The vast majority of employed clients or non-client individuals with dependents with Washington Apple Health (Medicaid) coverage had a single employer in the quarter. In cases where the person had more than one employer in the quarter, the primary employer was defined to be the employer from whom the person received the greatest earnings.

To create an unduplicated count of member months and expenditures associated with employed persons, in the cases where a dependent was associated with more than one employed person, we associated the dependent with the person who had the highest earnings. For both the aggregate and by-firm data tables, per-member per-month Washington Apple Health (Medicaid) expenditure estimates were based on per capita estimates for CY 2020.

Aggregate Tables

Employment Status of Washington Apple Health (Medicaid) Clients and Non-Client Individuals with Dependents Who Are Apple Health Clients

Calendar Year 2020

Table 1A. Total Employed Washington Apple Health (Medicaid) Clients and Non-Client Individuals with Dependents Who Are Medicaid Clients

CY 2020	Number of Employed Clients or Non-Clients with Dependents Who Are Medicaid Clients Yearly Average per Quarter									ter
	Percent of Total Employed Clients/Persons				BY HOURS WORKED					
	YEARLY Average per Quarter					IN QUAR	TER			
		QUAR	TER				1	262	Over	l lalaaa
	Q1	Q2	Q3	Q4	•	•	to 261	to 455	455	Unknowr
ALL FIRMS	499,095	462,971	491,541	510,067	490,919	100.0%	211,360	135,133	144,237	189
By Industry										
Agriculture (11)	21,150	28,584	31,783	25,775	26,823	5.5%	10,376	6,240	10,207	1
Mining (21)	146	140	166	170	156	0.0%	36	36	84	0
Utilities (22)	402	410	394	400	402	0.1%	109	73	220	0
Construction (23)	25,968	25,313	28,371	29,246	27,225	5.5%	10,185	7,723	9,315	2
Manufacturing (31-33)	28,950	27,648	29,323	29,007	28,732	5.9%	7,747	6,697	14,288	0
Wholesale Trade (42)	14,734	14,411	14,661	15,569	14,844	3.0%	4,062	3,359	7,422	1
Retail Trade (44)	77,116	77,716	83,896	92,782	82,878	16.9%	38,772	24,044	20,060	1
Transportation/Warehousing (48)	15,310	14,165	15,200	17,893	15,642	3.2%	6,386	3,845	5,410	2
Information (51)	4,657	3,934	3,580	3,923	4,024	0.8%	1,712	890	1,419	3
Finance and Insurance (52)	8,504	7,281	7,571	8,288	7,911	1.6%	1,897	2,148	3,695	171
Real Estate (53)	9,323	8,842	9,132	9,289	9,147	1.9%	3,092	2,127	3,929	0
Professional/Technical (54)	13,599	12,660	13,689	14,547	13,624	2.8%	4,955	3,251	5,418	0
Management (55)	342	316	312	354	331	0.1%	78	57	196	0
Administrative/Waste (56)	42,692	38,866	42,961	47,192	42,928	8.7%	20,770	10,823	11,335	0
Educational Services (61)	25,949	22,017	19,089	20,033	21,772	4.4%	11,465	6,893	3,414	1
Health Care, Soc. Assistance (62)	85,549	83,257	85,392	89,335	85,883	17.5%	29,700	27,026	29,157	1
Arts and Entertainment (71)	11,839	8,043	8,092	8,440	9,104	1.9%	5,281	1,991	1,831	0
Accommodation and Food (72)	83,552	64,089	71,159	70,468	72,317	14.7%	42,963	21,285	8,064	4
Other Services (81)	19,777	16,357	17,180	17,619	17,733	3.6%	9,087	4,723	3,923	2
Other Government (92)	9,536	8,922	9,590	9,737	9,446	1.9%	2,691	1,904	4,852	0
Unknown	0	0	0	0	0	0.0%	0	0	0	0
By Ownership Type										
Public	40,357	36,530	33,972	35,310	36,542	7.4%	14,411	10,419	11,713	0
Private	458,700	426,427	457,561	474,755	454,361	92.6%	196,943	124,709	132,520	189
Unknown	38	14	8	2	16	0.0%	7	5	4	0
By Firm Size										
1 to 50	194,078	181,781	201,823	200,902	194,646	39.6%	92,251	54,918	47,399	78
51 to 100	42,504	39,438	41,902	41,510	41,339	8.4%	15,833	10,920	14,585	2
101 to 1,000	154,941	140,820	148,040	147,675	147,869	30.1%	57,080	38,232	52,554	4
1,001 to 5,000	68,980	57,327	61,593	69,517	64,354	13.1%	27,308	18,106	18,836	105
Over 5,000	38,531	43,577	38,169	50,454	42,683	8.7%	18,873	12,950	10,860	0
Unknown	61	28	14	9	28	0.0%	16	8	5	0

Prepared by the Washington State Department of Social and Health Services, Research and Data Analysis Division

Table 1B. Total Employed Washington Apple Health (Medicaid) Clients and Non-Client Individuals with Dependents Who Are Medicaid Clients

	ber of Employe 1-Clients with D			Annual Profi	le	
Percent of To	otal Employed Cli	ents/Persons	Ar			Mental Health Costs verage (Estimated)
Avera	YEARLY age per Quarter		Annual Months wi	s of HCA Covera th Employed Cl	U	
	~	•	Average Quarterly Covered Liv with Employed Cl		•	•
ALL FIRMS	490,919	100.0%		803,290	9,379,103	\$1,528,993,578
By Industry						
Agriculture (11)	26,823	5.5%		46,285	546,985	\$68,390,005
Mining (21)	156	0.0%		323	3,743	\$462,215
Utilities (22)	402	0.1%		782	9,074	\$1,194,055
Construction (23)	27,225	5.5%		51,087	595,998	\$85,749,171
Manufacturing (31-33)	28,732	5.9%		52,464	610,608	\$85,982,078
Wholesale Trade (42)	14,844	3.0%		27,335	318,932	\$45,011,985
Retail Trade (44)	82,878	16.9%		120,219	1,406,524	\$274,951,648
Transportation/Warehousing (48)	15,642	3.2%		28,431	331,576	\$50,669,892
Information (51)	4,024	0.8%		6,617	75,723	\$13,323,725
Finance and Insurance (52)	7,911	1.6%		14,350	167,265	\$22,619,004
Real Estate (53)	9,147	1.9%		16,144	188,195	\$28,274,754
Professional/Technical (54)	13,624	2.8%		22,378	258,170	\$44,150,858
Management (55)	331	0.1%		670	7,743	\$996,714
Administrative/Waste (56)	42,928	8.7%		68,374	797,923	\$148,943,312
Educational Services (61)	21,772	4.4%		38,016	443,662	\$64,217,952
Health Care, Soc. Assistance (62)	85,883	17.5%		154,366	1,808,344	\$262,357,021
Arts and Entertainment (71)	9,104	1.9%		13,332	154,533	\$29,375,122
Accommodation and Food (72)	72,317	14.7%		96,481	1,122,133	\$217,994,771
Other Services (81)	17,733	3.6%		27,861	324,435	\$56,184,585
Other Government (92)	9,446	1.9%		17,778	207,537	\$28,144,711
Unknown	-	0.0%		-	-	\$0
By Ownership Type						
Public	36,542	7.4%		67,455	787,919	\$107,540,076
Private	454,361	92.6%		735,810	8,590,891	\$1,421,398,086
Unknown	16	0.0%		25	293	\$55,415
By Firm Size						
1 to 50	194,646	39.6%		315,336	3,680,059	\$611,822,692
51 to 100	41,339	8.4%		69,152	806,468	\$126,834,260
101 to 1,000	147,869	30.1%		246,143	2,875,370	\$451,657,622
1,001 to 5,000	64,354	13.1%		106,461	1,244,892	\$200,176,770
Over 5,000	42,683	8.7%		66,154	771,790	\$138,405,904
Unknown	28	0.0%		45	524	\$96,330

 $Prepared \ by \ the \ Washington \ State \ Department \ of \ Social \ and \ Health \ Services, \ Research \ and \ Data \ Analysis \ Division$

Table 2A. Employed Washington Apple Health (Medicaid) Clients

CY 2020		Number o	of Employe	ed Medicai	d Clients		Yearl	y Average	per Quar	ter
Percent of Total Employed Clients					В	Y HOURS W	VORKED			
		YEARLY Average per Quarter						IN QUAR		
		QUAR	RTER				1	262	Over	
	Q1	Q2	Q3	Q4	•	•	to 261	to 455	455	Unknowr
ALL FIRMS	345,415	318,763	350,819	372,654	346,913	100.0%	179,356	96,227	71,185	145
By Industry										
Agriculture (11)	9,531	15,663	18,653	13,701	14,387	4.1%	7,433	3,357	3,596	1
Mining (21)	62	63	86	87	75	0.0%	28	19	28	0
Utilities (22)	201	207	200	200	202	0.1%	90	43	69	0
Construction (23)	15,372	15,328	18,252	19,214	17,042	4.9%	8,143	4,864	4,034	1
Manufacturing (31-33)	15,813	15,139	17,270	17,392	16,404	4.7%	6,262	4,182	5,959	0
Wholesale Trade (42)	8,324	8,255	8,748	9,636	8,741	2.5%	3,342	2,237	3,161	1
Retail Trade (44)	60,858	61,869	68,349	77,357	67,108	19.3%	34,898	19,739	12,470	1
Transportation/Warehousing (48)	10,139	9,318	10,461	13,113	10,758	3.1%	5,388	2,752	2,617	2
Information (51)	3,389	2,743	2,452	2,794	2,845	0.8%	1,491	600	751	3
Finance and Insurance (52)	4,541	3,696	4,042	4,730	4,252	1.2%	1,448	1,238	1,437	130
Real Estate (53)	5,883	5,593	6,001	6,221	5,925	1.7%	2,548	1,517	1,860	0
Professional/Technical (54)	9,040	8,357	9,507	10,373	9,319	2.7%	4,232	2,304	2,784	0
Management (55)	181	170	172	208	183	0.1%	61	39	83	0
Administrative/Waste (56)	32,705	29,452	33,470	37,661	33,322	9.6%	18,381	8,325	6,617	0
Educational Services (61)	16,730	13,763	11,990	12,847	13,833	4.0%	8,704	3,738	1,391	1
Health Care, Soc. Assistance (62)	55,741	54,261	57,307	61,928	57,309	16.5%	24,276	18,166	14,867	1
Arts and Entertainment (71)	9,041	5,913	6,068	6,484	6,877	2.0%	4,514	1,444	919	0
Accommodation and Food (72)	68,251	52,339	59,627	59,872	60,022	17.3%	38,350	17,062	4,607	4
Other Services (81)	14,336	11,832	12,720	13,266	13,039	3.8%	7,578	3,453	2,006	1
Other Government (92)	5,277	4,802	5,444	5,570	5,273	1.5%	2,191	1,151	1,932	0
Unknown	-	-	-	-	-	0.0%	0	0	0	0
By Ownership Type										
Public	23,876	21,105	19,815	21,085	21,470	6.2%	10,942	5,814	4,714	0
Private	321,503	297,646	330,998	351,567	325,429	93.8%	168,408	90,409	66,467	145
Unknown	36	12	6	2	14	0.0%	6	4	4	0
		12			14	0.070				
By Firm Size										
1 to 50	137,473	128,837	148,545	149,713	141,142	40.7%	77,510	39,550	24,013	70
51 to 100	28,777	26,161	28,876	28,997	28,203	8.1%	13,439	7,784	6,979	1
101 to 1,000	103,951	92,790	101,753	103,744	100,560	29.0%	48,710	26,828	25,019	3
1,001 to 5,000	47,317	38,362	42,712	50,441	44,708	12.9%	23,112	12,399	9,126	71
Over 5,000	27,839	32,590	28,923	39,752	32,276	9.3%	16,573	9,660	6,044	0
Unknown	58	23	10	7	25	0.0%	14	7	4	0

Prepared by the Washington State Department of Social and Health Services, Research and Data Analysis Division

Table 2B. Employed Washington Apple Health (Medicaid) Clients

CY 2020	umber of Employed	l Medicaid	Annual Profile			
	Percent of Total Emp	oloyed Clients	Annual HCA Medical and DSHS Mental Healt for Associated HCA Coverage (Esti			
	YEARLY Average per Quarter		Annual Months		ge Associated	verage (Estimateu)
	~	•	Average Quarterly Covered Liv with Em	ves Associated ployed Clients	•	•
ALL FIRMS	346,913	100.0%		550,217	6,464,629	\$542,513,512
By Industry						
Agriculture (11)	14,387	4.1%		36,879	437,331	\$34,542,569
Mining (21)	75	0.0%		254	2,961	\$225,834
Utilities (22)	202	0.1%		629	7,315	\$610,963
Construction (23)	17,042	4.9%		37,521	439,704	\$33,383,422
Manufacturing (31-33)	16,404	4.7%		39,646	464,442	\$38,066,012
Wholesale Trade (42)	8,741	2.5%		20,556	241,294	\$19,709,059
Retail Trade (44)	67,108	19.3%		70,389	828,217	\$72,222,729
Transportation/Warehousing	(48) 10,758	3.1%		20,242	237,465	\$18,806,833
Information (51)	2,845	0.8%		4,280	49,339	\$4,045,875
Finance and Insurance (52)	4,252	1.2%		11,408	133,866	\$11,776,396
Real Estate (53)	5,925	1.7%		11,815	138,591	\$11,712,092
Professional/Technical (54)	9,319	2.7%		15,043	175,028	\$15,216,163
Management (55)	183	0.1%		532	6,192	\$514,822
Administrative/Waste (56)	33,322	9.6%		42,097	494,567	\$40,638,444
Educational Services (61)	13,833	4.0%		27,807	326,306	\$26,894,161
Health Care, Soc. Assistance (6	52) 57,309	16.5%		115,927	1,364,814	\$116,318,379
Arts and Entertainment (71)	6,877	2.0%		8,026	93,941	\$8,379,629
Accommodation and Food (72	(1) 60,022	17.3%		54,936	645,093	\$57,026,085
Other Services (81)	13,039	3.8%		18,278	214,521	\$19,060,157
Other Government (92)	5,273	1.5%		13,952	163,642	\$13,363,887
Unknown	-	0.0%		-	-	\$0
By Ownership Type						
Public	21,470	6.2%		51,954	609,795	\$50,118,542
Private	325,429	93.8%		498,247	5,854,653	\$492,381,183
Unknown	14	0.0%		16	181	\$13,788
By Firm Size						
1 to 50	141,142	40.7%		211,773	2,488,427	\$211,497,000
51 to 100	28,203	8.1%		48,716	571,774	\$47,613,774
101 to 1,000	100,560	29.0%		173,440	2,038,458	\$169,103,131
1,001 to 5,000	44,708	12.9%		73,926	869,044	\$72,389,433
Over 5,000	32,276	9.3%		42,334	496,593	\$41,884,782
Unknown	25	0.0%		29	333	\$25,393

 $Prepared \ by \ the \ Washington \ State \ Department \ of \ Social \ and \ Health \ Services, \ Research \ and \ Data \ Analysis \ Division$

Table 3A. Non-Client Individuals with Dependents Who Are Washington Apple Health (Medicaid) Clients

CY 2020 Number of Employed Non-Clients with Dependents Who Are Medicaid Clients					Yearl	y Average	per Quar	ter		
			t of Total E Y EARLY Av		Non-Client l	Persons	В	Y HOURS W IN QUAR		
		QUAR		erage per	Quarter			-		
	Q1	Q2	Q3	Q4	•	•	1 to 261	262 to 455	Over 455	Unknown
ALL FIRMS	153,680	144,208	140,722	137,413	144,006	100.0%	32,004	38,906	73,052	44
By Industry										
Agriculture (11)	11,619	12,921	13,130	12,074	12,436	8.6%	2,943	2,883	6,610	0
Mining (21)	84	77	80	83	81	0.1%	8	17	56	0
Utilities (22)	201	203	194	200	200	0.1%	19	30	151	0
Construction (23)	10,596	9,985	10,119	10,032	10,183	7.1%	2,042	2,859	5,281	1
Manufacturing (31-33)	13,137	12,509	12,053	11,615	12,329	8.6%	1,485	2,515	8,329	0
Wholesale Trade (42)	6,410	6,156	5,913	5,933	6,103	4.2%	720	1,122	4,261	0
Retail Trade (44)	16,258	15,847	15,547	15,425	15,769	11.0%	3,874	4,305	7,590	0
Transportation/Warehousing (48)	5,171	4,847	4,739	4,780	4,884	3.4%	998	1,093	2,793	1
Information (51)	1,268	1,191	1,128	1,129	1,179	0.8%	221	290	669	0
Finance and Insurance (52)	3,963	3,585	3,529	3,558	3,659	2.5%	449	910	2,258	42
Real Estate (53)	3,440	3,249	3,131	3,068	3,222	2.2%	544	610	2,069	0
Professional/Technical (54)	4,559	4,303	4,182	4,174	4,305	3.0%	723	948	2,635	0
Management (55)	161	146	140	146	148	0.1%	17	18	113	0
Administrative/Waste (56)	9,987	9,414	9,491	9,531	9,606	6.7%	2,390	2,498	4,718	0
Educational Services (61)	9,219	8,254	7,099	7,186	7,940	5.5%	2,761	3,156	2,024	0
Health Care, Soc. Assistance (62)	29,808	28,996	28,085	27,407	28,574	19.8%	5,424	8,860	14,291	0
Arts and Entertainment (71)	2,798	2,130	2,024	1,956	2,227	1.5%	768	548	912	0
Accommodation and Food (72)	15,301	11,750	11,532	10,596	12,295	8.5%	4,614	4,224	3,457	0
Other Services (81)	5,441	4,525	4,460	4,353	4,695	3.3%	1,509	1,269	1,917	0
Other Government (92)	4,259	4,120	4,146	4,167	4,173	2.9%	500	754	2,920	0
Unknown	-	-	-	-	-	0.0%	0	0	0	0
By Ownership Type										
Public	16,481	15,425	14,157	14,225	15,072	10.5%	3,468	4,605	6,999	0
Private	137,197	128,781	126,563	123,188	128,932	89.5%	28,535	34,301	66,053	44
Unknown	2	2	2	-	2	0.0%	1	1	1	0
By Firm Size										
1 to 50	56,605	52,944	53,278	51,189	53,504	37.2%	14,741	15,368	23,386	8
51 to 100	13,727	13,277	13,026	12,513	13,136	9.1%	2,394	3,136	7,606	1
101 to 1,000	50,990	48,030	46,287	43,931	47,310	32.9%	8,370	11,404	27,534	1
1,001 to 5,000	21,663	18,965	18,881	19,076	19,646	13.6%	4,196	5,707	9,710	34
Over 5,000	10,692	10,987	9,246	10,702	10,407	7.2%	2,301	3,290	4,816	0
Unknown	3	5	4	2	4	0.0%	2	1	1	0

Prepared by the Washington State Department of Social and Health Services, Research and Data Analysis Division

Table 3B. Non-Client Individuals with Dependents Who Are Washington Apple Health (Medicaid) Clients

CY 2020 Number of Employed Non-Clients with Dependents				Annual Profi	le		
Percent of To	tal Employed Non-	Client Persons	Annual HCA Medical and DSHS Mental Health Costs for Associated HCA Coverage (Estimated)				
Av	YEARLY verage per Quarter			s of HCA Covera th Employed Cl	-		
	•	•	Average Quarterly Covered Li with Employed Non-		•	•	
ALL FIRMS	144,006	100.0%		253,073	2,914,474	\$986,480,065	
By Industry							
Agriculture (11)	12,436	8.6%		9,406	109,654	\$33,847,435	
Mining (21)	81	0.1%		69	782	\$236,381	
Utilities (22)	200	0.1%		153	1,759	\$583,091	
Construction (23)	10,183	7.1%		13,566	156,294	\$52,365,748	
Manufacturing (31-33)	12,329	8.6%		12,819	146,166	\$47,916,066	
Wholesale Trade (42)	6,103	4.2%		6,779	77,638	\$25,302,926	
Retail Trade (44)	15,769	11.0%		49,830	578,307	\$202,728,918	
Transportation/Warehousing (4	8) 4,884	3.4%		8,189	94,111	\$31,863,059	
Information (51)	1,179	0.8%		2,337	26,384	\$9,277,850	
Finance and Insurance (52)	3,659	2.5%		2,942	33,399	\$10,842,608	
Real Estate (53)	3,222	2.2%		4,329	49,604	\$16,562,661	
Professional/Technical (54)	4,305	3.0%		7,335	83,142	\$28,934,695	
Management (55)	148	0.1%		138	1,551	\$481,892	
Administrative/Waste (56)	9,606	6.7%		26,277	303,356	\$108,304,868	
Educational Services (61)	7,940	5.5%		10,209	117,356	\$37,323,792	
Health Care, Soc. Assistance (62)	28,574	19.8%		38,438	443,530	\$146,038,643	
Arts and Entertainment (71)	2,227	1.5%		5,306	60,592	\$20,995,493	
Accommodation and Food (72)	12,295	8.5%		41,545	477,040	\$160,968,686	
Other Services (81)	4,695	3.3%		9,583	109,914	\$37,124,428	
Other Government (92)	4,173	2.9%		3,827	43,895	\$14,780,824	
Unknown	-	0.0%		-	-	\$0	
By Ownership Type							
Public	15,072	10.5%		15,501	178,124	\$57,421,535	
Private	128,932	89.5%		237,563	2,736,238	\$929,016,903	
Unknown	2	0.0%		10	112	\$41,627	
By Firm Size							
1 to 50	53,504	37.2%		103,564	1,191,632	\$400,325,692	
51 to 100	13,136	9.1%		20,436	234,694	\$79,220,486	
101 to 1,000	47,310	32.9%		72,703	836,912	\$282,554,491	
1,001 to 5,000	19,646	13.6%		32,535	375,848	\$127,787,336	
Over 5,000	10,407	7.2%		23,820	275,197	\$96,521,122	
Unknown	4	0.0%		17	191	\$70,937	

 $Prepared \ by \ the \ Washington \ State \ Department \ of \ Social \ and \ Health \ Services, \ Research \ and \ Data \ Analysis \ Division$

By Firm Tables

Employment Status of Washington Apple Health (Medicaid)
Clients and Non-Client Individuals with Dependents
Who Are Apple Health Clients by Firm

January and April 2021

Table 4. Rank of Firms by Number of Employed Individuals Associated with Washington Apple Health (Medicaid) Coverage, High to Low

Rank	Employer	Worksheet Name
1	WAL-MART STORES INC	walmart
2	CERBERUS CAPITAL MANAGEMENT	cerberus
3	MCDONALDS CORPORATION	mcdonalds
4	THE KROGER CO	kroger
5	AMAZON	amazon
6	YUM! BRANDS INC	
7	PUBLIC PARTNERSHIPS LLC	yumbrands
8	DOLLAR TREE STORES INC	publicpartner dollartree
9	UBER INC	
10	THE HOME DEPOT	uber
10	GOODWILL INDUSTRIES INTERNATIONAL	homedepot
		goodwill
12	STARBUCKS CORPORATION	starbucks
13	EXPRESS PERSONNEL	expresspers
14	JACK IN THE BOX	jackinbox
15	TARGET CORPORATION	target
16	ROARK CAPITAL GROUP	roarkcap
17	3G CAPITAL	3gcap
18	DOOR DASH	doordash
19	RESCARE HOMECARE	rescare
20	MULTICARE HEALTH SYSTEM	multicarehealth
21	PROVIDENCE HEALTH & SERVICES	providencehlth
22	SUBWAY RESTAURANTS	subway
23	ZIRKLE FRUIT COMPANY	zirkle
24	LOWE'S COMPANIES INC	lowes
25	UNITED PARCEL SERVICE INC	ups
26	COSTCO WHOLESALE CORPORATION	costco
27	DSHS	dshs
28	FEDEX CORPORATION	fedex
29	THE WENDYS COMPANY	wendys
30	ROSS STORES INC	rossdress
31	US POSTAL SERVICE	usps
32	CATHOLIC COMMUNITY SERVICES	cathcommserv
33	UNIVERSITY OF WASHINGTON	uw
34	ABM INDUSTRIES INCORPORATED	abm
35	STEMILT GROWERS INC	stemiltgrw
36	CORPORATION FOR NATIONAL AND COMMUNITY SERVICE	corpnatlsvc
37	WALGREENS BOOTS ALLIANCE	walgreenboots
38	TJX COMPANIES INC	tjx
39	YMCA	ymca
40	WINCO FOODS INC	wincofoods
41	BERKSHIRE HATHAWAY	berkhath
42	ALLEGIS GROUP	allegis
43	TRUEBLUE INC	trueblue
44	DOMINO'S PIZZA INC	dominospizza
45	DINE BRANDS GLOBAL INC	dinebrands
46	WASHINGTON FRUIT & PRODUCE	wafruit
47	WASHINGTON STATE UNIVERSITY	wsu
48	MACY'S INC	macys

Table 4. Rank of Firms by Number of Employed Individuals Associated with Washington Apple Health (Medicaid) Coverage, High to Low

Rank	Employer	Worksheet Name
49	RED ROBIN	redrobin
50	SEA MAR COMMUNITY HEALTH CENTERS	seamar
51	CHI FRANCISCAN	chifranciscan
52	BORTON & SONS INC	bortonsons
52	RITE AID	riteaid
54	HILTON WORLDWIDE HOLDINGS INC	hiltonworldwide
55	TYSON FOODS INC	tyson
56	BROETJE ORCHARDS	broetje
57	JC PENNEY COMPANY INC	jcpenney
58	PAPA MURPHY'S INTERNATIONAL INC	papamurphys
59	ALLIED UNIVERSAL	allieduniv
60	7-ELEVEN INC	7eleven
61	LABOR WORKS	laborworks
62	MTY FOOD GROUP INC	mtyfood
63	INSTACART	instacart
64	KINDERCARE EDUCATION	kindercare
65	BOEING	boeing
66	DARDEN RESTAURANTS INC	dardenrest
67	PUYALLUP TRIBE OF INDIANS	puyalluptrb
68	CONAGRA BRANDS	conagra
69	O'REILLY AUTO PARTS	oreilly
70	BEST WESTERN INTERNATIONAL INC	bestwestern
71	VIRGINIA MASON	virginiamason
72	KING COUNTY	kingco
73	GROCERY OUTLET INC	groceryoutlet
74	ADDUS HEALTHCARE INC	addushealth
75	CHOICE HOTELS INTERNATIONAL	choicehtl
76	TERRA STAFFING GROUP	terrastaff
77	CHEVRON CORPORATION	chevron
78	KOREAN WOMEN'S ASSOCIATION	kwa
79	REGIS CORPORATION	regis
80	SECURITAS AB	securitas
81	MOD PIZZA	modpizza
82	NORDSTROM INC	nordstrom
83	BURLINGTON STORES	burlington
84	DENNY'S CORPORATION	dennys
85	GEBBERS FARMS	gebbers
86	LYFT	lyft
86	SWEDISH HEALTH SERVICES	swedishhealth
88	ROYAL DUTCH SHELL PLC	shell
89	TRANSFORMCO	transformco
89	WYNDHAM WORLDWIDE CORPORATION	wyndham
91	SPOKANE SCHOOL DISTRICT	spokaneschl
92	CHESTERFIELD SERVICES	chesterfield
93	UNITEDHEALTH GROUP	unitedhlthgrp
94	CIRCLE PEAK CAPITAL	circlepeak
95	SEATTLE SCHOOL DISTRICT	seattleschl
96	MUCKLESHOOT INDIAN TRIBE	mucklesheettribe

Table 4. Rank of Firms by Number of Employed Individuals Associated with Washington Apple Health (Medicaid) Coverage, High to Low

Rank	Employer	Worksheet Name
97	EMBASSY MANAGEMENT LLC	embassymgmt
98	COMPASS GROUP PLC	compassgrp
98	KOHL'S	kohls
100	KADLEC REGIONAL MEDICAL CENTER	kadlec
100	YAKIMA VALLEY FARM WORKERS CLINIC	yvfwc
102	CHELAN FRUIT COOPERATIVE	chelanfruit
102	COMCAST	comcast
104	PASCO SCHOOL DISTRICT	pascoschl
105	US BANCORP	usbancorp
106	MCDOUGALL & SONS INC	mcdougallsons
107	THE GAP INCORPORATED	gap
108	SAVERS INC	savers
109	INTERCONTINENTAL HOTELS GROUP	ihg
110	PEACE HEALTH	peacehealth
111	PANDA EXPRESS	pandaex
112	EVANS FRUIT COMPANY	evansfruit
113	TULALIP TRIBES	tulaliptrb
114	BIG LOTS INC	biglots
115	US ARMY	usarmy
116	KAISER PERMANENTE	kaiserperm
117	JAB HOLDING COMPANY	jab
118	BEST BUY CO INC	bestbuy
118	LITTLE CAESARS PIZZA	littlecaesars
120	BARRETT BUSINESS SERVICES	barretbus
121	KALISPEL TRIBE OF INDIANS	kalispeltrb
122	CITY OF SEATTLE	cityseattle
123	APOLLO GLOBAL MANAGEMENT	apolloglobal
124	TACOMA SCHOOL DISTRICT	tacomaschl
125	ALASKA AIR GROUP	alaskaair
126	WASHINGTON BEEF LLC	wabeef
127	GREAT CLIPS INC	greatclips
128	CONFLUENCE HEALTH	confluencehlth
129	AUTO ZONE	autozone
130	YAKIMA SCHOOL DISTRICT	yakimaschl
131	MARRIOTT INTERNATIONAL INC	marriott
132	AMICABLE HEALTHCARE	amicablehealth
132	GILBERT ORCHARDS	gilberorch
134	YOKE'S FRESH MARKETS	yokes
135	BOYS & GIRLS CLUB	boysgirlsclub
136	LOGIC STAFFING	logicstaff
137	KELLY SERVICES INC	kellyserv
138	WELLS FARGO & CO	wellsfargo
139	CRUNCH PAK	crunchpak
140	MANPOWER GROUP	manpower
141	AMBITIONS INC	ambitions
142	SODEXO INC	sodexho
143	MICHAELS STORES	michaelsstores
144	BP PLC	bp

Table 4. Rank of Firms by Number of Employed Individuals Associated with Washington Apple Health (Medicaid) Coverage, High to Low

Rank	Employer	Worksheet Name
144	CHIPOTLE MEXICAN GRILL	chipotlemexgrill
146	EDUCATIONAL SERVICES	educsvcs
147	SENIOR LIFE RESOURCES	srliferes
148	PRESTIGE CARE	prestigecare
148	SERVICEMASTER	servicemaster
150	MONSON FRUIT COMPANY	monsonfruit
151	JO-ANN STORES	joannstores
151	YAKAMA NATION	yakamanation
153	PAPA JOHNS	papajohns
154	BLUE BIRD INC	bluebird
155	INSPIRE DEVELOPMENT CENTER	inspiredev
156	THE FLAT TOP RANCH	flattopranch
157	FIRST CHOICE IN-HOME	firstchoiceinhm
158	RED LION HOTELS CORPORATION	redlionhotels
159	KENNEWICK SCHOOL DISTRICT	kennewickschl
160	WYCKOFF FARMS INC	wyckofffarms
161	BENEFICIAL IN-HOME CARE	beneficialinhome
161	SPOKANE TRIBE OF INDIAN	spokanetribe
161	WASHINGTON POTATO	wapotato
164	ACE HARDWARE CORPORATION	acehard
165	BANK OF AMERICA	bankofam
166	EMPLOYBRIDGE	employbridge
167	WHOLE FOODS	wholefoods
168	QUINAULT INDIAN NATION	quinaultindnat
168	SALVATION ARMY	salvationarmy
170	PETCO	petco
170	STATE FARM INSURANCE	statefarmins
172	MATSON FRUIT COMPANY	matsonfruit
172	MCGEE AIR SERVICES	mcgeeair
174	JR SIMPLOT COMPANY	jrsimplot
175	ELWOOD STAFFING	elmwoodstaff
175	FLYNN RESTAURANT GROUP	flynnrestgrp
177	EVERGREEN SCHOOL DISTRICT	evergreenschl
178	JPMORGAN CHASE & CO	jpmorganchase
179	RANDSTAD HOLDING	randstad
180	ADVANTAGE SALES	advtgsales
181	LES SCHWAB	lesschwab
181	LUMMI NATION	lummination
183	STAFF MARK	staffmark
184	PETSMART	petsmart
185	BETHEL SCHOOL DISTRICT	bethelschl
185	KELLERMEYER BERGENSONS SERVICES	kellermeyerberg
187	ZIP'S DRIVE IN	zips
188	CONDUENT INC VISITING ANGELS	conduent
188	VISITING ANGELS STAR PROTECTION AGENCY	visitingangels
190 101		starprot
191 102	KENT SCHOOL DISTRICT	kentschl
192	ALLAN BROTHERS	allanbros

Table 4. Rank of Firms by Number of Employed Individuals Associated with Washington Apple Health (Medicaid) Coverage, High to Low

192 OFFICE DEPOT 194 POSTMATES 195 BROOKDALE SENIOR LIVING 195 NATIONAL GUARD 196 NATIONAL GUARD 197 NATIONAL GUARD 198 SUNNYSIDE SCHOOL DISTRICT 198 YWCA 199 BARTELL DRUGS 199 SQUAXIN ISLAND INDIAN TRIBE 201 TRADER JOES 202 HYATT HOTELS CORPORATION 203 DAVENPORT HOTEL 204 AG MANAGEMENT 205 LIFE CARE CENTERS OF AMERICA 206 CHEHALIS TRIBE 207 DOUGLAS FRUIT 208 GOLDEN GATE CAPITAL 209 CIRCLE K 210 HIGHLINE SCHOOL DISTRICT 211 ULTA BEAUTY 212 PIONEER HUMAN SERVICES 212 PIONEER HUMAN SERVICES 213 UNIVERSAL PROTECTION SERVICES 214 FEDERAL WAY SCHOOL DISTRICT 215 SWINOMISH INDIAN TRIBAL COMMUNITY 216 COMMUNITY HEALTH CARE 216 WA STATE 217 COMMUNITY HEALTH CARE 218 GRUBHUB 219 HARBOR FREIGHT TOOLS 218 GRUBHUB 219 HARBOR FREIGHT TOOLS 221 HARBOR FREIGHT TOOLS 222 FOSTER FARMS 223 VANCOUVER CLINIC 224 WOTEL ABRORD 225 SKY CHEFS 236 DEL MONTE 231 WESTERN WASHINGTON UNIVERSITY 231 HEALTH CARE 232 VANCOUVER CLINIC 233 VANCOUVER CLINIC 244 WOTEL 6 254 US CENSUS BUREAU 255 SKY CHEFS 266 DEL MONTE 267 COMPANY 276 COMMUNITY 277 HE SEATTLE TIMES COMPANY 278 SEATTLE TIMES COMPANY 279 COLUMBIA FRUIT PACKERS INC 270 NORTHWEST RESTAURANTS 271 HE SEATTLE TIMES COMPANY 272 SUNRISE STAFFING 273 COLUMBIA FRUIT PACKERS INC 274 WESTERN WASHINGTON UNIVERSITY 275 BIG 5 SPORTING GOODS 276 THE SEATTLE TIMES COMPANY 277 HE SEATTLE TIMES COMPANY 278 SEATTLE TIMES COMPANY 279 COLUMBIA FRUIT PACKERS INC 270 COULDMIA FRUIT PACKERS INC 271 CONGDON PACKING COMPANY LLC 272 SOURS SURFERMARKETS 273 VANCOUVER CLINIC 274 WESTERN WASHINGTON UNIVERSITY 275 WWS 276 COULDMIA FRUIT PACKERS INC 277 COULDMIA FRUIT PACKERS INC 278 SUNRISE STAFFING 279 NORTHWEST RESTAURANTS 270 NORTHWEST RESTAURANTS 271 HE SEATTLE TIMES COMPANY LLC 272 SOURISE STAFFING 273 SUNRISE STAFFING 274 WESTERN WASHINGTON UNIVERSITY 275 SWINGISE STAFFING 276 COUNTING COMPANY LLC 277 SOURISE STAFFING 277 THE SEATTLE TIMES OF THE COLVILLE RESERVATION 278 COUNTINGED THE CONFERD TRIBES OF THE COLVILLE RESERVATION 279 COLUMBIA FRUIT PACKERS INC 270 NORTHWEST RESTAURANTS 270 COUNTINGE SUPPERMAR	Rank	Employer	Worksheet Name
194 POSTMATES 195 BROOKDALE SENIOR LIVING 195 DATIONAL GUARD 196 SUNNYSIDE SCHOOL DISTRICT 198 YWCA 199 BARTELL DRUGS 199 SOUAXIN ISLAND INDIAN TRIBE 201 TRADER, JOES 202 HYATT HOTELS CORPORATION 203 DAVENPORT HOTEL 204 AG MANAGEMENT 205 LIFE CARE CENTERS OF AMERICA 206 CHEHALIS TRIBE 207 DOUGLAS FRUIT 208 GOLDEN GATE CAPITAL 210 HIGHLINE SCHOOL DISTRICT 211 ULTA BEAUTY 212 UNIVERSAL PROTECTION SERVICES 213 UNIVERSAL PROTECTION SERVICES 214 FEDERAL WASHINGTON UNIVERSITY 215 GRUBHUB 216 GRUBHUB 217 CONTROLOR 218 GRUBHUB 218 GRUBHUB 219 CENTRAL WASHINGTON UNIVERSITY 210 LO CONTROLOR 210 CONTROLOR 211 CONTROLOR 212 BIG 5 SPORTING GOODS 213 GOLDER FREIGH TOOLS 214 FEDERAL WASHINGTON UNIVERSITY 215 SWINOMISH INDIAN TRIBAL COMMUNITY 216 COMMUNITY HEALTH CARE 217 CENTRAL WASHINGTON UNIVERSITY 218 CENTRAL WASHINGTON UNIVERSITY 219 BAY SALES 210 CONTROLOR 211 GOODS 212 FOSTER FARMS 213 VANCOUVER CLINIC 224 MOTEL 6 225 FOSTER FARMS 226 ROUNDTABLE PIZZA 227 BIG 5 SPORTING GOODS 227 THE SEATTLE TIMES COMPANY 229 COLUMBIA FRUIT PACKERS INC 230 NORTHWEST RESTAURANTS 231 ROSAUERS SUPERMARKETS 232 NORTHE SEATER 233 SWY CHEFS 234 LLIANCE BUILDING 235 SMY CHEFS 236 DEL MONTE 246 SUNRISE STAFFING 247 ALLIANCE BUILDING 248 GRUBHUB 259 SUNRISE STAFFING 250 SURRESLET 261 CONGODINE GENERAL 277 HE SEATTLE TIMES COMPANY 278 LEATHPOINT 279 HE SEATTLE TIMES COMPANY 279 COURDON PACKING COMPANY LLC 270 CONGOON PACKING COMPANY LLC 271 CONGOON PACKING COMPANY LLC 272 CONGOON PACKING COMPANY LLC 273 SMY CHEFS 274 CONGOON PACKING COMPANY LLC 275 SMART TALENT 277 ALLIANCE BUILDING 278 SMART TALENT 279 ALLIANCE BUILDING 279 CALLIANCE BUILDING 270 CONGOON PACKING COMPANY LLC 270 CONGOON PACKING COMPANY LLC 271 CONGOON PACKING COMPANY LLC 272 SMART TALENT 273 ALLIANCE BUILDING 274 ALLIANCE BUILDING 275 CARCERS INC 276 CONGOON PACKING COMPANY LLC 277 CARCERS INC 277 CARCERS INC 278 CARCERS INC 279 COLUMBIA FRUIT PACKERS INC 270 CONGOON PACKING COMPANY LLC 271 CARCERS INC 271 CARCERS INC 272 CARCERS INC 273 CARCERS INC 274 CARCERS INC 275 CARCERS IN			
195 BROOKDALE SENIOR LIVING 195 NATIONAL GUARD 196 SUNNYSIDE SCHOOL DISTRICT 197 YWCA 198 YWCA 199 BARTELL DRUGS 199 SQUAXIN ISLAND INDIAN TRIBE 201 TRADER JOES 202 HYATT HOTELS CORPORATION 203 DAVENPORT HOTEL 204 AG MANAGEMENT 205 LIFE CARE CENTERS OF AMERICA 206 CHEHALIS TRIBE 207 DOUGLAS FRUIT 208 GOLDEN GATE CAPITAL 209 CIRCLE K 210 HIGHLINE SCHOOL DISTRICT 210 ULTA BEAUTY 2112 PIONEER HUMAN SERVICES 212 UNIVERSAL PROTECTION SERVICES 213 WINOMISH INDIAN TRIBAL COMMUNITY 214 COMMUNITY HEALTH CARE 215 WA STATE 216 CENTRAL WASHINGTON UNIVERSITY 217 BEAY SALES 218 GRUBHUB 218 HARBOR FREIGHT TOOLS 220 WASTING COMPANY LEC 221 US CENSUS BUREAU 222 COLUMBIA FRUIT PACKERS INC 223 CONGON PACKING COMPANY LLC 234 CONGON PACKING COMPANY LLC 235 SWY CHEFS 236 SUNRIS ESTAFFING 237 MART HEALTHOLD WASHINGTON UNIVERSITY 238 SMART TALENT 239 NORTHERS STAFFING 230 SUNRIS STAFFING 231 ROSAUERS SUPERMARKETS 232 SUNRIS STAFFING 233 SMART TALENT 234 LIVINGE BUILDING 235 SMART TALENT 236 SMART TALENT 237 MART TALENT 238 SMART TALENT 239 MART TALENT 239 MART TALENT 230 SMART TALENT 231 MESTERS SUNRISES SUNRISES SIDELEGY 234 SUNRISE STAFFING 235 SMART TALENT 236 SMART TALENT 237 MALIANCE BUILDING 238 SMART TALENT 239 MART TALENT 239 MALIANCE BUILDING 239 MART TALENT 230 MART TALENT 231 MELIANCE BUILDING 230 SMART TALENT 231 MALIANCE BUILDING 231 MALIANCE BUILDING 233 MART TALENT 234 ALLIANCE BUILDING 235 SMART TALENT 236 MALIANCE BUILDING 236 SMART TALENT 237 MALIANCE BUILDING 237 MALIANCE BUILDING 238 MART TALENT 239 MALIANCE BUILDING 239 MART TALENT 230 MALIANCE BUILDING 230 MART ALENT 231 MALIANCE BUILDING 230 MART ALENT 231 MALIANCE BUILDING 231 MALIANCE BUILDING 234 MALIANCE BUILDING 235 MART TALENT 236 MART TALENT 237 MALIANCE BUILDING 238 MART TALENT 239 MALIANCE BUILDING			·
195 NATIONAL GUARD 195 SUNNYSIDE SCHOOL DISTRICT 198 YWCA 199 BARTELL DRUGS 199 SQUAXIN ISLAND INDIAN TRIBE 201 TRADER JOES 202 HYATT HOTELS CORPORATION 203 DAVENPORT HOTEL 204 AG MANAGEMENT 205 LIFE CARE CENTERS OF AMERICA 206 CHEHALIS TRIBE 207 DOUGLAS FRUIT 208 GOLDEN GATE CAPITAL 209 CIRCLE K 210 HIGHLINE SCHOOL DISTRICT 210 UNIVERSAL PROTECTION SERVICES 212 UNIVERSAL PROTECTION SERVICES 214 FEDERAL WAY SCHOOL DISTRICT 215 SWINOMISH INDIAN TRIBAL COMMUNITY 216 COMMUNITY HEALTH CARE 217 WAS SALES 218 GRUBHUB 218 GRUBHUB 218 HARBOR FREIGHT TOOLS 219 CENTEL GOODS 218 GRUBHUB 219 HABBOR FREIGHT TOOLS 210 HABBOR FREIGHT OOLS 211 VANCOUVER CLINIC 212 WO SCHOOL DISTRICT 213 GRUBHUB 214 HABBOR FREIGHT TOOLS 215 GRUBHUB 216 WA STATE 217 GRUBHUB 218 GRUBHUB 219 HABBOR FREIGHT TOOLS 210 HABBOR FREIGHT TOOLS 221 FOSTER FRAMS 222 VANCOUVER CLINIC 223 VANCOUVER CLINIC 224 WOTEL 6 225 GOODS 227 THE SEATLE TIMES COMPANY 229 COLUMBIA FRUIT PACKERS INC 220 NORTHWEST RESTAURANTS 221 ROSAURANTS 222 HABLIT PACKERS INC 223 NORTHWEST RESTAURANTS 224 WOSTEL 6 225 SWYCHERS 226 ROUNDTABLE PIZZA 227 ROSAURANTS 228 SOURTING GOODS 236 SUNRISE STAFFING 237 SWART TALENT 238 SWART TALENT 239 ALLIANCE BUILDING 238 SWART TALENT 239 ALLIANCE BUILDING 239 SUNRISE STAFFING 230 SUNRISE STAFFING 230 SUNRISE STAFFING 231 WESTERN WASHINGTON UNIVERSITY 231 WESTERN WASHINGTON UNIVERSITY 232 WESTERN WASHINGTON UNIVERSITY 233 WART TALENT 234 ALLIANCE BUILDING 235 SWART TALENT 236 SUNRISE STAFFING 237 SWART TALENT 238 SWART TALENT 239 ALLIANCE BUILDING 238 SWART TALENT 239 ALLIANCE BUILDING			•
195 SUNNYSIDE SCHOOL DISTRICT 198 YWCA 199 BARTELL DRUGS 199 SQUAXIN ISLAND INDIAN TRIBE 201 TRADER JOES 202 HYATT HOTELS CORPORATION 203 DAVENPORT HOTEL 204 AG MANAGEMENT 205 LIFE CARE CENTERS OF AMERICA 206 CHEHALIS TRIBE 207 DOUGLAS FRUIT 208 GOLDEN GATE CAPITAL 209 CIRCLE K 210 ULTA BEAUTY 211 PIONEER HUMAN SERVICES 212 PIONEER HUMAN SERVICES 213 UNIVERSAL PROTECTION SERVICES 214 FEDERAL WAY SCHOOL DISTRICT 215 SWINOMISH INDIAN TRIBAL COMMUNITY 216 COMMUNITY HEALTH CARE 216 WA STATE 217 COMMUNITY HEALTH CARE 218 GRUBHUB 219 HARBOR FREIGHT TOOLS 218 GRUBHUB 219 HARBOR FREIGHT TOOLS 219 FOSTER FARMS 220 FOSTER FARMS 221 US CENSUS BUREAU 222 HARBOR FREIGHT TOOLS 223 VANCOUVER CLINIC 224 MOTEL 6 225 COLUMBIA FRUITS 226 ROUNDTABLE PIZZA 227 BIG 5 SPORTING GOODS 227 THE SEATTLE TIMES COMPANY 229 COLUMBIA FRUIT PACKERS INC 231 ROSAURS SUPERMARKETS 232 CONGON PACKING COMPANY 233 HEALTHPOINT 244 CONGON PACKING COMPANY 255 SKYCHEFS 256 SKYCHEFS 267 COLUMBIA FRUIT PACKERS INC 268 COLUMBIA FRUIT PACKERS INC 279 NORTHWEST COLUMBIA FRUIT PACKERS INC 270 NORTHWEST COLUMBIA FRUIT PACKERS INC 271 COLUMBIA FRUIT PACKERS INC 272 COLUMBIA FRUIT PACKERS INC 273 COLUMBIA FRUIT PACKERS INC 274 COLUMBIA FRUIT PACKERS INC 275 SKYCHEFS 276 SKYCHEFS 277 COLUMBIA FRUIT PACKERS INC 278 NORTHWEST RESTAURANTS 279 NORTHWEST RESTAURANTS 270 HEALTHPOINT 271 ROSAUERS SUPERMARKETS 272 SKYCHEFS 273 SWART TALENT 274 CONGOON PACKING COMPANY LLC 275 SKYCHEFS 276 SKYCHEFS 277 SKATTALE TIMES COMPANY LLC 278 SKYCHEFS 279 SKYCHEFS 270 SURVISE STAFFING 271 SWART TALENT 272 SAMART TALENT 273 SMART TALENT 274 ALLIANCE BUILDING 275 BIG SAMART TALENT 276 SURVISE STAFFING 277 BIG SAMART TALENT 277 BIG India survisestaff 278 SWART TALENT 278 SMART TALENT 279 ALLIANCE BUILDING 279 ALLIANCE BUILDING 270 BIG SAMART TALENT 270 BIG India survisestaff 277 BIG India survisestaff 278 SWART TALENT 279 SIGNEDAL 270 BIG INCOMPANY LLC 270 SIGNEDAL 271 BIG INCOMPANY LLC 271 SIGNEDAL 272 SIGNEDAL 273 SWART TALENT 274 BIG INCOMPANY LLC 275 BIG INCOMPANY LLC 276 SIGNEDAL 2			_
198 YWCA 199 BARTELL DRUGS 199 SQUAXINI ISLAND INDIAN TRIBE 201 TRADER JOES 202 HYATT HOTELS CORPORATION 203 DAVENPORT HOTEL 204 AG MANAGEMENT 205 LIFE CARE CENTERS OF AMERICA 206 CHEHALIS TRIBE 207 DOUGLAS FRUIT 208 GOLDEN GATE CAPITAL 209 CIRCLE K 210 HIGHLINE SCHOOL DISTRICT 210 ULTA BEAUTY 212 PIONEER HUMAN SERVICES 214 FEDERAL WAY SCHOOL DISTRICT 215 SWINOMISH INDIAN TRIBAL COMMUNITY 216 COMMUNITY HEALTH CARE 217 WA STATE 218 CENTRAL WASHINGTON UNIVERSITY 218 EBAY SALES 219 VANCOUVER CLINIC 220 VANCOUVER CLINIC 221 US CENSUS BUREAU 222 FOSTER FARMS 223 VANCOUVER CLINIC 224 MOTEL 6 225 MORTH WESTERN WASHINGTON UNIVERSITY 226 ROUNDTABLE PIZZA 227 THE SEATTLE TIMES COMPANY 228 GOLDER AT CAPITAL 230 CLIMBIA FRUIT COOLS 240 CONTROL OF CONTROL 251 GRUBHOB 252 FOSTER FARMS 253 VANCOUVER CLINIC 254 MOTEL 6 255 MOUNTABLE PIZZA 256 ROUNDTABLE PIZZA 257 THE SEATTLE TIMES COMPANY 258 SEATHER WASHINGTON UNIVERSITY 269 COLUMBIA FRUIT PACKERS INC 270 MORTH WESTERS COMPANY 280 SEATHER 281 CENSUS BUREAU 282 COLUMBIA FRUIT PACKERS INC 283 COLUMBIA FRUIT PACKERS INC 284 CONGDON PACKING COMPANY 285 COLUMBIA FRUIT PACKERS INC 286 SUNRISE STAFFING 286 SUNRISE STAFFING 287 SWART TALENT 287 MARTINE CONGRANY 288 SMART TALENT 289 SMART TALENT 280 SMART TALENT 281 SMART TALENT 283 SMART TALENT 284 CLINIC SMARTHLE SMARTTALENT 285 SMART TALENT 286 SMART TALENT 287 MARTINES SMART TALENT 288 SMART TALENT 289 SMART TALENT 280 SMART TALENT 281 SMART TALENT 283 SMART TALENT 284 CLINIC SMARTHLE TIMES COMPANY 285 SKY CHEFS 286 SMART TALENT 287 MARTINES SMART TALENT 288 SMART TALENT 289 SMART TALENT 280 SMART TALENT 280 SMART TALENT 280 SMART TALENT 281 MALLIANCE BUILDING 280 SMART ALLENT 281 MALLIANCE BUILDING 280 SMART TALENT 281 MALLIANCE BUILDING 281 MARTINES SMART TALENT 283 ALLIANCE BUILDING 284 SMART TALENT 285 MARTINES SMART TALENT 285 MART TALENT 286 SMART TALENT 286 SMART TALENT 287 MARTINES SMART T			_
199 BARTELL DRUGS 199 SQUAXIN ISLAND INDIAN TRIBE 201 TRADER JOES 202 HYATT HOTELS CORPORATION 203 DAVENPORT HOTEL 204 AG MANAGEMENT 205 LIFE CARE CENTERS OF AMERICA 206 CHEHALIS TRIBE 207 DOUGLAS FRUIT 208 GOLDEN GATE CAPITAL 209 CIRCLE K 210 HIGHLINE SCHOOL DISTRICT 210 ULTA BEAUTY 211 PIONEER HUMAN SERVICES 212 UNIVERSAL PROTECTION SERVICES 213 SWINOMISH INDIAN TRIBAL COMMUNITY 214 FEDERAL WAY SCHOOL DISTRICT 215 SWINOMISH INDIAN TRIBAL COMMUNITY 216 COMMUNITY HEALTH CARE 217 WA STATE 218 CENTRAL WASHINGTON UNIVERSITY 218 EBAY SALES 219 GRUBHUB 219 HARBOR FREIGHT TOOLS 210 HARBOR FREIGHT TOOLS 211 SEATLE HARBOR FREIGHT TOOLS 212 FOSTER FARMS 213 VANCOUVER CLINIC 214 WOTEL 6 215 GRUBHUB 216 COMMUNITALE PROTECTION SERVICES 217 HE SEATTLE TIMES COMPANY 218 EBAY SALES 219 GRUBHUB 219 GRUBHUB 210 GRUBHUB 211 GRUBHUB 212 GENSUS BUREAU 212 US CENSUS BUREAU 213 CENSUS BUREAU 214 WOTEL 6 215 GRUBHUB HEALTH FACE 216 GRUBHUB USCENSUS BUREAU 217 BIG S SPORTING GOODS 217 THE SEATTLE TIMES COMPANY 218 SEATTLE TIMES COMPANY 219 COLUMBIA FRUIT PACKERS INC 210 COLUMBIA FRUIT PACKERS INC 211 COLUMBIA FRUIT PACKERS INC 212 COLUMBIA FRUIT PACKERS INC 213 WOSTERN WASHINGTON UNIVERSITY 214 WESTERN WASHINGTON UNIVERSITY 215 COLUMBIA FRUIT PACKERS INC 216 COLUMBIA FRUIT PACKERS INC 217 COLUMBIA FRUIT PACKERS INC 218 COLUMBIA FRUIT PACKERS INC 219 COLUMBIA FRUIT PACKERS INC 220 NORTHWEST RESTAURANTS 231 WESTERN WASHINGTON UNIVERSITY 232 WANCOONER CLINIC 233 WASTERN WASHINGTON UNIVERSITY 234 CONGOON PACKING COMPANY LLC 235 SKY CHEFS 236 SURNISE STAFFING 237 SURNISE STAFFING 238 SWART TALENT 239 ALLIANCE BUILDING 239 MART TALENT 230 ALLIANCE BUILDING 230 SURRISE STAFFING 230 SURRISE STAFFING 231 WESTERN WASHINGTON UNIVERSITY 232 WASTERN WASHINGTON UNIVERSITY 233 WASTERN WASHINGTON UNIVERSITY 234 ALLIANCE BUILDING 235 SWART TALENT 236 SURNISE STAFFING 237 MART TALENT 238 ALLIANCE BUILDING 238 SWART TALENT 239 ALLIANCE BUILDING			-
199 SQUAXIN ISLAND INDIAN TRIBE 201 TRADER JOES 202 HYATT HOTELS CORPORATION 203 DAVENPORT HOTEL 204 AG MANAGEMENT 205 LIFE CARE CENTERS OF AMERICA 206 CHEHALIS TRIBE 207 DOUGLAS FRUIT 208 GOLDEN GATE CAPITAL 209 CIRCLE K 210 HIGHLINE SCHOOL DISTRICT 210 HIGHLINE SCHOOL DISTRICT 211 UNIVERSAL PROTECTION SERVICES 212 PIONEER HUMAN SERVICES 213 SWINOMISH INDIAN TRIBAL COMMUNITY 214 FEDERAL WAY SCHOOL DISTRICT 215 SWINOMISH INDIAN TRIBAL COMMUNITY 216 COMMUNITY HEALTH CARE 217 COMMUNITY HEALTH CARE 218 CENTRAL WASHINGTON UNIVERSITY 219 BAY SALES 210 BAY SALES 210 BAY SALES 211 HARBOR FREIGHT TOOLS 212 HARBOR FREIGHT TOOLS 213 HARBOR FREIGHT TOOLS 214 FOSTER FARMS 215 SOUNCH COMMUNITY 216 COMMUNITY HEALTH CARE 217 BEAY SALES 218 CENTRAL WASHINGTON UNIVERSITY 219 BAY SALES 210 GRUBHUB 210 HARBOR FREIGHT TOOLS 221 FOSTER FARMS 222 FOSTER FARMS 223 VANCOUVER CLINIC 224 MOTEL 6 225 MOTEL 6 226 ROUNDTABLE PIZZA 227 THE SEATTLE TIMES COMPANY 229 COLUMBIA FRUIT PACKERS INC 230 NORTHWEST RESTAURANTS 231 HEALTHPOINT 232 ROSAUERS SUPERMARKETS 233 WESTERN WASHINGTON UNIVERSITY 234 CONGDON PACKING COMPANY LLC 235 SKY CHEFS 246 SUNRISE STAFFING 257 SWART TALENT 258 SMART TALENT 269 SMART TALENT 279 MAILIANCE BUILDING 270 BIG SMART TALENT 270 MOTEL 6 271 HE SEATTLE TIMES COMPANY LLC 272 COLUMBIA FRUIT PACKERS INC 273 LEATHER TIMES COMPANY LLC 274 CONGDON PACKING COMPANY LLC 275 SKY CHEFS 276 SUNRISE STAFFING 277 COLUMBIA FRUIT PACKERS INC 278 COLUMBIA FRUIT PACKERS INC 279 COLUMBIA FRUIT PACKERS INC 270 COLUMBIA FRUIT PACKERS INC 271 WESTERN WASHINGTON UNIVERSITY 272 COLUMBIA FRUIT PACKERS INC 273 WESTERN WASHINGTON UNIVERSITY 274 WESTERN WASHINGTON UNIVERSITY 275 MARTIBLE PIZZA 276 SUNRISE STAFFING 277 SIGNERS 278 SWART TALENT 278 SWART TALENT 279 ALLIANCE BUILDING 270 BIG SWART TALENT 271 HEALTHPOINT 272 SAMERIC SUPERMARKETS 273 SWART TALENT 274 ALLIANCE BUILDING 275 SKYCHEFS 276 SURRISE STAFFING 277 SMART TALENT 278 SMART TALENT 279 ALLIANCE BUILDING 279 COLUMBIA SURRISE STAFFING 279 SMART TALENT 279 ALLIANCE BUILDING			-
TRADER JOES TRADER HYAIT HOTELS TO AVERTURE AGRIFICH TO AGMANAGEMENT TAGGREE TO AGMANAGEMENT TAGGREE TO AGMANAGEMENT TAGGREE TO AGMANAGEMENT TO AG			=
DAVENPORT HOTELS CORPORATION DAVENPORT HOTEL AG MANAGEMENT AG MANAGEMENT DIFFE CARE CENTERS OF AMERICA LIFE CARE CENTERS LIFE CARE			•
DAVENPORT HOTEL 204 AG MANAGEMENT 205 LIFE CARE CENTERS OF AMERICA 206 CHEHALIS TRIBE 207 DOUGLAS FRUIT 208 GOLDEN GATE CAPITAL 209 CIRCLE K 210 HIGHLINE SCHOOL DISTRICT 210 ULTA BEAUTY 211 UNIVERSAL PROTECTION SERVICES 212 UNIVERSAL PROTECTION SERVICES 213 WINDMISH INDIAN TRIBAL COMMUNITY 214 FEDERAL WAY SCHOOL DISTRICT 215 SWINOMISH INDIAN TRIBAL COMMUNITY 216 COMMUNITY HEALTH CARE 217 WA STATE 218 GRUBHUB 218 GRUBHUB 219 GRUBHUB 218 HARBOR FREIGHT TOOLS 220 VANCOUVER CLINIC 221 WONTEL 6 222 FOSTER FARMS 223 VANCOUVER CLINIC 224 MOTEL 6 225 ROUNDTABLE PIZZA 226 ROUNDTABLE PIZZA 227 THE SEATTLE TIMES COMPANY 228 COLUMBIA FRUIT PACKERS INC 229 NORTHWEST RESTAURANTS 230 LLIANTE CONGONDA 231 WESTERN WASHINGTON UNIVERSITY 232 COLUMBIA FRUIT PACKERS INC 233 COLUMBIA FRUIT PACKERS INC 234 COLUMBIA FRUIT PACKERS INC 255 SKY CHEFS 266 DEL MONTE 276 GOMONTE 277 THE SEATTLE TIMES COMPANY 288 SHEET WASHINGTON UNIVERSITY 299 NORTHWEST RESTAURANTS 201 NORTHWEST RESTAURANTS 202 COLUMBIA FRUIT PACKERS INC 203 COLUMBIA FRUIT PACKERS INC 204 CONGOND PACKING COMPANY 205 SKY CHEFS 206 DEL MONTE 207 SHERICAT 208 SUNRISE STAFFING 208 SUNRISE STAFFING 209 SUNRISE STAFFING 200 SUNRISE STAFFING 201 SUNRISE STAFFING 201 SUNRISE STAFFING 202 SUNRISE STAFFING 203 SUNRISE STAFFING 204 SUNRISE STAFFING 205 SUNRISE STAFFING 206 SUNRISE STAFFING 207 SAURANT SUPREMARETS 208 SUNRISE STAFFING 208 SUNRISE STAFFING 209 SUNRISE STAFFING 209 SUNRISE STAFFING 200 SUNRISE STAFFING 200 SUNRISE STAFFING 201 SURISE STAFFING 202 SUNRISE STAFFING 203 SUNRISE STAFFING 204 SUNRISE STAFFING 205 SUNCRITALENT 206 ALLIANCE BUILDING			-
204 AG MANAGEMENT 205 LIFE CARE CENTERS OF AMERICA 206 CHEHALIS TRIBE 207 DOUGLAS FRUIT 208 GOLDEN GATE CAPITAL 209 CIRCLE K 210 HIGHLINE SCHOOL DISTRICT 210 ULTA BEAUTY 211 PIONEER HUMAN SERVICES 212 UNIVERSAL PROTECTION SERVICES 214 FEDERAL WAY SCHOOL DISTRICT 215 SWINOMISH INDIAN TRIBAL COMMUNITY 216 COMMUNITY HEALTH CARE 217 COMMUNITY HEALTH CARE 218 CENTRAL WASHINGTON UNIVERSITY 219 GRUBHUB 210 GRUBHUB 211 GRUBHUB 212 GRUBHUB 213 HARBOR FREIGHT TOOLS 214 FEDERAL WAY SCHOOL 215 SWINOMISH INDIAN TRIBAL COMMUNITY 216 COMMUNITY HEALTH CARE 217 COMMUNITY HEALTH CARE 218 CENTRAL WASHINGTON UNIVERSITY 219 CWU 219 EBAY SALES 210 GRUBHUB 210 GRUBHUB 211 HARBOR FREIGHT TOOLS 212 FOSTER FARMS 213 VANCOUVER CLINIC 214 WOTEL 6 215 WA CENSUS BUREAU 216 ROUNDTABLE PIZZA 217 BIG 5 SPORTING GOODS 218 GRUBHUB USCENSUS 229 COLUMBIA FRUIT PACKERS INC 229 COLUMBIA FRUIT PACKERS INC 229 NORTHWEST RESTAURANTS 230 HEALTHPOINT 231 ROSAUERS SUPERMARKETS 232 CONGOON PACKING COMPANY 234 CONGOON PACKING COMPANY LLC 235 SKY CHEFS 246 SUNRISE STAFFING 257 SMART TALENT 258 SMART TALENT 259 MART TALENT 250 SMART TALENT 250 SMART TALENT 250 SMART TALENT 251 SMART TALENT 252 SMART TALENT 253 SMART TALENT 254 ALLIANCE BUILDING 255 SMART TALENT 257 SMEATHER IIII SMARTHLER 258 SMART TALENT 259 MART TALENT 250 SMART TALENT 251 SMIGNERS SMART TALENT 251 SMART TALENT 252 SMART TALENT 253 SALLIANCE BUILDING			-
LIFE CARE CENTERS OF AMERICA 206 CHEHALIS TRIBE 207 DOUGLAS FRUIT 208 GOLDEN GATE CAPITAL 209 CIRCLE K 210 HIGHLINE SCHOOL DISTRICT 211 ULTA BEAUTY 212 PIONEER HUMAN SERVICES 214 PEDERAL WAY SCHOOL DISTRICT 215 SWINOMISH INDIAN TRIBAL COMMUNITY 216 COMMUNITY HEALTH CARE 217 WAS STATE 218 CENTRAL WASHINGTON UNIVERSITY 219 GRUBHUB 210 GRUBHUB 211 GRUBHUB 212 FOSTER FARMS 213 VANCOUVER CLINIC 224 MOTEL 6 225 ROUNDTABLE PIZZA 226 ROUNDTABLE PIZZA 227 BIG 5 SPORTING GOODS 227 THE SEATTLE TIMES COMPANY 228 CONGOLD ROUNTE SITY 229 COLUMBIA FRUIT PACKERS INC 220 COLUMBIA FRUIT PACKERS INC 221 CONGOLD ROUNTERSITY 222 CONGOLD ROUNTERSITY 223 WANCOUVER CLINIC 224 MOTEL 6 225 COLUMBIA FRUIT PACKERS INC 226 ROUNDTABLE PIZZA 227 BIG 5 SPORTING GOODS 227 THE SEATTLE TIMES COMPANY 228 SEATTLE TIMES COMPANY 229 COLUMBIA FRUIT PACKERS INC 220 COLUMBIA FRUIT PACKERS INC 221 CONGOLD ROUNTERSITY 222 CONGOLD ROUNTERSITY 223 WESTERN WASHINGTON UNIVERSITY 224 CONGON PACKING COMPANY 225 SKY CHEFS 236 DEL MONTE 237 SWART ALENT 238 SMART TALENT 239 ALLIANCE BUILDING 238 SMART TALENT 240 ALLIANCE BUILDING 250 ALLIANCE BUILDING 251 SIG 5 SMART TALENT 252 SMART TALENT 253 SMART TALENT 254 ALLIANCE BUILDING			-
206 CHEHALIS TRIBE 207 DOUGLAS FRUIT 208 GOLDEN GATE CAPITAL 209 CIRCLE K 210 HIGHLINE SCHOOL DISTRICT 211 ULTA BEAUTY 212 PIONEER HUMAN SERVICES 213 UNIVERSAL PROTECTION SERVICES 214 FEDERAL WAY SCHOOL DISTRICT 215 SWINOMISH INDIAN TRIBAL COMMUNITY 216 COMMUNITY HEALTH CARE 217 WAS STATE 218 CENTRAL WASHINGTON UNIVERSITY 219 GRUBHUB 219 HARBOR FREIGHT TOOLS 210 HARBOR FREIGHT TOOLS 211 GRUBHUB 212 GRUBHUB 213 VANCOUVER CLINIC 214 HARBOR FREIGHT TOOLS 215 GRUBHUB 216 ROUNDTABLE PIZZA 217 THE SEATTLE TIMES COMPANY 218 ESAY SALES 219 GOLDEN SUREAU 219 GRUBHUB 210 US CENSUS BUREAU 210 US CENSUS BUREAU 211 US CENSUS BUREAU 212 FOSTER FARMS 213 GRUBHUB 214 HARBOR FREIGHT TOOLS 215 FOSTER FARMS 216 CENTRIC WARD USCENSUS 217 THE SEATTLE TIMES COMPANY 218 ESATTLE TIMES COMPANY 219 GOLDEN SEATTLE TIMES COMPANY 220 COLUMBIA FRUIT PACKERS INC 221 ONORTHWEST RESTAURANTS 222 NORTHWEST RESTAURANTS 233 HEALTHPOINT 234 CONGDON PACKING COMPANY LLC 235 SKY CHEFS 236 DEL MONTE 236 SUNRISE STAFFING 237 SWYCHEFS 237 SWYCHEFS 238 SMART TALENT 239 ALLIANCE BUILDING 230 ALLIANCE BUILDING 230 ALLIANCE BUILDING 231 ROSAUERS BUILDING 232 ALLIANCE BUILDING 233 ALLIANCE BUILDING 234 ALLIANCE BUILDING 235 SIMPAT TALENT 236 ALLIANCE BUILDING 236 SUNRISE STAFFING 237 ALLIANCE BUILDING 237 ALLIANCE BUILDING			
207 DOUGLAS FRUIT 208 GOLDEN GATE CAPITAL 209 CIRCLE K 210 HIGHLINE SCHOOL DISTRICT 210 ULTA BEAUTY 211 UITA BEAUTY 212 PIONEER HUMAN SERVICES 213 UNIVERSAL PROTECTION SERVICES 214 FEDERAL WAY SCHOOL DISTRICT 215 SWINOMISH INDIAN TRIBAL COMMUNITY 216 COMMUNITY HEALTH CARE 217 WA STATE 218 CENTRAL WASHINGTON UNIVERSITY 219 GRUBHUB 210 HARBOR FREIGHT TOOLS 210 HARBOR FREIGHT TOOLS 211 FOSTER FARMS 222 VANCOUVER CLINIC 224 MOTEL 6 225 BIG 5 SPORTING GOODS 226 ROUNDTABLE PIZZA 227 DIG 5 SPORTING GOODS 228 DIG 5 SPORTING GOODS 229 COLUMBIA FRUIT PACKERS INC 220 NORTHWEST RESTAURANTS 231 WESTERN WASHINGTON UNIVERSITY 232 WESTERN WASHINGTON UNIVERSITY 233 PACKERS SUPERMARKETS 234 COLUMBIA FRUIT PACKERS INC 255 COLUMBIA FRUIT PACKERS INC 266 COLUMBIA FRUIT PACKERS INC 277 THE SEATTLE TIMES COMPANY 281 COLUMBIA FRUIT PACKERS INC 282 NORTHWEST RESTAURANTS 283 WESTERN WASHINGTON UNIVERSITY 284 CONGDON PACKING COMPANY LLC 285 SKY CHEFS 286 DEL MONTE 287 SKY CHEFS 287 SKY CHEFS 288 SKYCHEFS 288 SMART TALENT 289 ALLIANCE BUILDING 280 ALLIANCE BUILDING 289 ALLIANCE BUILDING 280 ALLIANCE BUILDING 281 ALLIANCE BUILDING 281 ALLIANCE BUILDING 281 ALLIANCE BUILDING 282 ALLIANCE BUILDING 284 ALLIANCE BUILDING 285 ALLIANCE BUILDING 285 ALLIANCE BUILDING 286 ALLIANCE BUILDING 286 ALLIANCE BUILDING 286 ALLIANCE BUILDING 287 ALLIANCE BUILDING			
208 GOLDEN GATE CAPITAL 209 CIRCLE K 210 HIGHLINE SCHOOL DISTRICT 211 ULTA BEAUTY 212 PIONEER HUMAN SERVICES 214 PEDERAL WAY SCHOOL DISTRICT 215 SWINOMISH INDIAN TRIBAL COMMUNITY 216 COMMUNITY HEALTH CARE 217 WA STATE 218 CENTRAL WASHINGTON UNIVERSITY 219 GOSTER FARMS 219 GRUBHUB 2118 HARBOR FREIGHT TOOLS 219 HARBOR FREIGHT TOOLS 210 WA STATE 210 WA STATE 2118 GRUBHUB 2118 GRUBHUB 2118 HARBOR FREIGHT TOOLS 219 HARBOR FREIGHT TOOLS 220 VANCOUVER CLINIC 221 WOTEL 6 222 FOSTER FARMS 223 VANCOUVER CLINIC 224 WOTEL 6 225 BIG 5 SPORTING GOODS 226 ROUNDTABLE PIZZA 227 THE SEATTLE TIMES COMPANY 228 SEATTLE TIMES COMPANY 229 COLUMBIA FRUIT PACKERS INC 229 COLUMBIA FRUIT PACKERS INC 229 NORTHWEST RESTAURANTS 231 WESTERN WASHINGTON UNIVERSITY 232 WASHINGTON UNIVERSITY 233 WESTERN WASHINGTON UNIVERSITY 244 WOTEL 6 255 SKY CHEFS 266 DEL MONTE 276 COMPANY SEATTLE TIMES COMPANY 280 SEATTLE TIMES COMPANY 280 SEATTLE TIMES COMPANY 380 SEATTLE TIMES COMPANY 380 SEATTLE TIMES COMPANY 381 HEALTHPOINT 381 HEALTHPOINT 382 HEALTHPOINT 383 HEALTHPOINT 384 CONGDON PACKING COMPANY LLC 385 SKY CHEFS 386 DEL MONTE 386 SUNRISE STAFFING 387 SMART TALENT 387 ALLIANCE BUILDING 380 ALLIANCE BUILDING			
CIRCLE K 210 HIGHLINE SCHOOL DISTRICT 210 ULTA BEAUTY 212 UNIVERSAL PROTECTION SERVICES 213 UNIVERSAL PROTECTION SERVICES 214 FEDERAL WAY SCHOOL DISTRICT 215 SWINOMISH INDIAN TRIBAL COMMUNITY 216 COMMUNITY HEALTH CARE 217 WASTATE 218 CENTRAL WASHINGTON UNIVERSITY 218 EBAY SALES 219 GRUBHUB 219 GRUBHUB 210 HARBOR FREIGHT TOOLS 221 HARBOR FREIGHT TOOLS 222 FOSTER FARMS 223 VANCOUVER CLINIC 224 MOTEL 6 225 ROUNDTABLE PIZZA 226 ROUNDTABLE PIZZA 227 BIG 5 SPORTING GOODS 227 THE SEATTLE TIMES COMPANY 229 COLUMBIA FRUIT PACKERS INC 220 NORTHWEST RESTAURANTS 231 WESTERN WASHINGTON UNIVERSITY 232 NORTHWEST RESTAURANTS 233 NORTHWEST RESTAURANTS 234 NORTHWEST RESTAURANTS 235 SKY CHEFS 236 DEL MONTE 236 SUNRISE STAFFING 237 SWINSIES STAFFING 238 SMART TALENT 239 ALLIANCE BUILDING 237 SMART TALENT 239 ALLIANCE BUILDING 238 SMART TALENT 239 ALLIANCE BUILDING 238 SMART TALENT 239 ALLIANCE BUILDING 236 SUNRISE STAFFING 237 SMART TALENT 239 ALLIANCE BUILDING 236 SUNRISE STAFFING 237 SMART TALENT 239 ALLIANCE BUILDING			
210 HIGHLINE SCHOOL DISTRICT 210 ULTA BEAUTY 212 PIONEER HUMAN SERVICES 212 PIONEER HUMAN SERVICES 213 PEDERAL WAY SCHOOL DISTRICT 214 FEDERAL WAY SCHOOL DISTRICT 215 SWINOMISH INDIAN TRIBAL COMMUNITY 216 COMMUNITY HEALTH CARE 217 COMMUNITY HEALTH CARE 218 CENTRAL WASHINGTON UNIVERSITY 219 CENTRAL WASHINGTON UNIVERSITY 210 GRUBHUB 210 GRUBHUB 211 GRUBHUB 212 FOSTER FARMS 213 VANCOUVER CLINIC 214 MOTEL 6 215 CENSUS BUREAU 216 COMMUNITY SWINOMISH USCENSUS 217 BIG 5 SPORTING GOODS 218 GRUBHUB 219 COLUMBIA FRUIT PACKERS INC 210 LONGTHUREST VERSILVENCY 211 SCENSUS SUPERMANTS 211 HEALTHPOINT 212 NORTHWEST RESTAURANTS 213 WESTERN WASHINGTON UNIVERSITY 214 WOSTER FARMS 215 SKY CHEFS 215 COLUMBIA FRUIT PACKERS INC 216 COLUMBIA FRUIT PACKERS INC 217 HE SEATTLE TIMES COMPANY 218 COLUMBIA FRUIT PACKERS INC 219 COLUMBIA FRUIT PACKERS INC 220 LIMBIA FRUIT PACKERS INC 221 NORTHWEST RESTAURANTS 222 NORTHWEST RESTAURANTS 223 WESTERN WASHINGTON UNIVERSITY 234 CONGDON PACKING COMPANY LLC 235 SKY CHEFS 236 DEL MONTE 237 SHIPLINGS SUPERMARKETS 238 SKY CHEFS 239 ALLIANCE BUILDING 230 ALLIANCE BUILDING 231 SUPISSESTAFFING 232 SUPRISSESTAFFING 233 SMART TALENT 234 ALLIANCE BUILDING 235 SMART TALENT 236 SUNRISE STAFFING 237 SALLIANCE BUILDING 238 ALLIANCE BUILDING			
210 ULTA BEAUTY 212 PIONEER HUMAN SERVICES pioneerhumanserv 212 UNIVERSAL PROTECTION SERVICES univprotserv 214 FEDERAL WAY SCHOOL DISTRICT federalwayschl 215 SWINOMISH INDIAN TRIBAL COMMUNITY swinomishtribe 216 COMMUNITY HEALTH CARE commhithcare 216 WA STATE wastate 218 CENTRAL WASHINGTON UNIVERSITY cwu 218 EBAY SALES ebay 218 GRUBHUB grubhub 218 HARBOR FREIGHT TOOLS harborfreight 222 FOSTER FARMS fosterfarms 223 VANCOUVER CLINIC vancouverclin 224 US CENSUS BUREAU uscensus 226 ROUNDTABLE PIZZA roundtable 227 BIG 5 SPORTING GOODS bigSsport 227 THE SEATTLE TIMES COMPANY seattletimes 229 COLUMBIA FRUIT PACKERS INC columbiafruit 229 NORTHWEST RESTAURANTS nwrestaurant 231 HEALTHPOINT healthpoint 231 ROSAUERS SUPERMARKETS rosauers 235 SKY CHEFS 236 DEL MONTE 236 SUNRISE STAFFING sunrisestaff 237 SMART TALENT smarttalent 238 SMART TALENT smarttalent 239 ALLIANCE BUILDING alliancebldg			
212PIONEER HUMAN SERVICESpioneerhumanserv212UNIVERSAL PROTECTION SERVICESunivprotserv214FEDERAL WAY SCHOOL DISTRICTfederalwayschl215SWINOMISH INDIAN TRIBAL COMMUNITYswinomishtribe216COMMUNITY HEALTH CAREcommhlthcare216WA STATEwastate218CENTRAL WASHINGTON UNIVERSITYcwu218EBAY SALESebay218GRUBHUBgrubhub219HARBOR FREIGHT TOOLSharborfreight210FOSTER FARMSfosterfarms221VANCOUVER CLINICvancouverclin224MOTEL 6motel6224US CENSUS BUREAUuscensus226ROUNDTABLE PIZZAroundtable227BIG 5 SPORTING GOODSbig5sport227THE SEATTLE TIMES COMPANYseattletimes229COLUMBIA FRUIT PACKERS INCcolumbiafruit229NORTHWEST RESTAURANTSnwrestaurant231HEALTHPOINThealthpoint231HEALTHPOINThealthpoint231WESTERN WASHINGTON UNIVERSITYwwu234CONGDON PACKING COMPANY LLCcongdonpack235SKY CHEFSskychefs236DEL MONTEdelmonte237ALLIANCE BUILDINGalliancebldg			_
212 UNIVERSAL PROTECTION SERVICES 214 FEDERAL WAY SCHOOL DISTRICT 215 SWINOMISH INDIAN TRIBAL COMMUNITY 216 COMMUNITY HEALTH CARE 217 WA STATE 218 CENTRAL WASHINGTON UNIVERSITY 219 EBAY SALES 219 GRUBHUB 210 HARBOR FREIGHT TOOLS 221 FOSTER FARMS 222 VANCOUVER CLINIC 224 MOTEL 6 225 WOUND ABLE PIZZA 226 ROUNDTABLE PIZZA 227 THE SEATTLE TIMES COMPANY 228 COLUMBIA FRUIT PACKERS INC 229 COLUMBIA FRUIT PACKERS INC 229 NORTHWEST RESTAURANTS 230 WESTERN WASHINGTON UNIVERSITY 231 ROSAUERS SUPERMARKETS 232 NORTHWEST RESTAURANTS 233 NORTHWEST RESTAURANTS 244 CONGDON PACKING COMPANY LLC 255 SKY CHEFS 265 SWY CHEFS 276 CONGDON PACKING COMPANY LLC 277 SKY CONGDON SKYCHES 278 CONGDON PACKING COMPANY LLC 280 SKY CHEFS 281 WESTERN WASHINGTON UNIVERSITY 282 SUNRISE STAFFING 283 SMART TALENT 284 CARE 285 UNIVERSELLEDING 286 SUNRISE STAFFING 287 SMART TALENT 287 SWINONICH SILICALERY 288 SMART TALENT 289 ALLIANCE BUILDING 286 SUNRISE STAFING 280 SMART TALENT 289 SALLIANCE BUILDING 286 SUNRISE STAFING 287 SMART TALENT 289 ALLIANCE BUILDING 286 SUNRISE STAFING 287 SMART TALENT 289 ALLIANCE BUILDING 286 SUNRISE STAFING 287 SMART TALENT 289 ALLIANCE BUILDING 286 SUNRISE STAFING 287 SMART TALENT 289 ALLIANCE BUILDING 280 SMART TALENT 281 ALLIANCE BUILDING 281 SMART TALENT 281 ALLIANCE BUILDING			· ·
214 FEDERAL WAY SCHOOL DISTRICT 215 SWINOMISH INDIAN TRIBAL COMMUNITY 216 COMMUNITY HEALTH CARE 217 COMMUNITY HEALTH CARE 218 CENTRAL WASHINGTON UNIVERSITY 219 CENTRAL WASHINGTON UNIVERSITY 210 CWU 211 EBAY SALES 211 GRUBHUB 212 FOSTER FARMS 213 VANCOUVER CLINIC 224 FOSTER FARMS 225 VANCOUVER CLINIC 226 ROUNDTABLE PIZZA 227 BIG 5 SPORTING GOODS 227 THE SEATTLE TIMES COMPANY 229 COLUMBIA FRUIT PACKERS INC 229 COLUMBIA FRUIT PACKERS INC 230 WASTHWEST RESTAURANTS 231 WESTERN WASHINGTON UNIVERSITY 232 WASHINGTON UNIVERSITY 233 WESTERN WASHINGTON UNIVERSITY 234 CONGDON PACKING COMPANY LLC 235 SKY CHEFS 236 DEL MONTE 236 SUNRISE STAFFING 237 SMART TALENT 238 SMART TALENT 239 ALLIANCE BUILDING 240 COMMUNITY 251 SWINOMISH INDIAN 252 SWINTISESTAIP 253 SMART TALENT 254 SMART TALENT 255 SWINTISESTAIP 265 COMMUNITY 266 SWINRISE STAFFING 277 SMARTH SMARTHAILENT 278 SMART TALENT 278 SMART TALENT 278 SMART TALENT 278 SWINTISESTAIP 288 SMART TALENT 289 ALLIANCE BUILDING			•
215 SWINOMISH INDIAN TRIBAL COMMUNITY 216 COMMUNITY HEALTH CARE 217 WA STATE 218 CENTRAL WASHINGTON UNIVERSITY 218 EBAY SALES 219 GRUBHUB 219 GRUBHUB 210 HARBOR FREIGHT TOOLS 221 FOSTER FARMS 222 FOSTER FARMS 223 VANCOUVER CLINIC 224 MOTEL 6 225 WINCOUVER CLINIC 226 ROUNDTABLE PIZZA 227 BIG 5 SPORTING GOODS 227 THE SEATTLE TIMES COMPANY 229 COLUMBIA FRUIT PACKERS INC 229 NORTHWEST RESTAURANTS 231 HEALTHPOINT 231 ROSAUERS SUPERMARKETS 232 WESTERN WASHINGTON UNIVERSITY 233 WESTERN WASHINGTON UNIVERSITY 234 CONGDON PACKING COMPANY LLC 235 SKY CHEFS 236 DEL MONTE 236 SUNRISE STAFFING 237 SMART TALENT 238 SMART TALENT 239 ALLIANCE BUILDING 240 COMMUNITY SMARTERSTAURANTS 250 SWARTHRESTAURANTS 251 SMART TALENT 252 SMART TALENT 253 SMART TALENT 254 CONGDON PACKING SUILDING 255 SMART TALENT 256 SWART SMART SMARTERS 256 SUNRISE STAFFING 257 SMART SMART SMARTERS 258 SMART TALENT 258 SMART TALENT 259 ALLIANCE BUILDING 250 COMMUNITY SMARTERS 260 COMMUNITY SMARTERS 270 SWINGISE STAFFING 271 SMART SMARTERS 272 SMART TALENT 273 SMART TALENT 274 COMMUNITY SMARTERS 275 SMART TALENT 275 SMART TALENT 276 SWINGISE STAFFING 277 SMARTERS 278 SMART ALLENT 278 SMART ALLENT 279 ALLIANCE BUILDING 270 SWINDISE STAFFING 270 SMART SALLIANCE BUILDING 270 SMART SALLIANCE BUILDING 271 SMART SALLIANCE BUILDING 271 SMART SALLIANCE BUILDING			
216 COMMUNITY HEALTH CARE 218 CENTRAL WASHINGTON UNIVERSITY 218 EBAY SALES 218 GRUBHUB 218 GRUBHUB 218 HARBOR FREIGHT TOOLS 221 FOSTER FARMS 222 FOSTER FARMS 223 VANCOUVER CLINIC 224 MOTEL 6 225 MOTEL 6 226 ROUNDTABLE PIZZA 227 BIG 5 SPORTING GOODS 227 THE SEATTLE TIMES COMPANY 229 COLUMBIA FRUIT PACKERS INC 229 COLUMBIA FRUIT PACKERS INC 230 NORTHWEST RESTAURANTS 241 MOSAUERS SUPERMARKETS 252 NOSAUERS SUPERMARKETS 253 VANCOUVER CLINIC 264 WS CENSUS BUREAU 275 COLUMBIA FRUIT COMPANY 276 COLUMBIA FRUIT COLUMBIA FRUIT PACKERS INC 277 THE SEATTLE TIMES COMPANY 280 COLUMBIA FRUIT PACKERS INC 291 NORTHWEST RESTAURANTS 292 COLUMBIA FRUIT PACKERS INC 293 NORTHWEST RESTAURANTS 294 CONGDON PACKING COMPANY LLC 295 COLUMBIA FRUIT CONGRAPHY WWU 296 CONGRAPH WASHINGTON UNIVERSITY 296 SUNTISE STAFFING 297 SKY CHEFS 298 SKY CHEFS 299 SUNRISE STAFFING 299 SUNRISE STAFFING 290 SUNRISE STAFFING 290 SUNRISE STAFFING 290 SUNRISE STAFFING 290 ALLIANCE BUILDING 201 MASTATELENT 202 SMART TALENT 203 ALLIANCE BUILDING			•
216 WA STATE 218 CENTRAL WASHINGTON UNIVERSITY 218 EBAY SALES 218 GRUBHUB 218 GRUBHUB 218 HARBOR FREIGHT TOOLS 219 FOSTER FARMS 220 VANCOUVER CLINIC 221 WOTEL 6 222 US CENSUS BUREAU 223 US CENSUS BUREAU 226 ROUNDTABLE PIZZA 227 THE SEATTLE TIMES COMPANY 228 COLUMBIA FRUIT PACKERS INC 229 COLUMBIA FRUIT PACKERS INC 229 NORTHWEST RESTAURANTS 230 NORTHWEST RESTAURANTS 231 HEALTHPOINT 231 ROSAUERS SUPERMARKETS 231 WESTERN WASHINGTON UNIVERSITY 234 CONGDON PACKING COMPANY LLC 235 SKY CHEFS 236 SUNRISE STAFFING 237 SMART TALENT 238 SMART TALENT 239 ALLIANCE BUILDING 240 CWU CWU 251 COWUDING 251 COWUDING 252 COLUMBIA FRUIT PACKERS INC 253 SMART TALENT 254 CONGDON PACKING COMPANY LLC 255 SUNRISE STAFFING 256 SUNRISE STAFFING 257 SMART TALENT 258 SMART TALENT 259 ALLIANCE BUILDING 260 SUNRISE STAFFING 270 SMART SM			
218 CENTRAL WASHINGTON UNIVERSITY 218 EBAY SALES 218 GRUBHUB 218 HARBOR FREIGHT TOOLS 218 HARBOR FREIGHT TOOLS 219 FOSTER FARMS 220 VANCOUVER CLINIC 221 MOTEL 6 222 US CENSUS BUREAU 223 US CENSUS BUREAU 224 US CENSUS BUREAU 225 ROUNDTABLE PIZZA 226 ROUNDTABLE PIZZA 227 THE SEATTLE TIMES COMPANY 229 COLUMBIA FRUIT PACKERS INC 229 COLUMBIA FRUIT PACKERS INC 230 NORTHWEST RESTAURANTS 231 HEALTHPOINT 231 ROSAUERS SUPERMARKETS 231 WESTERN WASHINGTON UNIVERSITY 234 CONGDON PACKING COMPANY LLC 235 SKY CHEFS 236 DEL MONTE 236 SUNRISE STAFFING 237 SMART TALENT 238 SMART TALENT 239 ALLIANCE BUILDING 218 rosauers 240 cyu 251 swu 252 congdonpack 253 SWART TALENT 253 SMART TALENT 254 congdonpack 255 SMART TALENT 257 SWU 268 SUNRISE STAFFING 269 SUNRISE STAFFING 270 SWU 271 SWU 272 CONGDON PACKING COMPANY LLC 273 SMART TALENT 274 SWU 275 SWU 276 SUNRISE STAFFING 277 SMART			
218 EBAY SALES 218 GRUBHUB 218 HARBOR FREIGHT TOOLS 218 HARBOR FREIGHT TOOLS 220 FOSTER FARMS 221 VANCOUVER CLINIC 222 FOSTER FARMS 223 VANCOUVER CLINIC 224 MOTEL 6 225 MOTEL 6 226 ROUNDTABLE PIZZA 227 BIG 5 SPORTING GOODS 227 THE SEATTLE TIMES COMPANY 229 COLUMBIA FRUIT PACKERS INC 229 COLUMBIA FRUIT PACKERS INC 230 NORTHWEST RESTAURANTS 231 HEALTHPOINT 231 ROSAUERS SUPERMARKETS 231 WESTERN WASHINGTON UNIVERSITY 234 CONGDON PACKING COMPANY LLC 235 SKY CHEFS 236 DEL MONTE 236 SUNRISE STAFFING 237 SMART TALENT 238 SMART TALENT 239 ALLIANCE BUILDING 218 vancouverclin 218 grubhub 219 debay 220 variouble 230 grubhub 231 ebay 232 congodopack 235 skychefs 236 sunrisestaff 238 smarttalent 239 ALLIANCE BUILDING			
218 GRUBHUB 218 HARBOR FREIGHT TOOLS 218 HARBOR FREIGHT TOOLS 229 FOSTER FARMS 220 VANCOUVER CLINIC 224 MOTEL 6 224 US CENSUS BUREAU 226 ROUNDTABLE PIZZA 227 BIG 5 SPORTING GOODS 227 THE SEATTLE TIMES COMPANY 229 COLUMBIA FRUIT PACKERS INC 229 NORTHWEST RESTAURANTS 231 HEALTHPOINT 231 ROSAUERS SUPERMARKETS 231 WESTERN WASHINGTON UNIVERSITY 234 CONGDON PACKING COMPANY LLC 235 SKY CHEFS 236 DEL MONTE 236 SUNRISE STAFFING 237 SMART TALENT 238 SMART TALENT 239 ALLIANCE BUILDING 218 vancouverclin 240 rosterfarms 251 vancouverclin 252 grubhub 253 harborfreight 254 fosterfarms 255 vancouverclin 265 motel 6 275 motel 6 275 coundtable 275 uscensus 276 columbiafruit 277 healthpoint 278 rosauers 279 www 279 congdonpack 279 skychefs 270 delmonte 270 sunrisestaff 270 sunrisestaff 271 smarttalent 272 ALLIANCE BUILDING			
HARBOR FREIGHT TOOLS FOSTER FARMS FOSTER FARMS TOSTER FARMS VANCOUVER CLINIC Vancouverclin MOTEL 6 MOTEL 6 MOTEL 6 MOTEL BIG 5 SPORTING GOODS BIG 5 SPORTING GOODS THE SEATTLE TIMES COMPANY COLUMBIA FRUIT PACKERS INC MORTHWEST RESTAURANTS MORTHWEST RESTAURANTS MOSAUERS SUPERMARKETS MESTERN WASHINGTON UNIVERSITY WESTERN WASHINGTON UNIVERSITY SKY CHEFS SWY CHEFS SUNRISE STAFFING SMART TALENT SMARTS HARDON TENERS ING SUNRISE STAFFING SUNRISE STAFFING SMART TALENT ALLIANCE BUILDING MOTEL Vancouverclin Motel G vancouverclin motel 6			-
FOSTER FARMS VANCOUVER CLINIC Vancouverclin MOTEL 6 ROUNDTABLE PIZZA ROUNDTABLE ROUN			_
223VANCOUVER CLINICvancouverclin224MOTEL 6motel6224US CENSUS BUREAUuscensus226ROUNDTABLE PIZZAroundtable227BIG 5 SPORTING GOODSbig5sport227THE SEATTLE TIMES COMPANYseattletimes229COLUMBIA FRUIT PACKERS INCcolumbiafruit229NORTHWEST RESTAURANTSnwrestaurant231HEALTHPOINThealthpoint231ROSAUERS SUPERMARKETSrosauers231WESTERN WASHINGTON UNIVERSITYwwu234CONGDON PACKING COMPANY LLCcongdonpack235SKY CHEFSskychefs236DEL MONTEdelmonte236SUNRISE STAFFINGsunrisestaff238SMART TALENTsmarttalent239ALLIANCE BUILDINGalliancebldg			
224MOTEL 6motel6224US CENSUS BUREAUuscensus226ROUNDTABLE PIZZAroundtable227BIG 5 SPORTING GOODSbig5sport227THE SEATTLE TIMES COMPANYseattletimes229COLUMBIA FRUIT PACKERS INCcolumbiafruit229NORTHWEST RESTAURANTSnwrestaurant231HEALTHPOINThealthpoint231ROSAUERS SUPERMARKETSrosauers231WESTERN WASHINGTON UNIVERSITYwwu234CONGDON PACKING COMPANY LLCcongdonpack235SKY CHEFSskychefs236DEL MONTEdelmonte236SUNRISE STAFFINGsunrisestaff238SMART TALENTsmarttalent239ALLIANCE BUILDINGalliancebldg			
224US CENSUS BUREAUuscensus226ROUNDTABLE PIZZAroundtable227BIG 5 SPORTING GOODSbig5sport227THE SEATTLE TIMES COMPANYseattletimes229COLUMBIA FRUIT PACKERS INCcolumbiafruit229NORTHWEST RESTAURANTSnwrestaurant231HEALTHPOINThealthpoint231ROSAUERS SUPERMARKETSrosauers231WESTERN WASHINGTON UNIVERSITYwwu234CONGDON PACKING COMPANY LLCcongdonpack235SKY CHEFSskychefs236DEL MONTEdelmonte236SUNRISE STAFFINGsunrisestaff238SMART TALENTsmarttalent239ALLIANCE BUILDINGalliancebldg			motel6
226 ROUNDTABLE PIZZA roundtable 227 BIG 5 SPORTING GOODS big5sport 227 THE SEATTLE TIMES COMPANY seattletimes 229 COLUMBIA FRUIT PACKERS INC columbiafruit 229 NORTHWEST RESTAURANTS nwrestaurant 231 HEALTHPOINT healthpoint 231 ROSAUERS SUPERMARKETS rosauers 231 WESTERN WASHINGTON UNIVERSITY wwu 234 CONGDON PACKING COMPANY LLC congdonpack 235 SKY CHEFS skychefs 236 DEL MONTE delmonte 236 SUNRISE STAFFING sunrisestaff 238 SMART TALENT smarttalent 239 ALLIANCE BUILDING			
THE SEATTLE TIMES COMPANY COLUMBIA FRUIT PACKERS INC NORTHWEST RESTAURANTS HEALTHPOINT ROSAUERS SUPERMARKETS WESTERN WASHINGTON UNIVERSITY CONGDON PACKING COMPANY LLC SKY CHEFS SKY CHEFS SKY CHEFS SUNRISE STAFFING SUNRISE STAFFING SMART TALENT ALLIANCE BUILDING columbiafruit nwrestaurant healthpoint rosauers wwu congdonpack skychefs delmonte sunrisestaff smarttalent alliancebldg	226	ROUNDTABLE PIZZA	roundtable
THE SEATTLE TIMES COMPANY 229 COLUMBIA FRUIT PACKERS INC 229 NORTHWEST RESTAURANTS 31 HEALTHPOINT 231 ROSAUERS SUPERMARKETS 231 WESTERN WASHINGTON UNIVERSITY 234 CONGDON PACKING COMPANY LLC 235 SKY CHEFS 236 DEL MONTE 236 SUNRISE STAFFING 237 SMART TALENT 238 ALLIANCE BUILDING 239 COLUMBIA FRUIT PACKERS INC 230 columbiafruit 231 novrestaurant 231 healthpoint 232 rosauers 233 www 234 congdonpack 235 skychefs 236 delmonte 237 sunrisestaff 238 smart alent 239 ALLIANCE BUILDING	227	BIG 5 SPORTING GOODS	big5sport
229NORTHWEST RESTAURANTSnwrestaurant231HEALTHPOINThealthpoint231ROSAUERS SUPERMARKETSrosauers231WESTERN WASHINGTON UNIVERSITYwwu234CONGDON PACKING COMPANY LLCcongdonpack235SKY CHEFSskychefs236DEL MONTEdelmonte236SUNRISE STAFFINGsunrisestaff238SMART TALENTsmarttalent239ALLIANCE BUILDINGalliancebldg	227	THE SEATTLE TIMES COMPANY	
231 HEALTHPOINT healthpoint 231 ROSAUERS SUPERMARKETS rosauers 231 WESTERN WASHINGTON UNIVERSITY wwu 234 CONGDON PACKING COMPANY LLC congdonpack 235 SKY CHEFS skychefs 236 DEL MONTE delmonte 236 SUNRISE STAFFING sunrisestaff 238 SMART TALENT smarttalent 239 ALLIANCE BUILDING alliancebldg	229	COLUMBIA FRUIT PACKERS INC	columbiafruit
231 ROSAUERS SUPERMARKETS rosauers 231 WESTERN WASHINGTON UNIVERSITY wwu 234 CONGDON PACKING COMPANY LLC congdonpack 235 SKY CHEFS skychefs 236 DEL MONTE delmonte 236 SUNRISE STAFFING sunrisestaff 238 SMART TALENT smarttalent 239 ALLIANCE BUILDING	229	NORTHWEST RESTAURANTS	nwrestaurant
231 WESTERN WASHINGTON UNIVERSITY www 234 CONGDON PACKING COMPANY LLC congdonpack 235 SKY CHEFS skychefs 236 DEL MONTE delmonte 236 SUNRISE STAFFING sunrisestaff 238 SMART TALENT smarttalent 239 ALLIANCE BUILDING alliancebldg	231	HEALTHPOINT	healthpoint
234 CONGDON PACKING COMPANY LLC congdonpack 235 SKY CHEFS skychefs 236 DEL MONTE delmonte 236 SUNRISE STAFFING sunrisestaff 238 SMART TALENT smarttalent 239 ALLIANCE BUILDING alliancebldg	231	ROSAUERS SUPERMARKETS	rosauers
235 SKY CHEFS skychefs 236 DEL MONTE delmonte 236 SUNRISE STAFFING sunrisestaff 238 SMART TALENT smarttalent 239 ALLIANCE BUILDING alliancebldg	231	WESTERN WASHINGTON UNIVERSITY	wwu
236DEL MONTEdelmonte236SUNRISE STAFFINGsunrisestaff238SMART TALENTsmarttalent239ALLIANCE BUILDINGalliancebldg	234	CONGDON PACKING COMPANY LLC	congdonpack
236DEL MONTEdelmonte236SUNRISE STAFFINGsunrisestaff238SMART TALENTsmarttalent239ALLIANCE BUILDINGalliancebldg	235	SKY CHEFS	skychefs
238 SMART TALENT smarttalent 239 ALLIANCE BUILDING alliancebldg	236	DEL MONTE	
239 ALLIANCE BUILDING alliancebldg	236	SUNRISE STAFFING	sunrisestaff
Q	238	SMART TALENT	smarttalent
240 THE CONFED TRIBES OF THE COLVILLE RESERVATION colvilletribe	239	ALLIANCE BUILDING	alliancebldg
	240	THE CONFED TRIBES OF THE COLVILLE RESERVATION	colvilletribe

Table 4. Rank of Firms by Number of Employed Individuals Associated with Washington Apple Health (Medicaid) Coverage, High to Low

Rank	Employer	Worksheet Name
240	TWIN CITY FOODS INC	twincityfoods
240 242	AVAMERE	avamere
242	HABITAT FOR HUMANITY	habitathuman
243	TRIDENT SEAFOODS	tridentseafoods
243 245	EASTERN WASHINGTON UNIVERSITY	
245 246	VANCOUVER SCHOOL DISTRICT	ewu vancouverschl
240 247	ASTRIA SUNNYSIDE HOSPITAL	
247 247	BRIGHT HORIZONS	astriasunnyside
247 249	DELTA AIRLINES	brighthor deltaair
249 249	SWISSPORT USA INC	
2 4 9 251	H & R BLOCK	swissport hrblock
251		
	U-HAUL	uhaul
253	ROY FARMS	royfarms
253	UNITED NATURAL FOODS	unitednatfoods
253	YELLOW CAB SPARC GROUP LLC	yellowcab
256		sparcgroup
257	AUBURN SCHOOL DISTRICT	auburnschl
257	FIRSTGROUP PLC NISQUALLY INDIAN TRIBE	firstgrp
257		nisquallytrb rentonschl
257	RENTON SCHOOL DISTRICT	
257	VOLUNTEERS OF AMERICA AUVIL FRUIT COMPANY	volunteersam
262 262		auvilfruit
	BATH AND BODY WORKS	bathbodyworks
262 265	US NAVY CLARK COLLEGE	usnavy clarkcol
266	HIREQUEST DIRECT	
266	WESLEY HOMES DES MOINES	hirequestdir wesleyhomes
268	ALTERNATIVE NURSING SERVICES	altnurs
269	AZTECA MEXICAN RESTAURANT	azteca
269	KEY BANK	keybank
271	NORTHWEST CENTER INDUSTRIES	northwestctrind
271	US DEPT OF DEFENSE	usdeptdef
273	EVERGREENHEALTH	evergreenhealth
273	STAPLES INC	staples
275	FULL LIFE CARE	fulllifecare
275	T MOBILE	tmobile
275	THE SUQUAMISH TRIBE	suquamishtrb
278	TRAVIS PATTERN	travispatt
279	ADAMS TRI-CITIES	adamstri
279	ALORICA	alorica
281	PIERCE COUNTY	piercecty
282	CHIAWANA ORCHARDS	chiawanaorch
282	SUNRISE SERVICES	sunriseserv
284	STADELMAN FRUIT	stadelmanfruit
284	VALLEY MEDICAL CENTER	valleymedctr
286	BI-MART	bimart
287	ARAMARK	aramark
287	EDMONDS COMMUNITY COLLEGE	edmondscc
201	LDIVIOIADO GOIVIIVIOIAIT I GOLLLOL	Camonaso

Table 4. Rank of Firms by Number of Employed Individuals Associated with Washington Apple Health (Medicaid) Coverage, High to Low

Rank	Employer	Worksheet Name
287	Employer MOSES LAKE SCHOOL DISTRICT	moseslakeschl
287	PUGET SOUND NAVAL SHIPYARD	
		pugetsoundnaval
291	AEGIS LIVING	aegis
292	CPC INTERNATIONAL	cpcinter
292	HOBBY LOBBY	hobbylobby
292	HOME INSTEAD SENIOR CARE	homeinstead
295	FIESTA FOODS	fiestafoods
295	IVARS	ivars
295	ROBERT HALF INTERNATIONAL	roberthalf
295	TRAVIS INDUSTRIES	travisind
299	BAKER PRODUCE INC	bakerproduce
299	BED BATH & BEYOND	bedbath
301	VOLT INFORMATION SCIENCES INC	volt
302	CINTAS	cintas
302	PUYALLUP SCHOOL DISTRICT	puyallupschl
304	WENATCHEE SCHOOL DISTRICT	wenatcheeschl
305	CHICK-FIL-A	chickfila
305	GENE JUAREZ SALONS	genejuarez
305	SHERWIN WILLIAMS	sherwinwilliams
305	VICTORIA'S SECRET	victoriassecret
309	AJP ENTERPRISES	ajpent
309	GREAT WOLF LODGE	greatwolf
309	VERIZON WIRELESS	verizon
312	BARNES & NOBLE	barnesnob
312	GAMESTOP	gamestop
312	LEADPOINT BUSINESS SERVICES	leadpointbus
312	SHOPKO	shopko
312	ST VINCENT DE PAUL	stvincentdepaul
317	CUSTOM APPLE PACKERS INC	customapple
317	THE HOLLAND INC	holland
319	FULL STEAM STAFFING	fullsteamstaff
320	NATIONAL FOOD CORP	nationalfood
320	TREE TOP	treetop
322	APPLE KING	appleking
322	OTHELLO SCHOOL DISTRICT	othelloschl
324	TOPPENISH SCHOOL DISTRICT	toppenishschl
324	YAKIMA COUNTY	yakimaco
326	BOB'S BURGERS AND BREWS	bobsburgbrew
326	PHILLIPS 66	phillips66
328	EMERITUS CORP	emerituscorp
328	TEREX CORPORATION	terex
330	COMPASS ONE LLC	compassone
330	LOWER COLUMBIA COLLEGE	lcc
330	REI	rei
333	LABCORP	labcorp
334	LA FITNESS	lafitness
334	SAAR'S	saars
334	STERLING INTERNATIONAL	sterlingintl
55.	5	otoigii ta

Table 4. Rank of Firms by Number of Employed Individuals Associated with Washington Apple Health (Medicaid) Coverage, High to Low

Rank	Employer	Worksheet Name
337	BANNER BANK	bannerbank
337	EAN HOLDINGS LLC	eanholdings
337	NORTHERN FRUIT	nofruit
340	CENTRAL VALLEY SCHOOL DISTRICT	ctrvalleyschl
340	SACRED HEART MEDICAL CENTER	sacredheartmed
340	SERVICE ALTERNATIVES	servicealternatives
343	BIG FOOT JAVA	
343 343	CLOVER PARK SCHOOL DISTRICT	bigfootjava cloverparkschl
343	ROCK SOLID RESTAURANTS	rocksolidrest
343 346	BELLEVUE COLLEGE	bellevuecol
346	DESC	desc
346	DICK'S SPORTING GOODS	dickssport
346	ENVIRONMENT CONTROL	envcontrol
350	GREEN RIVER COMMUNITY COLLEGE	greenrivcc
350	HEALTHCARE SERVICES GROUP	hlthcaresvcsgrp
350	KIDS COUNTRY	kidscountry
353	AMERICAN BEHAVIORAL HEALTH SYSTEMS	ambehavhlth
353	OBERTO SAUSAGE CO	oberto
353	THE ESSENTIAL BAKING CO	essentialbake
356	KERSHAW FRUIT & COLD STORAGE	kershawfruit
356	SALLY'S BEAUTY SUPPLY	sallysbeauty
358	AGRIMACS	agrimacs
358	AVALON HEALTH CARE	avalonhealth
358	JERSEY MIKES	jerseymikes
361	ANTHONYS HOME PORT	anthonyshome
361	CENTRAL WASHINGTON HOSPITAL	ctrwahosp
363	AT&T	att
363	COLUMBIA DISTRIBUTING	columbiadistr
363	HIGHLINE COMMUNITY COLLEGE	highlinecc
363	MAXIM HEALTH CARE	maximhealth
363	PEPSI	pepsi
363	THE POLYCLINIC	polyclin
369	BUZZ INN STEAKHOUSE	buzzinn
369	MERRILL GARDENS	merrillgardens
371	AIM AEROSPACE	aimaerospace
371	ALPHA SUPPORTED LIVING	alphasupliv
371	FAMILY HEALTH CENTER	famhlthctr
371	GROW OP FARMS	growupfarms
371	LYNEER STAFFING	lyneerstaff
371	NATIONAL FROZEN FOODS	nationalfrozenfood
377	MILGARD MANUFACTURING	milgard
377	ROCHE FRUIT	rochefruit
377	STAFF PRO	staffpro
380	PIERCE COLLEGE	piercecol
381	ROCKWOOD CLINIC	rockwoodclin
382	BLUE STAR GROWERS	bluestar
382	MANOR CARE	manorcare
382	OASIS FARMS INC	oasisfarms

Table 4. Rank of Firms by Number of Employed Individuals Associated with Washington Apple Health (Medicaid) Coverage, High to Low

Pank	Employer	Worksheet Name
Rank 385	Employer EVERGREEN STATE COLLEGE	
385	MOLLY MAIDS	evergrnstatecol
		mollymaids
385	RICHLAND SCHOOL DISTRICT	richlandschl
388	AARP	aarp
388	COLUMBIA ORCHARDS	columbiaorch
388	FARMER'S INSURANCE	farmersins
391	ADECCO	adecco
391	HOPE HUMAN SERVICES	hopehumsvc
391	WAPATO SCHOOL DISTRICT	wapatoschl
394	FRANKLIN PIERCE SCHOOL DISTRICT	franklinpierceschl
394	MAKAH TRIBAL COUNCIL	makahtrb
394	OLYMPIC FRUIT	olympicfruit
394	REGAL CINEMAS	regalcinemas
394	TRADESMEN INTERNATIONAL	tradesmen
399	DCYF	dcyf
399	NORTH THURSTON SCHOOL DISTRICT	nothurstonschl
399	TACOMA COMMUNITY COLLEGE	tacomacc
399	VALLEY FRUIT	valleyfruit
403	SKAGIT VALLEY HOSPITAL	skagitvalleyhosp
404	24 HOUR FITNESS	24hrfit
404	ATLAS STAFFING	atlasstaff
404	BELLINGHAM SCHOOL DISTRICT	bellinghamschl
404	COLUMBIA REACH PACK	columbiareach
404	GENESIS HEALTHCARE	genesishlth
409	LIFE WORKS	lifeworks
409	OLSEN BROTHERS RANCHES INC	olsenbros
409	UMPQUA BANK	umpquabank
412	CITY OF SPOKANE	cityspokane
412	COMMAND CENTER INC	commandctr
412	G4S SECURE SOLUTIONS	g4s
415	BELLEVUE SCHOOL DISTRICT	bellevueschl
416	NAPA AUTO PARTS	napaauto
416	OLYMPIC MEDICAL CENTER	olympicmedctr
416	SBM SITE SERVICES	sbmsitesvc
416	SIERRA PACIFIC	sierrapac
416	SKOOKUM EDUCATIONAL	skookumeduc
421	MV TRANSPORTATION	mvtransp
421	SEATTLE CHILDREN'S HOSPITAL	seattlechildhosp
423	ARC OF SPOKANE	arcspokane
423	DEPT OF CORRECTIONS	deptcorr
423	QUINCY SCHOOL DISTRICT	quincyschl
423	SPORT CLIPS	sportclips
423	WAHLUKE SCHOOL DISTRICT	wahlukeschl
428	CHARTER COMMUNICATIONS	chartercomm
428	ONTRAC	ontrac
428	PACIFIC SEAFOOD	pacseafod
428	SPORTSMANS WAREHOUSE	sportsmansware
428	THE CHEESECAKE FACTORY	cheesecakefact
-	-	

Table 4. Rank of Firms by Number of Employed Individuals Associated with Washington Apple Health (Medicaid) Coverage, High to Low

Donk	Employer	Weylob act News
Rank	Employer CHILD PREVIOUS HOSPITAL	Worksheet Name
433	CHILDREN'S HOSPITAL	childrenshosp
433	EASTERDAY FARMS	easterdayfarms
433	IMPERIAL FORCES	imperialforces
433	MCMENAMINS	mcmenamins
433	NEIGHBORCARE HEALTH	neighborcare
438	HUNTWOOD INDUSTRIES	huntwoodind
438	LAKELAND VILLAGE	lakelandvil
438	MAZATLAN RESTAURANT	mazatlanrest
441	EDMONDS SCHOOL DISTRICT	edmondsschl
441	LINEAGE LOGISTICS	lineagelog
441	TAYLOR SHELLFISH	taylorshell
444	SCHWARTZ BROTHERS	schwartzbros
444	THE CLEANING AUTHORITY	cleanauth
444	WASTE CONNECTIONS	wasteconn
447	BASTYR UNIVERSITY	bastyruniv
447	CHENEY SCHOOL DISTRICT	cheneyschl
447	FEAST FOODS LLC	feastfoods
447	FPI MANAGEMENT	fpimgmt
447	LIBERTY MUTUAL	libertymut
447	LOVE'S TRAVEL STOPS & COUNTRY STORES	lovestravel
447	NORTHWEST STAFFING	nwstaff
447	SPOKESMAN REVIEW	spokesmanrev
455	GRANDVIEW SCHOOL DISTRICT	grandviewschl
455	PRICE COLD STORAGE	pricecoldstor
457	DUTCH BROS COFFEE	dutchbros
457	FIVE GUYS	fiveguys
459	EXOTIC METALS FORMING	exoticmetals
459	LA MEXICANA	lamexicana
459	TOUCHMARK RETIREMENT COMMUNITIES	touchmarkret
462	FANEUIL	faneuil
462	OLYMPIA SCHOOL DISTRICT	olympiaschl
462	OVERLAKE HOSPITAL	overlakehosp
462	SMITH GARDENS	smithgard
466	IDEAL OPTION	idealopt
466	INTERMOUNTAIN STAFFING	intermtnstaff
466	LUTHERAN COMMUNITY SERVICES	luthercommserv
466	SAKUMA BROTHERS FARMS	sakumabros
470	AMERICAN DIRECTIONS GROUP	amdirgrp
470	CDM CAREGIVING SERVICES	cdmcaregivserv
470	DAL GLOBAL SERVICES	dalblobal
470	EVERETT SCHOOL DISTRICT	everettschl
470	PROLIANCE SURGEONS	proliancesurg
470	TACO DEL MAR	tacodelmar
476	BONAVENTURE	bonaventure
476	KINDRED HEALTHCARE	kindredhlth
476	LEGACY FRUIT PACKERS	legacyfruit
476	OLYMPIC COLLEGE	olympiccol
476	PLANNED PARENTHOOD	plannedparent

Table 4. Rank of Firms by Number of Employed Individuals Associated with Washington Apple Health (Medicaid) Coverage, High to Low

-		West alless (News
Rank	Employer VALUE AND ADDRESS OF THE ALTHER THE PROPERTY OF THE PROPERTY OF THE ALTHER THE PROPERTY OF THE ALTHER THE PROPERTY OF THE PROPE	Worksheet Name
476	YAKIMA NEIGHBORHOOD HEALTH	yakimaneighhlth
482	FROSTY RIDGE ORCHARDS	frostridgeorch
482	GUARDIAN ANGEL HOMES	guardianangel
482	LONGVIEW SCHOOL DISTRICT	longviewschl
482	MONEYTREE	moneytree
482	PINNACLE	pinnacle
487	FAMILY RESOURCE HOME CARE	familyreshomecare
487	PAGLIACCI PIZZA	pagliaccipiz
487	PITNEY BOWES	pitneybowes
487	ROVER	rover
487	SNOQUALMIE CASINO	snoqualmiecasino
487	WINDERMERE REAL ESTATE	windermere
493	ABERCROMBIE & FITCH	abercrombie
493	CRISTA MINISTRIES	cristamin
493	CUSTOM ORCHARDS	customorch
493	ELMVIEW	elmview
493	MARTHA & MARY REHAB	marthmaryrehab
493	MEAD SCHOOL DISTRICT	meadschl
493	MILLIONAIR CLUB CHARITY	millionairclub
493	PAYLESS SHOE SOURCE	paylessshoe
493	WEST VALLEY SCHOOL DISTRICT	wvalleyschl
502	ADVANCE SERVICES INC	advancesvs
502	COLUMBIA HOSPITALITY	columbiahospitality
502	DISCOUNT TIRE	discounttire
502	MOUNT VERNON SCHOOL DISTRICT	mtvernonschl
502	NORTHSHORE SCHOOL DISTRICT	northshoreschl
502	TOYS 'R' US	toysrus
502	YAKIMA FRUIT AND COLD STORAGE	yakimafruit
509	ANOTHER OPTION	anotheropt
509	EAST VALLEY SCHOOL DISTRICT	eastvalleyschl
509	GREAT AMERICAN GAMING CORP	greatamgaming
509	MANKE LUMBER	mankelumber
509	TRIOS HEALTH	trioshlth
509	WASHINGTON BULB	wabulb
515	AUTOGRILL SPA	autogrill
515	CABELAS	cabelas
515	G2 SECURE	g2secure
515	PREMERA BLUE CROSS	premerablue
519	CASCADE LIVING GROUP	cascadeliving
519	FASTENAL	fastenal
519	GREEN ACRE FARMS INC	greenacres
519	LYNDEN DOOR INC	lyndendoor
519	TOTAL CARE	totalcare
524	HARBORVIEW MEDICAL CENTER	harborviewmed
524	IKEA	ikea
524	KELSO SCHOOL DISTRICT	kelsoschl
524	METROPOLITAN MARKET	metromarket
524	NIKE	nike

Table 4. Rank of Firms by Number of Employed Individuals Associated with Washington Apple Health (Medicaid) Coverage, High to Low

RankEmployerWorksheet Name524REMEDYremedy530COUNTRY MERCANTILEcountrymerc530JACKSONS FOOD STORESjacksonfood530SKAGIT REGIONAL HEALTHskagitreghlth530YUSEN LOGISTICSyusenlog534SWIFT TRANSPORTATIONswifttrans535BIOLIFE PLASMA SERVICESbiolife535MAD ANTHONY'S INCmadanthonys535PRIDE PACKINGpridepack538BRIGHTON ENTERPRISESbrightonent538SECURITY INDUSTRY SPECIALISTS INCsecurityindspcl538SUNRISE SENIOR LIVINGsunrisesrliving538TRI-CITIES COMMUNITY HEALTHtricitiescomhlth538US DEPT OF VETERANS AFFAIRSusdeptva543LINCARElincare543SPOKANE COMMUNITY COLLEGEspokanecommcol543SPOKANE COUNTYspokanecty543VARSITY CONTRACTORSvarsitycontr547EVERETT COMMUNITY COLLEGEeverettcommcol547FROSTY PACKINGfrostypack547KITSAP MENTAL HEALTHkitsapmh
COUNTRY MERCANTILE JACKSONS FOOD STORES JACKSONS FOOD STORES SKAGIT REGIONAL HEALTH Skagitreghlth VUSEN LOGISTICS SWIFT TRANSPORTATION SWIFTTRANSPORTATION SWIFT TRANSPORTATION SWIFT PLASMA SERVICES BIOLIFE PLASMA SERVICES BIOLIFE PLASMA SERVICES MAD ANTHONY'S INC madanthonys PRIDE PACKING PRIDE PACKING SPRIDE PACKING SECURITY INDUSTRY SPECIALISTS INC SECURITY INDUSTRY SPECIALISTS INC SECURITY SUNRISE SENIOR LIVING TRI-CITIES COMMUNITY HEALTH US DEPT OF VETERANS AFFAIRS LINCARE JINCARE SPOKANE COMMUNITY COLLEGE SPOKANE COUNTY SPOKANE COUNTY VARSITY CONTRACTORS VARSITY CONTRACTORS FROSTY PACKING Countrymerc jacksonfood skagitreghlth skagitreghlth skagitreghlth skagitreghlth skagitreghlth skagitreghlth skagitreghlth swifttrans biolife madanthonys pridepack brightonent securityindspcl sunrisesrliving tricitiescomhlth tricitiescomhlth tricitiescomhlth susdeptva lincare spokanecommcol spokanecommcol spokanecty varsitycontr everettcommcol frostypack
530JACKSONS FOOD STORESjacksonfood530SKAGIT REGIONAL HEALTHskagitreghlth530YUSEN LOGISTICSyusenlog534SWIFT TRANSPORTATIONswifttrans535BIOLIFE PLASMA SERVICESbiolife535MAD ANTHONY'S INCmadanthonys535PRIDE PACKINGpridepack538BRIGHTON ENTERPRISESbrightonent538SECURITY INDUSTRY SPECIALISTS INCsecurityindspcl538SUNRISE SENIOR LIVINGsunrisesrliving538TRI-CITIES COMMUNITY HEALTHtricitiescomhlth538US DEPT OF VETERANS AFFAIRSusdeptva543LINCARElincare543SPOKANE COMMUNITY COLLEGEspokanecommcol543SPOKANE COUNTYspokanecty543VARSITY CONTRACTORSvarsitycontr547EVERETT COMMUNITY COLLEGEeverettcommcol547FROSTY PACKINGfrostypack
SKAGIT REGIONAL HEALTH Skagitreghlth YUSEN LOGISTICS YUSEN LOGISTICS SWIFT TRANSPORTATION Swifttrans SMAD ANTHONY'S INC MAD ANTHONY'S INC MAD ANTHONY'S INC MAD ANTHONY SINC MAD ANTHONY MAD ANT
530YUSEN LOGISTICSyusenlog534SWIFT TRANSPORTATIONswifttrans535BIOLIFE PLASMA SERVICESbiolife535MAD ANTHONY'S INCmadanthonys535PRIDE PACKINGpridepack538BRIGHTON ENTERPRISESbrightonent538SECURITY INDUSTRY SPECIALISTS INCsecurityindspcl538SUNRISE SENIOR LIVINGsunrisesrliving538TRI-CITIES COMMUNITY HEALTHtricitiescomhlth538US DEPT OF VETERANS AFFAIRSusdeptva543LINCARElincare543SPOKANE COMMUNITY COLLEGEspokanecommcol543SPOKANE COUNTYspokanecty543VARSITY CONTRACTORSvarsitycontr547EVERETT COMMUNITY COLLEGEeverettcommcol547FROSTY PACKINGfrostypack
534SWIFT TRANSPORTATIONswifttrans535BIOLIFE PLASMA SERVICESbiolife535MAD ANTHONY'S INCmadanthonys535PRIDE PACKINGpridepack538BRIGHTON ENTERPRISESbrightonent538SECURITY INDUSTRY SPECIALISTS INCsecurityindspcl538SUNRISE SENIOR LIVINGsunrisesrliving538TRI-CITIES COMMUNITY HEALTHtricitiescomhlth538US DEPT OF VETERANS AFFAIRSusdeptva543LINCARElincare543SPOKANE COMMUNITY COLLEGEspokanecommcol543SPOKANE COUNTYspokanecty543VARSITY CONTRACTORSvarsitycontr547EVERETT COMMUNITY COLLEGEeverettcommcol547FROSTY PACKINGfrostypack
BIOLIFE PLASMA SERVICES MAD ANTHONY'S INC MAD ANTHONY'S INC MAD ANTHONY'S INC PRIDE PACKING SRIGHTON ENTERPRISES BRIGHTON ENTERPRISES SECURITY INDUSTRY SPECIALISTS INC SECURITY INDUSTRY SECURITY INDUSTRY SECURITY INDUSTRY INDUSTR
535MAD ANTHONY'S INCmadanthonys535PRIDE PACKINGpridepack538BRIGHTON ENTERPRISESbrightonent538SECURITY INDUSTRY SPECIALISTS INCsecurityindspcl538SUNRISE SENIOR LIVINGsunrisesrliving538TRI-CITIES COMMUNITY HEALTHtricitiescomhlth538US DEPT OF VETERANS AFFAIRSusdeptva543LINCARElincare543SPOKANE COMMUNITY COLLEGEspokanecommcol543SPOKANE COUNTYspokanecty543VARSITY CONTRACTORSvarsitycontr547EVERETT COMMUNITY COLLEGEeverettcommcol547FROSTY PACKINGfrostypack
535 PRIDE PACKING 538 BRIGHTON ENTERPRISES 538 SECURITY INDUSTRY SPECIALISTS INC 538 SUNRISE SENIOR LIVING 538 TRI-CITIES COMMUNITY HEALTH 538 US DEPT OF VETERANS AFFAIRS 543 LINCARE 543 SPOKANE COMMUNITY COLLEGE 543 SPOKANE COUNTY 544 VARSITY CONTRACTORS 545 EVERETT COMMUNITY COLLEGE 547 FROSTY PACKING 548 pridepack 549 brightonent 540 securityindspcl 541 securityindspcl 543 sunrisesrliving 544 tricitiescomhlth 545 usdeptva 546 lincare 547 spokanecommcol 548 spokanecommcol 549 varsitycontr 540 everettcommcol 541 frostypack
538BRIGHTON ENTERPRISESbrightonent538SECURITY INDUSTRY SPECIALISTS INCsecurityindspcl538SUNRISE SENIOR LIVINGsunrisesrliving538TRI-CITIES COMMUNITY HEALTHtricitiescomhlth538US DEPT OF VETERANS AFFAIRSusdeptva543LINCARElincare543SPOKANE COMMUNITY COLLEGEspokanecommcol543SPOKANE COUNTYspokanecty543VARSITY CONTRACTORSvarsitycontr547EVERETT COMMUNITY COLLEGEeverettcommcol547FROSTY PACKINGfrostypack
538 SECURITY INDUSTRY SPECIALISTS INC 538 SUNRISE SENIOR LIVING 538 TRI-CITIES COMMUNITY HEALTH 538 US DEPT OF VETERANS AFFAIRS 543 LINCARE 543 SPOKANE COMMUNITY COLLEGE 543 SPOKANE COUNTY 544 VARSITY CONTRACTORS 545 EVERETT COMMUNITY COLLEGE 547 FROSTY PACKING 548 SECURITY INDUSTRY SPECIALISTS INC 549 sunrisesrliving 540 tricitiescomhlth 540 usdeptva 541 lincare 543 spokanecommcol 544 spokanecty 545 varsitycontr 547 everettcommcol 547 frosty PACKING
538 SUNRISE SENIOR LIVING 538 TRI-CITIES COMMUNITY HEALTH tricitiescomhlth 538 US DEPT OF VETERANS AFFAIRS usdeptva 543 LINCARE 543 SPOKANE COMMUNITY COLLEGE spokanecommcol 543 SPOKANE COUNTY spokanecty 543 VARSITY CONTRACTORS varsitycontr 547 EVERETT COMMUNITY COLLEGE everettcommcol 547 FROSTY PACKING
TRI-CITIES COMMUNITY HEALTH 538 US DEPT OF VETERANS AFFAIRS 543 LINCARE 543 SPOKANE COMMUNITY COLLEGE 543 SPOKANE COUNTY 544 VARSITY CONTRACTORS 545 EVERETT COMMUNITY COLLEGE 546 everettcommcol 547 FROSTY PACKING
538US DEPT OF VETERANS AFFAIRSusdeptva543LINCARElincare543SPOKANE COMMUNITY COLLEGEspokanecommcol543SPOKANE COUNTYspokanecty543VARSITY CONTRACTORSvarsitycontr547EVERETT COMMUNITY COLLEGEeverettcommcol547FROSTY PACKINGfrostypack
543 LINCARE 543 SPOKANE COMMUNITY COLLEGE 543 SPOKANE COUNTY 543 VARSITY CONTRACTORS 547 EVERETT COMMUNITY COLLEGE 547 FROSTY PACKING SPOKANE COUNTY 548 spokanecty varsitycontr everettcommcol frostypack
543SPOKANE COMMUNITY COLLEGEspokanecommcol543SPOKANE COUNTYspokanecty543VARSITY CONTRACTORSvarsitycontr547EVERETT COMMUNITY COLLEGEeverettcommcol547FROSTY PACKINGfrostypack
543 SPOKANE COUNTY spokanecty 543 VARSITY CONTRACTORS varsitycontr 547 EVERETT COMMUNITY COLLEGE everettcommcol 547 FROSTY PACKING frostypack
543 VARSITY CONTRACTORS varsitycontr 547 EVERETT COMMUNITY COLLEGE everettcommcol 547 FROSTY PACKING frostypack
547 EVERETT COMMUNITY COLLEGE everettcommcol 547 FROSTY PACKING frostypack
547 FROSTY PACKING frostypack
· · · · · · · · · · · · · · · · · · ·
547 KITSAP MENTAL HEALTH kitsanmh
· ·
547 LABORMAX STAFFING labormax
547 PASCO PROCESSING pascoproc
547 RENT A CENTER rentacenter
547 VALLEY ROZ valleyroz
547 WALLA WALLA SCHOOL DISTRICT wallawallaschi
555 APPLE HOUSE applehouse
555 SERVPRO servpro
557 COLUMBIA BANK columbiabank
557 YAKIMA SPECIALTIES yakimaspec
559 CENTRALIA COLLEGE centraliacol
559 COMPREHENSIVE HEALTHCARE comprehensivehlth
559 PUBLIC STORAGE publicstorage
559 WESTSIDE PIZZA westsidepizza
563 BECU becu
563 CHURCH AND DWIGHT churchdwight
563 GESA CREDIT UNION gesacu
563 KLINE GALLAND klinegal
563 LIFELINE CONNECTIONS lifelineconn
563 REMAX remax
563 RUE 21 rue21
563 UNDERWOOD FRUIT underwoodfruit
563 WASTE MANAGEMENT wastemanage
563 ZUMIEZ INC zumiez
573 DOUBLE DIAMOND dbldiamond
573 MARYSVILLE SCHOOL DISTRICT marysvilleschl
573 OLYMPIC MANAGEMENT COMPANY olympicmgmt
573 PARTY CITY partycity

Table 4. Rank of Firms by Number of Employed Individuals Associated with Washington Apple Health (Medicaid) Coverage, High to Low

Rank	Employer	Worksheet Name
573	PESHASTIN HI-UP	peshastinhiup
573	SKAGIT VALLEY COLLEGE	skagitvalleycol
573 573	TAPANI INC	tapani
573	WASHINGTON FEDERAL	wafed
573 581	AMERICAN EAGLE	
581	EMPLOYMENT SECURITY DEPT	ameagle esd
581	HCSG WEST LLC	hcsgwest
581	NEIGHBORHOOD HOUSE NOOKSACK INDIAN TRIBE	neighborhouse
581		nooksacktrb
581	NORTH STAR RESTAURANTS INC	northstarrest
581	PERCE COUNTY SECURITY	pfchangs
581	PIERCE COUNTY SECURITY	piercecosecurity
589	CHILDREN'S HOME SOCIETY	childrenshome
589	COWICHE GROWERS	cowichegrow
589	ETSY OVERGROOM COM	etsy
589	OVERSTOCK.COM	overstock
589	S & S PETROLEUM INC	sspetrol
589	SANMAR CORPORATION	sanmar
589	T.E.A.M.	team
596	COMFORT KEEPERS	comfortkeep
596	ILANI CASINO	ilani
596	MANSON GROWERS COOPERATIVE	mansongrow
596	MENZIES AVIATION	menziesaviation
596	OCTAPHARMA AG	octapharma
596	PROVAIL	provail
596	ROCKWOOD RETIREMENT COMMUNITIES	rockwoodret
596	UNIVERSAL LANGUAGE	univlang -
604	7 CEDARS CASINO	7cedarscas
604	DAVID'S BRIDAL	davidsbridal
604	MARATHON PETROLEUM	marathonpetrol
607	CONFEDERATED TRIBES	confederatedtribes
607	JAN-PRO CLEANING SYSTEMS	janpro
607	PORT GAMBLE S'KLALLAM	portgamblesklall
607	SELAH SCHOOL DISTRICT	selahschl
607	TRI-CITIES RESIDENTIAL SERVICES	tricitiesres
607	WORLDWIDE FLIGHT SERVICES	worldwideflight
613	AMERICAN WORKFORCE GROUP	amworkforce
613	CASCADE DAFO INC	cascadedafo
613	CHARLIES PRODUCE	charliesprod
613	HERITAGE UNIVERSITY	heritageuniv
613	SKILS'KIN	skilskin
618	BLACK ANGUS	blackangus
618	CHAS HEALTH	chashlth
618	COMPASS HEALTH	compasshlth
618	KELLER WILLIAMS REALTY	kellerwilliams
618	PLANET FITNESS	planetfit
618	TAGGARES FRUIT COMPANY	taggaresfruit
618	TAYLOR FARMS	taylorfarms

Table 4. Rank of Firms by Number of Employed Individuals Associated with Washington Apple Health (Medicaid) Coverage, High to Low

Rank	Employer	Worksheet Name
618	TEXAS ROADHOUSE	texasroadhouse
618	THE CHILDREN'S PLACE	childrensplace
618	TOTAL EMPLOYMENT	totalemp
618	WASHINGTON STATE MIGRANT COUNCIL	wsmc
629	DRAPER VALLEY FARMS	drapervalley
629	EPIC FACILITY ANNIO	epic
629	OUTBACK STEAKHOUSE	outbacksteak
629	RIGHT AT HOME	rightathome
629	THE BARBERS	barbers
629	US DEPT OF AGRICULTURE	usdeptagri
629	VALICOFF FRUIT	valicofffruit
636	AMERICAN MEDICAL RESPONSE INC	amr
636	COLUMBIA BASIN HEALTH	columbiabashlth
636	GOLDEN CORRAL	goldencorral
636	QUINCY FOODS	quincyfoods
636	THE COWLITZ INDIAN TRIBE	cowlitztribe
636	TRAPPERS SUSHI	
636	WIS INTERNATIONAL	trapperssushi wisintl
643	CAPSTONE LOGISTICS	
643	CASCADE CONNECTIONS	capstonelog cascadeconn
643	GATE GOURMET INC	
643	HANNAH MOTORS	gategourmet hannahmotors
643	KYLE MATHISON ORCHARDS	
643	MAR JON LABOR LLC	kylemathisonorch
643	PROSSER SCHOOL DISTRICT	marjonlabor
643	RIVERSIDE CASINO	prosserschl riversidecasino
643	SENSKE	senske
643	THE RAM	
643	UNION GOSPEL MISSION	ram
643	VACASA	uniongospelmission vacasa
643	VALVOLINE	vacasa valvoline
656	RMSI	rmsi
656	SUPERMEX	
658	CARLISLE INTERCONNECT TECHNOLOGIES	supermex carlisleint
658	COCA COLA	cocacola
658	FAMOUS DAVES	famousdaves
658	HIGHLAND FRUIT	highlandfruit
658	MAURICES	maurices
658	MONARCH LANDSCAPING	monarchlandscp
658	QUALFON	qualfon
665	ABERDEEN SCHOOL DISTRICT	aberdeenschl
665	AMTECH LLC	amtech
665	PIEPEL PREMIUM FRUIT	piepelfruit
665	TRUGREEN LAWN CARE	trugreen
665	VALLEY RESIDENTIAL SERVICES	valleyressvc
670	AERO PRECISION	aeroprecision
670	APPLE VALLEY DENTAL	applevlydental
670	HUMANIX	humanix
070	HOWANIA	Humanix

Table 4. Rank of Firms by Number of Employed Individuals Associated with Washington Apple Health (Medicaid) Coverage, High to Low

Rank	Employer	Worksheet Name
670	INLAND IMAGING	inlandimg
670	PEDIATRIC ASSOCIATES	pediatricassoc
670	SHIELDS BAG & PRINTING	sheildsbag
670	SKAGIT HORTICULTURE	skagithort
677	CASCADE GASKET	cascadegasket
677	COMMUNITY INTEGRATED SERVICES	cascadegasket
677	FIRST AMERICAN	firstam
677	MASON GENERAL HOSPITAL	masongenhosp
677	SKILLS INC	skillsinc
677	YAKIMA HERALD REPUBLIC	yakimaherald
683	BATTLE GROUND SCHOOL DISTRICT	battlegroundschl
683	CAR TOYS	cartoys
683	CHS INC	chsinc
683	SAMARITAN HOSPITAL	samaritanhosp
683	TAQUERIA EL RINCONSITO	tagelrinconsito
683	WHATCOM COUNTY	whatcomco
683	WILLOW DRIVE NURSERY	willowdrnurs
690	CRANE & CRANE	cranecrane
690	GYMBOREE	gymboree
690	LIFE INC	lifeinc
690	RESERS FINE FOODS	resers
690	RGIS INVENTORY	rgisinv
690	SHELTON SCHOOL DISTRICT	sheltonschl
690	VA HOSPITAL	vahosp
697	ADVANTAGE RESOURCING	advantageres
697	DOVEX FRUIT COMPANY	dovexfruit
697	HOP JACKS	hopjacks
697	LEARNING CARE GROUP INC	learningcare
697	PIER 1 IMPORTS	pier1imp
697	QUEST DIAGNOSTICS	questdiagnostics
697	SPOKANE PRODUCE	spokaneprod
697	SUNRISE DENTAL	sunrisedental
705	LIVING CARE RETIREMENT COMMUNITY	livcareretire
705	SEATTLE CENTRAL COLLEGE	seattlectrcoll
705	SUNOPTA	sunopta
705	WESTPORT SHIPYARD	westportship
709	ANDERSON HAY & GRAIN CO	andersonhay
709	GONZAGA UNIVERSITY	gonzagau
709	KITSAP TENANT SUPPORT	kitsaptensup
709	NORTHWEST HOSPITAL	nwhosp
709	SUMMIT DRYWALL INC	summitdrywall
714	DEPT OF TRANSPORTATION	depttrans
714	MAID BRIGADE	maidbrigade
714	MAR-JON	marjon
714	PACIFIC MARITIME	pacmaritime
718	ALKI BAKERY	alkibakery
718	EAGLE BEVERAGE	eaglebev
718	ERMC AVIATION SERVICES	ermcaviation

Table 4. Rank of Firms by Number of Employed Individuals Associated with Washington Apple Health (Medicaid) Coverage, High to Low

Rank	Employer	Worksheet Name
718	HERITAGE BANK	
718	HERTZ	heritagebank hertz
718	IMPERIAL PARKING	imperialpark
718	LAKE WASHINGTON SCHOOL DISTRICT	lakewaschl
718	SAMARITAN HEALTHCARE	samaritanhealth
718	TRIPLE B CORPORATION	tripleb
727	ALLSTATE INSURANCE	allstateins
727	FRANZ BAKERY	franzbak
727	HAPPY TERIYAKI	happyteriyaki
727	ROYAL RIDGE FRUIT	royalridgefruit
727	TSA	tsa
727	VAN WELL NURSERY	vanwellnurs
727	YELM SCHOOL DISTRICT	yelmschl
734	ARTHUR J DENHOED INC	denhoed
734	BOISE CASCADE	boisecasc
734	DEPLOY HR	deployhr
734	HOPELINK	hopelink
734	LIFE FORCE SERVICES	lifeforcesvcs
734	LOWER ELWHA KLALLAM TRIBE	lowelwhaklallam
734	MEMORIAL HOSPITAL	memorialhosp
734	PEOPLE FOR PEOPLE	peopleforpeople
734	VALLEY MANUFACTURED HOUSING	valleymanuf
743	CASINO CARIBBEAN	casinocarib
743	CHELAN COUNTY	chelancty
743	JOHN L SCOTT	johnlscott
743	OCEAN BEAUTY SEAFOODS	oceanbeauty
743	OUTDOOR RESEARCH	outdoorres
743	SKOKOMISH INDIAN TRIBE	skokomishtribe
749	ACOSTA SALES & MARKETING	acosta
749	FRESENIUS MEDICAL CARE	freseniusmed
749	INSIGHT GLOBAL	insightglobal
749	LA PETITE ACADEMY	lapetiteacad
749	SELF ESTEEM BRANDS	selfesteembrands
749	STAFFORD HEALTHCARE	staffordhealth
749	TAYLOR ORCHARDS LLC	taylororchards
756	ADAMS COUNTY	addamsco
756	GRAYS HARBOR COLLEGE	graysharbcol
756	PENSKE CORPORATION	penske
756	SNOHOMISH COUNTY	snohomishcty
756	WASHINGTON TRUST BANK	watrustbank
761	ACCOUNT CONTROL TECHNOLOGY INC	acctcontrol
761	AMWAY	amway
761	CASH AMERICA	cashamer
761	CENTRAL KITSAP SCHOOL DISTRICT	ctrkitsapschl
761	CTS LANGUAGE LINK	ctslang
761	DURHAM SCHOOL SERVICES	durhamschlsvcs
761	FARWEST TAXI	farwesttaxi
761	FIRST CHOICE CHILD CARE	firstchoicechildcare
		

Table 4. Rank of Firms by Number of Employed Individuals Associated with Washington Apple Health (Medicaid) Coverage, High to Low

Rank	Employer	Worksheet Name
761	HOLLANDER INVESTMENTS	hollanderinv
761	SCHWEITZER ENGINEERING LABORATORIES	schweitzereng
761	SUMNER SCHOOL DISTRICT	sumnerschl
772	COLUMBIA VALLEY FRUIT	columbiavlyfruit
772	FERNDALE SCHOOL DISTRICT	ferndaleschl
772	FRONTIER BEHAVIORAL HEALTH	fontierbehavhlth
772	HARTLEY PRODUCE	hartleyprod
772	LIBC	libc
772	PACIFIC BUILDING SERVICES	pacificbldgserv
772	STANDARD PARKING	standardpark
772	UWAJIMAYA	uwajimaya
780	C & O NURSERY	conurs
780	CARDINAL HEALTH	cardinalhlth
780 780	COLUMBIA COLSTOR	columbiacolstor
780	K-L MANUFACTURING CO INC	klmanufact
780 780	MACRINA BAKERY	macrina
780 780	THE ROCK	rock
786	ADVENTURER LP	adventurer
786	CONCERNED CITIZENS	concernedcit
786	GENSCO INC	
786	GREAT FLOORS	gensco greatfloors
786	INNOVATIVE SERVICES	innovsvcs
786	LOURDES HEALTH NETWORK	lourdeshlthnet
786	OPPORTUNITY COUNCIL	
786	REAL FOODS	opportunitycouncil realfoods
786	SHORELINE SCHOOL DISTRICT	shorelineschl
786	TRIUMPH TREATMENT	triumphtx
786	WEYERHAEUSER COMPANY LIMITED	weyerhauser
797	CAMERON NURSERY	cameronnurs
797	ENGIE NORTH AMERICA	engie
797	JOHN I HAAS INC	johnihaas
797	KOKUA	kokua
797	METRO PCS	metropcs
797	MOLINA HEALTHCARE	molinahlth
797	RADER FARMS	raderfarms
797	UPPER SKAGIT INDIAN TRIBE	upperskagittrb
805	12 TRIBES CASINO	12tribes
805	ALLIED BARTON SECURITY	alliedbarton
805	ANGEL OF THE WINDS	angelwinds
805	CITY OF YAKIMA	cityyakima
805	EXTENDED STAY AMERICA	extendedstay
805	GREATER LAKES MENTAL HEALTH	greaterlakesmh
805	JANICKI INDUSTRIES	janickiind
805	MC CAIN FOODS	mccainfoods
805	MMP ORCHARDS	mmporch
805	PORT OF SEATTLE	portseattle
805	RIGHT AT SCHOOL	rightatschool
805	SEATTLE HOUSING AUTHORITY	seattlehousingauth
000	CEATTLE HOUSING AUTHORITT	Scattionousingautif

Table 4. Rank of Firms by Number of Employed Individuals Associated with Washington Apple Health (Medicaid) Coverage, High to Low

Rank	Employer	Worksheet Name
817	CARDINAL GLASS	cardglass
817	DOUGLAS AG SERVICES	douglasag
817	FOSS HOME	fosshome
817	MACAU CASINO	macaucas
817	MAVERICK	maverick
817	RELIABLE ENTERPRISES	reliableent
817	REPUBLIC PARKING	republicpark
817	SENECA FOODS	seneca
817	THE DOCTORS CLINIC	doctorsclin
826	CASHMERE VALLEY BANK	cashmerevlybank
826	COLUMBIA BASIN HOSPITAL	columbiabasinhosp
826	DEER PARK SCHOOL DISTRICT	deerparkschl
826	ENFIELD FARMS INC	enfieldfarms
826	GARDEN VILLAGE	gardenvillage
826	HANSEN ADMINISTRATIVE SERVICES	hansenadmin
826	HARVEST FOODS	harvestfoods
826	HOLLAND AMERICA LINE	hollandamline
826	MID-VALLEY HOSPITAL	midvlyhosp
826	SCENTSY	scentsy
826	TRANS OCEAN PRODUCTS	transocean
837	CAMAS SCHOOL DISRICT	camasschl
837	GCA SERVICES GROUP	gcasvcsgrp
837	OASIS	oasis
837	ODDFELLOWS	oddfellows
837	SENIOR HELPERS	seniorhelpers
842	BATES TECHNICAL COLLEGE	batestech
842	COLDWELL BANKER	coldwellbanker
842	FANCY NAILS	fancynails
842	ISLAND HOSPITAL	islandhosp
842	K & D SERVICES	kdserv
842	SYNERGY HOME CARE	synergy
842	WASHOUGAL SCHOOL DISTRICT	washougalschl
849	SILVER DOLLAR CASINO	silverdollarcas
850	ATKINSON STAFFING	atkinsonstaff
850	CENTRAL WASHINGTON AG SERVICES	ctrwaagserv
850	EMERALD CARE	emeraldcare
850	ORANGE CAB	orangecab
850	WILLAMETTE DENTAL	willamettedental
850	YAKIMA VALLEY SCHOOL DISTRICT	yakimavlyschl
856	LOOMIS	loomis
856	SCAFCO CORPORATION	scafco
856	WAFERTECH	wafertech
856	WALT'S WHOLESALE MEATS	waltswholemeats
860	MAKSU INC	maksu
860	MARY'S PLACE	marysplace
860	ROWE FARMS	rowefarms
860	WEE CARE DAY CARE	weecare
864	CAMBRIDGE MANAGEMENT	cambridgemgmt

Table 4. Rank of Firms by Number of Employed Individuals Associated with Washington Apple Health (Medicaid) Coverage, High to Low

Rank	Employer	Worksheet Name
864	LAKE STEVENS SCHOOL DISTRICT	lakesteventsschl
864	NUMERICA CREDIT UNION	numerica
864	RURAL RESOURCES	ruralres
864	US AIR FORCE	usairforce
869	BRIGHT NOW DENTAL	brightnowdent
869	BROADWAY CAB	broadwaycab
869	CASCADE WINDOWS	cascasewind
869	CASCADIAN BUILDING	cascadianbldg
869	CBHA	cbha
869	LIBERTY DAIRY	libertydairy
869	MERCER CANYON	mercercanyon
876	AMERISTAR MEATS INC	ameristarmeats
876	FRITO-LAY	fritolay
876	YORK BUILDING SERVICES	yorkbldgsvc
879	ABOVE THE DIRT	abovedirt
879	CASCADE VIEW FRUIT	cascadeviewfruit
879	RALPHS GREENHOUSE	ralphsgreenh
882	TACOMA RESCUE MISSION	tacomarescmis
882	VEOLIA TRANSPORTATION	veoliatransp
882	XPO LOGISTICS	xpologistics
885	CAREER PATH SERVICES	careerpathsvcs
885	COUNTRY MORNING FARMS	countrymornfarm
885	FIRST BAPTIST CHURCH	firstbaptist
885	GENIE MANUFACTURING	geniemanuf
889	ALTA FOREST PRODUCTS	altaforest
889	AMERICAN AIRLINES	amair
889	AMERICAN HEALTH CARE	amhlthcare
889	SHARON CARE CENTER	sharoncare
893	COLUMBIA WELLNESS	columbiawellness
893	FARWEST STEEL	farweststeel
893	MAGIC METALS	magicmetals
893	ROTSCHY INC	rotschy
897	WAVE BROADBAND	wavebroadband
898	BLUE CROSS BLUE SHIELD ASSOCIATION	bluecrossshield
898	COMMUNITY ACTION	communityaction
900	EQUITY RESIDENTIAL	•
900	MOSES LAKE COMMUNITY	equityresdntl moseslakecomm
902	SELCO TORAY COMPOSITES	selco
902	TORAY COMPOSITES	toraycomp
904	DISH NETWORK	dishnetwork
905	PRAIRIE ELECTRIC	prairieelec
905	QUALITY FLOORS	qualityfloors
905	SUNDQUIST FRUIT	sundquistfruit
908	EASTSIDE FOR HIRE	eastsidehire
908	PARR LUMBER	parrlumber
908	SAFE TRANSPORTATION	safetransport

Aggregate Table

Washington State Rollup

January and April 2021

0. WASHINGTON STATE ROLL-UP

Clients and non-clients with dependents with Washington Apple Health coverage, by type of coverage

Associated Washington Apple Health (Medicaid) clients and estimated medical and mental health expenditures PREPARED BY: DSHS Research and Data Analysis Division, October 2021

Employed Medicaid clients and their Medicaid-covered dependents

	January 2021	April 2021
Number of Employed Clients	245,377	253,914
Number Employed 0-91 Days with Firm	8,090	10,371
Number Employed 92-365 Days with Firm	41,426	43,699
Number Employed 366+ Days with Firm	195,861	199,844
Associated Medicaid Clients	471,958	485,800
Family Medical/Pregnant Women	45,407	46,086
Children's Medical and SCHIP	208,002	213,256
New Adult	208,371	216,204
Persons with Disabilities	8,308	8,246
Other Coverage	1,870	2,008
Monthly Medical and MH Expenditures - All Funds	\$146,516,082	\$150,883,393
General Fund-Federal	\$113,018,977	\$116,689,440
General Fund-State and Other Sources	\$33,497,105	\$34,193,954

Non-client individuals with dependents with Medicaid coverage

	January 2021	April 2021
Number of Employed Non-Clients	138,625	138,245
Number Employed 0-91 Days with Firm	1,145	1,768
Number Employed 92-365 Days with Firm	8,010	7,829
Number Employed 366+ Days with Firm	129,470	128,648
Associated Medicaid Clients	252,146	251,974
Family Medical/Pregnant Women	3,093	2,928
Children's Medical and SCHIP	237,106	235,789
New Adult	10,972	12,310
Persons with Disabilities	605	587
Other Coverage	370	360
Monthly Medical and MH Expenditures - All Funds	\$49,761,030	\$49,954,184
General Fund-Federal	\$27,901,158	\$28,222,766
General Fund-State and Other Sources	\$21,859,872	\$21,731,418

TOTAL

	January 2021	April 2021
Number of Employed Clients/Non-Clients	384,002	392,159
Number Employed 0-91 Days with Firm	9,235	12,139
Number Employed 92-365 Days with Firm	49,436	51,528
Number Employed 366+ Days with Firm	325,331	328,492
Associated Medicaid Clients	724,104	737,774
Family Medical/Pregnant Women	48,500	49,014
Children's Medical and SCHIP	445,108	449,045
New Adult	219,343	228,514
Persons with Disabilities	8,913	8,833
Other Coverage	2,240	2,368
Monthly Medical and MH Expenditures - All Funds	\$196,277,112	\$200,837,577
General Fund-Federal	\$140,920,135	\$144,912,206
General Fund-State and Other Sources	\$55,356,977	\$55,925,371

1. WAL-MART STORES INC

Clients and non-clients with dependents with Washington Apple Health coverage, by type of coverage

Associated Washington Apple Health (Medicaid) clients and estimated medical and mental health expenditures PREPARED BY: DSHS Research and Data Analysis Division, October 2021

Employed Medicaid clients and their Medicaid-covered dependents

	January 2021	April 2021
Number of Employed Clients	3,269	3,427
Number Employed 0-91 Days with Firm	176	168
Number Employed 92-365 Days with Firm	807	893
Number Employed 366+ Days with Firm	2,286	2,366
Associated Medicaid Clients	6,072	6,140
Family Medical/Pregnant Women	545	556
Children's Medical and SCHIP	2,866	2,837
New Adult	2,459	2,534
Persons with Disabilities	189	200
Other Coverage	13	13
Monthly Medical and MH Expenditures - All Funds	\$1,855,809	\$1,891,154
General Fund-Federal	\$1,398,042	\$1,430,126
General Fund-State and Other Sources	\$457,766	\$461,029

Non-client individuals with dependents with Medicaid coverage

	January 2021	April 2021
Number of Employed Non-Clients	1,221	1,201
Number Employed 0-91 Days with Firm	10	6
Number Employed 92-365 Days with Firm	72	66
Number Employed 366+ Days with Firm	1,139	1,129
Associated Medicaid Clients	2,021	1,993
Family Medical/Pregnant Women	29	24
Children's Medical and SCHIP	1,838	1,806
New Adult	136	146
Persons with Disabilities	11	11
Other Coverage	7	6
Monthly Medical and MH Expenditures - All Funds	\$414,586	\$410,206
General Fund-Federal	\$240,081	\$239,810
General Fund-State and Other Sources	\$174,505	\$170,396

TOTAL

	January 2021	April 2021
Number of Employed Clients/Non-Clients	4,490	4,628
Number Employed 0-91 Days with Firm	186	174
Number Employed 92-365 Days with Firm	879	959
Number Employed 366+ Days with Firm	3,425	3,495
Associated Medicaid Clients	8,093	8,133
Family Medical/Pregnant Women	574	580
Children's Medical and SCHIP	4,704	4,643
New Adult	2,595	2,680
Persons with Disabilities	200	211
Other Coverage	20	19
Monthly Medical and MH Expenditures - All Funds	\$2,270,394	\$2,301,360
General Fund-Federal	\$1,638,124	\$1,669,935
General Fund-State and Other Sources	\$632,271	\$631,425

2. CERBERUS CAPITAL MANAGEMENT

Clients and non-clients with dependents with Washington Apple Health coverage, by type of coverage

Associated Washington Apple Health (Medicaid) clients and estimated medical and mental health expenditures PREPARED BY: DSHS Research and Data Analysis Division, October 2021

Employed Medicaid clients and their Medicaid-covered dependents

	January 2021	April 2021
Number of Employed Clients	2,865	2,993
Number Employed 0-91 Days with Firm	99	85
Number Employed 92-365 Days with Firm	657	570
Number Employed 366+ Days with Firm	2,109	2,338
Associated Medicaid Clients	4,417	4,614
Family Medical/Pregnant Women	419	436
Children's Medical and SCHIP	1,717	1,795
New Adult	1,929	2,022
Persons with Disabilities	348	356
Other Coverage	4	5
Monthly Medical and MH Expenditures - All Funds	\$1,473,026	\$1,535,290
General Fund-Federal	\$1,105,573	\$1,154,466
General Fund-State and Other Sources	\$367,453	\$380,824

Non-client individuals with dependents with Medicaid coverage

	January 2021	April 2021
Number of Employed Non-Clients	907	889
Number Employed 0-91 Days with Firm	3	7
Number Employed 92-365 Days with Firm	54	29
Number Employed 366+ Days with Firm	850	853
Associated Medicaid Clients	1,443	1,416
Family Medical/Pregnant Women	19	15
Children's Medical and SCHIP	1,365	1,330
New Adult	51	62
Persons with Disabilities	6	6
Other Coverage	2	3
Monthly Medical and MH Expenditures - All Funds	\$284,733	\$281,375
General Fund-Federal	\$156,744	\$156,975
General Fund-State and Other Sources	\$127,988	\$124,400

TOTAL

	January 2021	April 2021
Number of Employed Clients/Non-Clients	3,772	3,882
Number Employed 0-91 Days with Firm	102	92
Number Employed 92-365 Days with Firm	711	599
Number Employed 366+ Days with Firm	2,959	3,191
Associated Medicaid Clients	5,860	6,030
Family Medical/Pregnant Women	438	451
Children's Medical and SCHIP	3,082	3,125
New Adult	1,980	2,084
Persons with Disabilities	354	362
Other Coverage	6	8
Monthly Medical and MH Expenditures - All Funds	\$1,757,759	\$1,816,665
General Fund-Federal	\$1,262,318	\$1,311,441
General Fund-State and Other Sources	\$495,441	\$505,224

3. MCDONALDS CORPORATION

Clients and non-clients with dependents with Washington Apple Health coverage, by type of coverage Associated Washington Apple Health (Medicaid) clients and estimated medical and mental health expenditures PREPARED BY: DSHS Research and Data Analysis Division, October 2021

Employed Medicaid clients and their Medicaid-covered dependents

	January 2021	April 2021
Number of Employed Clients	2,590	2,689
Number Employed 0-91 Days with Firm	92	100
Number Employed 92-365 Days with Firm	430	488
Number Employed 366+ Days with Firm	2,068	2,101
Associated Medicaid Clients	3,232	3,190
Family Medical/Pregnant Women	277	301
Children's Medical and SCHIP	1,355	1,323
New Adult	1,483	1,452
Persons with Disabilities	112	108
Other Coverage	5	6
Monthly Medical and MH Expenditures - All Funds	\$1,037,774	\$1,026,999
General Fund-Federal	\$801,923	\$790,459
General Fund-State and Other Sources	\$235,851	\$236,540

Non-client individuals with dependents with Medicaid coverage

	January 2021	April 2021
Number of Employed Non-Clients	876	863
Number Employed 0-91 Days with Firm	7	4
Number Employed 92-365 Days with Firm	50	40
Number Employed 366+ Days with Firm	819	819
Associated Medicaid Clients	1,336	1,309
Family Medical/Pregnant Women	9	4
Children's Medical and SCHIP	1,291	1,257
New Adult	36	48
Persons with Disabilities	0	0
Other Coverage	0	0
Monthly Medical and MH Expenditures - All Funds	\$254,561	\$251,026
General Fund-Federal	\$136,133	\$136,362
General Fund-State and Other Sources	\$118,427	\$114,664

TOTAL

	January 2021	April 2021
Number of Employed Clients/Non-Clients	3,466	3,552
Number Employed 0-91 Days with Firm	99	104
Number Employed 92-365 Days with Firm	480	528
Number Employed 366+ Days with Firm	2,887	2,920
Associated Medicaid Clients	4,568	4,499
Family Medical/Pregnant Women	286	305
Children's Medical and SCHIP	2,646	2,580
New Adult	1,519	1,500
Persons with Disabilities	112	108
Other Coverage	5	6
Monthly Medical and MH Expenditures - All Funds	\$1,292,334	\$1,278,025
General Fund-Federal	\$938,056	\$926,821
General Fund-State and Other Sources	\$354,278	\$351,204

4. THE KROGER CO

Clients and non-clients with dependents with Washington Apple Health coverage, by type of coverage

Associated Washington Apple Health (Medicaid) clients and estimated medical and mental health expenditures PREPARED BY: DSHS Research and Data Analysis Division, October 2021

Employed Medicaid clients and their Medicaid-covered dependents

	January 2021	April 2021
Number of Employed Clients	2,186	2,301
Number Employed 0-91 Days with Firm	97	69
Number Employed 92-365 Days with Firm	560	593
Number Employed 366+ Days with Firm	1,529	1,639
Associated Medicaid Clients	3,518	3,697
Family Medical/Pregnant Women	312	335
Children's Medical and SCHIP	1,443	1,508
New Adult	1,578	1,665
Persons with Disabilities	181	184
Other Coverage	4	5
Monthly Medical and MH Expenditures - All Funds	\$1,139,232	\$1,199,538
General Fund-Federal	\$871,541	\$918,348
General Fund-State and Other Sources	\$267,691	\$281,190

Non-client individuals with dependents with Medicaid coverage

	January 2021	April 2021
Number of Employed Non-Clients	642	630
Number Employed 0-91 Days with Firm	3	4
Number Employed 92-365 Days with Firm	29	30
Number Employed 366+ Days with Firm	610	596
Associated Medicaid Clients	1,044	1,022
Family Medical/Pregnant Women	15	12
Children's Medical and SCHIP	978	958
New Adult	42	43
Persons with Disabilities	7	7
Other Coverage	2	2
Monthly Medical and MH Expenditures - All Funds	\$209,146	\$204,555
General Fund-Federal	\$116,579	\$114,199
General Fund-State and Other Sources	\$92,568	\$90,356

TOTAL

	January 2021	April 2021
Number of Employed Clients/Non-Clients	2,828	2,931
Number Employed 0-91 Days with Firm	100	73
Number Employed 92-365 Days with Firm	589	623
Number Employed 366+ Days with Firm	2,139	2,235
Associated Medicaid Clients	4,562	4,719
Family Medical/Pregnant Women	327	347
Children's Medical and SCHIP	2,421	2,466
New Adult	1,620	1,708
Persons with Disabilities	188	191
Other Coverage	6	7
Monthly Medical and MH Expenditures - All Funds	\$1,348,378	\$1,404,093
General Fund-Federal	\$988,119	\$1,032,547
General Fund-State and Other Sources	\$360,259	\$371,546

5. AMAZON

Clients and non-clients with dependents with Washington Apple Health coverage, by type of coverage

Associated Washington Apple Health (Medicaid) clients and estimated medical and mental health expenditures PREPARED BY: DSHS Research and Data Analysis Division, October 2021

Employed Medicaid clients and their Medicaid-covered dependents

	January 2021	April 2021
Number of Employed Clients	2,036	2,166
Number Employed 0-91 Days with Firm	216	106
Number Employed 92-365 Days with Firm	880	1,021
Number Employed 366+ Days with Firm	940	1,039
Associated Medicaid Clients	4,075	4,348
Family Medical/Pregnant Women	585	577
Children's Medical and SCHIP	1,931	2,072
New Adult	1,470	1,600
Persons with Disabilities	77	84
Other Coverage	12	15
Monthly Medical and MH Expenditures - All Funds	\$1,245,211	\$1,324,667
General Fund-Federal	\$903,201	\$967,700
General Fund-State and Other Sources	\$342,010	\$356,967

Non-client individuals with dependents with Medicaid coverage

	January 2021	April 2021
Number of Employed Non-Clients	552	575
Number Employed 0-91 Days with Firm	30	17
Number Employed 92-365 Days with Firm	153	169
Number Employed 366+ Days with Firm	369	389
Associated Medicaid Clients	1,006	1,039
Family Medical/Pregnant Women	25	25
Children's Medical and SCHIP	942	973
New Adult	38	39
Persons with Disabilities	1	2
Other Coverage	0	0
Monthly Medical and MH Expenditures - All Funds	\$199,449	\$206,423
General Fund-Federal	\$108,576	\$112,307
General Fund-State and Other Sources	\$90,873	\$94,117

TOTAL

	January 2021	April 2021
Number of Employed Clients/Non-Clients	2,588	2,741
Number Employed 0-91 Days with Firm	246	123
Number Employed 92-365 Days with Firm	1,033	1,190
Number Employed 366+ Days with Firm	1,309	1,428
Associated Medicaid Clients	5,081	5,387
Family Medical/Pregnant Women	610	602
Children's Medical and SCHIP	2,873	3,045
New Adult	1,508	1,639
Persons with Disabilities	78	86
Other Coverage	12	15
Monthly Medical and MH Expenditures - All Funds	\$1,444,660	\$1,531,090
General Fund-Federal	\$1,011,777	\$1,080,006
General Fund-State and Other Sources	\$432,883	\$451,084

DATA SOURCES: This report is based on the analysis of Automated Client Eligibility System (ACES) employer name data linked to ProviderOne eligibility data. ACES employer name information does not permit the identification of separately owned franchises operating under the same business name. The employer name information used in this report is self-reported; it is not a required element of the application for public assistance and is not independently verified by DSHS.

6. YUM! BRANDS INC

Clients and non-clients with dependents with Washington Apple Health coverage, by type of coverage

Associated Washington Apple Health (Medicaid) clients and estimated medical and mental health expenditures PREPARED BY: DSHS Research and Data Analysis Division, October 2021

Employed Medicaid clients and their Medicaid-covered dependents

	January 2021	April 2021
Number of Employed Clients	1,485	1,535
Number Employed 0-91 Days with Firm	55	71
Number Employed 92-365 Days with Firm	287	299
Number Employed 366+ Days with Firm	1,143	1,165
Associated Medicaid Clients	1,985	2,037
Family Medical/Pregnant Women	177	170
Children's Medical and SCHIP	772	802
New Adult	986	1,019
Persons with Disabilities	44	41
Other Coverage	6	5
Monthly Medical and MH Expenditures - All Funds	\$643,373	\$656,416
General Fund-Federal	\$509,964	\$522,751
General Fund-State and Other Sources	\$133,410	\$133,665

Non-client individuals with dependents with Medicaid coverage

	January 2021	April 2021
Number of Employed Non-Clients	396	395
Number Employed 0-91 Days with Firm	6	5
Number Employed 92-365 Days with Firm	17	15
Number Employed 366+ Days with Firm	373	375
Associated Medicaid Clients	607	604
Family Medical/Pregnant Women	4	4
Children's Medical and SCHIP	584	583
New Adult	18	15
Persons with Disabilities	1	2
Other Coverage	0	0
Monthly Medical and MH Expenditures - All Funds	\$116,703	\$115,810
General Fund-Federal	\$63,100	\$62,019
General Fund-State and Other Sources	\$53,604	\$53,791

TOTAL

	January 2021	April 2021
Number of Employed Clients/Non-Clients	1,881	1,930
Number Employed 0-91 Days with Firm	61	76
Number Employed 92-365 Days with Firm	304	314
Number Employed 366+ Days with Firm	1,516	1,540
Associated Medicaid Clients	2,592	2,641
Family Medical/Pregnant Women	181	174
Children's Medical and SCHIP	1,356	1,385
New Adult	1,004	1,034
Persons with Disabilities	45	43
Other Coverage	6	5
Monthly Medical and MH Expenditures - All Funds	\$760,077	\$772,226
General Fund-Federal	\$573,063	\$584,770
General Fund-State and Other Sources	\$187,013	\$187,456

7. PUBLIC PARTNERSHIPS LLC

Clients and non-clients with dependents with Washington Apple Health coverage, by type of coverage Associated Washington Apple Health (Medicaid) clients and estimated medical and mental health expenditures PREPARED BY: DSHS Research and Data Analysis Division, October 2021

Employed Medicaid clients and their Medicaid-covered dependents

	January 2021	April 2021
Number of Employed Clients	1,216	1,267
Number Employed 0-91 Days with Firm	18	24
Number Employed 92-365 Days with Firm	182	168
Number Employed 366+ Days with Firm	1,016	1,075
Associated Medicaid Clients	2,648	2,738
Family Medical/Pregnant Women	235	235
Children's Medical and SCHIP	1,337	1,365
New Adult	1,015	1,073
Persons with Disabilities	34	37
Other Coverage	27	28
Monthly Medical and MH Expenditures - All Funds	\$783,439	\$814,598
General Fund-Federal	\$584,164	\$610,911
General Fund-State and Other Sources	\$199,275	\$203,687

Non-client individuals with dependents with Medicaid coverage

	January 2021	April 2021
Number of Employed Non-Clients	289	276
Number Employed 0-91 Days with Firm	2	3
Number Employed 92-365 Days with Firm	17	15
Number Employed 366+ Days with Firm	270	258
Associated Medicaid Clients	417	397
Family Medical/Pregnant Women	7	6
Children's Medical and SCHIP	354	335
New Adult	48	48
Persons with Disabilities	2	2
Other Coverage	6	6
Monthly Medical and MH Expenditures - All Funds	\$90,594	\$86,625
General Fund-Federal	\$54,577	\$52,600
General Fund-State and Other Sources	\$36,017	\$34,025

TOTAL

	January 2021	April 2021
Number of Employed Clients/Non-Clients	1,505	1,543
Number Employed 0-91 Days with Firm	20	27
Number Employed 92-365 Days with Firm	199	183
Number Employed 366+ Days with Firm	1,286	1,333
Associated Medicaid Clients	3,065	3,135
Family Medical/Pregnant Women	242	241
Children's Medical and SCHIP	1,691	1,700
New Adult	1,063	1,121
Persons with Disabilities	36	39
Other Coverage	33	34
Monthly Medical and MH Expenditures - All Funds	\$874,033	\$901,223
General Fund-Federal	\$638,741	\$663,511
General Fund-State and Other Sources	\$235,292	\$237,712

DATA SOURCES: This report is based on the analysis of Automated Client Eligibility System (ACES) employer name data linked to ProviderOne eligibility data. ACES employer name information does not permit the identification of separately owned franchises operating under the same business name. The employer name information used in this report is self-reported; it is not a required element of the application for public assistance and is not independently verified by DSHS.

8. DOLLAR TREE STORES INC

Clients and non-clients with dependents with Washington Apple Health coverage, by type of coverage

Associated Washington Apple Health (Medicaid) clients and estimated medical and mental health expenditures PREPARED BY: DSHS Research and Data Analysis Division, October 2021

Employed Medicaid clients and their Medicaid-covered dependents

	January 2021	April 2021
Number of Employed Clients	1,086	1,111
Number Employed 0-91 Days with Firm	79	41
Number Employed 92-365 Days with Firm	247	309
Number Employed 366+ Days with Firm	760	761
Associated Medicaid Clients	1,710	1,715
Family Medical/Pregnant Women	209	214
Children's Medical and SCHIP	656	667
New Adult	801	790
Persons with Disabilities	40	41
Other Coverage	4	3
Monthly Medical and MH Expenditures - All Funds	\$558,207	\$558,615
General Fund-Federal	\$432,197	\$430,391
General Fund-State and Other Sources	\$126,010	\$128,224

Non-client individuals with dependents with Medicaid coverage

	January 2021	April 2021
Number of Employed Non-Clients	130	121
Number Employed 0-91 Days with Firm	2	0
Number Employed 92-365 Days with Firm	12	9
Number Employed 366+ Days with Firm	116	112
Associated Medicaid Clients	172	168
Family Medical/Pregnant Women	6	3
Children's Medical and SCHIP	156	155
New Adult	9	9
Persons with Disabilities	1	0
Other Coverage	0	1
Monthly Medical and MH Expenditures - All Funds	\$35,823	\$33,944
General Fund-Federal	\$20,183	\$19,265
General Fund-State and Other Sources	\$15,640	\$14,679

TOTAL

	January 2021	April 2021
Number of Employed Clients/Non-Clients	1,216	1,232
Number Employed 0-91 Days with Firm	81	41
Number Employed 92-365 Days with Firm	259	318
Number Employed 366+ Days with Firm	876	873
Associated Medicaid Clients	1,882	1,883
Family Medical/Pregnant Women	215	217
Children's Medical and SCHIP	812	822
New Adult	810	799
Persons with Disabilities	41	41
Other Coverage	4	4
Monthly Medical and MH Expenditures - All Funds	\$594,030	\$592,559
General Fund-Federal	\$452,380	\$449,656
General Fund-State and Other Sources	\$141,650	\$142,903

9. UBER INC

Clients and non-clients with dependents with Washington Apple Health coverage, by type of coverage

Associated Washington Apple Health (Medicaid) clients and estimated medical and mental health expenditures PREPARED BY: DSHS Research and Data Analysis Division, October 2021

Employed Medicaid clients and their Medicaid-covered dependents

	January 2021	April 2021
Number of Employed Clients	1,017	1,011
Number Employed 0-91 Days with Firm	48	42
Number Employed 92-365 Days with Firm	207	277
Number Employed 366+ Days with Firm	762	692
Associated Medicaid Clients	2,414	2,334
Family Medical/Pregnant Women	213	225
Children's Medical and SCHIP	1,158	1,109
New Adult	1,016	973
Persons with Disabilities	19	18
Other Coverage	8	9
Monthly Medical and MH Expenditures - All Funds	\$723,856	\$702,317
General Fund-Federal	\$555,730	\$536,662
General Fund-State and Other Sources	\$168,127	\$165,655

Non-client individuals with dependents with Medicaid coverage

	January 2021	April 2021
Number of Employed Non-Clients	189	190
Number Employed 0-91 Days with Firm	6	10
Number Employed 92-365 Days with Firm	27	30
Number Employed 366+ Days with Firm	156	150
Associated Medicaid Clients	332	337
Family Medical/Pregnant Women	10	6
Children's Medical and SCHIP	287	291
New Adult	32	37
Persons with Disabilities	3	3
Other Coverage	0	0
Monthly Medical and MH Expenditures - All Funds	\$71,714	\$72,810
General Fund-Federal	\$41,917	\$43,451
General Fund-State and Other Sources	\$29,797	\$29,359

TOTAL

	January 2021	April 2021
Number of Employed Clients/Non-Clients	1,206	1,201
Number Employed 0-91 Days with Firm	54	52
Number Employed 92-365 Days with Firm	234	307
Number Employed 366+ Days with Firm	918	842
Associated Medicaid Clients	2,746	2,671
Family Medical/Pregnant Women	223	231
Children's Medical and SCHIP	1,445	1,400
New Adult	1,048	1,010
Persons with Disabilities	22	21
Other Coverage	8	9
Monthly Medical and MH Expenditures - All Funds	\$795,570	\$775,127
General Fund-Federal	\$597,647	\$580,112
General Fund-State and Other Sources	\$197,923	\$195,014

10. THE HOME DEPOT

Clients and non-clients with dependents with Washington Apple Health coverage, by type of coverage

Associated Washington Apple Health (Medicaid) clients and estimated medical and mental health expenditures PREPARED BY: DSHS Research and Data Analysis Division, October 2021

Employed Medicaid clients and their Medicaid-covered dependents

	January 2021	April 2021
Number of Employed Clients	868	898
Number Employed 0-91 Days with Firm	23	45
Number Employed 92-365 Days with Firm	239	191
Number Employed 366+ Days with Firm	606	662
Associated Medicaid Clients	1,392	1,419
Family Medical/Pregnant Women	121	128
Children's Medical and SCHIP	508	521
New Adult	696	703
Persons with Disabilities	65	65
Other Coverage	2	2
Monthly Medical and MH Expenditures - All Funds	\$462,505	\$469,911
General Fund-Federal	\$364,404	\$369,447
General Fund-State and Other Sources	\$98,101	\$100,464

Non-client individuals with dependents with Medicaid coverage

	January 2021	April 2021
Number of Employed Non-Clients	304	298
Number Employed 0-91 Days with Firm	2	2
Number Employed 92-365 Days with Firm	20	14
Number Employed 366+ Days with Firm	282	282
Associated Medicaid Clients	490	472
Family Medical/Pregnant Women	11	10
Children's Medical and SCHIP	457	436
New Adult	20	24
Persons with Disabilities	1	1
Other Coverage	1	1
Monthly Medical and MH Expenditures - All Funds	\$97,920	\$95,222
General Fund-Federal	\$54,675	\$53,955
General Fund-State and Other Sources	\$43,245	\$41,267

TOTAL

	January 2021	April 2021
Number of Employed Clients/Non-Clients	1,172	1,196
Number Employed 0-91 Days with Firm	25	47
Number Employed 92-365 Days with Firm	259	205
Number Employed 366+ Days with Firm	888	944
Associated Medicaid Clients	1,882	1,891
Family Medical/Pregnant Women	132	138
Children's Medical and SCHIP	965	957
New Adult	716	727
Persons with Disabilities	66	66
Other Coverage	3	3
Monthly Medical and MH Expenditures - All Funds	\$560,426	\$565,133
General Fund-Federal	\$419,080	\$423,402
General Fund-State and Other Sources	\$141,346	\$141,731

DATA SOURCES: This report is based on the analysis of Automated Client Eligibility System (ACES) employer name data linked to ProviderOne eligibility data. ACES employer name information does not permit the identification of separately owned franchises operating under the same business name. The employer name information used in this report is self-reported; it is not a required element of the application for public assistance and is not independently verified by DSHS.

11. GOODWILL INDUSTRIES INTERNATIONAL

Clients and non-clients with dependents with Washington Apple Health coverage, by type of coverage Associated Washington Apple Health (Medicaid) clients and estimated medical and mental health expenditures PREPARED BY: DSHS Research and Data Analysis Division, October 2021

Employed Medicaid clients and their Medicaid-covered dependents

	January 2021	April 2021
Number of Employed Clients	866	907
Number Employed 0-91 Days with Firm	28	45
Number Employed 92-365 Days with Firm	165	195
Number Employed 366+ Days with Firm	673	667
Associated Medicaid Clients	1,527	1,610
Family Medical/Pregnant Women	102	122
Children's Medical and SCHIP	612	643
New Adult	630	662
Persons with Disabilities	173	172
Other Coverage	10	11
Monthly Medical and MH Expenditures - All Funds	\$515,547	\$541,848
General Fund-Federal	\$377,802	\$397,016
General Fund-State and Other Sources	\$137,746	\$144,832

Non-client individuals with dependents with Medicaid coverage

	January 2021	April 2021
Number of Employed Non-Clients	252	241
Number Employed 0-91 Days with Firm	4	2
Number Employed 92-365 Days with Firm	17	23
Number Employed 366+ Days with Firm	231	216
Associated Medicaid Clients	359	348
Family Medical/Pregnant Women	7	6
Children's Medical and SCHIP	328	314
New Adult	21	25
Persons with Disabilities	3	3
Other Coverage	0	0
Monthly Medical and MH Expenditures - All Funds	\$73,520	\$72,167
General Fund-Federal	\$42,174	\$42,100
General Fund-State and Other Sources	\$31,346	\$30,067

TOTAL

	January 2021	April 2021
Number of Employed Clients/Non-Clients	1,118	1,148
Number Employed 0-91 Days with Firm	32	47
Number Employed 92-365 Days with Firm	182	218
Number Employed 366+ Days with Firm	904	883
Associated Medicaid Clients	1,886	1,958
Family Medical/Pregnant Women	109	128
Children's Medical and SCHIP	940	957
New Adult	651	687
Persons with Disabilities	176	175
Other Coverage	10	11
Monthly Medical and MH Expenditures - All Funds	\$589,067	\$614,015
General Fund-Federal	\$419,976	\$439,116
General Fund-State and Other Sources	\$169,091	\$174,899

DATA SOURCES: This report is based on the analysis of Automated Client Eligibility System (ACES) employer name data linked to ProviderOne eligibility data. ACES employer name information does not permit the identification of separately owned franchises operating under the same business name. The employer name information used in this report is self-reported; it is not a required element of the application for public assistance and is not independently verified by DSHS.

12. STARBUCKS CORPORATION

Clients and non-clients with dependents with Washington Apple Health coverage, by type of coverage

Associated Washington Apple Health (Medicaid) clients and estimated medical and mental health expenditures PREPARED BY: DSHS Research and Data Analysis Division, October 2021

Employed Medicaid clients and their Medicaid-covered dependents

	January 2021	April 2021
Number of Employed Clients	873	889
Number Employed 0-91 Days with Firm	22	17
Number Employed 92-365 Days with Firm	84	69
Number Employed 366+ Days with Firm	767	803
Associated Medicaid Clients	1,301	1,270
Family Medical/Pregnant Women	127	125
Children's Medical and SCHIP	518	485
New Adult	616	623
Persons with Disabilities	39	36
Other Coverage	1	1
Monthly Medical and MH Expenditures - All Funds	\$419,270	\$413,117
General Fund-Federal	\$327,534	\$325,852
General Fund-State and Other Sources	\$91,736	\$87,265

Non-client individuals with dependents with Medicaid coverage

	January 2021	April 2021
Number of Employed Non-Clients	192	190
Number Employed 0-91 Days with Firm	1	0
Number Employed 92-365 Days with Firm	5	7
Number Employed 366+ Days with Firm	186	183
Associated Medicaid Clients	242	248
Family Medical/Pregnant Women	2	2
Children's Medical and SCHIP	231	237
New Adult	8	8
Persons with Disabilities	1	1
Other Coverage	0	0
Monthly Medical and MH Expenditures - All Funds	\$47,378	\$48,474
General Fund-Federal	\$26,345	\$27,086
General Fund-State and Other Sources	\$21,032	\$21,388

TOTAL

	January 2021	April 2021
Number of Employed Clients/Non-Clients	1,065	1,079
Number Employed 0-91 Days with Firm	23	17
Number Employed 92-365 Days with Firm	89	76
Number Employed 366+ Days with Firm	953	986
Associated Medicaid Clients	1,543	1,518
Family Medical/Pregnant Women	129	127
Children's Medical and SCHIP	749	722
New Adult	624	631
Persons with Disabilities	40	37
Other Coverage	1	1
Monthly Medical and MH Expenditures - All Funds	\$466,648	\$461,591
General Fund-Federal	\$353,879	\$352,938
General Fund-State and Other Sources	\$112,769	\$108,653

DATA SOURCES: This report is based on the analysis of Automated Client Eligibility System (ACES) employer name data linked to ProviderOne eligibility data. ACES employer name information does not permit the identification of separately owned franchises operating under the same business name. The employer name information used in this report is self-reported; it is not a required element of the application for public assistance and is not independently verified by DSHS.

13. EXPRESS PERSONNEL

Clients and non-clients with dependents with Washington Apple Health coverage, by type of coverage

Associated Washington Apple Health (Medicaid) clients and estimated medical and mental health expenditures PREPARED BY: DSHS Research and Data Analysis Division, October 2021

Employed Medicaid clients and their Medicaid-covered dependents

	January 2021	April 2021
Number of Employed Clients	770	784
Number Employed 0-91 Days with Firm	48	69
Number Employed 92-365 Days with Firm	202	214
Number Employed 366+ Days with Firm	520	501
Associated Medicaid Clients	1,268	1,257
Family Medical/Pregnant Women	131	129
Children's Medical and SCHIP	457	436
New Adult	660	674
Persons with Disabilities	16	13
Other Coverage	4	5
Monthly Medical and MH Expenditures - All Funds	\$415,213	\$414,150
General Fund-Federal	\$333,599	\$335,749
General Fund-State and Other Sources	\$81,614	\$78,401

Non-client individuals with dependents with Medicaid coverage

	January 2021	April 2021
Number of Employed Non-Clients	266	259
Number Employed 0-91 Days with Firm	9	5
Number Employed 92-365 Days with Firm	16	21
Number Employed 366+ Days with Firm	241	233
Associated Medicaid Clients	408	406
Family Medical/Pregnant Women	9	9
Children's Medical and SCHIP	383	381
New Adult	16	15
Persons with Disabilities	0	1
Other Coverage	0	0
Monthly Medical and MH Expenditures - All Funds	\$80,734	\$80,613
General Fund-Federal	\$45,267	\$44,765
General Fund-State and Other Sources	\$35,468	\$35,847

TOTAL

	January 2021	April 2021
Number of Employed Clients/Non-Clients	1,036	1,043
Number Employed 0-91 Days with Firm	57	74
Number Employed 92-365 Days with Firm	218	235
Number Employed 366+ Days with Firm	761	734
Associated Medicaid Clients	1,676	1,663
Family Medical/Pregnant Women	140	138
Children's Medical and SCHIP	840	817
New Adult	676	689
Persons with Disabilities	16	14
Other Coverage	4	5
Monthly Medical and MH Expenditures - All Funds	\$495,947	\$494,763
General Fund-Federal	\$378,866	\$380,514
General Fund-State and Other Sources	\$117,081	\$114,248

14. JACK IN THE BOX

Clients and non-clients with dependents with Washington Apple Health coverage, by type of coverage

Associated Washington Apple Health (Medicaid) clients and estimated medical and mental health expenditures PREPARED BY: DSHS Research and Data Analysis Division, October 2021

Employed Medicaid clients and their Medicaid-covered dependents

	January 2021	April 2021
Number of Employed Clients	657	682
Number Employed 0-91 Days with Firm	36	37
Number Employed 92-365 Days with Firm	134	159
Number Employed 366+ Days with Firm	487	486
Associated Medicaid Clients	916	958
Family Medical/Pregnant Women	87	100
Children's Medical and SCHIP	392	424
New Adult	410	407
Persons with Disabilities	26	26
Other Coverage	1	1
Monthly Medical and MH Expenditures - All Funds	\$291,624	\$301,355
General Fund-Federal	\$224,310	\$228,517
General Fund-State and Other Sources	\$67,314	\$72,838

Non-client individuals with dependents with Medicaid coverage

	January 2021	April 2021
Number of Employed Non-Clients	353	341
Number Employed 0-91 Days with Firm	5	4
Number Employed 92-365 Days with Firm	22	23
Number Employed 366+ Days with Firm	326	314
Associated Medicaid Clients	569	554
Family Medical/Pregnant Women	1	2
Children's Medical and SCHIP	544	526
New Adult	23	26
Persons with Disabilities	1	0
Other Coverage	0	0
Monthly Medical and MH Expenditures - All Funds	\$109,891	\$107,491
General Fund-Federal	\$59,246	\$58,786
General Fund-State and Other Sources	\$50,645	\$48,705

TOTAL

	January 2021	April 2021
Number of Employed Clients/Non-Clients	1,010	1,023
Number Employed 0-91 Days with Firm	41	41
Number Employed 92-365 Days with Firm	156	182
Number Employed 366+ Days with Firm	813	800
Associated Medicaid Clients	1,485	1,512
Family Medical/Pregnant Women	88	102
Children's Medical and SCHIP	936	950
New Adult	433	433
Persons with Disabilities	27	26
Other Coverage	1	1
Monthly Medical and MH Expenditures - All Funds	\$401,516	\$408,846
General Fund-Federal	\$283,556	\$287,303
General Fund-State and Other Sources	\$117,959	\$121,543

DATA SOURCES: This report is based on the analysis of Automated Client Eligibility System (ACES) employer name data linked to ProviderOne eligibility data. ACES employer name information does not permit the identification of separately owned franchises operating under the same business name. The employer name information used in this report is self-reported; it is not a required element of the application for public assistance and is not independently verified by DSHS.

15. TARGET CORPORATION

Clients and non-clients with dependents with Washington Apple Health coverage, by type of coverage

Associated Washington Apple Health (Medicaid) clients and estimated medical and mental health expenditures PREPARED BY: DSHS Research and Data Analysis Division, October 2021

Employed Medicaid clients and their Medicaid-covered dependents

	January 2021	April 2021
Number of Employed Clients	819	822
Number Employed 0-91 Days with Firm	71	14
Number Employed 92-365 Days with Firm	111	160
Number Employed 366+ Days with Firm	637	648
Associated Medicaid Clients	1,178	1,171
Family Medical/Pregnant Women	110	110
Children's Medical and SCHIP	435	429
New Adult	605	605
Persons with Disabilities	27	27
Other Coverage	1	0
Monthly Medical and MH Expenditures - All Funds	\$386,458	\$383,944
General Fund-Federal	\$308,968	\$307,772
General Fund-State and Other Sources	\$77,489	\$76,172

Non-client individuals with dependents with Medicaid coverage

	January 2021	April 2021
Number of Employed Non-Clients	198	192
Number Employed 0-91 Days with Firm	3	0
Number Employed 92-365 Days with Firm	6	6
Number Employed 366+ Days with Firm	189	186
Associated Medicaid Clients	274	274
Family Medical/Pregnant Women	4	4
Children's Medical and SCHIP	260	256
New Adult	9	13
Persons with Disabilities	1	1
Other Coverage	0	0
Monthly Medical and MH Expenditures - All Funds	\$53,904	\$54,749
General Fund-Federal	\$30,183	\$31,536
General Fund-State and Other Sources	\$23,721	\$23,213

TOTAL

	January 2021	April 2021
Number of Employed Clients/Non-Clients	1,017	1,014
Number Employed 0-91 Days with Firm	74	14
Number Employed 92-365 Days with Firm	117	166
Number Employed 366+ Days with Firm	826	834
Associated Medicaid Clients	1,452	1,445
Family Medical/Pregnant Women	114	114
Children's Medical and SCHIP	695	685
New Adult	614	618
Persons with Disabilities	28	28
Other Coverage	1	0
Monthly Medical and MH Expenditures - All Funds	\$440,362	\$438,692
General Fund-Federal	\$339,151	\$339,307
General Fund-State and Other Sources	\$101,210	\$99,385

DATA SOURCES: This report is based on the analysis of Automated Client Eligibility System (ACES) employer name data linked to ProviderOne eligibility data. ACES employer name information does not permit the identification of separately owned franchises operating under the same business name. The employer name information used in this report is self-reported; it is not a required element of the application for public assistance and is not independently verified by DSHS.

16. ROARK CAPITAL GROUP

Clients and non-clients with dependents with Washington Apple Health coverage, by type of coverage

Associated Washington Apple Health (Medicaid) clients and estimated medical and mental health expenditures PREPARED BY: DSHS Research and Data Analysis Division, October 2021

Employed Medicaid clients and their Medicaid-covered dependents

	January 2021	April 2021
Number of Employed Clients	793	819
Number Employed 0-91 Days with Firm	38	36
Number Employed 92-365 Days with Firm	164	180
Number Employed 366+ Days with Firm	591	603
Associated Medicaid Clients	1,095	1,095
Family Medical/Pregnant Women	104	90
Children's Medical and SCHIP	424	406
New Adult	550	582
Persons with Disabilities	17	17
Other Coverage	0	0
Monthly Medical and MH Expenditures - All Funds	\$353,122	\$357,863
General Fund-Federal	\$281,834	\$290,357
General Fund-State and Other Sources	\$71,288	\$67,507

Non-client individuals with dependents with Medicaid coverage

	January 2021	April 2021
Number of Employed Non-Clients	198	190
Number Employed 0-91 Days with Firm	2	2
Number Employed 92-365 Days with Firm	8	6
Number Employed 366+ Days with Firm	188	182
Associated Medicaid Clients	279	277
Family Medical/Pregnant Women	4	5
Children's Medical and SCHIP	263	262
New Adult	11	10
Persons with Disabilities	1	0
Other Coverage	0	0
Monthly Medical and MH Expenditures - All Funds	\$55,156	\$54,263
General Fund-Federal	\$30,503	\$29,892
General Fund-State and Other Sources	\$24,653	\$24,371

TOTAL

	January 2021	April 2021
Number of Employed Clients/Non-Clients	991	1,009
Number Employed 0-91 Days with Firm	40	38
Number Employed 92-365 Days with Firm	172	186
Number Employed 366+ Days with Firm	779	785
Associated Medicaid Clients	1,374	1,372
Family Medical/Pregnant Women	108	95
Children's Medical and SCHIP	687	668
New Adult	561	592
Persons with Disabilities	18	17
Other Coverage	0	0
Monthly Medical and MH Expenditures - All Funds	\$408,278	\$412,126
General Fund-Federal	\$312,336	\$320,249
General Fund-State and Other Sources	\$95,941	\$91,877

DATA SOURCES: This report is based on the analysis of Automated Client Eligibility System (ACES) employer name data linked to ProviderOne eligibility data. ACES employer name information does not permit the identification of separately owned franchises operating under the same business name. The employer name information used in this report is self-reported; it is not a required element of the application for public assistance and is not independently verified by DSHS.

17. 3G CAPITAL

Clients and non-clients with dependents with Washington Apple Health coverage, by type of coverage

Associated Washington Apple Health (Medicaid) clients and estimated medical and mental health expenditures PREPARED BY: DSHS Research and Data Analysis Division, October 2021

Employed Medicaid clients and their Medicaid-covered dependents

	January 2021	April 2021
Number of Employed Clients	777	757
Number Employed 0-91 Days with Firm	35	41
Number Employed 92-365 Days with Firm	184	183
Number Employed 366+ Days with Firm	558	533
Associated Medicaid Clients	1,070	980
Family Medical/Pregnant Women	114	109
Children's Medical and SCHIP	442	388
New Adult	479	448
Persons with Disabilities	31	31
Other Coverage	4	4
Monthly Medical and MH Expenditures - All Funds	\$343,880	\$319,478
General Fund-Federal	\$263,289	\$245,211
General Fund-State and Other Sources	\$80,590	\$74,267

Non-client individuals with dependents with Medicaid coverage

	January 2021	April 2021
Number of Employed Non-Clients	220	225
Number Employed 0-91 Days with Firm	0	1
Number Employed 92-365 Days with Firm	16	14
Number Employed 366+ Days with Firm	204	210
Associated Medicaid Clients	360	365
Family Medical/Pregnant Women	2	2
Children's Medical and SCHIP	338	341
New Adult	20	22
Persons with Disabilities	0	0
Other Coverage	0	0
Monthly Medical and MH Expenditures - All Funds	\$70,635	\$71,949
General Fund-Federal	\$39,380	\$40,254
General Fund-State and Other Sources	\$31,255	\$31,695

TOTAL

	January 2021	April 2021
Number of Employed Clients/Non-Clients	997	982
Number Employed 0-91 Days with Firm	35	42
Number Employed 92-365 Days with Firm	200	197
Number Employed 366+ Days with Firm	762	743
Associated Medicaid Clients	1,430	1,345
Family Medical/Pregnant Women	116	111
Children's Medical and SCHIP	780	729
New Adult	499	470
Persons with Disabilities	31	31
Other Coverage	4	4
Monthly Medical and MH Expenditures - All Funds	\$414,515	\$391,427
General Fund-Federal	\$302,669	\$285,465
General Fund-State and Other Sources	\$111,845	\$105,962

DATA SOURCES: This report is based on the analysis of Automated Client Eligibility System (ACES) employer name data linked to ProviderOne eligibility data. ACES employer name information does not permit the identification of separately owned franchises operating under the same business name. The employer name information used in this report is self-reported; it is not a required element of the application for public assistance and is not independently verified by DSHS.

18. DOOR DASH

Clients and non-clients with dependents with Washington Apple Health coverage, by type of coverage

Associated Washington Apple Health (Medicaid) clients and estimated medical and mental health expenditures PREPARED BY: DSHS Research and Data Analysis Division, October 2021

Employed Medicaid clients and their Medicaid-covered dependents

	January 2021	April 2021
Number of Employed Clients	804	986
Number Employed 0-91 Days with Firm	112	134
Number Employed 92-365 Days with Firm	397	506
Number Employed 366+ Days with Firm	295	346
Associated Medicaid Clients	1,330	1,632
Family Medical/Pregnant Women	210	255
Children's Medical and SCHIP	525	638
New Adult	575	713
Persons with Disabilities	18	20
Other Coverage	2	6
Monthly Medical and MH Expenditures - All Funds	\$428,848	\$527,158
General Fund-Federal	\$324,137	\$399,548
General Fund-State and Other Sources	\$104,710	\$127,610

Non-client individuals with dependents with Medicaid coverage

	January 2021	April 2021
Number of Employed Non-Clients	84	96
Number Employed 0-91 Days with Firm	7	12
Number Employed 92-365 Days with Firm	44	44
Number Employed 366+ Days with Firm	33	40
Associated Medicaid Clients	123	150
Family Medical/Pregnant Women	3	9
Children's Medical and SCHIP	110	132
New Adult	9	8
Persons with Disabilities	0	0
Other Coverage	1	1
Monthly Medical and MH Expenditures - All Funds	\$24,890	\$31,084
General Fund-Federal	\$13,491	\$16,396
General Fund-State and Other Sources	\$11,399	\$14,688

TOTAL

	January 2021	April 2021
Number of Employed Clients/Non-Clients	888	1,082
Number Employed 0-91 Days with Firm	119	146
Number Employed 92-365 Days with Firm	441	550
Number Employed 366+ Days with Firm	328	386
Associated Medicaid Clients	1,453	1,782
Family Medical/Pregnant Women	213	264
Children's Medical and SCHIP	635	770
New Adult	584	721
Persons with Disabilities	18	20
Other Coverage	3	7
Monthly Medical and MH Expenditures - All Funds	\$453,738	\$558,242
General Fund-Federal	\$337,628	\$415,944
General Fund-State and Other Sources	\$116,110	\$142,298

DATA SOURCES: This report is based on the analysis of Automated Client Eligibility System (ACES) employer name data linked to ProviderOne eligibility data. ACES employer name information does not permit the identification of separately owned franchises operating under the same business name. The employer name information used in this report is self-reported; it is not a required element of the application for public assistance and is not independently verified by DSHS.

19. RESCARE HOMECARE

Clients and non-clients with dependents with Washington Apple Health coverage, by type of coverage

Associated Washington Apple Health (Medicaid) clients and estimated medical and mental health expenditures PREPARED BY: DSHS Research and Data Analysis Division, October 2021

Employed Medicaid clients and their Medicaid-covered dependents

	January 2021	April 2021
Number of Employed Clients	669	670
Number Employed 0-91 Days with Firm	12	8
Number Employed 92-365 Days with Firm	82	76
Number Employed 366+ Days with Firm	575	586
Associated Medicaid Clients	1,469	1,505
Family Medical/Pregnant Women	113	117
Children's Medical and SCHIP	746	776
New Adult	581	581
Persons with Disabilities	12	13
Other Coverage	17	18
Monthly Medical and MH Expenditures - All Funds	\$429,895	\$438,158
General Fund-Federal	\$325,221	\$329,237
General Fund-State and Other Sources	\$104,674	\$108,921

Non-client individuals with dependents with Medicaid coverage

	January 2021	April 2021
Number of Employed Non-Clients	270	263
Number Employed 0-91 Days with Firm	0	2
Number Employed 92-365 Days with Firm	15	7
Number Employed 366+ Days with Firm	255	254
Associated Medicaid Clients	340	326
Family Medical/Pregnant Women	1	1
Children's Medical and SCHIP	314	301
New Adult	19	19
Persons with Disabilities	1	0
Other Coverage	5	5
Monthly Medical and MH Expenditures - All Funds	\$68,082	\$64,989
General Fund-Federal	\$38,004	\$36,623
General Fund-State and Other Sources	\$30,078	\$28,366

TOTAL

	January 2021	April 2021
Number of Employed Clients/Non-Clients	939	933
Number Employed 0-91 Days with Firm	12	10
Number Employed 92-365 Days with Firm	97	83
Number Employed 366+ Days with Firm	830	840
Associated Medicaid Clients	1,809	1,831
Family Medical/Pregnant Women	114	118
Children's Medical and SCHIP	1,060	1,077
New Adult	600	600
Persons with Disabilities	13	13
Other Coverage	22	23
Monthly Medical and MH Expenditures - All Funds	\$497,976	\$503,147
General Fund-Federal	\$363,224	\$365,860
General Fund-State and Other Sources	\$134,752	\$137,287

20. MULTICARE HEALTH SYSTEM

Clients and non-clients with dependents with Washington Apple Health coverage, by type of coverage

Associated Washington Apple Health (Medicaid) clients and estimated medical and mental health expenditures PREPARED BY: DSHS Research and Data Analysis Division, October 2021

Employed Medicaid clients and their Medicaid-covered dependents

	January 2021	April 2021
Number of Employed Clients	462	495
Number Employed 0-91 Days with Firm	10	29
Number Employed 92-365 Days with Firm	80	71
Number Employed 366+ Days with Firm	372	395
Associated Medicaid Clients	1,241	1,332
Family Medical/Pregnant Women	127	141
Children's Medical and SCHIP	734	785
New Adult	374	400
Persons with Disabilities	6	6
Other Coverage	0	0
Monthly Medical and MH Expenditures - All Funds	\$342,633	\$368,320
General Fund-Federal	\$243,012	\$260,859
General Fund-State and Other Sources	\$99,621	\$107,461

Non-client individuals with dependents with Medicaid coverage

	January 2021	April 2021
Number of Employed Non-Clients	450	446
Number Employed 0-91 Days with Firm	6	2
Number Employed 92-365 Days with Firm	21	25
Number Employed 366+ Days with Firm	423	419
Associated Medicaid Clients	837	831
Family Medical/Pregnant Women	4	1
Children's Medical and SCHIP	816	809
New Adult	14	18
Persons with Disabilities	3	3
Other Coverage	0	0
Monthly Medical and MH Expenditures - All Funds	\$159,829	\$158,901
General Fund-Federal	\$86,873	\$86,680
General Fund-State and Other Sources	\$72,956	\$72,220

TOTAL

	January 2021	April 2021
Number of Employed Clients/Non-Clients	912	941
Number Employed 0-91 Days with Firm	16	31
Number Employed 92-365 Days with Firm	101	96
Number Employed 366+ Days with Firm	795	814
Associated Medicaid Clients	2,078	2,163
Family Medical/Pregnant Women	131	142
Children's Medical and SCHIP	1,550	1,594
New Adult	388	418
Persons with Disabilities	9	9
Other Coverage	0	0
Monthly Medical and MH Expenditures - All Funds	\$502,462	\$527,220
General Fund-Federal	\$329,884	\$347,539
General Fund-State and Other Sources	\$172,578	\$179,681

DATA SOURCES: This report is based on the analysis of Automated Client Eligibility System (ACES) employer name data linked to ProviderOne eligibility data. ACES employer name information does not permit the identification of separately owned franchises operating under the same business name. The employer name information used in this report is self-reported; it is not a required element of the application for public assistance and is not independently verified by DSHS.

21. PROVIDENCE HEALTH & SERVICES

Clients and non-clients with dependents with Washington Apple Health coverage, by type of coverage

Associated Washington Apple Health (Medicaid) clients and estimated medical and mental health expenditures PREPARED BY: DSHS Research and Data Analysis Division, October 2021

Employed Medicaid clients and their Medicaid-covered dependents

	January 2021	April 2021
Number of Employed Clients	452	467
Number Employed 0-91 Days with Firm	12	15
Number Employed 92-365 Days with Firm	71	60
Number Employed 366+ Days with Firm	369	392
Associated Medicaid Clients	1,245	1,259
Family Medical/Pregnant Women	110	112
Children's Medical and SCHIP	716	714
New Adult	409	423
Persons with Disabilities	9	9
Other Coverage	1	1
Monthly Medical and MH Expenditures - All Funds	\$347,633	\$353,638
General Fund-Federal	\$252,012	\$257,721
General Fund-State and Other Sources	\$95,621	\$95,917

Non-client individuals with dependents with Medicaid coverage

	January 2021	April 2021
Number of Employed Non-Clients	454	447
Number Employed 0-91 Days with Firm	3	2
Number Employed 92-365 Days with Firm	12	11
Number Employed 366+ Days with Firm	439	434
Associated Medicaid Clients	878	863
Family Medical/Pregnant Women	9	6
Children's Medical and SCHIP	835	813
New Adult	28	37
Persons with Disabilities	4	5
Other Coverage	2	2
Monthly Medical and MH Expenditures - All Funds	\$172,365	\$171,384
General Fund-Federal	\$94,730	\$95,495
General Fund-State and Other Sources	\$77,635	\$75,889

TOTAL

	January 2021	April 2021
Number of Employed Clients/Non-Clients	906	914
Number Employed 0-91 Days with Firm	15	17
Number Employed 92-365 Days with Firm	83	71
Number Employed 366+ Days with Firm	808	826
Associated Medicaid Clients	2,123	2,122
Family Medical/Pregnant Women	119	118
Children's Medical and SCHIP	1,551	1,527
New Adult	437	460
Persons with Disabilities	13	14
Other Coverage	3	3
Monthly Medical and MH Expenditures - All Funds	\$519,998	\$525,022
General Fund-Federal	\$346,742	\$353,216
General Fund-State and Other Sources	\$173,256	\$171,806

22. SUBWAY RESTAURANTS

Clients and non-clients with dependents with Washington Apple Health coverage, by type of coverage

Associated Washington Apple Health (Medicaid) clients and estimated medical and mental health expenditures PREPARED BY: DSHS Research and Data Analysis Division, October 2021

Employed Medicaid clients and their Medicaid-covered dependents

	January 2021	April 2021
Number of Employed Clients	680	700
Number Employed 0-91 Days with Firm	25	34
Number Employed 92-365 Days with Firm	119	118
Number Employed 366+ Days with Firm	536	548
Associated Medicaid Clients	1,010	1,049
Family Medical/Pregnant Women	120	130
Children's Medical and SCHIP	429	444
New Adult	451	465
Persons with Disabilities	10	10
Other Coverage	0	0
Monthly Medical and MH Expenditures - All Funds	\$317,445	\$330,197
General Fund-Federal	\$245,045	\$254,074
General Fund-State and Other Sources	\$72,400	\$76,124

Non-client individuals with dependents with Medicaid coverage

	January 2021	April 2021
Number of Employed Non-Clients	210	199
Number Employed 0-91 Days with Firm	3	1
Number Employed 92-365 Days with Firm	10	9
Number Employed 366+ Days with Firm	197	189
Associated Medicaid Clients	304	285
Family Medical/Pregnant Women	2	1
Children's Medical and SCHIP	294	275
New Adult	8	9
Persons with Disabilities	0	0
Other Coverage	0	0
Monthly Medical and MH Expenditures - All Funds	\$57,689	\$54,161
General Fund-Federal	\$30,307	\$28,652
General Fund-State and Other Sources	\$27,382	\$25,509

TOTAL

	January 2021	April 2021
Number of Employed Clients/Non-Clients	890	899
Number Employed 0-91 Days with Firm	28	35
Number Employed 92-365 Days with Firm	129	127
Number Employed 366+ Days with Firm	733	737
Associated Medicaid Clients	1,314	1,334
Family Medical/Pregnant Women	122	131
Children's Medical and SCHIP	723	719
New Adult	459	474
Persons with Disabilities	10	10
Other Coverage	0	0
Monthly Medical and MH Expenditures - All Funds	\$375,134	\$384,358
General Fund-Federal	\$275,352	\$282,726
General Fund-State and Other Sources	\$99,782	\$101,632

23. ZIRKLE FRUIT COMPANY

Clients and non-clients with dependents with Washington Apple Health coverage, by type of coverage

Associated Washington Apple Health (Medicaid) clients and estimated medical and mental health expenditures PREPARED BY: DSHS Research and Data Analysis Division, October 2021

Employed Medicaid clients and their Medicaid-covered dependents

	January 2021	April 2021
Number of Employed Clients	204	204
Number Employed 0-91 Days with Firm	5	9
Number Employed 92-365 Days with Firm	43	40
Number Employed 366+ Days with Firm	156	155
Associated Medicaid Clients	474	468
Family Medical/Pregnant Women	33	35
Children's Medical and SCHIP	266	257
New Adult	173	175
Persons with Disabilities	2	1
Other Coverage	0	0
Monthly Medical and MH Expenditures - All Funds	\$133,191	\$132,529
General Fund-Federal	\$99,429	\$99,593
General Fund-State and Other Sources	\$33,762	\$32,936

Non-client individuals with dependents with Medicaid coverage

	January 2021	April 2021
Number of Employed Non-Clients	588	583
Number Employed 0-91 Days with Firm	7	18
Number Employed 92-365 Days with Firm	28	32
Number Employed 366+ Days with Firm	553	533
Associated Medicaid Clients	1,222	1,236
Family Medical/Pregnant Women	11	9
Children's Medical and SCHIP	1,140	1,139
New Adult	68	85
Persons with Disabilities	2	2
Other Coverage	1	1
Monthly Medical and MH Expenditures - All Funds	\$241,222	\$246,731
General Fund-Federal	\$133,669	\$138,930
General Fund-State and Other Sources	\$107,553	\$107,800

TOTAL

	January 2021	April 2021
Number of Employed Clients/Non-Clients	792	787
Number Employed 0-91 Days with Firm	12	27
Number Employed 92-365 Days with Firm	71	72
Number Employed 366+ Days with Firm	709	688
Associated Medicaid Clients	1,696	1,704
Family Medical/Pregnant Women	44	44
Children's Medical and SCHIP	1,406	1,396
New Adult	241	260
Persons with Disabilities	4	3
Other Coverage	1	1
Monthly Medical and MH Expenditures - All Funds	\$374,413	\$379,260
General Fund-Federal	\$233,098	\$238,523
General Fund-State and Other Sources	\$141,315	\$140,737

24. LOWE'S COMPANIES INC

Clients and non-clients with dependents with Washington Apple Health coverage, by type of coverage

Associated Washington Apple Health (Medicaid) clients and estimated medical and mental health expenditures PREPARED BY: DSHS Research and Data Analysis Division, October 2021

Employed Medicaid clients and their Medicaid-covered dependents

	January 2021	April 2021
Number of Employed Clients	563	562
Number Employed 0-91 Days with Firm	15	19
Number Employed 92-365 Days with Firm	160	140
Number Employed 366+ Days with Firm	388	403
Associated Medicaid Clients	943	941
Family Medical/Pregnant Women	80	76
Children's Medical and SCHIP	370	376
New Adult	457	452
Persons with Disabilities	34	33
Other Coverage	2	4
Monthly Medical and MH Expenditures - All Funds	\$304,917	\$302,147
General Fund-Federal	\$239,885	\$237,339
General Fund-State and Other Sources	\$65,032	\$64,808

Non-client individuals with dependents with Medicaid coverage

	January 2021	April 2021
Number of Employed Non-Clients	191	190
Number Employed 0-91 Days with Firm	0	1
Number Employed 92-365 Days with Firm	5	5
Number Employed 366+ Days with Firm	186	184
Associated Medicaid Clients	312	305
Family Medical/Pregnant Women	6	3
Children's Medical and SCHIP	290	282
New Adult	12	15
Persons with Disabilities	3	4
Other Coverage	1	1
Monthly Medical and MH Expenditures - All Funds	\$63,304	\$62,449
General Fund-Federal	\$35,260	\$35,241
General Fund-State and Other Sources	\$28,043	\$27,207

TOTAL

	January 2021	April 2021
Number of Employed Clients/Non-Clients	754	752
Number Employed 0-91 Days with Firm	15	20
Number Employed 92-365 Days with Firm	165	145
Number Employed 366+ Days with Firm	574	587
Associated Medicaid Clients	1,255	1,246
Family Medical/Pregnant Women	86	79
Children's Medical and SCHIP	660	658
New Adult	469	467
Persons with Disabilities	37	37
Other Coverage	3	5
Monthly Medical and MH Expenditures - All Funds	\$368,221	\$364,595
General Fund-Federal	\$275,145	\$272,581
General Fund-State and Other Sources	\$93,076	\$92,015

DATA SOURCES: This report is based on the analysis of Automated Client Eligibility System (ACES) employer name data linked to ProviderOne eligibility data. ACES employer name information does not permit the identification of separately owned franchises operating under the same business name. The employer name information used in this report is self-reported; it is not a required element of the application for public assistance and is not independently verified by DSHS.

25. UNITED PARCEL SERVICE INC

Clients and non-clients with dependents with Washington Apple Health coverage, by type of coverage

Associated Washington Apple Health (Medicaid) clients and estimated medical and mental health expenditures PREPARED BY: DSHS Research and Data Analysis Division, October 2021

Employed Medicaid clients and their Medicaid-covered dependents

	January 2021	April 2021
Number of Employed Clients	596	609
Number Employed 0-91 Days with Firm	86	14
Number Employed 92-365 Days with Firm	124	206
Number Employed 366+ Days with Firm	386	389
Associated Medicaid Clients	1,020	1,003
Family Medical/Pregnant Women	104	83
Children's Medical and SCHIP	415	391
New Adult	492	520
Persons with Disabilities	9	9
Other Coverage	0	0
Monthly Medical and MH Expenditures - All Funds	\$323,333	\$321,220
General Fund-Federal	\$255,726	\$260,029
General Fund-State and Other Sources	\$67,607	\$61,191

Non-client individuals with dependents with Medicaid coverage

	January 2021	April 2021
Number of Employed Non-Clients	141	143
Number Employed 0-91 Days with Firm	6	3
Number Employed 92-365 Days with Firm	12	15
Number Employed 366+ Days with Firm	123	125
Associated Medicaid Clients	257	252
Family Medical/Pregnant Women	7	7
Children's Medical and SCHIP	238	229
New Adult	12	16
Persons with Disabilities	0	0
Other Coverage	0	0
Monthly Medical and MH Expenditures - All Funds	\$51,690	\$51,616
General Fund-Federal	\$28,581	\$29,392
General Fund-State and Other Sources	\$23,109	\$22,224

TOTAL

	January 2021	April 2021
Number of Employed Clients/Non-Clients	737	752
Number Employed 0-91 Days with Firm	92	17
Number Employed 92-365 Days with Firm	136	221
Number Employed 366+ Days with Firm	509	514
Associated Medicaid Clients	1,277	1,255
Family Medical/Pregnant Women	111	90
Children's Medical and SCHIP	653	620
New Adult	504	536
Persons with Disabilities	9	9
Other Coverage	0	0
Monthly Medical and MH Expenditures - All Funds	\$375,023	\$372,837
General Fund-Federal	\$284,307	\$289,421
General Fund-State and Other Sources	\$90,716	\$83,416

DATA SOURCES: This report is based on the analysis of Automated Client Eligibility System (ACES) employer name data linked to ProviderOne eligibility data. ACES employer name information does not permit the identification of separately owned franchises operating under the same business name. The employer name information used in this report is self-reported; it is not a required element of the application for public assistance and is not independently verified by DSHS.

26. COSTCO WHOLESALE CORPORATION

Clients and non-clients with dependents with Washington Apple Health coverage, by type of coverage Associated Washington Apple Health (Medicaid) clients and estimated medical and mental health expenditures PREPARED BY: DSHS Research and Data Analysis Division, October 2021

Employed Medicaid clients and their Medicaid-covered dependents

	January 2021	April 2021
Number of Employed Clients	394	416
Number Employed 0-91 Days with Firm	30	13
Number Employed 92-365 Days with Firm	74	91
Number Employed 366+ Days with Firm	290	312
Associated Medicaid Clients	863	897
Family Medical/Pregnant Women	96	88
Children's Medical and SCHIP	430	452
New Adult	321	339
Persons with Disabilities	16	18
Other Coverage	0	0
Monthly Medical and MH Expenditures - All Funds	\$255,322	\$264,644
General Fund-Federal	\$189,102	\$197,345
General Fund-State and Other Sources	\$66,220	\$67,298

Non-client individuals with dependents with Medicaid coverage

	January 2021	April 2021
Number of Employed Non-Clients	327	328
Number Employed 0-91 Days with Firm	4	1
Number Employed 92-365 Days with Firm	16	19
Number Employed 366+ Days with Firm	307	308
Associated Medicaid Clients	684	689
Family Medical/Pregnant Women	10	10
Children's Medical and SCHIP	649	646
New Adult	21	28
Persons with Disabilities	3	4
Other Coverage	1	1
Monthly Medical and MH Expenditures - All Funds	\$134,731	\$137,261
General Fund-Federal	\$73,435	\$76,482
General Fund-State and Other Sources	\$61,296	\$60,779

TOTAL

	January 2021	April 2021
Number of Employed Clients/Non-Clients	721	744
Number Employed 0-91 Days with Firm	34	14
Number Employed 92-365 Days with Firm	90	110
Number Employed 366+ Days with Firm	597	620
Associated Medicaid Clients	1,547	1,586
Family Medical/Pregnant Women	106	98
Children's Medical and SCHIP	1,079	1,098
New Adult	342	367
Persons with Disabilities	19	22
Other Coverage	1	1
Monthly Medical and MH Expenditures - All Funds	\$390,052	\$401,905
General Fund-Federal	\$262,537	\$273,827
General Fund-State and Other Sources	\$127,516	\$128,078

DATA SOURCES: This report is based on the analysis of Automated Client Eligibility System (ACES) employer name data linked to ProviderOne eligibility data. ACES employer name information does not permit the identification of separately owned franchises operating under the same business name. The employer name information used in this report is self-reported; it is not a required element of the application for public assistance and is not independently verified by DSHS.

27. DSHS

Clients and non-clients with dependents with Washington Apple Health coverage, by type of coverage

Associated Washington Apple Health (Medicaid) clients and estimated medical and mental health expenditures PREPARED BY: DSHS Research and Data Analysis Division, October 2021

Employed Medicaid clients and their Medicaid-covered dependents

	January 2021	April 2021
Number of Employed Clients	395	401
Number Employed 0-91 Days with Firm	20	24
Number Employed 92-365 Days with Firm	48	46
Number Employed 366+ Days with Firm	327	331
Associated Medicaid Clients	788	794
Family Medical/Pregnant Women	75	79
Children's Medical and SCHIP	363	363
New Adult	240	252
Persons with Disabilities	93	89
Other Coverage	17	11
Monthly Medical and MH Expenditures - All Funds	\$251,780	\$253,532
General Fund-Federal	\$170,736	\$174,335
General Fund-State and Other Sources	\$81,044	\$79,197

Non-client individuals with dependents with Medicaid coverage

	January 2021	April 2021
Number of Employed Non-Clients	306	306
Number Employed 0-91 Days with Firm	1	0
Number Employed 92-365 Days with Firm	11	7
Number Employed 366+ Days with Firm	294	299
Associated Medicaid Clients	619	622
Family Medical/Pregnant Women	4	5
Children's Medical and SCHIP	588	587
New Adult	22	26
Persons with Disabilities	3	3
Other Coverage	2	1
Monthly Medical and MH Expenditures - All Funds	\$121,626	\$123,136
General Fund-Federal	\$66,895	\$68,951
General Fund-State and Other Sources	\$54,731	\$54,185

TOTAL

	January 2021	April 2021
Number of Employed Clients/Non-Clients	701	707
Number Employed 0-91 Days with Firm	21	24
Number Employed 92-365 Days with Firm	59	53
Number Employed 366+ Days with Firm	621	630
Associated Medicaid Clients	1,407	1,416
Family Medical/Pregnant Women	79	84
Children's Medical and SCHIP	951	950
New Adult	262	278
Persons with Disabilities	96	92
Other Coverage	19	12
Monthly Medical and MH Expenditures - All Funds	\$373,407	\$376,668
General Fund-Federal	\$237,632	\$243,286
General Fund-State and Other Sources	\$135,775	\$133,382

28. FEDEX CORPORATION

Clients and non-clients with dependents with Washington Apple Health coverage, by type of coverage

Associated Washington Apple Health (Medicaid) clients and estimated medical and mental health expenditures PREPARED BY: DSHS Research and Data Analysis Division, October 2021

Employed Medicaid clients and their Medicaid-covered dependents

	January 2021	April 2021
Number of Employed Clients	516	576
Number Employed 0-91 Days with Firm	56	31
Number Employed 92-365 Days with Firm	147	199
Number Employed 366+ Days with Firm	313	346
Associated Medicaid Clients	917	990
Family Medical/Pregnant Women	101	98
Children's Medical and SCHIP	390	419
New Adult	404	448
Persons with Disabilities	18	21
Other Coverage	4	4
Monthly Medical and MH Expenditures - All Funds	\$290,714	\$314,535
General Fund-Federal	\$222,442	\$242,856
General Fund-State and Other Sources	\$68,272	\$71,679

Non-client individuals with dependents with Medicaid coverage

	January 2021	April 2021
Number of Employed Non-Clients	151	154
Number Employed 0-91 Days with Firm	7	3
Number Employed 92-365 Days with Firm	12	20
Number Employed 366+ Days with Firm	132	131
Associated Medicaid Clients	250	259
Family Medical/Pregnant Women	2	3
Children's Medical and SCHIP	233	243
New Adult	14	12
Persons with Disabilities	1	1
Other Coverage	0	0
Monthly Medical and MH Expenditures - All Funds	\$49,902	\$51,276
General Fund-Federal	\$28,317	\$28,619
General Fund-State and Other Sources	\$21,585	\$22,657

TOTAL

	January 2021	April 2021
Number of Employed Clients/Non-Clients	667	730
Number Employed 0-91 Days with Firm	63	34
Number Employed 92-365 Days with Firm	159	219
Number Employed 366+ Days with Firm	445	477
Associated Medicaid Clients	1,167	1,249
Family Medical/Pregnant Women	103	101
Children's Medical and SCHIP	623	662
New Adult	418	460
Persons with Disabilities	19	22
Other Coverage	4	4
Monthly Medical and MH Expenditures - All Funds	\$340,616	\$365,811
General Fund-Federal	\$250,758	\$271,475
General Fund-State and Other Sources	\$89,858	\$94,336

29. THE WENDYS COMPANY

Clients and non-clients with dependents with Washington Apple Health coverage, by type of coverage

Associated Washington Apple Health (Medicaid) clients and estimated medical and mental health expenditures PREPARED BY: DSHS Research and Data Analysis Division, October 2021

Employed Medicaid clients and their Medicaid-covered dependents

	January 2021	April 2021
Number of Employed Clients	482	488
Number Employed 0-91 Days with Firm	27	18
Number Employed 92-365 Days with Firm	107	118
Number Employed 366+ Days with Firm	348	352
Associated Medicaid Clients	681	670
Family Medical/Pregnant Women	81	74
Children's Medical and SCHIP	288	281
New Adult	289	297
Persons with Disabilities	23	18
Other Coverage	0	0
Monthly Medical and MH Expenditures - All Funds	\$217,856	\$213,164
General Fund-Federal	\$164,271	\$163,457
General Fund-State and Other Sources	\$53,585	\$49,707

Non-client individuals with dependents with Medicaid coverage

	January 2021	April 2021
Number of Employed Non-Clients	203	205
Number Employed 0-91 Days with Firm	1	2
Number Employed 92-365 Days with Firm	11	10
Number Employed 366+ Days with Firm	191	193
Associated Medicaid Clients	315	320
Family Medical/Pregnant Women	2	1
Children's Medical and SCHIP	299	303
New Adult	14	16
Persons with Disabilities	0	0
Other Coverage	0	0
Monthly Medical and MH Expenditures - All Funds	\$61,186	\$62,306
General Fund-Federal	\$33,428	\$34,315
General Fund-State and Other Sources	\$27,759	\$27,990

TOTAL

	January 2021	April 2021
Number of Employed Clients/Non-Clients	685	693
Number Employed 0-91 Days with Firm	28	20
Number Employed 92-365 Days with Firm	118	128
Number Employed 366+ Days with Firm	539	545
Associated Medicaid Clients	996	990
Family Medical/Pregnant Women	83	75
Children's Medical and SCHIP	587	584
New Adult	303	313
Persons with Disabilities	23	18
Other Coverage	0	0
Monthly Medical and MH Expenditures - All Funds	\$279,042	\$275,470
General Fund-Federal	\$197,699	\$197,772
General Fund-State and Other Sources	\$81,343	\$77,698

30. ROSS STORES INC

Clients and non-clients with dependents with Washington Apple Health coverage, by type of coverage

Associated Washington Apple Health (Medicaid) clients and estimated medical and mental health expenditures PREPARED BY: DSHS Research and Data Analysis Division, October 2021

Employed Medicaid clients and their Medicaid-covered dependents

	January 2021	April 2021
Number of Employed Clients	566	563
Number Employed 0-91 Days with Firm	32	17
Number Employed 92-365 Days with Firm	116	137
Number Employed 366+ Days with Firm	418	409
Associated Medicaid Clients	1,001	958
Family Medical/Pregnant Women	112	108
Children's Medical and SCHIP	450	413
New Adult	422	421
Persons with Disabilities	14	14
Other Coverage	3	2
Monthly Medical and MH Expenditures - All Funds	\$307,126	\$297,903
General Fund-Federal	\$234,091	\$229,349
General Fund-State and Other Sources	\$73,035	\$68,554

Non-client individuals with dependents with Medicaid coverage

	January 2021	April 2021
Number of Employed Non-Clients	117	113
Number Employed 0-91 Days with Firm	3	0
Number Employed 92-365 Days with Firm	11	10
Number Employed 366+ Days with Firm	103	103
Associated Medicaid Clients	157	150
Family Medical/Pregnant Women	2	2
Children's Medical and SCHIP	150	140
New Adult	5	8
Persons with Disabilities	0	0
Other Coverage	0	0
Monthly Medical and MH Expenditures - All Funds	\$30,520	\$29,868
General Fund-Federal	\$16,793	\$17,042
General Fund-State and Other Sources	\$13,727	\$12,827

TOTAL

	January 2021	April 2021
Number of Employed Clients/Non-Clients	683	676
Number Employed 0-91 Days with Firm	35	17
Number Employed 92-365 Days with Firm	127	147
Number Employed 366+ Days with Firm	521	512
Associated Medicaid Clients	1,158	1,108
Family Medical/Pregnant Women	114	110
Children's Medical and SCHIP	600	553
New Adult	427	429
Persons with Disabilities	14	14
Other Coverage	3	2
Monthly Medical and MH Expenditures - All Funds	\$337,647	\$327,771
General Fund-Federal	\$250,885	\$246,390
General Fund-State and Other Sources	\$86,762	\$81,380

DATA SOURCES: This report is based on the analysis of Automated Client Eligibility System (ACES) employer name data linked to ProviderOne eligibility data. ACES employer name information does not permit the identification of separately owned franchises operating under the same business name. The employer name information used in this report is self-reported; it is not a required element of the application for public assistance and is not independently verified by DSHS.

31. US POSTAL SERVICE

Clients and non-clients with dependents with Washington Apple Health coverage, by type of coverage

Associated Washington Apple Health (Medicaid) clients and estimated medical and mental health expenditures PREPARED BY: DSHS Research and Data Analysis Division, October 2021

Employed Medicaid clients and their Medicaid-covered dependents

	January 2021	April 2021
Number of Employed Clients	335	367
Number Employed 0-91 Days with Firm	22	21
Number Employed 92-365 Days with Firm	81	104
Number Employed 366+ Days with Firm	232	242
Associated Medicaid Clients	957	1,044
Family Medical/Pregnant Women	109	120
Children's Medical and SCHIP	548	599
New Adult	294	318
Persons with Disabilities	5	6
Other Coverage	1	1
Monthly Medical and MH Expenditures - All Funds	\$267,806	\$292,397
General Fund-Federal	\$190,116	\$207,004
General Fund-State and Other Sources	\$77,691	\$85,393

Non-client individuals with dependents with Medicaid coverage

	January 2021	April 2021
Number of Employed Non-Clients	303	297
Number Employed 0-91 Days with Firm	3	3
Number Employed 92-365 Days with Firm	9	9
Number Employed 366+ Days with Firm	291	285
Associated Medicaid Clients	653	630
Family Medical/Pregnant Women	11	12
Children's Medical and SCHIP	620	596
New Adult	19	19
Persons with Disabilities	2	2
Other Coverage	1	1
Monthly Medical and MH Expenditures - All Funds	\$128,288	\$124,311
General Fund-Federal	\$70,958	\$69,135
General Fund-State and Other Sources	\$57,330	\$55,176

TOTAL

	January 2021	April 2021
Number of Employed Clients/Non-Clients	638	664
Number Employed 0-91 Days with Firm	25	24
Number Employed 92-365 Days with Firm	90	113
Number Employed 366+ Days with Firm	523	527
Associated Medicaid Clients	1,610	1,674
Family Medical/Pregnant Women	120	132
Children's Medical and SCHIP	1,168	1,195
New Adult	313	337
Persons with Disabilities	7	8
Other Coverage	2	2
Monthly Medical and MH Expenditures - All Funds	\$396,094	\$416,708
General Fund-Federal	\$261,074	\$276,139
General Fund-State and Other Sources	\$135,021	\$140,569

32. CATHOLIC COMMUNITY SERVICES

Clients and non-clients with dependents with Washington Apple Health coverage, by type of coverage

Associated Washington Apple Health (Medicaid) clients and estimated medical and mental health expenditures PREPARED BY: DSHS Research and Data Analysis Division, October 2021

Employed Medicaid clients and their Medicaid-covered dependents

	January 2021	April 2021
Number of Employed Clients	413	429
Number Employed 0-91 Days with Firm	15	14
Number Employed 92-365 Days with Firm	114	107
Number Employed 366+ Days with Firm	284	308
Associated Medicaid Clients	935	960
Family Medical/Pregnant Women	88	92
Children's Medical and SCHIP	501	507
New Adult	328	344
Persons with Disabilities	12	11
Other Coverage	6	6
Monthly Medical and MH Expenditures - All Funds	\$268,772	\$277,908
General Fund-Federal	\$196,509	\$204,252
General Fund-State and Other Sources	\$72,263	\$73,656

Non-client individuals with dependents with Medicaid coverage

	January 2021	April 2021
Number of Employed Non-Clients	227	224
Number Employed 0-91 Days with Firm	5	5
Number Employed 92-365 Days with Firm	14	11
Number Employed 366+ Days with Firm	208	208
Associated Medicaid Clients	345	351
Family Medical/Pregnant Women	2	4
Children's Medical and SCHIP	324	327
New Adult	18	19
Persons with Disabilities	1	1
Other Coverage	0	0
Monthly Medical and MH Expenditures - All Funds	\$68,530	\$70,297
General Fund-Federal	\$39,192	\$39,964
General Fund-State and Other Sources	\$29,338	\$30,332

TOTAL

	January 2021	April 2021
Number of Employed Clients/Non-Clients	640	653
Number Employed 0-91 Days with Firm	20	19
Number Employed 92-365 Days with Firm	128	118
Number Employed 366+ Days with Firm	492	516
Associated Medicaid Clients	1,280	1,311
Family Medical/Pregnant Women	90	96
Children's Medical and SCHIP	825	834
New Adult	346	363
Persons with Disabilities	13	12
Other Coverage	6	6
Monthly Medical and MH Expenditures - All Funds	\$337,302	\$348,205
General Fund-Federal	\$235,701	\$244,216
General Fund-State and Other Sources	\$101,600	\$103,988

DATA SOURCES: This report is based on the analysis of Automated Client Eligibility System (ACES) employer name data linked to ProviderOne eligibility data. ACES employer name information does not permit the identification of separately owned franchises operating under the same business name. The employer name information used in this report is self-reported; it is not a required element of the application for public assistance and is not independently verified by DSHS.

33. UNIVERSITY OF WASHINGTON

Clients and non-clients with dependents with Washington Apple Health coverage, by type of coverage

Associated Washington Apple Health (Medicaid) clients and estimated medical and mental health expenditures PREPARED BY: DSHS Research and Data Analysis Division, October 2021

Employed Medicaid clients and their Medicaid-covered dependents

	January 2021	April 2021
Number of Employed Clients	390	461
Number Employed 0-91 Days with Firm	11	35
Number Employed 92-365 Days with Firm	51	72
Number Employed 366+ Days with Firm	328	354
Associated Medicaid Clients	664	734
Family Medical/Pregnant Women	54	53
Children's Medical and SCHIP	250	266
New Adult	342	399
Persons with Disabilities	16	14
Other Coverage	2	2
Monthly Medical and MH Expenditures - All Funds	\$213,257	\$237,802
General Fund-Federal	\$171,856	\$195,039
General Fund-State and Other Sources	\$41,401	\$42,763

Non-client individuals with dependents with Medicaid coverage

	January 2021	April 2021
Number of Employed Non-Clients	216	214
Number Employed 0-91 Days with Firm	0	1
Number Employed 92-365 Days with Firm	8	8
Number Employed 366+ Days with Firm	208	205
Associated Medicaid Clients	410	411
Family Medical/Pregnant Women	2	2
Children's Medical and SCHIP	385	379
New Adult	19	24
Persons with Disabilities	3	5
Other Coverage	1	1
Monthly Medical and MH Expenditures - All Funds	\$81,928	\$84,007
General Fund-Federal	\$46,516	\$48,430
General Fund-State and Other Sources	\$35,412	\$35,576

TOTAL

	January 2021	April 2021
Number of Employed Clients/Non-Clients	606	675
Number Employed 0-91 Days with Firm	11	36
Number Employed 92-365 Days with Firm	59	80
Number Employed 366+ Days with Firm	536	559
Associated Medicaid Clients	1,074	1,145
Family Medical/Pregnant Women	56	55
Children's Medical and SCHIP	635	645
New Adult	361	423
Persons with Disabilities	19	19
Other Coverage	3	3
Monthly Medical and MH Expenditures - All Funds	\$295,185	\$321,809
General Fund-Federal	\$218,373	\$243,469
General Fund-State and Other Sources	\$76,812	\$78,340

34. ABM INDUSTRIES INCORPORATED

Clients and non-clients with dependents with Washington Apple Health coverage, by type of coverage

Associated Washington Apple Health (Medicaid) clients and estimated medical and mental health expenditures PREPARED BY: DSHS Research and Data Analysis Division, October 2021

Employed Medicaid clients and their Medicaid-covered dependents

	January 2021	April 2021
Number of Employed Clients	387	402
Number Employed 0-91 Days with Firm	20	13
Number Employed 92-365 Days with Firm	113	114
Number Employed 366+ Days with Firm	254	275
Associated Medicaid Clients	1,000	1,056
Family Medical/Pregnant Women	99	107
Children's Medical and SCHIP	566	590
New Adult	320	340
Persons with Disabilities	11	13
Other Coverage	4	6
Monthly Medical and MH Expenditures - All Funds	\$282,105	\$299,392
General Fund-Federal	\$202,003	\$214,382
General Fund-State and Other Sources	\$80,102	\$85,011

Non-client individuals with dependents with Medicaid coverage

	January 2021	April 2021
Number of Employed Non-Clients	235	217
Number Employed 0-91 Days with Firm	4	2
Number Employed 92-365 Days with Firm	28	22
Number Employed 366+ Days with Firm	203	193
Associated Medicaid Clients	480	440
Family Medical/Pregnant Women	9	11
Children's Medical and SCHIP	448	403
New Adult	17	20
Persons with Disabilities	5	5
Other Coverage	1	1
Monthly Medical and MH Expenditures - All Funds	\$96,269	\$90,198
General Fund-Federal	\$51,917	\$49,295
General Fund-State and Other Sources	\$44,352	\$40,903

TOTAL

	January 2021	April 2021
Number of Employed Clients/Non-Clients	622	619
Number Employed 0-91 Days with Firm	24	15
Number Employed 92-365 Days with Firm	141	136
Number Employed 366+ Days with Firm	457	468
Associated Medicaid Clients	1,480	1,496
Family Medical/Pregnant Women	108	118
Children's Medical and SCHIP	1,014	993
New Adult	337	360
Persons with Disabilities	16	18
Other Coverage	5	7
Monthly Medical and MH Expenditures - All Funds	\$378,375	\$389,590
General Fund-Federal	\$253,921	\$263,676
General Fund-State and Other Sources	\$124,454	\$125,914

DATA SOURCES: This report is based on the analysis of Automated Client Eligibility System (ACES) employer name data linked to ProviderOne eligibility data. ACES employer name information does not permit the identification of separately owned franchises operating under the same business name. The employer name information used in this report is self-reported; it is not a required element of the application for public assistance and is not independently verified by DSHS.

35. STEMILT GROWERS INC

Clients and non-clients with dependents with Washington Apple Health coverage, by type of coverage

Associated Washington Apple Health (Medicaid) clients and estimated medical and mental health expenditures PREPARED BY: DSHS Research and Data Analysis Division, October 2021

Employed Medicaid clients and their Medicaid-covered dependents

	January 2021	April 2021
Number of Employed Clients	125	124
Number Employed 0-91 Days with Firm	0	5
Number Employed 92-365 Days with Firm	15	10
Number Employed 366+ Days with Firm	110	109
Associated Medicaid Clients	273	271
Family Medical/Pregnant Women	15	12
Children's Medical and SCHIP	141	139
New Adult	114	115
Persons with Disabilities	3	3
Other Coverage	0	2
Monthly Medical and MH Expenditures - All Funds	\$80,159	\$79,372
General Fund-Federal	\$61,844	\$61,450
General Fund-State and Other Sources	\$18,315	\$17,922

Non-client individuals with dependents with Medicaid coverage

	January 2021	April 2021
Number of Employed Non-Clients	476	479
Number Employed 0-91 Days with Firm	1	8
Number Employed 92-365 Days with Firm	20	19
Number Employed 366+ Days with Firm	455	452
Associated Medicaid Clients	854	875
Family Medical/Pregnant Women	4	4
Children's Medical and SCHIP	814	829
New Adult	35	41
Persons with Disabilities	0	0
Other Coverage	1	1
Monthly Medical and MH Expenditures - All Funds	\$163,896	\$169,119
General Fund-Federal	\$89,251	\$92,875
General Fund-State and Other Sources	\$74,644	\$76,244

TOTAL

	January 2021	April 2021
Number of Employed Clients/Non-Clients	601	603
Number Employed 0-91 Days with Firm	1	13
Number Employed 92-365 Days with Firm	35	29
Number Employed 366+ Days with Firm	565	561
Associated Medicaid Clients	1,127	1,146
Family Medical/Pregnant Women	19	16
Children's Medical and SCHIP	955	968
New Adult	149	156
Persons with Disabilities	3	3
Other Coverage	1	3
Monthly Medical and MH Expenditures - All Funds	\$244,054	\$248,490
General Fund-Federal	\$151,095	\$154,325
General Fund-State and Other Sources	\$92,959	\$94,165

DATA SOURCES: This report is based on the analysis of Automated Client Eligibility System (ACES) employer name data linked to ProviderOne eligibility data. ACES employer name information does not permit the identification of separately owned franchises operating under the same business name. The employer name information used in this report is self-reported; it is not a required element of the application for public assistance and is not independently verified by DSHS.

36. CORPORATION FOR NATIONAL AND COMMUNITY SERVICE

Clients and non-clients with dependents with Washington Apple Health coverage, by type of coverage Associated Washington Apple Health (Medicaid) clients and estimated medical and mental health expenditures PREPARED BY: DSHS Research and Data Analysis Division, October 2021

Employed Medicaid clients and their Medicaid-covered dependents

	January 2021	April 2021
Number of Employed Clients	553	555
Number Employed 0-91 Days with Firm	24	6
Number Employed 92-365 Days with Firm	64	87
Number Employed 366+ Days with Firm	465	462
Associated Medicaid Clients	654	638
Family Medical/Pregnant Women	35	35
Children's Medical and SCHIP	93	82
New Adult	523	516
Persons with Disabilities	2	3
Other Coverage	1	2
Monthly Medical and MH Expenditures - All Funds	\$242,457	\$238,627
General Fund-Federal	\$221,266	\$217,958
General Fund-State and Other Sources	\$21,192	\$20,670

Non-client individuals with dependents with Medicaid coverage

	January 2021	April 2021
Number of Employed Non-Clients	46	46
Number Employed 0-91 Days with Firm	0	0
Number Employed 92-365 Days with Firm	1	2
Number Employed 366+ Days with Firm	45	44
Associated Medicaid Clients	54	55
Family Medical/Pregnant Women	2	3
Children's Medical and SCHIP	47	47
New Adult	5	5
Persons with Disabilities	0	0
Other Coverage	0	0
Monthly Medical and MH Expenditures - All Funds	\$11,497	\$11,918
General Fund-Federal	\$7,090	\$7,300
General Fund-State and Other Sources	\$4,407	\$4,618

TOTAL

	January 2021	April 2021
Number of Employed Clients/Non-Clients	599	601
Number Employed 0-91 Days with Firm	24	6
Number Employed 92-365 Days with Firm	65	89
Number Employed 366+ Days with Firm	510	506
Associated Medicaid Clients	708	693
Family Medical/Pregnant Women	37	38
Children's Medical and SCHIP	140	129
New Adult	528	521
Persons with Disabilities	2	3
Other Coverage	1	2
Monthly Medical and MH Expenditures - All Funds	\$253,954	\$250,545
General Fund-Federal	\$228,355	\$225,258
General Fund-State and Other Sources	\$25,599	\$25,287

37. WALGREENS BOOTS ALLIANCE

Clients and non-clients with dependents with Washington Apple Health coverage, by type of coverage

Associated Washington Apple Health (Medicaid) clients and estimated medical and mental health expenditures PREPARED BY: DSHS Research and Data Analysis Division, October 2021

Employed Medicaid clients and their Medicaid-covered dependents

	January 2021	April 2021
Number of Employed Clients	403	422
Number Employed 0-91 Days with Firm	16	16
Number Employed 92-365 Days with Firm	91	92
Number Employed 366+ Days with Firm	296	314
Associated Medicaid Clients	735	759
Family Medical/Pregnant Women	72	75
Children's Medical and SCHIP	325	331
New Adult	283	297
Persons with Disabilities	49	49
Other Coverage	6	7
Monthly Medical and MH Expenditures - All Funds	\$238,547	\$246,536
General Fund-Federal	\$173,208	\$179,822
General Fund-State and Other Sources	\$65,339	\$66,714

Non-client individuals with dependents with Medicaid coverage

	January 2021	April 2021
Number of Employed Non-Clients	184	185
Number Employed 0-91 Days with Firm	1	1
Number Employed 92-365 Days with Firm	5	3
Number Employed 366+ Days with Firm	178	181
Associated Medicaid Clients	297	297
Family Medical/Pregnant Women	0	0
Children's Medical and SCHIP	290	289
New Adult	7	7
Persons with Disabilities	0	1
Other Coverage	0	0
Monthly Medical and MH Expenditures - All Funds	\$56,113	\$56,658
General Fund-Federal	\$31,315	\$31,560
General Fund-State and Other Sources	\$24,798	\$25,098

TOTAL

	January 2021	April 2021
Number of Employed Clients/Non-Clients	587	607
Number Employed 0-91 Days with Firm	17	17
Number Employed 92-365 Days with Firm	96	95
Number Employed 366+ Days with Firm	474	495
Associated Medicaid Clients	1,032	1,056
Family Medical/Pregnant Women	72	75
Children's Medical and SCHIP	615	620
New Adult	290	304
Persons with Disabilities	49	50
Other Coverage	6	7
Monthly Medical and MH Expenditures - All Funds	\$294,660	\$303,195
General Fund-Federal	\$204,523	\$211,382
General Fund-State and Other Sources	\$90,137	\$91,813

DATA SOURCES: This report is based on the analysis of Automated Client Eligibility System (ACES) employer name data linked to ProviderOne eligibility data. ACES employer name information does not permit the identification of separately owned franchises operating under the same business name. The employer name information used in this report is self-reported; it is not a required element of the application for public assistance and is not independently verified by DSHS.

38. TJX COMPANIES INC

Clients and non-clients with dependents with Washington Apple Health coverage, by type of coverage

Associated Washington Apple Health (Medicaid) clients and estimated medical and mental health expenditures PREPARED BY: DSHS Research and Data Analysis Division, October 2021

Employed Medicaid clients and their Medicaid-covered dependents

	January 2021	April 2021
Number of Employed Clients	501	512
Number Employed 0-91 Days with Firm	34	15
Number Employed 92-365 Days with Firm	69	113
Number Employed 366+ Days with Firm	398	384
Associated Medicaid Clients	681	674
Family Medical/Pregnant Women	80	77
Children's Medical and SCHIP	247	231
New Adult	299	313
Persons with Disabilities	49	47
Other Coverage	6	6
Monthly Medical and MH Expenditures - All Funds	\$234,140	\$233,529
General Fund-Federal	\$173,937	\$176,331
General Fund-State and Other Sources	\$60,203	\$57,197

Non-client individuals with dependents with Medicaid coverage

	January 2021	April 2021
Number of Employed Non-Clients	81	78
Number Employed 0-91 Days with Firm	3	2
Number Employed 92-365 Days with Firm	7	7
Number Employed 366+ Days with Firm	71	69
Associated Medicaid Clients	104	106
Family Medical/Pregnant Women	1	1
Children's Medical and SCHIP	99	101
New Adult	3	2
Persons with Disabilities	0	1
Other Coverage	1	1
Monthly Medical and MH Expenditures - All Funds	\$20,225	\$20,926
General Fund-Federal	\$11,031	\$11,162
General Fund-State and Other Sources	\$9,195	\$9,764

TOTAL

	January 2021	April 2021
Number of Employed Clients/Non-Clients	582	590
Number Employed 0-91 Days with Firm	37	17
Number Employed 92-365 Days with Firm	76	120
Number Employed 366+ Days with Firm	469	453
Associated Medicaid Clients	785	780
Family Medical/Pregnant Women	81	78
Children's Medical and SCHIP	346	332
New Adult	302	315
Persons with Disabilities	49	48
Other Coverage	7	7
Monthly Medical and MH Expenditures - All Funds	\$254,365	\$254,455
General Fund-Federal	\$184,968	\$187,494
General Fund-State and Other Sources	\$69,397	\$66,961

DATA SOURCES: This report is based on the analysis of Automated Client Eligibility System (ACES) employer name data linked to ProviderOne eligibility data. ACES employer name information does not permit the identification of separately owned franchises operating under the same business name. The employer name information used in this report is self-reported; it is not a required element of the application for public assistance and is not independently verified by DSHS.

39. YMCA

Clients and non-clients with dependents with Washington Apple Health coverage, by type of coverage

Associated Washington Apple Health (Medicaid) clients and estimated medical and mental health expenditures PREPARED BY: DSHS Research and Data Analysis Division, October 2021

Employed Medicaid clients and their Medicaid-covered dependents

	January 2021	April 2021
Number of Employed Clients	477	447
Number Employed 0-91 Days with Firm	11	8
Number Employed 92-365 Days with Firm	34	31
Number Employed 366+ Days with Firm	432	408
Associated Medicaid Clients	679	656
Family Medical/Pregnant Women	55	55
Children's Medical and SCHIP	246	241
New Adult	345	336
Persons with Disabilities	33	24
Other Coverage	0	0
Monthly Medical and MH Expenditures - All Funds	\$227,290	\$215,487
General Fund-Federal	\$179,679	\$172,056
General Fund-State and Other Sources	\$47,610	\$43,432

Non-client individuals with dependents with Medicaid coverage

	January 2021	April 2021
Number of Employed Non-Clients	118	117
Number Employed 0-91 Days with Firm	0	1
Number Employed 92-365 Days with Firm	4	4
Number Employed 366+ Days with Firm	114	112
Associated Medicaid Clients	151	152
Family Medical/Pregnant Women	0	1
Children's Medical and SCHIP	142	141
New Adult	8	9
Persons with Disabilities	0	0
Other Coverage	1	1
Monthly Medical and MH Expenditures - All Funds	\$29,667	\$30,311
General Fund-Federal	\$17,347	\$17,723
General Fund-State and Other Sources	\$12,320	\$12,588

TOTAL

	January 2021	April 2021
Number of Employed Clients/Non-Clients	595	564
Number Employed 0-91 Days with Firm	11	9
Number Employed 92-365 Days with Firm	38	35
Number Employed 366+ Days with Firm	546	520
Associated Medicaid Clients	830	808
Family Medical/Pregnant Women	55	56
Children's Medical and SCHIP	388	382
New Adult	353	345
Persons with Disabilities	33	24
Other Coverage	1	1
Monthly Medical and MH Expenditures - All Funds	\$256,956	\$245,798
General Fund-Federal	\$197,026	\$189,779
General Fund-State and Other Sources	\$59,930	\$56,019

40. WINCO FOODS INC

Clients and non-clients with dependents with Washington Apple Health coverage, by type of coverage

Associated Washington Apple Health (Medicaid) clients and estimated medical and mental health expenditures PREPARED BY: DSHS Research and Data Analysis Division, October 2021

Employed Medicaid clients and their Medicaid-covered dependents

	January 2021	April 2021
Number of Employed Clients	380	408
Number Employed 0-91 Days with Firm	23	30
Number Employed 92-365 Days with Firm	82	87
Number Employed 366+ Days with Firm	275	291
Associated Medicaid Clients	704	722
Family Medical/Pregnant Women	60	59
Children's Medical and SCHIP	308	305
New Adult	320	341
Persons with Disabilities	13	14
Other Coverage	3	3
Monthly Medical and MH Expenditures - All Funds	\$220,385	\$228,243
General Fund-Federal	\$171,281	\$179,229
General Fund-State and Other Sources	\$49,104	\$49,014

Non-client individuals with dependents with Medicaid coverage

	January 2021	April 2021
Number of Employed Non-Clients	150	148
Number Employed 0-91 Days with Firm	0	3
Number Employed 92-365 Days with Firm	5	2
Number Employed 366+ Days with Firm	145	143
Associated Medicaid Clients	252	240
Family Medical/Pregnant Women	1	1
Children's Medical and SCHIP	239	223
New Adult	9	13
Persons with Disabilities	1	1
Other Coverage	2	2
Monthly Medical and MH Expenditures - All Funds	\$49,331	\$48,056
General Fund-Federal	\$26,813	\$27,108
General Fund-State and Other Sources	\$22,518	\$20,948

TOTAL

	January 2021	April 2021
Number of Employed Clients/Non-Clients	530	556
Number Employed 0-91 Days with Firm	23	33
Number Employed 92-365 Days with Firm	87	89
Number Employed 366+ Days with Firm	420	434
Associated Medicaid Clients	956	962
Family Medical/Pregnant Women	61	60
Children's Medical and SCHIP	547	528
New Adult	329	354
Persons with Disabilities	14	15
Other Coverage	5	5
Monthly Medical and MH Expenditures - All Funds	\$269,716	\$276,299
General Fund-Federal	\$198,094	\$206,337
General Fund-State and Other Sources	\$71,622	\$69,962

DATA SOURCES: This report is based on the analysis of Automated Client Eligibility System (ACES) employer name data linked to ProviderOne eligibility data. ACES employer name information does not permit the identification of separately owned franchises operating under the same business name. The employer name information used in this report is self-reported; it is not a required element of the application for public assistance and is not independently verified by DSHS.

41. BERKSHIRE HATHAWAY

Clients and non-clients with dependents with Washington Apple Health coverage, by type of coverage

Associated Washington Apple Health (Medicaid) clients and estimated medical and mental health expenditures PREPARED BY: DSHS Research and Data Analysis Division, October 2021

Employed Medicaid clients and their Medicaid-covered dependents

	January 2021	April 2021
Number of Employed Clients	443	449
Number Employed 0-91 Days with Firm	7	23
Number Employed 92-365 Days with Firm	90	81
Number Employed 366+ Days with Firm	346	345
Associated Medicaid Clients	535	557
Family Medical/Pregnant Women	56	50
Children's Medical and SCHIP	198	209
New Adult	273	290
Persons with Disabilities	8	8
Other Coverage	0	0
Monthly Medical and MH Expenditures - All Funds	\$174,442	\$180,733
General Fund-Federal	\$139,529	\$145,846
General Fund-State and Other Sources	\$34,914	\$34,888

Non-client individuals with dependents with Medicaid coverage

	January 2021	April 2021
Number of Employed Non-Clients	89	88
Number Employed 0-91 Days with Firm	0	3
Number Employed 92-365 Days with Firm	3	1
Number Employed 366+ Days with Firm	86	84
Associated Medicaid Clients	135	126
Family Medical/Pregnant Women	2	1
Children's Medical and SCHIP	128	120
New Adult	5	5
Persons with Disabilities	0	0
Other Coverage	0	0
Monthly Medical and MH Expenditures - All Funds	\$26,364	\$24,464
General Fund-Federal	\$14,604	\$13,654
General Fund-State and Other Sources	\$11,760	\$10,810

TOTAL

	January 2021	April 2021
Number of Employed Clients/Non-Clients	532	537
Number Employed 0-91 Days with Firm	7	26
Number Employed 92-365 Days with Firm	93	82
Number Employed 366+ Days with Firm	432	429
Associated Medicaid Clients	670	683
Family Medical/Pregnant Women	58	51
Children's Medical and SCHIP	326	329
New Adult	278	295
Persons with Disabilities	8	8
Other Coverage	0	0
Monthly Medical and MH Expenditures - All Funds	\$200,806	\$205,197
General Fund-Federal	\$154,132	\$159,499
General Fund-State and Other Sources	\$46,674	\$45,698

42. ALLEGIS GROUP

Clients and non-clients with dependents with Washington Apple Health coverage, by type of coverage

Associated Washington Apple Health (Medicaid) clients and estimated medical and mental health expenditures PREPARED BY: DSHS Research and Data Analysis Division, October 2021

Employed Medicaid clients and their Medicaid-covered dependents

	January 2021	April 2021
Number of Employed Clients	319	366
Number Employed 0-91 Days with Firm	30	49
Number Employed 92-365 Days with Firm	109	122
Number Employed 366+ Days with Firm	180	195
Associated Medicaid Clients	677	770
Family Medical/Pregnant Women	89	99
Children's Medical and SCHIP	312	353
New Adult	272	308
Persons with Disabilities	3	8
Other Coverage	1	2
Monthly Medical and MH Expenditures - All Funds	\$205,536	\$234,435
General Fund-Federal	\$154,797	\$176,104
General Fund-State and Other Sources	\$50,739	\$58,331

Non-client individuals with dependents with Medicaid coverage

	January 2021	April 2021
Number of Employed Non-Clients	175	179
Number Employed 0-91 Days with Firm	6	5
Number Employed 92-365 Days with Firm	20	26
Number Employed 366+ Days with Firm	149	148
Associated Medicaid Clients	318	329
Family Medical/Pregnant Women	10	10
Children's Medical and SCHIP	294	304
New Adult	14	15
Persons with Disabilities	0	0
Other Coverage	0	0
Monthly Medical and MH Expenditures - All Funds	\$63,766	\$65,957
General Fund-Federal	\$36,342	\$37,737
General Fund-State and Other Sources	\$27,424	\$28,219

TOTAL

	January 2021	April 2021
Number of Employed Clients/Non-Clients	494	545
Number Employed 0-91 Days with Firm	36	54
Number Employed 92-365 Days with Firm	129	148
Number Employed 366+ Days with Firm	329	343
Associated Medicaid Clients	995	1,099
Family Medical/Pregnant Women	99	109
Children's Medical and SCHIP	606	657
New Adult	286	323
Persons with Disabilities	3	8
Other Coverage	1	2
Monthly Medical and MH Expenditures - All Funds	\$269,302	\$300,392
General Fund-Federal	\$191,139	\$213,841
General Fund-State and Other Sources	\$78,163	\$86,550

DATA SOURCES: This report is based on the analysis of Automated Client Eligibility System (ACES) employer name data linked to ProviderOne eligibility data. ACES employer name information does not permit the identification of separately owned franchises operating under the same business name. The employer name information used in this report is self-reported; it is not a required element of the application for public assistance and is not independently verified by DSHS.

43. TRUEBLUE INC

Clients and non-clients with dependents with Washington Apple Health coverage, by type of coverage

Associated Washington Apple Health (Medicaid) clients and estimated medical and mental health expenditures PREPARED BY: DSHS Research and Data Analysis Division, October 2021

Employed Medicaid clients and their Medicaid-covered dependents

	January 2021	April 2021
Number of Employed Clients	457	465
Number Employed 0-91 Days with Firm	22	39
Number Employed 92-365 Days with Firm	130	118
Number Employed 366+ Days with Firm	305	308
Associated Medicaid Clients	566	563
Family Medical/Pregnant Women	39	40
Children's Medical and SCHIP	106	99
New Adult	408	416
Persons with Disabilities	13	8
Other Coverage	0	0
Monthly Medical and MH Expenditures - All Funds	\$208,539	\$207,400
General Fund-Federal	\$182,417	\$183,379
General Fund-State and Other Sources	\$26,121	\$24,021

Non-client individuals with dependents with Medicaid coverage

	January 2021	April 2021
Number of Employed Non-Clients	52	57
Number Employed 0-91 Days with Firm	2	1
Number Employed 92-365 Days with Firm	2	3
Number Employed 366+ Days with Firm	48	53
Associated Medicaid Clients	78	85
Family Medical/Pregnant Women	1	1
Children's Medical and SCHIP	74	77
New Adult	3	7
Persons with Disabilities	0	0
Other Coverage	0	0
Monthly Medical and MH Expenditures - All Funds	\$15,223	\$17,372
General Fund-Federal	\$8,514	\$10,354
General Fund-State and Other Sources	\$6,709	\$7,018

TOTAL

	January 2021	April 2021
Number of Employed Clients/Non-Clients	509	522
Number Employed 0-91 Days with Firm	24	40
Number Employed 92-365 Days with Firm	132	121
Number Employed 366+ Days with Firm	353	361
Associated Medicaid Clients	644	648
Family Medical/Pregnant Women	40	41
Children's Medical and SCHIP	180	176
New Adult	411	423
Persons with Disabilities	13	8
Other Coverage	0	0
Monthly Medical and MH Expenditures - All Funds	\$223,762	\$224,773
General Fund-Federal	\$190,932	\$193,734
General Fund-State and Other Sources	\$32,830	\$31,039

44. DOMINO'S PIZZA INC

Clients and non-clients with dependents with Washington Apple Health coverage, by type of coverage

Associated Washington Apple Health (Medicaid) clients and estimated medical and mental health expenditures PREPARED BY: DSHS Research and Data Analysis Division, October 2021

Employed Medicaid clients and their Medicaid-covered dependents

	January 2021	April 2021
Number of Employed Clients	420	429
Number Employed 0-91 Days with Firm	20	18
Number Employed 92-365 Days with Firm	79	88
Number Employed 366+ Days with Firm	321	323
Associated Medicaid Clients	616	626
Family Medical/Pregnant Women	48	50
Children's Medical and SCHIP	219	223
New Adult	338	343
Persons with Disabilities	11	10
Other Coverage	0	0
Monthly Medical and MH Expenditures - All Funds	\$203,119	\$206,099
General Fund-Federal	\$166,143	\$168,643
General Fund-State and Other Sources	\$36,977	\$37,455

Non-client individuals with dependents with Medicaid coverage

	January 2021	April 2021
Number of Employed Non-Clients	83	78
Number Employed 0-91 Days with Firm	3	1
Number Employed 92-365 Days with Firm	4	6
Number Employed 366+ Days with Firm	76	71
Associated Medicaid Clients	112	108
Family Medical/Pregnant Women	4	3
Children's Medical and SCHIP	106	101
New Adult	2	4
Persons with Disabilities	0	0
Other Coverage	0	0
Monthly Medical and MH Expenditures - All Funds	\$22,051	\$21,499
General Fund-Federal	\$11,737	\$11,899
General Fund-State and Other Sources	\$10,313	\$9,600

TOTAL

	January 2021	April 2021
Number of Employed Clients/Non-Clients	503	507
Number Employed 0-91 Days with Firm	23	19
Number Employed 92-365 Days with Firm	83	94
Number Employed 366+ Days with Firm	397	394
Associated Medicaid Clients	728	734
Family Medical/Pregnant Women	52	53
Children's Medical and SCHIP	325	324
New Adult	340	347
Persons with Disabilities	11	10
Other Coverage	0	0
Monthly Medical and MH Expenditures - All Funds	\$225,170	\$227,598
General Fund-Federal	\$177,880	\$180,543
General Fund-State and Other Sources	\$47,290	\$47,055

DATA SOURCES: This report is based on the analysis of Automated Client Eligibility System (ACES) employer name data linked to ProviderOne eligibility data. ACES employer name information does not permit the identification of separately owned franchises operating under the same business name. The employer name information used in this report is self-reported; it is not a required element of the application for public assistance and is not independently verified by DSHS.

45. DINE BRANDS GLOBAL INC

Clients and non-clients with dependents with Washington Apple Health coverage, by type of coverage Associated Washington Apple Health (Medicaid) clients and estimated medical and mental health expenditures PREPARED BY: DSHS Research and Data Analysis Division, October 2021

Employed Medicaid clients and their Medicaid-covered dependents

	January 2021	April 2021
Number of Employed Clients	335	336
Number Employed 0-91 Days with Firm	9	15
Number Employed 92-365 Days with Firm	66	53
Number Employed 366+ Days with Firm	260	268
Associated Medicaid Clients	580	570
Family Medical/Pregnant Women	51	50
Children's Medical and SCHIP	262	245
New Adult	260	269
Persons with Disabilities	7	6
Other Coverage	0	0
Monthly Medical and MH Expenditures - All Funds	\$178,112	\$177,417
General Fund-Federal	\$138,958	\$140,224
General Fund-State and Other Sources	\$39,153	\$37,193

Non-client individuals with dependents with Medicaid coverage

	January 2021	April 2021
Number of Employed Non-Clients	170	163
Number Employed 0-91 Days with Firm	0	2
Number Employed 92-365 Days with Firm	16	12
Number Employed 366+ Days with Firm	154	149
Associated Medicaid Clients	281	270
Family Medical/Pregnant Women	0	0
Children's Medical and SCHIP	275	262
New Adult	6	8
Persons with Disabilities	0	0
Other Coverage	0	0
Monthly Medical and MH Expenditures - All Funds	\$52,676	\$51,082
General Fund-Federal	\$28,273	\$27,694
General Fund-State and Other Sources	\$24,403	\$23,388

TOTAL

	January 2021	April 2021
Number of Employed Clients/Non-Clients	505	499
Number Employed 0-91 Days with Firm	9	17
Number Employed 92-365 Days with Firm	82	65
Number Employed 366+ Days with Firm	414	417
Associated Medicaid Clients	861	840
Family Medical/Pregnant Women	51	50
Children's Medical and SCHIP	537	507
New Adult	266	277
Persons with Disabilities	7	6
Other Coverage	0	0
Monthly Medical and MH Expenditures - All Funds	\$230,788	\$228,499
General Fund-Federal	\$167,231	\$167,917
General Fund-State and Other Sources	\$63,557	\$60,581

46. WASHINGTON FRUIT & PRODUCE

Clients and non-clients with dependents with Washington Apple Health coverage, by type of coverage

Associated Washington Apple Health (Medicaid) clients and estimated medical and mental health expenditures PREPARED BY: DSHS Research and Data Analysis Division, October 2021

Employed Medicaid clients and their Medicaid-covered dependents

	January 2021	April 2021
Number of Employed Clients	159	168
Number Employed 0-91 Days with Firm	6	11
Number Employed 92-365 Days with Firm	32	31
Number Employed 366+ Days with Firm	121	126
Associated Medicaid Clients	387	402
Family Medical/Pregnant Women	19	21
Children's Medical and SCHIP	215	217
New Adult	152	163
Persons with Disabilities	1	1
Other Coverage	0	0
Monthly Medical and MH Expenditures - All Funds	\$108,851	\$114,584
General Fund-Federal	\$83,240	\$88,379
General Fund-State and Other Sources	\$25,611	\$26,205

Non-client individuals with dependents with Medicaid coverage

	January 2021	April 2021
Number of Employed Non-Clients	296	329
Number Employed 0-91 Days with Firm	13	28
Number Employed 92-365 Days with Firm	37	46
Number Employed 366+ Days with Firm	246	255
Associated Medicaid Clients	670	761
Family Medical/Pregnant Women	4	5
Children's Medical and SCHIP	644	731
New Adult	22	25
Persons with Disabilities	0	0
Other Coverage	0	0
Monthly Medical and MH Expenditures - All Funds	\$127,232	\$144,526
General Fund-Federal	\$66,353	\$75,017
General Fund-State and Other Sources	\$60,879	\$69,509

TOTAL

	January 2021	April 2021
Number of Employed Clients/Non-Clients	455	497
Number Employed 0-91 Days with Firm	19	39
Number Employed 92-365 Days with Firm	69	77
Number Employed 366+ Days with Firm	367	381
Associated Medicaid Clients	1,057	1,163
Family Medical/Pregnant Women	23	26
Children's Medical and SCHIP	859	948
New Adult	174	188
Persons with Disabilities	1	1
Other Coverage	0	0
Monthly Medical and MH Expenditures - All Funds	\$236,083	\$259,110
General Fund-Federal	\$149,593	\$163,396
General Fund-State and Other Sources	\$86,490	\$95,714

47. WASHINGTON STATE UNIVERSITY

Clients and non-clients with dependents with Washington Apple Health coverage, by type of coverage

Associated Washington Apple Health (Medicaid) clients and estimated medical and mental health expenditures PREPARED BY: DSHS Research and Data Analysis Division, October 2021

Employed Medicaid clients and their Medicaid-covered dependents

	January 2021	April 2021
Number of Employed Clients	329	362
Number Employed 0-91 Days with Firm	1	21
Number Employed 92-365 Days with Firm	43	39
Number Employed 366+ Days with Firm	285	302
Associated Medicaid Clients	498	525
Family Medical/Pregnant Women	32	30
Children's Medical and SCHIP	156	150
New Adult	304	339
Persons with Disabilities	5	5
Other Coverage	1	1
Monthly Medical and MH Expenditures - All Funds	\$167,379	\$179,388
General Fund-Federal	\$141,759	\$154,408
General Fund-State and Other Sources	\$25,620	\$24,980

Non-client individuals with dependents with Medicaid coverage

	January 2021	April 2021
Number of Employed Non-Clients	127	127
Number Employed 0-91 Days with Firm	0	2
Number Employed 92-365 Days with Firm	6	3
Number Employed 366+ Days with Firm	121	122
Associated Medicaid Clients	237	243
Family Medical/Pregnant Women	7	5
Children's Medical and SCHIP	220	225
New Adult	9	12
Persons with Disabilities	1	1
Other Coverage	0	0
Monthly Medical and MH Expenditures - All Funds	\$47,797	\$49,082
General Fund-Federal	\$26,800	\$27,907
General Fund-State and Other Sources	\$20,996	\$21,175

TOTAL

	January 2021	April 2021
Number of Employed Clients/Non-Clients	456	489
Number Employed 0-91 Days with Firm	1	23
Number Employed 92-365 Days with Firm	49	42
Number Employed 366+ Days with Firm	406	424
Associated Medicaid Clients	735	768
Family Medical/Pregnant Women	39	35
Children's Medical and SCHIP	376	375
New Adult	313	351
Persons with Disabilities	6	6
Other Coverage	1	1
Monthly Medical and MH Expenditures - All Funds	\$215,175	\$228,470
General Fund-Federal	\$168,559	\$182,315
General Fund-State and Other Sources	\$46,616	\$46,155

48. MACY'S INC

Clients and non-clients with dependents with Washington Apple Health coverage, by type of coverage

Associated Washington Apple Health (Medicaid) clients and estimated medical and mental health expenditures PREPARED BY: DSHS Research and Data Analysis Division, October 2021

Employed Medicaid clients and their Medicaid-covered dependents

	January 2021	April 2021
Number of Employed Clients	362	344
Number Employed 0-91 Days with Firm	24	1
Number Employed 92-365 Days with Firm	24	41
Number Employed 366+ Days with Firm	314	302
Associated Medicaid Clients	546	511
Family Medical/Pregnant Women	56	45
Children's Medical and SCHIP	186	159
New Adult	295	297
Persons with Disabilities	9	9
Other Coverage	0	1
Monthly Medical and MH Expenditures - All Funds	\$179,570	\$170,865
General Fund-Federal	\$146,277	\$142,219
General Fund-State and Other Sources	\$33,293	\$28,646

Non-client individuals with dependents with Medicaid coverage

	January 2021	April 2021
Number of Employed Non-Clients	115	115
Number Employed 0-91 Days with Firm	2	0
Number Employed 92-365 Days with Firm	5	5
Number Employed 366+ Days with Firm	108	110
Associated Medicaid Clients	152	153
Family Medical/Pregnant Women	3	3
Children's Medical and SCHIP	144	145
New Adult	4	4
Persons with Disabilities	1	1
Other Coverage	0	0
Monthly Medical and MH Expenditures - All Funds	\$30,125	\$30,304
General Fund-Federal	\$16,953	\$17,125
General Fund-State and Other Sources	\$13,171	\$13,179

TOTAL

	January 2021	April 2021
Number of Employed Clients/Non-Clients	477	459
Number Employed 0-91 Days with Firm	26	1
Number Employed 92-365 Days with Firm	29	46
Number Employed 366+ Days with Firm	422	412
Associated Medicaid Clients	698	664
Family Medical/Pregnant Women	59	48
Children's Medical and SCHIP	330	304
New Adult	299	301
Persons with Disabilities	10	10
Other Coverage	0	1
Monthly Medical and MH Expenditures - All Funds	\$209,695	\$201,169
General Fund-Federal	\$163,230	\$159,344
General Fund-State and Other Sources	\$46,465	\$41,825

DATA SOURCES: This report is based on the analysis of Automated Client Eligibility System (ACES) employer name data linked to ProviderOne eligibility data. ACES employer name information does not permit the identification of separately owned franchises operating under the same business name. The employer name information used in this report is self-reported; it is not a required element of the application for public assistance and is not independently verified by DSHS.

49. RED ROBIN

Clients and non-clients with dependents with Washington Apple Health coverage, by type of coverage

Associated Washington Apple Health (Medicaid) clients and estimated medical and mental health expenditures PREPARED BY: DSHS Research and Data Analysis Division, October 2021

Employed Medicaid clients and their Medicaid-covered dependents

	January 2021	April 2021
Number of Employed Clients	336	345
Number Employed 0-91 Days with Firm	7	13
Number Employed 92-365 Days with Firm	55	48
Number Employed 366+ Days with Firm	274	284
Associated Medicaid Clients	582	596
Family Medical/Pregnant Women	57	53
Children's Medical and SCHIP	246	255
New Adult	269	276
Persons with Disabilities	9	11
Other Coverage	1	1
Monthly Medical and MH Expenditures - All Funds	\$183,036	\$187,263
General Fund-Federal	\$142,973	\$146,426
General Fund-State and Other Sources	\$40,063	\$40,837

Non-client individuals with dependents with Medicaid coverage

	January 2021	April 2021
Number of Employed Non-Clients	120	118
Number Employed 0-91 Days with Firm	0	0
Number Employed 92-365 Days with Firm	2	2
Number Employed 366+ Days with Firm	118	116
Associated Medicaid Clients	191	187
Family Medical/Pregnant Women	1	1
Children's Medical and SCHIP	187	181
New Adult	3	5
Persons with Disabilities	0	0
Other Coverage	0	0
Monthly Medical and MH Expenditures - All Funds	\$36,060	\$35,750
General Fund-Federal	\$19,646	\$19,847
General Fund-State and Other Sources	\$16,414	\$15,903

TOTAL

	January 2021	April 2021
Number of Employed Clients/Non-Clients	456	463
Number Employed 0-91 Days with Firm	7	13
Number Employed 92-365 Days with Firm	57	50
Number Employed 366+ Days with Firm	392	400
Associated Medicaid Clients	773	783
Family Medical/Pregnant Women	58	54
Children's Medical and SCHIP	433	436
New Adult	272	281
Persons with Disabilities	9	11
Other Coverage	1	1
Monthly Medical and MH Expenditures - All Funds	\$219,096	\$223,013
General Fund-Federal	\$162,619	\$166,273
General Fund-State and Other Sources	\$56,477	\$56,740

50. SEA MAR COMMUNITY HEALTH CENTERS

Clients and non-clients with dependents with Washington Apple Health coverage, by type of coverage Associated Washington Apple Health (Medicaid) clients and estimated medical and mental health expenditures PREPARED BY: DSHS Research and Data Analysis Division, October 2021

Employed Medicaid clients and their Medicaid-covered dependents

	January 2021	April 2021
Number of Employed Clients	183	207
Number Employed 0-91 Days with Firm	3	9
Number Employed 92-365 Days with Firm	28	27
Number Employed 366+ Days with Firm	152	171
Associated Medicaid Clients	495	549
Family Medical/Pregnant Women	52	61
Children's Medical and SCHIP	300	330
New Adult	142	157
Persons with Disabilities	1	1
Other Coverage	0	0
Monthly Medical and MH Expenditures - All Funds	\$134,645	\$149,693
General Fund-Federal	\$94,501	\$104,896
General Fund-State and Other Sources	\$40,144	\$44,797

Non-client individuals with dependents with Medicaid coverage

	January 2021	April 2021
Number of Employed Non-Clients	258	253
Number Employed 0-91 Days with Firm	0	1
Number Employed 92-365 Days with Firm	7	4
Number Employed 366+ Days with Firm	251	248
Associated Medicaid Clients	459	451
Family Medical/Pregnant Women	1	0
Children's Medical and SCHIP	449	440
New Adult	9	11
Persons with Disabilities	0	0
Other Coverage	0	0
Monthly Medical and MH Expenditures - All Funds	\$86,516	\$85,229
General Fund-Federal	\$47,719	\$47,459
General Fund-State and Other Sources	\$38,797	\$37,770

TOTAL

	January 2021	April 2021
Number of Employed Clients/Non-Clients	441	460
Number Employed 0-91 Days with Firm	3	10
Number Employed 92-365 Days with Firm	35	31
Number Employed 366+ Days with Firm	403	419
Associated Medicaid Clients	954	1,000
Family Medical/Pregnant Women	53	61
Children's Medical and SCHIP	749	770
New Adult	151	168
Persons with Disabilities	1	1
Other Coverage	0	0
Monthly Medical and MH Expenditures - All Funds	\$221,161	\$234,922
General Fund-Federal	\$142,221	\$152,355
General Fund-State and Other Sources	\$78,941	\$82,567

DATA SOURCES: This report is based on the analysis of Automated Client Eligibility System (ACES) employer name data linked to ProviderOne eligibility data. ACES employer name information does not permit the identification of separately owned franchises operating under the same business name. The employer name information used in this report is self-reported; it is not a required element of the application for public assistance and is not independently verified by DSHS.

51. CHI FRANCISCAN

Clients and non-clients with dependents with Washington Apple Health coverage, by type of coverage

Associated Washington Apple Health (Medicaid) clients and estimated medical and mental health expenditures PREPARED BY: DSHS Research and Data Analysis Division, October 2021

Employed Medicaid clients and their Medicaid-covered dependents

	January 2021	April 2021
Number of Employed Clients	200	209
Number Employed 0-91 Days with Firm	10	7
Number Employed 92-365 Days with Firm	32	27
Number Employed 366+ Days with Firm	158	175
Associated Medicaid Clients	467	490
Family Medical/Pregnant Women	50	51
Children's Medical and SCHIP	269	278
New Adult	142	156
Persons with Disabilities	6	5
Other Coverage	0	0
Monthly Medical and MH Expenditures - All Funds	\$131,763	\$138,147
General Fund-Federal	\$93,061	\$98,988
General Fund-State and Other Sources	\$38,702	\$39,160

Non-client individuals with dependents with Medicaid coverage

	January 2021	April 2021
Number of Employed Non-Clients	235	233
Number Employed 0-91 Days with Firm	1	1
Number Employed 92-365 Days with Firm	6	4
Number Employed 366+ Days with Firm	228	228
Associated Medicaid Clients	410	410
Family Medical/Pregnant Women	0	0
Children's Medical and SCHIP	400	400
New Adult	7	7
Persons with Disabilities	3	3
Other Coverage	0	0
Monthly Medical and MH Expenditures - All Funds	\$78,547	\$78,583
General Fund-Federal	\$42,997	\$43,208
General Fund-State and Other Sources	\$35,550	\$35,375

TOTAL

	January 2021	April 2021
Number of Employed Clients/Non-Clients	435	442
Number Employed 0-91 Days with Firm	11	8
Number Employed 92-365 Days with Firm	38	31
Number Employed 366+ Days with Firm	386	403
Associated Medicaid Clients	877	900
Family Medical/Pregnant Women	50	51
Children's Medical and SCHIP	669	678
New Adult	149	163
Persons with Disabilities	9	8
Other Coverage	0	0
Monthly Medical and MH Expenditures - All Funds	\$210,311	\$216,730
General Fund-Federal	\$136,058	\$142,196
General Fund-State and Other Sources	\$74,252	\$74,534

DATA SOURCES: This report is based on the analysis of Automated Client Eligibility System (ACES) employer name data linked to ProviderOne eligibility data. ACES employer name information does not permit the identification of separately owned franchises operating under the same business name. The employer name information used in this report is self-reported; it is not a required element of the application for public assistance and is not independently verified by DSHS.

52. BORTON & SONS INC

Clients and non-clients with dependents with Washington Apple Health coverage, by type of coverage

Associated Washington Apple Health (Medicaid) clients and estimated medical and mental health expenditures PREPARED BY: DSHS Research and Data Analysis Division, October 2021

Employed Medicaid clients and their Medicaid-covered dependents

	January 2021	April 2021
Number of Employed Clients	82	92
Number Employed 0-91 Days with Firm	1	2
Number Employed 92-365 Days with Firm	13	13
Number Employed 366+ Days with Firm	68	77
Associated Medicaid Clients	175	202
Family Medical/Pregnant Women	9	10
Children's Medical and SCHIP	92	107
New Adult	73	84
Persons with Disabilities	1	1
Other Coverage	0	0
Monthly Medical and MH Expenditures - All Funds	\$50,495	\$57,985
General Fund-Federal	\$39,053	\$44,791
General Fund-State and Other Sources	\$11,443	\$13,194

Non-client individuals with dependents with Medicaid coverage

	January 2021	April 2021
Number of Employed Non-Clients	311	310
Number Employed 0-91 Days with Firm	5	4
Number Employed 92-365 Days with Firm	25	29
Number Employed 366+ Days with Firm	281	277
Associated Medicaid Clients	662	658
Family Medical/Pregnant Women	8	7
Children's Medical and SCHIP	613	604
New Adult	41	47
Persons with Disabilities	0	0
Other Coverage	0	0
Monthly Medical and MH Expenditures - All Funds	\$131,109	\$131,560
General Fund-Federal	\$71,880	\$73,312
General Fund-State and Other Sources	\$59,229	\$58,248

TOTAL

	January 2021	April 2021
Number of Employed Clients/Non-Clients	393	402
Number Employed 0-91 Days with Firm	6	6
Number Employed 92-365 Days with Firm	38	42
Number Employed 366+ Days with Firm	349	354
Associated Medicaid Clients	837	860
Family Medical/Pregnant Women	17	17
Children's Medical and SCHIP	705	711
New Adult	114	131
Persons with Disabilities	1	1
Other Coverage	0	0
Monthly Medical and MH Expenditures - All Funds	\$181,604	\$189,545
General Fund-Federal	\$110,933	\$118,103
General Fund-State and Other Sources	\$70,672	\$71,442

DATA SOURCES: This report is based on the analysis of Automated Client Eligibility System (ACES) employer name data linked to ProviderOne eligibility data. ACES employer name information does not permit the identification of separately owned franchises operating under the same business name. The employer name information used in this report is self-reported; it is not a required element of the application for public assistance and is not independently verified by DSHS.

52. RITE AID

Clients and non-clients with dependents with Washington Apple Health coverage, by type of coverage

Associated Washington Apple Health (Medicaid) clients and estimated medical and mental health expenditures PREPARED BY: DSHS Research and Data Analysis Division, October 2021

Employed Medicaid clients and their Medicaid-covered dependents

	January 2021	April 2021
Number of Employed Clients	296	318
Number Employed 0-91 Days with Firm	18	14
Number Employed 92-365 Days with Firm	50	73
Number Employed 366+ Days with Firm	228	231
Associated Medicaid Clients	559	587
Family Medical/Pregnant Women	51	45
Children's Medical and SCHIP	256	266
New Adult	235	258
Persons with Disabilities	17	18
Other Coverage	0	0
Monthly Medical and MH Expenditures - All Funds	\$173,214	\$182,435
General Fund-Federal	\$131,697	\$140,710
General Fund-State and Other Sources	\$41,517	\$41,725

Non-client individuals with dependents with Medicaid coverage

	January 2021	April 2021
Number of Employed Non-Clients	92	89
Number Employed 0-91 Days with Firm	3	3
Number Employed 92-365 Days with Firm	2	4
Number Employed 366+ Days with Firm	87	82
Associated Medicaid Clients	141	136
Family Medical/Pregnant Women	1	1
Children's Medical and SCHIP	136	132
New Adult	4	3
Persons with Disabilities	0	0
Other Coverage	0	0
Monthly Medical and MH Expenditures - All Funds	\$27,075	\$25,935
General Fund-Federal	\$14,714	\$13,980
General Fund-State and Other Sources	\$12,361	\$11,955

TOTAL

	January 2021	April 2021
Number of Employed Clients/Non-Clients	388	407
Number Employed 0-91 Days with Firm	21	17
Number Employed 92-365 Days with Firm	52	77
Number Employed 366+ Days with Firm	315	313
Associated Medicaid Clients	700	723
Family Medical/Pregnant Women	52	46
Children's Medical and SCHIP	392	398
New Adult	239	261
Persons with Disabilities	17	18
Other Coverage	0	0
Monthly Medical and MH Expenditures - All Funds	\$200,289	\$208,371
General Fund-Federal	\$146,411	\$154,690
General Fund-State and Other Sources	\$53,878	\$53,681

DATA SOURCES: This report is based on the analysis of Automated Client Eligibility System (ACES) employer name data linked to ProviderOne eligibility data. ACES employer name information does not permit the identification of separately owned franchises operating under the same business name. The employer name information used in this report is self-reported; it is not a required element of the application for public assistance and is not independently verified by DSHS.

54. HILTON WORLDWIDE HOLDINGS INC

Clients and non-clients with dependents with Washington Apple Health coverage, by type of coverage Associated Washington Apple Health (Medicaid) clients and estimated medical and mental health expenditures PREPARED BY: DSHS Research and Data Analysis Division, October 2021

Employed Medicaid clients and their Medicaid-covered dependents

	January 2021	April 2021
Number of Employed Clients	223	231
Number Employed 0-91 Days with Firm	5	7
Number Employed 92-365 Days with Firm	27	27
Number Employed 366+ Days with Firm	191	197
Associated Medicaid Clients	461	461
Family Medical/Pregnant Women	44	37
Children's Medical and SCHIP	211	209
New Adult	200	210
Persons with Disabilities	6	5
Other Coverage	0	0
Monthly Medical and MH Expenditures - All Funds	\$139,991	\$139,884
General Fund-Federal	\$108,276	\$110,136
General Fund-State and Other Sources	\$31,715	\$29,748

Non-client individuals with dependents with Medicaid coverage

	January 2021	April 2021
Number of Employed Non-Clients	172	168
Number Employed 0-91 Days with Firm	1	4
Number Employed 92-365 Days with Firm	15	13
Number Employed 366+ Days with Firm	156	151
Associated Medicaid Clients	272	257
Family Medical/Pregnant Women	2	2
Children's Medical and SCHIP	254	238
New Adult	15	16
Persons with Disabilities	1	1
Other Coverage	0	0
Monthly Medical and MH Expenditures - All Funds	\$54,179	\$51,714
General Fund-Federal	\$30,311	\$29,327
General Fund-State and Other Sources	\$23,867	\$22,387

TOTAL

	January 2021	April 2021
Number of Employed Clients/Non-Clients	395	399
Number Employed 0-91 Days with Firm	6	11
Number Employed 92-365 Days with Firm	42	40
Number Employed 366+ Days with Firm	347	348
Associated Medicaid Clients	733	718
Family Medical/Pregnant Women	46	39
Children's Medical and SCHIP	465	447
New Adult	215	226
Persons with Disabilities	7	6
Other Coverage	0	0
Monthly Medical and MH Expenditures - All Funds	\$194,170	\$191,599
General Fund-Federal	\$138,588	\$139,464
General Fund-State and Other Sources	\$55,582	\$52,135

DATA SOURCES: This report is based on the analysis of Automated Client Eligibility System (ACES) employer name data linked to ProviderOne eligibility data. ACES employer name information does not permit the identification of separately owned franchises operating under the same business name. The employer name information used in this report is self-reported; it is not a required element of the application for public assistance and is not independently verified by DSHS.

55. TYSON FOODS INC

Clients and non-clients with dependents with Washington Apple Health coverage, by type of coverage

Associated Washington Apple Health (Medicaid) clients and estimated medical and mental health expenditures PREPARED BY: DSHS Research and Data Analysis Division, October 2021

Employed Medicaid clients and their Medicaid-covered dependents

	January 2021	April 2021
Number of Employed Clients	172	186
Number Employed 0-91 Days with Firm	2	4
Number Employed 92-365 Days with Firm	23	22
Number Employed 366+ Days with Firm	147	160
Associated Medicaid Clients	568	588
Family Medical/Pregnant Women	34	35
Children's Medical and SCHIP	338	342
New Adult	195	209
Persons with Disabilities	1	2
Other Coverage	0	0
Monthly Medical and MH Expenditures - All Funds	\$155,090	\$162,563
General Fund-Federal	\$114,673	\$121,061
General Fund-State and Other Sources	\$40,417	\$41,501

Non-client individuals with dependents with Medicaid coverage

	January 2021	April 2021
Number of Employed Non-Clients	218	217
Number Employed 0-91 Days with Firm	3	1
Number Employed 92-365 Days with Firm	11	13
Number Employed 366+ Days with Firm	204	203
Associated Medicaid Clients	446	456
Family Medical/Pregnant Women	7	8
Children's Medical and SCHIP	418	423
New Adult	19	23
Persons with Disabilities	1	1
Other Coverage	1	1
Monthly Medical and MH Expenditures - All Funds	\$88,052	\$90,859
General Fund-Federal	\$47,945	\$49,918
General Fund-State and Other Sources	\$40,108	\$40,940

TOTAL

	January 2021	April 2021
Number of Employed Clients/Non-Clients	390	403
Number Employed 0-91 Days with Firm	5	5
Number Employed 92-365 Days with Firm	34	35
Number Employed 366+ Days with Firm	351	363
Associated Medicaid Clients	1,014	1,044
Family Medical/Pregnant Women	41	43
Children's Medical and SCHIP	756	765
New Adult	214	232
Persons with Disabilities	2	3
Other Coverage	1	1
Monthly Medical and MH Expenditures - All Funds	\$243,142	\$253,422
General Fund-Federal	\$162,617	\$170,980
General Fund-State and Other Sources	\$80,525	\$82,442

DATA SOURCES: This report is based on the analysis of Automated Client Eligibility System (ACES) employer name data linked to ProviderOne eligibility data. ACES employer name information does not permit the identification of separately owned franchises operating under the same business name. The employer name information used in this report is self-reported; it is not a required element of the application for public assistance and is not independently verified by DSHS.

56. BROETJE ORCHARDS

Clients and non-clients with dependents with Washington Apple Health coverage, by type of coverage

Associated Washington Apple Health (Medicaid) clients and estimated medical and mental health expenditures PREPARED BY: DSHS Research and Data Analysis Division, October 2021

Employed Medicaid clients and their Medicaid-covered dependents

	January 2021	April 2021
Number of Employed Clients	61	62
Number Employed 0-91 Days with Firm	2	4
Number Employed 92-365 Days with Firm	7	10
Number Employed 366+ Days with Firm	52	48
Associated Medicaid Clients	162	161
Family Medical/Pregnant Women	5	5
Children's Medical and SCHIP	93	93
New Adult	64	62
Persons with Disabilities	0	0
Other Coverage	0	1
Monthly Medical and MH Expenditures - All Funds	\$44,677	\$44,176
General Fund-Federal	\$34,448	\$33,837
General Fund-State and Other Sources	\$10,229	\$10,339

Non-client individuals with dependents with Medicaid coverage

	January 2021	April 2021
Number of Employed Non-Clients	339	327
Number Employed 0-91 Days with Firm	2	2
Number Employed 92-365 Days with Firm	21	19
Number Employed 366+ Days with Firm	316	306
Associated Medicaid Clients	605	578
Family Medical/Pregnant Women	3	2
Children's Medical and SCHIP	558	530
New Adult	41	43
Persons with Disabilities	1	1
Other Coverage	2	2
Monthly Medical and MH Expenditures - All Funds	\$120,378	\$115,869
General Fund-Federal	\$67,689	\$65,878
General Fund-State and Other Sources	\$52,688	\$49,990

TOTAL

	January 2021	April 2021
Number of Employed Clients/Non-Clients	400	389
Number Employed 0-91 Days with Firm	4	6
Number Employed 92-365 Days with Firm	28	29
Number Employed 366+ Days with Firm	368	354
Associated Medicaid Clients	767	739
Family Medical/Pregnant Women	8	7
Children's Medical and SCHIP	651	623
New Adult	105	105
Persons with Disabilities	1	1
Other Coverage	2	3
Monthly Medical and MH Expenditures - All Funds	\$165,055	\$160,045
General Fund-Federal	\$102,138	\$99,715
General Fund-State and Other Sources	\$62,917	\$60,330

DATA SOURCES: This report is based on the analysis of Automated Client Eligibility System (ACES) employer name data linked to ProviderOne eligibility data. ACES employer name information does not permit the identification of separately owned franchises operating under the same business name. The employer name information used in this report is self-reported; it is not a required element of the application for public assistance and is not independently verified by DSHS.

57. JC PENNEY COMPANY INC

Clients and non-clients with dependents with Washington Apple Health coverage, by type of coverage

Associated Washington Apple Health (Medicaid) clients and estimated medical and mental health expenditures PREPARED BY: DSHS Research and Data Analysis Division, October 2021

Employed Medicaid clients and their Medicaid-covered dependents

	January 2021	April 2021
Number of Employed Clients	305	316
Number Employed 0-91 Days with Firm	9	5
Number Employed 92-365 Days with Firm	43	53
Number Employed 366+ Days with Firm	253	258
Associated Medicaid Clients	509	500
Family Medical/Pregnant Women	45	41
Children's Medical and SCHIP	218	198
New Adult	241	253
Persons with Disabilities	5	7
Other Coverage	0	1
Monthly Medical and MH Expenditures - All Funds	\$158,605	\$159,585
General Fund-Federal	\$125,568	\$128,267
General Fund-State and Other Sources	\$33,037	\$31,318

Non-client individuals with dependents with Medicaid coverage

	January 2021	April 2021
Number of Employed Non-Clients	78	75
Number Employed 0-91 Days with Firm	0	0
Number Employed 92-365 Days with Firm	1	0
Number Employed 366+ Days with Firm	77	75
Associated Medicaid Clients	103	101
Family Medical/Pregnant Women	0	0
Children's Medical and SCHIP	98	98
New Adult	5	3
Persons with Disabilities	0	0
Other Coverage	0	0
Monthly Medical and MH Expenditures - All Funds	\$20,075	\$19,279
General Fund-Federal	\$11,461	\$10,653
General Fund-State and Other Sources	\$8,614	\$8,626

TOTAL

	January 2021	April 2021
Number of Employed Clients/Non-Clients	383	391
Number Employed 0-91 Days with Firm	9	5
Number Employed 92-365 Days with Firm	44	53
Number Employed 366+ Days with Firm	330	333
Associated Medicaid Clients	612	601
Family Medical/Pregnant Women	45	41
Children's Medical and SCHIP	316	296
New Adult	246	256
Persons with Disabilities	5	7
Other Coverage	0	1
Monthly Medical and MH Expenditures - All Funds	\$178,680	\$178,864
General Fund-Federal	\$137,029	\$138,920
General Fund-State and Other Sources	\$41,651	\$39,944

58. PAPA MURPHY'S INTERNATIONAL INC

Clients and non-clients with dependents with Washington Apple Health coverage, by type of coverage Associated Washington Apple Health (Medicaid) clients and estimated medical and mental health expenditures PREPARED BY: DSHS Research and Data Analysis Division, October 2021

Employed Medicaid clients and their Medicaid-covered dependents

	January 2021	April 2021
Number of Employed Clients	328	330
Number Employed 0-91 Days with Firm	12	15
Number Employed 92-365 Days with Firm	52	49
Number Employed 366+ Days with Firm	264	266
Associated Medicaid Clients	382	365
Family Medical/Pregnant Women	30	27
Children's Medical and SCHIP	115	107
New Adult	218	212
Persons with Disabilities	19	19
Other Coverage	0	0
Monthly Medical and MH Expenditures - All Funds	\$134,287	\$129,338
General Fund-Federal	\$108,870	\$105,247
General Fund-State and Other Sources	\$25,417	\$24,091

Non-client individuals with dependents with Medicaid coverage

	January 2021	April 2021
Number of Employed Non-Clients	53	54
Number Employed 0-91 Days with Firm	0	0
Number Employed 92-365 Days with Firm	0	0
Number Employed 366+ Days with Firm	53	54
Associated Medicaid Clients	72	75
Family Medical/Pregnant Women	1	2
Children's Medical and SCHIP	69	72
New Adult	2	1
Persons with Disabilities	0	0
Other Coverage	0	0
Monthly Medical and MH Expenditures - All Funds	\$13,938	\$14,513
General Fund-Federal	\$7,846	\$7,969
General Fund-State and Other Sources	\$6,092	\$6,544

TOTAL

	January 2021	April 2021
Number of Employed Clients/Non-Clients	381	384
Number Employed 0-91 Days with Firm	12	15
Number Employed 92-365 Days with Firm	52	49
Number Employed 366+ Days with Firm	317	320
Associated Medicaid Clients	454	440
Family Medical/Pregnant Women	31	29
Children's Medical and SCHIP	184	179
New Adult	220	213
Persons with Disabilities	19	19
Other Coverage	0	0
Monthly Medical and MH Expenditures - All Funds	\$148,225	\$143,851
General Fund-Federal	\$116,716	\$113,216
General Fund-State and Other Sources	\$31,509	\$30,635

59. ALLIED UNIVERSAL

Clients and non-clients with dependents with Washington Apple Health coverage, by type of coverage

Associated Washington Apple Health (Medicaid) clients and estimated medical and mental health expenditures PREPARED BY: DSHS Research and Data Analysis Division, October 2021

Employed Medicaid clients and their Medicaid-covered dependents

	January 2021	April 2021
Number of Employed Clients	320	342
Number Employed 0-91 Days with Firm	28	27
Number Employed 92-365 Days with Firm	125	130
Number Employed 366+ Days with Firm	167	185
Associated Medicaid Clients	601	600
Family Medical/Pregnant Women	63	65
Children's Medical and SCHIP	276	271
New Adult	253	256
Persons with Disabilities	9	8
Other Coverage	0	0
Monthly Medical and MH Expenditures - All Funds	\$184,426	\$184,809
General Fund-Federal	\$140,639	\$141,459
General Fund-State and Other Sources	\$43,788	\$43,350

Non-client individuals with dependents with Medicaid coverage

	January 2021	April 2021
Number of Employed Non-Clients	47	51
Number Employed 0-91 Days with Firm	2	2
Number Employed 92-365 Days with Firm	13	11
Number Employed 366+ Days with Firm	32	38
Associated Medicaid Clients	95	107
Family Medical/Pregnant Women	2	2
Children's Medical and SCHIP	84	95
New Adult	9	10
Persons with Disabilities	0	0
Other Coverage	0	0
Monthly Medical and MH Expenditures - All Funds	\$19,941	\$22,330
General Fund-Federal	\$11,913	\$13,215
General Fund-State and Other Sources	\$8,028	\$9,114

TOTAL

	January 2021	April 2021
Number of Employed Clients/Non-Clients	367	393
Number Employed 0-91 Days with Firm	30	29
Number Employed 92-365 Days with Firm	138	141
Number Employed 366+ Days with Firm	199	223
Associated Medicaid Clients	696	707
Family Medical/Pregnant Women	65	67
Children's Medical and SCHIP	360	366
New Adult	262	266
Persons with Disabilities	9	8
Other Coverage	0	0
Monthly Medical and MH Expenditures - All Funds	\$204,367	\$207,138
General Fund-Federal	\$152,551	\$154,674
General Fund-State and Other Sources	\$51,816	\$52,464

DATA SOURCES: This report is based on the analysis of Automated Client Eligibility System (ACES) employer name data linked to ProviderOne eligibility data. ACES employer name information does not permit the identification of separately owned franchises operating under the same business name. The employer name information used in this report is self-reported; it is not a required element of the application for public assistance and is not independently verified by DSHS.

60. 7-ELEVEN INC

Clients and non-clients with dependents with Washington Apple Health coverage, by type of coverage

Associated Washington Apple Health (Medicaid) clients and estimated medical and mental health expenditures PREPARED BY: DSHS Research and Data Analysis Division, October 2021

Employed Medicaid clients and their Medicaid-covered dependents

	January 2021	April 2021
Number of Employed Clients	274	286
Number Employed 0-91 Days with Firm	17	29
Number Employed 92-365 Days with Firm	56	57
Number Employed 366+ Days with Firm	201	200
Associated Medicaid Clients	547	574
Family Medical/Pregnant Women	59	62
Children's Medical and SCHIP	245	259
New Adult	234	243
Persons with Disabilities	6	7
Other Coverage	3	3
Monthly Medical and MH Expenditures - All Funds	\$167,559	\$175,915
General Fund-Federal	\$128,386	\$134,231
General Fund-State and Other Sources	\$39,173	\$41,683

Non-client individuals with dependents with Medicaid coverage

	January 2021	April 2021
Number of Employed Non-Clients	92	88
Number Employed 0-91 Days with Firm	2	2
Number Employed 92-365 Days with Firm	6	7
Number Employed 366+ Days with Firm	84	79
Associated Medicaid Clients	146	132
Family Medical/Pregnant Women	2	2
Children's Medical and SCHIP	137	122
New Adult	7	8
Persons with Disabilities	0	0
Other Coverage	0	0
Monthly Medical and MH Expenditures - All Funds	\$28,849	\$26,567
General Fund-Federal	\$15,872	\$15,007
General Fund-State and Other Sources	\$12,977	\$11,560

TOTAL

	January 2021	April 2021
Number of Employed Clients/Non-Clients	366	374
Number Employed 0-91 Days with Firm	19	31
Number Employed 92-365 Days with Firm	62	64
Number Employed 366+ Days with Firm	285	279
Associated Medicaid Clients	693	706
Family Medical/Pregnant Women	61	64
Children's Medical and SCHIP	382	381
New Adult	241	251
Persons with Disabilities	6	7
Other Coverage	3	3
Monthly Medical and MH Expenditures - All Funds	\$196,407	\$202,482
General Fund-Federal	\$144,258	\$149,239
General Fund-State and Other Sources	\$52,150	\$53,244

DATA SOURCES: This report is based on the analysis of Automated Client Eligibility System (ACES) employer name data linked to ProviderOne eligibility data. ACES employer name information does not permit the identification of separately owned franchises operating under the same business name. The employer name information used in this report is self-reported; it is not a required element of the application for public assistance and is not independently verified by DSHS.

61. LABOR WORKS

Clients and non-clients with dependents with Washington Apple Health coverage, by type of coverage

Associated Washington Apple Health (Medicaid) clients and estimated medical and mental health expenditures PREPARED BY: DSHS Research and Data Analysis Division, October 2021

Employed Medicaid clients and their Medicaid-covered dependents

	January 2021	April 2021
Number of Employed Clients	341	349
Number Employed 0-91 Days with Firm	18	29
Number Employed 92-365 Days with Firm	76	77
Number Employed 366+ Days with Firm	247	243
Associated Medicaid Clients	394	398
Family Medical/Pregnant Women	30	31
Children's Medical and SCHIP	54	49
New Adult	301	307
Persons with Disabilities	7	9
Other Coverage	2	2
Monthly Medical and MH Expenditures - All Funds	\$148,850	\$151,604
General Fund-Federal	\$131,861	\$134,442
General Fund-State and Other Sources	\$16,989	\$17,162

Non-client individuals with dependents with Medicaid coverage

	January 2021	April 2021
Number of Employed Non-Clients	23	20
Number Employed 0-91 Days with Firm	0	0
Number Employed 92-365 Days with Firm	1	1
Number Employed 366+ Days with Firm	22	19
Associated Medicaid Clients	45	37
Family Medical/Pregnant Women	3	1
Children's Medical and SCHIP	41	34
New Adult	1	2
Persons with Disabilities	0	0
Other Coverage	0	0
Monthly Medical and MH Expenditures - All Funds	\$9,183	\$7,452
General Fund-Federal	\$4,892	\$4,135
General Fund-State and Other Sources	\$4,291	\$3,317

TOTAL

	January 2021	April 2021
Number of Employed Clients/Non-Clients	364	369
Number Employed 0-91 Days with Firm	18	29
Number Employed 92-365 Days with Firm	77	78
Number Employed 366+ Days with Firm	269	262
Associated Medicaid Clients	439	435
Family Medical/Pregnant Women	33	32
Children's Medical and SCHIP	95	83
New Adult	302	309
Persons with Disabilities	7	9
Other Coverage	2	2
Monthly Medical and MH Expenditures - All Funds	\$158,034	\$159,056
General Fund-Federal	\$136,753	\$138,577
General Fund-State and Other Sources	\$21,281	\$20,478

62. MTY FOOD GROUP INC

Clients and non-clients with dependents with Washington Apple Health coverage, by type of coverage

Associated Washington Apple Health (Medicaid) clients and estimated medical and mental health expenditures PREPARED BY: DSHS Research and Data Analysis Division, October 2021

Employed Medicaid clients and their Medicaid-covered dependents

	January 2021	April 2021
Number of Employed Clients	253	251
Number Employed 0-91 Days with Firm	4	7
Number Employed 92-365 Days with Firm	35	29
Number Employed 366+ Days with Firm	214	215
Associated Medicaid Clients	361	345
Family Medical/Pregnant Women	27	29
Children's Medical and SCHIP	152	136
New Adult	172	169
Persons with Disabilities	10	11
Other Coverage	0	0
Monthly Medical and MH Expenditures - All Funds	\$113,860	\$111,232
General Fund-Federal	\$89,852	\$87,908
General Fund-State and Other Sources	\$24,009	\$23,324

Non-client individuals with dependents with Medicaid coverage

	January 2021	April 2021
Number of Employed Non-Clients	109	109
Number Employed 0-91 Days with Firm	0	1
Number Employed 92-365 Days with Firm	2	1
Number Employed 366+ Days with Firm	107	107
Associated Medicaid Clients	152	150
Family Medical/Pregnant Women	2	2
Children's Medical and SCHIP	145	140
New Adult	4	6
Persons with Disabilities	1	2
Other Coverage	0	0
Monthly Medical and MH Expenditures - All Funds	\$29,690	\$30,339
General Fund-Federal	\$16,045	\$16,781
General Fund-State and Other Sources	\$13,645	\$13,558

TOTAL

	January 2021	April 2021
Number of Employed Clients/Non-Clients	362	360
Number Employed 0-91 Days with Firm	4	8
Number Employed 92-365 Days with Firm	37	30
Number Employed 366+ Days with Firm	321	322
Associated Medicaid Clients	513	495
Family Medical/Pregnant Women	29	31
Children's Medical and SCHIP	297	276
New Adult	176	175
Persons with Disabilities	11	13
Other Coverage	0	0
Monthly Medical and MH Expenditures - All Funds	\$143,551	\$141,571
General Fund-Federal	\$105,897	\$104,688
General Fund-State and Other Sources	\$37,654	\$36,883

63. INSTACART

Clients and non-clients with dependents with Washington Apple Health coverage, by type of coverage

Associated Washington Apple Health (Medicaid) clients and estimated medical and mental health expenditures PREPARED BY: DSHS Research and Data Analysis Division, October 2021

Employed Medicaid clients and their Medicaid-covered dependents

	January 2021	April 2021
Number of Employed Clients	292	362
Number Employed 0-91 Days with Firm	25	32
Number Employed 92-365 Days with Firm	148	173
Number Employed 366+ Days with Firm	119	157
Associated Medicaid Clients	558	675
Family Medical/Pregnant Women	99	114
Children's Medical and SCHIP	242	288
New Adult	211	266
Persons with Disabilities	6	7
Other Coverage	0	0
Monthly Medical and MH Expenditures - All Funds	\$175,015	\$212,678
General Fund-Federal	\$127,782	\$157,141
General Fund-State and Other Sources	\$47,233	\$55,537

Non-client individuals with dependents with Medicaid coverage

	January 2021	April 2021
Number of Employed Non-Clients	25	26
Number Employed 0-91 Days with Firm	3	1
Number Employed 92-365 Days with Firm	16	17
Number Employed 366+ Days with Firm	6	8
Associated Medicaid Clients	49	50
Family Medical/Pregnant Women	2	4
Children's Medical and SCHIP	43	44
New Adult	4	2
Persons with Disabilities	0	0
Other Coverage	0	0
Monthly Medical and MH Expenditures - All Funds	\$10,379	\$10,610
General Fund-Federal	\$6,037	\$5,743
General Fund-State and Other Sources	\$4,341	\$4,867

TOTAL

	January 2021	April 2021
Number of Employed Clients/Non-Clients	317	388
Number Employed 0-91 Days with Firm	28	33
Number Employed 92-365 Days with Firm	164	190
Number Employed 366+ Days with Firm	125	165
Associated Medicaid Clients	607	725
Family Medical/Pregnant Women	101	118
Children's Medical and SCHIP	285	332
New Adult	215	268
Persons with Disabilities	6	7
Other Coverage	0	0
Monthly Medical and MH Expenditures - All Funds	\$185,394	\$223,288
General Fund-Federal	\$133,820	\$162,884
General Fund-State and Other Sources	\$51,574	\$60,404

64. KINDERCARE EDUCATION

Clients and non-clients with dependents with Washington Apple Health coverage, by type of coverage Associated Washington Apple Health (Medicaid) clients and estimated medical and mental health expenditures PREPARED BY: DSHS Research and Data Analysis Division, October 2021

Employed Medicaid clients and their Medicaid-covered dependents

	January 2021	April 2021
Number of Employed Clients	257	264
Number Employed 0-91 Days with Firm	17	11
Number Employed 92-365 Days with Firm	71	74
Number Employed 366+ Days with Firm	169	179
Associated Medicaid Clients	588	606
Family Medical/Pregnant Women	67	70
Children's Medical and SCHIP	314	323
New Adult	204	209
Persons with Disabilities	2	3
Other Coverage	1	1
Monthly Medical and MH Expenditures - All Funds	\$168,981	\$174,632
General Fund-Federal	\$123,532	\$127,286
General Fund-State and Other Sources	\$45,450	\$47,345

Non-client individuals with dependents with Medicaid coverage

	January 2021	April 2021
Number of Employed Non-Clients	92	88
Number Employed 0-91 Days with Firm	2	3
Number Employed 92-365 Days with Firm	12	8
Number Employed 366+ Days with Firm	78	77
Associated Medicaid Clients	129	119
Family Medical/Pregnant Women	2	0
Children's Medical and SCHIP	126	117
New Adult	0	1
Persons with Disabilities	1	1
Other Coverage	0	0
Monthly Medical and MH Expenditures - All Funds	\$24,783	\$22,678
General Fund-Federal	\$12,775	\$11,886
General Fund-State and Other Sources	\$12,008	\$10,792

TOTAL

	January 2021	April 2021
Number of Employed Clients/Non-Clients	349	352
Number Employed 0-91 Days with Firm	19	14
Number Employed 92-365 Days with Firm	83	82
Number Employed 366+ Days with Firm	247	256
Associated Medicaid Clients	717	725
Family Medical/Pregnant Women	69	70
Children's Medical and SCHIP	440	440
New Adult	204	210
Persons with Disabilities	3	4
Other Coverage	1	1
Monthly Medical and MH Expenditures - All Funds	\$193,764	\$197,310
General Fund-Federal	\$136,306	\$139,173
General Fund-State and Other Sources	\$57,458	\$58,137

65. BOEING

Clients and non-clients with dependents with Washington Apple Health coverage, by type of coverage

Associated Washington Apple Health (Medicaid) clients and estimated medical and mental health expenditures PREPARED BY: DSHS Research and Data Analysis Division, October 2021

Employed Medicaid clients and their Medicaid-covered dependents

	January 2021	April 2021
Number of Employed Clients	131	142
Number Employed 0-91 Days with Firm	2	3
Number Employed 92-365 Days with Firm	12	7
Number Employed 366+ Days with Firm	117	132
Associated Medicaid Clients	409	435
Family Medical/Pregnant Women	55	57
Children's Medical and SCHIP	226	237
New Adult	127	141
Persons with Disabilities	1	0
Other Coverage	0	0
Monthly Medical and MH Expenditures - All Funds	\$115,744	\$124,024
General Fund-Federal	\$82,235	\$89,082
General Fund-State and Other Sources	\$33,509	\$34,941

Non-client individuals with dependents with Medicaid coverage

	January 2021	April 2021
Number of Employed Non-Clients	211	210
Number Employed 0-91 Days with Firm	0	0
Number Employed 92-365 Days with Firm	9	5
Number Employed 366+ Days with Firm	202	205
Associated Medicaid Clients	510	508
Family Medical/Pregnant Women	17	20
Children's Medical and SCHIP	471	466
New Adult	15	17
Persons with Disabilities	6	4
Other Coverage	1	1
Monthly Medical and MH Expenditures - All Funds	\$104,696	\$104,369
General Fund-Federal	\$57,601	\$57,931
General Fund-State and Other Sources	\$47,095	\$46,439

TOTAL

	January 2021	April 2021
Number of Employed Clients/Non-Clients	342	352
Number Employed 0-91 Days with Firm	2	3
Number Employed 92-365 Days with Firm	21	12
Number Employed 366+ Days with Firm	319	337
Associated Medicaid Clients	919	943
Family Medical/Pregnant Women	72	77
Children's Medical and SCHIP	697	703
New Adult	142	158
Persons with Disabilities	7	4
Other Coverage	1	1
Monthly Medical and MH Expenditures - All Funds	\$220,441	\$228,393
General Fund-Federal	\$139,837	\$147,013
General Fund-State and Other Sources	\$80,604	\$81,380

DATA SOURCES: This report is based on the analysis of Automated Client Eligibility System (ACES) employer name data linked to ProviderOne eligibility data. ACES employer name information does not permit the identification of separately owned franchises operating under the same business name. The employer name information used in this report is self-reported; it is not a required element of the application for public assistance and is not independently verified by DSHS.

66. DARDEN RESTAURANTS INC

Clients and non-clients with dependents with Washington Apple Health coverage, by type of coverage Associated Washington Apple Health (Medicaid) clients and estimated medical and mental health expenditures PREPARED BY: DSHS Research and Data Analysis Division, October 2021

Employed Medicaid clients and their Medicaid-covered dependents

	January 2021	April 2021
Number of Employed Clients	222	230
Number Employed 0-91 Days with Firm	6	13
Number Employed 92-365 Days with Firm	28	18
Number Employed 366+ Days with Firm	188	199
Associated Medicaid Clients	381	379
Family Medical/Pregnant Women	32	36
Children's Medical and SCHIP	159	155
New Adult	183	181
Persons with Disabilities	6	6
Other Coverage	1	1
Monthly Medical and MH Expenditures - All Funds	\$119,952	\$120,101
General Fund-Federal	\$94,970	\$94,634
General Fund-State and Other Sources	\$24,982	\$25,467

Non-client individuals with dependents with Medicaid coverage

	January 2021	April 2021
Number of Employed Non-Clients	120	118
Number Employed 0-91 Days with Firm	0	0
Number Employed 92-365 Days with Firm	3	4
Number Employed 366+ Days with Firm	117	114
Associated Medicaid Clients	214	215
Family Medical/Pregnant Women	0	1
Children's Medical and SCHIP	196	196
New Adult	18	18
Persons with Disabilities	0	0
Other Coverage	0	0
Monthly Medical and MH Expenditures - All Funds	\$43,217	\$43,647
General Fund-Federal	\$25,627	\$25,705
General Fund-State and Other Sources	\$17,590	\$17,942

TOTAL

	January 2021	April 2021
Number of Employed Clients/Non-Clients	342	348
Number Employed 0-91 Days with Firm	6	13
Number Employed 92-365 Days with Firm	31	22
Number Employed 366+ Days with Firm	305	313
Associated Medicaid Clients	595	594
Family Medical/Pregnant Women	32	37
Children's Medical and SCHIP	355	351
New Adult	201	199
Persons with Disabilities	6	6
Other Coverage	1	1
Monthly Medical and MH Expenditures - All Funds	\$163,169	\$163,749
General Fund-Federal	\$120,597	\$120,340
General Fund-State and Other Sources	\$42,572	\$43,409

DATA SOURCES: This report is based on the analysis of Automated Client Eligibility System (ACES) employer name data linked to ProviderOne eligibility data. ACES employer name information does not permit the identification of separately owned franchises operating under the same business name. The employer name information used in this report is self-reported; it is not a required element of the application for public assistance and is not independently verified by DSHS.

67. PUYALLUP TRIBE OF INDIANS

Clients and non-clients with dependents with Washington Apple Health coverage, by type of coverage Associated Washington Apple Health (Medicaid) clients and estimated medical and mental health expenditures PREPARED BY: DSHS Research and Data Analysis Division, October 2021

Employed Medicaid clients and their Medicaid-covered dependents

	January 2021	April 2021
Number of Employed Clients	151	163
Number Employed 0-91 Days with Firm	6	10
Number Employed 92-365 Days with Firm	42	46
Number Employed 366+ Days with Firm	103	107
Associated Medicaid Clients	310	339
Family Medical/Pregnant Women	21	25
Children's Medical and SCHIP	147	163
New Adult	117	126
Persons with Disabilities	25	25
Other Coverage	0	0
Monthly Medical and MH Expenditures - All Funds	\$96,452	\$104,683
General Fund-Federal	\$70,703	\$76,541
General Fund-State and Other Sources	\$25,749	\$28,142

Non-client individuals with dependents with Medicaid coverage

	January 2021	April 2021
Number of Employed Non-Clients	188	186
Number Employed 0-91 Days with Firm	0	1
Number Employed 92-365 Days with Firm	13	13
Number Employed 366+ Days with Firm	175	172
Associated Medicaid Clients	331	325
Family Medical/Pregnant Women	1	0
Children's Medical and SCHIP	310	301
New Adult	17	20
Persons with Disabilities	2	3
Other Coverage	1	1
Monthly Medical and MH Expenditures - All Funds	\$66,064	\$65,919
General Fund-Federal	\$39,025	\$39,307
General Fund-State and Other Sources	\$27,039	\$26,612

TOTAL

	January 2021	April 2021
Number of Employed Clients/Non-Clients	339	349
Number Employed 0-91 Days with Firm	6	11
Number Employed 92-365 Days with Firm	55	59
Number Employed 366+ Days with Firm	278	279
Associated Medicaid Clients	641	664
Family Medical/Pregnant Women	22	25
Children's Medical and SCHIP	457	464
New Adult	134	146
Persons with Disabilities	27	28
Other Coverage	1	1
Monthly Medical and MH Expenditures - All Funds	\$162,516	\$170,601
General Fund-Federal	\$109,728	\$115,848
General Fund-State and Other Sources	\$52,789	\$54,754

68. CONAGRA BRANDS

Clients and non-clients with dependents with Washington Apple Health coverage, by type of coverage

Associated Washington Apple Health (Medicaid) clients and estimated medical and mental health expenditures PREPARED BY: DSHS Research and Data Analysis Division, October 2021

Employed Medicaid clients and their Medicaid-covered dependents

	January 2021	April 2021
Number of Employed Clients	120	139
Number Employed 0-91 Days with Firm	4	9
Number Employed 92-365 Days with Firm	20	19
Number Employed 366+ Days with Firm	96	111
Associated Medicaid Clients	407	443
Family Medical/Pregnant Women	29	34
Children's Medical and SCHIP	253	271
New Adult	125	138
Persons with Disabilities	0	0
Other Coverage	0	0
Monthly Medical and MH Expenditures - All Funds	\$108,680	\$119,296
General Fund-Federal	\$78,098	\$85,894
General Fund-State and Other Sources	\$30,582	\$33,402

Non-client individuals with dependents with Medicaid coverage

	January 2021	April 2021
Number of Employed Non-Clients	209	208
Number Employed 0-91 Days with Firm	0	1
Number Employed 92-365 Days with Firm	16	15
Number Employed 366+ Days with Firm	193	192
Associated Medicaid Clients	489	480
Family Medical/Pregnant Women	7	9
Children's Medical and SCHIP	451	440
New Adult	30	30
Persons with Disabilities	1	1
Other Coverage	0	0
Monthly Medical and MH Expenditures - All Funds	\$98,674	\$97,449
General Fund-Federal	\$57,628	\$56,795
General Fund-State and Other Sources	\$41,045	\$40,653

TOTAL

	January 2021	April 2021
Number of Employed Clients/Non-Clients	329	347
Number Employed 0-91 Days with Firm	4	10
Number Employed 92-365 Days with Firm	36	34
Number Employed 366+ Days with Firm	289	303
Associated Medicaid Clients	896	923
Family Medical/Pregnant Women	36	43
Children's Medical and SCHIP	704	711
New Adult	155	168
Persons with Disabilities	1	1
Other Coverage	0	0
Monthly Medical and MH Expenditures - All Funds	\$207,354	\$216,745
General Fund-Federal	\$135,727	\$142,690
General Fund-State and Other Sources	\$71,627	\$74,055

69. O'REILLY AUTO PARTS

Clients and non-clients with dependents with Washington Apple Health coverage, by type of coverage

Associated Washington Apple Health (Medicaid) clients and estimated medical and mental health expenditures PREPARED BY: DSHS Research and Data Analysis Division, October 2021

Employed Medicaid clients and their Medicaid-covered dependents

	January 2021	April 2021
Number of Employed Clients	199	214
Number Employed 0-91 Days with Firm	6	8
Number Employed 92-365 Days with Firm	33	41
Number Employed 366+ Days with Firm	160	165
Associated Medicaid Clients	439	464
Family Medical/Pregnant Women	39	45
Children's Medical and SCHIP	206	215
New Adult	192	200
Persons with Disabilities	2	4
Other Coverage	0	0
Monthly Medical and MH Expenditures - All Funds	\$131,962	\$140,794
General Fund-Federal	\$102,731	\$108,733
General Fund-State and Other Sources	\$29,231	\$32,061

Non-client individuals with dependents with Medicaid coverage

	January 2021	April 2021
Number of Employed Non-Clients	129	122
Number Employed 0-91 Days with Firm	2	1
Number Employed 92-365 Days with Firm	5	9
Number Employed 366+ Days with Firm	122	112
Associated Medicaid Clients	205	195
Family Medical/Pregnant Women	0	0
Children's Medical and SCHIP	188	178
New Adult	14	14
Persons with Disabilities	2	2
Other Coverage	1	1
Monthly Medical and MH Expenditures - All Funds	\$41,722	\$39,867
General Fund-Federal	\$24,193	\$23,375
General Fund-State and Other Sources	\$17,529	\$16,492

TOTAL

	January 2021	April 2021
Number of Employed Clients/Non-Clients	328	336
Number Employed 0-91 Days with Firm	8	9
Number Employed 92-365 Days with Firm	38	50
Number Employed 366+ Days with Firm	282	277
Associated Medicaid Clients	644	659
Family Medical/Pregnant Women	39	45
Children's Medical and SCHIP	394	393
New Adult	206	214
Persons with Disabilities	4	6
Other Coverage	1	1
Monthly Medical and MH Expenditures - All Funds	\$173,684	\$180,661
General Fund-Federal	\$126,924	\$132,108
General Fund-State and Other Sources	\$46,761	\$48,553

70. BEST WESTERN INTERNATIONAL INC

Clients and non-clients with dependents with Washington Apple Health coverage, by type of coverage Associated Washington Apple Health (Medicaid) clients and estimated medical and mental health expenditures PREPARED BY: DSHS Research and Data Analysis Division, October 2021

Employed Medicaid clients and their Medicaid-covered dependents

	January 2021	April 2021
Number of Employed Clients	202	195
Number Employed 0-91 Days with Firm	8	8
Number Employed 92-365 Days with Firm	41	40
Number Employed 366+ Days with Firm	153	147
Associated Medicaid Clients	385	358
Family Medical/Pregnant Women	36	31
Children's Medical and SCHIP	183	162
New Adult	160	159
Persons with Disabilities	4	4
Other Coverage	2	2
Monthly Medical and MH Expenditures - All Funds	\$116,666	\$110,284
General Fund-Federal	\$88,892	\$85,454
General Fund-State and Other Sources	\$27,774	\$24,830

Non-client individuals with dependents with Medicaid coverage

	January 2021	April 2021
Number of Employed Non-Clients	133	133
Number Employed 0-91 Days with Firm	1	0
Number Employed 92-365 Days with Firm	9	8
Number Employed 366+ Days with Firm	123	125
Associated Medicaid Clients	209	196
Family Medical/Pregnant Women	1	0
Children's Medical and SCHIP	200	187
New Adult	8	9
Persons with Disabilities	0	0
Other Coverage	0	0
Monthly Medical and MH Expenditures - All Funds	\$40,390	\$38,015
General Fund-Federal	\$22,300	\$21,277
General Fund-State and Other Sources	\$18,090	\$16,738

TOTAL

	January 2021	April 2021
Number of Employed Clients/Non-Clients	335	328
Number Employed 0-91 Days with Firm	9	8
Number Employed 92-365 Days with Firm	50	48
Number Employed 366+ Days with Firm	276	272
Associated Medicaid Clients	594	554
Family Medical/Pregnant Women	37	31
Children's Medical and SCHIP	383	349
New Adult	168	168
Persons with Disabilities	4	4
Other Coverage	2	2
Monthly Medical and MH Expenditures - All Funds	\$157,055	\$148,300
General Fund-Federal	\$111,191	\$106,732
General Fund-State and Other Sources	\$45,864	\$41,568

DATA SOURCES: This report is based on the analysis of Automated Client Eligibility System (ACES) employer name data linked to ProviderOne eligibility data. ACES employer name information does not permit the identification of separately owned franchises operating under the same business name. The employer name information used in this report is self-reported; it is not a required element of the application for public assistance and is not independently verified by DSHS.

71. VIRGINIA MASON

Clients and non-clients with dependents with Washington Apple Health coverage, by type of coverage

Associated Washington Apple Health (Medicaid) clients and estimated medical and mental health expenditures PREPARED BY: DSHS Research and Data Analysis Division, October 2021

Employed Medicaid clients and their Medicaid-covered dependents

	January 2021	April 2021
Number of Employed Clients	168	193
Number Employed 0-91 Days with Firm	7	8
Number Employed 92-365 Days with Firm	28	30
Number Employed 366+ Days with Firm	133	155
Associated Medicaid Clients	472	510
Family Medical/Pregnant Women	51	53
Children's Medical and SCHIP	293	306
New Adult	125	148
Persons with Disabilities	3	3
Other Coverage	0	0
Monthly Medical and MH Expenditures - All Funds	\$126,550	\$138,970
General Fund-Federal	\$87,256	\$97,813
General Fund-State and Other Sources	\$39,295	\$41,157

Non-client individuals with dependents with Medicaid coverage

	January 2021	April 2021
Number of Employed Non-Clients	151	149
Number Employed 0-91 Days with Firm	1	1
Number Employed 92-365 Days with Firm	5	4
Number Employed 366+ Days with Firm	145	144
Associated Medicaid Clients	283	274
Family Medical/Pregnant Women	1	1
Children's Medical and SCHIP	276	267
New Adult	6	6
Persons with Disabilities	0	0
Other Coverage	0	0
Monthly Medical and MH Expenditures - All Funds	\$53,722	\$52,057
General Fund-Federal	\$29,519	\$28,714
General Fund-State and Other Sources	\$24,203	\$23,343

TOTAL

	January 2021	April 2021
Number of Employed Clients/Non-Clients	319	342
Number Employed 0-91 Days with Firm	8	9
Number Employed 92-365 Days with Firm	33	34
Number Employed 366+ Days with Firm	278	299
Associated Medicaid Clients	755	784
Family Medical/Pregnant Women	52	54
Children's Medical and SCHIP	569	573
New Adult	131	154
Persons with Disabilities	3	3
Other Coverage	0	0
Monthly Medical and MH Expenditures - All Funds	\$180,272	\$191,027
General Fund-Federal	\$116,775	\$126,527
General Fund-State and Other Sources	\$63,498	\$64,500

72. KING COUNTY

Clients and non-clients with dependents with Washington Apple Health coverage, by type of coverage

Associated Washington Apple Health (Medicaid) clients and estimated medical and mental health expenditures PREPARED BY: DSHS Research and Data Analysis Division, October 2021

Employed Medicaid clients and their Medicaid-covered dependents

	January 2021	April 2021
Number of Employed Clients	196	198
Number Employed 0-91 Days with Firm	7	2
Number Employed 92-365 Days with Firm	29	30
Number Employed 366+ Days with Firm	160	166
Associated Medicaid Clients	400	407
Family Medical/Pregnant Women	39	43
Children's Medical and SCHIP	184	189
New Adult	136	134
Persons with Disabilities	39	39
Other Coverage	2	2
Monthly Medical and MH Expenditures - All Funds	\$117,439	\$118,698
General Fund-Federal	\$84,622	\$84,869
General Fund-State and Other Sources	\$32,817	\$33,829

Non-client individuals with dependents with Medicaid coverage

	January 2021	April 2021
Number of Employed Non-Clients	129	134
Number Employed 0-91 Days with Firm	1	0
Number Employed 92-365 Days with Firm	5	5
Number Employed 366+ Days with Firm	123	129
Associated Medicaid Clients	319	345
Family Medical/Pregnant Women	4	2
Children's Medical and SCHIP	298	322
New Adult	16	20
Persons with Disabilities	0	0
Other Coverage	1	1
Monthly Medical and MH Expenditures - All Funds	\$63,366	\$68,530
General Fund-Federal	\$35,837	\$39,542
General Fund-State and Other Sources	\$27,528	\$28,988

TOTAL

	January 2021	April 2021
Number of Employed Clients/Non-Clients	325	332
Number Employed 0-91 Days with Firm	8	2
Number Employed 92-365 Days with Firm	34	35
Number Employed 366+ Days with Firm	283	295
Associated Medicaid Clients	719	752
Family Medical/Pregnant Women	43	45
Children's Medical and SCHIP	482	511
New Adult	152	154
Persons with Disabilities	39	39
Other Coverage	3	3
Monthly Medical and MH Expenditures - All Funds	\$180,804	\$187,228
General Fund-Federal	\$120,460	\$124,411
General Fund-State and Other Sources	\$60,345	\$62,817

DATA SOURCES: This report is based on the analysis of Automated Client Eligibility System (ACES) employer name data linked to ProviderOne eligibility data. ACES employer name information does not permit the identification of separately owned franchises operating under the same business name. The employer name information used in this report is self-reported; it is not a required element of the application for public assistance and is not independently verified by DSHS.

73. GROCERY OUTLET INC

Clients and non-clients with dependents with Washington Apple Health coverage, by type of coverage

Associated Washington Apple Health (Medicaid) clients and estimated medical and mental health expenditures PREPARED BY: DSHS Research and Data Analysis Division, October 2021

Employed Medicaid clients and their Medicaid-covered dependents

	January 2021	April 2021
Number of Employed Clients	259	269
Number Employed 0-91 Days with Firm	20	23
Number Employed 92-365 Days with Firm	53	57
Number Employed 366+ Days with Firm	186	189
Associated Medicaid Clients	442	454
Family Medical/Pregnant Women	34	40
Children's Medical and SCHIP	175	182
New Adult	218	217
Persons with Disabilities	15	15
Other Coverage	0	0
Monthly Medical and MH Expenditures - All Funds	\$142,491	\$145,912
General Fund-Federal	\$112,972	\$114,491
General Fund-State and Other Sources	\$29,519	\$31,421

Non-client individuals with dependents with Medicaid coverage

	January 2021	April 2021
Number of Employed Non-Clients	61	63
Number Employed 0-91 Days with Firm	1	2
Number Employed 92-365 Days with Firm	7	5
Number Employed 366+ Days with Firm	53	56
Associated Medicaid Clients	96	99
Family Medical/Pregnant Women	2	1
Children's Medical and SCHIP	91	95
New Adult	2	2
Persons with Disabilities	1	1
Other Coverage	0	0
Monthly Medical and MH Expenditures - All Funds	\$19,164	\$19,479
General Fund-Federal	\$10,294	\$10,506
General Fund-State and Other Sources	\$8,870	\$8,972

TOTAL

	January 2021	April 2021
Number of Employed Clients/Non-Clients	320	332
Number Employed 0-91 Days with Firm	21	25
Number Employed 92-365 Days with Firm	60	62
Number Employed 366+ Days with Firm	239	245
Associated Medicaid Clients	538	553
Family Medical/Pregnant Women	36	41
Children's Medical and SCHIP	266	277
New Adult	220	219
Persons with Disabilities	16	16
Other Coverage	0	0
Monthly Medical and MH Expenditures - All Funds	\$161,655	\$165,391
General Fund-Federal	\$123,266	\$124,997
General Fund-State and Other Sources	\$38,389	\$40,394

74. ADDUS HEALTHCARE INC

Clients and non-clients with dependents with Washington Apple Health coverage, by type of coverage

Associated Washington Apple Health (Medicaid) clients and estimated medical and mental health expenditures PREPARED BY: DSHS Research and Data Analysis Division, October 2021

Employed Medicaid clients and their Medicaid-covered dependents

	January 2021	April 2021
Number of Employed Clients	241	256
Number Employed 0-91 Days with Firm	10	13
Number Employed 92-365 Days with Firm	64	64
Number Employed 366+ Days with Firm	167	179
Associated Medicaid Clients	522	537
Family Medical/Pregnant Women	53	50
Children's Medical and SCHIP	283	281
New Adult	183	204
Persons with Disabilities	2	1
Other Coverage	1	1
Monthly Medical and MH Expenditures - All Funds	\$149,389	\$155,402
General Fund-Federal	\$109,654	\$116,680
General Fund-State and Other Sources	\$39,735	\$38,722

Non-client individuals with dependents with Medicaid coverage

	January 2021	April 2021
Number of Employed Non-Clients	64	60
Number Employed 0-91 Days with Firm	0	0
Number Employed 92-365 Days with Firm	9	3
Number Employed 366+ Days with Firm	55	57
Associated Medicaid Clients	99	97
Family Medical/Pregnant Women	1	1
Children's Medical and SCHIP	92	88
New Adult	5	7
Persons with Disabilities	1	1
Other Coverage	0	0
Monthly Medical and MH Expenditures - All Funds	\$20,141	\$20,192
General Fund-Federal	\$11,110	\$11,628
General Fund-State and Other Sources	\$9,031	\$8,564

TOTAL

	January 2021	April 2021
Number of Employed Clients/Non-Clients	305	316
Number Employed 0-91 Days with Firm	10	13
Number Employed 92-365 Days with Firm	73	67
Number Employed 366+ Days with Firm	222	236
Associated Medicaid Clients	621	634
Family Medical/Pregnant Women	54	51
Children's Medical and SCHIP	375	369
New Adult	188	211
Persons with Disabilities	3	2
Other Coverage	1	1
Monthly Medical and MH Expenditures - All Funds	\$169,530	\$175,594
General Fund-Federal	\$120,764	\$128,308
General Fund-State and Other Sources	\$48,766	\$47,286

DATA SOURCES: This report is based on the analysis of Automated Client Eligibility System (ACES) employer name data linked to ProviderOne eligibility data. ACES employer name information does not permit the identification of separately owned franchises operating under the same business name. The employer name information used in this report is self-reported; it is not a required element of the application for public assistance and is not independently verified by DSHS.

75. CHOICE HOTELS INTERNATIONAL

Clients and non-clients with dependents with Washington Apple Health coverage, by type of coverage

Associated Washington Apple Health (Medicaid) clients and estimated medical and mental health expenditures PREPARED BY: DSHS Research and Data Analysis Division, October 2021

Employed Medicaid clients and their Medicaid-covered dependents

	January 2021	April 2021
Number of Employed Clients	181	175
Number Employed 0-91 Days with Firm	6	8
Number Employed 92-365 Days with Firm	38	36
Number Employed 366+ Days with Firm	137	131
Associated Medicaid Clients	333	298
Family Medical/Pregnant Women	32	28
Children's Medical and SCHIP	152	128
New Adult	146	138
Persons with Disabilities	1	2
Other Coverage	2	2
Monthly Medical and MH Expenditures - All Funds	\$100,568	\$91,986
General Fund-Federal	\$78,108	\$72,286
General Fund-State and Other Sources	\$22,460	\$19,700

Non-client individuals with dependents with Medicaid coverage

	January 2021	April 2021
Number of Employed Non-Clients	131	123
Number Employed 0-91 Days with Firm	4	0
Number Employed 92-365 Days with Firm	9	12
Number Employed 366+ Days with Firm	118	111
Associated Medicaid Clients	204	191
Family Medical/Pregnant Women	0	0
Children's Medical and SCHIP	194	180
New Adult	10	11
Persons with Disabilities	0	0
Other Coverage	0	0
Monthly Medical and MH Expenditures - All Funds	\$39,504	\$37,314
General Fund-Federal	\$21,605	\$20,728
General Fund-State and Other Sources	\$17,900	\$16,586

TOTAL

	January 2021	April 2021
Number of Employed Clients/Non-Clients	312	298
Number Employed 0-91 Days with Firm	10	8
Number Employed 92-365 Days with Firm	47	48
Number Employed 366+ Days with Firm	255	242
Associated Medicaid Clients	537	489
Family Medical/Pregnant Women	32	28
Children's Medical and SCHIP	346	308
New Adult	156	149
Persons with Disabilities	1	2
Other Coverage	2	2
Monthly Medical and MH Expenditures - All Funds	\$140,072	\$129,299
General Fund-Federal	\$99,712	\$93,014
General Fund-State and Other Sources	\$40,359	\$36,286

DATA SOURCES: This report is based on the analysis of Automated Client Eligibility System (ACES) employer name data linked to ProviderOne eligibility data. ACES employer name information does not permit the identification of separately owned franchises operating under the same business name. The employer name information used in this report is self-reported; it is not a required element of the application for public assistance and is not independently verified by DSHS.

76. TERRA STAFFING GROUP

Clients and non-clients with dependents with Washington Apple Health coverage, by type of coverage

Associated Washington Apple Health (Medicaid) clients and estimated medical and mental health expenditures PREPARED BY: DSHS Research and Data Analysis Division, October 2021

Employed Medicaid clients and their Medicaid-covered dependents

	January 2021	April 2021
Number of Employed Clients	233	257
Number Employed 0-91 Days with Firm	33	35
Number Employed 92-365 Days with Firm	82	95
Number Employed 366+ Days with Firm	118	127
Associated Medicaid Clients	392	433
Family Medical/Pregnant Women	42	56
Children's Medical and SCHIP	152	170
New Adult	194	204
Persons with Disabilities	4	3
Other Coverage	0	0
Monthly Medical and MH Expenditures - All Funds	\$126,099	\$138,626
General Fund-Federal	\$100,015	\$108,248
General Fund-State and Other Sources	\$26,085	\$30,378

Non-client individuals with dependents with Medicaid coverage

	January 2021	April 2021
Number of Employed Non-Clients	56	58
Number Employed 0-91 Days with Firm	1	2
Number Employed 92-365 Days with Firm	11	7
Number Employed 366+ Days with Firm	44	49
Associated Medicaid Clients	99	104
Family Medical/Pregnant Women	2	3
Children's Medical and SCHIP	93	93
New Adult	3	7
Persons with Disabilities	1	1
Other Coverage	0	0
Monthly Medical and MH Expenditures - All Funds	\$19,884	\$21,956
General Fund-Federal	\$10,844	\$12,537
General Fund-State and Other Sources	\$9,039	\$9,419

TOTAL

	January 2021	April 2021
Number of Employed Clients/Non-Clients	289	315
Number Employed 0-91 Days with Firm	34	37
Number Employed 92-365 Days with Firm	93	102
Number Employed 366+ Days with Firm	162	176
Associated Medicaid Clients	491	537
Family Medical/Pregnant Women	44	59
Children's Medical and SCHIP	245	263
New Adult	197	211
Persons with Disabilities	5	4
Other Coverage	0	0
Monthly Medical and MH Expenditures - All Funds	\$145,983	\$160,582
General Fund-Federal	\$110,859	\$120,785
General Fund-State and Other Sources	\$35,124	\$39,797

DATA SOURCES: This report is based on the analysis of Automated Client Eligibility System (ACES) employer name data linked to ProviderOne eligibility data. ACES employer name information does not permit the identification of separately owned franchises operating under the same business name. The employer name information used in this report is self-reported; it is not a required element of the application for public assistance and is not independently verified by DSHS.

77. CHEVRON CORPORATION

Clients and non-clients with dependents with Washington Apple Health coverage, by type of coverage

Associated Washington Apple Health (Medicaid) clients and estimated medical and mental health expenditures PREPARED BY: DSHS Research and Data Analysis Division, October 2021

Employed Medicaid clients and their Medicaid-covered dependents

	January 2021	April 2021
Number of Employed Clients	213	221
Number Employed 0-91 Days with Firm	12	12
Number Employed 92-365 Days with Firm	59	58
Number Employed 366+ Days with Firm	142	151
Associated Medicaid Clients	448	454
Family Medical/Pregnant Women	46	46
Children's Medical and SCHIP	217	216
New Adult	182	188
Persons with Disabilities	2	4
Other Coverage	1	0
Monthly Medical and MH Expenditures - All Funds	\$134,215	\$137,540
General Fund-Federal	\$101,875	\$104,754
General Fund-State and Other Sources	\$32,339	\$32,786

Non-client individuals with dependents with Medicaid coverage

	January 2021	April 2021
Number of Employed Non-Clients	81	85
Number Employed 0-91 Days with Firm	1	2
Number Employed 92-365 Days with Firm	5	4
Number Employed 366+ Days with Firm	75	79
Associated Medicaid Clients	126	132
Family Medical/Pregnant Women	0	2
Children's Medical and SCHIP	120	123
New Adult	5	5
Persons with Disabilities	0	1
Other Coverage	1	1
Monthly Medical and MH Expenditures - All Funds	\$24,400	\$26,255
General Fund-Federal	\$13,480	\$14,435
General Fund-State and Other Sources	\$10,920	\$11,820

TOTAL

. •		
	January 2021	April 2021
Number of Employed Clients/Non-Clients	294	306
Number Employed 0-91 Days with Firm	13	14
Number Employed 92-365 Days with Firm	64	62
Number Employed 366+ Days with Firm	217	230
Associated Medicaid Clients	574	586
Family Medical/Pregnant Women	46	48
Children's Medical and SCHIP	337	339
New Adult	187	193
Persons with Disabilities	2	5
Other Coverage	2	1
Monthly Medical and MH Expenditures - All Funds	\$158,614	\$163,795
General Fund-Federal	\$115,355	\$119,189
General Fund-State and Other Sources	\$43,259	\$44,606

78. KOREAN WOMEN'S ASSOCIATION

Clients and non-clients with dependents with Washington Apple Health coverage, by type of coverage

Associated Washington Apple Health (Medicaid) clients and estimated medical and mental health expenditures PREPARED BY: DSHS Research and Data Analysis Division, October 2021

Employed Medicaid clients and their Medicaid-covered dependents

	January 2021	April 2021
Number of Employed Clients	225	236
Number Employed 0-91 Days with Firm	8	4
Number Employed 92-365 Days with Firm	52	57
Number Employed 366+ Days with Firm	165	175
Associated Medicaid Clients	451	476
Family Medical/Pregnant Women	39	42
Children's Medical and SCHIP	218	229
New Adult	183	189
Persons with Disabilities	3	4
Other Coverage	8	12
Monthly Medical and MH Expenditures - All Funds	\$134,474	\$142,101
General Fund-Federal	\$101,780	\$106,500
General Fund-State and Other Sources	\$32,694	\$35,601

Non-client individuals with dependents with Medicaid coverage

	January 2021	April 2021
Number of Employed Non-Clients	65	71
Number Employed 0-91 Days with Firm	1	0
Number Employed 92-365 Days with Firm	7	8
Number Employed 366+ Days with Firm	57	63
Associated Medicaid Clients	82	84
Family Medical/Pregnant Women	0	0
Children's Medical and SCHIP	71	75
New Adult	10	8
Persons with Disabilities	0	0
Other Coverage	1	1
Monthly Medical and MH Expenditures - All Funds	\$17,363	\$17,296
General Fund-Federal	\$10,534	\$10,255
General Fund-State and Other Sources	\$6,829	\$7,041

TOTAL

	January 2021	April 2021
Number of Employed Clients/Non-Clients	290	307
Number Employed 0-91 Days with Firm	9	4
Number Employed 92-365 Days with Firm	59	65
Number Employed 366+ Days with Firm	222	238
Associated Medicaid Clients	533	560
Family Medical/Pregnant Women	39	42
Children's Medical and SCHIP	289	304
New Adult	193	197
Persons with Disabilities	3	4
Other Coverage	9	13
Monthly Medical and MH Expenditures - All Funds	\$151,838	\$159,397
General Fund-Federal	\$112,315	\$116,755
General Fund-State and Other Sources	\$39,523	\$42,641

79. REGIS CORPORATION

Clients and non-clients with dependents with Washington Apple Health coverage, by type of coverage Associated Washington Apple Health (Medicaid) clients and estimated medical and mental health expenditures

PREPARED BY: DSHS Research and Data Analysis Division, October 2021

	January 2021	April 2021
Number of Employed Clients	211	204
Number Employed 0-91 Days with Firm	0	1
Number Employed 92-365 Days with Firm	26	20
Number Employed 366+ Days with Firm	185	183
Associated Medicaid Clients	418	394
Family Medical/Pregnant Women	55	47
Children's Medical and SCHIP	202	184
New Adult	161	163
Persons with Disabilities	0	0
Other Coverage	0	0
Monthly Medical and MH Expenditures - All Funds	\$124,875	\$118,792
General Fund-Federal	\$93,308	\$90,650
General Fund-State and Other Sources	\$31,566	\$28,142

Non-client individuals with dependents with Medicaid coverage

	January 2021	April 2021
Number of Employed Non-Clients	90	87
Number Employed 0-91 Days with Firm	0	0
Number Employed 92-365 Days with Firm	5	5
Number Employed 366+ Days with Firm	85	82
Associated Medicaid Clients	103	102
Family Medical/Pregnant Women	0	1
Children's Medical and SCHIP	102	101
New Adult	1	0
Persons with Disabilities	0	0
Other Coverage	0	0
Monthly Medical and MH Expenditures - All Funds	\$19,199	\$19,034
General Fund-Federal	\$10,559	\$10,313
General Fund-State and Other Sources	\$8,639	\$8,721

TOTAL

	January 2021	April 2021
Number of Employed Clients/Non-Clients	301	291
Number Employed 0-91 Days with Firm	0	1
Number Employed 92-365 Days with Firm	31	25
Number Employed 366+ Days with Firm	270	265
Associated Medicaid Clients	521	496
Family Medical/Pregnant Women	55	48
Children's Medical and SCHIP	304	285
New Adult	162	163
Persons with Disabilities	0	0
Other Coverage	0	0
Monthly Medical and MH Expenditures - All Funds	\$144,073	\$137,826
General Fund-Federal	\$103,868	\$100,963
General Fund-State and Other Sources	\$40,206	\$36,863

DATA SOURCES: This report is based on the analysis of Automated Client Eligibility System (ACES) employer name data linked to ProviderOne eligibility data. ACES employer name information does not permit the identification of separately owned franchises operating under the same business name. The employer name information used in this report is self-reported; it is not a required element of the application for public assistance and is not independently verified by DSHS.

80. SECURITAS AB

Clients and non-clients with dependents with Washington Apple Health coverage, by type of coverage

Associated Washington Apple Health (Medicaid) clients and estimated medical and mental health expenditures PREPARED BY: DSHS Research and Data Analysis Division, October 2021

Employed Medicaid clients and their Medicaid-covered dependents

	January 2021	April 2021
Number of Employed Clients	195	212
Number Employed 0-91 Days with Firm	11	7
Number Employed 92-365 Days with Firm	42	49
Number Employed 366+ Days with Firm	142	156
Associated Medicaid Clients	379	404
Family Medical/Pregnant Women	43	45
Children's Medical and SCHIP	157	167
New Adult	169	183
Persons with Disabilities	6	5
Other Coverage	4	4
Monthly Medical and MH Expenditures - All Funds	\$118,924	\$127,207
General Fund-Federal	\$91,413	\$98,207
General Fund-State and Other Sources	\$27,511	\$29,001

Non-client individuals with dependents with Medicaid coverage

	January 2021	April 2021
Number of Employed Non-Clients	90	94
Number Employed 0-91 Days with Firm	0	3
Number Employed 92-365 Days with Firm	5	1
Number Employed 366+ Days with Firm	85	90
Associated Medicaid Clients	174	186
Family Medical/Pregnant Women	8	9
Children's Medical and SCHIP	152	159
New Adult	12	15
Persons with Disabilities	0	1
Other Coverage	2	2
Monthly Medical and MH Expenditures - All Funds	\$36,778	\$40,427
General Fund-Federal	\$20,921	\$23,182
General Fund-State and Other Sources	\$15,857	\$17,245

TOTAL

	January 2021	April 2021
Number of Employed Clients/Non-Clients	285	306
Number Employed 0-91 Days with Firm	11	10
Number Employed 92-365 Days with Firm	47	50
Number Employed 366+ Days with Firm	227	246
Associated Medicaid Clients	553	590
Family Medical/Pregnant Women	51	54
Children's Medical and SCHIP	309	326
New Adult	181	198
Persons with Disabilities	6	6
Other Coverage	6	6
Monthly Medical and MH Expenditures - All Funds	\$155,703	\$167,634
General Fund-Federal	\$112,334	\$121,389
General Fund-State and Other Sources	\$43,369	\$46,245

DATA SOURCES: This report is based on the analysis of Automated Client Eligibility System (ACES) employer name data linked to ProviderOne eligibility data. ACES employer name information does not permit the identification of separately owned franchises operating under the same business name. The employer name information used in this report is self-reported; it is not a required element of the application for public assistance and is not independently verified by DSHS.

81. MOD PIZZA

Clients and non-clients with dependents with Washington Apple Health coverage, by type of coverage

Associated Washington Apple Health (Medicaid) clients and estimated medical and mental health expenditures PREPARED BY: DSHS Research and Data Analysis Division, October 2021

Employed Medicaid clients and their Medicaid-covered dependents

	January 2021	April 2021
Number of Employed Clients	252	277
Number Employed 0-91 Days with Firm	9	13
Number Employed 92-365 Days with Firm	77	64
Number Employed 366+ Days with Firm	166	200
Associated Medicaid Clients	327	362
Family Medical/Pregnant Women	33	39
Children's Medical and SCHIP	92	105
New Adult	140	154
Persons with Disabilities	62	64
Other Coverage	0	0
Monthly Medical and MH Expenditures - All Funds	\$130,218	\$142,186
General Fund-Federal	\$91,906	\$100,569
General Fund-State and Other Sources	\$38,312	\$41,617

Non-client individuals with dependents with Medicaid coverage

	January 2021	April 2021
Number of Employed Non-Clients	24	25
Number Employed 0-91 Days with Firm	1	1
Number Employed 92-365 Days with Firm	0	1
Number Employed 366+ Days with Firm	23	23
Associated Medicaid Clients	32	35
Family Medical/Pregnant Women	0	1
Children's Medical and SCHIP	31	33
New Adult	1	1
Persons with Disabilities	0	0
Other Coverage	0	0
Monthly Medical and MH Expenditures - All Funds	\$6,110	\$6,899
General Fund-Federal	\$3,521	\$3,943
General Fund-State and Other Sources	\$2,589	\$2,956

TOTAL

	January 2021	April 2021
Number of Employed Clients/Non-Clients	276	302
Number Employed 0-91 Days with Firm	10	14
Number Employed 92-365 Days with Firm	77	65
Number Employed 366+ Days with Firm	189	223
Associated Medicaid Clients	359	397
Family Medical/Pregnant Women	33	40
Children's Medical and SCHIP	123	138
New Adult	141	155
Persons with Disabilities	62	64
Other Coverage	0	0
Monthly Medical and MH Expenditures - All Funds	\$136,328	\$149,085
General Fund-Federal	\$95,426	\$104,512
General Fund-State and Other Sources	\$40,901	\$44,573

DATA SOURCES: This report is based on the analysis of Automated Client Eligibility System (ACES) employer name data linked to ProviderOne eligibility data. ACES employer name information does not permit the identification of separately owned franchises operating under the same business name. The employer name information used in this report is self-reported; it is not a required element of the application for public assistance and is not independently verified by DSHS.

82. NORDSTROM INC

Clients and non-clients with dependents with Washington Apple Health coverage, by type of coverage

Associated Washington Apple Health (Medicaid) clients and estimated medical and mental health expenditures PREPARED BY: DSHS Research and Data Analysis Division, October 2021

Employed Medicaid clients and their Medicaid-covered dependents

	January 2021	April 2021
Number of Employed Clients	187	184
Number Employed 0-91 Days with Firm	30	1
Number Employed 92-365 Days with Firm	11	37
Number Employed 366+ Days with Firm	146	146
Associated Medicaid Clients	309	300
Family Medical/Pregnant Women	42	35
Children's Medical and SCHIP	121	115
New Adult	144	148
Persons with Disabilities	2	2
Other Coverage	0	0
Monthly Medical and MH Expenditures - All Funds	\$98,375	\$95,913
General Fund-Federal	\$76,750	\$76,285
General Fund-State and Other Sources	\$21,625	\$19,629

Non-client individuals with dependents with Medicaid coverage

	January 2021	April 2021
Number of Employed Non-Clients	94	90
Number Employed 0-91 Days with Firm	3	0
Number Employed 92-365 Days with Firm	3	5
Number Employed 366+ Days with Firm	88	85
Associated Medicaid Clients	150	144
Family Medical/Pregnant Women	1	1
Children's Medical and SCHIP	149	143
New Adult	0	0
Persons with Disabilities	0	0
Other Coverage	0	0
Monthly Medical and MH Expenditures - All Funds	\$27,880	\$26,784
General Fund-Federal	\$15,120	\$14,380
General Fund-State and Other Sources	\$12,760	\$12,404

TOTAL

	January 2021	April 2021
Number of Employed Clients/Non-Clients	281	274
Number Employed 0-91 Days with Firm	33	1
Number Employed 92-365 Days with Firm	14	42
Number Employed 366+ Days with Firm	234	231
Associated Medicaid Clients	459	444
Family Medical/Pregnant Women	43	36
Children's Medical and SCHIP	270	258
New Adult	144	148
Persons with Disabilities	2	2
Other Coverage	0	0
Monthly Medical and MH Expenditures - All Funds	\$126,255	\$122,697
General Fund-Federal	\$91,870	\$90,665
General Fund-State and Other Sources	\$34,385	\$32,033

DATA SOURCES: This report is based on the analysis of Automated Client Eligibility System (ACES) employer name data linked to ProviderOne eligibility data. ACES employer name information does not permit the identification of separately owned franchises operating under the same business name. The employer name information used in this report is self-reported; it is not a required element of the application for public assistance and is not independently verified by DSHS.

83. BURLINGTON STORES

Clients and non-clients with dependents with Washington Apple Health coverage, by type of coverage Associated Washington Apple Health (Medicaid) clients and estimated medical and mental health expenditures PREPARED BY: DSHS Research and Data Analysis Division, October 2021

Employed Medicaid clients and their Medicaid-covered dependents

	January 2021	April 2021
Number of Employed Clients	225	242
Number Employed 0-91 Days with Firm	42	12
Number Employed 92-365 Days with Firm	56	93
Number Employed 366+ Days with Firm	127	137
Associated Medicaid Clients	354	365
Family Medical/Pregnant Women	55	62
Children's Medical and SCHIP	151	148
New Adult	144	148
Persons with Disabilities	4	7
Other Coverage	0	0
Monthly Medical and MH Expenditures - All Funds	\$111,582	\$117,757
General Fund-Federal	\$83,408	\$87,234
General Fund-State and Other Sources	\$28,174	\$30,523

Non-client individuals with dependents with Medicaid coverage

	January 2021	April 2021
Number of Employed Non-Clients	44	42
Number Employed 0-91 Days with Firm	3	0
Number Employed 92-365 Days with Firm	6	8
Number Employed 366+ Days with Firm	35	34
Associated Medicaid Clients	52	45
Family Medical/Pregnant Women	1	0
Children's Medical and SCHIP	51	44
New Adult	0	1
Persons with Disabilities	0	0
Other Coverage	0	0
Monthly Medical and MH Expenditures - All Funds	\$9,838	\$8,522
General Fund-Federal	\$5,056	\$4,589
General Fund-State and Other Sources	\$4,782	\$3,932

TOTAL

	January 2021	April 2021
Number of Employed Clients/Non-Clients	269	284
Number Employed 0-91 Days with Firm	45	12
Number Employed 92-365 Days with Firm	62	101
Number Employed 366+ Days with Firm	162	171
Associated Medicaid Clients	406	410
Family Medical/Pregnant Women	56	62
Children's Medical and SCHIP	202	192
New Adult	144	149
Persons with Disabilities	4	7
Other Coverage	0	0
Monthly Medical and MH Expenditures - All Funds	\$121,420	\$126,278
General Fund-Federal	\$88,464	\$91,823
General Fund-State and Other Sources	\$32,956	\$34,455

84. DENNY'S CORPORATION

Clients and non-clients with dependents with Washington Apple Health coverage, by type of coverage

Associated Washington Apple Health (Medicaid) clients and estimated medical and mental health expenditures PREPARED BY: DSHS Research and Data Analysis Division, October 2021

Employed Medicaid clients and their Medicaid-covered dependents

	January 2021	April 2021
Number of Employed Clients	192	183
Number Employed 0-91 Days with Firm	3	8
Number Employed 92-365 Days with Firm	39	28
Number Employed 366+ Days with Firm	150	147
Associated Medicaid Clients	324	297
Family Medical/Pregnant Women	31	28
Children's Medical and SCHIP	133	119
New Adult	157	147
Persons with Disabilities	3	3
Other Coverage	0	0
Monthly Medical and MH Expenditures - All Funds	\$102,424	\$94,586
General Fund-Federal	\$81,263	\$75,429
General Fund-State and Other Sources	\$21,162	\$19,156

Non-client individuals with dependents with Medicaid coverage

	January 2021	April 2021
Number of Employed Non-Clients	89	88
Number Employed 0-91 Days with Firm	1	0
Number Employed 92-365 Days with Firm	7	7
Number Employed 366+ Days with Firm	81	81
Associated Medicaid Clients	131	132
Family Medical/Pregnant Women	0	0
Children's Medical and SCHIP	128	126
New Adult	3	6
Persons with Disabilities	0	0
Other Coverage	0	0
Monthly Medical and MH Expenditures - All Funds	\$24,684	\$25,519
General Fund-Federal	\$13,243	\$14,124
General Fund-State and Other Sources	\$11,442	\$11,394

TOTAL

	January 2021	April 2021
Number of Employed Clients/Non-Clients	281	271
Number Employed 0-91 Days with Firm	4	8
Number Employed 92-365 Days with Firm	46	35
Number Employed 366+ Days with Firm	231	228
Associated Medicaid Clients	455	429
Family Medical/Pregnant Women	31	28
Children's Medical and SCHIP	261	245
New Adult	160	153
Persons with Disabilities	3	3
Other Coverage	0	0
Monthly Medical and MH Expenditures - All Funds	\$127,109	\$120,104
General Fund-Federal	\$94,506	\$89,554
General Fund-State and Other Sources	\$32,603	\$30,551

DATA SOURCES: This report is based on the analysis of Automated Client Eligibility System (ACES) employer name data linked to ProviderOne eligibility data. ACES employer name information does not permit the identification of separately owned franchises operating under the same business name. The employer name information used in this report is self-reported; it is not a required element of the application for public assistance and is not independently verified by DSHS.

85. GEBBERS FARMS

Clients and non-clients with dependents with Washington Apple Health coverage, by type of coverage

Associated Washington Apple Health (Medicaid) clients and estimated medical and mental health expenditures PREPARED BY: DSHS Research and Data Analysis Division, October 2021

Employed Medicaid clients and their Medicaid-covered dependents

	January 2021	April 2021
Number of Employed Clients	83	82
Number Employed 0-91 Days with Firm	0	1
Number Employed 92-365 Days with Firm	7	3
Number Employed 366+ Days with Firm	76	78
Associated Medicaid Clients	210	201
Family Medical/Pregnant Women	11	12
Children's Medical and SCHIP	96	91
New Adult	103	97
Persons with Disabilities	0	0
Other Coverage	0	1
Monthly Medical and MH Expenditures - All Funds	\$63,402	\$60,890
General Fund-Federal	\$51,360	\$48,944
General Fund-State and Other Sources	\$12,042	\$11,946

Non-client individuals with dependents with Medicaid coverage

	January 2021	April 2021
Number of Employed Non-Clients	190	196
Number Employed 0-91 Days with Firm	0	3
Number Employed 92-365 Days with Firm	3	6
Number Employed 366+ Days with Firm	187	187
Associated Medicaid Clients	334	346
Family Medical/Pregnant Women	3	2
Children's Medical and SCHIP	312	321
New Adult	19	22
Persons with Disabilities	0	0
Other Coverage	0	1
Monthly Medical and MH Expenditures - All Funds	\$65,283	\$68,031
General Fund-Federal	\$35,512	\$37,290
General Fund-State and Other Sources	\$29,771	\$30,741

TOTAL

	January 2021	April 2021
Number of Employed Clients/Non-Clients	273	278
Number Employed 0-91 Days with Firm	0	4
Number Employed 92-365 Days with Firm	10	9
Number Employed 366+ Days with Firm	263	265
Associated Medicaid Clients	544	547
Family Medical/Pregnant Women	14	14
Children's Medical and SCHIP	408	412
New Adult	122	119
Persons with Disabilities	0	0
Other Coverage	0	2
Monthly Medical and MH Expenditures - All Funds	\$128,685	\$128,921
General Fund-Federal	\$86,872	\$86,234
General Fund-State and Other Sources	\$41,813	\$42,688

DATA SOURCES: This report is based on the analysis of Automated Client Eligibility System (ACES) employer name data linked to ProviderOne eligibility data. ACES employer name information does not permit the identification of separately owned franchises operating under the same business name. The employer name information used in this report is self-reported; it is not a required element of the application for public assistance and is not independently verified by DSHS.

86. LYFT

Clients and non-clients with dependents with Washington Apple Health coverage, by type of coverage

Associated Washington Apple Health (Medicaid) clients and estimated medical and mental health expenditures PREPARED BY: DSHS Research and Data Analysis Division, October 2021

Employed Medicaid clients and their Medicaid-covered dependents

	January 2021	April 2021
Number of Employed Clients	226	210
Number Employed 0-91 Days with Firm	6	2
Number Employed 92-365 Days with Firm	30	30
Number Employed 366+ Days with Firm	190	178
Associated Medicaid Clients	528	484
Family Medical/Pregnant Women	47	33
Children's Medical and SCHIP	258	233
New Adult	222	217
Persons with Disabilities	0	1
Other Coverage	1	0
Monthly Medical and MH Expenditures - All Funds	\$156,581	\$143,761
General Fund-Federal	\$120,610	\$113,304
General Fund-State and Other Sources	\$35,971	\$30,457

Non-client individuals with dependents with Medicaid coverage

	January 2021	April 2021
Number of Employed Non-Clients	61	50
Number Employed 0-91 Days with Firm	3	2
Number Employed 92-365 Days with Firm	4	6
Number Employed 366+ Days with Firm	54	42
Associated Medicaid Clients	142	110
Family Medical/Pregnant Women	8	5
Children's Medical and SCHIP	125	98
New Adult	9	7
Persons with Disabilities	0	0
Other Coverage	0	0
Monthly Medical and MH Expenditures - All Funds	\$29,780	\$22,823
General Fund-Federal	\$16,415	\$12,610
General Fund-State and Other Sources	\$13,365	\$10,213

TOTAL

	January 2021	April 2021
Number of Employed Clients/Non-Clients	287	260
Number Employed 0-91 Days with Firm	9	4
Number Employed 92-365 Days with Firm	34	36
Number Employed 366+ Days with Firm	244	220
Associated Medicaid Clients	670	594
Family Medical/Pregnant Women	55	38
Children's Medical and SCHIP	383	331
New Adult	231	224
Persons with Disabilities	0	1
Other Coverage	1	0
Monthly Medical and MH Expenditures - All Funds	\$186,361	\$166,584
General Fund-Federal	\$137,025	\$125,914
General Fund-State and Other Sources	\$49,336	\$40,670

DATA SOURCES: This report is based on the analysis of Automated Client Eligibility System (ACES) employer name data linked to ProviderOne eligibility data. ACES employer name information does not permit the identification of separately owned franchises operating under the same business name. The employer name information used in this report is self-reported; it is not a required element of the application for public assistance and is not independently verified by DSHS.

86. SWEDISH HEALTH SERVICES

Clients and non-clients with dependents with Washington Apple Health coverage, by type of coverage

Associated Washington Apple Health (Medicaid) clients and estimated medical and mental health expenditures PREPARED BY: DSHS Research and Data Analysis Division, October 2021

Employed Medicaid clients and their Medicaid-covered dependents

	January 2021	April 2021
Number of Employed Clients	104	121
Number Employed 0-91 Days with Firm	1	9
Number Employed 92-365 Days with Firm	20	19
Number Employed 366+ Days with Firm	83	93
Associated Medicaid Clients	287	333
Family Medical/Pregnant Women	28	35
Children's Medical and SCHIP	169	197
New Adult	87	98
Persons with Disabilities	3	3
Other Coverage	0	0
Monthly Medical and MH Expenditures - All Funds	\$79,901	\$92,410
General Fund-Federal	\$56,603	\$64,963
General Fund-State and Other Sources	\$23,298	\$27,447

Non-client individuals with dependents with Medicaid coverage

	January 2021	April 2021
Number of Employed Non-Clients	166	156
Number Employed 0-91 Days with Firm	1	1
Number Employed 92-365 Days with Firm	9	9
Number Employed 366+ Days with Firm	156	146
Associated Medicaid Clients	378	349
Family Medical/Pregnant Women	4	5
Children's Medical and SCHIP	365	335
New Adult	9	9
Persons with Disabilities	0	0
Other Coverage	0	0
Monthly Medical and MH Expenditures - All Funds	\$72,539	\$67,434
General Fund-Federal	\$40,132	\$37,305
General Fund-State and Other Sources	\$32,407	\$30,129

TOTAL

	January 2021	April 2021
Number of Employed Clients/Non-Clients	270	277
Number Employed 0-91 Days with Firm	2	10
Number Employed 92-365 Days with Firm	29	28
Number Employed 366+ Days with Firm	239	239
Associated Medicaid Clients	665	682
Family Medical/Pregnant Women	32	40
Children's Medical and SCHIP	534	532
New Adult	96	107
Persons with Disabilities	3	3
Other Coverage	0	0
Monthly Medical and MH Expenditures - All Funds	\$152,441	\$159,844
General Fund-Federal	\$96,735	\$102,268
General Fund-State and Other Sources	\$55,706	\$57,577

DATA SOURCES: This report is based on the analysis of Automated Client Eligibility System (ACES) employer name data linked to ProviderOne eligibility data. ACES employer name information does not permit the identification of separately owned franchises operating under the same business name. The employer name information used in this report is self-reported; it is not a required element of the application for public assistance and is not independently verified by DSHS.

88. ROYAL DUTCH SHELL PLC

Clients and non-clients with dependents with Washington Apple Health coverage, by type of coverage

Associated Washington Apple Health (Medicaid) clients and estimated medical and mental health expenditures PREPARED BY: DSHS Research and Data Analysis Division, October 2021

Employed Medicaid clients and their Medicaid-covered dependents

	January 2021	April 2021
Number of Employed Clients	215	223
Number Employed 0-91 Days with Firm	10	17
Number Employed 92-365 Days with Firm	51	57
Number Employed 366+ Days with Firm	154	149
Associated Medicaid Clients	369	392
Family Medical/Pregnant Women	31	31
Children's Medical and SCHIP	149	155
New Adult	179	195
Persons with Disabilities	10	11
Other Coverage	0	0
Monthly Medical and MH Expenditures - All Funds	\$118,143	\$126,365
General Fund-Federal	\$93,415	\$100,507
General Fund-State and Other Sources	\$24,727	\$25,859

Non-client individuals with dependents with Medicaid coverage

	January 2021	April 2021
Number of Employed Non-Clients	55	52
Number Employed 0-91 Days with Firm	0	1
Number Employed 92-365 Days with Firm	6	5
Number Employed 366+ Days with Firm	49	46
Associated Medicaid Clients	81	83
Family Medical/Pregnant Women	0	0
Children's Medical and SCHIP	79	80
New Adult	2	3
Persons with Disabilities	0	0
Other Coverage	0	0
Monthly Medical and MH Expenditures - All Funds	\$15,345	\$15,936
General Fund-Federal	\$8,851	\$9,228
General Fund-State and Other Sources	\$6,494	\$6,707

TOTAL

	January 2021	April 2021
Number of Employed Clients/Non-Clients	270	275
Number Employed 0-91 Days with Firm	10	18
Number Employed 92-365 Days with Firm	57	62
Number Employed 366+ Days with Firm	203	195
Associated Medicaid Clients	450	475
Family Medical/Pregnant Women	31	31
Children's Medical and SCHIP	228	235
New Adult	181	198
Persons with Disabilities	10	11
Other Coverage	0	0
Monthly Medical and MH Expenditures - All Funds	\$133,487	\$142,301
General Fund-Federal	\$102,266	\$109,735
General Fund-State and Other Sources	\$31,221	\$32,566

DATA SOURCES: This report is based on the analysis of Automated Client Eligibility System (ACES) employer name data linked to ProviderOne eligibility data. ACES employer name information does not permit the identification of separately owned franchises operating under the same business name. The employer name information used in this report is self-reported; it is not a required element of the application for public assistance and is not independently verified by DSHS.

89. TRANSFORMCO

Clients and non-clients with dependents with Washington Apple Health coverage, by type of coverage

Associated Washington Apple Health (Medicaid) clients and estimated medical and mental health expenditures PREPARED BY: DSHS Research and Data Analysis Division, October 2021

Employed Medicaid clients and their Medicaid-covered dependents

	January 2021	April 2021
Number of Employed Clients	182	177
Number Employed 0-91 Days with Firm	2	0
Number Employed 92-365 Days with Firm	4	5
Number Employed 366+ Days with Firm	176	172
Associated Medicaid Clients	287	267
Family Medical/Pregnant Women	26	23
Children's Medical and SCHIP	100	88
New Adult	160	155
Persons with Disabilities	1	1
Other Coverage	0	0
Monthly Medical and MH Expenditures - All Funds	\$94,145	\$88,621
General Fund-Federal	\$77,697	\$73,977
General Fund-State and Other Sources	\$16,448	\$14,644

Non-client individuals with dependents with Medicaid coverage

	January 2021	April 2021
Number of Employed Non-Clients	93	92
Number Employed 0-91 Days with Firm	0	0
Number Employed 92-365 Days with Firm	1	1
Number Employed 366+ Days with Firm	92	91
Associated Medicaid Clients	142	133
Family Medical/Pregnant Women	0	0
Children's Medical and SCHIP	140	131
New Adult	1	1
Persons with Disabilities	1	1
Other Coverage	0	0
Monthly Medical and MH Expenditures - All Funds	\$26,830	\$25,277
General Fund-Federal	\$14,702	\$13,736
General Fund-State and Other Sources	\$12,128	\$11,542

TOTAL

	January 2021	April 2021
Number of Employed Clients/Non-Clients	275	269
Number Employed 0-91 Days with Firm	2	0
Number Employed 92-365 Days with Firm	5	6
Number Employed 366+ Days with Firm	268	263
Associated Medicaid Clients	429	400
Family Medical/Pregnant Women	26	23
Children's Medical and SCHIP	240	219
New Adult	161	156
Persons with Disabilities	2	2
Other Coverage	0	0
Monthly Medical and MH Expenditures - All Funds	\$120,975	\$113,898
General Fund-Federal	\$92,399	\$87,713
General Fund-State and Other Sources	\$28,575	\$26,185

DATA SOURCES: This report is based on the analysis of Automated Client Eligibility System (ACES) employer name data linked to ProviderOne eligibility data. ACES employer name information does not permit the identification of separately owned franchises operating under the same business name. The employer name information used in this report is self-reported; it is not a required element of the application for public assistance and is not independently verified by DSHS.

89. WYNDHAM WORLDWIDE CORPORATION

Clients and non-clients with dependents with Washington Apple Health coverage, by type of coverage Associated Washington Apple Health (Medicaid) clients and estimated medical and mental health expenditures PREPARED BY: DSHS Research and Data Analysis Division, October 2021

Employed Medicaid clients and their Medicaid-covered dependents

	January 2021	April 2021
Number of Employed Clients	171	167
Number Employed 0-91 Days with Firm	12	7
Number Employed 92-365 Days with Firm	34	44
Number Employed 366+ Days with Firm	125	116
Associated Medicaid Clients	298	289
Family Medical/Pregnant Women	29	26
Children's Medical and SCHIP	121	121
New Adult	144	137
Persons with Disabilities	2	2
Other Coverage	2	3
Monthly Medical and MH Expenditures - All Funds	\$94,278	\$90,436
General Fund-Federal	\$74,573	\$71,140
General Fund-State and Other Sources	\$19,705	\$19,296

Non-client individuals with dependents with Medicaid coverage

	January 2021	April 2021
Number of Employed Non-Clients	108	98
Number Employed 0-91 Days with Firm	0	0
Number Employed 92-365 Days with Firm	11	5
Number Employed 366+ Days with Firm	97	93
Associated Medicaid Clients	170	151
Family Medical/Pregnant Women	0	0
Children's Medical and SCHIP	162	143
New Adult	8	8
Persons with Disabilities	0	0
Other Coverage	0	0
Monthly Medical and MH Expenditures - All Funds	\$32,712	\$29,249
General Fund-Federal	\$17,576	\$15,846
General Fund-State and Other Sources	\$15,135	\$13,403

TOTAL

	January 2021	April 2021
Number of Employed Clients/Non-Clients	279	265
Number Employed 0-91 Days with Firm	12	7
Number Employed 92-365 Days with Firm	45	49
Number Employed 366+ Days with Firm	222	209
Associated Medicaid Clients	468	440
Family Medical/Pregnant Women	29	26
Children's Medical and SCHIP	283	264
New Adult	152	145
Persons with Disabilities	2	2
Other Coverage	2	3
Monthly Medical and MH Expenditures - All Funds	\$126,990	\$119,684
General Fund-Federal	\$92,149	\$86,986
General Fund-State and Other Sources	\$34,840	\$32,699

DATA SOURCES: This report is based on the analysis of Automated Client Eligibility System (ACES) employer name data linked to ProviderOne eligibility data. ACES employer name information does not permit the identification of separately owned franchises operating under the same business name. The employer name information used in this report is self-reported; it is not a required element of the application for public assistance and is not independently verified by DSHS.

91. SPOKANE SCHOOL DISTRICT

Clients and non-clients with dependents with Washington Apple Health coverage, by type of coverage

Associated Washington Apple Health (Medicaid) clients and estimated medical and mental health expenditures PREPARED BY: DSHS Research and Data Analysis Division, October 2021

Employed Medicaid clients and their Medicaid-covered dependents

	January 2021	April 2021
Number of Employed Clients	139	153
Number Employed 0-91 Days with Firm	6	1
Number Employed 92-365 Days with Firm	7	14
Number Employed 366+ Days with Firm	126	138
Associated Medicaid Clients	258	293
Family Medical/Pregnant Women	19	23
Children's Medical and SCHIP	125	150
New Adult	107	113
Persons with Disabilities	6	6
Other Coverage	1	1
Monthly Medical and MH Expenditures - All Funds	\$78,442	\$87,139
General Fund-Federal	\$59,641	\$65,138
General Fund-State and Other Sources	\$18,801	\$22,001

Non-client individuals with dependents with Medicaid coverage

	January 2021	April 2021
Number of Employed Non-Clients	125	121
Number Employed 0-91 Days with Firm	0	0
Number Employed 92-365 Days with Firm	2	4
Number Employed 366+ Days with Firm	123	117
Associated Medicaid Clients	211	203
Family Medical/Pregnant Women	1	0
Children's Medical and SCHIP	201	193
New Adult	7	9
Persons with Disabilities	1	1
Other Coverage	1	0
Monthly Medical and MH Expenditures - All Funds	\$41,216	\$39,895
General Fund-Federal	\$23,038	\$23,042
General Fund-State and Other Sources	\$18,178	\$16,852

TOTAL

	January 2021	April 2021
Number of Employed Clients/Non-Clients	264	274
Number Employed 0-91 Days with Firm	6	1
Number Employed 92-365 Days with Firm	9	18
Number Employed 366+ Days with Firm	249	255
Associated Medicaid Clients	469	496
Family Medical/Pregnant Women	20	23
Children's Medical and SCHIP	326	343
New Adult	114	122
Persons with Disabilities	7	7
Other Coverage	2	1
Monthly Medical and MH Expenditures - All Funds	\$119,658	\$127,034
General Fund-Federal	\$82,679	\$88,180
General Fund-State and Other Sources	\$36,979	\$38,854

DATA SOURCES: This report is based on the analysis of Automated Client Eligibility System (ACES) employer name data linked to ProviderOne eligibility data. ACES employer name information does not permit the identification of separately owned franchises operating under the same business name. The employer name information used in this report is self-reported; it is not a required element of the application for public assistance and is not independently verified by DSHS.

92. CHESTERFIELD SERVICES

Clients and non-clients with dependents with Washington Apple Health coverage, by type of coverage

Associated Washington Apple Health (Medicaid) clients and estimated medical and mental health expenditures PREPARED BY: DSHS Research and Data Analysis Division, October 2021

Employed Medicaid clients and their Medicaid-covered dependents

	January 2021	April 2021
Number of Employed Clients	169	168
Number Employed 0-91 Days with Firm	7	5
Number Employed 92-365 Days with Firm	25	25
Number Employed 366+ Days with Firm	137	138
Associated Medicaid Clients	361	361
Family Medical/Pregnant Women	27	25
Children's Medical and SCHIP	199	197
New Adult	130	136
Persons with Disabilities	3	2
Other Coverage	2	1
Monthly Medical and MH Expenditures - All Funds	\$102,410	\$102,560
General Fund-Federal	\$75,967	\$77,251
General Fund-State and Other Sources	\$26,443	\$25,309

Non-client individuals with dependents with Medicaid coverage

	January 2021	April 2021
Number of Employed Non-Clients	101	98
Number Employed 0-91 Days with Firm	1	0
Number Employed 92-365 Days with Firm	3	4
Number Employed 366+ Days with Firm	97	94
Associated Medicaid Clients	138	138
Family Medical/Pregnant Women	3	2
Children's Medical and SCHIP	124	125
New Adult	8	9
Persons with Disabilities	0	0
Other Coverage	3	2
Monthly Medical and MH Expenditures - All Funds	\$28,190	\$28,049
General Fund-Federal	\$16,020	\$16,229
General Fund-State and Other Sources	\$12,170	\$11,820

TOTAL

	January 2021	April 2021
Number of Employed Clients/Non-Clients	270	266
Number Employed 0-91 Days with Firm	8	5
Number Employed 92-365 Days with Firm	28	29
Number Employed 366+ Days with Firm	234	232
Associated Medicaid Clients	499	499
Family Medical/Pregnant Women	30	27
Children's Medical and SCHIP	323	322
New Adult	138	145
Persons with Disabilities	3	2
Other Coverage	5	3
Monthly Medical and MH Expenditures - All Funds	\$130,600	\$130,609
General Fund-Federal	\$91,987	\$93,479
General Fund-State and Other Sources	\$38,613	\$37,129

DATA SOURCES: This report is based on the analysis of Automated Client Eligibility System (ACES) employer name data linked to ProviderOne eligibility data. ACES employer name information does not permit the identification of separately owned franchises operating under the same business name. The employer name information used in this report is self-reported; it is not a required element of the application for public assistance and is not independently verified by DSHS.

93. UNITEDHEALTH GROUP

Clients and non-clients with dependents with Washington Apple Health coverage, by type of coverage

Associated Washington Apple Health (Medicaid) clients and estimated medical and mental health expenditures PREPARED BY: DSHS Research and Data Analysis Division, October 2021

Employed Medicaid clients and their Medicaid-covered dependents

	January 2021	April 2021
Number of Employed Clients	121	138
Number Employed 0-91 Days with Firm	6	5
Number Employed 92-365 Days with Firm	29	32
Number Employed 366+ Days with Firm	86	101
Associated Medicaid Clients	335	378
Family Medical/Pregnant Women	43	46
Children's Medical and SCHIP	200	219
New Adult	90	112
Persons with Disabilities	2	1
Other Coverage	0	0
Monthly Medical and MH Expenditures - All Funds	\$92,411	\$105,231
General Fund-Federal	\$63,487	\$74,108
General Fund-State and Other Sources	\$28,924	\$31,123

Non-client individuals with dependents with Medicaid coverage

	January 2021	April 2021
Number of Employed Non-Clients	139	137
Number Employed 0-91 Days with Firm	0	0
Number Employed 92-365 Days with Firm	1	4
Number Employed 366+ Days with Firm	138	133
Associated Medicaid Clients	226	219
Family Medical/Pregnant Women	1	1
Children's Medical and SCHIP	225	218
New Adult	0	0
Persons with Disabilities	0	0
Other Coverage	0	0
Monthly Medical and MH Expenditures - All Funds	\$41,882	\$40,597
General Fund-Federal	\$22,780	\$22,000
General Fund-State and Other Sources	\$19,102	\$18,597

TOTAL

	January 2021	April 2021
Number of Employed Clients/Non-Clients	260	275
Number Employed 0-91 Days with Firm	6	5
Number Employed 92-365 Days with Firm	30	36
Number Employed 366+ Days with Firm	224	234
Associated Medicaid Clients	561	597
Family Medical/Pregnant Women	44	47
Children's Medical and SCHIP	425	437
New Adult	90	112
Persons with Disabilities	2	1
Other Coverage	0	0
Monthly Medical and MH Expenditures - All Funds	\$134,293	\$145,828
General Fund-Federal	\$86,267	\$96,108
General Fund-State and Other Sources	\$48,026	\$49,720

94. CIRCLE PEAK CAPITAL

Clients and non-clients with dependents with Washington Apple Health coverage, by type of coverage

Associated Washington Apple Health (Medicaid) clients and estimated medical and mental health expenditures PREPARED BY: DSHS Research and Data Analysis Division, October 2021

Employed Medicaid clients and their Medicaid-covered dependents

	January 2021	April 2021
Number of Employed Clients	196	184
Number Employed 0-91 Days with Firm	3	7
Number Employed 92-365 Days with Firm	31	25
Number Employed 366+ Days with Firm	162	152
Associated Medicaid Clients	365	345
Family Medical/Pregnant Women	29	27
Children's Medical and SCHIP	151	141
New Adult	181	174
Persons with Disabilities	3	2
Other Coverage	1	1
Monthly Medical and MH Expenditures - All Funds	\$114,964	\$108,755
General Fund-Federal	\$92,093	\$87,649
General Fund-State and Other Sources	\$22,871	\$21,106

Non-client individuals with dependents with Medicaid coverage

	January 2021	April 2021
Number of Employed Non-Clients	71	69
Number Employed 0-91 Days with Firm	0	0
Number Employed 92-365 Days with Firm	3	3
Number Employed 366+ Days with Firm	68	66
Associated Medicaid Clients	102	102
Family Medical/Pregnant Women	0	0
Children's Medical and SCHIP	97	98
New Adult	5	4
Persons with Disabilities	0	0
Other Coverage	0	0
Monthly Medical and MH Expenditures - All Funds	\$19,888	\$19,685
General Fund-Federal	\$11,395	\$10,938
General Fund-State and Other Sources	\$8,493	\$8,748

TOTAL

	January 2021	April 2021
Number of Employed Clients/Non-Clients	267	253
Number Employed 0-91 Days with Firm	3	7
Number Employed 92-365 Days with Firm	34	28
Number Employed 366+ Days with Firm	230	218
Associated Medicaid Clients	467	447
Family Medical/Pregnant Women	29	27
Children's Medical and SCHIP	248	239
New Adult	186	178
Persons with Disabilities	3	2
Other Coverage	1	1
Monthly Medical and MH Expenditures - All Funds	\$134,852	\$128,440
General Fund-Federal	\$103,489	\$98,586
General Fund-State and Other Sources	\$31,364	\$29,854

DATA SOURCES: This report is based on the analysis of Automated Client Eligibility System (ACES) employer name data linked to ProviderOne eligibility data. ACES employer name information does not permit the identification of separately owned franchises operating under the same business name. The employer name information used in this report is self-reported; it is not a required element of the application for public assistance and is not independently verified by DSHS.

95. SEATTLE SCHOOL DISTRICT

Clients and non-clients with dependents with Washington Apple Health coverage, by type of coverage

Associated Washington Apple Health (Medicaid) clients and estimated medical and mental health expenditures PREPARED BY: DSHS Research and Data Analysis Division, October 2021

Employed Medicaid clients and their Medicaid-covered dependents

	January 2021	April 2021
Number of Employed Clients	138	156
Number Employed 0-91 Days with Firm	0	5
Number Employed 92-365 Days with Firm	19	18
Number Employed 366+ Days with Firm	119	133
Associated Medicaid Clients	309	367
Family Medical/Pregnant Women	26	25
Children's Medical and SCHIP	156	192
New Adult	123	146
Persons with Disabilities	3	3
Other Coverage	1	1
Monthly Medical and MH Expenditures - All Funds	\$90,248	\$105,615
General Fund-Federal	\$68,599	\$80,692
General Fund-State and Other Sources	\$21,649	\$24,923

Non-client individuals with dependents with Medicaid coverage

	January 2021	April 2021
Number of Employed Non-Clients	108	106
Number Employed 0-91 Days with Firm	0	2
Number Employed 92-365 Days with Firm	2	2
Number Employed 366+ Days with Firm	106	102
Associated Medicaid Clients	239	226
Family Medical/Pregnant Women	2	3
Children's Medical and SCHIP	219	205
New Adult	15	17
Persons with Disabilities	1	1
Other Coverage	2	0
Monthly Medical and MH Expenditures - All Funds	\$48,451	\$46,477
General Fund-Federal	\$28,209	\$27,726
General Fund-State and Other Sources	\$20,242	\$18,752

TOTAL

	January 2021	April 2021
Number of Employed Clients/Non-Clients	246	262
Number Employed 0-91 Days with Firm	0	7
Number Employed 92-365 Days with Firm	21	20
Number Employed 366+ Days with Firm	225	235
Associated Medicaid Clients	548	593
Family Medical/Pregnant Women	28	28
Children's Medical and SCHIP	375	397
New Adult	138	163
Persons with Disabilities	4	4
Other Coverage	3	1
Monthly Medical and MH Expenditures - All Funds	\$138,699	\$152,093
General Fund-Federal	\$96,808	\$108,418
General Fund-State and Other Sources	\$41,891	\$43,675

96. MUCKLESHOOT INDIAN TRIBE

Clients and non-clients with dependents with Washington Apple Health coverage, by type of coverage

Associated Washington Apple Health (Medicaid) clients and estimated medical and mental health expenditures PREPARED BY: DSHS Research and Data Analysis Division, October 2021

Employed Medicaid clients and their Medicaid-covered dependents

	January 2021	April 2021
Number of Employed Clients	116	122
Number Employed 0-91 Days with Firm	3	2
Number Employed 92-365 Days with Firm	16	18
Number Employed 366+ Days with Firm	97	102
Associated Medicaid Clients	284	305
Family Medical/Pregnant Women	29	30
Children's Medical and SCHIP	153	167
New Adult	101	107
Persons with Disabilities	0	0
Other Coverage	1	1
Monthly Medical and MH Expenditures - All Funds	\$81,470	\$86,871
General Fund-Federal	\$60,027	\$63,876
General Fund-State and Other Sources	\$21,443	\$22,996

Non-client individuals with dependents with Medicaid coverage

	January 2021	April 2021
Number of Employed Non-Clients	135	133
Number Employed 0-91 Days with Firm	0	0
Number Employed 92-365 Days with Firm	5	3
Number Employed 366+ Days with Firm	130	130
Associated Medicaid Clients	282	274
Family Medical/Pregnant Women	3	3
Children's Medical and SCHIP	272	261
New Adult	6	9
Persons with Disabilities	0	0
Other Coverage	1	1
Monthly Medical and MH Expenditures - All Funds	\$53,984	\$53,158
General Fund-Federal	\$30,273	\$30,270
General Fund-State and Other Sources	\$23,710	\$22,888

TOTAL

	January 2021	April 2021
Number of Employed Clients/Non-Clients	251	255
Number Employed 0-91 Days with Firm	3	2
Number Employed 92-365 Days with Firm	21	21
Number Employed 366+ Days with Firm	227	232
Associated Medicaid Clients	566	579
Family Medical/Pregnant Women	32	33
Children's Medical and SCHIP	425	428
New Adult	107	116
Persons with Disabilities	0	0
Other Coverage	2	2
Monthly Medical and MH Expenditures - All Funds	\$135,454	\$140,029
General Fund-Federal	\$90,300	\$94,146
General Fund-State and Other Sources	\$45,154	\$45,883

DATA SOURCES: This report is based on the analysis of Automated Client Eligibility System (ACES) employer name data linked to ProviderOne eligibility data. ACES employer name information does not permit the identification of separately owned franchises operating under the same business name. The employer name information used in this report is self-reported; it is not a required element of the application for public assistance and is not independently verified by DSHS.

97. EMBASSY MANAGEMENT LLC

Clients and non-clients with dependents with Washington Apple Health coverage, by type of coverage

Associated Washington Apple Health (Medicaid) clients and estimated medical and mental health expenditures PREPARED BY: DSHS Research and Data Analysis Division, October 2021

Employed Medicaid clients and their Medicaid-covered dependents

	January 2021	April 2021
Number of Employed Clients	154	156
Number Employed 0-91 Days with Firm	9	8
Number Employed 92-365 Days with Firm	18	17
Number Employed 366+ Days with Firm	127	131
Associated Medicaid Clients	347	334
Family Medical/Pregnant Women	42	40
Children's Medical and SCHIP	181	168
New Adult	114	117
Persons with Disabilities	7	6
Other Coverage	3	3
Monthly Medical and MH Expenditures - All Funds	\$102,785	\$100,009
General Fund-Federal	\$73,031	\$72,217
General Fund-State and Other Sources	\$29,754	\$27,791

Non-client individuals with dependents with Medicaid coverage

	January 2021	April 2021
Number of Employed Non-Clients	98	94
Number Employed 0-91 Days with Firm	0	0
Number Employed 92-365 Days with Firm	3	0
Number Employed 366+ Days with Firm	95	94
Associated Medicaid Clients	150	146
Family Medical/Pregnant Women	0	0
Children's Medical and SCHIP	147	142
New Adult	3	3
Persons with Disabilities	0	0
Other Coverage	0	1
Monthly Medical and MH Expenditures - All Funds	\$28,161	\$27,539
General Fund-Federal	\$15,503	\$15,131
General Fund-State and Other Sources	\$12,658	\$12,408

TOTAL

	January 2021	April 2021
Number of Employed Clients/Non-Clients	252	250
Number Employed 0-91 Days with Firm	9	8
Number Employed 92-365 Days with Firm	21	17
Number Employed 366+ Days with Firm	222	225
Associated Medicaid Clients	497	480
Family Medical/Pregnant Women	42	40
Children's Medical and SCHIP	328	310
New Adult	117	120
Persons with Disabilities	7	6
Other Coverage	3	4
Monthly Medical and MH Expenditures - All Funds	\$130,946	\$127,548
General Fund-Federal	\$88,534	\$87,348
General Fund-State and Other Sources	\$42,412	\$40,199

DATA SOURCES: This report is based on the analysis of Automated Client Eligibility System (ACES) employer name data linked to ProviderOne eligibility data. ACES employer name information does not permit the identification of separately owned franchises operating under the same business name. The employer name information used in this report is self-reported; it is not a required element of the application for public assistance and is not independently verified by DSHS.

98. COMPASS GROUP PLC

Clients and non-clients with dependents with Washington Apple Health coverage, by type of coverage

Associated Washington Apple Health (Medicaid) clients and estimated medical and mental health expenditures PREPARED BY: DSHS Research and Data Analysis Division, October 2021

Employed Medicaid clients and their Medicaid-covered dependents

	January 2021	April 2021
Number of Employed Clients	142	148
Number Employed 0-91 Days with Firm	1	3
Number Employed 92-365 Days with Firm	28	11
Number Employed 366+ Days with Firm	113	134
Associated Medicaid Clients	248	279
Family Medical/Pregnant Women	28	26
Children's Medical and SCHIP	99	119
New Adult	84	97
Persons with Disabilities	35	34
Other Coverage	2	3
Monthly Medical and MH Expenditures - All Funds	\$84,616	\$92,228
General Fund-Federal	\$58,208	\$64,442
General Fund-State and Other Sources	\$26,408	\$27,786

Non-client individuals with dependents with Medicaid coverage

	January 2021	April 2021
Number of Employed Non-Clients	105	105
Number Employed 0-91 Days with Firm	0	0
Number Employed 92-365 Days with Firm	5	2
Number Employed 366+ Days with Firm	100	103
Associated Medicaid Clients	191	187
Family Medical/Pregnant Women	1	1
Children's Medical and SCHIP	182	180
New Adult	8	6
Persons with Disabilities	0	0
Other Coverage	0	0
Monthly Medical and MH Expenditures - All Funds	\$37,122	\$35,964
General Fund-Federal	\$21,244	\$20,145
General Fund-State and Other Sources	\$15,878	\$15,819

TOTAL

	January 2021	April 2021
Number of Employed Clients/Non-Clients	247	253
Number Employed 0-91 Days with Firm	1	3
Number Employed 92-365 Days with Firm	33	13
Number Employed 366+ Days with Firm	213	237
Associated Medicaid Clients	439	466
Family Medical/Pregnant Women	29	27
Children's Medical and SCHIP	281	299
New Adult	92	103
Persons with Disabilities	35	34
Other Coverage	2	3
Monthly Medical and MH Expenditures - All Funds	\$121,737	\$128,192
General Fund-Federal	\$79,452	\$84,587
General Fund-State and Other Sources	\$42,286	\$43,605

DATA SOURCES: This report is based on the analysis of Automated Client Eligibility System (ACES) employer name data linked to ProviderOne eligibility data. ACES employer name information does not permit the identification of separately owned franchises operating under the same business name. The employer name information used in this report is self-reported; it is not a required element of the application for public assistance and is not independently verified by DSHS.

98. KOHL'S

Clients and non-clients with dependents with Washington Apple Health coverage, by type of coverage

Associated Washington Apple Health (Medicaid) clients and estimated medical and mental health expenditures PREPARED BY: DSHS Research and Data Analysis Division, October 2021

Employed Medicaid clients and their Medicaid-covered dependents

	January 2021	April 2021
Number of Employed Clients	199	196
Number Employed 0-91 Days with Firm	10	3
Number Employed 92-365 Days with Firm	34	38
Number Employed 366+ Days with Firm	155	155
Associated Medicaid Clients	265	255
Family Medical/Pregnant Women	33	32
Children's Medical and SCHIP	98	92
New Adult	126	124
Persons with Disabilities	6	7
Other Coverage	2	0
Monthly Medical and MH Expenditures - All Funds	\$87,298	\$85,021
General Fund-Federal	\$67,630	\$66,245
General Fund-State and Other Sources	\$19,667	\$18,776

Non-client individuals with dependents with Medicaid coverage

	January 2021	April 2021
Number of Employed Non-Clients	54	51
Number Employed 0-91 Days with Firm	2	0
Number Employed 92-365 Days with Firm	2	2
Number Employed 366+ Days with Firm	50	49
Associated Medicaid Clients	70	62
Family Medical/Pregnant Women	0	0
Children's Medical and SCHIP	66	58
New Adult	4	3
Persons with Disabilities	0	1
Other Coverage	0	0
Monthly Medical and MH Expenditures - All Funds	\$13,771	\$12,354
General Fund-Federal	\$7,980	\$7,080
General Fund-State and Other Sources	\$5,791	\$5,273

TOTAL

	January 2021	April 2021
Number of Employed Clients/Non-Clients	253	247
Number Employed 0-91 Days with Firm	12	3
Number Employed 92-365 Days with Firm	36	40
Number Employed 366+ Days with Firm	205	204
Associated Medicaid Clients	335	317
Family Medical/Pregnant Women	33	32
Children's Medical and SCHIP	164	150
New Adult	130	127
Persons with Disabilities	6	8
Other Coverage	2	0
Monthly Medical and MH Expenditures - All Funds	\$101,069	\$97,375
General Fund-Federal	\$75,611	\$73,325
General Fund-State and Other Sources	\$25,458	\$24,050

DATA SOURCES: This report is based on the analysis of Automated Client Eligibility System (ACES) employer name data linked to ProviderOne eligibility data. ACES employer name information does not permit the identification of separately owned franchises operating under the same business name. The employer name information used in this report is self-reported; it is not a required element of the application for public assistance and is not independently verified by DSHS.

100. KADLEC REGIONAL MEDICAL CENTER

Clients and non-clients with dependents with Washington Apple Health coverage, by type of coverage

Associated Washington Apple Health (Medicaid) clients and estimated medical and mental health expenditures PREPARED BY: DSHS Research and Data Analysis Division, October 2021

Employed Medicaid clients and their Medicaid-covered dependents

	January 2021	April 2021
Number of Employed Clients	127	140
Number Employed 0-91 Days with Firm	2	7
Number Employed 92-365 Days with Firm	17	16
Number Employed 366+ Days with Firm	108	117
Associated Medicaid Clients	386	423
Family Medical/Pregnant Women	33	40
Children's Medical and SCHIP	248	270
New Adult	105	113
Persons with Disabilities	0	0
Other Coverage	0	0
Monthly Medical and MH Expenditures - All Funds	\$101,601	\$111,804
General Fund-Federal	\$70,898	\$77,531
General Fund-State and Other Sources	\$30,703	\$34,273

Non-client individuals with dependents with Medicaid coverage

	January 2021	April 2021
Number of Employed Non-Clients	115	117
Number Employed 0-91 Days with Firm	0	0
Number Employed 92-365 Days with Firm	5	4
Number Employed 366+ Days with Firm	110	113
Associated Medicaid Clients	239	242
Family Medical/Pregnant Women	1	1
Children's Medical and SCHIP	238	238
New Adult	0	3
Persons with Disabilities	0	0
Other Coverage	0	0
Monthly Medical and MH Expenditures - All Funds	\$44,274	\$45,474
General Fund-Federal	\$23,399	\$24,518
General Fund-State and Other Sources	\$20,876	\$20,956

TOTAL

	January 2021	April 2021
Number of Employed Clients/Non-Clients	242	257
Number Employed 0-91 Days with Firm	2	7
Number Employed 92-365 Days with Firm	22	20
Number Employed 366+ Days with Firm	218	230
Associated Medicaid Clients	625	665
Family Medical/Pregnant Women	34	41
Children's Medical and SCHIP	486	508
New Adult	105	116
Persons with Disabilities	0	0
Other Coverage	0	0
Monthly Medical and MH Expenditures - All Funds	\$145,875	\$157,279
General Fund-Federal	\$94,297	\$102,049
General Fund-State and Other Sources	\$51,579	\$55,230

DATA SOURCES: This report is based on the analysis of Automated Client Eligibility System (ACES) employer name data linked to ProviderOne eligibility data. ACES employer name information does not permit the identification of separately owned franchises operating under the same business name. The employer name information used in this report is self-reported; it is not a required element of the application for public assistance and is not independently verified by DSHS.

100. YAKIMA VALLEY FARM WORKERS CLINIC

Clients and non-clients with dependents with Washington Apple Health coverage, by type of coverage

Associated Washington Apple Health (Medicaid) clients and estimated medical and mental health expenditures PREPARED BY: DSHS Research and Data Analysis Division, October 2021

Employed Medicaid clients and their Medicaid-covered dependents

	January 2021	April 2021
Number of Employed Clients	111	118
Number Employed 0-91 Days with Firm	3	3
Number Employed 92-365 Days with Firm	16	14
Number Employed 366+ Days with Firm	92	101
Associated Medicaid Clients	351	372
Family Medical/Pregnant Women	30	28
Children's Medical and SCHIP	232	245
New Adult	88	98
Persons with Disabilities	1	1
Other Coverage	0	0
Monthly Medical and MH Expenditures - All Funds	\$91,320	\$96,869
General Fund-Federal	\$62,641	\$67,329
General Fund-State and Other Sources	\$28,679	\$29,539

Non-client individuals with dependents with Medicaid coverage

	January 2021	April 2021
Number of Employed Non-Clients	137	133
Number Employed 0-91 Days with Firm	1	1
Number Employed 92-365 Days with Firm	3	3
Number Employed 366+ Days with Firm	133	129
Associated Medicaid Clients	264	265
Family Medical/Pregnant Women	1	1
Children's Medical and SCHIP	261	260
New Adult	2	4
Persons with Disabilities	0	0
Other Coverage	0	0
Monthly Medical and MH Expenditures - All Funds	\$49,323	\$49,944
General Fund-Federal	\$27,021	\$27,604
General Fund-State and Other Sources	\$22,303	\$22,340

TOTAL

	January 2021	April 2021
Number of Employed Clients/Non-Clients	248	251
Number Employed 0-91 Days with Firm	4	4
Number Employed 92-365 Days with Firm	19	17
Number Employed 366+ Days with Firm	225	230
Associated Medicaid Clients	615	637
Family Medical/Pregnant Women	31	29
Children's Medical and SCHIP	493	505
New Adult	90	102
Persons with Disabilities	1	1
Other Coverage	0	0
Monthly Medical and MH Expenditures - All Funds	\$140,644	\$146,812
General Fund-Federal	\$89,662	\$94,933
General Fund-State and Other Sources	\$50,982	\$51,879

DATA SOURCES: This report is based on the analysis of Automated Client Eligibility System (ACES) employer name data linked to ProviderOne eligibility data. ACES employer name information does not permit the identification of separately owned franchises operating under the same business name. The employer name information used in this report is self-reported; it is not a required element of the application for public assistance and is not independently verified by DSHS.

102. CHELAN FRUIT COOPERATIVE

Clients and non-clients with dependents with Washington Apple Health coverage, by type of coverage

Associated Washington Apple Health (Medicaid) clients and estimated medical and mental health expenditures PREPARED BY: DSHS Research and Data Analysis Division, October 2021

Employed Medicaid clients and their Medicaid-covered dependents

	January 2021	April 2021
Number of Employed Clients	49	51
Number Employed 0-91 Days with Firm	0	0
Number Employed 92-365 Days with Firm	5	5
Number Employed 366+ Days with Firm	44	46
Associated Medicaid Clients	97	103
Family Medical/Pregnant Women	3	5
Children's Medical and SCHIP	62	66
New Adult	32	32
Persons with Disabilities	0	0
Other Coverage	0	0
Monthly Medical and MH Expenditures - All Funds	\$25,302	\$26,883
General Fund-Federal	\$18,552	\$19,343
General Fund-State and Other Sources	\$6,749	\$7,540

Non-client individuals with dependents with Medicaid coverage

	January 2021	April 2021
Number of Employed Non-Clients	201	195
Number Employed 0-91 Days with Firm	2	0
Number Employed 92-365 Days with Firm	13	14
Number Employed 366+ Days with Firm	186	181
Associated Medicaid Clients	313	314
Family Medical/Pregnant Women	3	3
Children's Medical and SCHIP	294	292
New Adult	15	18
Persons with Disabilities	1	1
Other Coverage	0	0
Monthly Medical and MH Expenditures - All Funds	\$61,137	\$61,792
General Fund-Federal	\$33,416	\$33,957
General Fund-State and Other Sources	\$27,721	\$27,835

TOTAL

	January 2021	April 2021
Number of Employed Clients/Non-Clients	250	246
Number Employed 0-91 Days with Firm	2	0
Number Employed 92-365 Days with Firm	18	19
Number Employed 366+ Days with Firm	230	227
Associated Medicaid Clients	410	417
Family Medical/Pregnant Women	6	8
Children's Medical and SCHIP	356	358
New Adult	47	50
Persons with Disabilities	1	1
Other Coverage	0	0
Monthly Medical and MH Expenditures - All Funds	\$86,439	\$88,676
General Fund-Federal	\$51,969	\$53,301
General Fund-State and Other Sources	\$34,470	\$35,375

DATA SOURCES: This report is based on the analysis of Automated Client Eligibility System (ACES) employer name data linked to ProviderOne eligibility data. ACES employer name information does not permit the identification of separately owned franchises operating under the same business name. The employer name information used in this report is self-reported; it is not a required element of the application for public assistance and is not independently verified by DSHS.

102. COMCAST

Clients and non-clients with dependents with Washington Apple Health coverage, by type of coverage

Associated Washington Apple Health (Medicaid) clients and estimated medical and mental health expenditures PREPARED BY: DSHS Research and Data Analysis Division, October 2021

Employed Medicaid clients and their Medicaid-covered dependents

	January 2021	April 2021
Number of Employed Clients	112	118
Number Employed 0-91 Days with Firm	1	2
Number Employed 92-365 Days with Firm	14	7
Number Employed 366+ Days with Firm	97	109
Associated Medicaid Clients	329	343
Family Medical/Pregnant Women	35	30
Children's Medical and SCHIP	179	187
New Adult	112	123
Persons with Disabilities	3	3
Other Coverage	0	0
Monthly Medical and MH Expenditures - All Funds	\$94,666	\$98,422
General Fund-Federal	\$68,770	\$72,809
General Fund-State and Other Sources	\$25,896	\$25,613

Non-client individuals with dependents with Medicaid coverage

	January 2021	April 2021
Number of Employed Non-Clients	131	135
Number Employed 0-91 Days with Firm	0	0
Number Employed 92-365 Days with Firm	2	5
Number Employed 366+ Days with Firm	129	130
Associated Medicaid Clients	280	285
Family Medical/Pregnant Women	9	10
Children's Medical and SCHIP	262	265
New Adult	7	7
Persons with Disabilities	2	3
Other Coverage	0	0
Monthly Medical and MH Expenditures - All Funds	\$56,347	\$58,055
General Fund-Federal	\$31,188	\$31,986
General Fund-State and Other Sources	\$25,160	\$26,068

TOTAL

	January 2021	April 2021
Number of Employed Clients/Non-Clients	243	253
Number Employed 0-91 Days with Firm	1	2
Number Employed 92-365 Days with Firm	16	12
Number Employed 366+ Days with Firm	226	239
Associated Medicaid Clients	609	628
Family Medical/Pregnant Women	44	40
Children's Medical and SCHIP	441	452
New Adult	119	130
Persons with Disabilities	5	6
Other Coverage	0	0
Monthly Medical and MH Expenditures - All Funds	\$151,013	\$156,477
General Fund-Federal	\$99,958	\$104,795
General Fund-State and Other Sources	\$51,055	\$51,681

DATA SOURCES: This report is based on the analysis of Automated Client Eligibility System (ACES) employer name data linked to ProviderOne eligibility data. ACES employer name information does not permit the identification of separately owned franchises operating under the same business name. The employer name information used in this report is self-reported; it is not a required element of the application for public assistance and is not independently verified by DSHS.

104. PASCO SCHOOL DISTRICT

Clients and non-clients with dependents with Washington Apple Health coverage, by type of coverage

Associated Washington Apple Health (Medicaid) clients and estimated medical and mental health expenditures PREPARED BY: DSHS Research and Data Analysis Division, October 2021

Employed Medicaid clients and their Medicaid-covered dependents

	January 2021	April 2021
Number of Employed Clients	124	134
Number Employed 0-91 Days with Firm	0	6
Number Employed 92-365 Days with Firm	9	9
Number Employed 366+ Days with Firm	115	119
Associated Medicaid Clients	328	359
Family Medical/Pregnant Women	20	26
Children's Medical and SCHIP	185	200
New Adult	117	127
Persons with Disabilities	5	5
Other Coverage	1	1
Monthly Medical and MH Expenditures - All Funds	\$91,005	\$100,292
General Fund-Federal	\$67,837	\$74,394
General Fund-State and Other Sources	\$23,169	\$25,898

Non-client individuals with dependents with Medicaid coverage

	January 2021	April 2021
Number of Employed Non-Clients	119	117
Number Employed 0-91 Days with Firm	0	0
Number Employed 92-365 Days with Firm	2	2
Number Employed 366+ Days with Firm	117	115
Associated Medicaid Clients	246	245
Family Medical/Pregnant Women	0	0
Children's Medical and SCHIP	231	230
New Adult	13	14
Persons with Disabilities	2	1
Other Coverage	0	0
Monthly Medical and MH Expenditures - All Funds	\$49,247	\$48,725
General Fund-Federal	\$28,402	\$28,442
General Fund-State and Other Sources	\$20,845	\$20,283

TOTAL

	January 2021	April 2021
	January 2021	April 2021
Number of Employed Clients/Non-Clients	243	251
Number Employed 0-91 Days with Firm	0	6
Number Employed 92-365 Days with Firm	11	11
Number Employed 366+ Days with Firm	232	234
Associated Medicaid Clients	574	604
Family Medical/Pregnant Women	20	26
Children's Medical and SCHIP	416	430
New Adult	130	141
Persons with Disabilities	7	6
Other Coverage	1	1
Monthly Medical and MH Expenditures - All Funds	\$140,252	\$149,017
General Fund-Federal	\$96,238	\$102,836
General Fund-State and Other Sources	\$44,014	\$46,181

DATA SOURCES: This report is based on the analysis of Automated Client Eligibility System (ACES) employer name data linked to ProviderOne eligibility data. ACES employer name information does not permit the identification of separately owned franchises operating under the same business name. The employer name information used in this report is self-reported; it is not a required element of the application for public assistance and is not independently verified by DSHS.

105. US BANCORP

Clients and non-clients with dependents with Washington Apple Health coverage, by type of coverage

Associated Washington Apple Health (Medicaid) clients and estimated medical and mental health expenditures PREPARED BY: DSHS Research and Data Analysis Division, October 2021

Employed Medicaid clients and their Medicaid-covered dependents

	January 2021	April 2021
Number of Employed Clients	130	137
Number Employed 0-91 Days with Firm	1	4
Number Employed 92-365 Days with Firm	17	6
Number Employed 366+ Days with Firm	112	127
Associated Medicaid Clients	328	345
Family Medical/Pregnant Women	25	24
Children's Medical and SCHIP	186	193
New Adult	117	128
Persons with Disabilities	0	0
Other Coverage	0	0
Monthly Medical and MH Expenditures - All Funds	\$91,736	\$97,000
General Fund-Federal	\$68,372	\$73,027
General Fund-State and Other Sources	\$23,364	\$23,973

Non-client individuals with dependents with Medicaid coverage

	January 2021	April 2021
Number of Employed Non-Clients	117	109
Number Employed 0-91 Days with Firm	0	0
Number Employed 92-365 Days with Firm	0	0
Number Employed 366+ Days with Firm	117	109
Associated Medicaid Clients	201	193
Family Medical/Pregnant Women	2	1
Children's Medical and SCHIP	196	190
New Adult	3	2
Persons with Disabilities	0	0
Other Coverage	0	0
Monthly Medical and MH Expenditures - All Funds	\$38,173	\$36,249
General Fund-Federal	\$21,005	\$19,770
General Fund-State and Other Sources	\$17,167	\$16,479

TOTAL

	January 2021	April 2021
Number of Employed Clients/Non-Clients	247	246
Number Employed 0-91 Days with Firm	1	4
Number Employed 92-365 Days with Firm	17	6
Number Employed 366+ Days with Firm	229	236
Associated Medicaid Clients	529	538
Family Medical/Pregnant Women	27	25
Children's Medical and SCHIP	382	383
New Adult	120	130
Persons with Disabilities	0	0
Other Coverage	0	0
Monthly Medical and MH Expenditures - All Funds	\$129,908	\$133,250
General Fund-Federal	\$89,377	\$92,797
General Fund-State and Other Sources	\$40,531	\$40,452

DATA SOURCES: This report is based on the analysis of Automated Client Eligibility System (ACES) employer name data linked to ProviderOne eligibility data. ACES employer name information does not permit the identification of separately owned franchises operating under the same business name. The employer name information used in this report is self-reported; it is not a required element of the application for public assistance and is not independently verified by DSHS.

106. MCDOUGALL & SONS INC

Clients and non-clients with dependents with Washington Apple Health coverage, by type of coverage

Associated Washington Apple Health (Medicaid) clients and estimated medical and mental health expenditures PREPARED BY: DSHS Research and Data Analysis Division, October 2021

Employed Medicaid clients and their Medicaid-covered dependents

	January 2021	April 2021
Number of Employed Clients	62	60
Number Employed 0-91 Days with Firm	0	0
Number Employed 92-365 Days with Firm	8	8
Number Employed 366+ Days with Firm	54	52
Associated Medicaid Clients	145	139
Family Medical/Pregnant Women	4	5
Children's Medical and SCHIP	84	77
New Adult	57	56
Persons with Disabilities	0	1
Other Coverage	0	0
Monthly Medical and MH Expenditures - All Funds	\$39,893	\$39,350
General Fund-Federal	\$30,801	\$30,338
General Fund-State and Other Sources	\$9,092	\$9,012

Non-client individuals with dependents with Medicaid coverage

	January 2021	April 2021
Number of Employed Non-Clients	182	185
Number Employed 0-91 Days with Firm	1	3
Number Employed 92-365 Days with Firm	4	4
Number Employed 366+ Days with Firm	177	178
Associated Medicaid Clients	291	305
Family Medical/Pregnant Women	1	1
Children's Medical and SCHIP	280	293
New Adult	10	11
Persons with Disabilities	0	0
Other Coverage	0	0
Monthly Medical and MH Expenditures - All Funds	\$55,719	\$58,472
General Fund-Federal	\$30,479	\$32,046
General Fund-State and Other Sources	\$25,240	\$26,426

TOTAL

	January 2021	April 2021
Number of Employed Clients/Non-Clients	244	245
Number Employed 0-91 Days with Firm	1	3
Number Employed 92-365 Days with Firm	12	12
Number Employed 366+ Days with Firm	231	230
Associated Medicaid Clients	436	444
Family Medical/Pregnant Women	5	6
Children's Medical and SCHIP	364	370
New Adult	67	67
Persons with Disabilities	0	1
Other Coverage	0	0
Monthly Medical and MH Expenditures - All Funds	\$95,613	\$97,822
General Fund-Federal	\$61,280	\$62,384
General Fund-State and Other Sources	\$34,332	\$35,438

DATA SOURCES: This report is based on the analysis of Automated Client Eligibility System (ACES) employer name data linked to ProviderOne eligibility data. ACES employer name information does not permit the identification of separately owned franchises operating under the same business name. The employer name information used in this report is self-reported; it is not a required element of the application for public assistance and is not independently verified by DSHS.

107. THE GAP INCORPORATED

Clients and non-clients with dependents with Washington Apple Health coverage, by type of coverage Associated Washington Apple Health (Medicaid) clients and estimated medical and mental health expenditures PREPARED BY: DSHS Research and Data Analysis Division, October 2021

Employed Medicaid clients and their Medicaid-covered dependents

	January 2021	April 2021
Number of Employed Clients	213	216
Number Employed 0-91 Days with Firm	13	5
Number Employed 92-365 Days with Firm	26	36
Number Employed 366+ Days with Firm	174	175
Associated Medicaid Clients	241	253
Family Medical/Pregnant Women	24	23
Children's Medical and SCHIP	79	83
New Adult	128	138
Persons with Disabilities	10	9
Other Coverage	0	0
Monthly Medical and MH Expenditures - All Funds	\$82,842	\$86,425
General Fund-Federal	\$66,003	\$69,626
General Fund-State and Other Sources	\$16,839	\$16,799

Non-client individuals with dependents with Medicaid coverage

	January 2021	April 2021
Number of Employed Non-Clients	30	28
Number Employed 0-91 Days with Firm	0	0
Number Employed 92-365 Days with Firm	1	0
Number Employed 366+ Days with Firm	29	28
Associated Medicaid Clients	32	30
Family Medical/Pregnant Women	0	0
Children's Medical and SCHIP	30	30
New Adult	2	0
Persons with Disabilities	0	0
Other Coverage	0	0
Monthly Medical and MH Expenditures - All Funds	\$6,327	\$5,532
General Fund-Federal	\$3,766	\$2,958
General Fund-State and Other Sources	\$2,561	\$2,574

TOTAL

	January 2021	April 2021
Number of Employed Clients/Non-Clients	243	244
Number Employed 0-91 Days with Firm	13	5
Number Employed 92-365 Days with Firm	27	36
Number Employed 366+ Days with Firm	203	203
Associated Medicaid Clients	273	283
Family Medical/Pregnant Women	24	23
Children's Medical and SCHIP	109	113
New Adult	130	138
Persons with Disabilities	10	9
Other Coverage	0	0
Monthly Medical and MH Expenditures - All Funds	\$89,169	\$91,957
General Fund-Federal	\$69,769	\$72,584
General Fund-State and Other Sources	\$19,400	\$19,372

DATA SOURCES: This report is based on the analysis of Automated Client Eligibility System (ACES) employer name data linked to ProviderOne eligibility data. ACES employer name information does not permit the identification of separately owned franchises operating under the same business name. The employer name information used in this report is self-reported; it is not a required element of the application for public assistance and is not independently verified by DSHS.

108. SAVERS INC

Clients and non-clients with dependents with Washington Apple Health coverage, by type of coverage

Associated Washington Apple Health (Medicaid) clients and estimated medical and mental health expenditures PREPARED BY: DSHS Research and Data Analysis Division, October 2021

Employed Medicaid clients and their Medicaid-covered dependents

	January 2021	April 2021
Number of Employed Clients	179	199
Number Employed 0-91 Days with Firm	12	12
Number Employed 92-365 Days with Firm	43	63
Number Employed 366+ Days with Firm	124	124
Associated Medicaid Clients	274	275
Family Medical/Pregnant Women	36	29
Children's Medical and SCHIP	101	98
New Adult	124	131
Persons with Disabilities	13	15
Other Coverage	0	2
Monthly Medical and MH Expenditures - All Funds	\$91,083	\$91,919
General Fund-Federal	\$69,276	\$70,905
General Fund-State and Other Sources	\$21,807	\$21,013

Non-client individuals with dependents with Medicaid coverage

	January 2021	April 2021
Number of Employed Non-Clients	53	53
Number Employed 0-91 Days with Firm	1	0
Number Employed 92-365 Days with Firm	3	6
Number Employed 366+ Days with Firm	49	47
Associated Medicaid Clients	90	89
Family Medical/Pregnant Women	0	0
Children's Medical and SCHIP	85	84
New Adult	4	5
Persons with Disabilities	1	0
Other Coverage	0	0
Monthly Medical and MH Expenditures - All Funds	\$17,964	\$17,404
General Fund-Federal	\$10,048	\$9,904
General Fund-State and Other Sources	\$7,915	\$7,500

TOTAL

	January 2021	April 2021
Number of Employed Clients/Non-Clients	232	252
Number Employed 0-91 Days with Firm	13	12
Number Employed 92-365 Days with Firm	46	69
Number Employed 366+ Days with Firm	173	171
Associated Medicaid Clients	364	364
Family Medical/Pregnant Women	36	29
Children's Medical and SCHIP	186	182
New Adult	128	136
Persons with Disabilities	14	15
Other Coverage	0	2
Monthly Medical and MH Expenditures - All Funds	\$109,047	\$109,323
General Fund-Federal	\$79,324	\$80,809
General Fund-State and Other Sources	\$29,723	\$28,514

DATA SOURCES: This report is based on the analysis of Automated Client Eligibility System (ACES) employer name data linked to ProviderOne eligibility data. ACES employer name information does not permit the identification of separately owned franchises operating under the same business name. The employer name information used in this report is self-reported; it is not a required element of the application for public assistance and is not independently verified by DSHS.

109. INTERCONTINENTAL HOTELS GROUP

Clients and non-clients with dependents with Washington Apple Health coverage, by type of coverage Associated Washington Apple Health (Medicaid) clients and estimated medical and mental health expenditures PREPARED BY: DSHS Research and Data Analysis Division, October 2021

Employed Medicaid clients and their Medicaid-covered dependents

	January 2021	April 2021
Number of Employed Clients	131	138
Number Employed 0-91 Days with Firm	3	11
Number Employed 92-365 Days with Firm	23	28
Number Employed 366+ Days with Firm	105	99
Associated Medicaid Clients	262	263
Family Medical/Pregnant Women	30	27
Children's Medical and SCHIP	128	125
New Adult	96	104
Persons with Disabilities	8	7
Other Coverage	0	0
Monthly Medical and MH Expenditures - All Funds	\$79,477	\$80,122
General Fund-Federal	\$58,114	\$59,967
General Fund-State and Other Sources	\$21,364	\$20,155

Non-client individuals with dependents with Medicaid coverage

	January 2021	April 2021
Number of Employed Non-Clients	109	105
Number Employed 0-91 Days with Firm	0	1
Number Employed 92-365 Days with Firm	9	8
Number Employed 366+ Days with Firm	100	96
Associated Medicaid Clients	173	164
Family Medical/Pregnant Women	2	1
Children's Medical and SCHIP	161	153
New Adult	9	9
Persons with Disabilities	1	1
Other Coverage	0	0
Monthly Medical and MH Expenditures - All Funds	\$34,803	\$32,905
General Fund-Federal	\$19,342	\$18,365
General Fund-State and Other Sources	\$15,461	\$14,540

TOTAL

	January 2021	April 2021
Number of Employed Clients/Non-Clients	240	243
Number Employed 0-91 Days with Firm	3	12
Number Employed 92-365 Days with Firm	32	36
Number Employed 366+ Days with Firm	205	195
Associated Medicaid Clients	435	427
Family Medical/Pregnant Women	32	28
Children's Medical and SCHIP	289	278
New Adult	105	113
Persons with Disabilities	9	8
Other Coverage	0	0
Monthly Medical and MH Expenditures - All Funds	\$114,280	\$113,026
General Fund-Federal	\$77,455	\$78,332
General Fund-State and Other Sources	\$36,825	\$34,694

DATA SOURCES: This report is based on the analysis of Automated Client Eligibility System (ACES) employer name data linked to ProviderOne eligibility data. ACES employer name information does not permit the identification of separately owned franchises operating under the same business name. The employer name information used in this report is self-reported; it is not a required element of the application for public assistance and is not independently verified by DSHS.

110. PEACE HEALTH

Clients and non-clients with dependents with Washington Apple Health coverage, by type of coverage

Associated Washington Apple Health (Medicaid) clients and estimated medical and mental health expenditures PREPARED BY: DSHS Research and Data Analysis Division, October 2021

Employed Medicaid clients and their Medicaid-covered dependents

	January 2021	April 2021
Number of Employed Clients	115	138
Number Employed 0-91 Days with Firm	4	7
Number Employed 92-365 Days with Firm	15	26
Number Employed 366+ Days with Firm	96	105
Associated Medicaid Clients	312	353
Family Medical/Pregnant Women	29	38
Children's Medical and SCHIP	184	200
New Adult	96	112
Persons with Disabilities	3	3
Other Coverage	0	0
Monthly Medical and MH Expenditures - All Funds	\$86,130	\$99,254
General Fund-Federal	\$61,467	\$71,146
General Fund-State and Other Sources	\$24,663	\$28,107

Non-client individuals with dependents with Medicaid coverage

	January 2021	April 2021
Number of Employed Non-Clients	115	110
Number Employed 0-91 Days with Firm	2	1
Number Employed 92-365 Days with Firm	7	7
Number Employed 366+ Days with Firm	106	102
Associated Medicaid Clients	215	212
Family Medical/Pregnant Women	1	1
Children's Medical and SCHIP	204	202
New Adult	7	6
Persons with Disabilities	2	2
Other Coverage	1	1
Monthly Medical and MH Expenditures - All Funds	\$42,563	\$41,792
General Fund-Federal	\$23,493	\$22,944
General Fund-State and Other Sources	\$19,070	\$18,849

TOTAL

	January 2021	April 2021
Number of Employed Clients/Non-Clients	230	248
Number Employed 0-91 Days with Firm	6	8
Number Employed 92-365 Days with Firm	22	33
Number Employed 366+ Days with Firm	202	207
Associated Medicaid Clients	527	565
Family Medical/Pregnant Women	30	39
Children's Medical and SCHIP	388	402
New Adult	103	118
Persons with Disabilities	5	5
Other Coverage	1	1
Monthly Medical and MH Expenditures - All Funds	\$128,693	\$141,046
General Fund-Federal	\$84,960	\$94,090
General Fund-State and Other Sources	\$43,733	\$46,956

DATA SOURCES: This report is based on the analysis of Automated Client Eligibility System (ACES) employer name data linked to ProviderOne eligibility data. ACES employer name information does not permit the identification of separately owned franchises operating under the same business name. The employer name information used in this report is self-reported; it is not a required element of the application for public assistance and is not independently verified by DSHS.

111. PANDA EXPRESS

Clients and non-clients with dependents with Washington Apple Health coverage, by type of coverage

Associated Washington Apple Health (Medicaid) clients and estimated medical and mental health expenditures PREPARED BY: DSHS Research and Data Analysis Division, October 2021

Employed Medicaid clients and their Medicaid-covered dependents

	January 2021	April 2021
Number of Employed Clients	167	179
Number Employed 0-91 Days with Firm	7	6
Number Employed 92-365 Days with Firm	33	36
Number Employed 366+ Days with Firm	127	137
Associated Medicaid Clients	210	217
Family Medical/Pregnant Women	23	22
Children's Medical and SCHIP	94	101
New Adult	93	94
Persons with Disabilities	0	0
Other Coverage	0	0
Monthly Medical and MH Expenditures - All Funds	\$64,326	\$65,599
General Fund-Federal	\$49,991	\$50,791
General Fund-State and Other Sources	\$14,335	\$14,807

Non-client individuals with dependents with Medicaid coverage

	January 2021	April 2021
Number of Employed Non-Clients	65	63
Number Employed 0-91 Days with Firm	2	0
Number Employed 92-365 Days with Firm	5	4
Number Employed 366+ Days with Firm	58	59
Associated Medicaid Clients	129	128
Family Medical/Pregnant Women	2	4
Children's Medical and SCHIP	120	119
New Adult	7	5
Persons with Disabilities	0	0
Other Coverage	0	0
Monthly Medical and MH Expenditures - All Funds	\$25,746	\$25,606
General Fund-Federal	\$14,459	\$14,006
General Fund-State and Other Sources	\$11,287	\$11,600

TOTAL

	January 2021	April 2021
Number of Employed Clients/Non-Clients	232	242
Number Employed 0-91 Days with Firm	9	6
Number Employed 92-365 Days with Firm	38	40
Number Employed 366+ Days with Firm	185	196
Associated Medicaid Clients	339	345
Family Medical/Pregnant Women	25	26
Children's Medical and SCHIP	214	220
New Adult	100	99
Persons with Disabilities	0	0
Other Coverage	0	0
Monthly Medical and MH Expenditures - All Funds	\$90,072	\$91,205
General Fund-Federal	\$64,450	\$64,798
General Fund-State and Other Sources	\$25,622	\$26,407

112. EVANS FRUIT COMPANY

Clients and non-clients with dependents with Washington Apple Health coverage, by type of coverage

Associated Washington Apple Health (Medicaid) clients and estimated medical and mental health expenditures PREPARED BY: DSHS Research and Data Analysis Division, October 2021

Employed Medicaid clients and their Medicaid-covered dependents

	January 2021	April 2021
Number of Employed Clients	74	74
Number Employed 0-91 Days with Firm	0	1
Number Employed 92-365 Days with Firm	10	10
Number Employed 366+ Days with Firm	64	63
Associated Medicaid Clients	186	180
Family Medical/Pregnant Women	17	14
Children's Medical and SCHIP	100	97
New Adult	69	69
Persons with Disabilities	0	0
Other Coverage	0	0
Monthly Medical and MH Expenditures - All Funds	\$53,149	\$51,337
General Fund-Federal	\$39,864	\$38,875
General Fund-State and Other Sources	\$13,285	\$12,462

Non-client individuals with dependents with Medicaid coverage

	January 2021	April 2021
Number of Employed Non-Clients	168	155
Number Employed 0-91 Days with Firm	9	3
Number Employed 92-365 Days with Firm	14	17
Number Employed 366+ Days with Firm	145	135
Associated Medicaid Clients	341	303
Family Medical/Pregnant Women	3	2
Children's Medical and SCHIP	318	281
New Adult	20	20
Persons with Disabilities	0	0
Other Coverage	0	0
Monthly Medical and MH Expenditures - All Funds	\$66,746	\$59,990
General Fund-Federal	\$36,379	\$33,506
General Fund-State and Other Sources	\$30,367	\$26,485

TOTAL

	January 2021	April 2021
Number of Employed Clients/Non-Clients	242	229
Number Employed 0-91 Days with Firm	9	4
Number Employed 92-365 Days with Firm	24	27
Number Employed 366+ Days with Firm	209	198
Associated Medicaid Clients	527	483
Family Medical/Pregnant Women	20	16
Children's Medical and SCHIP	418	378
New Adult	89	89
Persons with Disabilities	0	0
Other Coverage	0	0
Monthly Medical and MH Expenditures - All Funds	\$119,895	\$111,327
General Fund-Federal	\$76,243	\$72,381
General Fund-State and Other Sources	\$43,652	\$38,946

DATA SOURCES: This report is based on the analysis of Automated Client Eligibility System (ACES) employer name data linked to ProviderOne eligibility data. ACES employer name information does not permit the identification of separately owned franchises operating under the same business name. The employer name information used in this report is self-reported; it is not a required element of the application for public assistance and is not independently verified by DSHS.

113. TULALIP TRIBES

Clients and non-clients with dependents with Washington Apple Health coverage, by type of coverage

Associated Washington Apple Health (Medicaid) clients and estimated medical and mental health expenditures PREPARED BY: DSHS Research and Data Analysis Division, October 2021

Employed Medicaid clients and their Medicaid-covered dependents

	January 2021	April 2021
Number of Employed Clients	101	114
Number Employed 0-91 Days with Firm	2	5
Number Employed 92-365 Days with Firm	10	17
Number Employed 366+ Days with Firm	89	92
Associated Medicaid Clients	224	260
Family Medical/Pregnant Women	17	22
Children's Medical and SCHIP	116	136
New Adult	90	102
Persons with Disabilities	1	0
Other Coverage	0	0
Monthly Medical and MH Expenditures - All Funds	\$65,214	\$75,073
General Fund-Federal	\$49,833	\$57,060
General Fund-State and Other Sources	\$15,381	\$18,013

Non-client individuals with dependents with Medicaid coverage

	January 2021	April 2021
Number of Employed Non-Clients	123	128
Number Employed 0-91 Days with Firm	0	1
Number Employed 92-365 Days with Firm	11	13
Number Employed 366+ Days with Firm	112	114
Associated Medicaid Clients	257	256
Family Medical/Pregnant Women	6	3
Children's Medical and SCHIP	235	234
New Adult	14	17
Persons with Disabilities	2	2
Other Coverage	0	0
Monthly Medical and MH Expenditures - All Funds	\$52,876	\$52,635
General Fund-Federal	\$30,929	\$31,218
General Fund-State and Other Sources	\$21,947	\$21,417

TOTAL

	January 2021	April 2021
Number of Employed Clients/Non-Clients	224	242
Number Employed 0-91 Days with Firm	2	6
Number Employed 92-365 Days with Firm	21	30
Number Employed 366+ Days with Firm	201	206
Associated Medicaid Clients	481	516
Family Medical/Pregnant Women	23	25
Children's Medical and SCHIP	351	370
New Adult	104	119
Persons with Disabilities	3	2
Other Coverage	0	0
Monthly Medical and MH Expenditures - All Funds	\$118,090	\$127,708
General Fund-Federal	\$80,762	\$88,278
General Fund-State and Other Sources	\$37,327	\$39,430

114. BIG LOTS INC

Clients and non-clients with dependents with Washington Apple Health coverage, by type of coverage

Associated Washington Apple Health (Medicaid) clients and estimated medical and mental health expenditures PREPARED BY: DSHS Research and Data Analysis Division, October 2021

Employed Medicaid clients and their Medicaid-covered dependents

	January 2021	April 2021
Number of Employed Clients	196	207
Number Employed 0-91 Days with Firm	8	15
Number Employed 92-365 Days with Firm	47	46
Number Employed 366+ Days with Firm	141	146
Associated Medicaid Clients	306	317
Family Medical/Pregnant Women	30	33
Children's Medical and SCHIP	114	115
New Adult	150	158
Persons with Disabilities	12	11
Other Coverage	0	0
Monthly Medical and MH Expenditures - All Funds	\$101,520	\$105,245
General Fund-Federal	\$79,471	\$82,865
General Fund-State and Other Sources	\$22,049	\$22,381

Non-client individuals with dependents with Medicaid coverage

	January 2021	April 2021
Number of Employed Non-Clients	29	30
Number Employed 0-91 Days with Firm	0	0
Number Employed 92-365 Days with Firm	1	2
Number Employed 366+ Days with Firm	28	28
Associated Medicaid Clients	45	46
Family Medical/Pregnant Women	1	2
Children's Medical and SCHIP	42	42
New Adult	2	2
Persons with Disabilities	0	0
Other Coverage	0	0
Monthly Medical and MH Expenditures - All Funds	\$8,979	\$9,400
General Fund-Federal	\$4,900	\$5,110
General Fund-State and Other Sources	\$4,079	\$4,290

TOTAL

	January 2021	April 2021
Number of Employed Clients/Non-Clients	225	237
Number Employed 0-91 Days with Firm	8	15
Number Employed 92-365 Days with Firm	48	48
Number Employed 366+ Days with Firm	169	174
Associated Medicaid Clients	351	363
Family Medical/Pregnant Women	31	35
Children's Medical and SCHIP	156	157
New Adult	152	160
Persons with Disabilities	12	11
Other Coverage	0	0
Monthly Medical and MH Expenditures - All Funds	\$110,499	\$114,646
General Fund-Federal	\$84,371	\$87,975
General Fund-State and Other Sources	\$26,129	\$26,671

DATA SOURCES: This report is based on the analysis of Automated Client Eligibility System (ACES) employer name data linked to ProviderOne eligibility data. ACES employer name information does not permit the identification of separately owned franchises operating under the same business name. The employer name information used in this report is self-reported; it is not a required element of the application for public assistance and is not independently verified by DSHS.

115. US ARMY

Clients and non-clients with dependents with Washington Apple Health coverage, by type of coverage

Associated Washington Apple Health (Medicaid) clients and estimated medical and mental health expenditures PREPARED BY: DSHS Research and Data Analysis Division, October 2021

Employed Medicaid clients and their Medicaid-covered dependents

	January 2021	April 2021
Number of Employed Clients	102	107
Number Employed 0-91 Days with Firm	1	0
Number Employed 92-365 Days with Firm	5	5
Number Employed 366+ Days with Firm	96	102
Associated Medicaid Clients	249	251
Family Medical/Pregnant Women	36	38
Children's Medical and SCHIP	121	119
New Adult	92	94
Persons with Disabilities	0	0
Other Coverage	0	0
Monthly Medical and MH Expenditures - All Funds	\$74,348	\$75,433
General Fund-Federal	\$54,727	\$55,653
General Fund-State and Other Sources	\$19,620	\$19,780

Non-client individuals with dependents with Medicaid coverage

	January 2021	April 2021
Number of Employed Non-Clients	121	127
Number Employed 0-91 Days with Firm	0	1
Number Employed 92-365 Days with Firm	3	3
Number Employed 366+ Days with Firm	118	123
Associated Medicaid Clients	281	295
Family Medical/Pregnant Women	16	17
Children's Medical and SCHIP	244	254
New Adult	20	23
Persons with Disabilities	0	0
Other Coverage	1	1
Monthly Medical and MH Expenditures - All Funds	\$60,059	\$63,512
General Fund-Federal	\$34,566	\$37,058
General Fund-State and Other Sources	\$25,493	\$26,453

TOTAL

	January 2021	April 2021
Number of Employed Clients/Non-Clients	223	234
Number Employed 0-91 Days with Firm	1	1
Number Employed 92-365 Days with Firm	8	8
Number Employed 366+ Days with Firm	214	225
Associated Medicaid Clients	530	546
Family Medical/Pregnant Women	52	55
Children's Medical and SCHIP	365	373
New Adult	112	117
Persons with Disabilities	0	0
Other Coverage	1	1
Monthly Medical and MH Expenditures - All Funds	\$134,407	\$138,945
General Fund-Federal	\$89,293	\$92,711
General Fund-State and Other Sources	\$45,114	\$46,234

DATA SOURCES: This report is based on the analysis of Automated Client Eligibility System (ACES) employer name data linked to ProviderOne eligibility data. ACES employer name information does not permit the identification of separately owned franchises operating under the same business name. The employer name information used in this report is self-reported; it is not a required element of the application for public assistance and is not independently verified by DSHS.

116. KAISER PERMANENTE

Clients and non-clients with dependents with Washington Apple Health coverage, by type of coverage

Associated Washington Apple Health (Medicaid) clients and estimated medical and mental health expenditures PREPARED BY: DSHS Research and Data Analysis Division, October 2021

Employed Medicaid clients and their Medicaid-covered dependents

	January 2021	April 2021
Number of Employed Clients	105	109
Number Employed 0-91 Days with Firm	5	2
Number Employed 92-365 Days with Firm	15	12
Number Employed 366+ Days with Firm	85	95
Associated Medicaid Clients	320	326
Family Medical/Pregnant Women	31	33
Children's Medical and SCHIP	195	196
New Adult	93	96
Persons with Disabilities	1	1
Other Coverage	0	0
Monthly Medical and MH Expenditures - All Funds	\$86,310	\$88,578
General Fund-Federal	\$60,900	\$62,664
General Fund-State and Other Sources	\$25,410	\$25,914

Non-client individuals with dependents with Medicaid coverage

	January 2021	April 2021
Number of Employed Non-Clients	112	120
Number Employed 0-91 Days with Firm	0	2
Number Employed 92-365 Days with Firm	2	2
Number Employed 366+ Days with Firm	110	116
Associated Medicaid Clients	210	222
Family Medical/Pregnant Women	0	0
Children's Medical and SCHIP	206	216
New Adult	4	6
Persons with Disabilities	0	0
Other Coverage	0	0
Monthly Medical and MH Expenditures - All Funds	\$39,577	\$42,221
General Fund-Federal	\$21,899	\$23,631
General Fund-State and Other Sources	\$17,678	\$18,590

TOTAL

	January 2021	April 2021
Number of Employed Clients/Non-Clients	217	229
Number Employed 0-91 Days with Firm	5	4
Number Employed 92-365 Days with Firm	17	14
Number Employed 366+ Days with Firm	195	211
Associated Medicaid Clients	530	548
Family Medical/Pregnant Women	31	33
Children's Medical and SCHIP	401	412
New Adult	97	102
Persons with Disabilities	1	1
Other Coverage	0	0
Monthly Medical and MH Expenditures - All Funds	\$125,887	\$130,799
General Fund-Federal	\$82,799	\$86,295
General Fund-State and Other Sources	\$43,088	\$44,504

117. JAB HOLDING COMPANY

Clients and non-clients with dependents with Washington Apple Health coverage, by type of coverage

Associated Washington Apple Health (Medicaid) clients and estimated medical and mental health expenditures PREPARED BY: DSHS Research and Data Analysis Division, October 2021

Employed Medicaid clients and their Medicaid-covered dependents

	January 2021	April 2021
Number of Employed Clients	173	173
Number Employed 0-91 Days with Firm	4	7
Number Employed 92-365 Days with Firm	28	28
Number Employed 366+ Days with Firm	141	138
Associated Medicaid Clients	248	237
Family Medical/Pregnant Women	24	26
Children's Medical and SCHIP	93	87
New Adult	117	109
Persons with Disabilities	13	14
Other Coverage	1	1
Monthly Medical and MH Expenditures - All Funds	\$82,799	\$80,255
General Fund-Federal	\$63,733	\$60,930
General Fund-State and Other Sources	\$19,066	\$19,325

Non-client individuals with dependents with Medicaid coverage

	January 2021	April 2021
Number of Employed Non-Clients	49	50
Number Employed 0-91 Days with Firm	1	0
Number Employed 92-365 Days with Firm	2	4
Number Employed 366+ Days with Firm	46	46
Associated Medicaid Clients	91	91
Family Medical/Pregnant Women	0	1
Children's Medical and SCHIP	90	88
New Adult	1	2
Persons with Disabilities	0	0
Other Coverage	0	0
Monthly Medical and MH Expenditures - All Funds	\$16,960	\$17,412
General Fund-Federal	\$9,027	\$9,417
General Fund-State and Other Sources	\$7,933	\$7,995

TOTAL

	January 2021	April 2021
Number of Employed Clients/Non-Clients	222	223
Number Employed 0-91 Days with Firm	5	7
Number Employed 92-365 Days with Firm	30	32
Number Employed 366+ Days with Firm	187	184
Associated Medicaid Clients	339	328
Family Medical/Pregnant Women	24	27
Children's Medical and SCHIP	183	175
New Adult	118	111
Persons with Disabilities	13	14
Other Coverage	1	1
Monthly Medical and MH Expenditures - All Funds	\$99,759	\$97,667
General Fund-Federal	\$72,760	\$70,347
General Fund-State and Other Sources	\$26,998	\$27,320

DATA SOURCES: This report is based on the analysis of Automated Client Eligibility System (ACES) employer name data linked to ProviderOne eligibility data. ACES employer name information does not permit the identification of separately owned franchises operating under the same business name. The employer name information used in this report is self-reported; it is not a required element of the application for public assistance and is not independently verified by DSHS.

118. BEST BUY CO INC

Clients and non-clients with dependents with Washington Apple Health coverage, by type of coverage

Associated Washington Apple Health (Medicaid) clients and estimated medical and mental health expenditures PREPARED BY: DSHS Research and Data Analysis Division, October 2021

Employed Medicaid clients and their Medicaid-covered dependents

	January 2021	April 2021
Number of Employed Clients	166	162
Number Employed 0-91 Days with Firm	17	1
Number Employed 92-365 Days with Firm	7	18
Number Employed 366+ Days with Firm	142	143
Associated Medicaid Clients	291	289
Family Medical/Pregnant Women	20	18
Children's Medical and SCHIP	111	107
New Adult	155	158
Persons with Disabilities	5	6
Other Coverage	0	0
Monthly Medical and MH Expenditures - All Funds	\$94,018	\$94,173
General Fund-Federal	\$76,677	\$77,383
General Fund-State and Other Sources	\$17,341	\$16,790

Non-client individuals with dependents with Medicaid coverage

	January 2021	April 2021
Number of Employed Non-Clients	56	57
Number Employed 0-91 Days with Firm	0	0
Number Employed 92-365 Days with Firm	0	0
Number Employed 366+ Days with Firm	56	57
Associated Medicaid Clients	90	92
Family Medical/Pregnant Women	2	2
Children's Medical and SCHIP	85	87
New Adult	3	3
Persons with Disabilities	0	0
Other Coverage	0	0
Monthly Medical and MH Expenditures - All Funds	\$17,707	\$18,072
General Fund-Federal	\$10,032	\$10,296
General Fund-State and Other Sources	\$7,676	\$7,775

TOTAL

	January 2021	April 2021
Number of Employed Clients/Non-Clients	222	219
Number Employed 0-91 Days with Firm	17	1
Number Employed 92-365 Days with Firm	7	18
Number Employed 366+ Days with Firm	198	200
Associated Medicaid Clients	381	381
Family Medical/Pregnant Women	22	20
Children's Medical and SCHIP	196	194
New Adult	158	161
Persons with Disabilities	5	6
Other Coverage	0	0
Monthly Medical and MH Expenditures - All Funds	\$111,726	\$112,244
General Fund-Federal	\$86,709	\$87,679
General Fund-State and Other Sources	\$25,017	\$24,565

DATA SOURCES: This report is based on the analysis of Automated Client Eligibility System (ACES) employer name data linked to ProviderOne eligibility data. ACES employer name information does not permit the identification of separately owned franchises operating under the same business name. The employer name information used in this report is self-reported; it is not a required element of the application for public assistance and is not independently verified by DSHS.

118. LITTLE CAESARS PIZZA

Clients and non-clients with dependents with Washington Apple Health coverage, by type of coverage

Associated Washington Apple Health (Medicaid) clients and estimated medical and mental health expenditures PREPARED BY: DSHS Research and Data Analysis Division, October 2021

Employed Medicaid clients and their Medicaid-covered dependents

	January 2021	April 2021
Number of Employed Clients	189	192
Number Employed 0-91 Days with Firm	4	10
Number Employed 92-365 Days with Firm	43	39
Number Employed 366+ Days with Firm	142	143
Associated Medicaid Clients	201	206
Family Medical/Pregnant Women	17	22
Children's Medical and SCHIP	63	66
New Adult	115	112
Persons with Disabilities	5	5
Other Coverage	1	1
Monthly Medical and MH Expenditures - All Funds	\$68,785	\$70,251
General Fund-Federal	\$56,371	\$56,502
General Fund-State and Other Sources	\$12,414	\$13,749

Non-client individuals with dependents with Medicaid coverage

	January 2021	April 2021
Number of Employed Non-Clients	30	30
Number Employed 0-91 Days with Firm	0	0
Number Employed 92-365 Days with Firm	1	1
Number Employed 366+ Days with Firm	29	29
Associated Medicaid Clients	45	51
Family Medical/Pregnant Women	0	0
Children's Medical and SCHIP	43	48
New Adult	2	3
Persons with Disabilities	0	0
Other Coverage	0	0
Monthly Medical and MH Expenditures - All Funds	\$8,823	\$10,149
General Fund-Federal	\$4,929	\$5,729
General Fund-State and Other Sources	\$3,893	\$4,420

TOTAL

	January 2021	April 2021
Number of Employed Clients/Non-Clients	219	222
Number Employed 0-91 Days with Firm	4	10
Number Employed 92-365 Days with Firm	44	40
Number Employed 366+ Days with Firm	171	172
Associated Medicaid Clients	246	257
Family Medical/Pregnant Women	17	22
Children's Medical and SCHIP	106	114
New Adult	117	115
Persons with Disabilities	5	5
Other Coverage	1	1
Monthly Medical and MH Expenditures - All Funds	\$77,608	\$80,400
General Fund-Federal	\$61,301	\$62,231
General Fund-State and Other Sources	\$16,307	\$18,169

120. BARRETT BUSINESS SERVICES

Clients and non-clients with dependents with Washington Apple Health coverage, by type of coverage

Associated Washington Apple Health (Medicaid) clients and estimated medical and mental health expenditures PREPARED BY: DSHS Research and Data Analysis Division, October 2021

Employed Medicaid clients and their Medicaid-covered dependents

	January 2021	April 2021
Number of Employed Clients	123	131
Number Employed 0-91 Days with Firm	9	8
Number Employed 92-365 Days with Firm	27	35
Number Employed 366+ Days with Firm	87	88
Associated Medicaid Clients	281	297
Family Medical/Pregnant Women	28	24
Children's Medical and SCHIP	150	158
New Adult	102	114
Persons with Disabilities	1	1
Other Coverage	0	0
Monthly Medical and MH Expenditures - All Funds	\$80,915	\$85,359
General Fund-Federal	\$59,981	\$64,332
General Fund-State and Other Sources	\$20,934	\$21,027

Non-client individuals with dependents with Medicaid coverage

	January 2021	April 2021
Number of Employed Non-Clients	87	91
Number Employed 0-91 Days with Firm	2	3
Number Employed 92-365 Days with Firm	9	10
Number Employed 366+ Days with Firm	76	78
Associated Medicaid Clients	133	142
Family Medical/Pregnant Women	2	1
Children's Medical and SCHIP	125	134
New Adult	6	7
Persons with Disabilities	0	0
Other Coverage	0	0
Monthly Medical and MH Expenditures - All Funds	\$26,210	\$27,853
General Fund-Federal	\$14,691	\$15,676
General Fund-State and Other Sources	\$11,519	\$12,177

TOTAL

	January 2021	April 2021
Number of Employed Clients/Non-Clients	210	222
Number Employed 0-91 Days with Firm	11	11
Number Employed 92-365 Days with Firm	36	45
Number Employed 366+ Days with Firm	163	166
Associated Medicaid Clients	414	439
Family Medical/Pregnant Women	30	25
Children's Medical and SCHIP	275	292
New Adult	108	121
Persons with Disabilities	1	1
Other Coverage	0	0
Monthly Medical and MH Expenditures - All Funds	\$107,125	\$113,212
General Fund-Federal	\$74,671	\$80,008
General Fund-State and Other Sources	\$32,453	\$33,204

DATA SOURCES: This report is based on the analysis of Automated Client Eligibility System (ACES) employer name data linked to ProviderOne eligibility data. ACES employer name information does not permit the identification of separately owned franchises operating under the same business name. The employer name information used in this report is self-reported; it is not a required element of the application for public assistance and is not independently verified by DSHS.

121. KALISPEL TRIBE OF INDIANS

Clients and non-clients with dependents with Washington Apple Health coverage, by type of coverage

Associated Washington Apple Health (Medicaid) clients and estimated medical and mental health expenditures PREPARED BY: DSHS Research and Data Analysis Division, October 2021

Employed Medicaid clients and their Medicaid-covered dependents

	January 2021	April 2021
Number of Employed Clients	118	124
Number Employed 0-91 Days with Firm	2	1
Number Employed 92-365 Days with Firm	15	20
Number Employed 366+ Days with Firm	101	103
Associated Medicaid Clients	244	263
Family Medical/Pregnant Women	26	26
Children's Medical and SCHIP	113	122
New Adult	102	110
Persons with Disabilities	3	4
Other Coverage	0	1
Monthly Medical and MH Expenditures - All Funds	\$73,588	\$79,472
General Fund-Federal	\$56,317	\$60,730
General Fund-State and Other Sources	\$17,271	\$18,742

Non-client individuals with dependents with Medicaid coverage

	January 2021	April 2021
Number of Employed Non-Clients	95	91
Number Employed 0-91 Days with Firm	0	1
Number Employed 92-365 Days with Firm	4	3
Number Employed 366+ Days with Firm	91	87
Associated Medicaid Clients	158	153
Family Medical/Pregnant Women	0	1
Children's Medical and SCHIP	149	141
New Adult	9	11
Persons with Disabilities	0	0
Other Coverage	0	0
Monthly Medical and MH Expenditures - All Funds	\$31,068	\$30,802
General Fund-Federal	\$18,135	\$18,467
General Fund-State and Other Sources	\$12,933	\$12,335

TOTAL

	January 2021	April 2021
Number of Employed Clients/Non-Clients	213	215
Number Employed 0-91 Days with Firm	2	2
Number Employed 92-365 Days with Firm	19	23
Number Employed 366+ Days with Firm	192	190
Associated Medicaid Clients	402	416
Family Medical/Pregnant Women	26	27
Children's Medical and SCHIP	262	263
New Adult	111	121
Persons with Disabilities	3	4
Other Coverage	0	1
Monthly Medical and MH Expenditures - All Funds	\$104,656	\$110,274
General Fund-Federal	\$74,452	\$79,197
General Fund-State and Other Sources	\$30,204	\$31,077

122. CITY OF SEATTLE

Clients and non-clients with dependents with Washington Apple Health coverage, by type of coverage

Associated Washington Apple Health (Medicaid) clients and estimated medical and mental health expenditures PREPARED BY: DSHS Research and Data Analysis Division, October 2021

Employed Medicaid clients and their Medicaid-covered dependents

	January 2021	April 2021
Number of Employed Clients	176	173
Number Employed 0-91 Days with Firm	3	4
Number Employed 92-365 Days with Firm	13	7
Number Employed 366+ Days with Firm	160	162
Associated Medicaid Clients	262	240
Family Medical/Pregnant Women	14	16
Children's Medical and SCHIP	84	71
New Adult	89	77
Persons with Disabilities	70	71
Other Coverage	5	5
Monthly Medical and MH Expenditures - All Funds	\$85,127	\$79,510
General Fund-Federal	\$59,296	\$54,191
General Fund-State and Other Sources	\$25,831	\$25,319

Non-client individuals with dependents with Medicaid coverage

	January 2021	April 2021
Number of Employed Non-Clients	37	40
Number Employed 0-91 Days with Firm	0	0
Number Employed 92-365 Days with Firm	1	1
Number Employed 366+ Days with Firm	36	39
Associated Medicaid Clients	79	88
Family Medical/Pregnant Women	2	3
Children's Medical and SCHIP	73	80
New Adult	2	3
Persons with Disabilities	2	2
Other Coverage	0	0
Monthly Medical and MH Expenditures - All Funds	\$16,566	\$18,683
General Fund-Federal	\$8,995	\$10,190
General Fund-State and Other Sources	\$7,571	\$8,493

TOTAL

	January 2021	April 2021
Number of Employed Clients/Non-Clients	213	213
Number Employed 0-91 Days with Firm	3	4
Number Employed 92-365 Days with Firm	14	8
Number Employed 366+ Days with Firm	196	201
Associated Medicaid Clients	341	328
Family Medical/Pregnant Women	16	19
Children's Medical and SCHIP	157	151
New Adult	91	80
Persons with Disabilities	72	73
Other Coverage	5	5
Monthly Medical and MH Expenditures - All Funds	\$101,693	\$98,193
General Fund-Federal	\$68,291	\$64,381
General Fund-State and Other Sources	\$33,402	\$33,812

DATA SOURCES: This report is based on the analysis of Automated Client Eligibility System (ACES) employer name data linked to ProviderOne eligibility data. ACES employer name information does not permit the identification of separately owned franchises operating under the same business name. The employer name information used in this report is self-reported; it is not a required element of the application for public assistance and is not independently verified by DSHS.

123. APOLLO GLOBAL MANAGEMENT

Clients and non-clients with dependents with Washington Apple Health coverage, by type of coverage

Associated Washington Apple Health (Medicaid) clients and estimated medical and mental health expenditures PREPARED BY: DSHS Research and Data Analysis Division, October 2021

Employed Medicaid clients and their Medicaid-covered dependents

	January 2021	April 2021
Number of Employed Clients	140	147
Number Employed 0-91 Days with Firm	4	7
Number Employed 92-365 Days with Firm	16	20
Number Employed 366+ Days with Firm	120	120
Associated Medicaid Clients	197	209
Family Medical/Pregnant Women	16	22
Children's Medical and SCHIP	70	71
New Adult	103	109
Persons with Disabilities	8	7
Other Coverage	0	0
Monthly Medical and MH Expenditures - All Funds	\$66,572	\$70,948
General Fund-Federal	\$53,001	\$56,337
General Fund-State and Other Sources	\$13,571	\$14,611

Non-client individuals with dependents with Medicaid coverage

	January 2021	April 2021
Number of Employed Non-Clients	65	66
Number Employed 0-91 Days with Firm	0	0
Number Employed 92-365 Days with Firm	1	1
Number Employed 366+ Days with Firm	64	65
Associated Medicaid Clients	89	94
Family Medical/Pregnant Women	3	4
Children's Medical and SCHIP	82	87
New Adult	3	3
Persons with Disabilities	1	0
Other Coverage	0	0
Monthly Medical and MH Expenditures - All Funds	\$18,263	\$18,872
General Fund-Federal	\$10,171	\$10,586
General Fund-State and Other Sources	\$8,091	\$8,287

TOTAL

	January 2021	April 2021
Number of Employed Clients/Non-Clients	205	213
Number Employed 0-91 Days with Firm	4	7
Number Employed 92-365 Days with Firm	17	21
Number Employed 366+ Days with Firm	184	185
Associated Medicaid Clients	286	303
Family Medical/Pregnant Women	19	26
Children's Medical and SCHIP	152	158
New Adult	106	112
Persons with Disabilities	9	7
Other Coverage	0	0
Monthly Medical and MH Expenditures - All Funds	\$84,835	\$89,820
General Fund-Federal	\$63,172	\$66,923
General Fund-State and Other Sources	\$21,663	\$22,897

124. TACOMA SCHOOL DISTRICT

Clients and non-clients with dependents with Washington Apple Health coverage, by type of coverage Associated Washington Apple Health (Medicaid) clients and estimated medical and mental health expenditures

PREPARED BY: DSHS Research and Data Analysis Division, October 2021

Employed Medicaid clients and their Medicaid-covered dependents

	January 2021	April 2021
Number of Employed Clients	133	145
Number Employed 0-91 Days with Firm	2	6
Number Employed 92-365 Days with Firm	8	12
Number Employed 366+ Days with Firm	123	127
Associated Medicaid Clients	296	327
Family Medical/Pregnant Women	22	26
Children's Medical and SCHIP	150	166
New Adult	119	130
Persons with Disabilities	5	5
Other Coverage	0	0
Monthly Medical and MH Expenditures - All Funds	\$87,713	\$96,741
General Fund-Federal	\$66,634	\$73,253
General Fund-State and Other Sources	\$21,079	\$23,488

Non-client individuals with dependents with Medicaid coverage

	January 2021	April 2021
Number of Employed Non-Clients	69	69
Number Employed 0-91 Days with Firm	0	0
Number Employed 92-365 Days with Firm	1	1
Number Employed 366+ Days with Firm	68	68
Associated Medicaid Clients	89	87
Family Medical/Pregnant Women	0	0
Children's Medical and SCHIP	85	83
New Adult	4	4
Persons with Disabilities	0	0
Other Coverage	0	0
Monthly Medical and MH Expenditures - All Funds	\$17,271	\$16,904
General Fund-Federal	\$9,895	\$9,684
General Fund-State and Other Sources	\$7,376	\$7,220

TOTAL

	January 2021	April 2021
Number of Employed Clients/Non-Clients	202	214
Number Employed 0-91 Days with Firm	2	6
Number Employed 92-365 Days with Firm	9	13
Number Employed 366+ Days with Firm	191	195
Associated Medicaid Clients	385	414
Family Medical/Pregnant Women	22	26
Children's Medical and SCHIP	235	249
New Adult	123	134
Persons with Disabilities	5	5
Other Coverage	0	0
Monthly Medical and MH Expenditures - All Funds	\$104,985	\$113,645
General Fund-Federal	\$76,529	\$82,937
General Fund-State and Other Sources	\$28,456	\$30,708

DATA SOURCES: This report is based on the analysis of Automated Client Eligibility System (ACES) employer name data linked to ProviderOne eligibility data. ACES employer name information does not permit the identification of separately owned franchises operating under the same business name. The employer name information used in this report is self-reported; it is not a required element of the application for public assistance and is not independently verified by DSHS.

125. ALASKA AIR GROUP

Clients and non-clients with dependents with Washington Apple Health coverage, by type of coverage

Associated Washington Apple Health (Medicaid) clients and estimated medical and mental health expenditures PREPARED BY: DSHS Research and Data Analysis Division, October 2021

Employed Medicaid clients and their Medicaid-covered dependents

	January 2021	April 2021
Number of Employed Clients	109	123
Number Employed 0-91 Days with Firm	0	3
Number Employed 92-365 Days with Firm	13	11
Number Employed 366+ Days with Firm	96	109
Associated Medicaid Clients	296	327
Family Medical/Pregnant Women	28	30
Children's Medical and SCHIP	161	176
New Adult	106	119
Persons with Disabilities	1	2
Other Coverage	0	0
Monthly Medical and MH Expenditures - All Funds	\$83,992	\$93,518
General Fund-Federal	\$62,285	\$69,536
General Fund-State and Other Sources	\$21,707	\$23,982

Non-client individuals with dependents with Medicaid coverage

	January 2021	April 2021
Number of Employed Non-Clients	90	88
Number Employed 0-91 Days with Firm	0	0
Number Employed 92-365 Days with Firm	3	2
Number Employed 366+ Days with Firm	87	86
Associated Medicaid Clients	149	149
Family Medical/Pregnant Women	1	2
Children's Medical and SCHIP	137	137
New Adult	9	8
Persons with Disabilities	0	0
Other Coverage	2	2
Monthly Medical and MH Expenditures - All Funds	\$29,885	\$29,904
General Fund-Federal	\$17,085	\$16,958
General Fund-State and Other Sources	\$12,800	\$12,946

TOTAL

	January 2021	April 2021
Number of Employed Clients/Non-Clients	199	211
Number Employed 0-91 Days with Firm	0	3
Number Employed 92-365 Days with Firm	16	13
Number Employed 366+ Days with Firm	183	195
Associated Medicaid Clients	445	476
Family Medical/Pregnant Women	29	32
Children's Medical and SCHIP	298	313
New Adult	115	127
Persons with Disabilities	1	2
Other Coverage	2	2
Monthly Medical and MH Expenditures - All Funds	\$113,877	\$123,422
General Fund-Federal	\$79,370	\$86,494
General Fund-State and Other Sources	\$34,507	\$36,928

126. WASHINGTON BEEF LLC

Clients and non-clients with dependents with Washington Apple Health coverage, by type of coverage

Associated Washington Apple Health (Medicaid) clients and estimated medical and mental health expenditures PREPARED BY: DSHS Research and Data Analysis Division, October 2021

Employed Medicaid clients and their Medicaid-covered dependents

	January 2021	April 2021
Number of Employed Clients	79	84
Number Employed 0-91 Days with Firm	2	3
Number Employed 92-365 Days with Firm	13	17
Number Employed 366+ Days with Firm	64	64
Associated Medicaid Clients	179	194
Family Medical/Pregnant Women	23	19
Children's Medical and SCHIP	100	111
New Adult	56	64
Persons with Disabilities	0	0
Other Coverage	0	0
Monthly Medical and MH Expenditures - All Funds	\$50,682	\$54,221
General Fund-Federal	\$36,060	\$39,360
General Fund-State and Other Sources	\$14,622	\$14,861

Non-client individuals with dependents with Medicaid coverage

	January 2021	April 2021
Number of Employed Non-Clients	122	124
Number Employed 0-91 Days with Firm	0	2
Number Employed 92-365 Days with Firm	0	2
Number Employed 366+ Days with Firm	122	120
Associated Medicaid Clients	232	223
Family Medical/Pregnant Women	2	1
Children's Medical and SCHIP	222	211
New Adult	6	9
Persons with Disabilities	2	2
Other Coverage	0	0
Monthly Medical and MH Expenditures - All Funds	\$45,645	\$44,397
General Fund-Federal	\$25,096	\$24,909
General Fund-State and Other Sources	\$20,549	\$19,488

TOTAL

	January 2021	April 2021
Number of Employed Clients/Non-Clients	201	208
Number Employed 0-91 Days with Firm	2	5
Number Employed 92-365 Days with Firm	13	19
Number Employed 366+ Days with Firm	186	184
Associated Medicaid Clients	411	417
Family Medical/Pregnant Women	25	20
Children's Medical and SCHIP	322	322
New Adult	62	73
Persons with Disabilities	2	2
Other Coverage	0	0
Monthly Medical and MH Expenditures - All Funds	\$96,327	\$98,618
General Fund-Federal	\$61,156	\$64,269
General Fund-State and Other Sources	\$35,171	\$34,348

127. GREAT CLIPS INC

Clients and non-clients with dependents with Washington Apple Health coverage, by type of coverage

Associated Washington Apple Health (Medicaid) clients and estimated medical and mental health expenditures PREPARED BY: DSHS Research and Data Analysis Division, October 2021

Employed Medicaid clients and their Medicaid-covered dependents

	January 2021	April 2021
Number of Employed Clients	144	153
Number Employed 0-91 Days with Firm	3	1
Number Employed 92-365 Days with Firm	31	35
Number Employed 366+ Days with Firm	110	117
Associated Medicaid Clients	321	335
Family Medical/Pregnant Women	28	32
Children's Medical and SCHIP	165	173
New Adult	127	128
Persons with Disabilities	1	2
Other Coverage	0	0
Monthly Medical and MH Expenditures - All Funds	\$93,656	\$97,946
General Fund-Federal	\$71,137	\$73,473
General Fund-State and Other Sources	\$22,520	\$24,473

Non-client individuals with dependents with Medicaid coverage

	January 2021	April 2021
Number of Employed Non-Clients	53	51
Number Employed 0-91 Days with Firm	1	0
Number Employed 92-365 Days with Firm	5	6
Number Employed 366+ Days with Firm	47	45
Associated Medicaid Clients	73	68
Family Medical/Pregnant Women	0	0
Children's Medical and SCHIP	69	64
New Adult	4	4
Persons with Disabilities	0	0
Other Coverage	0	0
Monthly Medical and MH Expenditures - All Funds	\$14,325	\$13,401
General Fund-Federal	\$8,258	\$7,796
General Fund-State and Other Sources	\$6,068	\$5,606

TOTAL

	January 2021	April 2021
Number of Employed Clients/Non-Clients	197	204
Number Employed 0-91 Days with Firm	4	1
Number Employed 92-365 Days with Firm	36	41
Number Employed 366+ Days with Firm	157	162
Associated Medicaid Clients	394	403
Family Medical/Pregnant Women	28	32
Children's Medical and SCHIP	234	237
New Adult	131	132
Persons with Disabilities	1	2
Other Coverage	0	0
Monthly Medical and MH Expenditures - All Funds	\$107,982	\$111,347
General Fund-Federal	\$79,394	\$81,268
General Fund-State and Other Sources	\$28,587	\$30,079

128. CONFLUENCE HEALTH

Clients and non-clients with dependents with Washington Apple Health coverage, by type of coverage

Associated Washington Apple Health (Medicaid) clients and estimated medical and mental health expenditures PREPARED BY: DSHS Research and Data Analysis Division, October 2021

Employed Medicaid clients and their Medicaid-covered dependents

	January 2021	April 2021
Number of Employed Clients	92	96
Number Employed 0-91 Days with Firm	1	2
Number Employed 92-365 Days with Firm	15	15
Number Employed 366+ Days with Firm	76	79
Associated Medicaid Clients	284	300
Family Medical/Pregnant Women	27	23
Children's Medical and SCHIP	178	188
New Adult	79	89
Persons with Disabilities	0	0
Other Coverage	0	0
Monthly Medical and MH Expenditures - All Funds	\$75,765	\$79,917
General Fund-Federal	\$53,059	\$57,048
General Fund-State and Other Sources	\$22,707	\$22,869

Non-client individuals with dependents with Medicaid coverage

	January 2021	April 2021
Number of Employed Non-Clients	105	105
Number Employed 0-91 Days with Firm	0	0
Number Employed 92-365 Days with Firm	3	0
Number Employed 366+ Days with Firm	102	105
Associated Medicaid Clients	179	174
Family Medical/Pregnant Women	3	1
Children's Medical and SCHIP	170	165
New Adult	6	8
Persons with Disabilities	0	0
Other Coverage	0	0
Monthly Medical and MH Expenditures - All Funds	\$35,003	\$34,040
General Fund-Federal	\$19,720	\$19,539
General Fund-State and Other Sources	\$15,283	\$14,501

TOTAL

	January 2021	April 2021
Number of Employed Clients/Non-Clients	197	201
Number Employed 0-91 Days with Firm	1	2
Number Employed 92-365 Days with Firm	18	15
Number Employed 366+ Days with Firm	178	184
Associated Medicaid Clients	463	474
Family Medical/Pregnant Women	30	24
Children's Medical and SCHIP	348	353
New Adult	85	97
Persons with Disabilities	0	0
Other Coverage	0	0
Monthly Medical and MH Expenditures - All Funds	\$110,769	\$113,957
General Fund-Federal	\$72,779	\$76,588
General Fund-State and Other Sources	\$37,990	\$37,369

129. AUTO ZONE

Clients and non-clients with dependents with Washington Apple Health coverage, by type of coverage

Associated Washington Apple Health (Medicaid) clients and estimated medical and mental health expenditures PREPARED BY: DSHS Research and Data Analysis Division, October 2021

Employed Medicaid clients and their Medicaid-covered dependents

	January 2021	April 2021
Number of Employed Clients	142	147
Number Employed 0-91 Days with Firm	8	5
Number Employed 92-365 Days with Firm	36	42
Number Employed 366+ Days with Firm	98	100
Associated Medicaid Clients	291	288
Family Medical/Pregnant Women	30	28
Children's Medical and SCHIP	133	130
New Adult	127	129
Persons with Disabilities	0	0
Other Coverage	1	1
Monthly Medical and MH Expenditures - All Funds	\$88,158	\$87,559
General Fund-Federal	\$68,327	\$68,410
General Fund-State and Other Sources	\$19,831	\$19,149

Non-client individuals with dependents with Medicaid coverage

	January 2021	April 2021
Number of Employed Non-Clients	52	50
Number Employed 0-91 Days with Firm	0	0
Number Employed 92-365 Days with Firm	3	3
Number Employed 366+ Days with Firm	49	47
Associated Medicaid Clients	89	84
Family Medical/Pregnant Women	1	1
Children's Medical and SCHIP	80	74
New Adult	7	8
Persons with Disabilities	1	1
Other Coverage	0	0
Monthly Medical and MH Expenditures - All Funds	\$18,687	\$17,986
General Fund-Federal	\$11,260	\$10,964
General Fund-State and Other Sources	\$7,427	\$7,023

TOTAL

	January 2021	April 2021
Number of Employed Clients/Non-Clients	194	197
Number Employed 0-91 Days with Firm	8	5
Number Employed 92-365 Days with Firm	39	45
Number Employed 366+ Days with Firm	147	147
Associated Medicaid Clients	380	372
Family Medical/Pregnant Women	31	29
Children's Medical and SCHIP	213	204
New Adult	134	137
Persons with Disabilities	1	1
Other Coverage	1	1
Monthly Medical and MH Expenditures - All Funds	\$106,846	\$105,546
General Fund-Federal	\$79,587	\$79,374
General Fund-State and Other Sources	\$27,259	\$26,172

DATA SOURCES: This report is based on the analysis of Automated Client Eligibility System (ACES) employer name data linked to ProviderOne eligibility data. ACES employer name information does not permit the identification of separately owned franchises operating under the same business name. The employer name information used in this report is self-reported; it is not a required element of the application for public assistance and is not independently verified by DSHS.

130. YAKIMA SCHOOL DISTRICT

Clients and non-clients with dependents with Washington Apple Health coverage, by type of coverage

Associated Washington Apple Health (Medicaid) clients and estimated medical and mental health expenditures PREPARED BY: DSHS Research and Data Analysis Division, October 2021

Employed Medicaid clients and their Medicaid-covered dependents

	January 2021	April 2021
Number of Employed Clients	92	88
Number Employed 0-91 Days with Firm	1	1
Number Employed 92-365 Days with Firm	3	6
Number Employed 366+ Days with Firm	88	81
Associated Medicaid Clients	252	246
Family Medical/Pregnant Women	16	16
Children's Medical and SCHIP	142	140
New Adult	91	87
Persons with Disabilities	3	3
Other Coverage	0	0
Monthly Medical and MH Expenditures - All Funds	\$70,857	\$68,892
General Fund-Federal	\$52,790	\$51,042
General Fund-State and Other Sources	\$18,066	\$17,850

Non-client individuals with dependents with Medicaid coverage

	January 2021	April 2021
Number of Employed Non-Clients	104	105
Number Employed 0-91 Days with Firm	0	1
Number Employed 92-365 Days with Firm	2	1
Number Employed 366+ Days with Firm	102	103
Associated Medicaid Clients	185	188
Family Medical/Pregnant Women	1	1
Children's Medical and SCHIP	172	175
New Adult	11	11
Persons with Disabilities	1	1
Other Coverage	0	0
Monthly Medical and MH Expenditures - All Funds	\$37,262	\$37,812
General Fund-Federal	\$21,669	\$22,000
General Fund-State and Other Sources	\$15,592	\$15,813

TOTAL

	January 2021	April 2021
Number of Employed Clients/Non-Clients	196	193
Number Employed 0-91 Days with Firm	1	2
Number Employed 92-365 Days with Firm	5	7
Number Employed 366+ Days with Firm	190	184
Associated Medicaid Clients	437	434
Family Medical/Pregnant Women	17	17
Children's Medical and SCHIP	314	315
New Adult	102	98
Persons with Disabilities	4	4
Other Coverage	0	0
Monthly Medical and MH Expenditures - All Funds	\$108,118	\$106,704
General Fund-Federal	\$74,460	\$73,042
General Fund-State and Other Sources	\$33,659	\$33,662

DATA SOURCES: This report is based on the analysis of Automated Client Eligibility System (ACES) employer name data linked to ProviderOne eligibility data. ACES employer name information does not permit the identification of separately owned franchises operating under the same business name. The employer name information used in this report is self-reported; it is not a required element of the application for public assistance and is not independently verified by DSHS.

131. MARRIOTT INTERNATIONAL INC

Clients and non-clients with dependents with Washington Apple Health coverage, by type of coverage

Associated Washington Apple Health (Medicaid) clients and estimated medical and mental health expenditures PREPARED BY: DSHS Research and Data Analysis Division, October 2021

Employed Medicaid clients and their Medicaid-covered dependents

	January 2021	April 2021
Number of Employed Clients	105	108
Number Employed 0-91 Days with Firm	2	4
Number Employed 92-365 Days with Firm	14	10
Number Employed 366+ Days with Firm	89	94
Associated Medicaid Clients	204	213
Family Medical/Pregnant Women	9	9
Children's Medical and SCHIP	87	94
New Adult	104	106
Persons with Disabilities	2	2
Other Coverage	2	2
Monthly Medical and MH Expenditures - All Funds	\$63,437	\$65,529
General Fund-Federal	\$51,497	\$52,925
General Fund-State and Other Sources	\$11,941	\$12,604

Non-client individuals with dependents with Medicaid coverage

	January 2021	April 2021
Number of Employed Non-Clients	89	86
Number Employed 0-91 Days with Firm	1	0
Number Employed 92-365 Days with Firm	2	3
Number Employed 366+ Days with Firm	86	83
Associated Medicaid Clients	132	122
Family Medical/Pregnant Women	2	1
Children's Medical and SCHIP	120	111
New Adult	8	8
Persons with Disabilities	2	2
Other Coverage	0	0
Monthly Medical and MH Expenditures - All Funds	\$27,256	\$25,177
General Fund-Federal	\$15,453	\$14,331
General Fund-State and Other Sources	\$11,802	\$10,845

TOTAL

	January 2021	April 2021
Number of Employed Clients/Non-Clients	194	194
Number Employed 0-91 Days with Firm	3	4
Number Employed 92-365 Days with Firm	16	13
Number Employed 366+ Days with Firm	175	177
Associated Medicaid Clients	336	335
Family Medical/Pregnant Women	11	10
Children's Medical and SCHIP	207	205
New Adult	112	114
Persons with Disabilities	4	4
Other Coverage	2	2
Monthly Medical and MH Expenditures - All Funds	\$90,693	\$90,705
General Fund-Federal	\$66,950	\$67,256
General Fund-State and Other Sources	\$23,743	\$23,449

DATA SOURCES: This report is based on the analysis of Automated Client Eligibility System (ACES) employer name data linked to ProviderOne eligibility data. ACES employer name information does not permit the identification of separately owned franchises operating under the same business name. The employer name information used in this report is self-reported; it is not a required element of the application for public assistance and is not independently verified by DSHS.

132. AMICABLE HEALTHCARE

Clients and non-clients with dependents with Washington Apple Health coverage, by type of coverage

Associated Washington Apple Health (Medicaid) clients and estimated medical and mental health expenditures PREPARED BY: DSHS Research and Data Analysis Division, October 2021

Employed Medicaid clients and their Medicaid-covered dependents

	January 2021	April 2021
Number of Employed Clients	159	162
Number Employed 0-91 Days with Firm	7	7
Number Employed 92-365 Days with Firm	35	36
Number Employed 366+ Days with Firm	117	119
Associated Medicaid Clients	588	590
Family Medical/Pregnant Women	26	29
Children's Medical and SCHIP	397	402
New Adult	163	157
Persons with Disabilities	1	1
Other Coverage	1	1
Monthly Medical and MH Expenditures - All Funds	\$150,168	\$149,738
General Fund-Federal	\$106,026	\$104,356
General Fund-State and Other Sources	\$44,141	\$45,382

Non-client individuals with dependents with Medicaid coverage

	January 2021	April 2021
Number of Employed Non-Clients	31	34
Number Employed 0-91 Days with Firm	0	0
Number Employed 92-365 Days with Firm	2	1
Number Employed 366+ Days with Firm	29	33
Associated Medicaid Clients	54	59
Family Medical/Pregnant Women	0	0
Children's Medical and SCHIP	52	56
New Adult	1	2
Persons with Disabilities	0	0
Other Coverage	1	1
Monthly Medical and MH Expenditures - All Funds	\$10,294	\$11,432
General Fund-Federal	\$5,352	\$6,112
General Fund-State and Other Sources	\$4,942	\$5,319

TOTAL

	January 2021	April 2021
Number of Employed Clients/Non-Clients	190	196
Number Employed 0-91 Days with Firm	7	7
Number Employed 92-365 Days with Firm	37	37
Number Employed 366+ Days with Firm	146	152
Associated Medicaid Clients	642	649
Family Medical/Pregnant Women	26	29
Children's Medical and SCHIP	449	458
New Adult	164	159
Persons with Disabilities	1	1
Other Coverage	2	2
Monthly Medical and MH Expenditures - All Funds	\$160,461	\$161,170
General Fund-Federal	\$111,378	\$110,469
General Fund-State and Other Sources	\$49,083	\$50,701

DATA SOURCES: This report is based on the analysis of Automated Client Eligibility System (ACES) employer name data linked to ProviderOne eligibility data. ACES employer name information does not permit the identification of separately owned franchises operating under the same business name. The employer name information used in this report is self-reported; it is not a required element of the application for public assistance and is not independently verified by DSHS.

132. GILBERT ORCHARDS

Clients and non-clients with dependents with Washington Apple Health coverage, by type of coverage

Associated Washington Apple Health (Medicaid) clients and estimated medical and mental health expenditures PREPARED BY: DSHS Research and Data Analysis Division, October 2021

Employed Medicaid clients and their Medicaid-covered dependents

	January 2021	April 2021
Number of Employed Clients	44	48
Number Employed 0-91 Days with Firm	2	5
Number Employed 92-365 Days with Firm	6	8
Number Employed 366+ Days with Firm	36	35
Associated Medicaid Clients	87	90
Family Medical/Pregnant Women	6	4
Children's Medical and SCHIP	41	41
New Adult	39	43
Persons with Disabilities	1	2
Other Coverage	0	0
Monthly Medical and MH Expenditures - All Funds	\$26,292	\$27,505
General Fund-Federal	\$20,526	\$21,898
General Fund-State and Other Sources	\$5,765	\$5,606

Non-client individuals with dependents with Medicaid coverage

	January 2021	April 2021
Number of Employed Non-Clients	148	146
Number Employed 0-91 Days with Firm	1	6
Number Employed 92-365 Days with Firm	20	15
Number Employed 366+ Days with Firm	127	125
Associated Medicaid Clients	293	294
Family Medical/Pregnant Women	1	1
Children's Medical and SCHIP	275	277
New Adult	17	16
Persons with Disabilities	0	0
Other Coverage	0	0
Monthly Medical and MH Expenditures - All Funds	\$57,002	\$56,977
General Fund-Federal	\$30,965	\$30,706
General Fund-State and Other Sources	\$26,037	\$26,271

TOTAL

	January 2021	April 2021
Number of Employed Clients/Non-Clients	192	194
Number Employed 0-91 Days with Firm	3	11
Number Employed 92-365 Days with Firm	26	23
Number Employed 366+ Days with Firm	163	160
Associated Medicaid Clients	380	384
Family Medical/Pregnant Women	7	5
Children's Medical and SCHIP	316	318
New Adult	56	59
Persons with Disabilities	1	2
Other Coverage	0	0
Monthly Medical and MH Expenditures - All Funds	\$83,294	\$84,482
General Fund-Federal	\$51,492	\$52,605
General Fund-State and Other Sources	\$31,803	\$31,877

DATA SOURCES: This report is based on the analysis of Automated Client Eligibility System (ACES) employer name data linked to ProviderOne eligibility data. ACES employer name information does not permit the identification of separately owned franchises operating under the same business name. The employer name information used in this report is self-reported; it is not a required element of the application for public assistance and is not independently verified by DSHS.

134. YOKE'S FRESH MARKETS

Clients and non-clients with dependents with Washington Apple Health coverage, by type of coverage

Associated Washington Apple Health (Medicaid) clients and estimated medical and mental health expenditures PREPARED BY: DSHS Research and Data Analysis Division, October 2021

Employed Medicaid clients and their Medicaid-covered dependents

	January 2021	April 2021
Number of Employed Clients	133	140
Number Employed 0-91 Days with Firm	5	1
Number Employed 92-365 Days with Firm	23	31
Number Employed 366+ Days with Firm	105	108
Associated Medicaid Clients	249	267
Family Medical/Pregnant Women	21	24
Children's Medical and SCHIP	109	116
New Adult	102	111
Persons with Disabilities	16	15
Other Coverage	1	1
Monthly Medical and MH Expenditures - All Funds	\$81,164	\$86,665
General Fund-Federal	\$60,045	\$64,518
General Fund-State and Other Sources	\$21,119	\$22,147

Non-client individuals with dependents with Medicaid coverage

	January 2021	April 2021
Number of Employed Non-Clients	54	49
Number Employed 0-91 Days with Firm	0	0
Number Employed 92-365 Days with Firm	3	1
Number Employed 366+ Days with Firm	51	48
Associated Medicaid Clients	99	91
Family Medical/Pregnant Women	0	1
Children's Medical and SCHIP	93	86
New Adult	6	4
Persons with Disabilities	0	0
Other Coverage	0	0
Monthly Medical and MH Expenditures - All Funds	\$19,544	\$17,883
General Fund-Federal	\$11,469	\$10,119
General Fund-State and Other Sources	\$8,075	\$7,764

TOTAL

	January 2021	April 2021
Number of Employed Clients/Non-Clients	187	189
Number Employed 0-91 Days with Firm	5	1
Number Employed 92-365 Days with Firm	26	32
Number Employed 366+ Days with Firm	156	156
Associated Medicaid Clients	348	358
Family Medical/Pregnant Women	21	25
Children's Medical and SCHIP	202	202
New Adult	108	115
Persons with Disabilities	16	15
Other Coverage	1	1
Monthly Medical and MH Expenditures - All Funds	\$100,708	\$104,548
General Fund-Federal	\$71,514	\$74,637
General Fund-State and Other Sources	\$29,194	\$29,911

DATA SOURCES: This report is based on the analysis of Automated Client Eligibility System (ACES) employer name data linked to ProviderOne eligibility data. ACES employer name information does not permit the identification of separately owned franchises operating under the same business name. The employer name information used in this report is self-reported; it is not a required element of the application for public assistance and is not independently verified by DSHS.

135. BOYS & GIRLS CLUB

Clients and non-clients with dependents with Washington Apple Health coverage, by type of coverage

Associated Washington Apple Health (Medicaid) clients and estimated medical and mental health expenditures PREPARED BY: DSHS Research and Data Analysis Division, October 2021

Employed Medicaid clients and their Medicaid-covered dependents

	January 2021	April 2021
Number of Employed Clients	149	151
Number Employed 0-91 Days with Firm	5	6
Number Employed 92-365 Days with Firm	27	32
Number Employed 366+ Days with Firm	117	113
Associated Medicaid Clients	203	219
Family Medical/Pregnant Women	16	18
Children's Medical and SCHIP	69	82
New Adult	114	115
Persons with Disabilities	4	4
Other Coverage	0	0
Monthly Medical and MH Expenditures - All Funds	\$67,861	\$71,505
General Fund-Federal	\$55,751	\$57,764
General Fund-State and Other Sources	\$12,110	\$13,741

Non-client individuals with dependents with Medicaid coverage

	January 2021	April 2021
Number of Employed Non-Clients	37	37
Number Employed 0-91 Days with Firm	0	0
Number Employed 92-365 Days with Firm	1	2
Number Employed 366+ Days with Firm	36	35
Associated Medicaid Clients	49	46
Family Medical/Pregnant Women	0	0
Children's Medical and SCHIP	49	46
New Adult	0	0
Persons with Disabilities	0	0
Other Coverage	0	0
Monthly Medical and MH Expenditures - All Funds	\$9,032	\$8,470
General Fund-Federal	\$4,873	\$4,702
General Fund-State and Other Sources	\$4,159	\$3,769

TOTAL

	January 2021	April 2021
Number of Employed Clients/Non-Clients	186	188
Number Employed 0-91 Days with Firm	5	6
Number Employed 92-365 Days with Firm	28	34
Number Employed 366+ Days with Firm	153	148
Associated Medicaid Clients	252	265
Family Medical/Pregnant Women	16	18
Children's Medical and SCHIP	118	128
New Adult	114	115
Persons with Disabilities	4	4
Other Coverage	0	0
Monthly Medical and MH Expenditures - All Funds	\$76,893	\$79,975
General Fund-Federal	\$60,624	\$62,466
General Fund-State and Other Sources	\$16,270	\$17,509

DATA SOURCES: This report is based on the analysis of Automated Client Eligibility System (ACES) employer name data linked to ProviderOne eligibility data. ACES employer name information does not permit the identification of separately owned franchises operating under the same business name. The employer name information used in this report is self-reported; it is not a required element of the application for public assistance and is not independently verified by DSHS.

136. LOGIC STAFFING

Clients and non-clients with dependents with Washington Apple Health coverage, by type of coverage

Associated Washington Apple Health (Medicaid) clients and estimated medical and mental health expenditures PREPARED BY: DSHS Research and Data Analysis Division, October 2021

Employed Medicaid clients and their Medicaid-covered dependents

	January 2021	April 2021
Number of Employed Clients	144	146
Number Employed 0-91 Days with Firm	24	7
Number Employed 92-365 Days with Firm	59	76
Number Employed 366+ Days with Firm	61	63
Associated Medicaid Clients	214	207
Family Medical/Pregnant Women	30	34
Children's Medical and SCHIP	79	72
New Adult	101	98
Persons with Disabilities	4	3
Other Coverage	0	0
Monthly Medical and MH Expenditures - All Funds	\$70,375	\$68,841
General Fund-Federal	\$54,464	\$53,123
General Fund-State and Other Sources	\$15,912	\$15,719

Non-client individuals with dependents with Medicaid coverage

	January 2021	April 2021
Number of Employed Non-Clients	42	37
Number Employed 0-91 Days with Firm	7	2
Number Employed 92-365 Days with Firm	8	8
Number Employed 366+ Days with Firm	27	27
Associated Medicaid Clients	65	59
Family Medical/Pregnant Women	1	1
Children's Medical and SCHIP	63	57
New Adult	1	1
Persons with Disabilities	0	0
Other Coverage	0	0
Monthly Medical and MH Expenditures - All Funds	\$12,413	\$11,353
General Fund-Federal	\$6,424	\$5,895
General Fund-State and Other Sources	\$5,989	\$5,458

TOTAL

	January 2021	April 2021
Number of Employed Clients/Non-Clients	186	183
Number Employed 0-91 Days with Firm	31	9
Number Employed 92-365 Days with Firm	67	84
Number Employed 366+ Days with Firm	88	90
Associated Medicaid Clients	279	266
Family Medical/Pregnant Women	31	35
Children's Medical and SCHIP	142	129
New Adult	102	99
Persons with Disabilities	4	3
Other Coverage	0	0
Monthly Medical and MH Expenditures - All Funds	\$82,788	\$80,194
General Fund-Federal	\$60,888	\$59,018
General Fund-State and Other Sources	\$21,900	\$21,176

DATA SOURCES: This report is based on the analysis of Automated Client Eligibility System (ACES) employer name data linked to ProviderOne eligibility data. ACES employer name information does not permit the identification of separately owned franchises operating under the same business name. The employer name information used in this report is self-reported; it is not a required element of the application for public assistance and is not independently verified by DSHS.

137. KELLY SERVICES INC

Clients and non-clients with dependents with Washington Apple Health coverage, by type of coverage

Associated Washington Apple Health (Medicaid) clients and estimated medical and mental health expenditures PREPARED BY: DSHS Research and Data Analysis Division, October 2021

Employed Medicaid clients and their Medicaid-covered dependents

	January 2021	April 2021
Number of Employed Clients	129	132
Number Employed 0-91 Days with Firm	1	11
Number Employed 92-365 Days with Firm	22	19
Number Employed 366+ Days with Firm	106	102
Associated Medicaid Clients	220	213
Family Medical/Pregnant Women	29	24
Children's Medical and SCHIP	78	69
New Adult	113	120
Persons with Disabilities	0	0
Other Coverage	0	0
Monthly Medical and MH Expenditures - All Funds	\$71,683	\$70,710
General Fund-Federal	\$57,525	\$58,323
General Fund-State and Other Sources	\$14,158	\$12,386

Non-client individuals with dependents with Medicaid coverage

	January 2021	April 2021
Number of Employed Non-Clients	54	48
Number Employed 0-91 Days with Firm	1	1
Number Employed 92-365 Days with Firm	2	0
Number Employed 366+ Days with Firm	51	47
Associated Medicaid Clients	80	71
Family Medical/Pregnant Women	1	3
Children's Medical and SCHIP	75	65
New Adult	4	3
Persons with Disabilities	0	0
Other Coverage	0	0
Monthly Medical and MH Expenditures - All Funds	\$15,855	\$14,454
General Fund-Federal	\$9,023	\$8,076
General Fund-State and Other Sources	\$6,833	\$6,378

TOTAL

	January 2021	April 2021
Number of Employed Clients/Non-Clients	183	180
Number Employed 0-91 Days with Firm	2	12
Number Employed 92-365 Days with Firm	24	19
Number Employed 366+ Days with Firm	157	149
Associated Medicaid Clients	300	284
Family Medical/Pregnant Women	30	27
Children's Medical and SCHIP	153	134
New Adult	117	123
Persons with Disabilities	0	0
Other Coverage	0	0
Monthly Medical and MH Expenditures - All Funds	\$87,539	\$85,164
General Fund-Federal	\$66,548	\$66,399
General Fund-State and Other Sources	\$20,991	\$18,765

DATA SOURCES: This report is based on the analysis of Automated Client Eligibility System (ACES) employer name data linked to ProviderOne eligibility data. ACES employer name information does not permit the identification of separately owned franchises operating under the same business name. The employer name information used in this report is self-reported; it is not a required element of the application for public assistance and is not independently verified by DSHS.

138. WELLS FARGO & CO

Clients and non-clients with dependents with Washington Apple Health coverage, by type of coverage

Associated Washington Apple Health (Medicaid) clients and estimated medical and mental health expenditures PREPARED BY: DSHS Research and Data Analysis Division, October 2021

Employed Medicaid clients and their Medicaid-covered dependents

	January 2021	April 2021
Number of Employed Clients	85	86
Number Employed 0-91 Days with Firm	0	0
Number Employed 92-365 Days with Firm	7	7
Number Employed 366+ Days with Firm	78	79
Associated Medicaid Clients	241	247
Family Medical/Pregnant Women	28	28
Children's Medical and SCHIP	140	148
New Adult	72	70
Persons with Disabilities	1	1
Other Coverage	0	0
Monthly Medical and MH Expenditures - All Funds	\$67,104	\$67,785
General Fund-Federal	\$47,333	\$47,291
General Fund-State and Other Sources	\$19,771	\$20,494

Non-client individuals with dependents with Medicaid coverage

	January 2021	April 2021
Number of Employed Non-Clients	95	94
Number Employed 0-91 Days with Firm	0	0
Number Employed 92-365 Days with Firm	2	1
Number Employed 366+ Days with Firm	93	93
Associated Medicaid Clients	172	169
Family Medical/Pregnant Women	1	1
Children's Medical and SCHIP	167	165
New Adult	4	3
Persons with Disabilities	0	0
Other Coverage	0	0
Monthly Medical and MH Expenditures - All Funds	\$32,814	\$32,046
General Fund-Federal	\$18,161	\$17,585
General Fund-State and Other Sources	\$14,654	\$14,461

TOTAL

	January 2021	April 2021
Number of Employed Clients/Non-Clients	180	180
Number Employed 0-91 Days with Firm	0	0
Number Employed 92-365 Days with Firm	9	8
Number Employed 366+ Days with Firm	171	172
Associated Medicaid Clients	413	416
Family Medical/Pregnant Women	29	29
Children's Medical and SCHIP	307	313
New Adult	76	73
Persons with Disabilities	1	1
Other Coverage	0	0
Monthly Medical and MH Expenditures - All Funds	\$99,918	\$99,831
General Fund-Federal	\$65,494	\$64,876
General Fund-State and Other Sources	\$34,424	\$34,955

DATA SOURCES: This report is based on the analysis of Automated Client Eligibility System (ACES) employer name data linked to ProviderOne eligibility data. ACES employer name information does not permit the identification of separately owned franchises operating under the same business name. The employer name information used in this report is self-reported; it is not a required element of the application for public assistance and is not independently verified by DSHS.

139. CRUNCH PAK

Clients and non-clients with dependents with Washington Apple Health coverage, by type of coverage

Associated Washington Apple Health (Medicaid) clients and estimated medical and mental health expenditures PREPARED BY: DSHS Research and Data Analysis Division, October 2021

Employed Medicaid clients and their Medicaid-covered dependents

	January 2021	April 2021
Number of Employed Clients	59	66
Number Employed 0-91 Days with Firm	1	2
Number Employed 92-365 Days with Firm	8	10
Number Employed 366+ Days with Firm	50	54
Associated Medicaid Clients	137	145
Family Medical/Pregnant Women	16	13
Children's Medical and SCHIP	66	70
New Adult	53	60
Persons with Disabilities	2	2
Other Coverage	0	0
Monthly Medical and MH Expenditures - All Funds	\$40,975	\$43,240
General Fund-Federal	\$30,632	\$33,132
General Fund-State and Other Sources	\$10,343	\$10,108

Non-client individuals with dependents with Medicaid coverage

	January 2021	April 2021
Number of Employed Non-Clients	116	118
Number Employed 0-91 Days with Firm	0	0
Number Employed 92-365 Days with Firm	1	1
Number Employed 366+ Days with Firm	115	117
Associated Medicaid Clients	177	185
Family Medical/Pregnant Women	0	0
Children's Medical and SCHIP	166	172
New Adult	11	13
Persons with Disabilities	0	0
Other Coverage	0	0
Monthly Medical and MH Expenditures - All Funds	\$34,657	\$36,560
General Fund-Federal	\$19,701	\$21,090
General Fund-State and Other Sources	\$14,956	\$15,470

TOTAL

	January 2021	April 2021
Number of Employed Clients/Non-Clients	175	184
Number Employed 0-91 Days with Firm	1	2
Number Employed 92-365 Days with Firm	9	11
Number Employed 366+ Days with Firm	165	171
Associated Medicaid Clients	314	330
Family Medical/Pregnant Women	16	13
Children's Medical and SCHIP	232	242
New Adult	64	73
Persons with Disabilities	2	2
Other Coverage	0	0
Monthly Medical and MH Expenditures - All Funds	\$75,632	\$79,800
General Fund-Federal	\$50,332	\$54,221
General Fund-State and Other Sources	\$25,299	\$25,578

DATA SOURCES: This report is based on the analysis of Automated Client Eligibility System (ACES) employer name data linked to ProviderOne eligibility data. ACES employer name information does not permit the identification of separately owned franchises operating under the same business name. The employer name information used in this report is self-reported; it is not a required element of the application for public assistance and is not independently verified by DSHS.

140. MANPOWER GROUP

Clients and non-clients with dependents with Washington Apple Health coverage, by type of coverage

Associated Washington Apple Health (Medicaid) clients and estimated medical and mental health expenditures PREPARED BY: DSHS Research and Data Analysis Division, October 2021

Employed Medicaid clients and their Medicaid-covered dependents

	January 2021	April 2021
Number of Employed Clients	134	133
Number Employed 0-91 Days with Firm	15	14
Number Employed 92-365 Days with Firm	50	44
Number Employed 366+ Days with Firm	69	75
Associated Medicaid Clients	230	205
Family Medical/Pregnant Women	18	17
Children's Medical and SCHIP	96	72
New Adult	113	114
Persons with Disabilities	2	1
Other Coverage	1	1
Monthly Medical and MH Expenditures - All Funds	\$72,141	\$66,955
General Fund-Federal	\$57,639	\$55,237
General Fund-State and Other Sources	\$14,502	\$11,718

Non-client individuals with dependents with Medicaid coverage

	January 2021	April 2021
Number of Employed Non-Clients	46	42
Number Employed 0-91 Days with Firm	1	2
Number Employed 92-365 Days with Firm	4	4
Number Employed 366+ Days with Firm	41	36
Associated Medicaid Clients	76	74
Family Medical/Pregnant Women	0	1
Children's Medical and SCHIP	76	71
New Adult	0	2
Persons with Disabilities	0	0
Other Coverage	0	0
Monthly Medical and MH Expenditures - All Funds	\$13,825	\$14,114
General Fund-Federal	\$7,293	\$7,902
General Fund-State and Other Sources	\$6,532	\$6,211

TOTAL

	January 2021	April 2021
Number of Employed Clients/Non-Clients	180	175
Number Employed 0-91 Days with Firm	16	16
Number Employed 92-365 Days with Firm	54	48
Number Employed 366+ Days with Firm	110	111
Associated Medicaid Clients	306	279
Family Medical/Pregnant Women	18	18
Children's Medical and SCHIP	172	143
New Adult	113	116
Persons with Disabilities	2	1
Other Coverage	1	1
Monthly Medical and MH Expenditures - All Funds	\$85,966	\$81,068
General Fund-Federal	\$64,931	\$63,139
General Fund-State and Other Sources	\$21,034	\$17,929

DATA SOURCES: This report is based on the analysis of Automated Client Eligibility System (ACES) employer name data linked to ProviderOne eligibility data. ACES employer name information does not permit the identification of separately owned franchises operating under the same business name. The employer name information used in this report is self-reported; it is not a required element of the application for public assistance and is not independently verified by DSHS.

141. AMBITIONS INC

Clients and non-clients with dependents with Washington Apple Health coverage, by type of coverage

Associated Washington Apple Health (Medicaid) clients and estimated medical and mental health expenditures PREPARED BY: DSHS Research and Data Analysis Division, October 2021

Employed Medicaid clients and their Medicaid-covered dependents

	January 2021	April 2021
Number of Employed Clients	85	97
Number Employed 0-91 Days with Firm	2	2
Number Employed 92-365 Days with Firm	17	12
Number Employed 366+ Days with Firm	66	83
Associated Medicaid Clients	212	226
Family Medical/Pregnant Women	23	26
Children's Medical and SCHIP	122	127
New Adult	65	70
Persons with Disabilities	2	3
Other Coverage	0	0
Monthly Medical and MH Expenditures - All Funds	\$59,609	\$64,518
General Fund-Federal	\$42,246	\$45,657
General Fund-State and Other Sources	\$17,363	\$18,861

Non-client individuals with dependents with Medicaid coverage

	January 2021	April 2021
Number of Employed Non-Clients	86	84
Number Employed 0-91 Days with Firm	0	0
Number Employed 92-365 Days with Firm	2	0
Number Employed 366+ Days with Firm	84	84
Associated Medicaid Clients	149	146
Family Medical/Pregnant Women	4	2
Children's Medical and SCHIP	137	134
New Adult	8	10
Persons with Disabilities	0	0
Other Coverage	0	0
Monthly Medical and MH Expenditures - All Funds	\$30,163	\$29,562
General Fund-Federal	\$17,079	\$17,189
General Fund-State and Other Sources	\$13,084	\$12,373

TOTAL

	January 2021	April 2021
Number of Employed Clients/Non-Clients	171	181
Number Employed 0-91 Days with Firm	2	2
Number Employed 92-365 Days with Firm	19	12
Number Employed 366+ Days with Firm	150	167
Associated Medicaid Clients	361	372
Family Medical/Pregnant Women	27	28
Children's Medical and SCHIP	259	261
New Adult	73	80
Persons with Disabilities	2	3
Other Coverage	0	0
Monthly Medical and MH Expenditures - All Funds	\$89,772	\$94,080
General Fund-Federal	\$59,325	\$62,846
General Fund-State and Other Sources	\$30,447	\$31,234

142. SODEXO INC

Clients and non-clients with dependents with Washington Apple Health coverage, by type of coverage

Associated Washington Apple Health (Medicaid) clients and estimated medical and mental health expenditures PREPARED BY: DSHS Research and Data Analysis Division, October 2021

Employed Medicaid clients and their Medicaid-covered dependents

	January 2021	April 2021
Number of Employed Clients	139	145
Number Employed 0-91 Days with Firm	1	4
Number Employed 92-365 Days with Firm	14	13
Number Employed 366+ Days with Firm	124	128
Associated Medicaid Clients	237	244
Family Medical/Pregnant Women	26	25
Children's Medical and SCHIP	84	83
New Adult	105	115
Persons with Disabilities	21	20
Other Coverage	1	1
Monthly Medical and MH Expenditures - All Funds	\$79,524	\$82,178
General Fund-Federal	\$59,799	\$63,040
General Fund-State and Other Sources	\$19,725	\$19,138

Non-client individuals with dependents with Medicaid coverage

	January 2021	April 2021
Number of Employed Non-Clients	34	32
Number Employed 0-91 Days with Firm	0	0
Number Employed 92-365 Days with Firm	0	0
Number Employed 366+ Days with Firm	34	32
Associated Medicaid Clients	45	38
Family Medical/Pregnant Women	0	0
Children's Medical and SCHIP	39	33
New Adult	6	5
Persons with Disabilities	0	0
Other Coverage	0	0
Monthly Medical and MH Expenditures - All Funds	\$9,586	\$8,080
General Fund-Federal	\$6,161	\$5,189
General Fund-State and Other Sources	\$3,425	\$2,891

TOTAL

	January 2021	April 2021
Number of Employed Clients/Non-Clients	173	177
Number Employed 0-91 Days with Firm	1	4
Number Employed 92-365 Days with Firm	14	13
Number Employed 366+ Days with Firm	158	160
Associated Medicaid Clients	282	282
Family Medical/Pregnant Women	26	25
Children's Medical and SCHIP	123	116
New Adult	111	120
Persons with Disabilities	21	20
Other Coverage	1	1
Monthly Medical and MH Expenditures - All Funds	\$89,110	\$90,258
General Fund-Federal	\$65,960	\$68,229
General Fund-State and Other Sources	\$23,150	\$22,029

DATA SOURCES: This report is based on the analysis of Automated Client Eligibility System (ACES) employer name data linked to ProviderOne eligibility data. ACES employer name information does not permit the identification of separately owned franchises operating under the same business name. The employer name information used in this report is self-reported; it is not a required element of the application for public assistance and is not independently verified by DSHS.

143. MICHAELS STORES

Clients and non-clients with dependents with Washington Apple Health coverage, by type of coverage

Associated Washington Apple Health (Medicaid) clients and estimated medical and mental health expenditures PREPARED BY: DSHS Research and Data Analysis Division, October 2021

Employed Medicaid clients and their Medicaid-covered dependents

	January 2021	April 2021
Number of Employed Clients	133	140
Number Employed 0-91 Days with Firm	7	4
Number Employed 92-365 Days with Firm	17	32
Number Employed 366+ Days with Firm	109	104
Associated Medicaid Clients	203	226
Family Medical/Pregnant Women	23	24
Children's Medical and SCHIP	71	82
New Adult	107	119
Persons with Disabilities	2	1
Other Coverage	0	0
Monthly Medical and MH Expenditures - All Funds	\$66,931	\$73,442
General Fund-Federal	\$53,946	\$59,498
General Fund-State and Other Sources	\$12,985	\$13,944

Non-client individuals with dependents with Medicaid coverage

	January 2021	April 2021
Number of Employed Non-Clients	35	37
Number Employed 0-91 Days with Firm	0	0
Number Employed 92-365 Days with Firm	2	2
Number Employed 366+ Days with Firm	33	35
Associated Medicaid Clients	59	59
Family Medical/Pregnant Women	1	0
Children's Medical and SCHIP	53	53
New Adult	4	5
Persons with Disabilities	1	1
Other Coverage	0	0
Monthly Medical and MH Expenditures - All Funds	\$12,532	\$12,508
General Fund-Federal	\$7,142	\$7,348
General Fund-State and Other Sources	\$5,391	\$5,160

TOTAL

	January 2021	April 2021
Number of Employed Clients/Non-Clients	168	177
Number Employed 0-91 Days with Firm	7	4
Number Employed 92-365 Days with Firm	19	34
Number Employed 366+ Days with Firm	142	139
Associated Medicaid Clients	262	285
Family Medical/Pregnant Women	24	24
Children's Medical and SCHIP	124	135
New Adult	111	124
Persons with Disabilities	3	2
Other Coverage	0	0
Monthly Medical and MH Expenditures - All Funds	\$79,463	\$85,950
General Fund-Federal	\$61,087	\$66,846
General Fund-State and Other Sources	\$18,376	\$19,104

144. BP PLC

Clients and non-clients with dependents with Washington Apple Health coverage, by type of coverage

Associated Washington Apple Health (Medicaid) clients and estimated medical and mental health expenditures PREPARED BY: DSHS Research and Data Analysis Division, October 2021

Employed Medicaid clients and their Medicaid-covered dependents

	January 2021	April 2021
Number of Employed Clients	127	136
Number Employed 0-91 Days with Firm	5	13
Number Employed 92-365 Days with Firm	48	50
Number Employed 366+ Days with Firm	74	73
Associated Medicaid Clients	260	271
Family Medical/Pregnant Women	32	35
Children's Medical and SCHIP	121	124
New Adult	104	109
Persons with Disabilities	3	3
Other Coverage	0	0
Monthly Medical and MH Expenditures - All Funds	\$79,490	\$83,305
General Fund-Federal	\$59,706	\$62,515
General Fund-State and Other Sources	\$19,784	\$20,789

Non-client individuals with dependents with Medicaid coverage

	January 2021	April 2021
Number of Employed Non-Clients	38	40
Number Employed 0-91 Days with Firm	0	0
Number Employed 92-365 Days with Firm	2	3
Number Employed 366+ Days with Firm	36	37
Associated Medicaid Clients	45	51
Family Medical/Pregnant Women	0	0
Children's Medical and SCHIP	43	49
New Adult	1	1
Persons with Disabilities	0	0
Other Coverage	1	1
Monthly Medical and MH Expenditures - All Funds	\$8,677	\$9,784
General Fund-Federal	\$4,572	\$5,153
General Fund-State and Other Sources	\$4,105	\$4,631

TOTAL

	January 2021	April 2021
Number of Employed Clients/Non-Clients	165	176
Number Employed 0-91 Days with Firm	5	13
Number Employed 92-365 Days with Firm	50	53
Number Employed 366+ Days with Firm	110	110
Associated Medicaid Clients	305	322
Family Medical/Pregnant Women	32	35
Children's Medical and SCHIP	164	173
New Adult	105	110
Persons with Disabilities	3	3
Other Coverage	1	1
Monthly Medical and MH Expenditures - All Funds	\$88,167	\$93,089
General Fund-Federal	\$64,278	\$67,669
General Fund-State and Other Sources	\$23,889	\$25,421

DATA SOURCES: This report is based on the analysis of Automated Client Eligibility System (ACES) employer name data linked to ProviderOne eligibility data. ACES employer name information does not permit the identification of separately owned franchises operating under the same business name. The employer name information used in this report is self-reported; it is not a required element of the application for public assistance and is not independently verified by DSHS.

144. CHIPOTLE MEXICAN GRILL

Clients and non-clients with dependents with Washington Apple Health coverage, by type of coverage

Associated Washington Apple Health (Medicaid) clients and estimated medical and mental health expenditures PREPARED BY: DSHS Research and Data Analysis Division, October 2021

Employed Medicaid clients and their Medicaid-covered dependents

	January 2021	April 2021
Number of Employed Clients	137	156
Number Employed 0-91 Days with Firm	14	8
Number Employed 92-365 Days with Firm	26	40
Number Employed 366+ Days with Firm	97	108
Associated Medicaid Clients	141	158
Family Medical/Pregnant Women	16	20
Children's Medical and SCHIP	42	50
New Adult	82	85
Persons with Disabilities	1	3
Other Coverage	0	0
Monthly Medical and MH Expenditures - All Funds	\$47,881	\$52,594
General Fund-Federal	\$39,580	\$42,510
General Fund-State and Other Sources	\$8,301	\$10,083

Non-client individuals with dependents with Medicaid coverage

	January 2021	April 2021
Number of Employed Non-Clients	25	23
Number Employed 0-91 Days with Firm	0	0
Number Employed 92-365 Days with Firm	0	0
Number Employed 366+ Days with Firm	25	23
Associated Medicaid Clients	33	30
Family Medical/Pregnant Women	0	0
Children's Medical and SCHIP	32	30
New Adult	1	0
Persons with Disabilities	0	0
Other Coverage	0	0
Monthly Medical and MH Expenditures - All Funds	\$6,246	\$5,485
General Fund-Federal	\$3,588	\$2,906
General Fund-State and Other Sources	\$2,658	\$2,579

TOTAL

	January 2021	April 2021
Number of Employed Clients/Non-Clients	162	179
Number Employed 0-91 Days with Firm	14	8
Number Employed 92-365 Days with Firm	26	40
Number Employed 366+ Days with Firm	122	131
Associated Medicaid Clients	174	188
Family Medical/Pregnant Women	16	20
Children's Medical and SCHIP	74	80
New Adult	83	85
Persons with Disabilities	1	3
Other Coverage	0	0
Monthly Medical and MH Expenditures - All Funds	\$54,127	\$58,078
General Fund-Federal	\$43,168	\$45,416
General Fund-State and Other Sources	\$10,959	\$12,662

DATA SOURCES: This report is based on the analysis of Automated Client Eligibility System (ACES) employer name data linked to ProviderOne eligibility data. ACES employer name information does not permit the identification of separately owned franchises operating under the same business name. The employer name information used in this report is self-reported; it is not a required element of the application for public assistance and is not independently verified by DSHS.

146. EDUCATIONAL SERVICES

Clients and non-clients with dependents with Washington Apple Health coverage, by type of coverage

Associated Washington Apple Health (Medicaid) clients and estimated medical and mental health expenditures PREPARED BY: DSHS Research and Data Analysis Division, October 2021

Employed Medicaid clients and their Medicaid-covered dependents

	January 2021	April 2021
Number of Employed Clients	106	109
Number Employed 0-91 Days with Firm	1	1
Number Employed 92-365 Days with Firm	8	10
Number Employed 366+ Days with Firm	97	98
Associated Medicaid Clients	237	240
Family Medical/Pregnant Women	28	26
Children's Medical and SCHIP	128	129
New Adult	80	84
Persons with Disabilities	1	1
Other Coverage	0	0
Monthly Medical and MH Expenditures - All Funds	\$68,071	\$69,014
General Fund-Federal	\$49,430	\$50,585
General Fund-State and Other Sources	\$18,641	\$18,429

Non-client individuals with dependents with Medicaid coverage

	January 2021	April 2021
Number of Employed Non-Clients	65	60
Number Employed 0-91 Days with Firm	0	0
Number Employed 92-365 Days with Firm	1	1
Number Employed 366+ Days with Firm	64	59
Associated Medicaid Clients	113	106
Family Medical/Pregnant Women	1	0
Children's Medical and SCHIP	109	100
New Adult	3	6
Persons with Disabilities	0	0
Other Coverage	0	0
Monthly Medical and MH Expenditures - All Funds	\$21,696	\$20,812
General Fund-Federal	\$12,410	\$12,487
General Fund-State and Other Sources	\$9,286	\$8,324

TOTAL

	January 2021	April 2021
Number of Employed Clients/Non-Clients	171	169
Number Employed 0-91 Days with Firm	1	1
Number Employed 92-365 Days with Firm	9	11
Number Employed 366+ Days with Firm	161	157
Associated Medicaid Clients	350	346
Family Medical/Pregnant Women	29	26
Children's Medical and SCHIP	237	229
New Adult	83	90
Persons with Disabilities	1	1
Other Coverage	0	0
Monthly Medical and MH Expenditures - All Funds	\$89,767	\$89,825
General Fund-Federal	\$61,840	\$63,072
General Fund-State and Other Sources	\$27,926	\$26,753

147. SENIOR LIFE RESOURCES

Clients and non-clients with dependents with Washington Apple Health coverage, by type of coverage

Associated Washington Apple Health (Medicaid) clients and estimated medical and mental health expenditures PREPARED BY: DSHS Research and Data Analysis Division, October 2021

Employed Medicaid clients and their Medicaid-covered dependents

	January 2021	April 2021
Number of Employed Clients	109	112
Number Employed 0-91 Days with Firm	8	3
Number Employed 92-365 Days with Firm	13	21
Number Employed 366+ Days with Firm	88	88
Associated Medicaid Clients	255	262
Family Medical/Pregnant Women	27	26
Children's Medical and SCHIP	142	152
New Adult	84	82
Persons with Disabilities	2	2
Other Coverage	0	0
Monthly Medical and MH Expenditures - All Funds	\$72,012	\$72,642
General Fund-Federal	\$52,112	\$52,044
General Fund-State and Other Sources	\$19,901	\$20,598

Non-client individuals with dependents with Medicaid coverage

	January 2021	April 2021
Number of Employed Non-Clients	54	57
Number Employed 0-91 Days with Firm	0	0
Number Employed 92-365 Days with Firm	4	6
Number Employed 366+ Days with Firm	50	51
Associated Medicaid Clients	82	94
Family Medical/Pregnant Women	1	1
Children's Medical and SCHIP	76	88
New Adult	4	4
Persons with Disabilities	1	1
Other Coverage	0	0
Monthly Medical and MH Expenditures - All Funds	\$16,783	\$19,003
General Fund-Federal	\$9,267	\$10,349
General Fund-State and Other Sources	\$7,516	\$8,653

TOTAL

	January 2021	April 2021
Number of Employed Clients/Non-Clients	163	169
Number Employed 0-91 Days with Firm	8	3
Number Employed 92-365 Days with Firm	17	27
Number Employed 366+ Days with Firm	138	139
Associated Medicaid Clients	337	356
Family Medical/Pregnant Women	28	27
Children's Medical and SCHIP	218	240
New Adult	88	86
Persons with Disabilities	3	3
Other Coverage	0	0
Monthly Medical and MH Expenditures - All Funds	\$88,796	\$91,645
General Fund-Federal	\$61,379	\$62,393
General Fund-State and Other Sources	\$27,417	\$29,252

148. PRESTIGE CARE

Clients and non-clients with dependents with Washington Apple Health coverage, by type of coverage

Associated Washington Apple Health (Medicaid) clients and estimated medical and mental health expenditures PREPARED BY: DSHS Research and Data Analysis Division, October 2021

Employed Medicaid clients and their Medicaid-covered dependents

	January 2021	April 2021
Number of Employed Clients	99	108
Number Employed 0-91 Days with Firm	3	4
Number Employed 92-365 Days with Firm	12	21
Number Employed 366+ Days with Firm	84	83
Associated Medicaid Clients	213	247
Family Medical/Pregnant Women	17	24
Children's Medical and SCHIP	125	147
New Adult	70	75
Persons with Disabilities	1	1
Other Coverage	0	0
Monthly Medical and MH Expenditures - All Funds	\$58,349	\$67,356
General Fund-Federal	\$42,600	\$48,061
General Fund-State and Other Sources	\$15,749	\$19,295

Non-client individuals with dependents with Medicaid coverage

	January 2021	April 2021
Number of Employed Non-Clients	63	60
Number Employed 0-91 Days with Firm	1	0
Number Employed 92-365 Days with Firm	5	6
Number Employed 366+ Days with Firm	57	54
Associated Medicaid Clients	107	99
Family Medical/Pregnant Women	0	0
Children's Medical and SCHIP	103	95
New Adult	3	3
Persons with Disabilities	0	0
Other Coverage	1	1
Monthly Medical and MH Expenditures - All Funds	\$20,517	\$19,031
General Fund-Federal	\$11,047	\$10,413
General Fund-State and Other Sources	\$9,470	\$8,617

TOTAL

	January 2021	April 2021
Number of Employed Clients/Non-Clients	162	168
Number Employed 0-91 Days with Firm	4	4
Number Employed 92-365 Days with Firm	17	27
Number Employed 366+ Days with Firm	141	137
Associated Medicaid Clients	320	346
Family Medical/Pregnant Women	17	24
Children's Medical and SCHIP	228	242
New Adult	73	78
Persons with Disabilities	1	1
Other Coverage	1	1
Monthly Medical and MH Expenditures - All Funds	\$78,866	\$86,387
General Fund-Federal	\$53,647	\$58,474
General Fund-State and Other Sources	\$25,219	\$27,913

DATA SOURCES: This report is based on the analysis of Automated Client Eligibility System (ACES) employer name data linked to ProviderOne eligibility data. ACES employer name information does not permit the identification of separately owned franchises operating under the same business name. The employer name information used in this report is self-reported; it is not a required element of the application for public assistance and is not independently verified by DSHS.

148. SERVICEMASTER

Clients and non-clients with dependents with Washington Apple Health coverage, by type of coverage

Associated Washington Apple Health (Medicaid) clients and estimated medical and mental health expenditures PREPARED BY: DSHS Research and Data Analysis Division, October 2021

Employed Medicaid clients and their Medicaid-covered dependents

	January 2021	April 2021
Number of Employed Clients	93	93
Number Employed 0-91 Days with Firm	2	1
Number Employed 92-365 Days with Firm	16	14
Number Employed 366+ Days with Firm	75	78
Associated Medicaid Clients	179	191
Family Medical/Pregnant Women	14	11
Children's Medical and SCHIP	86	95
New Adult	75	81
Persons with Disabilities	4	4
Other Coverage	0	0
Monthly Medical and MH Expenditures - All Funds	\$54,058	\$56,850
General Fund-Federal	\$41,384	\$43,929
General Fund-State and Other Sources	\$12,674	\$12,921

Non-client individuals with dependents with Medicaid coverage

	January 2021	April 2021
Number of Employed Non-Clients	75	69
Number Employed 0-91 Days with Firm	1	0
Number Employed 92-365 Days with Firm	6	5
Number Employed 366+ Days with Firm	68	64
Associated Medicaid Clients	117	101
Family Medical/Pregnant Women	2	2
Children's Medical and SCHIP	112	95
New Adult	3	4
Persons with Disabilities	0	0
Other Coverage	0	0
Monthly Medical and MH Expenditures - All Funds	\$22,620	\$19,924
General Fund-Federal	\$12,184	\$11,056
General Fund-State and Other Sources	\$10,436	\$8,868

TOTAL

	January 2021	April 2021
Number of Employed Clients/Non-Clients	168	162
Number Employed 0-91 Days with Firm	3	1
Number Employed 92-365 Days with Firm	22	19
Number Employed 366+ Days with Firm	143	142
Associated Medicaid Clients	296	292
Family Medical/Pregnant Women	16	13
Children's Medical and SCHIP	198	190
New Adult	78	85
Persons with Disabilities	4	4
Other Coverage	0	0
Monthly Medical and MH Expenditures - All Funds	\$76,678	\$76,774
General Fund-Federal	\$53,568	\$54,985
General Fund-State and Other Sources	\$23,109	\$21,789

DATA SOURCES: This report is based on the analysis of Automated Client Eligibility System (ACES) employer name data linked to ProviderOne eligibility data. ACES employer name information does not permit the identification of separately owned franchises operating under the same business name. The employer name information used in this report is self-reported; it is not a required element of the application for public assistance and is not independently verified by DSHS.

150. MONSON FRUIT COMPANY

Clients and non-clients with dependents with Washington Apple Health coverage, by type of coverage

Associated Washington Apple Health (Medicaid) clients and estimated medical and mental health expenditures PREPARED BY: DSHS Research and Data Analysis Division, October 2021

Employed Medicaid clients and their Medicaid-covered dependents

	January 2021	April 2021
Number of Employed Clients	50	44
Number Employed 0-91 Days with Firm	2	0
Number Employed 92-365 Days with Firm	12	10
Number Employed 366+ Days with Firm	36	34
Associated Medicaid Clients	101	80
Family Medical/Pregnant Women	9	5
Children's Medical and SCHIP	57	38
New Adult	34	37
Persons with Disabilities	0	0
Other Coverage	1	0
Monthly Medical and MH Expenditures - All Funds	\$28,234	\$24,068
General Fund-Federal	\$20,397	\$19,116
General Fund-State and Other Sources	\$7,837	\$4,952

Non-client individuals with dependents with Medicaid coverage

	January 2021	April 2021
Number of Employed Non-Clients	116	119
Number Employed 0-91 Days with Firm	2	4
Number Employed 92-365 Days with Firm	8	7
Number Employed 366+ Days with Firm	106	108
Associated Medicaid Clients	214	225
Family Medical/Pregnant Women	1	1
Children's Medical and SCHIP	202	212
New Adult	11	12
Persons with Disabilities	0	0
Other Coverage	0	0
Monthly Medical and MH Expenditures - All Funds	\$41,242	\$43,489
General Fund-Federal	\$22,269	\$23,584
General Fund-State and Other Sources	\$18,973	\$19,905

TOTAL

	January 2021	April 2021
Number of Employed Clients/Non-Clients	166	163
Number Employed 0-91 Days with Firm	4	4
Number Employed 92-365 Days with Firm	20	17
Number Employed 366+ Days with Firm	142	142
Associated Medicaid Clients	315	305
Family Medical/Pregnant Women	10	6
Children's Medical and SCHIP	259	250
New Adult	45	49
Persons with Disabilities	0	0
Other Coverage	1	0
Monthly Medical and MH Expenditures - All Funds	\$69,476	\$67,557
General Fund-Federal	\$42,666	\$42,700
General Fund-State and Other Sources	\$26,811	\$24,857

DATA SOURCES: This report is based on the analysis of Automated Client Eligibility System (ACES) employer name data linked to ProviderOne eligibility data. ACES employer name information does not permit the identification of separately owned franchises operating under the same business name. The employer name information used in this report is self-reported; it is not a required element of the application for public assistance and is not independently verified by DSHS.

151. JO-ANN STORES

Clients and non-clients with dependents with Washington Apple Health coverage, by type of coverage

Associated Washington Apple Health (Medicaid) clients and estimated medical and mental health expenditures PREPARED BY: DSHS Research and Data Analysis Division, October 2021

Employed Medicaid clients and their Medicaid-covered dependents

	January 2021	April 2021
Number of Employed Clients	138	137
Number Employed 0-91 Days with Firm	8	3
Number Employed 92-365 Days with Firm	16	25
Number Employed 366+ Days with Firm	114	109
Associated Medicaid Clients	187	174
Family Medical/Pregnant Women	13	11
Children's Medical and SCHIP	51	40
New Adult	112	111
Persons with Disabilities	8	9
Other Coverage	3	3
Monthly Medical and MH Expenditures - All Funds	\$64,824	\$62,278
General Fund-Federal	\$53,668	\$52,203
General Fund-State and Other Sources	\$11,156	\$10,074

Non-client individuals with dependents with Medicaid coverage

	January 2021	April 2021
Number of Employed Non-Clients	25	25
Number Employed 0-91 Days with Firm	0	0
Number Employed 92-365 Days with Firm	1	1
Number Employed 366+ Days with Firm	24	24
Associated Medicaid Clients	30	24
Family Medical/Pregnant Women	0	0
Children's Medical and SCHIP	30	24
New Adult	0	0
Persons with Disabilities	0	0
Other Coverage	0	0
Monthly Medical and MH Expenditures - All Funds	\$5,528	\$4,417
General Fund-Federal	\$3,011	\$2,483
General Fund-State and Other Sources	\$2,517	\$1,934

TOTAL

	January 2021	April 2021
Number of Employed Clients/Non-Clients	163	162
Number Employed 0-91 Days with Firm	8	3
Number Employed 92-365 Days with Firm	17	26
Number Employed 366+ Days with Firm	138	133
Associated Medicaid Clients	217	198
Family Medical/Pregnant Women	13	11
Children's Medical and SCHIP	81	64
New Adult	112	111
Persons with Disabilities	8	9
Other Coverage	3	3
Monthly Medical and MH Expenditures - All Funds	\$70,352	\$66,695
General Fund-Federal	\$56,679	\$54,686
General Fund-State and Other Sources	\$13,673	\$12,009

DATA SOURCES: This report is based on the analysis of Automated Client Eligibility System (ACES) employer name data linked to ProviderOne eligibility data. ACES employer name information does not permit the identification of separately owned franchises operating under the same business name. The employer name information used in this report is self-reported; it is not a required element of the application for public assistance and is not independently verified by DSHS.

151. YAKAMA NATION

Clients and non-clients with dependents with Washington Apple Health coverage, by type of coverage

Associated Washington Apple Health (Medicaid) clients and estimated medical and mental health expenditures PREPARED BY: DSHS Research and Data Analysis Division, October 2021

Employed Medicaid clients and their Medicaid-covered dependents

	January 2021	April 2021
Number of Employed Clients	84	86
Number Employed 0-91 Days with Firm	1	1
Number Employed 92-365 Days with Firm	15	13
Number Employed 366+ Days with Firm	68	72
Associated Medicaid Clients	237	236
Family Medical/Pregnant Women	29	27
Children's Medical and SCHIP	141	136
New Adult	66	72
Persons with Disabilities	1	1
Other Coverage	0	0
Monthly Medical and MH Expenditures - All Funds	\$65,317	\$65,944
General Fund-Federal	\$45,291	\$46,753
General Fund-State and Other Sources	\$20,026	\$19,191

Non-client individuals with dependents with Medicaid coverage

	January 2021	April 2021
Number of Employed Non-Clients	78	77
Number Employed 0-91 Days with Firm	0	1
Number Employed 92-365 Days with Firm	7	7
Number Employed 366+ Days with Firm	71	69
Associated Medicaid Clients	180	173
Family Medical/Pregnant Women	0	0
Children's Medical and SCHIP	175	169
New Adult	5	4
Persons with Disabilities	0	0
Other Coverage	0	0
Monthly Medical and MH Expenditures - All Funds	\$34,286	\$32,785
General Fund-Federal	\$18,868	\$17,817
General Fund-State and Other Sources	\$15,417	\$14,968

TOTAL

	January 2021	April 2021
Number of Employed Clients/Non-Clients	162	163
Number Employed 0-91 Days with Firm	1	2
Number Employed 92-365 Days with Firm	22	20
Number Employed 366+ Days with Firm	139	141
Associated Medicaid Clients	417	409
Family Medical/Pregnant Women	29	27
Children's Medical and SCHIP	316	305
New Adult	71	76
Persons with Disabilities	1	1
Other Coverage	0	0
Monthly Medical and MH Expenditures - All Funds	\$99,603	\$98,729
General Fund-Federal	\$64,160	\$64,570
General Fund-State and Other Sources	\$35,443	\$34,159

DATA SOURCES: This report is based on the analysis of Automated Client Eligibility System (ACES) employer name data linked to ProviderOne eligibility data. ACES employer name information does not permit the identification of separately owned franchises operating under the same business name. The employer name information used in this report is self-reported; it is not a required element of the application for public assistance and is not independently verified by DSHS.

153. PAPA JOHNS

Clients and non-clients with dependents with Washington Apple Health coverage, by type of coverage

Associated Washington Apple Health (Medicaid) clients and estimated medical and mental health expenditures PREPARED BY: DSHS Research and Data Analysis Division, October 2021

Employed Medicaid clients and their Medicaid-covered dependents

	January 2021	April 2021
Number of Employed Clients	137	145
Number Employed 0-91 Days with Firm	2	5
Number Employed 92-365 Days with Firm	13	14
Number Employed 366+ Days with Firm	122	126
Associated Medicaid Clients	190	206
Family Medical/Pregnant Women	24	26
Children's Medical and SCHIP	60	65
New Adult	94	104
Persons with Disabilities	12	11
Other Coverage	0	0
Monthly Medical and MH Expenditures - All Funds	\$65,947	\$70,972
General Fund-Federal	\$50,965	\$55,392
General Fund-State and Other Sources	\$14,981	\$15,580

Non-client individuals with dependents with Medicaid coverage

	January 2021	April 2021
Number of Employed Non-Clients	20	21
Number Employed 0-91 Days with Firm	0	1
Number Employed 92-365 Days with Firm	0	0
Number Employed 366+ Days with Firm	20	20
Associated Medicaid Clients	46	44
Family Medical/Pregnant Women	0	0
Children's Medical and SCHIP	45	43
New Adult	1	1
Persons with Disabilities	0	0
Other Coverage	0	0
Monthly Medical and MH Expenditures - All Funds	\$8,695	\$8,326
General Fund-Federal	\$4,841	\$4,656
General Fund-State and Other Sources	\$3,854	\$3,670

TOTAL

	January 2021	April 2021
Number of Employed Clients/Non-Clients	157	166
Number Employed 0-91 Days with Firm	2	6
Number Employed 92-365 Days with Firm	13	14
Number Employed 366+ Days with Firm	142	146
Associated Medicaid Clients	236	250
Family Medical/Pregnant Women	24	26
Children's Medical and SCHIP	105	108
New Adult	95	105
Persons with Disabilities	12	11
Other Coverage	0	0
Monthly Medical and MH Expenditures - All Funds	\$74,642	\$79,298
General Fund-Federal	\$55,806	\$60,048
General Fund-State and Other Sources	\$18,836	\$19,250

DATA SOURCES: This report is based on the analysis of Automated Client Eligibility System (ACES) employer name data linked to ProviderOne eligibility data. ACES employer name information does not permit the identification of separately owned franchises operating under the same business name. The employer name information used in this report is self-reported; it is not a required element of the application for public assistance and is not independently verified by DSHS.

154. BLUE BIRD INC

Clients and non-clients with dependents with Washington Apple Health coverage, by type of coverage

Associated Washington Apple Health (Medicaid) clients and estimated medical and mental health expenditures PREPARED BY: DSHS Research and Data Analysis Division, October 2021

Employed Medicaid clients and their Medicaid-covered dependents

	January 2021	April 2021
Number of Employed Clients	39	43
Number Employed 0-91 Days with Firm	2	1
Number Employed 92-365 Days with Firm	4	7
Number Employed 366+ Days with Firm	33	35
Associated Medicaid Clients	93	94
Family Medical/Pregnant Women	4	3
Children's Medical and SCHIP	50	50
New Adult	39	41
Persons with Disabilities	0	0
Other Coverage	0	0
Monthly Medical and MH Expenditures - All Funds	\$26,477	\$26,853
General Fund-Federal	\$20,703	\$21,274
General Fund-State and Other Sources	\$5,774	\$5,579

Non-client individuals with dependents with Medicaid coverage

	January 2021	April 2021
Number of Employed Non-Clients	123	117
Number Employed 0-91 Days with Firm	3	0
Number Employed 92-365 Days with Firm	12	13
Number Employed 366+ Days with Firm	108	104
Associated Medicaid Clients	246	223
Family Medical/Pregnant Women	3	1
Children's Medical and SCHIP	227	206
New Adult	16	16
Persons with Disabilities	0	0
Other Coverage	0	0
Monthly Medical and MH Expenditures - All Funds	\$49,045	\$44,409
General Fund-Federal	\$27,794	\$25,642
General Fund-State and Other Sources	\$21,251	\$18,766

TOTAL

	January 2021	April 2021
Number of Employed Clients/Non-Clients	162	160
Number Employed 0-91 Days with Firm	5	1
Number Employed 92-365 Days with Firm	16	20
Number Employed 366+ Days with Firm	141	139
Associated Medicaid Clients	339	317
Family Medical/Pregnant Women	7	4
Children's Medical and SCHIP	277	256
New Adult	55	57
Persons with Disabilities	0	0
Other Coverage	0	0
Monthly Medical and MH Expenditures - All Funds	\$75,522	\$71,262
General Fund-Federal	\$48,497	\$46,917
General Fund-State and Other Sources	\$27,025	\$24,345

DATA SOURCES: This report is based on the analysis of Automated Client Eligibility System (ACES) employer name data linked to ProviderOne eligibility data. ACES employer name information does not permit the identification of separately owned franchises operating under the same business name. The employer name information used in this report is self-reported; it is not a required element of the application for public assistance and is not independently verified by DSHS.

155. INSPIRE DEVELOPMENT CENTER

Clients and non-clients with dependents with Washington Apple Health coverage, by type of coverage

Associated Washington Apple Health (Medicaid) clients and estimated medical and mental health expenditures PREPARED BY: DSHS Research and Data Analysis Division, October 2021

Employed Medicaid clients and their Medicaid-covered dependents

	January 2021	April 2021
Number of Employed Clients	95	96
Number Employed 0-91 Days with Firm	0	4
Number Employed 92-365 Days with Firm	12	11
Number Employed 366+ Days with Firm	83	81
Associated Medicaid Clients	244	248
Family Medical/Pregnant Women	23	26
Children's Medical and SCHIP	150	154
New Adult	71	68
Persons with Disabilities	0	0
Other Coverage	0	0
Monthly Medical and MH Expenditures - All Funds	\$65,582	\$66,524
General Fund-Federal	\$46,241	\$46,305
General Fund-State and Other Sources	\$19,342	\$20,219

Non-client individuals with dependents with Medicaid coverage

	January 2021	April 2021
Number of Employed Non-Clients	66	64
Number Employed 0-91 Days with Firm	0	1
Number Employed 92-365 Days with Firm	5	4
Number Employed 366+ Days with Firm	61	59
Associated Medicaid Clients	121	116
Family Medical/Pregnant Women	0	0
Children's Medical and SCHIP	118	113
New Adult	3	3
Persons with Disabilities	0	0
Other Coverage	0	0
Monthly Medical and MH Expenditures - All Funds	\$22,979	\$22,051
General Fund-Federal	\$12,448	\$12,039
General Fund-State and Other Sources	\$10,531	\$10,012

TOTAL

	January 2021	April 2021
Number of Employed Clients/Non-Clients	161	160
Number Employed 0-91 Days with Firm	0	5
Number Employed 92-365 Days with Firm	17	15
Number Employed 366+ Days with Firm	144	140
Associated Medicaid Clients	365	364
Family Medical/Pregnant Women	23	26
Children's Medical and SCHIP	268	267
New Adult	74	71
Persons with Disabilities	0	0
Other Coverage	0	0
Monthly Medical and MH Expenditures - All Funds	\$88,562	\$88,576
General Fund-Federal	\$58,689	\$58,344
General Fund-State and Other Sources	\$29,873	\$30,231

DATA SOURCES: This report is based on the analysis of Automated Client Eligibility System (ACES) employer name data linked to ProviderOne eligibility data. ACES employer name information does not permit the identification of separately owned franchises operating under the same business name. The employer name information used in this report is self-reported; it is not a required element of the application for public assistance and is not independently verified by DSHS.

156. THE FLAT TOP RANCH

Clients and non-clients with dependents with Washington Apple Health coverage, by type of coverage

Associated Washington Apple Health (Medicaid) clients and estimated medical and mental health expenditures PREPARED BY: DSHS Research and Data Analysis Division, October 2021

Employed Medicaid clients and their Medicaid-covered dependents

	January 2021	April 2021
Number of Employed Clients	26	25
Number Employed 0-91 Days with Firm	1	3
Number Employed 92-365 Days with Firm	2	1
Number Employed 366+ Days with Firm	23	21
Associated Medicaid Clients	59	51
Family Medical/Pregnant Women	0	2
Children's Medical and SCHIP	33	26
New Adult	25	22
Persons with Disabilities	0	0
Other Coverage	1	1
Monthly Medical and MH Expenditures - All Funds	\$16,407	\$14,623
General Fund-Federal	\$12,921	\$11,287
General Fund-State and Other Sources	\$3,486	\$3,336

Non-client individuals with dependents with Medicaid coverage

	January 2021	April 2021
Number of Employed Non-Clients	135	134
Number Employed 0-91 Days with Firm	1	5
Number Employed 92-365 Days with Firm	15	11
Number Employed 366+ Days with Firm	119	118
Associated Medicaid Clients	303	296
Family Medical/Pregnant Women	1	1
Children's Medical and SCHIP	289	280
New Adult	13	15
Persons with Disabilities	0	0
Other Coverage	0	0
Monthly Medical and MH Expenditures - All Funds	\$58,210	\$57,393
General Fund-Federal	\$31,247	\$31,222
General Fund-State and Other Sources	\$26,962	\$26,170

TOTAL

	January 2021	April 2021
Number of Employed Clients/Non-Clients	161	159
Number Employed 0-91 Days with Firm	2	8
Number Employed 92-365 Days with Firm	17	12
Number Employed 366+ Days with Firm	142	139
Associated Medicaid Clients	362	347
Family Medical/Pregnant Women	1	3
Children's Medical and SCHIP	322	306
New Adult	38	37
Persons with Disabilities	0	0
Other Coverage	1	1
Monthly Medical and MH Expenditures - All Funds	\$74,616	\$72,016
General Fund-Federal	\$44,168	\$42,510
General Fund-State and Other Sources	\$30,448	\$29,506

DATA SOURCES: This report is based on the analysis of Automated Client Eligibility System (ACES) employer name data linked to ProviderOne eligibility data. ACES employer name information does not permit the identification of separately owned franchises operating under the same business name. The employer name information used in this report is self-reported; it is not a required element of the application for public assistance and is not independently verified by DSHS.

157. FIRST CHOICE IN-HOME

Clients and non-clients with dependents with Washington Apple Health coverage, by type of coverage

Associated Washington Apple Health (Medicaid) clients and estimated medical and mental health expenditures PREPARED BY: DSHS Research and Data Analysis Division, October 2021

Employed Medicaid clients and their Medicaid-covered dependents

	January 2021	April 2021
Number of Employed Clients	131	135
Number Employed 0-91 Days with Firm	6	3
Number Employed 92-365 Days with Firm	26	24
Number Employed 366+ Days with Firm	99	108
Associated Medicaid Clients	240	246
Family Medical/Pregnant Women	35	33
Children's Medical and SCHIP	110	112
New Adult	92	97
Persons with Disabilities	2	3
Other Coverage	1	1
Monthly Medical and MH Expenditures - All Funds	\$73,549	\$75,247
General Fund-Federal	\$54,316	\$56,122
General Fund-State and Other Sources	\$19,233	\$19,125

Non-client individuals with dependents with Medicaid coverage

	January 2021	April 2021
Number of Employed Non-Clients	28	25
Number Employed 0-91 Days with Firm	0	1
Number Employed 92-365 Days with Firm	2	2
Number Employed 366+ Days with Firm	26	22
Associated Medicaid Clients	33	31
Family Medical/Pregnant Women	0	0
Children's Medical and SCHIP	32	29
New Adult	1	2
Persons with Disabilities	0	0
Other Coverage	0	0
Monthly Medical and MH Expenditures - All Funds	\$6,307	\$6,152
General Fund-Federal	\$3,427	\$3,541
General Fund-State and Other Sources	\$2,880	\$2,611

TOTAL

	January 2021	April 2021
Number of Employed Clients/Non-Clients	159	160
Number Employed 0-91 Days with Firm	6	4
Number Employed 92-365 Days with Firm	28	26
Number Employed 366+ Days with Firm	125	130
Associated Medicaid Clients	273	277
Family Medical/Pregnant Women	35	33
Children's Medical and SCHIP	142	141
New Adult	93	99
Persons with Disabilities	2	3
Other Coverage	1	1
Monthly Medical and MH Expenditures - All Funds	\$79,856	\$81,399
General Fund-Federal	\$57,743	\$59,663
General Fund-State and Other Sources	\$22,113	\$21,736

DATA SOURCES: This report is based on the analysis of Automated Client Eligibility System (ACES) employer name data linked to ProviderOne eligibility data. ACES employer name information does not permit the identification of separately owned franchises operating under the same business name. The employer name information used in this report is self-reported; it is not a required element of the application for public assistance and is not independently verified by DSHS.

158. RED LION HOTELS CORPORATION

Clients and non-clients with dependents with Washington Apple Health coverage, by type of coverage

Associated Washington Apple Health (Medicaid) clients and estimated medical and mental health expenditures PREPARED BY: DSHS Research and Data Analysis Division, October 2021

Employed Medicaid clients and their Medicaid-covered dependents

	January 2021	April 2021
Number of Employed Clients	99	97
Number Employed 0-91 Days with Firm	3	3
Number Employed 92-365 Days with Firm	14	9
Number Employed 366+ Days with Firm	82	85
Associated Medicaid Clients	185	183
Family Medical/Pregnant Women	14	11
Children's Medical and SCHIP	88	83
New Adult	81	87
Persons with Disabilities	2	2
Other Coverage	0	0
Monthly Medical and MH Expenditures - All Funds	\$55,317	\$55,522
General Fund-Federal	\$43,134	\$44,385
General Fund-State and Other Sources	\$12,183	\$11,137

Non-client individuals with dependents with Medicaid coverage

	January 2021	April 2021
Number of Employed Non-Clients	62	60
Number Employed 0-91 Days with Firm	2	1
Number Employed 92-365 Days with Firm	1	4
Number Employed 366+ Days with Firm	59	55
Associated Medicaid Clients	99	101
Family Medical/Pregnant Women	0	0
Children's Medical and SCHIP	95	96
New Adult	4	5
Persons with Disabilities	0	0
Other Coverage	0	0
Monthly Medical and MH Expenditures - All Funds	\$18,993	\$19,584
General Fund-Federal	\$10,452	\$10,829
General Fund-State and Other Sources	\$8,542	\$8,756

TOTAL

	January 2021	April 2021
Number of Employed Clients/Non-Clients	161	157
Number Employed 0-91 Days with Firm	5	4
Number Employed 92-365 Days with Firm	15	13
Number Employed 366+ Days with Firm	141	140
Associated Medicaid Clients	284	284
Family Medical/Pregnant Women	14	11
Children's Medical and SCHIP	183	179
New Adult	85	92
Persons with Disabilities	2	2
Other Coverage	0	0
Monthly Medical and MH Expenditures - All Funds	\$74,310	\$75,106
General Fund-Federal	\$53,585	\$55,213
General Fund-State and Other Sources	\$20,725	\$19,893

DATA SOURCES: This report is based on the analysis of Automated Client Eligibility System (ACES) employer name data linked to ProviderOne eligibility data. ACES employer name information does not permit the identification of separately owned franchises operating under the same business name. The employer name information used in this report is self-reported; it is not a required element of the application for public assistance and is not independently verified by DSHS.

159. KENNEWICK SCHOOL DISTRICT

Clients and non-clients with dependents with Washington Apple Health coverage, by type of coverage Associated Washington Apple Health (Medicaid) clients and estimated medical and mental health expenditures PREPARED BY: DSHS Research and Data Analysis Division, October 2021

Employed Medicaid clients and their Medicaid-covered dependents

	January 2021	April 2021
Number of Employed Clients	106	101
Number Employed 0-91 Days with Firm	4	2
Number Employed 92-365 Days with Firm	8	8
Number Employed 366+ Days with Firm	94	91
Associated Medicaid Clients	250	245
Family Medical/Pregnant Women	17	15
Children's Medical and SCHIP	136	136
New Adult	97	94
Persons with Disabilities	0	0
Other Coverage	0	0
Monthly Medical and MH Expenditures - All Funds	\$70,972	\$68,933
General Fund-Federal	\$54,080	\$52,486
General Fund-State and Other Sources	\$16,892	\$16,447

Non-client individuals with dependents with Medicaid coverage

	January 2021	April 2021
Number of Employed Non-Clients	54	55
Number Employed 0-91 Days with Firm	0	1
Number Employed 92-365 Days with Firm	3	3
Number Employed 366+ Days with Firm	51	51
Associated Medicaid Clients	98	102
Family Medical/Pregnant Women	3	3
Children's Medical and SCHIP	88	92
New Adult	5	5
Persons with Disabilities	2	2
Other Coverage	0	0
Monthly Medical and MH Expenditures - All Funds	\$20,952	\$21,682
General Fund-Federal	\$11,817	\$12,319
General Fund-State and Other Sources	\$9,135	\$9,362

TOTAL

	January 2021	April 2021
Number of Employed Clients/Non-Clients	160	156
Number Employed 0-91 Days with Firm	4	3
Number Employed 92-365 Days with Firm	11	11
Number Employed 366+ Days with Firm	145	142
Associated Medicaid Clients	348	347
Family Medical/Pregnant Women	20	18
Children's Medical and SCHIP	224	228
New Adult	102	99
Persons with Disabilities	2	2
Other Coverage	0	0
Monthly Medical and MH Expenditures - All Funds	\$91,923	\$90,615
General Fund-Federal	\$65,897	\$64,805
General Fund-State and Other Sources	\$26,027	\$25,809



160. WYCKOFF FARMS INC

Clients and non-clients with dependents with Washington Apple Health coverage, by type of coverage

Associated Washington Apple Health (Medicaid) clients and estimated medical and mental health expenditures PREPARED BY: DSHS Research and Data Analysis Division, October 2021

Employed Medicaid clients and their Medicaid-covered dependents

	January 2021	April 2021
Number of Employed Clients	35	40
Number Employed 0-91 Days with Firm	0	3
Number Employed 92-365 Days with Firm	8	6
Number Employed 366+ Days with Firm	27	31
Associated Medicaid Clients	75	86
Family Medical/Pregnant Women	15	14
Children's Medical and SCHIP	37	41
New Adult	22	30
Persons with Disabilities	1	1
Other Coverage	0	0
Monthly Medical and MH Expenditures - All Funds	\$22,655	\$26,164
General Fund-Federal	\$15,539	\$18,824
General Fund-State and Other Sources	\$7,117	\$7,340

Non-client individuals with dependents with Medicaid coverage

	January 2021	April 2021
Number of Employed Non-Clients	120	120
Number Employed 0-91 Days with Firm	0	4
Number Employed 92-365 Days with Firm	12	3
Number Employed 366+ Days with Firm	108	113
Associated Medicaid Clients	245	244
Family Medical/Pregnant Women	4	3
Children's Medical and SCHIP	230	228
New Adult	11	13
Persons with Disabilities	0	0
Other Coverage	0	0
Monthly Medical and MH Expenditures - All Funds	\$48,033	\$48,000
General Fund-Federal	\$26,248	\$26,476
General Fund-State and Other Sources	\$21,784	\$21,523

TOTAL

	January 2021	April 2021
Number of Employed Clients/Non-Clients	155	160
Number Employed 0-91 Days with Firm	0	7
Number Employed 92-365 Days with Firm	20	9
Number Employed 366+ Days with Firm	135	144
Associated Medicaid Clients	320	330
Family Medical/Pregnant Women	19	17
Children's Medical and SCHIP	267	269
New Adult	33	43
Persons with Disabilities	1	1
Other Coverage	0	0
Monthly Medical and MH Expenditures - All Funds	\$70,688	\$74,163
General Fund-Federal	\$41,787	\$45,300
General Fund-State and Other Sources	\$28,901	\$28,863

DATA SOURCES: This report is based on the analysis of Automated Client Eligibility System (ACES) employer name data linked to ProviderOne eligibility data. ACES employer name information does not permit the identification of separately owned franchises operating under the same business name. The employer name information used in this report is self-reported; it is not a required element of the application for public assistance and is not independently verified by DSHS.

161. BENEFICIAL IN-HOME CARE

Clients and non-clients with dependents with Washington Apple Health coverage, by type of coverage

Associated Washington Apple Health (Medicaid) clients and estimated medical and mental health expenditures PREPARED BY: DSHS Research and Data Analysis Division, October 2021

Employed Medicaid clients and their Medicaid-covered dependents

	January 2021	April 2021
Number of Employed Clients	108	107
Number Employed 0-91 Days with Firm	4	3
Number Employed 92-365 Days with Firm	21	21
Number Employed 366+ Days with Firm	83	83
Associated Medicaid Clients	223	220
Family Medical/Pregnant Women	18	20
Children's Medical and SCHIP	113	111
New Adult	90	87
Persons with Disabilities	2	2
Other Coverage	0	0
Monthly Medical and MH Expenditures - All Funds	\$65,994	\$65,266
General Fund-Federal	\$50,223	\$49,340
General Fund-State and Other Sources	\$15,770	\$15,926

Non-client individuals with dependents with Medicaid coverage

	January 2021	April 2021
Number of Employed Non-Clients	49	50
Number Employed 0-91 Days with Firm	0	1
Number Employed 92-365 Days with Firm	1	1
Number Employed 366+ Days with Firm	48	48
Associated Medicaid Clients	78	76
Family Medical/Pregnant Women	0	0
Children's Medical and SCHIP	74	72
New Adult	4	4
Persons with Disabilities	0	0
Other Coverage	0	0
Monthly Medical and MH Expenditures - All Funds	\$15,163	\$14,795
General Fund-Federal	\$8,510	\$8,298
General Fund-State and Other Sources	\$6,653	\$6,497

TOTAL

	January 2021	April 2021
Number of Employed Clients/Non-Clients	157	157
Number Employed 0-91 Days with Firm	4	4
Number Employed 92-365 Days with Firm	22	22
Number Employed 366+ Days with Firm	131	131
Associated Medicaid Clients	301	296
Family Medical/Pregnant Women	18	20
Children's Medical and SCHIP	187	183
New Adult	94	91
Persons with Disabilities	2	2
Other Coverage	0	0
Monthly Medical and MH Expenditures - All Funds	\$81,156	\$80,061
General Fund-Federal	\$58,733	\$57,639
General Fund-State and Other Sources	\$22,423	\$22,423

161. SPOKANE TRIBE OF INDIAN

Clients and non-clients with dependents with Washington Apple Health coverage, by type of coverage

Associated Washington Apple Health (Medicaid) clients and estimated medical and mental health expenditures PREPARED BY: DSHS Research and Data Analysis Division, October 2021

Employed Medicaid clients and their Medicaid-covered dependents

	January 2021	April 2021
Number of Employed Clients	85	91
Number Employed 0-91 Days with Firm	0	0
Number Employed 92-365 Days with Firm	12	11
Number Employed 366+ Days with Firm	73	80
Associated Medicaid Clients	236	250
Family Medical/Pregnant Women	15	18
Children's Medical and SCHIP	140	149
New Adult	73	75
Persons with Disabilities	8	8
Other Coverage	0	0
Monthly Medical and MH Expenditures - All Funds	\$66,202	\$69,932
General Fund-Federal	\$47,156	\$49,321
General Fund-State and Other Sources	\$19,046	\$20,610

Non-client individuals with dependents with Medicaid coverage

	January 2021	April 2021
Number of Employed Non-Clients	69	69
Number Employed 0-91 Days with Firm	0	0
Number Employed 92-365 Days with Firm	0	0
Number Employed 366+ Days with Firm	69	69
Associated Medicaid Clients	123	122
Family Medical/Pregnant Women	0	0
Children's Medical and SCHIP	119	118
New Adult	4	4
Persons with Disabilities	0	0
Other Coverage	0	0
Monthly Medical and MH Expenditures - All Funds	\$23,441	\$23,258
General Fund-Federal	\$13,225	\$13,106
General Fund-State and Other Sources	\$10,216	\$10,152

TOTAL

	January 2021	April 2021
Number of Employed Clients/Non-Clients	154	160
Number Employed 0-91 Days with Firm	0	0
Number Employed 92-365 Days with Firm	12	11
Number Employed 366+ Days with Firm	142	149
Associated Medicaid Clients	359	372
Family Medical/Pregnant Women	15	18
Children's Medical and SCHIP	259	267
New Adult	77	79
Persons with Disabilities	8	8
Other Coverage	0	0
Monthly Medical and MH Expenditures - All Funds	\$89,643	\$93,190
General Fund-Federal	\$60,381	\$62,427
General Fund-State and Other Sources	\$29,262	\$30,762

161. WASHINGTON POTATO

Clients and non-clients with dependents with Washington Apple Health coverage, by type of coverage

Associated Washington Apple Health (Medicaid) clients and estimated medical and mental health expenditures PREPARED BY: DSHS Research and Data Analysis Division, October 2021

Employed Medicaid clients and their Medicaid-covered dependents

	January 2021	April 2021
Number of Employed Clients	94	93
Number Employed 0-91 Days with Firm	2	0
Number Employed 92-365 Days with Firm	16	17
Number Employed 366+ Days with Firm	76	76
Associated Medicaid Clients	213	216
Family Medical/Pregnant Women	15	16
Children's Medical and SCHIP	102	105
New Adult	95	94
Persons with Disabilities	0	0
Other Coverage	1	1
Monthly Medical and MH Expenditures - All Funds	\$63,210	\$63,786
General Fund-Federal	\$49,670	\$49,767
General Fund-State and Other Sources	\$13,540	\$14,019

Non-client individuals with dependents with Medicaid coverage

	January 2021	April 2021
Number of Employed Non-Clients	64	63
Number Employed 0-91 Days with Firm	0	1
Number Employed 92-365 Days with Firm	4	2
Number Employed 366+ Days with Firm	60	60
Associated Medicaid Clients	104	100
Family Medical/Pregnant Women	0	0
Children's Medical and SCHIP	99	93
New Adult	5	7
Persons with Disabilities	0	0
Other Coverage	0	0
Monthly Medical and MH Expenditures - All Funds	\$20,070	\$19,758
General Fund-Federal	\$11,372	\$11,599
General Fund-State and Other Sources	\$8,697	\$8,159

TOTAL

	January 2021	April 2021
Number of Employed Clients/Non-Clients	158	156
Number Employed 0-91 Days with Firm	2	1
Number Employed 92-365 Days with Firm	20	19
Number Employed 366+ Days with Firm	136	136
Associated Medicaid Clients	317	316
Family Medical/Pregnant Women	15	16
Children's Medical and SCHIP	201	198
New Adult	100	101
Persons with Disabilities	0	0
Other Coverage	1	1
Monthly Medical and MH Expenditures - All Funds	\$83,279	\$83,545
General Fund-Federal	\$61,042	\$61,366
General Fund-State and Other Sources	\$22,237	\$22,178

DATA SOURCES: This report is based on the analysis of Automated Client Eligibility System (ACES) employer name data linked to ProviderOne eligibility data. ACES employer name information does not permit the identification of separately owned franchises operating under the same business name. The employer name information used in this report is self-reported; it is not a required element of the application for public assistance and is not independently verified by DSHS.

164. ACE HARDWARE CORPORATION

Clients and non-clients with dependents with Washington Apple Health coverage, by type of coverage

Associated Washington Apple Health (Medicaid) clients and estimated medical and mental health expenditures PREPARED BY: DSHS Research and Data Analysis Division, October 2021

Employed Medicaid clients and their Medicaid-covered dependents

	January 2021	April 2021
Number of Employed Clients	93	108
Number Employed 0-91 Days with Firm	6	5
Number Employed 92-365 Days with Firm	17	29
Number Employed 366+ Days with Firm	70	74
Associated Medicaid Clients	170	194
Family Medical/Pregnant Women	23	27
Children's Medical and SCHIP	74	87
New Adult	70	77
Persons with Disabilities	3	3
Other Coverage	0	0
Monthly Medical and MH Expenditures - All Funds	\$53,638	\$60,332
General Fund-Federal	\$40,300	\$44,986
General Fund-State and Other Sources	\$13,339	\$15,345

Non-client individuals with dependents with Medicaid coverage

	January 2021	April 2021
Number of Employed Non-Clients	55	57
Number Employed 0-91 Days with Firm	1	0
Number Employed 92-365 Days with Firm	5	7
Number Employed 366+ Days with Firm	49	50
Associated Medicaid Clients	106	112
Family Medical/Pregnant Women	2	2
Children's Medical and SCHIP	100	105
New Adult	3	4
Persons with Disabilities	1	1
Other Coverage	0	0
Monthly Medical and MH Expenditures - All Funds	\$21,215	\$22,538
General Fund-Federal	\$11,676	\$12,529
General Fund-State and Other Sources	\$9,539	\$10,009

TOTAL

	January 2021	April 2021
Number of Employed Clients/Non-Clients	148	165
Number Employed 0-91 Days with Firm	7	5
Number Employed 92-365 Days with Firm	22	36
Number Employed 366+ Days with Firm	119	124
Associated Medicaid Clients	276	306
Family Medical/Pregnant Women	25	29
Children's Medical and SCHIP	174	192
New Adult	73	81
Persons with Disabilities	4	4
Other Coverage	0	0
Monthly Medical and MH Expenditures - All Funds	\$74,854	\$82,870
General Fund-Federal	\$51,976	\$57,515
General Fund-State and Other Sources	\$22,878	\$25,355



165. BANK OF AMERICA

Clients and non-clients with dependents with Washington Apple Health coverage, by type of coverage

Associated Washington Apple Health (Medicaid) clients and estimated medical and mental health expenditures PREPARED BY: DSHS Research and Data Analysis Division, October 2021

Employed Medicaid clients and their Medicaid-covered dependents

	January 2021	April 2021
Number of Employed Clients	58	61
Number Employed 0-91 Days with Firm	1	1
Number Employed 92-365 Days with Firm	3	4
Number Employed 366+ Days with Firm	54	56
Associated Medicaid Clients	132	140
Family Medical/Pregnant Women	18	18
Children's Medical and SCHIP	64	69
New Adult	50	53
Persons with Disabilities	0	0
Other Coverage	0	0
Monthly Medical and MH Expenditures - All Funds	\$39,346	\$41,457
General Fund-Federal	\$29,243	\$31,010
General Fund-State and Other Sources	\$10,103	\$10,447

Non-client individuals with dependents with Medicaid coverage

	January 2021	April 2021
Number of Employed Non-Clients	99	94
Number Employed 0-91 Days with Firm	1	0
Number Employed 92-365 Days with Firm	5	3
Number Employed 366+ Days with Firm	93	91
Associated Medicaid Clients	187	179
Family Medical/Pregnant Women	3	1
Children's Medical and SCHIP	178	169
New Adult	6	9
Persons with Disabilities	0	0
Other Coverage	0	0
Monthly Medical and MH Expenditures - All Funds	\$36,467	\$35,154
General Fund-Federal	\$20,672	\$20,644
General Fund-State and Other Sources	\$15,795	\$14,509

TOTAL

	January 2021	April 2021
Number of Employed Clients/Non-Clients	157	155
Number Employed 0-91 Days with Firm	2	1
Number Employed 92-365 Days with Firm	8	7
Number Employed 366+ Days with Firm	147	147
Associated Medicaid Clients	319	319
Family Medical/Pregnant Women	21	19
Children's Medical and SCHIP	242	238
New Adult	56	62
Persons with Disabilities	0	0
Other Coverage	0	0
Monthly Medical and MH Expenditures - All Funds	\$75,813	\$76,611
General Fund-Federal	\$49,915	\$51,655
General Fund-State and Other Sources	\$25,898	\$24,956

DATA SOURCES: This report is based on the analysis of Automated Client Eligibility System (ACES) employer name data linked to ProviderOne eligibility data. ACES employer name information does not permit the identification of separately owned franchises operating under the same business name. The employer name information used in this report is self-reported; it is not a required element of the application for public assistance and is not independently verified by DSHS.

166. EMPLOYBRIDGE

Clients and non-clients with dependents with Washington Apple Health coverage, by type of coverage

Associated Washington Apple Health (Medicaid) clients and estimated medical and mental health expenditures PREPARED BY: DSHS Research and Data Analysis Division, October 2021

Employed Medicaid clients and their Medicaid-covered dependents

	January 2021	April 2021
Number of Employed Clients	96	106
Number Employed 0-91 Days with Firm	9	7
Number Employed 92-365 Days with Firm	22	30
Number Employed 366+ Days with Firm	65	69
Associated Medicaid Clients	152	187
Family Medical/Pregnant Women	14	16
Children's Medical and SCHIP	60	75
New Adult	78	95
Persons with Disabilities	0	1
Other Coverage	0	0
Monthly Medical and MH Expenditures - All Funds	\$48,088	\$59,209
General Fund-Federal	\$38,973	\$47,788
General Fund-State and Other Sources	\$9,114	\$11,421

Non-client individuals with dependents with Medicaid coverage

	January 2021	April 2021
Number of Employed Non-Clients	61	48
Number Employed 0-91 Days with Firm	2	1
Number Employed 92-365 Days with Firm	16	12
Number Employed 366+ Days with Firm	43	35
Associated Medicaid Clients	116	78
Family Medical/Pregnant Women	4	2
Children's Medical and SCHIP	105	73
New Adult	7	3
Persons with Disabilities	0	0
Other Coverage	0	0
Monthly Medical and MH Expenditures - All Funds	\$23,858	\$15,508
General Fund-Federal	\$13,625	\$8,658
General Fund-State and Other Sources	\$10,232	\$6,850

TOTAL

	January 2021	April 2021
	·	•
Number of Employed Clients/Non-Clients	157	154
Number Employed 0-91 Days with Firm	11	8
Number Employed 92-365 Days with Firm	38	42
Number Employed 366+ Days with Firm	108	104
Associated Medicaid Clients	268	265
Family Medical/Pregnant Women	18	18
Children's Medical and SCHIP	165	148
New Adult	85	98
Persons with Disabilities	0	1
Other Coverage	0	0
Monthly Medical and MH Expenditures - All Funds	\$71,945	\$74,717
General Fund-Federal	\$52,599	\$56,446
General Fund-State and Other Sources	\$19,346	\$18,272

DATA SOURCES: This report is based on the analysis of Automated Client Eligibility System (ACES) employer name data linked to ProviderOne eligibility data. ACES employer name information does not permit the identification of separately owned franchises operating under the same business name. The employer name information used in this report is self-reported; it is not a required element of the application for public assistance and is not independently verified by DSHS.

167. WHOLE FOODS

Clients and non-clients with dependents with Washington Apple Health coverage, by type of coverage

Associated Washington Apple Health (Medicaid) clients and estimated medical and mental health expenditures PREPARED BY: DSHS Research and Data Analysis Division, October 2021

Employed Medicaid clients and their Medicaid-covered dependents

	January 2021	April 2021
Number of Employed Clients	106	116
Number Employed 0-91 Days with Firm	6	4
Number Employed 92-365 Days with Firm	23	26
Number Employed 366+ Days with Firm	77	86
Associated Medicaid Clients	168	181
Family Medical/Pregnant Women	12	12
Children's Medical and SCHIP	59	64
New Adult	93	102
Persons with Disabilities	2	2
Other Coverage	2	1
Monthly Medical and MH Expenditures - All Funds	\$55,103	\$59,498
General Fund-Federal	\$45,231	\$49,212
General Fund-State and Other Sources	\$9,872	\$10,286

Non-client individuals with dependents with Medicaid coverage

	January 2021	April 2021
Number of Employed Non-Clients	46	42
Number Employed 0-91 Days with Firm	0	0
Number Employed 92-365 Days with Firm	1	1
Number Employed 366+ Days with Firm	45	41
Associated Medicaid Clients	84	76
Family Medical/Pregnant Women	1	1
Children's Medical and SCHIP	77	66
New Adult	6	9
Persons with Disabilities	0	0
Other Coverage	0	0
Monthly Medical and MH Expenditures - All Funds	\$17,024	\$16,188
General Fund-Federal	\$9,963	\$10,118
General Fund-State and Other Sources	\$7,062	\$6,069

TOTAL

	January 2021	April 2021
Number of Employed Clients/Non-Clients	152	158
Number Employed 0-91 Days with Firm	6	4
Number Employed 92-365 Days with Firm	24	27
Number Employed 366+ Days with Firm	122	127
Associated Medicaid Clients	252	257
Family Medical/Pregnant Women	13	13
Children's Medical and SCHIP	136	130
New Adult	99	111
Persons with Disabilities	2	2
Other Coverage	2	1
Monthly Medical and MH Expenditures - All Funds	\$72,127	\$75,686
General Fund-Federal	\$55,194	\$59,330
General Fund-State and Other Sources	\$16,934	\$16,356



168. QUINAULT INDIAN NATION

Clients and non-clients with dependents with Washington Apple Health coverage, by type of coverage Associated Washington Apple Health (Medicaid) clients and estimated medical and mental health expenditures PREPARED BY: DSHS Research and Data Analysis Division, October 2021

Employed Medicaid clients and their Medicaid-covered dependents

	January 2021	April 2021
Number of Employed Clients	69	72
Number Employed 0-91 Days with Firm	1	1
Number Employed 92-365 Days with Firm	5	6
Number Employed 366+ Days with Firm	63	65
Associated Medicaid Clients	191	207
Family Medical/Pregnant Women	17	21
Children's Medical and SCHIP	115	127
New Adult	57	57
Persons with Disabilities	2	2
Other Coverage	0	0
Monthly Medical and MH Expenditures - All Funds	\$52,232	\$56,134
General Fund-Federal	\$37,026	\$38,977
General Fund-State and Other Sources	\$15,206	\$17,157

Non-client individuals with dependents with Medicaid coverage

	January 2021	April 2021
Number of Employed Non-Clients	84	82
Number Employed 0-91 Days with Firm	0	0
Number Employed 92-365 Days with Firm	6	6
Number Employed 366+ Days with Firm	78	76
Associated Medicaid Clients	158	150
Family Medical/Pregnant Women	0	1
Children's Medical and SCHIP	151	140
New Adult	6	8
Persons with Disabilities	1	1
Other Coverage	0	0
Monthly Medical and MH Expenditures - All Funds	\$30,938	\$30,131
General Fund-Federal	\$17,962	\$17,832
General Fund-State and Other Sources	\$12,976	\$12,299

TOTAL

	January 2021	April 2021
Number of Employed Clients/Non-Clients	153	154
Number Employed 0-91 Days with Firm	1	1
Number Employed 92-365 Days with Firm	11	12
Number Employed 366+ Days with Firm	141	141
Associated Medicaid Clients	349	357
Family Medical/Pregnant Women	17	22
Children's Medical and SCHIP	266	267
New Adult	63	65
Persons with Disabilities	3	3
Other Coverage	0	0
Monthly Medical and MH Expenditures - All Funds	\$83,169	\$86,265
General Fund-Federal	\$54,988	\$56,809
General Fund-State and Other Sources	\$28,181	\$29,456

DATA SOURCES: This report is based on the analysis of Automated Client Eligibility System (ACES) employer name data linked to ProviderOne eligibility data. ACES employer name information does not permit the identification of separately owned franchises operating under the same business name. The employer name information used in this report is self-reported; it is not a required element of the application for public assistance and is not independently verified by DSHS.



168. SALVATION ARMY

Clients and non-clients with dependents with Washington Apple Health coverage, by type of coverage

Associated Washington Apple Health (Medicaid) clients and estimated medical and mental health expenditures PREPARED BY: DSHS Research and Data Analysis Division, October 2021

Employed Medicaid clients and their Medicaid-covered dependents

	January 2021	April 2021
Number of Employed Clients	119	125
Number Employed 0-91 Days with Firm	19	15
Number Employed 92-365 Days with Firm	29	38
Number Employed 366+ Days with Firm	71	72
Associated Medicaid Clients	240	254
Family Medical/Pregnant Women	43	42
Children's Medical and SCHIP	112	118
New Adult	82	89
Persons with Disabilities	1	3
Other Coverage	2	2
Monthly Medical and MH Expenditures - All Funds	\$72,837	\$77,773
General Fund-Federal	\$51,993	\$55,801
General Fund-State and Other Sources	\$20,845	\$21,972

Non-client individuals with dependents with Medicaid coverage

	January 2021	April 2021
Number of Employed Non-Clients	29	34
Number Employed 0-91 Days with Firm	0	1
Number Employed 92-365 Days with Firm	0	1
Number Employed 366+ Days with Firm	29	32
Associated Medicaid Clients	42	49
Family Medical/Pregnant Women	0	0
Children's Medical and SCHIP	40	47
New Adult	2	2
Persons with Disabilities	0	0
Other Coverage	0	0
Monthly Medical and MH Expenditures - All Funds	\$8,176	\$9,467
General Fund-Federal	\$4,690	\$5,364
General Fund-State and Other Sources	\$3,485	\$4,104

TOTAL

	January 2021	April 2021
Number of Employed Clients/Non-Clients	148	159
Number Employed 0-91 Days with Firm	19	16
Number Employed 92-365 Days with Firm	29	39
Number Employed 366+ Days with Firm	100	104
Associated Medicaid Clients	282	303
Family Medical/Pregnant Women	43	42
Children's Medical and SCHIP	152	165
New Adult	84	91
Persons with Disabilities	1	3
Other Coverage	2	2
Monthly Medical and MH Expenditures - All Funds	\$81,013	\$87,240
General Fund-Federal	\$56,683	\$61,164
General Fund-State and Other Sources	\$24,330	\$26,076

DATA SOURCES: This report is based on the analysis of Automated Client Eligibility System (ACES) employer name data linked to ProviderOne eligibility data. ACES employer name information does not permit the identification of separately owned franchises operating under the same business name. The employer name information used in this report is self-reported; it is not a required element of the application for public assistance and is not independently verified by DSHS.

170. PETCO

Clients and non-clients with dependents with Washington Apple Health coverage, by type of coverage

Associated Washington Apple Health (Medicaid) clients and estimated medical and mental health expenditures PREPARED BY: DSHS Research and Data Analysis Division, October 2021

Employed Medicaid clients and their Medicaid-covered dependents

	January 2021	April 2021
Number of Employed Clients	110	124
Number Employed 0-91 Days with Firm	7	9
Number Employed 92-365 Days with Firm	12	20
Number Employed 366+ Days with Firm	91	95
Associated Medicaid Clients	205	213
Family Medical/Pregnant Women	20	19
Children's Medical and SCHIP	88	87
New Adult	93	103
Persons with Disabilities	4	4
Other Coverage	0	0
Monthly Medical and MH Expenditures - All Funds	\$64,132	\$68,249
General Fund-Federal	\$49,866	\$53,839
General Fund-State and Other Sources	\$14,265	\$14,410

Non-client individuals with dependents with Medicaid coverage

	January 2021	April 2021
Number of Employed Non-Clients	31	31
Number Employed 0-91 Days with Firm	0	0
Number Employed 92-365 Days with Firm	2	3
Number Employed 366+ Days with Firm	29	28
Associated Medicaid Clients	39	38
Family Medical/Pregnant Women	0	0
Children's Medical and SCHIP	36	35
New Adult	2	2
Persons with Disabilities	1	1
Other Coverage	0	0
Monthly Medical and MH Expenditures - All Funds	\$8,163	\$7,976
General Fund-Federal	\$4,711	\$4,645
General Fund-State and Other Sources	\$3,451	\$3,331

TOTAL

	January 2021	April 2021
Number of Employed Clients/Non-Clients	141	155
Number Employed 0-91 Days with Firm	7	9
Number Employed 92-365 Days with Firm	14	23
Number Employed 366+ Days with Firm	120	123
Associated Medicaid Clients	244	251
Family Medical/Pregnant Women	20	19
Children's Medical and SCHIP	124	122
New Adult	95	105
Persons with Disabilities	5	5
Other Coverage	0	0
Monthly Medical and MH Expenditures - All Funds	\$72,294	\$76,225
General Fund-Federal	\$54,577	\$58,485
General Fund-State and Other Sources	\$17,717	\$17,741

DATA SOURCES: This report is based on the analysis of Automated Client Eligibility System (ACES) employer name data linked to ProviderOne eligibility data. ACES employer name information does not permit the identification of separately owned franchises operating under the same business name. The employer name information used in this report is self-reported; it is not a required element of the application for public assistance and is not independently verified by DSHS.

170. STATE FARM INSURANCE

Clients and non-clients with dependents with Washington Apple Health coverage, by type of coverage Associated Washington Apple Health (Medicaid) clients and estimated medical and mental health expenditures

PREPARED BY: DSHS Research and Data Analysis Division, October 2021

Employed Medicaid clients and their Medicaid-covered dependents

	January 2021	April 2021
Number of Employed Clients	62	67
Number Employed 0-91 Days with Firm	2	1
Number Employed 92-365 Days with Firm	11	11
Number Employed 366+ Days with Firm	49	55
Associated Medicaid Clients	165	176
Family Medical/Pregnant Women	16	17
Children's Medical and SCHIP	89	92
New Adult	58	65
Persons with Disabilities	2	2
Other Coverage	0	0
Monthly Medical and MH Expenditures - All Funds	\$47,771	\$51,537
General Fund-Federal	\$34,987	\$38,210
General Fund-State and Other Sources	\$12,784	\$13,327

Non-client individuals with dependents with Medicaid coverage

	January 2021	April 2021
Number of Employed Non-Clients	83	84
Number Employed 0-91 Days with Firm	0	0
Number Employed 92-365 Days with Firm	0	0
Number Employed 366+ Days with Firm	83	84
Associated Medicaid Clients	141	142
Family Medical/Pregnant Women	2	2
Children's Medical and SCHIP	135	136
New Adult	4	4
Persons with Disabilities	0	0
Other Coverage	0	0
Monthly Medical and MH Expenditures - All Funds	\$27,323	\$27,514
General Fund-Federal	\$15,388	\$15,401
General Fund-State and Other Sources	\$11,935	\$12,113

TOTAL

	January 2021	April 2021
Number of Employed Clients/Non-Clients	145	151
Number Employed 0-91 Days with Firm	2	1
Number Employed 92-365 Days with Firm	11	11
Number Employed 366+ Days with Firm	132	139
Associated Medicaid Clients	306	318
Family Medical/Pregnant Women	18	19
Children's Medical and SCHIP	224	228
New Adult	62	69
Persons with Disabilities	2	2
Other Coverage	0	0
Monthly Medical and MH Expenditures - All Funds	\$75,094	\$79,051
General Fund-Federal	\$50,375	\$53,611
General Fund-State and Other Sources	\$24,719	\$25,440

DATA SOURCES: This report is based on the analysis of Automated Client Eligibility System (ACES) employer name data linked to ProviderOne eligibility data. ACES employer name information does not permit the identification of separately owned franchises operating under the same business name. The employer name information used in this report is self-reported; it is not a required element of the application for public assistance and is not independently verified by DSHS.

172. MATSON FRUIT COMPANY

Clients and non-clients with dependents with Washington Apple Health coverage, by type of coverage Associated Washington Apple Health (Medicaid) clients and estimated medical and mental health expenditures PREPARED BY: DSHS Research and Data Analysis Division, October 2021

Employed Medicaid clients and their Medicaid-covered dependents

	January 2021	April 2021
Number of Employed Clients	61	58
Number Employed 0-91 Days with Firm	2	0
Number Employed 92-365 Days with Firm	14	13
Number Employed 366+ Days with Firm	45	45
Associated Medicaid Clients	109	122
Family Medical/Pregnant Women	4	5
Children's Medical and SCHIP	54	63
New Adult	51	54
Persons with Disabilities	0	0
Other Coverage	0	0
Monthly Medical and MH Expenditures - All Funds	\$32,182	\$35,278
General Fund-Federal	\$25,908	\$28,030
General Fund-State and Other Sources	\$6,275	\$7,248

Non-client individuals with dependents with Medicaid coverage

	January 2021	April 2021
Number of Employed Non-Clients	92	84
Number Employed 0-91 Days with Firm	4	0
Number Employed 92-365 Days with Firm	11	15
Number Employed 366+ Days with Firm	77	69
Associated Medicaid Clients	184	162
Family Medical/Pregnant Women	3	2
Children's Medical and SCHIP	175	154
New Adult	6	6
Persons with Disabilities	0	0
Other Coverage	0	0
Monthly Medical and MH Expenditures - All Funds	\$35,603	\$31,348
General Fund-Federal	\$19,024	\$16,925
General Fund-State and Other Sources	\$16,578	\$14,422

TOTAL

	January 2021	April 2021
Number of Employed Clients/Non-Clients	153	142
Number Employed 0-91 Days with Firm	6	0
Number Employed 92-365 Days with Firm	25	28
Number Employed 366+ Days with Firm	122	114
Associated Medicaid Clients	293	284
Family Medical/Pregnant Women	7	7
Children's Medical and SCHIP	229	217
New Adult	57	60
Persons with Disabilities	0	0
Other Coverage	0	0
Monthly Medical and MH Expenditures - All Funds	\$67,785	\$66,626
General Fund-Federal	\$44,932	\$44,955
General Fund-State and Other Sources	\$22,853	\$21,671

172. MCGEE AIR SERVICES

Clients and non-clients with dependents with Washington Apple Health coverage, by type of coverage

Associated Washington Apple Health (Medicaid) clients and estimated medical and mental health expenditures PREPARED BY: DSHS Research and Data Analysis Division, October 2021

Employed Medicaid clients and their Medicaid-covered dependents

	January 2021	April 2021
Number of Employed Clients	91	100
Number Employed 0-91 Days with Firm	6	14
Number Employed 92-365 Days with Firm	19	24
Number Employed 366+ Days with Firm	66	62
Associated Medicaid Clients	273	281
Family Medical/Pregnant Women	19	28
Children's Medical and SCHIP	162	165
New Adult	89	85
Persons with Disabilities	3	3
Other Coverage	0	0
Monthly Medical and MH Expenditures - All Funds	\$75,615	\$78,365
General Fund-Federal	\$54,843	\$55,452
General Fund-State and Other Sources	\$20,773	\$22,913

Non-client individuals with dependents with Medicaid coverage

	January 2021	April 2021
Number of Employed Non-Clients	50	54
Number Employed 0-91 Days with Firm	0	4
Number Employed 92-365 Days with Firm	7	8
Number Employed 366+ Days with Firm	43	42
Associated Medicaid Clients	103	117
Family Medical/Pregnant Women	4	3
Children's Medical and SCHIP	92	105
New Adult	7	9
Persons with Disabilities	0	0
Other Coverage	0	0
Monthly Medical and MH Expenditures - All Funds	\$21,472	\$24,253
General Fund-Federal	\$12,185	\$13,931
General Fund-State and Other Sources	\$9,286	\$10,321

TOTAL

	January 2021	April 2021
Number of Employed Clients/Non-Clients	141	154
Number Employed 0-91 Days with Firm	6	18
Number Employed 92-365 Days with Firm	26	32
Number Employed 366+ Days with Firm	109	104
Associated Medicaid Clients	376	398
Family Medical/Pregnant Women	23	31
Children's Medical and SCHIP	254	270
New Adult	96	94
Persons with Disabilities	3	3
Other Coverage	0	0
Monthly Medical and MH Expenditures - All Funds	\$97,087	\$102,617
General Fund-Federal	\$67,028	\$69,383
General Fund-State and Other Sources	\$30,059	\$33,234

DATA SOURCES: This report is based on the analysis of Automated Client Eligibility System (ACES) employer name data linked to ProviderOne eligibility data. ACES employer name information does not permit the identification of separately owned franchises operating under the same business name. The employer name information used in this report is self-reported; it is not a required element of the application for public assistance and is not independently verified by DSHS.

174. JR SIMPLOT COMPANY

Clients and non-clients with dependents with Washington Apple Health coverage, by type of coverage

Associated Washington Apple Health (Medicaid) clients and estimated medical and mental health expenditures PREPARED BY: DSHS Research and Data Analysis Division, October 2021

Employed Medicaid clients and their Medicaid-covered dependents

	January 2021	April 2021
Number of Employed Clients	68	66
Number Employed 0-91 Days with Firm	1	1
Number Employed 92-365 Days with Firm	12	9
Number Employed 366+ Days with Firm	55	56
Associated Medicaid Clients	204	192
Family Medical/Pregnant Women	18	17
Children's Medical and SCHIP	119	109
New Adult	66	65
Persons with Disabilities	1	1
Other Coverage	0	0
Monthly Medical and MH Expenditures - All Funds	\$56,619	\$53,951
General Fund-Federal	\$40,942	\$39,417
General Fund-State and Other Sources	\$15,677	\$14,534

Non-client individuals with dependents with Medicaid coverage

	January 2021	April 2021
Number of Employed Non-Clients	76	82
Number Employed 0-91 Days with Firm	0	1
Number Employed 92-365 Days with Firm	4	2
Number Employed 366+ Days with Firm	72	79
Associated Medicaid Clients	170	192
Family Medical/Pregnant Women	1	2
Children's Medical and SCHIP	162	181
New Adult	6	7
Persons with Disabilities	1	2
Other Coverage	0	0
Monthly Medical and MH Expenditures - All Funds	\$33,436	\$38,447
General Fund-Federal	\$18,553	\$21,249
General Fund-State and Other Sources	\$14,884	\$17,199

TOTAL

	January 2021	April 2021
Number of Employed Clients/Non-Clients	144	148
Number Employed 0-91 Days with Firm	1	2
Number Employed 92-365 Days with Firm	16	11
Number Employed 366+ Days with Firm	127	135
Associated Medicaid Clients	374	384
Family Medical/Pregnant Women	19	19
Children's Medical and SCHIP	281	290
New Adult	72	72
Persons with Disabilities	2	3
Other Coverage	0	0
Monthly Medical and MH Expenditures - All Funds	\$90,056	\$92,398
General Fund-Federal	\$59,495	\$60,665
General Fund-State and Other Sources	\$30,561	\$31,733

DATA SOURCES: This report is based on the analysis of Automated Client Eligibility System (ACES) employer name data linked to ProviderOne eligibility data. ACES employer name information does not permit the identification of separately owned franchises operating under the same business name. The employer name information used in this report is self-reported; it is not a required element of the application for public assistance and is not independently verified by DSHS.

175. ELWOOD STAFFING

Clients and non-clients with dependents with Washington Apple Health coverage, by type of coverage

Associated Washington Apple Health (Medicaid) clients and estimated medical and mental health expenditures PREPARED BY: DSHS Research and Data Analysis Division, October 2021

Employed Medicaid clients and their Medicaid-covered dependents

	January 2021	April 2021
Number of Employed Clients	100	119
Number Employed 0-91 Days with Firm	18	18
Number Employed 92-365 Days with Firm	38	48
Number Employed 366+ Days with Firm	44	53
Associated Medicaid Clients	227	271
Family Medical/Pregnant Women	28	38
Children's Medical and SCHIP	118	139
New Adult	78	90
Persons with Disabilities	1	2
Other Coverage	2	2
Monthly Medical and MH Expenditures - All Funds	\$65,990	\$79,595
General Fund-Federal	\$47,748	\$56,847
General Fund-State and Other Sources	\$18,242	\$22,748

Non-client individuals with dependents with Medicaid coverage

	January 2021	April 2021
Number of Employed Non-Clients	37	34
Number Employed 0-91 Days with Firm	3	1
Number Employed 92-365 Days with Firm	13	13
Number Employed 366+ Days with Firm	21	20
Associated Medicaid Clients	73	70
Family Medical/Pregnant Women	2	3
Children's Medical and SCHIP	70	66
New Adult	1	1
Persons with Disabilities	0	0
Other Coverage	0	0
Monthly Medical and MH Expenditures - All Funds	\$14,028	\$13,761
General Fund-Federal	\$7,257	\$7,097
General Fund-State and Other Sources	\$6,771	\$6,663

TOTAL

	January 2021	April 2021
Number of Employed Clients/Non-Clients	137	153
Number Employed 0-91 Days with Firm	21	19
Number Employed 92-365 Days with Firm	51	61
Number Employed 366+ Days with Firm	65	73
Associated Medicaid Clients	300	341
Family Medical/Pregnant Women	30	41
Children's Medical and SCHIP	188	205
New Adult	79	91
Persons with Disabilities	1	2
Other Coverage	2	2
Monthly Medical and MH Expenditures - All Funds	\$80,018	\$93,356
General Fund-Federal	\$55,005	\$63,944
General Fund-State and Other Sources	\$25,013	\$29,411

175. FLYNN RESTAURANT GROUP

Clients and non-clients with dependents with Washington Apple Health coverage, by type of coverage

Associated Washington Apple Health (Medicaid) clients and estimated medical and mental health expenditures PREPARED BY: DSHS Research and Data Analysis Division, October 2021

Employed Medicaid clients and their Medicaid-covered dependents

	January 2021	April 2021
Number of Employed Clients	117	120
Number Employed 0-91 Days with Firm	8	6
Number Employed 92-365 Days with Firm	25	26
Number Employed 366+ Days with Firm	84	88
Associated Medicaid Clients	196	188
Family Medical/Pregnant Women	24	18
Children's Medical and SCHIP	89	84
New Adult	74	75
Persons with Disabilities	9	11
Other Coverage	0	0
Monthly Medical and MH Expenditures - All Funds	\$62,435	\$60,839
General Fund-Federal	\$45,381	\$44,775
General Fund-State and Other Sources	\$17,053	\$16,064

Non-client individuals with dependents with Medicaid coverage

	January 2021	April 2021
Number of Employed Non-Clients	26	27
Number Employed 0-91 Days with Firm	0	1
Number Employed 92-365 Days with Firm	2	1
Number Employed 366+ Days with Firm	24	25
Associated Medicaid Clients	45	50
Family Medical/Pregnant Women	0	0
Children's Medical and SCHIP	44	49
New Adult	0	0
Persons with Disabilities	0	0
Other Coverage	1	1
Monthly Medical and MH Expenditures - All Funds	\$8,425	\$9,302
General Fund-Federal	\$4,289	\$4,699
General Fund-State and Other Sources	\$4,136	\$4,603

TOTAL

	January 2021	April 2021
Number of Employed Clients/Non-Clients	143	147
Number Employed 0-91 Days with Firm	8	7
Number Employed 92-365 Days with Firm	27	27
Number Employed 366+ Days with Firm	108	113
Associated Medicaid Clients	241	238
Family Medical/Pregnant Women	24	18
Children's Medical and SCHIP	133	133
New Adult	74	75
Persons with Disabilities	9	11
Other Coverage	1	1
Monthly Medical and MH Expenditures - All Funds	\$70,860	\$70,141
General Fund-Federal	\$49,671	\$49,474
General Fund-State and Other Sources	\$21,189	\$20,667

DATA SOURCES: This report is based on the analysis of Automated Client Eligibility System (ACES) employer name data linked to ProviderOne eligibility data. ACES employer name information does not permit the identification of separately owned franchises operating under the same business name. The employer name information used in this report is self-reported; it is not a required element of the application for public assistance and is not independently verified by DSHS.

177. EVERGREEN SCHOOL DISTRICT

Clients and non-clients with dependents with Washington Apple Health coverage, by type of coverage

Associated Washington Apple Health (Medicaid) clients and estimated medical and mental health expenditures PREPARED BY: DSHS Research and Data Analysis Division, October 2021

Employed Medicaid clients and their Medicaid-covered dependents

	January 2021	April 2021
Number of Employed Clients	81	87
Number Employed 0-91 Days with Firm	3	5
Number Employed 92-365 Days with Firm	4	5
Number Employed 366+ Days with Firm	74	77
Associated Medicaid Clients	173	184
Family Medical/Pregnant Women	11	13
Children's Medical and SCHIP	88	94
New Adult	74	77
Persons with Disabilities	0	0
Other Coverage	0	0
Monthly Medical and MH Expenditures - All Funds	\$50,404	\$53,552
General Fund-Federal	\$39,366	\$41,514
General Fund-State and Other Sources	\$11,038	\$12,038

Non-client individuals with dependents with Medicaid coverage

	January 2021	April 2021
Number of Employed Non-Clients	61	59
Number Employed 0-91 Days with Firm	2	0
Number Employed 92-365 Days with Firm	1	3
Number Employed 366+ Days with Firm	58	56
Associated Medicaid Clients	92	92
Family Medical/Pregnant Women	1	1
Children's Medical and SCHIP	88	86
New Adult	2	4
Persons with Disabilities	0	0
Other Coverage	1	1
Monthly Medical and MH Expenditures - All Funds	\$17,741	\$18,170
General Fund-Federal	\$9,851	\$10,422
General Fund-State and Other Sources	\$7,889	\$7,749

TOTAL

	January 2021	April 2021
Number of Employed Clients/Non-Clients	142	146
Number Employed 0-91 Days with Firm	5	5
Number Employed 92-365 Days with Firm	5	8
Number Employed 366+ Days with Firm	132	133
Associated Medicaid Clients	265	276
Family Medical/Pregnant Women	12	14
Children's Medical and SCHIP	176	180
New Adult	76	81
Persons with Disabilities	0	0
Other Coverage	1	1
Monthly Medical and MH Expenditures - All Funds	\$68,145	\$71,722
General Fund-Federal	\$49,217	\$51,936
General Fund-State and Other Sources	\$18,928	\$19,786

178. JPMORGAN CHASE & CO

Clients and non-clients with dependents with Washington Apple Health coverage, by type of coverage

Associated Washington Apple Health (Medicaid) clients and estimated medical and mental health expenditures PREPARED BY: DSHS Research and Data Analysis Division, October 2021

Employed Medicaid clients and their Medicaid-covered dependents

	January 2021	April 2021
Number of Employed Clients	64	68
Number Employed 0-91 Days with Firm	0	1
Number Employed 92-365 Days with Firm	3	2
Number Employed 366+ Days with Firm	61	65
Associated Medicaid Clients	155	167
Family Medical/Pregnant Women	15	16
Children's Medical and SCHIP	83	90
New Adult	57	61
Persons with Disabilities	0	0
Other Coverage	0	0
Monthly Medical and MH Expenditures - All Funds	\$44,386	\$47,695
General Fund-Federal	\$33,103	\$35,523
General Fund-State and Other Sources	\$11,283	\$12,172

Non-client individuals with dependents with Medicaid coverage

	January 2021	April 2021
Number of Employed Non-Clients	76	78
Number Employed 0-91 Days with Firm	0	0
Number Employed 92-365 Days with Firm	0	0
Number Employed 366+ Days with Firm	76	78
Associated Medicaid Clients	126	130
Family Medical/Pregnant Women	0	0
Children's Medical and SCHIP	125	128
New Adult	1	2
Persons with Disabilities	0	0
Other Coverage	0	0
Monthly Medical and MH Expenditures - All Funds	\$23,440	\$24,386
General Fund-Federal	\$12,817	\$13,591
General Fund-State and Other Sources	\$10,623	\$10,795

TOTAL

	January 2021	April 2021
Number of Employed Clients/Non-Clients	140	146
Number Employed 0-91 Days with Firm	0	1
Number Employed 92-365 Days with Firm	3	2
Number Employed 366+ Days with Firm	137	143
Associated Medicaid Clients	281	297
Family Medical/Pregnant Women	15	16
Children's Medical and SCHIP	208	218
New Adult	58	63
Persons with Disabilities	0	0
Other Coverage	0	0
Monthly Medical and MH Expenditures - All Funds	\$67,826	\$72,081
General Fund-Federal	\$45,920	\$49,115
General Fund-State and Other Sources	\$21,906	\$22,967

DATA SOURCES: This report is based on the analysis of Automated Client Eligibility System (ACES) employer name data linked to ProviderOne eligibility data. ACES employer name information does not permit the identification of separately owned franchises operating under the same business name. The employer name information used in this report is self-reported; it is not a required element of the application for public assistance and is not independently verified by DSHS.

179. RANDSTAD HOLDING

Clients and non-clients with dependents with Washington Apple Health coverage, by type of coverage

Associated Washington Apple Health (Medicaid) clients and estimated medical and mental health expenditures PREPARED BY: DSHS Research and Data Analysis Division, October 2021

Employed Medicaid clients and their Medicaid-covered dependents

	January 2021	April 2021
Number of Employed Clients	93	110
Number Employed 0-91 Days with Firm	8	15
Number Employed 92-365 Days with Firm	17	26
Number Employed 366+ Days with Firm	68	69
Associated Medicaid Clients	152	191
Family Medical/Pregnant Women	23	25
Children's Medical and SCHIP	59	78
New Adult	69	86
Persons with Disabilities	1	2
Other Coverage	0	0
Monthly Medical and MH Expenditures - All Funds	\$48,832	\$60,425
General Fund-Federal	\$37,623	\$46,673
General Fund-State and Other Sources	\$11,209	\$13,751

Non-client individuals with dependents with Medicaid coverage

	January 2021	April 2021
Number of Employed Non-Clients	38	38
Number Employed 0-91 Days with Firm	2	3
Number Employed 92-365 Days with Firm	0	1
Number Employed 366+ Days with Firm	36	34
Associated Medicaid Clients	57	60
Family Medical/Pregnant Women	0	0
Children's Medical and SCHIP	53	55
New Adult	3	4
Persons with Disabilities	0	0
Other Coverage	1	1
Monthly Medical and MH Expenditures - All Funds	\$11,270	\$12,037
General Fund-Federal	\$6,506	\$7,108
General Fund-State and Other Sources	\$4,765	\$4,929

TOTAL

	January 2021	April 2021
Number of Employed Clients/Non-Clients	131	148
Number Employed 0-91 Days with Firm	10	18
Number Employed 92-365 Days with Firm	17	27
Number Employed 366+ Days with Firm	104	103
Associated Medicaid Clients	209	251
Family Medical/Pregnant Women	23	25
Children's Medical and SCHIP	112	133
New Adult	72	90
Persons with Disabilities	1	2
Other Coverage	1	1
Monthly Medical and MH Expenditures - All Funds	\$60,102	\$72,461
General Fund-Federal	\$44,128	\$53,781
General Fund-State and Other Sources	\$15,973	\$18,680

DATA SOURCES: This report is based on the analysis of Automated Client Eligibility System (ACES) employer name data linked to ProviderOne eligibility data. ACES employer name information does not permit the identification of separately owned franchises operating under the same business name. The employer name information used in this report is self-reported; it is not a required element of the application for public assistance and is not independently verified by DSHS.

180. ADVANTAGE SALES

Clients and non-clients with dependents with Washington Apple Health coverage, by type of coverage

Associated Washington Apple Health (Medicaid) clients and estimated medical and mental health expenditures PREPARED BY: DSHS Research and Data Analysis Division, October 2021

Employed Medicaid clients and their Medicaid-covered dependents

	January 2021	April 2021
Number of Employed Clients	129	128
Number Employed 0-91 Days with Firm	5	2
Number Employed 92-365 Days with Firm	36	27
Number Employed 366+ Days with Firm	88	99
Associated Medicaid Clients	156	158
Family Medical/Pregnant Women	8	8
Children's Medical and SCHIP	27	26
New Adult	108	110
Persons with Disabilities	9	10
Other Coverage	4	4
Monthly Medical and MH Expenditures - All Funds	\$58,085	\$59,426
General Fund-Federal	\$49,472	\$50,525
General Fund-State and Other Sources	\$8,613	\$8,900

Non-client individuals with dependents with Medicaid coverage

	January 2021	April 2021
Number of Employed Non-Clients	12	9
Number Employed 0-91 Days with Firm	0	0
Number Employed 92-365 Days with Firm	1	0
Number Employed 366+ Days with Firm	11	9
Associated Medicaid Clients	15	11
Family Medical/Pregnant Women	0	0
Children's Medical and SCHIP	12	9
New Adult	3	2
Persons with Disabilities	0	0
Other Coverage	0	0
Monthly Medical and MH Expenditures - All Funds	\$3,412	\$2,459
General Fund-Federal	\$2,308	\$1,640
General Fund-State and Other Sources	\$1,104	\$819

TOTAL

	January 2021	April 2021
Number of Employed Clients/Non-Clients	141	137
Number Employed 0-91 Days with Firm	5	2
Number Employed 92-365 Days with Firm	37	27
Number Employed 366+ Days with Firm	99	108
Associated Medicaid Clients	171	169
Family Medical/Pregnant Women	8	8
Children's Medical and SCHIP	39	35
New Adult	111	112
Persons with Disabilities	9	10
Other Coverage	4	4
Monthly Medical and MH Expenditures - All Funds	\$61,497	\$61,885
General Fund-Federal	\$51,780	\$52,165
General Fund-State and Other Sources	\$9,717	\$9,719

DATA SOURCES: This report is based on the analysis of Automated Client Eligibility System (ACES) employer name data linked to ProviderOne eligibility data. ACES employer name information does not permit the identification of separately owned franchises operating under the same business name. The employer name information used in this report is self-reported; it is not a required element of the application for public assistance and is not independently verified by DSHS.

181. LES SCHWAB

Clients and non-clients with dependents with Washington Apple Health coverage, by type of coverage

Associated Washington Apple Health (Medicaid) clients and estimated medical and mental health expenditures PREPARED BY: DSHS Research and Data Analysis Division, October 2021

Employed Medicaid clients and their Medicaid-covered dependents

	January 2021	April 2021
Number of Employed Clients	68	63
Number Employed 0-91 Days with Firm	3	1
Number Employed 92-365 Days with Firm	22	18
Number Employed 366+ Days with Firm	43	44
Associated Medicaid Clients	144	128
Family Medical/Pregnant Women	19	15
Children's Medical and SCHIP	68	59
New Adult	56	54
Persons with Disabilities	1	0
Other Coverage	0	0
Monthly Medical and MH Expenditures - All Funds	\$43,625	\$38,752
General Fund-Federal	\$32,559	\$29,739
General Fund-State and Other Sources	\$11,066	\$9,013

Non-client individuals with dependents with Medicaid coverage

	January 2021	April 2021
Number of Employed Non-Clients	75	70
Number Employed 0-91 Days with Firm	0	0
Number Employed 92-365 Days with Firm	4	2
Number Employed 366+ Days with Firm	71	68
Associated Medicaid Clients	189	175
Family Medical/Pregnant Women	8	7
Children's Medical and SCHIP	173	160
New Adult	7	7
Persons with Disabilities	1	1
Other Coverage	0	0
Monthly Medical and MH Expenditures - All Funds	\$38,819	\$36,003
General Fund-Federal	\$21,381	\$19,863
General Fund-State and Other Sources	\$17,439	\$16,140

TOTAL

	January 2021	April 2021
Number of Employed Clients/Non-Clients	143	133
Number Employed 0-91 Days with Firm	3	1
Number Employed 92-365 Days with Firm	26	20
Number Employed 366+ Days with Firm	114	112
Associated Medicaid Clients	333	303
Family Medical/Pregnant Women	27	22
Children's Medical and SCHIP	241	219
New Adult	63	61
Persons with Disabilities	2	1
Other Coverage	0	0
Monthly Medical and MH Expenditures - All Funds	\$82,445	\$74,755
General Fund-Federal	\$53,939	\$49,602
General Fund-State and Other Sources	\$28,505	\$25,153



181. LUMMI NATION

Clients and non-clients with dependents with Washington Apple Health coverage, by type of coverage

Associated Washington Apple Health (Medicaid) clients and estimated medical and mental health expenditures PREPARED BY: DSHS Research and Data Analysis Division, October 2021

Employed Medicaid clients and their Medicaid-covered dependents

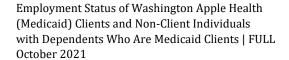
	January 2021	April 2021
Number of Employed Clients	69	75
Number Employed 0-91 Days with Firm	2	1
Number Employed 92-365 Days with Firm	8	10
Number Employed 366+ Days with Firm	59	64
Associated Medicaid Clients	160	178
Family Medical/Pregnant Women	22	24
Children's Medical and SCHIP	80	90
New Adult	56	62
Persons with Disabilities	2	2
Other Coverage	0	0
Monthly Medical and MH Expenditures - All Funds	\$47,836	\$52,919
General Fund-Federal	\$34,637	\$38,327
General Fund-State and Other Sources	\$13,199	\$14,592

Non-client individuals with dependents with Medicaid coverage

	January 2021	April 2021
Number of Employed Non-Clients	66	66
Number Employed 0-91 Days with Firm	0	0
Number Employed 92-365 Days with Firm	5	3
Number Employed 366+ Days with Firm	61	63
Associated Medicaid Clients	114	113
Family Medical/Pregnant Women	0	1
Children's Medical and SCHIP	106	102
New Adult	8	9
Persons with Disabilities	0	1
Other Coverage	0	0
Monthly Medical and MH Expenditures - All Funds	\$22,701	\$23,511
General Fund-Federal	\$13,347	\$13,916
General Fund-State and Other Sources	\$9,354	\$9,595

TOTAL

	January 2021	April 2021
Number of Employed Clients/Non-Clients	135	141
Number Employed 0-91 Days with Firm	2	1
Number Employed 92-365 Days with Firm	13	13
Number Employed 366+ Days with Firm	120	127
Associated Medicaid Clients	274	291
Family Medical/Pregnant Women	22	25
Children's Medical and SCHIP	186	192
New Adult	64	71
Persons with Disabilities	2	3
Other Coverage	0	0
Monthly Medical and MH Expenditures - All Funds	\$70,537	\$76,430
General Fund-Federal	\$47,984	\$52,243
General Fund-State and Other Sources	\$22,553	\$24,187



183. STAFF MARK

Clients and non-clients with dependents with Washington Apple Health coverage, by type of coverage

Associated Washington Apple Health (Medicaid) clients and estimated medical and mental health expenditures PREPARED BY: DSHS Research and Data Analysis Division, October 2021

Employed Medicaid clients and their Medicaid-covered dependents

	January 2021	April 2021
Number of Employed Clients	108	119
Number Employed 0-91 Days with Firm	11	15
Number Employed 92-365 Days with Firm	20	27
Number Employed 366+ Days with Firm	77	77
Associated Medicaid Clients	182	189
Family Medical/Pregnant Women	24	23
Children's Medical and SCHIP	72	71
New Adult	82	91
Persons with Disabilities	4	4
Other Coverage	0	0
Monthly Medical and MH Expenditures - All Funds	\$59,024	\$62,007
General Fund-Federal	\$45,207	\$48,421
General Fund-State and Other Sources	\$13,817	\$13,586

Non-client individuals with dependents with Medicaid coverage

	January 2021	April 2021
Number of Employed Non-Clients	23	25
Number Employed 0-91 Days with Firm	0	1
Number Employed 92-365 Days with Firm	4	4
Number Employed 366+ Days with Firm	19	20
Associated Medicaid Clients	34	38
Family Medical/Pregnant Women	0	0
Children's Medical and SCHIP	32	36
New Adult	2	2
Persons with Disabilities	0	0
Other Coverage	0	0
Monthly Medical and MH Expenditures - All Funds	\$6,704	\$7,444
General Fund-Federal	\$3,845	\$4,214
General Fund-State and Other Sources	\$2,860	\$3,229

TOTAL

	January 2021	April 2021
	January 2021	April 2021
Number of Employed Clients/Non-Clients	131	144
Number Employed 0-91 Days with Firm	11	16
Number Employed 92-365 Days with Firm	24	31
Number Employed 366+ Days with Firm	96	97
Associated Medicaid Clients	216	227
Family Medical/Pregnant Women	24	23
Children's Medical and SCHIP	104	107
New Adult	84	93
Persons with Disabilities	4	4
Other Coverage	0	0
Monthly Medical and MH Expenditures - All Funds	\$65,728	\$69,450
General Fund-Federal	\$49,052	\$52,636
General Fund-State and Other Sources	\$16,676	\$16,815

DATA SOURCES: This report is based on the analysis of Automated Client Eligibility System (ACES) employer name data linked to ProviderOne eligibility data. ACES employer name information does not permit the identification of separately owned franchises operating under the same business name. The employer name information used in this report is self-reported; it is not a required element of the application for public assistance and is not independently verified by DSHS.

184. PETSMART

Clients and non-clients with dependents with Washington Apple Health coverage, by type of coverage

Associated Washington Apple Health (Medicaid) clients and estimated medical and mental health expenditures PREPARED BY: DSHS Research and Data Analysis Division, October 2021

Employed Medicaid clients and their Medicaid-covered dependents

	January 2021	April 2021
Number of Employed Clients	110	111
Number Employed 0-91 Days with Firm	4	3
Number Employed 92-365 Days with Firm	11	19
Number Employed 366+ Days with Firm	95	89
Associated Medicaid Clients	157	158
Family Medical/Pregnant Women	18	17
Children's Medical and SCHIP	46	49
New Adult	88	87
Persons with Disabilities	5	5
Other Coverage	0	0
Monthly Medical and MH Expenditures - All Funds	\$54,261	\$53,990
General Fund-Federal	\$43,974	\$43,730
General Fund-State and Other Sources	\$10,287	\$10,261

Non-client individuals with dependents with Medicaid coverage

	January 2021	April 2021
Number of Employed Non-Clients	27	26
Number Employed 0-91 Days with Firm	0	0
Number Employed 92-365 Days with Firm	0	0
Number Employed 366+ Days with Firm	27	26
Associated Medicaid Clients	32	33
Family Medical/Pregnant Women	0	0
Children's Medical and SCHIP	31	32
New Adult	0	0
Persons with Disabilities	1	1
Other Coverage	0	0
Monthly Medical and MH Expenditures - All Funds	\$6,446	\$6,635
General Fund-Federal	\$3,388	\$3,427
General Fund-State and Other Sources	\$3,059	\$3,208

TOTAL

	January 2021	April 2021
Number of Employed Clients/Non-Clients	137	137
Number Employed 0-91 Days with Firm	4	3
Number Employed 92-365 Days with Firm	11	19
Number Employed 366+ Days with Firm	122	115
Associated Medicaid Clients	189	191
Family Medical/Pregnant Women	18	17
Children's Medical and SCHIP	77	81
New Adult	88	87
Persons with Disabilities	6	6
Other Coverage	0	0
Monthly Medical and MH Expenditures - All Funds	\$60,708	\$60,625
General Fund-Federal	\$47,362	\$47,157
General Fund-State and Other Sources	\$13,346	\$13,468

DATA SOURCES: This report is based on the analysis of Automated Client Eligibility System (ACES) employer name data linked to ProviderOne eligibility data. ACES employer name information does not permit the identification of separately owned franchises operating under the same business name. The employer name information used in this report is self-reported; it is not a required element of the application for public assistance and is not independently verified by DSHS.

185. BETHEL SCHOOL DISTRICT

Clients and non-clients with dependents with Washington Apple Health coverage, by type of coverage

Associated Washington Apple Health (Medicaid) clients and estimated medical and mental health expenditures PREPARED BY: DSHS Research and Data Analysis Division, October 2021

Employed Medicaid clients and their Medicaid-covered dependents

	January 2021	April 2021
Number of Employed Clients	76	83
Number Employed 0-91 Days with Firm	0	1
Number Employed 92-365 Days with Firm	4	4
Number Employed 366+ Days with Firm	72	78
Associated Medicaid Clients	219	233
Family Medical/Pregnant Women	9	11
Children's Medical and SCHIP	125	131
New Adult	84	89
Persons with Disabilities	1	2
Other Coverage	0	0
Monthly Medical and MH Expenditures - All Funds	\$61,116	\$65,238
General Fund-Federal	\$46,636	\$49,654
General Fund-State and Other Sources	\$14,480	\$15,584

Non-client individuals with dependents with Medicaid coverage

	January 2021	April 2021
Number of Employed Non-Clients	59	55
Number Employed 0-91 Days with Firm	0	0
Number Employed 92-365 Days with Firm	0	0
Number Employed 366+ Days with Firm	59	55
Associated Medicaid Clients	87	86
Family Medical/Pregnant Women	1	1
Children's Medical and SCHIP	80	79
New Adult	4	4
Persons with Disabilities	2	2
Other Coverage	0	0
Monthly Medical and MH Expenditures - All Funds	\$17,944	\$17,761
General Fund-Federal	\$10,424	\$10,305
General Fund-State and Other Sources	\$7,520	\$7,456

TOTAL

	January 2021	April 2021
Number of Employed Clients/Non-Clients	135	138
Number Employed 0-91 Days with Firm	0	1
Number Employed 92-365 Days with Firm	4	4
Number Employed 366+ Days with Firm	131	133
Associated Medicaid Clients	306	319
Family Medical/Pregnant Women	10	12
Children's Medical and SCHIP	205	210
New Adult	88	93
Persons with Disabilities	3	4
Other Coverage	0	0
Monthly Medical and MH Expenditures - All Funds	\$79,060	\$82,999
General Fund-Federal	\$57,060	\$59,959
General Fund-State and Other Sources	\$22,000	\$23,040

DATA SOURCES: This report is based on the analysis of Automated Client Eligibility System (ACES) employer name data linked to ProviderOne eligibility data. ACES employer name information does not permit the identification of separately owned franchises operating under the same business name. The employer name information used in this report is self-reported; it is not a required element of the application for public assistance and is not independently verified by DSHS.

185. KELLERMEYER BERGENSONS SERVICES

Clients and non-clients with dependents with Washington Apple Health coverage, by type of coverage Associated Washington Apple Health (Medicaid) clients and estimated medical and mental health expenditures PREPARED BY: DSHS Research and Data Analysis Division, October 2021

Employed Medicaid clients and their Medicaid-covered dependents

	January 2021	April 2021
Number of Employed Clients	75	84
Number Employed 0-91 Days with Firm	9	4
Number Employed 92-365 Days with Firm	33	40
Number Employed 366+ Days with Firm	33	40
Associated Medicaid Clients	177	185
Family Medical/Pregnant Women	21	30
Children's Medical and SCHIP	97	97
New Adult	58	56
Persons with Disabilities	0	0
Other Coverage	1	2
Monthly Medical and MH Expenditures - All Funds	\$50,147	\$53,405
General Fund-Federal	\$35,995	\$37,188
General Fund-State and Other Sources	\$14,151	\$16,216

Non-client individuals with dependents with Medicaid coverage

	January 2021	April 2021
Number of Employed Non-Clients	55	59
Number Employed 0-91 Days with Firm	2	1
Number Employed 92-365 Days with Firm	10	15
Number Employed 366+ Days with Firm	43	43
Associated Medicaid Clients	86	94
Family Medical/Pregnant Women	1	1
Children's Medical and SCHIP	83	89
New Adult	2	4
Persons with Disabilities	0	0
Other Coverage	0	0
Monthly Medical and MH Expenditures - All Funds	\$16,192	\$18,008
General Fund-Federal	\$8,114	\$9,293
General Fund-State and Other Sources	\$8,078	\$8,715

TOTAL

	January 2021	April 2021
Number of Employed Clients/Non-Clients	130	143
Number Employed 0-91 Days with Firm	11	5
Number Employed 92-365 Days with Firm	43	55
Number Employed 366+ Days with Firm	76	83
Associated Medicaid Clients	263	279
Family Medical/Pregnant Women	22	31
Children's Medical and SCHIP	180	186
New Adult	60	60
Persons with Disabilities	0	0
Other Coverage	1	2
Monthly Medical and MH Expenditures - All Funds	\$66,339	\$71,413
General Fund-Federal	\$44,109	\$46,482
General Fund-State and Other Sources	\$22,229	\$24,931



187. ZIP'S DRIVE IN

Clients and non-clients with dependents with Washington Apple Health coverage, by type of coverage

Associated Washington Apple Health (Medicaid) clients and estimated medical and mental health expenditures PREPARED BY: DSHS Research and Data Analysis Division, October 2021

Employed Medicaid clients and their Medicaid-covered dependents


	January 2021	April 2021
Number of Employed Clients	108	113
Number Employed 0-91 Days with Firm	2	7
Number Employed 92-365 Days with Firm	27	33
Number Employed 366+ Days with Firm	79	73
Associated Medicaid Clients	156	144
Family Medical/Pregnant Women	17	13
Children's Medical and SCHIP	60	50
New Adult	76	79
Persons with Disabilities	3	2
Other Coverage	0	0
Monthly Medical and MH Expenditures - All Funds	\$50,734	\$47,858
General Fund-Federal	\$39,969	\$39,050
General Fund-State and Other Sources	\$10,765	\$8,808

Non-client individuals with dependents with Medicaid coverage

	January 2021	April 2021
Number of Employed Non-Clients	26	25
Number Employed 0-91 Days with Firm	0	0
Number Employed 92-365 Days with Firm	2	1
Number Employed 366+ Days with Firm	24	24
Associated Medicaid Clients	35	34
Family Medical/Pregnant Women	0	0
Children's Medical and SCHIP	33	32
New Adult	2	2
Persons with Disabilities	0	0
Other Coverage	0	0
Monthly Medical and MH Expenditures - All Funds	\$6,880	\$6,695
General Fund-Federal	\$4,070	\$3,977
General Fund-State and Other Sources	\$2,810	\$2,718

TOTAL

	January 2021	April 2021
Number of Employed Clients/Non-Clients	134	138
Number Employed 0-91 Days with Firm	2	7
Number Employed 92-365 Days with Firm	29	34
Number Employed 366+ Days with Firm	103	97
Associated Medicaid Clients	191	178
Family Medical/Pregnant Women	17	13
Children's Medical and SCHIP	93	82
New Adult	78	81
Persons with Disabilities	3	2
Other Coverage	0	0
Monthly Medical and MH Expenditures - All Funds	\$57,614	\$54,553
General Fund-Federal	\$44,038	\$43,027
General Fund-State and Other Sources	\$13,575	\$11,526



188. CONDUENT INC

Clients and non-clients with dependents with Washington Apple Health coverage, by type of coverage

Associated Washington Apple Health (Medicaid) clients and estimated medical and mental health expenditures PREPARED BY: DSHS Research and Data Analysis Division, October 2021

Employed Medicaid clients and their Medicaid-covered dependents

	January 2021	April 2021
Number of Employed Clients	89	91
Number Employed 0-91 Days with Firm	1	0
Number Employed 92-365 Days with Firm	2	2
Number Employed 366+ Days with Firm	86	89
Associated Medicaid Clients	155	151
Family Medical/Pregnant Women	20	15
Children's Medical and SCHIP	58	55
New Adult	77	81
Persons with Disabilities	0	0
Other Coverage	0	0
Monthly Medical and MH Expenditures - All Funds	\$49,846	\$48,779
General Fund-Federal	\$39,661	\$39,921
General Fund-State and Other Sources	\$10,185	\$8,858

Non-client individuals with dependents with Medicaid coverage

	January 2021	April 2021
Number of Employed Non-Clients	45	44
Number Employed 0-91 Days with Firm	1	1
Number Employed 92-365 Days with Firm	0	0
Number Employed 366+ Days with Firm	44	43
Associated Medicaid Clients	61	60
Family Medical/Pregnant Women	1	1
Children's Medical and SCHIP	58	58
New Adult	2	1
Persons with Disabilities	0	0
Other Coverage	0	0
Monthly Medical and MH Expenditures - All Funds	\$11,910	\$11,510
General Fund-Federal	\$6,750	\$6,385
General Fund-State and Other Sources	\$5,161	\$5,124

TOTAL

	January 2021	April 2021
Number of Employed Clients/Non-Clients	134	135
Number Employed 0-91 Days with Firm	2	1
Number Employed 92-365 Days with Firm	2	2
Number Employed 366+ Days with Firm	130	132
Associated Medicaid Clients	216	211
Family Medical/Pregnant Women	21	16
Children's Medical and SCHIP	116	113
New Adult	79	82
Persons with Disabilities	0	0
Other Coverage	0	0
Monthly Medical and MH Expenditures - All Funds	\$61,756	\$60,289
General Fund-Federal	\$46,411	\$46,306
General Fund-State and Other Sources	\$15,345	\$13,983

DATA SOURCES: This report is based on the analysis of Automated Client Eligibility System (ACES) employer name data linked to ProviderOne eligibility data. ACES employer name information does not permit the identification of separately owned franchises operating under the same business name. The employer name information used in this report is self-reported; it is not a required element of the application for public assistance and is not independently verified by DSHS.

188. VISITING ANGELS

Clients and non-clients with dependents with Washington Apple Health coverage, by type of coverage

Associated Washington Apple Health (Medicaid) clients and estimated medical and mental health expenditures PREPARED BY: DSHS Research and Data Analysis Division, October 2021

Employed Medicaid clients and their Medicaid-covered dependents

	January 2021	April 2021
Number of Employed Clients	100	102
Number Employed 0-91 Days with Firm	5	8
Number Employed 92-365 Days with Firm	23	20
Number Employed 366+ Days with Firm	72	74
Associated Medicaid Clients	187	192
Family Medical/Pregnant Women	13	15
Children's Medical and SCHIP	83	87
New Adult	88	85
Persons with Disabilities	1	2
Other Coverage	2	3
Monthly Medical and MH Expenditures - All Funds	\$57,238	\$58,690
General Fund-Federal	\$45,342	\$45,426
General Fund-State and Other Sources	\$11,896	\$13,264

Non-client individuals with dependents with Medicaid coverage

	January 2021	April 2021
Number of Employed Non-Clients	35	32
Number Employed 0-91 Days with Firm	3	1
Number Employed 92-365 Days with Firm	3	4
Number Employed 366+ Days with Firm	29	27
Associated Medicaid Clients	46	43
Family Medical/Pregnant Women	0	0
Children's Medical and SCHIP	44	42
New Adult	2	1
Persons with Disabilities	0	0
Other Coverage	0	0
Monthly Medical and MH Expenditures - All Funds	\$8,920	\$8,146
General Fund-Federal	\$4,980	\$4,484
General Fund-State and Other Sources	\$3,940	\$3,662

TOTAL

	January 2021	April 2021
Number of Employed Clients/Non-Clients	135	134
Number Employed 0-91 Days with Firm	8	9
Number Employed 92-365 Days with Firm	26	24
Number Employed 366+ Days with Firm	101	101
Associated Medicaid Clients	233	235
Family Medical/Pregnant Women	13	15
Children's Medical and SCHIP	127	129
New Adult	90	86
Persons with Disabilities	1	2
Other Coverage	2	3
Monthly Medical and MH Expenditures - All Funds	\$66,158	\$66,836
General Fund-Federal	\$50,322	\$49,910
General Fund-State and Other Sources	\$15,836	\$16,926

DATA SOURCES: This report is based on the analysis of Automated Client Eligibility System (ACES) employer name data linked to ProviderOne eligibility data. ACES employer name information does not permit the identification of separately owned franchises operating under the same business name. The employer name information used in this report is self-reported; it is not a required element of the application for public assistance and is not independently verified by DSHS.

190. STAR PROTECTION AGENCY

Clients and non-clients with dependents with Washington Apple Health coverage, by type of coverage Associated Washington Apple Health (Medicaid) clients and estimated medical and mental health expenditures

PREPARED BY: DSHS Research and Data Analysis Division, October 2021

Employed Medicaid clients and their Medicaid-covered dependents

	January 2021	April 2021
Number of Employed Clients	108	105
Number Employed 0-91 Days with Firm	4	4
Number Employed 92-365 Days with Firm	30	32
Number Employed 366+ Days with Firm	74	69
Associated Medicaid Clients	384	373
Family Medical/Pregnant Women	60	48
Children's Medical and SCHIP	212	208
New Adult	110	116
Persons with Disabilities	2	1
Other Coverage	0	0
Monthly Medical and MH Expenditures - All Funds	\$109,767	\$105,639
General Fund-Federal	\$75,938	\$75,022
General Fund-State and Other Sources	\$33,829	\$30,616

Non-client individuals with dependents with Medicaid coverage

	January 2021	April 2021
Number of Employed Non-Clients	28	27
Number Employed 0-91 Days with Firm	1	1
Number Employed 92-365 Days with Firm	1	1
Number Employed 366+ Days with Firm	26	25
Associated Medicaid Clients	61	58
Family Medical/Pregnant Women	1	1
Children's Medical and SCHIP	54	52
New Adult	6	5
Persons with Disabilities	0	0
Other Coverage	0	0
Monthly Medical and MH Expenditures - All Funds	\$12,772	\$12,005
General Fund-Federal	\$7,864	\$7,262
General Fund-State and Other Sources	\$4,908	\$4,744

TOTAL

	January 2021	April 2021
Number of Employed Clients/Non-Clients	136	132
Number Employed 0-91 Days with Firm	5	5
Number Employed 92-365 Days with Firm	31	33
Number Employed 366+ Days with Firm	100	94
Associated Medicaid Clients	445	431
Family Medical/Pregnant Women	61	49
Children's Medical and SCHIP	266	260
New Adult	116	121
Persons with Disabilities	2	1
Other Coverage	0	0
Monthly Medical and MH Expenditures - All Funds	\$122,538	\$117,644
General Fund-Federal	\$83,801	\$82,284
General Fund-State and Other Sources	\$38,737	\$35,360

DATA SOURCES: This report is based on the analysis of Automated Client Eligibility System (ACES) employer name data linked to ProviderOne eligibility data. ACES employer name information does not permit the identification of separately owned franchises operating under the same business name. The employer name information used in this report is self-reported; it is not a required element of the application for public assistance and is not independently verified by DSHS.

191. KENT SCHOOL DISTRICT

Clients and non-clients with dependents with Washington Apple Health coverage, by type of coverage

Associated Washington Apple Health (Medicaid) clients and estimated medical and mental health expenditures PREPARED BY: DSHS Research and Data Analysis Division, October 2021

Employed Medicaid clients and their Medicaid-covered dependents

	January 2021	April 2021
Number of Employed Clients	65	70
Number Employed 0-91 Days with Firm	1	2
Number Employed 92-365 Days with Firm	8	4
Number Employed 366+ Days with Firm	56	64
Associated Medicaid Clients	150	165
Family Medical/Pregnant Women	16	17
Children's Medical and SCHIP	77	84
New Adult	56	63
Persons with Disabilities	1	1
Other Coverage	0	0
Monthly Medical and MH Expenditures - All Funds	\$44,027	\$48,533
General Fund-Federal	\$32,732	\$36,325
General Fund-State and Other Sources	\$11,295	\$12,208

Non-client individuals with dependents with Medicaid coverage

	January 2021	April 2021
Number of Employed Non-Clients	64	66
Number Employed 0-91 Days with Firm	0	0
Number Employed 92-365 Days with Firm	1	2
Number Employed 366+ Days with Firm	63	64
Associated Medicaid Clients	94	100
Family Medical/Pregnant Women	0	0
Children's Medical and SCHIP	92	98
New Adult	2	2
Persons with Disabilities	0	0
Other Coverage	0	0
Monthly Medical and MH Expenditures - All Funds	\$17,695	\$18,794
General Fund-Federal	\$10,080	\$10,767
General Fund-State and Other Sources	\$7,615	\$8,027

TOTAL

	January 2021	April 2021
Number of Employed Clients/Non-Clients	129	136
Number Employed 0-91 Days with Firm	1	2
Number Employed 92-365 Days with Firm	9	6
Number Employed 366+ Days with Firm	119	128
Associated Medicaid Clients	244	265
Family Medical/Pregnant Women	16	17
Children's Medical and SCHIP	169	182
New Adult	58	65
Persons with Disabilities	1	1
Other Coverage	0	0
Monthly Medical and MH Expenditures - All Funds	\$61,722	\$67,328
General Fund-Federal	\$42,812	\$47,092
General Fund-State and Other Sources	\$18,910	\$20,235

DATA SOURCES: This report is based on the analysis of Automated Client Eligibility System (ACES) employer name data linked to ProviderOne eligibility data. ACES employer name information does not permit the identification of separately owned franchises operating under the same business name. The employer name information used in this report is self-reported; it is not a required element of the application for public assistance and is not independently verified by DSHS.

192. ALLAN BROTHERS

Clients and non-clients with dependents with Washington Apple Health coverage, by type of coverage

Associated Washington Apple Health (Medicaid) clients and estimated medical and mental health expenditures PREPARED BY: DSHS Research and Data Analysis Division, October 2021

Employed Medicaid clients and their Medicaid-covered dependents

	January 2021	April 2021
Number of Employed Clients	58	62
Number Employed 0-91 Days with Firm	9	8
Number Employed 92-365 Days with Firm	14	14
Number Employed 366+ Days with Firm	35	40
Associated Medicaid Clients	109	118
Family Medical/Pregnant Women	5	6
Children's Medical and SCHIP	56	60
New Adult	48	51
Persons with Disabilities	0	0
Other Coverage	0	1
Monthly Medical and MH Expenditures - All Funds	\$31,596	\$34,291
General Fund-Federal	\$24,985	\$26,839
General Fund-State and Other Sources	\$6,610	\$7,452

Non-client individuals with dependents with Medicaid coverage

	January 2021	April 2021
Number of Employed Non-Clients	71	73
Number Employed 0-91 Days with Firm	0	3
Number Employed 92-365 Days with Firm	3	3
Number Employed 366+ Days with Firm	68	67
Associated Medicaid Clients	127	132
Family Medical/Pregnant Women	2	2
Children's Medical and SCHIP	119	124
New Adult	6	6
Persons with Disabilities	0	0
Other Coverage	0	0
Monthly Medical and MH Expenditures - All Funds	\$25,009	\$25,884
General Fund-Federal	\$14,006	\$14,442
General Fund-State and Other Sources	\$11,003	\$11,442

TOTAL

	January 2021	April 2021
Number of Employed Clients/Non-Clients	129	135
Number Employed 0-91 Days with Firm	9	11
Number Employed 92-365 Days with Firm	17	17
Number Employed 366+ Days with Firm	103	107
Associated Medicaid Clients	236	250
Family Medical/Pregnant Women	7	8
Children's Medical and SCHIP	175	184
New Adult	54	57
Persons with Disabilities	0	0
Other Coverage	0	1
Monthly Medical and MH Expenditures - All Funds	\$56,605	\$60,175
General Fund-Federal	\$38,991	\$41,282
General Fund-State and Other Sources	\$17,614	\$18,893

DATA SOURCES: This report is based on the analysis of Automated Client Eligibility System (ACES) employer name data linked to ProviderOne eligibility data. ACES employer name information does not permit the identification of separately owned franchises operating under the same business name. The employer name information used in this report is self-reported; it is not a required element of the application for public assistance and is not independently verified by DSHS.

192. OFFICE DEPOT

Clients and non-clients with dependents with Washington Apple Health coverage, by type of coverage

Associated Washington Apple Health (Medicaid) clients and estimated medical and mental health expenditures PREPARED BY: DSHS Research and Data Analysis Division, October 2021

Employed Medicaid clients and their Medicaid-covered dependents

	January 2021	April 2021
Number of Employed Clients	101	101
Number Employed 0-91 Days with Firm	0	5
Number Employed 92-365 Days with Firm	10	3
Number Employed 366+ Days with Firm	91	93
Associated Medicaid Clients	168	170
Family Medical/Pregnant Women	13	12
Children's Medical and SCHIP	63	65
New Adult	89	91
Persons with Disabilities	3	2
Other Coverage	0	0
Monthly Medical and MH Expenditures - All Funds	\$54,792	\$54,810
General Fund-Federal	\$44,431	\$44,823
General Fund-State and Other Sources	\$10,361	\$9,987

Non-client individuals with dependents with Medicaid coverage

	January 2021	April 2021
Number of Employed Non-Clients	32	30
Number Employed 0-91 Days with Firm	0	0
Number Employed 92-365 Days with Firm	0	0
Number Employed 366+ Days with Firm	32	30
Associated Medicaid Clients	53	49
Family Medical/Pregnant Women	1	1
Children's Medical and SCHIP	51	47
New Adult	1	1
Persons with Disabilities	0	0
Other Coverage	0	0
Monthly Medical and MH Expenditures - All Funds	\$10,235	\$9,495
General Fund-Federal	\$5,473	\$5,104
General Fund-State and Other Sources	\$4,761	\$4,392

TOTAL

	January 2021	April 2021
Number of Employed Clients/Non-Clients	133	131
Number Employed 0-91 Days with Firm	0	5
Number Employed 92-365 Days with Firm	10	3
Number Employed 366+ Days with Firm	123	123
Associated Medicaid Clients	221	219
Family Medical/Pregnant Women	14	13
Children's Medical and SCHIP	114	112
New Adult	90	92
Persons with Disabilities	3	2
Other Coverage	0	0
Monthly Medical and MH Expenditures - All Funds	\$65,026	\$64,305
General Fund-Federal	\$49,904	\$49,926
General Fund-State and Other Sources	\$15,122	\$14,379

DATA SOURCES: This report is based on the analysis of Automated Client Eligibility System (ACES) employer name data linked to ProviderOne eligibility data. ACES employer name information does not permit the identification of separately owned franchises operating under the same business name. The employer name information used in this report is self-reported; it is not a required element of the application for public assistance and is not independently verified by DSHS.

194. POSTMATES

Clients and non-clients with dependents with Washington Apple Health coverage, by type of coverage

Associated Washington Apple Health (Medicaid) clients and estimated medical and mental health expenditures PREPARED BY: DSHS Research and Data Analysis Division, October 2021

Employed Medicaid clients and their Medicaid-covered dependents

	January 2021	April 2021
Number of Employed Clients	116	128
Number Employed 0-91 Days with Firm	8	6
Number Employed 92-365 Days with Firm	31	41
Number Employed 366+ Days with Firm	77	81
Associated Medicaid Clients	157	174
Family Medical/Pregnant Women	22	25
Children's Medical and SCHIP	43	46
New Adult	90	99
Persons with Disabilities	2	4
Other Coverage	0	0
Monthly Medical and MH Expenditures - All Funds	\$54,004	\$60,316
General Fund-Federal	\$44,229	\$49,107
General Fund-State and Other Sources	\$9,776	\$11,209

Non-client individuals with dependents with Medicaid coverage

	January 2021	April 2021
Number of Employed Non-Clients	10	9
Number Employed 0-91 Days with Firm	1	0
Number Employed 92-365 Days with Firm	2	3
Number Employed 366+ Days with Firm	7	6
Associated Medicaid Clients	8	7
Family Medical/Pregnant Women	1	1
Children's Medical and SCHIP	7	6
New Adult	0	0
Persons with Disabilities	0	0
Other Coverage	0	0
Monthly Medical and MH Expenditures - All Funds	\$1,713	\$1,528
General Fund-Federal	\$884	\$792
General Fund-State and Other Sources	\$829	\$737

TOTAL

	January 2021	April 2021
Number of Employed Clients/Non-Clients	126	137
Number Employed 0-91 Days with Firm	9	6
Number Employed 92-365 Days with Firm	33	44
Number Employed 366+ Days with Firm	84	87
Associated Medicaid Clients	165	181
Family Medical/Pregnant Women	23	26
Children's Medical and SCHIP	50	52
New Adult	90	99
Persons with Disabilities	2	4
Other Coverage	0	0
Monthly Medical and MH Expenditures - All Funds	\$55,717	\$61,844
General Fund-Federal	\$45,112	\$49,898
General Fund-State and Other Sources	\$10,605	\$11,945

DATA SOURCES: This report is based on the analysis of Automated Client Eligibility System (ACES) employer name data linked to ProviderOne eligibility data. ACES employer name information does not permit the identification of separately owned franchises operating under the same business name. The employer name information used in this report is self-reported; it is not a required element of the application for public assistance and is not independently verified by DSHS.

195. BROOKDALE SENIOR LIVING

Clients and non-clients with dependents with Washington Apple Health coverage, by type of coverage

Associated Washington Apple Health (Medicaid) clients and estimated medical and mental health expenditures PREPARED BY: DSHS Research and Data Analysis Division, October 2021

Employed Medicaid clients and their Medicaid-covered dependents

	January 2021	April 2021
Number of Employed Clients	97	105
Number Employed 0-91 Days with Firm	4	6
Number Employed 92-365 Days with Firm	26	24
Number Employed 366+ Days with Firm	67	75
Associated Medicaid Clients	202	219
Family Medical/Pregnant Women	28	26
Children's Medical and SCHIP	103	112
New Adult	71	79
Persons with Disabilities	0	2
Other Coverage	0	0
Monthly Medical and MH Expenditures - All Funds	\$59,094	\$64,561
General Fund-Federal	\$43,081	\$47,346
General Fund-State and Other Sources	\$16,013	\$17,215

Non-client individuals with dependents with Medicaid coverage

	January 2021	April 2021
Number of Employed Non-Clients	30	30
Number Employed 0-91 Days with Firm	0	1
Number Employed 92-365 Days with Firm	4	1
Number Employed 366+ Days with Firm	26	28
Associated Medicaid Clients	48	44
Family Medical/Pregnant Women	0	0
Children's Medical and SCHIP	45	40
New Adult	3	4
Persons with Disabilities	0	0
Other Coverage	0	0
Monthly Medical and MH Expenditures - All Funds	\$9,502	\$8,979
General Fund-Federal	\$5,490	\$5,392
General Fund-State and Other Sources	\$4,012	\$3,586

TOTAL

	January 2021	April 2021
Number of Employed Clients/Non-Clients	127	135
Number Employed 0-91 Days with Firm	4	7
Number Employed 92-365 Days with Firm	30	25
Number Employed 366+ Days with Firm	93	103
Associated Medicaid Clients	250	263
Family Medical/Pregnant Women	28	26
Children's Medical and SCHIP	148	152
New Adult	74	83
Persons with Disabilities	0	2
Other Coverage	0	0
Monthly Medical and MH Expenditures - All Funds	\$68,596	\$73,540
General Fund-Federal	\$48,571	\$52,738
General Fund-State and Other Sources	\$20,025	\$20,802

DATA SOURCES: This report is based on the analysis of Automated Client Eligibility System (ACES) employer name data linked to ProviderOne eligibility data. ACES employer name information does not permit the identification of separately owned franchises operating under the same business name. The employer name information used in this report is self-reported; it is not a required element of the application for public assistance and is not independently verified by DSHS.

195. NATIONAL GUARD

Clients and non-clients with dependents with Washington Apple Health coverage, by type of coverage

Associated Washington Apple Health (Medicaid) clients and estimated medical and mental health expenditures PREPARED BY: DSHS Research and Data Analysis Division, October 2021

Employed Medicaid clients and their Medicaid-covered dependents

	January 2021	April 2021
Number of Employed Clients	84	83
Number Employed 0-91 Days with Firm	0	0
Number Employed 92-365 Days with Firm	7	5
Number Employed 366+ Days with Firm	77	78
Associated Medicaid Clients	142	135
Family Medical/Pregnant Women	25	23
Children's Medical and SCHIP	55	52
New Adult	62	60
Persons with Disabilities	0	0
Other Coverage	0	0
Monthly Medical and MH Expenditures - All Funds	\$45,412	\$43,217
General Fund-Federal	\$34,628	\$33,148
General Fund-State and Other Sources	\$10,784	\$10,070

Non-client individuals with dependents with Medicaid coverage

	January 2021	April 2021
Number of Employed Non-Clients	47	48
Number Employed 0-91 Days with Firm	0	0
Number Employed 92-365 Days with Firm	1	0
Number Employed 366+ Days with Firm	46	48
Associated Medicaid Clients	67	71
Family Medical/Pregnant Women	2	3
Children's Medical and SCHIP	59	62
New Adult	6	6
Persons with Disabilities	0	0
Other Coverage	0	0
Monthly Medical and MH Expenditures - All Funds	\$14,128	\$15,107
General Fund-Federal	\$8,377	\$8,812
General Fund-State and Other Sources	\$5,751	\$6,295

TOTAL

	January 2021	April 2021
Number of Employed Clients/Non-Clients	131	131
Number Employed 0-91 Days with Firm	0	0
Number Employed 92-365 Days with Firm	8	5
Number Employed 366+ Days with Firm	123	126
Associated Medicaid Clients	209	206
Family Medical/Pregnant Women	27	26
Children's Medical and SCHIP	114	114
New Adult	68	66
Persons with Disabilities	0	0
Other Coverage	0	0
Monthly Medical and MH Expenditures - All Funds	\$59,540	\$58,325
General Fund-Federal	\$43,005	\$41,960
General Fund-State and Other Sources	\$16,535	\$16,365

DATA SOURCES: This report is based on the analysis of Automated Client Eligibility System (ACES) employer name data linked to ProviderOne eligibility data. ACES employer name information does not permit the identification of separately owned franchises operating under the same business name. The employer name information used in this report is self-reported; it is not a required element of the application for public assistance and is not independently verified by DSHS.

195. SUNNYSIDE SCHOOL DISTRICT

Clients and non-clients with dependents with Washington Apple Health coverage, by type of coverage

Associated Washington Apple Health (Medicaid) clients and estimated medical and mental health expenditures PREPARED BY: DSHS Research and Data Analysis Division, October 2021

Employed Medicaid clients and their Medicaid-covered dependents

	January 2021	April 2021
Number of Employed Clients	70	70
Number Employed 0-91 Days with Firm	1	3
Number Employed 92-365 Days with Firm	3	2
Number Employed 366+ Days with Firm	66	65
Associated Medicaid Clients	181	178
Family Medical/Pregnant Women	12	13
Children's Medical and SCHIP	103	100
New Adult	66	64
Persons with Disabilities	0	1
Other Coverage	0	0
Monthly Medical and MH Expenditures - All Funds	\$50,408	\$50,203
General Fund-Federal	\$37,837	\$37,379
General Fund-State and Other Sources	\$12,571	\$12,824

Non-client individuals with dependents with Medicaid coverage

	January 2021	April 2021
Number of Employed Non-Clients	59	63
Number Employed 0-91 Days with Firm	0	0
Number Employed 92-365 Days with Firm	1	1
Number Employed 366+ Days with Firm	58	62
Associated Medicaid Clients	90	94
Family Medical/Pregnant Women	0	1
Children's Medical and SCHIP	89	92
New Adult	1	1
Persons with Disabilities	0	0
Other Coverage	0	0
Monthly Medical and MH Expenditures - All Funds	\$16,816	\$17,788
General Fund-Federal	\$9,066	\$9,607
General Fund-State and Other Sources	\$7,750	\$8,181

TOTAL

	January 2021	April 2021
Number of Employed Clients/Non-Clients	129	133
Number Employed 0-91 Days with Firm	1	3
Number Employed 92-365 Days with Firm	4	3
Number Employed 366+ Days with Firm	124	127
Associated Medicaid Clients	271	272
Family Medical/Pregnant Women	12	14
Children's Medical and SCHIP	192	192
New Adult	67	65
Persons with Disabilities	0	1
Other Coverage	0	0
Monthly Medical and MH Expenditures - All Funds	\$67,224	\$67,991
General Fund-Federal	\$46,903	\$46,986
General Fund-State and Other Sources	\$20,321	\$21,005



198. YWCA

Clients and non-clients with dependents with Washington Apple Health coverage, by type of coverage

Associated Washington Apple Health (Medicaid) clients and estimated medical and mental health expenditures PREPARED BY: DSHS Research and Data Analysis Division, October 2021

Employed Medicaid clients and their Medicaid-covered dependents

	January 2021	April 2021
Number of Employed Clients	80	82
Number Employed 0-91 Days with Firm	5	7
Number Employed 92-365 Days with Firm	9	11
Number Employed 366+ Days with Firm	66	64
Associated Medicaid Clients	167	165
Family Medical/Pregnant Women	24	27
Children's Medical and SCHIP	87	84
New Adult	53	51
Persons with Disabilities	2	2
Other Coverage	1	1
Monthly Medical and MH Expenditures - All Funds	\$49,078	\$48,989
General Fund-Federal	\$34,623	\$34,196
General Fund-State and Other Sources	\$14,455	\$14,794

Non-client individuals with dependents with Medicaid coverage

	January 2021	April 2021
Number of Employed Non-Clients	48	47
Number Employed 0-91 Days with Firm	1	1
Number Employed 92-365 Days with Firm	2	1
Number Employed 366+ Days with Firm	45	45
Associated Medicaid Clients	81	80
Family Medical/Pregnant Women	1	1
Children's Medical and SCHIP	78	77
New Adult	0	0
Persons with Disabilities	1	1
Other Coverage	1	1
Monthly Medical and MH Expenditures - All Funds	\$15,823	\$15,642
General Fund-Federal	\$8,510	\$8,364
General Fund-State and Other Sources	\$7,313	\$7,278

TOTAL

	January 2021	April 2021
Number of Employed Clients/Non-Clients	128	129
Number Employed 0-91 Days with Firm	6	8
Number Employed 92-365 Days with Firm	11	12
Number Employed 366+ Days with Firm	111	109
Associated Medicaid Clients	248	245
Family Medical/Pregnant Women	25	28
Children's Medical and SCHIP	165	161
New Adult	53	51
Persons with Disabilities	3	3
Other Coverage	2	2
Monthly Medical and MH Expenditures - All Funds	\$64,901	\$64,631
General Fund-Federal	\$43,133	\$42,560
General Fund-State and Other Sources	\$21,768	\$22,071

DATA SOURCES: This report is based on the analysis of Automated Client Eligibility System (ACES) employer name data linked to ProviderOne eligibility data. ACES employer name information does not permit the identification of separately owned franchises operating under the same business name. The employer name information used in this report is self-reported; it is not a required element of the application for public assistance and is not independently verified by DSHS.

199. BARTELL DRUGS

Clients and non-clients with dependents with Washington Apple Health coverage, by type of coverage

Associated Washington Apple Health (Medicaid) clients and estimated medical and mental health expenditures PREPARED BY: DSHS Research and Data Analysis Division, October 2021

Employed Medicaid clients and their Medicaid-covered dependents

	January 2021	April 2021
Number of Employed Clients	75	79
Number Employed 0-91 Days with Firm	1	5
Number Employed 92-365 Days with Firm	3	3
Number Employed 366+ Days with Firm	71	71
Associated Medicaid Clients	133	138
Family Medical/Pregnant Women	11	12
Children's Medical and SCHIP	55	55
New Adult	65	68
Persons with Disabilities	0	0
Other Coverage	2	3
Monthly Medical and MH Expenditures - All Funds	\$41,321	\$43,241
General Fund-Federal	\$32,981	\$34,455
General Fund-State and Other Sources	\$8,340	\$8,786

Non-client individuals with dependents with Medicaid coverage

	January 2021	April 2021
Number of Employed Non-Clients	51	51
Number Employed 0-91 Days with Firm	0	0
Number Employed 92-365 Days with Firm	1	2
Number Employed 366+ Days with Firm	50	49
Associated Medicaid Clients	81	84
Family Medical/Pregnant Women	1	1
Children's Medical and SCHIP	75	78
New Adult	4	4
Persons with Disabilities	0	0
Other Coverage	1	1
Monthly Medical and MH Expenditures - All Funds	\$16,162	\$16,718
General Fund-Federal	\$9,060	\$9,311
General Fund-State and Other Sources	\$7,101	\$7,407

TOTAL

	January 2021	April 2021
Number of Employed Clients/Non-Clients	126	130
Number Employed 0-91 Days with Firm	1	5
Number Employed 92-365 Days with Firm	4	5
Number Employed 366+ Days with Firm	121	120
Associated Medicaid Clients	214	222
Family Medical/Pregnant Women	12	13
Children's Medical and SCHIP	130	133
New Adult	69	72
Persons with Disabilities	0	0
Other Coverage	3	4
Monthly Medical and MH Expenditures - All Funds	\$57,483	\$59,959
General Fund-Federal	\$42,041	\$43,766
General Fund-State and Other Sources	\$15,441	\$16,193

199. SQUAXIN ISLAND INDIAN TRIBE

Clients and non-clients with dependents with Washington Apple Health coverage, by type of coverage Associated Washington Apple Health (Medicaid) clients and estimated medical and mental health expenditures PREPARED BY: DSHS Research and Data Analysis Division, October 2021

Employed Medicaid clients and their Medicaid-covered dependents

	January 2021	April 2021
Number of Employed Clients	63	61
Number Employed 0-91 Days with Firm	2	1
Number Employed 92-365 Days with Firm	7	9
Number Employed 366+ Days with Firm	54	51
Associated Medicaid Clients	128	125
Family Medical/Pregnant Women	10	10
Children's Medical and SCHIP	60	60
New Adult	55	54
Persons with Disabilities	2	1
Other Coverage	1	0
Monthly Medical and MH Expenditures - All Funds	\$39,545	\$38,116
General Fund-Federal	\$30,239	\$29,394
General Fund-State and Other Sources	\$9,306	\$8,722

Non-client individuals with dependents with Medicaid coverage

	January 2021	April 2021
Number of Employed Non-Clients	66	66
Number Employed 0-91 Days with Firm	0	1
Number Employed 92-365 Days with Firm	1	1
Number Employed 366+ Days with Firm	65	64
Associated Medicaid Clients	113	112
Family Medical/Pregnant Women	0	0
Children's Medical and SCHIP	111	110
New Adult	2	2
Persons with Disabilities	0	0
Other Coverage	0	0
Monthly Medical and MH Expenditures - All Funds	\$21,272	\$21,094
General Fund-Federal	\$11,623	\$11,424
General Fund-State and Other Sources	\$9,649	\$9,670

TOTAL

	January 2021	April 2021
Number of Employed Clients/Non-Clients	129	127
Number Employed 0-91 Days with Firm	2	2
Number Employed 92-365 Days with Firm	8	10
Number Employed 366+ Days with Firm	119	115
Associated Medicaid Clients	241	237
Family Medical/Pregnant Women	10	10
Children's Medical and SCHIP	171	170
New Adult	57	56
Persons with Disabilities	2	1
Other Coverage	1	0
Monthly Medical and MH Expenditures - All Funds	\$60,817	\$59,210
General Fund-Federal	\$41,862	\$40,818
General Fund-State and Other Sources	\$18,955	\$18,392

DATA SOURCES: This report is based on the analysis of Automated Client Eligibility System (ACES) employer name data linked to ProviderOne eligibility data. ACES employer name information does not permit the identification of separately owned franchises operating under the same business name. The employer name information used in this report is self-reported; it is not a required element of the application for public assistance and is not independently verified by DSHS.

201. TRADER JOES

Clients and non-clients with dependents with Washington Apple Health coverage, by type of coverage

Associated Washington Apple Health (Medicaid) clients and estimated medical and mental health expenditures PREPARED BY: DSHS Research and Data Analysis Division, October 2021

Employed Medicaid clients and their Medicaid-covered dependents

	January 2021	April 2021
Number of Employed Clients	102	109
Number Employed 0-91 Days with Firm	4	1
Number Employed 92-365 Days with Firm	8	11
Number Employed 366+ Days with Firm	90	97
Associated Medicaid Clients	146	146
Family Medical/Pregnant Women	10	13
Children's Medical and SCHIP	44	38
New Adult	68	70
Persons with Disabilities	24	25
Other Coverage	0	0
Monthly Medical and MH Expenditures - All Funds	\$51,971	\$53,651
General Fund-Federal	\$39,001	\$40,224
General Fund-State and Other Sources	\$12,970	\$13,427

Non-client individuals with dependents with Medicaid coverage

	January 2021	April 2021
Number of Employed Non-Clients	21	23
Number Employed 0-91 Days with Firm	1	0
Number Employed 92-365 Days with Firm	1	2
Number Employed 366+ Days with Firm	19	21
Associated Medicaid Clients	30	36
Family Medical/Pregnant Women	1	1
Children's Medical and SCHIP	29	35
New Adult	0	0
Persons with Disabilities	0	0
Other Coverage	0	0
Monthly Medical and MH Expenditures - All Funds	\$5,770	\$6,868
General Fund-Federal	\$3,050	\$3,763
General Fund-State and Other Sources	\$2,720	\$3,104

TOTAL

	January 2021	April 2021
Number of Employed Clients/Non-Clients	123	132
Number Employed 0-91 Days with Firm	5	1
Number Employed 92-365 Days with Firm	9	13
Number Employed 366+ Days with Firm	109	118
Associated Medicaid Clients	176	182
Family Medical/Pregnant Women	11	14
Children's Medical and SCHIP	73	73
New Adult	68	70
Persons with Disabilities	24	25
Other Coverage	0	0
Monthly Medical and MH Expenditures - All Funds	\$57,740	\$60,518
General Fund-Federal	\$42,050	\$43,987
General Fund-State and Other Sources	\$15,690	\$16,531

DATA SOURCES: This report is based on the analysis of Automated Client Eligibility System (ACES) employer name data linked to ProviderOne eligibility data. ACES employer name information does not permit the identification of separately owned franchises operating under the same business name. The employer name information used in this report is self-reported; it is not a required element of the application for public assistance and is not independently verified by DSHS.

202. HYATT HOTELS CORPORATION

Clients and non-clients with dependents with Washington Apple Health coverage, by type of coverage Associated Washington Apple Health (Medicaid) clients and estimated medical and mental health expenditures PREPARED BY: DSHS Research and Data Analysis Division, October 2021

Employed Medicaid clients and their Medicaid-covered dependents

	January 2021	April 2021
Number of Employed Clients	82	75
Number Employed 0-91 Days with Firm	0	1
Number Employed 92-365 Days with Firm	7	7
Number Employed 366+ Days with Firm	75	67
Associated Medicaid Clients	191	165
Family Medical/Pregnant Women	27	20
Children's Medical and SCHIP	79	65
New Adult	84	79
Persons with Disabilities	1	1
Other Coverage	0	0
Monthly Medical and MH Expenditures - All Funds	\$60,192	\$52,665
General Fund-Federal	\$46,201	\$41,454
General Fund-State and Other Sources	\$13,991	\$11,212

Non-client individuals with dependents with Medicaid coverage

	January 2021	April 2021
Number of Employed Non-Clients	47	49
Number Employed 0-91 Days with Firm	0	0
Number Employed 92-365 Days with Firm	1	3
Number Employed 366+ Days with Firm	46	46
Associated Medicaid Clients	74	74
Family Medical/Pregnant Women	1	1
Children's Medical and SCHIP	69	69
New Adult	4	4
Persons with Disabilities	0	0
Other Coverage	0	0
Monthly Medical and MH Expenditures - All Funds	\$14,681	\$14,726
General Fund-Federal	\$8,681	\$8,760
General Fund-State and Other Sources	\$5,999	\$5,966

TOTAL

	January 2021	April 2021
Number of Employed Clients/Non-Clients	129	124
Number Employed 0-91 Days with Firm	0	1
Number Employed 92-365 Days with Firm	8	10
Number Employed 366+ Days with Firm	121	113
Associated Medicaid Clients	265	239
Family Medical/Pregnant Women	28	21
Children's Medical and SCHIP	148	134
New Adult	88	83
Persons with Disabilities	1	1
Other Coverage	0	0
Monthly Medical and MH Expenditures - All Funds	\$74,873	\$67,391
General Fund-Federal	\$54,883	\$50,213
General Fund-State and Other Sources	\$19,990	\$17,178

DATA SOURCES: This report is based on the analysis of Automated Client Eligibility System (ACES) employer name data linked to ProviderOne eligibility data. ACES employer name information does not permit the identification of separately owned franchises operating under the same business name. The employer name information used in this report is self-reported; it is not a required element of the application for public assistance and is not independently verified by DSHS.

203. DAVENPORT HOTEL

Clients and non-clients with dependents with Washington Apple Health coverage, by type of coverage Associated Washington Apple Health (Medicaid) clients and estimated medical and mental health expenditures

PREPARED BY: DSHS Research and Data Analysis Division, October 2021

Employed Medicaid clients and their Medicaid-covered dependents

	January 2021	April 2021
Number of Employed Clients	89	84
Number Employed 0-91 Days with Firm	1	1
Number Employed 92-365 Days with Firm	10	11
Number Employed 366+ Days with Firm	78	72
Associated Medicaid Clients	182	165
Family Medical/Pregnant Women	13	8
Children's Medical and SCHIP	77	66
New Adult	91	89
Persons with Disabilities	1	2
Other Coverage	0	0
Monthly Medical and MH Expenditures - All Funds	\$56,717	\$52,513
General Fund-Federal	\$45,831	\$43,291
General Fund-State and Other Sources	\$10,886	\$9,221

Non-client individuals with dependents with Medicaid coverage

	January 2021	April 2021
Number of Employed Non-Clients	42	37
Number Employed 0-91 Days with Firm	0	0
Number Employed 92-365 Days with Firm	1	0
Number Employed 366+ Days with Firm	41	37
Associated Medicaid Clients	61	56
Family Medical/Pregnant Women	0	0
Children's Medical and SCHIP	57	52
New Adult	4	4
Persons with Disabilities	0	0
Other Coverage	0	0
Monthly Medical and MH Expenditures - All Funds	\$12,012	\$11,088
General Fund-Federal	\$7,071	\$6,609
General Fund-State and Other Sources	\$4,940	\$4,478

TOTAL

	January 2021	April 2021
Number of Employed Clients/Non-Clients	131	121
Number Employed 0-91 Days with Firm	1	1
Number Employed 92-365 Days with Firm	11	11
Number Employed 366+ Days with Firm	119	109
Associated Medicaid Clients	243	221
Family Medical/Pregnant Women	13	8
Children's Medical and SCHIP	134	118
New Adult	95	93
Persons with Disabilities	1	2
Other Coverage	0	0
Monthly Medical and MH Expenditures - All Funds	\$68,728	\$63,600
General Fund-Federal	\$52,903	\$49,901
General Fund-State and Other Sources	\$15,826	\$13,700

DATA SOURCES: This report is based on the analysis of Automated Client Eligibility System (ACES) employer name data linked to ProviderOne eligibility data. ACES employer name information does not permit the identification of separately owned franchises operating under the same business name. The employer name information used in this report is self-reported; it is not a required element of the application for public assistance and is not independently verified by DSHS.

204. AG MANAGEMENT

Clients and non-clients with dependents with Washington Apple Health coverage, by type of coverage

Associated Washington Apple Health (Medicaid) clients and estimated medical and mental health expenditures PREPARED BY: DSHS Research and Data Analysis Division, October 2021

Employed Medicaid clients and their Medicaid-covered dependents

	January 2021	April 2021
Number of Employed Clients	30	26
Number Employed 0-91 Days with Firm	2	2
Number Employed 92-365 Days with Firm	14	8
Number Employed 366+ Days with Firm	14	16
Associated Medicaid Clients	94	77
Family Medical/Pregnant Women	5	6
Children's Medical and SCHIP	67	52
New Adult	20	19
Persons with Disabilities	0	0
Other Coverage	2	0
Monthly Medical and MH Expenditures - All Funds	\$23,068	\$19,714
General Fund-Federal	\$15,241	\$13,493
General Fund-State and Other Sources	\$7,827	\$6,220

Non-client individuals with dependents with Medicaid coverage

	January 2021	April 2021
Number of Employed Non-Clients	97	98
Number Employed 0-91 Days with Firm	7	7
Number Employed 92-365 Days with Firm	29	22
Number Employed 366+ Days with Firm	61	69
Associated Medicaid Clients	228	247
Family Medical/Pregnant Women	4	4
Children's Medical and SCHIP	215	232
New Adult	9	11
Persons with Disabilities	0	0
Other Coverage	0	0
Monthly Medical and MH Expenditures - All Funds	\$44,509	\$48,403
General Fund-Federal	\$23,418	\$25,692
General Fund-State and Other Sources	\$21,091	\$22,712

TOTAL

	January 2021	April 2021
Number of Employed Clients/Non-Clients	127	124
Number Employed 0-91 Days with Firm	9	9
Number Employed 92-365 Days with Firm	43	30
Number Employed 366+ Days with Firm	75	85
Associated Medicaid Clients	322	324
Family Medical/Pregnant Women	9	10
Children's Medical and SCHIP	282	284
New Adult	29	30
Persons with Disabilities	0	0
Other Coverage	2	0
Monthly Medical and MH Expenditures - All Funds	\$67,577	\$68,117
General Fund-Federal	\$38,659	\$39,185
General Fund-State and Other Sources	\$28,918	\$28,932

DATA SOURCES: This report is based on the analysis of Automated Client Eligibility System (ACES) employer name data linked to ProviderOne eligibility data. ACES employer name information does not permit the identification of separately owned franchises operating under the same business name. The employer name information used in this report is self-reported; it is not a required element of the application for public assistance and is not independently verified by DSHS.

205. LIFE CARE CENTERS OF AMERICA

Clients and non-clients with dependents with Washington Apple Health coverage, by type of coverage Associated Washington Apple Health (Medicaid) clients and estimated medical and mental health expenditures PREPARED BY: DSHS Research and Data Analysis Division, October 2021

Employed Medicaid clients and their Medicaid-covered dependents

	January 2021	April 2021
Number of Employed Clients	73	79
Number Employed 0-91 Days with Firm	3	5
Number Employed 92-365 Days with Firm	12	10
Number Employed 366+ Days with Firm	58	64
Associated Medicaid Clients	151	186
Family Medical/Pregnant Women	13	15
Children's Medical and SCHIP	76	99
New Adult	56	67
Persons with Disabilities	4	3
Other Coverage	2	2
Monthly Medical and MH Expenditures - All Funds	\$44,813	\$53,566
General Fund-Federal	\$33,059	\$39,514
General Fund-State and Other Sources	\$11,754	\$14,052

Non-client individuals with dependents with Medicaid coverage

	January 2021	April 2021
Number of Employed Non-Clients	49	48
Number Employed 0-91 Days with Firm	0	1
Number Employed 92-365 Days with Firm	2	0
Number Employed 366+ Days with Firm	47	47
Associated Medicaid Clients	72	68
Family Medical/Pregnant Women	0	0
Children's Medical and SCHIP	69	65
New Adult	2	2
Persons with Disabilities	1	1
Other Coverage	0	0
Monthly Medical and MH Expenditures - All Funds	\$14,256	\$13,472
General Fund-Federal	\$7,840	\$7,392
General Fund-State and Other Sources	\$6,416	\$6,080

TOTAL

	January 2021	April 2021
Number of Employed Clients/Non-Clients	122	127
Number Employed 0-91 Days with Firm	3	6
Number Employed 92-365 Days with Firm	14	10
Number Employed 366+ Days with Firm	105	111
Associated Medicaid Clients	223	254
Family Medical/Pregnant Women	13	15
Children's Medical and SCHIP	145	164
New Adult	58	69
Persons with Disabilities	5	4
Other Coverage	2	2
Monthly Medical and MH Expenditures - All Funds	\$59,069	\$67,038
General Fund-Federal	\$40,899	\$46,906
General Fund-State and Other Sources	\$18,170	\$20,132

206. CHEHALIS TRIBE

Clients and non-clients with dependents with Washington Apple Health coverage, by type of coverage

Associated Washington Apple Health (Medicaid) clients and estimated medical and mental health expenditures PREPARED BY: DSHS Research and Data Analysis Division, October 2021

Employed Medicaid clients and their Medicaid-covered dependents

	January 2021	April 2021
Number of Employed Clients	69	75
Number Employed 0-91 Days with Firm	4	3
Number Employed 92-365 Days with Firm	13	16
Number Employed 366+ Days with Firm	52	56
Associated Medicaid Clients	147	165
Family Medical/Pregnant Women	20	19
Children's Medical and SCHIP	67	78
New Adult	55	64
Persons with Disabilities	5	4
Other Coverage	0	0
Monthly Medical and MH Expenditures - All Funds	\$45,274	\$49,747
General Fund-Federal	\$33,164	\$37,123
General Fund-State and Other Sources	\$12,110	\$12,623

Non-client individuals with dependents with Medicaid coverage

	January 2021	April 2021
Number of Employed Non-Clients	52	52
Number Employed 0-91 Days with Firm	0	0
Number Employed 92-365 Days with Firm	2	1
Number Employed 366+ Days with Firm	50	51
Associated Medicaid Clients	101	97
Family Medical/Pregnant Women	0	0
Children's Medical and SCHIP	97	92
New Adult	4	5
Persons with Disabilities	0	0
Other Coverage	0	0
Monthly Medical and MH Expenditures - All Funds	\$19,469	\$18,940
General Fund-Federal	\$11,296	\$11,278
General Fund-State and Other Sources	\$8,173	\$7,662

TOTAL

	January 2021	April 2021
Number of Employed Clients/Non-Clients	121	127
Number Employed 0-91 Days with Firm	4	3
Number Employed 92-365 Days with Firm	15	17
Number Employed 366+ Days with Firm	102	107
Associated Medicaid Clients	248	262
Family Medical/Pregnant Women	20	19
Children's Medical and SCHIP	164	170
New Adult	59	69
Persons with Disabilities	5	4
Other Coverage	0	0
Monthly Medical and MH Expenditures - All Funds	\$64,743	\$68,687
General Fund-Federal	\$44,460	\$48,401
General Fund-State and Other Sources	\$20,283	\$20,286

DATA SOURCES: This report is based on the analysis of Automated Client Eligibility System (ACES) employer name data linked to ProviderOne eligibility data. ACES employer name information does not permit the identification of separately owned franchises operating under the same business name. The employer name information used in this report is self-reported; it is not a required element of the application for public assistance and is not independently verified by DSHS.

207. DOUGLAS FRUIT

Clients and non-clients with dependents with Washington Apple Health coverage, by type of coverage

Associated Washington Apple Health (Medicaid) clients and estimated medical and mental health expenditures PREPARED BY: DSHS Research and Data Analysis Division, October 2021

Employed Medicaid clients and their Medicaid-covered dependents

	January 2021	April 2021
Number of Employed Clients	24	26
Number Employed 0-91 Days with Firm	0	0
Number Employed 92-365 Days with Firm	6	8
Number Employed 366+ Days with Firm	18	18
Associated Medicaid Clients	52	54
Family Medical/Pregnant Women	2	2
Children's Medical and SCHIP	34	33
New Adult	16	19
Persons with Disabilities	0	0
Other Coverage	0	0
Monthly Medical and MH Expenditures - All Funds	\$13,461	\$14,473
General Fund-Federal	\$9,737	\$10,817
General Fund-State and Other Sources	\$3,724	\$3,655

Non-client individuals with dependents with Medicaid coverage

	January 2021	April 2021
Number of Employed Non-Clients	97	100
Number Employed 0-91 Days with Firm	3	2
Number Employed 92-365 Days with Firm	8	10
Number Employed 366+ Days with Firm	86	88
Associated Medicaid Clients	194	199
Family Medical/Pregnant Women	0	0
Children's Medical and SCHIP	183	182
New Adult	11	17
Persons with Disabilities	0	0
Other Coverage	0	0
Monthly Medical and MH Expenditures - All Funds	\$37,825	\$40,033
General Fund-Federal	\$20,900	\$23,153
General Fund-State and Other Sources	\$16,925	\$16,880

TOTAL

	January 2021	April 2021
Number of Employed Clients/Non-Clients	121	126
Number Employed 0-91 Days with Firm	3	2
Number Employed 92-365 Days with Firm	14	18
Number Employed 366+ Days with Firm	104	106
Associated Medicaid Clients	246	253
Family Medical/Pregnant Women	2	2
Children's Medical and SCHIP	217	215
New Adult	27	36
Persons with Disabilities	0	0
Other Coverage	0	0
Monthly Medical and MH Expenditures - All Funds	\$51,286	\$54,505
General Fund-Federal	\$30,637	\$33,970
General Fund-State and Other Sources	\$20,648	\$20,535

DATA SOURCES: This report is based on the analysis of Automated Client Eligibility System (ACES) employer name data linked to ProviderOne eligibility data. ACES employer name information does not permit the identification of separately owned franchises operating under the same business name. The employer name information used in this report is self-reported; it is not a required element of the application for public assistance and is not independently verified by DSHS.

208. GOLDEN GATE CAPITAL

Clients and non-clients with dependents with Washington Apple Health coverage, by type of coverage

Associated Washington Apple Health (Medicaid) clients and estimated medical and mental health expenditures PREPARED BY: DSHS Research and Data Analysis Division, October 2021

Employed Medicaid clients and their Medicaid-covered dependents

	January 2021	April 2021
Number of Employed Clients	84	87
Number Employed 0-91 Days with Firm	0	4
Number Employed 92-365 Days with Firm	11	7
Number Employed 366+ Days with Firm	73	76
Associated Medicaid Clients	141	135
Family Medical/Pregnant Women	10	10
Children's Medical and SCHIP	50	47
New Adult	76	73
Persons with Disabilities	5	5
Other Coverage	0	0
Monthly Medical and MH Expenditures - All Funds	\$46,847	\$45,092
General Fund-Federal	\$37,970	\$36,574
General Fund-State and Other Sources	\$8,877	\$8,519

Non-client individuals with dependents with Medicaid coverage

	January 2021	April 2021
Number of Employed Non-Clients	38	37
Number Employed 0-91 Days with Firm	0	2
Number Employed 92-365 Days with Firm	1	1
Number Employed 366+ Days with Firm	37	34
Associated Medicaid Clients	62	66
Family Medical/Pregnant Women	1	1
Children's Medical and SCHIP	60	63
New Adult	1	2
Persons with Disabilities	0	0
Other Coverage	0	0
Monthly Medical and MH Expenditures - All Funds	\$11,879	\$12,836
General Fund-Federal	\$6,570	\$7,185
General Fund-State and Other Sources	\$5,309	\$5,651

TOTAL

	January 2021	April 2021
Number of Employed Clients/Non-Clients	122	124
Number Employed 0-91 Days with Firm	0	6
Number Employed 92-365 Days with Firm	12	8
Number Employed 366+ Days with Firm	110	110
Associated Medicaid Clients	203	201
Family Medical/Pregnant Women	11	11
Children's Medical and SCHIP	110	110
New Adult	77	75
Persons with Disabilities	5	5
Other Coverage	0	0
Monthly Medical and MH Expenditures - All Funds	\$58,726	\$57,929
General Fund-Federal	\$44,540	\$43,759
General Fund-State and Other Sources	\$14,186	\$14,170

DATA SOURCES: This report is based on the analysis of Automated Client Eligibility System (ACES) employer name data linked to ProviderOne eligibility data. ACES employer name information does not permit the identification of separately owned franchises operating under the same business name. The employer name information used in this report is self-reported; it is not a required element of the application for public assistance and is not independently verified by DSHS.

209. CIRCLE K

Clients and non-clients with dependents with Washington Apple Health coverage, by type of coverage

Associated Washington Apple Health (Medicaid) clients and estimated medical and mental health expenditures PREPARED BY: DSHS Research and Data Analysis Division, October 2021

Employed Medicaid clients and their Medicaid-covered dependents

	January 2021	April 2021
Number of Employed Clients	97	97
Number Employed 0-91 Days with Firm	5	4
Number Employed 92-365 Days with Firm	18	18
Number Employed 366+ Days with Firm	74	75
Associated Medicaid Clients	189	189
Family Medical/Pregnant Women	10	11
Children's Medical and SCHIP	82	82
New Adult	95	93
Persons with Disabilities	2	3
Other Coverage	0	0
Monthly Medical and MH Expenditures - All Funds	\$58,437	\$58,788
General Fund-Federal	\$47,402	\$47,195
General Fund-State and Other Sources	\$11,035	\$11,593

Non-client individuals with dependents with Medicaid coverage

	January 2021	April 2021
Number of Employed Non-Clients	25	24
Number Employed 0-91 Days with Firm	0	0
Number Employed 92-365 Days with Firm	4	2
Number Employed 366+ Days with Firm	21	22
Associated Medicaid Clients	36	36
Family Medical/Pregnant Women	2	1
Children's Medical and SCHIP	29	31
New Adult	5	4
Persons with Disabilities	0	0
Other Coverage	0	0
Monthly Medical and MH Expenditures - All Funds	\$8,185	\$7,736
General Fund-Federal	\$5,214	\$4,771
General Fund-State and Other Sources	\$2,971	\$2,965

TOTAL

	January 2021	April 2021
Number of Employed Clients/Non-Clients	122	121
Number Employed 0-91 Days with Firm	5	4
Number Employed 92-365 Days with Firm	22	20
Number Employed 366+ Days with Firm	95	97
Associated Medicaid Clients	225	225
Family Medical/Pregnant Women	12	12
Children's Medical and SCHIP	111	113
New Adult	100	97
Persons with Disabilities	2	3
Other Coverage	0	0
Monthly Medical and MH Expenditures - All Funds	\$66,621	\$66,524
General Fund-Federal	\$52,616	\$51,966
General Fund-State and Other Sources	\$14,005	\$14,559

DATA SOURCES: This report is based on the analysis of Automated Client Eligibility System (ACES) employer name data linked to ProviderOne eligibility data. ACES employer name information does not permit the identification of separately owned franchises operating under the same business name. The employer name information used in this report is self-reported; it is not a required element of the application for public assistance and is not independently verified by DSHS.

210. HIGHLINE SCHOOL DISTRICT

Clients and non-clients with dependents with Washington Apple Health coverage, by type of coverage

Associated Washington Apple Health (Medicaid) clients and estimated medical and mental health expenditures PREPARED BY: DSHS Research and Data Analysis Division, October 2021

Employed Medicaid clients and their Medicaid-covered dependents

	January 2021	April 2021
Number of Employed Clients	69	68
Number Employed 0-91 Days with Firm	1	2
Number Employed 92-365 Days with Firm	6	7
Number Employed 366+ Days with Firm	62	59
Associated Medicaid Clients	152	159
Family Medical/Pregnant Women	9	8
Children's Medical and SCHIP	84	89
New Adult	59	62
Persons with Disabilities	0	0
Other Coverage	0	0
Monthly Medical and MH Expenditures - All Funds	\$42,841	\$44,541
General Fund-Federal	\$32,714	\$34,137
General Fund-State and Other Sources	\$10,128	\$10,403

Non-client individuals with dependents with Medicaid coverage

	January 2021	April 2021
Number of Employed Non-Clients	51	51
Number Employed 0-91 Days with Firm	0	0
Number Employed 92-365 Days with Firm	0	0
Number Employed 366+ Days with Firm	51	51
Associated Medicaid Clients	79	74
Family Medical/Pregnant Women	0	0
Children's Medical and SCHIP	68	66
New Adult	11	8
Persons with Disabilities	0	0
Other Coverage	0	0
Monthly Medical and MH Expenditures - All Funds	\$16,928	\$15,360
General Fund-Federal	\$10,954	\$9,623
General Fund-State and Other Sources	\$5,974	\$5,737

TOTAL

	January 2021	April 2021
Number of Employed Clients/Non-Clients	120	119
Number Employed 0-91 Days with Firm	1	2
Number Employed 92-365 Days with Firm	6	7
Number Employed 366+ Days with Firm	113	110
Associated Medicaid Clients	231	233
Family Medical/Pregnant Women	9	8
Children's Medical and SCHIP	152	155
New Adult	70	70
Persons with Disabilities	0	0
Other Coverage	0	0
Monthly Medical and MH Expenditures - All Funds	\$59,770	\$59,901
General Fund-Federal	\$43,667	\$43,761
General Fund-State and Other Sources	\$16,102	\$16,141

DATA SOURCES: This report is based on the analysis of Automated Client Eligibility System (ACES) employer name data linked to ProviderOne eligibility data. ACES employer name information does not permit the identification of separately owned franchises operating under the same business name. The employer name information used in this report is self-reported; it is not a required element of the application for public assistance and is not independently verified by DSHS.

210. ULTA BEAUTY

Clients and non-clients with dependents with Washington Apple Health coverage, by type of coverage

Associated Washington Apple Health (Medicaid) clients and estimated medical and mental health expenditures PREPARED BY: DSHS Research and Data Analysis Division, October 2021

Employed Medicaid clients and their Medicaid-covered dependents

	January 2021	April 2021
Number of Employed Clients	97	96
Number Employed 0-91 Days with Firm	8	4
Number Employed 92-365 Days with Firm	14	19
Number Employed 366+ Days with Firm	75	73
Associated Medicaid Clients	156	150
Family Medical/Pregnant Women	20	20
Children's Medical and SCHIP	63	58
New Adult	70	71
Persons with Disabilities	3	1
Other Coverage	0	0
Monthly Medical and MH Expenditures - All Funds	\$50,342	\$48,366
General Fund-Federal	\$38,652	\$37,773
General Fund-State and Other Sources	\$11,690	\$10,593

Non-client individuals with dependents with Medicaid coverage

	January 2021	April 2021
Number of Employed Non-Clients	23	23
Number Employed 0-91 Days with Firm	0	1
Number Employed 92-365 Days with Firm	2	1
Number Employed 366+ Days with Firm	21	21
Associated Medicaid Clients	31	31
Family Medical/Pregnant Women	0	0
Children's Medical and SCHIP	31	30
New Adult	0	1
Persons with Disabilities	0	0
Other Coverage	0	0
Monthly Medical and MH Expenditures - All Funds	\$5,724	\$5,938
General Fund-Federal	\$2,944	\$3,243
General Fund-State and Other Sources	\$2,780	\$2,695

TOTAL

	January 2021	April 2021
Number of Employed Clients/Non-Clients	120	119
Number Employed 0-91 Days with Firm	8	5
Number Employed 92-365 Days with Firm	16	20
Number Employed 366+ Days with Firm	96	94
Associated Medicaid Clients	187	181
Family Medical/Pregnant Women	20	20
Children's Medical and SCHIP	94	88
New Adult	70	72
Persons with Disabilities	3	1
Other Coverage	0	0
Monthly Medical and MH Expenditures - All Funds	\$56,066	\$54,304
General Fund-Federal	\$41,596	\$41,015
General Fund-State and Other Sources	\$14,470	\$13,288

DATA SOURCES: This report is based on the analysis of Automated Client Eligibility System (ACES) employer name data linked to ProviderOne eligibility data. ACES employer name information does not permit the identification of separately owned franchises operating under the same business name. The employer name information used in this report is self-reported; it is not a required element of the application for public assistance and is not independently verified by DSHS.

212. PIONEER HUMAN SERVICES

Clients and non-clients with dependents with Washington Apple Health coverage, by type of coverage

Associated Washington Apple Health (Medicaid) clients and estimated medical and mental health expenditures PREPARED BY: DSHS Research and Data Analysis Division, October 2021

Employed Medicaid clients and their Medicaid-covered dependents

	January 2021	April 2021
Number of Employed Clients	75	88
Number Employed 0-91 Days with Firm	3	4
Number Employed 92-365 Days with Firm	12	17
Number Employed 366+ Days with Firm	60	67
Associated Medicaid Clients	137	166
Family Medical/Pregnant Women	12	15
Children's Medical and SCHIP	55	73
New Adult	69	75
Persons with Disabilities	1	3
Other Coverage	0	0
Monthly Medical and MH Expenditures - All Funds	\$43,459	\$51,346
General Fund-Federal	\$34,964	\$40,056
General Fund-State and Other Sources	\$8,495	\$11,290

Non-client individuals with dependents with Medicaid coverage

	January 2021	April 2021
Number of Employed Non-Clients	37	37
Number Employed 0-91 Days with Firm	0	0
Number Employed 92-365 Days with Firm	1	1
Number Employed 366+ Days with Firm	36	36
Associated Medicaid Clients	65	65
Family Medical/Pregnant Women	1	1
Children's Medical and SCHIP	60	60
New Adult	3	3
Persons with Disabilities	1	1
Other Coverage	0	0
Monthly Medical and MH Expenditures - All Funds	\$13,420	\$13,424
General Fund-Federal	\$7,504	\$7,451
General Fund-State and Other Sources	\$5,916	\$5,973

TOTAL

	January 2021	April 2021
Number of Employed Clients/Non-Clients	112	125
Number Employed 0-91 Days with Firm	3	4
Number Employed 92-365 Days with Firm	13	18
Number Employed 366+ Days with Firm	96	103
Associated Medicaid Clients	202	231
Family Medical/Pregnant Women	13	16
Children's Medical and SCHIP	115	133
New Adult	72	78
Persons with Disabilities	2	4
Other Coverage	0	0
Monthly Medical and MH Expenditures - All Funds	\$56,879	\$64,770
General Fund-Federal	\$42,467	\$47,507
General Fund-State and Other Sources	\$14,411	\$17,263



212. UNIVERSAL PROTECTION SERVICES

Clients and non-clients with dependents with Washington Apple Health coverage, by type of coverage

Associated Washington Apple Health (Medicaid) clients and estimated medical and mental health expenditures PREPARED BY: DSHS Research and Data Analysis Division, October 2021

Employed Medicaid clients and their Medicaid-covered dependents

	January 2021	April 2021
Number of Employed Clients	92	99
Number Employed 0-91 Days with Firm	1	1
Number Employed 92-365 Days with Firm	24	21
Number Employed 366+ Days with Firm	67	77
Associated Medicaid Clients	186	182
Family Medical/Pregnant Women	19	16
Children's Medical and SCHIP	82	81
New Adult	84	84
Persons with Disabilities	1	1
Other Coverage	0	0
Monthly Medical and MH Expenditures - All Funds	\$57,335	\$55,887
General Fund-Federal	\$44,689	\$43,965
General Fund-State and Other Sources	\$12,645	\$11,921

Non-client individuals with dependents with Medicaid coverage

	January 2021	April 2021
Number of Employed Non-Clients	23	23
Number Employed 0-91 Days with Firm	0	0
Number Employed 92-365 Days with Firm	0	1
Number Employed 366+ Days with Firm	23	22
Associated Medicaid Clients	45	41
Family Medical/Pregnant Women	1	1
Children's Medical and SCHIP	44	40
New Adult	0	0
Persons with Disabilities	0	0
Other Coverage	0	0
Monthly Medical and MH Expenditures - All Funds	\$8,542	\$7,803
General Fund-Federal	\$4,436	\$4,066
General Fund-State and Other Sources	\$4,106	\$3,737

TOTAL

	January 2021	April 2021
Number of Employed Clients/Non-Clients	115	122
Number Employed 0-91 Days with Firm	1	1
Number Employed 92-365 Days with Firm	24	22
Number Employed 366+ Days with Firm	90	99
Associated Medicaid Clients	231	223
Family Medical/Pregnant Women	20	17
Children's Medical and SCHIP	126	121
New Adult	84	84
Persons with Disabilities	1	1
Other Coverage	0	0
Monthly Medical and MH Expenditures - All Funds	\$65,877	\$63,689
General Fund-Federal	\$49,125	\$48,031
General Fund-State and Other Sources	\$16,752	\$15,658

DATA SOURCES: This report is based on the analysis of Automated Client Eligibility System (ACES) employer name data linked to ProviderOne eligibility data. ACES employer name information does not permit the identification of separately owned franchises operating under the same business name. The employer name information used in this report is self-reported; it is not a required element of the application for public assistance and is not independently verified by DSHS.

214. FEDERAL WAY SCHOOL DISTRICT

Clients and non-clients with dependents with Washington Apple Health coverage, by type of coverage Associated Washington Apple Health (Medicaid) clients and estimated medical and mental health expenditures PREPARED BY: DSHS Research and Data Analysis Division, October 2021

Employed Medicaid clients and their Medicaid-covered dependents

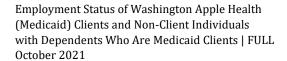
	January 2021	April 2021
Number of Employed Clients	63	70
Number Employed 0-91 Days with Firm	0	1
Number Employed 92-365 Days with Firm	5	6
Number Employed 366+ Days with Firm	58	63
Associated Medicaid Clients	149	154
Family Medical/Pregnant Women	11	12
Children's Medical and SCHIP	72	72
New Adult	64	66
Persons with Disabilities	2	2
Other Coverage	0	2
Monthly Medical and MH Expenditures - All Funds	\$44,871	\$46,694
General Fund-Federal	\$34,629	\$35,803
General Fund-State and Other Sources	\$10,241	\$10,891

Non-client individuals with dependents with Medicaid coverage

	January 2021	April 2021
Number of Employed Non-Clients	50	48
Number Employed 0-91 Days with Firm	0	0
Number Employed 92-365 Days with Firm	0	1
Number Employed 366+ Days with Firm	50	47
Associated Medicaid Clients	69	67
Family Medical/Pregnant Women	0	0
Children's Medical and SCHIP	63	61
New Adult	4	4
Persons with Disabilities	1	1
Other Coverage	1	1
Monthly Medical and MH Expenditures - All Funds	\$14,238	\$13,868
General Fund-Federal	\$8,291	\$8,106
General Fund-State and Other Sources	\$5,947	\$5,762

TOTAL

	January 2021	April 2021
Number of Employed Clients/Non-Clients	113	118
Number Employed 0-91 Days with Firm	0	1
Number Employed 92-365 Days with Firm	5	7
Number Employed 366+ Days with Firm	108	110
Associated Medicaid Clients	218	221
Family Medical/Pregnant Women	11	12
Children's Medical and SCHIP	135	133
New Adult	68	70
Persons with Disabilities	3	3
Other Coverage	1	3
Monthly Medical and MH Expenditures - All Funds	\$59,108	\$60,562
General Fund-Federal	\$42,920	\$43,909
General Fund-State and Other Sources	\$16,188	\$16,653



215. SWINOMISH INDIAN TRIBAL COMMUNITY

Clients and non-clients with dependents with Washington Apple Health coverage, by type of coverage Associated Washington Apple Health (Medicaid) clients and estimated medical and mental health expenditures PREPARED BY: DSHS Research and Data Analysis Division, October 2021

Employed Medicaid clients and their Medicaid-covered dependents

	January 2021	April 2021
Number of Employed Clients	56	61
Number Employed 0-91 Days with Firm	2	2
Number Employed 92-365 Days with Firm	7	14
Number Employed 366+ Days with Firm	47	45
Associated Medicaid Clients	123	128
Family Medical/Pregnant Women	11	12
Children's Medical and SCHIP	60	59
New Adult	51	56
Persons with Disabilities	1	1
Other Coverage	0	0
Monthly Medical and MH Expenditures - All Funds	\$36,786	\$39,016
General Fund-Federal	\$28,155	\$30,227
General Fund-State and Other Sources	\$8,631	\$8,789

Non-client individuals with dependents with Medicaid coverage

	January 2021	April 2021
Number of Employed Non-Clients	55	56
Number Employed 0-91 Days with Firm	0	0
Number Employed 92-365 Days with Firm	1	1
Number Employed 366+ Days with Firm	54	55
Associated Medicaid Clients	95	100
Family Medical/Pregnant Women	0	0
Children's Medical and SCHIP	91	96
New Adult	4	4
Persons with Disabilities	0	0
Other Coverage	0	0
Monthly Medical and MH Expenditures - All Funds	\$18,332	\$19,246
General Fund-Federal	\$10,424	\$11,019
General Fund-State and Other Sources	\$7,907	\$8,227

TOTAL

	January 2021	April 2021
Number of Employed Clients/Non-Clients	111	117
Number Employed 0-91 Days with Firm	2	2
Number Employed 92-365 Days with Firm	8	15
Number Employed 366+ Days with Firm	101	100
Associated Medicaid Clients	218	228
Family Medical/Pregnant Women	11	12
Children's Medical and SCHIP	151	155
New Adult	55	60
Persons with Disabilities	1	1
Other Coverage	0	0
Monthly Medical and MH Expenditures - All Funds	\$55,117	\$58,262
General Fund-Federal	\$38,579	\$41,246
General Fund-State and Other Sources	\$16,538	\$17,017

DATA SOURCES: This report is based on the analysis of Automated Client Eligibility System (ACES) employer name data linked to ProviderOne eligibility data. ACES employer name information does not permit the identification of separately owned franchises operating under the same business name. The employer name information used in this report is self-reported; it is not a required element of the application for public assistance and is not independently verified by DSHS.

216. COMMUNITY HEALTH CARE

Clients and non-clients with dependents with Washington Apple Health coverage, by type of coverage

Associated Washington Apple Health (Medicaid) clients and estimated medical and mental health expenditures PREPARED BY: DSHS Research and Data Analysis Division, October 2021

Employed Medicaid clients and their Medicaid-covered dependents

	January 2021	April 2021
Number of Employed Clients	47	57
Number Employed 0-91 Days with Firm	2	4
Number Employed 92-365 Days with Firm	5	7
Number Employed 366+ Days with Firm	40	46
Associated Medicaid Clients	134	159
Family Medical/Pregnant Women	12	15
Children's Medical and SCHIP	81	96
New Adult	41	48
Persons with Disabilities	0	0
Other Coverage	0	0
Monthly Medical and MH Expenditures - All Funds	\$36,365	\$43,192
General Fund-Federal	\$26,140	\$30,893
General Fund-State and Other Sources	\$10,225	\$12,299

Non-client individuals with dependents with Medicaid coverage

	January 2021	April 2021
Number of Employed Non-Clients	61	62
Number Employed 0-91 Days with Firm	0	0
Number Employed 92-365 Days with Firm	3	3
Number Employed 366+ Days with Firm	58	59
Associated Medicaid Clients	128	126
Family Medical/Pregnant Women	0	0
Children's Medical and SCHIP	125	122
New Adult	3	4
Persons with Disabilities	0	0
Other Coverage	0	0
Monthly Medical and MH Expenditures - All Funds	\$24,256	\$24,108
General Fund-Federal	\$13,334	\$13,341
General Fund-State and Other Sources	\$10,923	\$10,767

TOTAL

	January 2021	April 2021
Number of Employed Clients/Non-Clients	108	119
Number Employed 0-91 Days with Firm	2	4
Number Employed 92-365 Days with Firm	8	10
Number Employed 366+ Days with Firm	98	105
Associated Medicaid Clients	262	285
Family Medical/Pregnant Women	12	15
Children's Medical and SCHIP	206	218
New Adult	44	52
Persons with Disabilities	0	0
Other Coverage	0	0
Monthly Medical and MH Expenditures - All Funds	\$60,621	\$67,300
General Fund-Federal	\$39,474	\$44,234
General Fund-State and Other Sources	\$21,148	\$23,066

DATA SOURCES: This report is based on the analysis of Automated Client Eligibility System (ACES) employer name data linked to ProviderOne eligibility data. ACES employer name information does not permit the identification of separately owned franchises operating under the same business name. The employer name information used in this report is self-reported; it is not a required element of the application for public assistance and is not independently verified by DSHS.

216. WA STATE

Clients and non-clients with dependents with Washington Apple Health coverage, by type of coverage

Associated Washington Apple Health (Medicaid) clients and estimated medical and mental health expenditures PREPARED BY: DSHS Research and Data Analysis Division, October 2021

Employed Medicaid clients and their Medicaid-covered dependents

	January 2021	April 2021
Number of Employed Clients	56	57
Number Employed 0-91 Days with Firm	0	2
Number Employed 92-365 Days with Firm	10	7
Number Employed 366+ Days with Firm	46	48
Associated Medicaid Clients	122	131
Family Medical/Pregnant Women	12	12
Children's Medical and SCHIP	60	67
New Adult	42	44
Persons with Disabilities	8	8
Other Coverage	0	0
Monthly Medical and MH Expenditures - All Funds	\$36,509	\$38,555
General Fund-Federal	\$26,294	\$27,644
General Fund-State and Other Sources	\$10,216	\$10,912

Non-client individuals with dependents with Medicaid coverage

	January 2021	April 2021
Number of Employed Non-Clients	59	55
Number Employed 0-91 Days with Firm	1	1
Number Employed 92-365 Days with Firm	1	1
Number Employed 366+ Days with Firm	57	53
Associated Medicaid Clients	112	100
Family Medical/Pregnant Women	2	1
Children's Medical and SCHIP	103	93
New Adult	3	2
Persons with Disabilities	4	4
Other Coverage	0	0
Monthly Medical and MH Expenditures - All Funds	\$23,909	\$21,237
General Fund-Federal	\$12,967	\$11,494
General Fund-State and Other Sources	\$10,942	\$9,743

TOTAL

	January 2021	April 2021
Number of Employed Clients/Non-Clients	115	112
Number Employed 0-91 Days with Firm	1	3
Number Employed 92-365 Days with Firm	11	8
Number Employed 366+ Days with Firm	103	101
Associated Medicaid Clients	234	231
Family Medical/Pregnant Women	14	13
Children's Medical and SCHIP	163	160
New Adult	45	46
Persons with Disabilities	12	12
Other Coverage	0	0
Monthly Medical and MH Expenditures - All Funds	\$60,418	\$59,793
General Fund-Federal	\$39,261	\$39,138
General Fund-State and Other Sources	\$21,158	\$20,655

DATA SOURCES: This report is based on the analysis of Automated Client Eligibility System (ACES) employer name data linked to ProviderOne eligibility data. ACES employer name information does not permit the identification of separately owned franchises operating under the same business name. The employer name information used in this report is self-reported; it is not a required element of the application for public assistance and is not independently verified by DSHS.

218. CENTRAL WASHINGTON UNIVERSITY

Clients and non-clients with dependents with Washington Apple Health coverage, by type of coverage Associated Washington Apple Health (Medicaid) clients and estimated medical and mental health expenditures PREPARED BY: DSHS Research and Data Analysis Division, October 2021

Employed Medicaid clients and their Medicaid-covered dependents

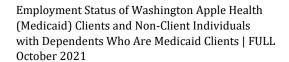
	January 2021	April 2021
Number of Employed Clients	87	92
Number Employed 0-91 Days with Firm	1	4
Number Employed 92-365 Days with Firm	11	12
Number Employed 366+ Days with Firm	75	76
Associated Medicaid Clients	120	122
Family Medical/Pregnant Women	12	11
Children's Medical and SCHIP	34	32
New Adult	74	79
Persons with Disabilities	0	0
Other Coverage	0	0
Monthly Medical and MH Expenditures - All Funds	\$40,845	\$42,048
General Fund-Federal	\$34,586	\$36,145
General Fund-State and Other Sources	\$6,259	\$5,903

Non-client individuals with dependents with Medicaid coverage

	January 2021	April 2021
Number of Employed Non-Clients	20	24
Number Employed 0-91 Days with Firm	0	0
Number Employed 92-365 Days with Firm	0	0
Number Employed 366+ Days with Firm	20	24
Associated Medicaid Clients	25	34
Family Medical/Pregnant Women	0	1
Children's Medical and SCHIP	22	30
New Adult	2	2
Persons with Disabilities	1	1
Other Coverage	0	0
Monthly Medical and MH Expenditures - All Funds	\$5,586	\$7,480
General Fund-Federal	\$3,258	\$4,288
General Fund-State and Other Sources	\$2,328	\$3,193

TOTAL

	January 2021	April 2021
Number of Employed Clients/Non-Clients	107	116
Number Employed 0-91 Days with Firm	1	4
Number Employed 92-365 Days with Firm	11	12
Number Employed 366+ Days with Firm	95	100
Associated Medicaid Clients	145	156
Family Medical/Pregnant Women	12	12
Children's Medical and SCHIP	56	62
New Adult	76	81
Persons with Disabilities	1	1
Other Coverage	0	0
Monthly Medical and MH Expenditures - All Funds	\$46,431	\$49,528
General Fund-Federal	\$37,845	\$40,433
General Fund-State and Other Sources	\$8,587	\$9,096



218. EBAY SALES

Clients and non-clients with dependents with Washington Apple Health coverage, by type of coverage

Associated Washington Apple Health (Medicaid) clients and estimated medical and mental health expenditures PREPARED BY: DSHS Research and Data Analysis Division, October 2021

Employed Medicaid clients and their Medicaid-covered dependents

	January 2021	April 2021
Number of Employed Clients	96	102
Number Employed 0-91 Days with Firm	1	2
Number Employed 92-365 Days with Firm	3	6
Number Employed 366+ Days with Firm	92	94
Associated Medicaid Clients	156	167
Family Medical/Pregnant Women	12	12
Children's Medical and SCHIP	48	52
New Adult	88	97
Persons with Disabilities	6	3
Other Coverage	2	3
Monthly Medical and MH Expenditures - All Funds	\$53,169	\$55,615
General Fund-Federal	\$43,307	\$46,193
General Fund-State and Other Sources	\$9,862	\$9,423

Non-client individuals with dependents with Medicaid coverage

	January 2021	April 2021
Number of Employed Non-Clients	12	13
Number Employed 0-91 Days with Firm	0	0
Number Employed 92-365 Days with Firm	0	1
Number Employed 366+ Days with Firm	12	12
Associated Medicaid Clients	19	21
Family Medical/Pregnant Women	0	0
Children's Medical and SCHIP	18	20
New Adult	0	0
Persons with Disabilities	1	1
Other Coverage	0	0
Monthly Medical and MH Expenditures - All Funds	\$4,042	\$4,425
General Fund-Federal	\$2,213	\$2,212
General Fund-State and Other Sources	\$1,829	\$2,212

TOTAL

	January 2021	April 2021
Number of Employed Clients/Non-Clients	108	115
Number Employed 0-91 Days with Firm	1	2
Number Employed 92-365 Days with Firm	3	7
Number Employed 366+ Days with Firm	104	106
Associated Medicaid Clients	175	188
Family Medical/Pregnant Women	12	12
Children's Medical and SCHIP	66	72
New Adult	88	97
Persons with Disabilities	7	4
Other Coverage	2	3
Monthly Medical and MH Expenditures - All Funds	\$57,211	\$60,040
General Fund-Federal	\$45,520	\$48,405
General Fund-State and Other Sources	\$11,691	\$11,635

DATA SOURCES: This report is based on the analysis of Automated Client Eligibility System (ACES) employer name data linked to ProviderOne eligibility data. ACES employer name information does not permit the identification of separately owned franchises operating under the same business name. The employer name information used in this report is self-reported; it is not a required element of the application for public assistance and is not independently verified by DSHS.

218. GRUBHUB

Clients and non-clients with dependents with Washington Apple Health coverage, by type of coverage

Associated Washington Apple Health (Medicaid) clients and estimated medical and mental health expenditures PREPARED BY: DSHS Research and Data Analysis Division, October 2021

Employed Medicaid clients and their Medicaid-covered dependents

	January 2021	April 2021
Number of Employed Clients	84	95
Number Employed 0-91 Days with Firm	5	10
Number Employed 92-365 Days with Firm	39	41
Number Employed 366+ Days with Firm	40	44
Associated Medicaid Clients	179	200
Family Medical/Pregnant Women	26	33
Children's Medical and SCHIP	84	96
New Adult	66	68
Persons with Disabilities	1	1
Other Coverage	2	2
Monthly Medical and MH Expenditures - All Funds	\$53,609	\$59,572
General Fund-Federal	\$39,309	\$42,673
General Fund-State and Other Sources	\$14,300	\$16,899

Non-client individuals with dependents with Medicaid coverage

	January 2021	April 2021
Number of Employed Non-Clients	21	23
Number Employed 0-91 Days with Firm	1	1
Number Employed 92-365 Days with Firm	5	9
Number Employed 366+ Days with Firm	15	13
Associated Medicaid Clients	31	31
Family Medical/Pregnant Women	4	4
Children's Medical and SCHIP	27	25
New Adult	0	2
Persons with Disabilities	0	0
Other Coverage	0	0
Monthly Medical and MH Expenditures - All Funds	\$6,674	\$7,100
General Fund-Federal	\$3,337	\$3,961
General Fund-State and Other Sources	\$3,337	\$3,140

TOTAL

	January 2021	April 2021
Number of Employed Clients/Non-Clients	105	118
Number Employed 0-91 Days with Firm	6	11
Number Employed 92-365 Days with Firm	44	50
Number Employed 366+ Days with Firm	55	57
Associated Medicaid Clients	210	231
Family Medical/Pregnant Women	30	37
Children's Medical and SCHIP	111	121
New Adult	66	70
Persons with Disabilities	1	1
Other Coverage	2	2
Monthly Medical and MH Expenditures - All Funds	\$60,283	\$66,672
General Fund-Federal	\$42,646	\$46,634
General Fund-State and Other Sources	\$17,637	\$20,039

DATA SOURCES: This report is based on the analysis of Automated Client Eligibility System (ACES) employer name data linked to ProviderOne eligibility data. ACES employer name information does not permit the identification of separately owned franchises operating under the same business name. The employer name information used in this report is self-reported; it is not a required element of the application for public assistance and is not independently verified by DSHS.

218. HARBOR FREIGHT TOOLS

Clients and non-clients with dependents with Washington Apple Health coverage, by type of coverage Associated Washington Apple Health (Medicaid) clients and estimated medical and mental health expenditures PREPARED BY: DSHS Research and Data Analysis Division, October 2021

Employed Medicaid clients and their Medicaid-covered dependents

	January 2021	April 2021
Number of Employed Clients	86	99
Number Employed 0-91 Days with Firm	3	4
Number Employed 92-365 Days with Firm	18	18
Number Employed 366+ Days with Firm	65	77
Associated Medicaid Clients	147	170
Family Medical/Pregnant Women	7	9
Children's Medical and SCHIP	60	67
New Adult	78	91
Persons with Disabilities	2	3
Other Coverage	0	0
Monthly Medical and MH Expenditures - All Funds	\$46,045	\$54,093
General Fund-Federal	\$37,952	\$44,464
General Fund-State and Other Sources	\$8,093	\$9,629

Non-client individuals with dependents with Medicaid coverage

	January 2021	April 2021
Number of Employed Non-Clients	19	19
Number Employed 0-91 Days with Firm	0	0
Number Employed 92-365 Days with Firm	1	0
Number Employed 366+ Days with Firm	18	19
Associated Medicaid Clients	25	25
Family Medical/Pregnant Women	0	0
Children's Medical and SCHIP	22	22
New Adult	3	3
Persons with Disabilities	0	0
Other Coverage	0	0
Monthly Medical and MH Expenditures - All Funds	\$5,249	\$5,246
General Fund-Federal	\$3,391	\$3,444
General Fund-State and Other Sources	\$1,858	\$1,802

TOTAL

	January 2021	April 2021
Number of Employed Clients/Non-Clients	105	118
Number Employed 0-91 Days with Firm	3	4
Number Employed 92-365 Days with Firm	19	18
Number Employed 366+ Days with Firm	83	96
Associated Medicaid Clients	172	195
Family Medical/Pregnant Women	7	9
Children's Medical and SCHIP	82	89
New Adult	81	94
Persons with Disabilities	2	3
Other Coverage	0	0
Monthly Medical and MH Expenditures - All Funds	\$51,294	\$59,338
General Fund-Federal	\$41,343	\$47,908
General Fund-State and Other Sources	\$9,951	\$11,430

DATA SOURCES: This report is based on the analysis of Automated Client Eligibility System (ACES) employer name data linked to ProviderOne eligibility data. ACES employer name information does not permit the identification of separately owned franchises operating under the same business name. The employer name information used in this report is self-reported; it is not a required element of the application for public assistance and is not independently verified by DSHS.

222. FOSTER FARMS

Clients and non-clients with dependents with Washington Apple Health coverage, by type of coverage

Associated Washington Apple Health (Medicaid) clients and estimated medical and mental health expenditures PREPARED BY: DSHS Research and Data Analysis Division, October 2021

Employed Medicaid clients and their Medicaid-covered dependents

	January 2021	April 2021
Number of Employed Clients	46	43
Number Employed 0-91 Days with Firm	3	2
Number Employed 92-365 Days with Firm	8	7
Number Employed 366+ Days with Firm	35	34
Associated Medicaid Clients	94	85
Family Medical/Pregnant Women	3	3
Children's Medical and SCHIP	46	39
New Adult	44	42
Persons with Disabilities	1	1
Other Coverage	0	0
Monthly Medical and MH Expenditures - All Funds	\$28,037	\$25,947
General Fund-Federal	\$22,468	\$21,013
General Fund-State and Other Sources	\$5,569	\$4,935

Non-client individuals with dependents with Medicaid coverage

	January 2021	April 2021
Number of Employed Non-Clients	68	64
Number Employed 0-91 Days with Firm	1	0
Number Employed 92-365 Days with Firm	5	4
Number Employed 366+ Days with Firm	62	60
Associated Medicaid Clients	130	128
Family Medical/Pregnant Women	0	0
Children's Medical and SCHIP	126	125
New Adult	3	3
Persons with Disabilities	1	0
Other Coverage	0	0
Monthly Medical and MH Expenditures - All Funds	\$25,061	\$24,152
General Fund-Federal	\$13,157	\$12,647
General Fund-State and Other Sources	\$11,905	\$11,505

TOTAL

	January 2021	April 2021
Number of Employed Clients/Non-Clients	114	107
Number Employed 0-91 Days with Firm	4	2
Number Employed 92-365 Days with Firm	13	11
Number Employed 366+ Days with Firm	97	94
Associated Medicaid Clients	224	213
Family Medical/Pregnant Women	3	3
Children's Medical and SCHIP	172	164
New Adult	47	45
Persons with Disabilities	2	1
Other Coverage	0	0
Monthly Medical and MH Expenditures - All Funds	\$53,098	\$50,099
General Fund-Federal	\$35,625	\$33,660
General Fund-State and Other Sources	\$17,474	\$16,439

DATA SOURCES: This report is based on the analysis of Automated Client Eligibility System (ACES) employer name data linked to ProviderOne eligibility data. ACES employer name information does not permit the identification of separately owned franchises operating under the same business name. The employer name information used in this report is self-reported; it is not a required element of the application for public assistance and is not independently verified by DSHS.

223. VANCOUVER CLINIC

Clients and non-clients with dependents with Washington Apple Health coverage, by type of coverage

Associated Washington Apple Health (Medicaid) clients and estimated medical and mental health expenditures PREPARED BY: DSHS Research and Data Analysis Division, October 2021

Employed Medicaid clients and their Medicaid-covered dependents

	January 2021	April 2021
Number of Employed Clients	42	48
Number Employed 0-91 Days with Firm	3	1
Number Employed 92-365 Days with Firm	10	15
Number Employed 366+ Days with Firm	29	32
Associated Medicaid Clients	117	130
Family Medical/Pregnant Women	21	24
Children's Medical and SCHIP	69	77
New Adult	26	29
Persons with Disabilities	1	0
Other Coverage	0	0
Monthly Medical and MH Expenditures - All Funds	\$32,691	\$35,901
General Fund-Federal	\$21,322	\$23,501
General Fund-State and Other Sources	\$11,369	\$12,400

Non-client individuals with dependents with Medicaid coverage

	January 2021	April 2021
Number of Employed Non-Clients	63	67
Number Employed 0-91 Days with Firm	1	1
Number Employed 92-365 Days with Firm	5	7
Number Employed 366+ Days with Firm	57	59
Associated Medicaid Clients	107	114
Family Medical/Pregnant Women	0	0
Children's Medical and SCHIP	105	110
New Adult	2	4
Persons with Disabilities	0	0
Other Coverage	0	0
Monthly Medical and MH Expenditures - All Funds	\$20,097	\$21,819
General Fund-Federal	\$11,281	\$12,525
General Fund-State and Other Sources	\$8,816	\$9,294

TOTAL

	January 2021	April 2021
Number of Employed Clients/Non-Clients	105	115
Number Employed 0-91 Days with Firm	4	2
Number Employed 92-365 Days with Firm	15	22
Number Employed 366+ Days with Firm	86	91
Associated Medicaid Clients	224	244
Family Medical/Pregnant Women	21	24
Children's Medical and SCHIP	174	187
New Adult	28	33
Persons with Disabilities	1	0
Other Coverage	0	0
Monthly Medical and MH Expenditures - All Funds	\$52,789	\$57,720
General Fund-Federal	\$32,603	\$36,026
General Fund-State and Other Sources	\$20,185	\$21,694

DATA SOURCES: This report is based on the analysis of Automated Client Eligibility System (ACES) employer name data linked to ProviderOne eligibility data. ACES employer name information does not permit the identification of separately owned franchises operating under the same business name. The employer name information used in this report is self-reported; it is not a required element of the application for public assistance and is not independently verified by DSHS.

224. MOTEL 6

Clients and non-clients with dependents with Washington Apple Health coverage, by type of coverage

Associated Washington Apple Health (Medicaid) clients and estimated medical and mental health expenditures PREPARED BY: DSHS Research and Data Analysis Division, October 2021

Employed Medicaid clients and their Medicaid-covered dependents

	January 2021	April 2021
Number of Employed Clients	72	78
Number Employed 0-91 Days with Firm	6	6
Number Employed 92-365 Days with Firm	16	19
Number Employed 366+ Days with Firm	50	53
Associated Medicaid Clients	156	168
Family Medical/Pregnant Women	15	17
Children's Medical and SCHIP	82	89
New Adult	57	59
Persons with Disabilities	2	3
Other Coverage	0	0
Monthly Medical and MH Expenditures - All Funds	\$45,567	\$49,273
General Fund-Federal	\$33,582	\$35,874
General Fund-State and Other Sources	\$11,985	\$13,400

Non-client individuals with dependents with Medicaid coverage

	January 2021	April 2021
Number of Employed Non-Clients	36	32
Number Employed 0-91 Days with Firm	0	0
Number Employed 92-365 Days with Firm	7	7
Number Employed 366+ Days with Firm	29	25
Associated Medicaid Clients	65	54
Family Medical/Pregnant Women	0	0
Children's Medical and SCHIP	65	54
New Adult	0	0
Persons with Disabilities	0	0
Other Coverage	0	0
Monthly Medical and MH Expenditures - All Funds	\$11,831	\$9,800
General Fund-Federal	\$5,719	\$4,676
General Fund-State and Other Sources	\$6,111	\$5,123

TOTAL

	January 2021	April 2021
Number of Employed Clients/Non-Clients	108	110
Number Employed 0-91 Days with Firm	6	6
Number Employed 92-365 Days with Firm	23	26
Number Employed 366+ Days with Firm	79	78
Associated Medicaid Clients	221	222
Family Medical/Pregnant Women	15	17
Children's Medical and SCHIP	147	143
New Adult	57	59
Persons with Disabilities	2	3
Other Coverage	0	0
Monthly Medical and MH Expenditures - All Funds	\$57,398	\$59,073
General Fund-Federal	\$39,301	\$40,550
General Fund-State and Other Sources	\$18,096	\$18,523

DATA SOURCES: This report is based on the analysis of Automated Client Eligibility System (ACES) employer name data linked to ProviderOne eligibility data. ACES employer name information does not permit the identification of separately owned franchises operating under the same business name. The employer name information used in this report is self-reported; it is not a required element of the application for public assistance and is not independently verified by DSHS.

224. US CENSUS BUREAU

Clients and non-clients with dependents with Washington Apple Health coverage, by type of coverage

Associated Washington Apple Health (Medicaid) clients and estimated medical and mental health expenditures PREPARED BY: DSHS Research and Data Analysis Division, October 2021

Employed Medicaid clients and their Medicaid-covered dependents

	January 2021	April 2021
Number of Employed Clients	114	79
Number Employed 0-91 Days with Firm	0	0
Number Employed 92-365 Days with Firm	101	57
Number Employed 366+ Days with Firm	13	22
Associated Medicaid Clients	214	161
Family Medical/Pregnant Women	36	29
Children's Medical and SCHIP	87	67
New Adult	85	61
Persons with Disabilities	5	3
Other Coverage	1	1
Monthly Medical and MH Expenditures - All Funds	\$68,256	\$51,405
General Fund-Federal	\$50,337	\$37,318
General Fund-State and Other Sources	\$17,919	\$14,087

Non-client individuals with dependents with Medicaid coverage

	January 2021	April 2021
Number of Employed Non-Clients	13	12
Number Employed 0-91 Days with Firm	0	0
Number Employed 92-365 Days with Firm	11	9
Number Employed 366+ Days with Firm	2	3
Associated Medicaid Clients	22	20
Family Medical/Pregnant Women	0	0
Children's Medical and SCHIP	22	20
New Adult	0	0
Persons with Disabilities	0	0
Other Coverage	0	0
Monthly Medical and MH Expenditures - All Funds	\$4,064	\$3,695
General Fund-Federal	\$2,060	\$1,875
General Fund-State and Other Sources	\$2,005	\$1,820

TOTAL

	January 2021	April 2021
Number of Employed Clients/Non-Clients	127	91
Number Employed 0-91 Days with Firm	0	0
Number Employed 92-365 Days with Firm	112	66
Number Employed 366+ Days with Firm	15	25
Associated Medicaid Clients	236	181
Family Medical/Pregnant Women	36	29
Children's Medical and SCHIP	109	87
New Adult	85	61
Persons with Disabilities	5	3
Other Coverage	1	1
Monthly Medical and MH Expenditures - All Funds	\$72,321	\$55,100
General Fund-Federal	\$52,397	\$39,193
General Fund-State and Other Sources	\$19,924	\$15,907

DATA SOURCES: This report is based on the analysis of Automated Client Eligibility System (ACES) employer name data linked to ProviderOne eligibility data. ACES employer name information does not permit the identification of separately owned franchises operating under the same business name. The employer name information used in this report is self-reported; it is not a required element of the application for public assistance and is not independently verified by DSHS.

226. ROUNDTABLE PIZZA

Clients and non-clients with dependents with Washington Apple Health coverage, by type of coverage

Associated Washington Apple Health (Medicaid) clients and estimated medical and mental health expenditures PREPARED BY: DSHS Research and Data Analysis Division, October 2021

Employed Medicaid clients and their Medicaid-covered dependents

	January 2021	April 2021
Number of Employed Clients	97	92
Number Employed 0-91 Days with Firm	1	4
Number Employed 92-365 Days with Firm	13	10
Number Employed 366+ Days with Firm	83	78
Associated Medicaid Clients	129	121
Family Medical/Pregnant Women	13	16
Children's Medical and SCHIP	41	37
New Adult	71	65
Persons with Disabilities	4	3
Other Coverage	0	0
Monthly Medical and MH Expenditures - All Funds	\$43,723	\$41,678
General Fund-Federal	\$35,479	\$33,308
General Fund-State and Other Sources	\$8,244	\$8,370

Non-client individuals with dependents with Medicaid coverage

	January 2021	April 2021
Number of Employed Non-Clients	14	14
Number Employed 0-91 Days with Firm	0	0
Number Employed 92-365 Days with Firm	0	0
Number Employed 366+ Days with Firm	14	14
Associated Medicaid Clients	19	19
Family Medical/Pregnant Women	0	0
Children's Medical and SCHIP	17	17
New Adult	2	2
Persons with Disabilities	0	0
Other Coverage	0	0
Monthly Medical and MH Expenditures - All Funds	\$3,936	\$3,936
General Fund-Federal	\$2,406	\$2,406
General Fund-State and Other Sources	\$1,530	\$1,530

TOTAL

	January 2021	April 2021
Number of Employed Clients/Non-Clients	111	106
Number Employed 0-91 Days with Firm	1	4
Number Employed 92-365 Days with Firm	13	10
Number Employed 366+ Days with Firm	97	92
Associated Medicaid Clients	148	140
Family Medical/Pregnant Women	13	16
Children's Medical and SCHIP	58	54
New Adult	73	67
Persons with Disabilities	4	3
Other Coverage	0	0
Monthly Medical and MH Expenditures - All Funds	\$47,659	\$45,613
General Fund-Federal	\$37,884	\$35,713
General Fund-State and Other Sources	\$9,774	\$9,900

DATA SOURCES: This report is based on the analysis of Automated Client Eligibility System (ACES) employer name data linked to ProviderOne eligibility data. ACES employer name information does not permit the identification of separately owned franchises operating under the same business name. The employer name information used in this report is self-reported; it is not a required element of the application for public assistance and is not independently verified by DSHS.

227. BIG 5 SPORTING GOODS

Clients and non-clients with dependents with Washington Apple Health coverage, by type of coverage

Associated Washington Apple Health (Medicaid) clients and estimated medical and mental health expenditures PREPARED BY: DSHS Research and Data Analysis Division, October 2021

Employed Medicaid clients and their Medicaid-covered dependents


	January 2021	April 2021
Number of Employed Clients	86	95
Number Employed 0-91 Days with Firm	3	2
Number Employed 92-365 Days with Firm	13	18
Number Employed 366+ Days with Firm	70	75
Associated Medicaid Clients	119	139
Family Medical/Pregnant Women	10	13
Children's Medical and SCHIP	39	47
New Adult	70	79
Persons with Disabilities	0	0
Other Coverage	0	0
Monthly Medical and MH Expenditures - All Funds	\$39,517	\$45,847
General Fund-Federal	\$33,157	\$38,045
General Fund-State and Other Sources	\$6,360	\$7,803

Non-client individuals with dependents with Medicaid coverage

	January 2021	April 2021
Number of Employed Non-Clients	18	16
Number Employed 0-91 Days with Firm	1	0
Number Employed 92-365 Days with Firm	0	1
Number Employed 366+ Days with Firm	17	15
Associated Medicaid Clients	32	26
Family Medical/Pregnant Women	2	1
Children's Medical and SCHIP	29	24
New Adult	1	1
Persons with Disabilities	0	0
Other Coverage	0	0
Monthly Medical and MH Expenditures - All Funds	\$6,591	\$5,246
General Fund-Federal	\$3,624	\$2,952
General Fund-State and Other Sources	\$2,967	\$2,295

TOTAL

	January 2021	April 2021
Number of Employed Clients/Non-Clients	104	111
Number Employed 0-91 Days with Firm	4	2
Number Employed 92-365 Days with Firm	13	19
Number Employed 366+ Days with Firm	87	90
Associated Medicaid Clients	151	165
Family Medical/Pregnant Women	12	14
Children's Medical and SCHIP	68	71
New Adult	71	80
Persons with Disabilities	0	0
Other Coverage	0	0
Monthly Medical and MH Expenditures - All Funds	\$46,108	\$51,094
General Fund-Federal	\$36,781	\$40,996
General Fund-State and Other Sources	\$9,327	\$10,097



227. THE SEATTLE TIMES COMPANY

Clients and non-clients with dependents with Washington Apple Health coverage, by type of coverage Associated Washington Apple Health (Medicaid) clients and estimated medical and mental health expenditures

PREPARED BY: DSHS Research and Data Analysis Division, October 2021

Employed Medicaid clients and their Medicaid-covered dependents

	January 2021	April 2021
Number of Employed Clients	55	51
Number Employed 0-91 Days with Firm	0	1
Number Employed 92-365 Days with Firm	2	0
Number Employed 366+ Days with Firm	53	50
Associated Medicaid Clients	88	82
Family Medical/Pregnant Women	5	3
Children's Medical and SCHIP	35	30
New Adult	45	47
Persons with Disabilities	2	1
Other Coverage	1	1
Monthly Medical and MH Expenditures - All Funds	\$28,313	\$26,616
General Fund-Federal	\$22,702	\$22,236
General Fund-State and Other Sources	\$5,611	\$4,380

Non-client individuals with dependents with Medicaid coverage

	January 2021	April 2021
Number of Employed Non-Clients	55	54
Number Employed 0-91 Days with Firm	0	0
Number Employed 92-365 Days with Firm	1	1
Number Employed 366+ Days with Firm	54	53
Associated Medicaid Clients	86	87
Family Medical/Pregnant Women	1	1
Children's Medical and SCHIP	79	78
New Adult	6	8
Persons with Disabilities	0	0
Other Coverage	0	0
Monthly Medical and MH Expenditures - All Funds	\$17,307	\$17,920
General Fund-Federal	\$9,937	\$10,627
General Fund-State and Other Sources	\$7,370	\$7,294

TOTAL

	January 2021	April 2021
Number of Employed Clients/Non-Clients	110	105
Number Employed 0-91 Days with Firm	0	1
Number Employed 92-365 Days with Firm	3	1
Number Employed 366+ Days with Firm	107	103
Associated Medicaid Clients	174	169
Family Medical/Pregnant Women	6	4
Children's Medical and SCHIP	114	108
New Adult	51	55
Persons with Disabilities	2	1
Other Coverage	1	1
Monthly Medical and MH Expenditures - All Funds	\$45,621	\$44,537
General Fund-Federal	\$32,640	\$32,863
General Fund-State and Other Sources	\$12,981	\$11,673

DATA SOURCES: This report is based on the analysis of Automated Client Eligibility System (ACES) employer name data linked to ProviderOne eligibility data. ACES employer name information does not permit the identification of separately owned franchises operating under the same business name. The employer name information used in this report is self-reported; it is not a required element of the application for public assistance and is not independently verified by DSHS.

229. COLUMBIA FRUIT PACKERS INC

Clients and non-clients with dependents with Washington Apple Health coverage, by type of coverage

Associated Washington Apple Health (Medicaid) clients and estimated medical and mental health expenditures PREPARED BY: DSHS Research and Data Analysis Division, October 2021

Employed Medicaid clients and their Medicaid-covered dependents

	January 2021	April 2021
Number of Employed Clients	28	26
Number Employed 0-91 Days with Firm	0	0
Number Employed 92-365 Days with Firm	5	3
Number Employed 366+ Days with Firm	23	23
Associated Medicaid Clients	74	70
Family Medical/Pregnant Women	5	3
Children's Medical and SCHIP	38	37
New Adult	31	30
Persons with Disabilities	0	0
Other Coverage	0	0
Monthly Medical and MH Expenditures - All Funds	\$21,490	\$20,064
General Fund-Federal	\$16,679	\$15,774
General Fund-State and Other Sources	\$4,812	\$4,290

Non-client individuals with dependents with Medicaid coverage

	January 2021	April 2021
Number of Employed Non-Clients	80	80
Number Employed 0-91 Days with Firm	0	0
Number Employed 92-365 Days with Firm	11	9
Number Employed 366+ Days with Firm	69	71
Associated Medicaid Clients	137	134
Family Medical/Pregnant Women	0	0
Children's Medical and SCHIP	136	131
New Adult	1	3
Persons with Disabilities	0	0
Other Coverage	0	0
Monthly Medical and MH Expenditures - All Funds	\$25,203	\$24,986
General Fund-Federal	\$12,622	\$12,784
General Fund-State and Other Sources	\$12,582	\$12,202

TOTAL

	January 2021	April 2021
Number of Employed Clients/Non-Clients	108	106
Number Employed 0-91 Days with Firm	0	0
Number Employed 92-365 Days with Firm	16	12
Number Employed 366+ Days with Firm	92	94
Associated Medicaid Clients	211	204
Family Medical/Pregnant Women	5	3
Children's Medical and SCHIP	174	168
New Adult	32	33
Persons with Disabilities	0	0
Other Coverage	0	0
Monthly Medical and MH Expenditures - All Funds	\$46,693	\$45,051
General Fund-Federal	\$29,300	\$28,559
General Fund-State and Other Sources	\$17,393	\$16,492

DATA SOURCES: This report is based on the analysis of Automated Client Eligibility System (ACES) employer name data linked to ProviderOne eligibility data. ACES employer name information does not permit the identification of separately owned franchises operating under the same business name. The employer name information used in this report is self-reported; it is not a required element of the application for public assistance and is not independently verified by DSHS.

229. NORTHWEST RESTAURANTS

Clients and non-clients with dependents with Washington Apple Health coverage, by type of coverage

Associated Washington Apple Health (Medicaid) clients and estimated medical and mental health expenditures PREPARED BY: DSHS Research and Data Analysis Division, October 2021

Employed Medicaid clients and their Medicaid-covered dependents

	January 2021	April 2021
Number of Employed Clients	71	75
Number Employed 0-91 Days with Firm	3	1
Number Employed 92-365 Days with Firm	17	19
Number Employed 366+ Days with Firm	51	55
Associated Medicaid Clients	76	85
Family Medical/Pregnant Women	6	7
Children's Medical and SCHIP	21	28
New Adult	45	47
Persons with Disabilities	4	3
Other Coverage	0	0
Monthly Medical and MH Expenditures - All Funds	\$27,264	\$29,045
General Fund-Federal	\$22,245	\$23,573
General Fund-State and Other Sources	\$5,019	\$5,472

Non-client individuals with dependents with Medicaid coverage

	January 2021	April 2021
Number of Employed Non-Clients	33	35
Number Employed 0-91 Days with Firm	0	1
Number Employed 92-365 Days with Firm	0	0
Number Employed 366+ Days with Firm	33	34
Associated Medicaid Clients	49	52
Family Medical/Pregnant Women	1	0
Children's Medical and SCHIP	46	49
New Adult	2	3
Persons with Disabilities	0	0
Other Coverage	0	0
Monthly Medical and MH Expenditures - All Funds	\$9,574	\$10,106
General Fund-Federal	\$5,167	\$5,624
General Fund-State and Other Sources	\$4,407	\$4,482

TOTAL

	January 2021	April 2021
Number of Employed Clients/Non-Clients	104	110
Number Employed 0-91 Days with Firm	3	2
Number Employed 92-365 Days with Firm	17	19
Number Employed 366+ Days with Firm	84	89
Associated Medicaid Clients	125	137
Family Medical/Pregnant Women	7	7
Children's Medical and SCHIP	67	77
New Adult	47	50
Persons with Disabilities	4	3
Other Coverage	0	0
Monthly Medical and MH Expenditures - All Funds	\$36,838	\$39,151
General Fund-Federal	\$27,412	\$29,198
General Fund-State and Other Sources	\$9,426	\$9,953

DATA SOURCES: This report is based on the analysis of Automated Client Eligibility System (ACES) employer name data linked to ProviderOne eligibility data. ACES employer name information does not permit the identification of separately owned franchises operating under the same business name. The employer name information used in this report is self-reported; it is not a required element of the application for public assistance and is not independently verified by DSHS.

231. HEALTHPOINT

Clients and non-clients with dependents with Washington Apple Health coverage, by type of coverage

Associated Washington Apple Health (Medicaid) clients and estimated medical and mental health expenditures PREPARED BY: DSHS Research and Data Analysis Division, October 2021

Employed Medicaid clients and their Medicaid-covered dependents

	January 2021	April 2021
Number of Employed Clients	48	52
Number Employed 0-91 Days with Firm	6	4
Number Employed 92-365 Days with Firm	13	16
Number Employed 366+ Days with Firm	29	32
Associated Medicaid Clients	139	133
Family Medical/Pregnant Women	16	19
Children's Medical and SCHIP	90	82
New Adult	33	32
Persons with Disabilities	0	0
Other Coverage	0	0
Monthly Medical and MH Expenditures - All Funds	\$36,526	\$35,912
General Fund-Federal	\$24,634	\$24,136
General Fund-State and Other Sources	\$11,892	\$11,776

Non-client individuals with dependents with Medicaid coverage

	January 2021	April 2021
Number of Employed Non-Clients	53	58
Number Employed 0-91 Days with Firm	0	1
Number Employed 92-365 Days with Firm	2	0
Number Employed 366+ Days with Firm	51	57
Associated Medicaid Clients	105	110
Family Medical/Pregnant Women	0	0
Children's Medical and SCHIP	104	109
New Adult	1	1
Persons with Disabilities	0	0
Other Coverage	0	0
Monthly Medical and MH Expenditures - All Funds	\$19,548	\$20,465
General Fund-Federal	\$11,036	\$11,604
General Fund-State and Other Sources	\$8,512	\$8,861

TOTAL

	January 2021	April 2021
Number of Employed Clients/Non-Clients	101	110
Number Employed 0-91 Days with Firm	6	5
Number Employed 92-365 Days with Firm	15	16
Number Employed 366+ Days with Firm	80	89
Associated Medicaid Clients	244	243
Family Medical/Pregnant Women	16	19
Children's Medical and SCHIP	194	191
New Adult	34	33
Persons with Disabilities	0	0
Other Coverage	0	0
Monthly Medical and MH Expenditures - All Funds	\$56,074	\$56,377
General Fund-Federal	\$35,670	\$35,740
General Fund-State and Other Sources	\$20,404	\$20,637

231. ROSAUERS SUPERMARKETS

Clients and non-clients with dependents with Washington Apple Health coverage, by type of coverage

Associated Washington Apple Health (Medicaid) clients and estimated medical and mental health expenditures PREPARED BY: DSHS Research and Data Analysis Division, October 2021

Employed Medicaid clients and their Medicaid-covered dependents

	January 2021	April 2021
Number of Employed Clients	80	89
Number Employed 0-91 Days with Firm	3	2
Number Employed 92-365 Days with Firm	10	16
Number Employed 366+ Days with Firm	67	71
Associated Medicaid Clients	124	134
Family Medical/Pregnant Women	5	8
Children's Medical and SCHIP	46	48
New Adult	64	67
Persons with Disabilities	9	11
Other Coverage	0	0
Monthly Medical and MH Expenditures - All Funds	\$41,578	\$45,863
General Fund-Federal	\$33,039	\$35,756
General Fund-State and Other Sources	\$8,539	\$10,108

Non-client individuals with dependents with Medicaid coverage

	January 2021	April 2021
Number of Employed Non-Clients	22	20
Number Employed 0-91 Days with Firm	0	0
Number Employed 92-365 Days with Firm	0	0
Number Employed 366+ Days with Firm	22	20
Associated Medicaid Clients	30	28
Family Medical/Pregnant Women	0	0
Children's Medical and SCHIP	30	28
New Adult	0	0
Persons with Disabilities	0	0
Other Coverage	0	0
Monthly Medical and MH Expenditures - All Funds	\$5,537	\$5,168
General Fund-Federal	\$2,878	\$2,694
General Fund-State and Other Sources	\$2,659	\$2,474

TOTAL

· • · · · · =		
	January 2021	April 2021
Number of Employed Clients/Non-Clients	102	109
Number Employed 0-91 Days with Firm	3	2
Number Employed 92-365 Days with Firm	10	16
Number Employed 366+ Days with Firm	89	91
Associated Medicaid Clients	154	162
Family Medical/Pregnant Women	5	8
Children's Medical and SCHIP	76	76
New Adult	64	67
Persons with Disabilities	9	11
Other Coverage	0	0
Monthly Medical and MH Expenditures - All Funds	\$47,115	\$51,031
General Fund-Federal	\$35,917	\$38,449
General Fund-State and Other Sources	\$11,198	\$12,582

231. WESTERN WASHINGTON UNIVERSITY

Clients and non-clients with dependents with Washington Apple Health coverage, by type of coverage Associated Washington Apple Health (Medicaid) clients and estimated medical and mental health expenditures PREPARED BY: DSHS Research and Data Analysis Division, October 2021

Employed Medicaid clients and their Medicaid-covered dependents

	January 2021	April 2021
Number of Employed Clients	81	102
Number Employed 0-91 Days with Firm	0	8
Number Employed 92-365 Days with Firm	8	15
Number Employed 366+ Days with Firm	73	79
Associated Medicaid Clients	100	114
Family Medical/Pregnant Women	5	5
Children's Medical and SCHIP	20	19
New Adult	70	85
Persons with Disabilities	5	5
Other Coverage	0	0
Monthly Medical and MH Expenditures - All Funds	\$36,804	\$42,601
General Fund-Federal	\$31,800	\$37,570
General Fund-State and Other Sources	\$5,004	\$5,031

Non-client individuals with dependents with Medicaid coverage

	January 2021	April 2021
Number of Employed Non-Clients	14	14
Number Employed 0-91 Days with Firm	0	0
Number Employed 92-365 Days with Firm	1	0
Number Employed 366+ Days with Firm	13	14
Associated Medicaid Clients	20	18
Family Medical/Pregnant Women	2	1
Children's Medical and SCHIP	17	16
New Adult	0	0
Persons with Disabilities	1	1
Other Coverage	0	0
Monthly Medical and MH Expenditures - All Funds	\$4,705	\$4,101
General Fund-Federal	\$2,462	\$2,133
General Fund-State and Other Sources	\$2,243	\$1,968

TOTAL

	January 2021	April 2021
Number of Employed Clients/Non-Clients	95	116
Number Employed 0-91 Days with Firm	0	8
Number Employed 92-365 Days with Firm	9	15
Number Employed 366+ Days with Firm	86	93
Associated Medicaid Clients	120	132
Family Medical/Pregnant Women	7	6
Children's Medical and SCHIP	37	35
New Adult	70	85
Persons with Disabilities	6	6
Other Coverage	0	0
Monthly Medical and MH Expenditures - All Funds	\$41,509	\$46,702
General Fund-Federal	\$34,263	\$39,703
General Fund-State and Other Sources	\$7,246	\$6,999

DATA SOURCES: This report is based on the analysis of Automated Client Eligibility System (ACES) employer name data linked to ProviderOne eligibility data. ACES employer name information does not permit the identification of separately owned franchises operating under the same business name. The employer name information used in this report is self-reported; it is not a required element of the application for public assistance and is not independently verified by DSHS.

234. CONGDON PACKING COMPANY LLC

Clients and non-clients with dependents with Washington Apple Health coverage, by type of coverage

Associated Washington Apple Health (Medicaid) clients and estimated medical and mental health expenditures PREPARED BY: DSHS Research and Data Analysis Division, October 2021

Employed Medicaid clients and their Medicaid-covered dependents

	January 2021	April 2021
Number of Employed Clients	34	34
Number Employed 0-91 Days with Firm	2	0
Number Employed 92-365 Days with Firm	4	5
Number Employed 366+ Days with Firm	28	29
Associated Medicaid Clients	84	82
Family Medical/Pregnant Women	4	3
Children's Medical and SCHIP	43	41
New Adult	37	38
Persons with Disabilities	0	0
Other Coverage	0	0
Monthly Medical and MH Expenditures - All Funds	\$24,386	\$23,994
General Fund-Federal	\$19,275	\$19,270
General Fund-State and Other Sources	\$5,111	\$4,723

Non-client individuals with dependents with Medicaid coverage

	January 2021	April 2021
Number of Employed Non-Clients	71	71
Number Employed 0-91 Days with Firm	1	7
Number Employed 92-365 Days with Firm	7	5
Number Employed 366+ Days with Firm	63	59
Associated Medicaid Clients	147	146
Family Medical/Pregnant Women	0	0
Children's Medical and SCHIP	142	137
New Adult	5	9
Persons with Disabilities	0	0
Other Coverage	0	0
Monthly Medical and MH Expenditures - All Funds	\$27,689	\$28,450
General Fund-Federal	\$14,241	\$15,499
General Fund-State and Other Sources	\$13,448	\$12,951

TOTAL

	January 2021	April 2021
Number of Employed Clients/Non-Clients	105	105
Number Employed 0-91 Days with Firm	3	7
Number Employed 92-365 Days with Firm	11	10
Number Employed 366+ Days with Firm	91	88
Associated Medicaid Clients	231	228
Family Medical/Pregnant Women	4	3
Children's Medical and SCHIP	185	178
New Adult	42	47
Persons with Disabilities	0	0
Other Coverage	0	0
Monthly Medical and MH Expenditures - All Funds	\$52,075	\$52,444
General Fund-Federal	\$33,516	\$34,769
General Fund-State and Other Sources	\$18,559	\$17,675

DATA SOURCES: This report is based on the analysis of Automated Client Eligibility System (ACES) employer name data linked to ProviderOne eligibility data. ACES employer name information does not permit the identification of separately owned franchises operating under the same business name. The employer name information used in this report is self-reported; it is not a required element of the application for public assistance and is not independently verified by DSHS.

235. SKY CHEFS

Clients and non-clients with dependents with Washington Apple Health coverage, by type of coverage

Associated Washington Apple Health (Medicaid) clients and estimated medical and mental health expenditures PREPARED BY: DSHS Research and Data Analysis Division, October 2021

Employed Medicaid clients and their Medicaid-covered dependents

	January 2021	April 2021
Number of Employed Clients	55	63
Number Employed 0-91 Days with Firm	1	8
Number Employed 92-365 Days with Firm	4	9
Number Employed 366+ Days with Firm	50	46
Associated Medicaid Clients	126	159
Family Medical/Pregnant Women	10	13
Children's Medical and SCHIP	51	70
New Adult	63	74
Persons with Disabilities	1	1
Other Coverage	1	1
Monthly Medical and MH Expenditures - All Funds	\$39,825	\$48,946
General Fund-Federal	\$31,903	\$38,632
General Fund-State and Other Sources	\$7,922	\$10,315

Non-client individuals with dependents with Medicaid coverage

	January 2021	April 2021
Number of Employed Non-Clients	45	45
Number Employed 0-91 Days with Firm	1	5
Number Employed 92-365 Days with Firm	7	5
Number Employed 366+ Days with Firm	37	35
Associated Medicaid Clients	83	84
Family Medical/Pregnant Women	4	4
Children's Medical and SCHIP	76	75
New Adult	3	5
Persons with Disabilities	0	0
Other Coverage	0	0
Monthly Medical and MH Expenditures - All Funds	\$16,822	\$17,527
General Fund-Federal	\$9,093	\$9,912
General Fund-State and Other Sources	\$7,729	\$7,614

TOTAL

	January 2021	April 2021
Number of Employed Clients/Non-Clients	100	108
Number Employed 0-91 Days with Firm	2	13
Number Employed 92-365 Days with Firm	11	14
Number Employed 366+ Days with Firm	87	81
Associated Medicaid Clients	209	243
Family Medical/Pregnant Women	14	17
Children's Medical and SCHIP	127	145
New Adult	66	79
Persons with Disabilities	1	1
Other Coverage	1	1
Monthly Medical and MH Expenditures - All Funds	\$56,647	\$66,473
General Fund-Federal	\$40,996	\$48,544
General Fund-State and Other Sources	\$15,651	\$17,929

DATA SOURCES: This report is based on the analysis of Automated Client Eligibility System (ACES) employer name data linked to ProviderOne eligibility data. ACES employer name information does not permit the identification of separately owned franchises operating under the same business name. The employer name information used in this report is self-reported; it is not a required element of the application for public assistance and is not independently verified by DSHS.

236. DEL MONTE

Clients and non-clients with dependents with Washington Apple Health coverage, by type of coverage

Associated Washington Apple Health (Medicaid) clients and estimated medical and mental health expenditures PREPARED BY: DSHS Research and Data Analysis Division, October 2021

Employed Medicaid clients and their Medicaid-covered dependents

	January 2021	April 2021
Number of Employed Clients	84	81
Number Employed 0-91 Days with Firm	1	5
Number Employed 92-365 Days with Firm	31	24
Number Employed 366+ Days with Firm	52	52
Associated Medicaid Clients	152	159
Family Medical/Pregnant Women	18	18
Children's Medical and SCHIP	61	64
New Adult	73	76
Persons with Disabilities	0	0
Other Coverage	0	1
Monthly Medical and MH Expenditures - All Funds	\$47,963	\$50,052
General Fund-Federal	\$37,954	\$39,505
General Fund-State and Other Sources	\$10,009	\$10,547

Non-client individuals with dependents with Medicaid coverage

	January 2021	April 2021
Number of Employed Non-Clients	22	20
Number Employed 0-91 Days with Firm	1	1
Number Employed 92-365 Days with Firm	5	3
Number Employed 366+ Days with Firm	16	16
Associated Medicaid Clients	30	27
Family Medical/Pregnant Women	0	0
Children's Medical and SCHIP	25	22
New Adult	5	5
Persons with Disabilities	0	0
Other Coverage	0	0
Monthly Medical and MH Expenditures - All Funds	\$6,609	\$6,054
General Fund-Federal	\$4,344	\$4,067
General Fund-State and Other Sources	\$2,265	\$1,988

TOTAL

	January 2021	April 2021
Number of Employed Clients/Non-Clients	106	101
Number Employed 0-91 Days with Firm	2	6
Number Employed 92-365 Days with Firm	36	27
Number Employed 366+ Days with Firm	68	68
Associated Medicaid Clients	182	186
Family Medical/Pregnant Women	18	18
Children's Medical and SCHIP	86	86
New Adult	78	81
Persons with Disabilities	0	0
Other Coverage	0	1
Monthly Medical and MH Expenditures - All Funds	\$54,572	\$56,107
General Fund-Federal	\$42,298	\$43,572
General Fund-State and Other Sources	\$12,274	\$12,535

DATA SOURCES: This report is based on the analysis of Automated Client Eligibility System (ACES) employer name data linked to ProviderOne eligibility data. ACES employer name information does not permit the identification of separately owned franchises operating under the same business name. The employer name information used in this report is self-reported; it is not a required element of the application for public assistance and is not independently verified by DSHS.

236. SUNRISE STAFFING

Clients and non-clients with dependents with Washington Apple Health coverage, by type of coverage

Associated Washington Apple Health (Medicaid) clients and estimated medical and mental health expenditures PREPARED BY: DSHS Research and Data Analysis Division, October 2021

Employed Medicaid clients and their Medicaid-covered dependents

	January 2021	April 2021
Number of Employed Clients	89	96
Number Employed 0-91 Days with Firm	8	11
Number Employed 92-365 Days with Firm	27	29
Number Employed 366+ Days with Firm	54	56
Associated Medicaid Clients	125	142
Family Medical/Pregnant Women	11	15
Children's Medical and SCHIP	47	53
New Adult	61	65
Persons with Disabilities	6	8
Other Coverage	0	1
Monthly Medical and MH Expenditures - All Funds	\$41,430	\$47,577
General Fund-Federal	\$32,335	\$36,114
General Fund-State and Other Sources	\$9,095	\$11,464

Non-client individuals with dependents with Medicaid coverage

	January 2021	April 2021
Number of Employed Non-Clients	11	11
Number Employed 0-91 Days with Firm	1	0
Number Employed 92-365 Days with Firm	2	3
Number Employed 366+ Days with Firm	8	8
Associated Medicaid Clients	17	16
Family Medical/Pregnant Women	0	0
Children's Medical and SCHIP	17	16
New Adult	0	0
Persons with Disabilities	0	0
Other Coverage	0	0
Monthly Medical and MH Expenditures - All Funds	\$3,097	\$2,912
General Fund-Federal	\$1,493	\$1,400
General Fund-State and Other Sources	\$1,604	\$1,512

TOTAL

	January 2021	April 2021
Number of Employed Clients/Non-Clients	100	107
Number Employed 0-91 Days with Firm	9	11
Number Employed 92-365 Days with Firm	29	32
Number Employed 366+ Days with Firm	62	64
Associated Medicaid Clients	142	158
Family Medical/Pregnant Women	11	15
Children's Medical and SCHIP	64	69
New Adult	61	65
Persons with Disabilities	6	8
Other Coverage	0	1
Monthly Medical and MH Expenditures - All Funds	\$44,527	\$50,489
General Fund-Federal	\$33,828	\$37,514
General Fund-State and Other Sources	\$10,700	\$12,976

DATA SOURCES: This report is based on the analysis of Automated Client Eligibility System (ACES) employer name data linked to ProviderOne eligibility data. ACES employer name information does not permit the identification of separately owned franchises operating under the same business name. The employer name information used in this report is self-reported; it is not a required element of the application for public assistance and is not independently verified by DSHS.

238. SMART TALENT

Clients and non-clients with dependents with Washington Apple Health coverage, by type of coverage

Associated Washington Apple Health (Medicaid) clients and estimated medical and mental health expenditures PREPARED BY: DSHS Research and Data Analysis Division, October 2021

Employed Medicaid clients and their Medicaid-covered dependents

	January 2021	April 2021
Number of Employed Clients	79	82
Number Employed 0-91 Days with Firm	4	10
Number Employed 92-365 Days with Firm	22	20
Number Employed 366+ Days with Firm	53	52
Associated Medicaid Clients	122	113
Family Medical/Pregnant Women	15	17
Children's Medical and SCHIP	44	36
New Adult	62	59
Persons with Disabilities	1	1
Other Coverage	0	0
Monthly Medical and MH Expenditures - All Funds	\$39,900	\$38,067
General Fund-Federal	\$31,817	\$30,326
General Fund-State and Other Sources	\$8,083	\$7,741

Non-client individuals with dependents with Medicaid coverage

	January 2021	April 2021
Number of Employed Non-Clients	23	22
Number Employed 0-91 Days with Firm	2	1
Number Employed 92-365 Days with Firm	3	5
Number Employed 366+ Days with Firm	18	16
Associated Medicaid Clients	35	31
Family Medical/Pregnant Women	1	0
Children's Medical and SCHIP	34	30
New Adult	0	1
Persons with Disabilities	0	0
Other Coverage	0	0
Monthly Medical and MH Expenditures - All Funds	\$6,692	\$5,930
General Fund-Federal	\$3,538	\$3,349
General Fund-State and Other Sources	\$3,154	\$2,582

TOTAL

	January 2021	April 2021
Number of Employed Clients/Non-Clients	102	104
Number Employed 0-91 Days with Firm	6	11
Number Employed 92-365 Days with Firm	25	25
Number Employed 366+ Days with Firm	71	68
Associated Medicaid Clients	157	144
Family Medical/Pregnant Women	16	17
Children's Medical and SCHIP	78	66
New Adult	62	60
Persons with Disabilities	1	1
Other Coverage	0	0
Monthly Medical and MH Expenditures - All Funds	\$46,592	\$43,997
General Fund-Federal	\$35,355	\$33,675
General Fund-State and Other Sources	\$11,237	\$10,322

DATA SOURCES: This report is based on the analysis of Automated Client Eligibility System (ACES) employer name data linked to ProviderOne eligibility data. ACES employer name information does not permit the identification of separately owned franchises operating under the same business name. The employer name information used in this report is self-reported; it is not a required element of the application for public assistance and is not independently verified by DSHS.

239. ALLIANCE BUILDING

Clients and non-clients with dependents with Washington Apple Health coverage, by type of coverage

Associated Washington Apple Health (Medicaid) clients and estimated medical and mental health expenditures PREPARED BY: DSHS Research and Data Analysis Division, October 2021

Employed Medicaid clients and their Medicaid-covered dependents

	January 2021	April 2021
Number of Employed Clients	56	59
Number Employed 0-91 Days with Firm	1	2
Number Employed 92-365 Days with Firm	14	11
Number Employed 366+ Days with Firm	41	46
Associated Medicaid Clients	163	172
Family Medical/Pregnant Women	18	18
Children's Medical and SCHIP	90	97
New Adult	53	55
Persons with Disabilities	2	2
Other Coverage	0	0
Monthly Medical and MH Expenditures - All Funds	\$46,536	\$48,627
General Fund-Federal	\$33,412	\$34,841
General Fund-State and Other Sources	\$13,123	\$13,786

Non-client individuals with dependents with Medicaid coverage

	January 2021	April 2021
Number of Employed Non-Clients	48	42
Number Employed 0-91 Days with Firm	0	0
Number Employed 92-365 Days with Firm	1	0
Number Employed 366+ Days with Firm	47	42
Associated Medicaid Clients	96	81
Family Medical/Pregnant Women	1	0
Children's Medical and SCHIP	92	76
New Adult	3	5
Persons with Disabilities	0	0
Other Coverage	0	0
Monthly Medical and MH Expenditures - All Funds	\$18,510	\$15,931
General Fund-Federal	\$10,019	\$9,085
General Fund-State and Other Sources	\$8,491	\$6,846

TOTAL

	January 2021	April 2021
Number of Employed Clients/Non-Clients	104	101
Number Employed 0-91 Days with Firm	1	2
Number Employed 92-365 Days with Firm	15	11
Number Employed 366+ Days with Firm	88	88
Associated Medicaid Clients	259	253
Family Medical/Pregnant Women	19	18
Children's Medical and SCHIP	182	173
New Adult	56	60
Persons with Disabilities	2	2
Other Coverage	0	0
Monthly Medical and MH Expenditures - All Funds	\$65,046	\$64,558
General Fund-Federal	\$43,432	\$43,926
General Fund-State and Other Sources	\$21,614	\$20,632



240. THE CONFED TRIBES OF THE COLVILLE RESERVATION

Clients and non-clients with dependents with Washington Apple Health coverage, by type of coverage Associated Washington Apple Health (Medicaid) clients and estimated medical and mental health expenditures PREPARED BY: DSHS Research and Data Analysis Division, October 2021

Employed Medicaid clients and their Medicaid-covered dependents

	January 2021	April 2021
Number of Employed Clients	44	42
Number Employed 0-91 Days with Firm	0	2
Number Employed 92-365 Days with Firm	8	5
Number Employed 366+ Days with Firm	36	35
Associated Medicaid Clients	114	111
Family Medical/Pregnant Women	12	14
Children's Medical and SCHIP	64	63
New Adult	34	30
Persons with Disabilities	4	4
Other Coverage	0	0
Monthly Medical and MH Expenditures - All Funds	\$32,793	\$31,855
General Fund-Federal	\$23,014	\$21,780
General Fund-State and Other Sources	\$9,779	\$10,076

Non-client individuals with dependents with Medicaid coverage

	January 2021	April 2021
Number of Employed Non-Clients	58	59
Number Employed 0-91 Days with Firm	0	0
Number Employed 92-365 Days with Firm	2	3
Number Employed 366+ Days with Firm	56	56
Associated Medicaid Clients	107	108
Family Medical/Pregnant Women	0	0
Children's Medical and SCHIP	104	104
New Adult	2	4
Persons with Disabilities	0	0
Other Coverage	1	0
Monthly Medical and MH Expenditures - All Funds	\$20,247	\$20,740
General Fund-Federal	\$11,544	\$12,261
General Fund-State and Other Sources	\$8,703	\$8,479

TOTAL

	January 2021	April 2021
Number of Employed Clients/Non-Clients	102	101
Number Employed 0-91 Days with Firm	0	2
Number Employed 92-365 Days with Firm	10	8
Number Employed 366+ Days with Firm	92	91
Associated Medicaid Clients	221	219
Family Medical/Pregnant Women	12	14
Children's Medical and SCHIP	168	167
New Adult	36	34
Persons with Disabilities	4	4
Other Coverage	1	0
Monthly Medical and MH Expenditures - All Funds	\$53,040	\$52,596
General Fund-Federal	\$34,558	\$34,041
General Fund-State and Other Sources	\$18,482	\$18,555

DATA SOURCES: This report is based on the analysis of Automated Client Eligibility System (ACES) employer name data linked to ProviderOne eligibility data. ACES employer name information does not permit the identification of separately owned franchises operating under the same business name. The employer name information used in this report is self-reported; it is not a required element of the application for public assistance and is not independently verified by DSHS.

240. TWIN CITY FOODS INC

Clients and non-clients with dependents with Washington Apple Health coverage, by type of coverage

Associated Washington Apple Health (Medicaid) clients and estimated medical and mental health expenditures PREPARED BY: DSHS Research and Data Analysis Division, October 2021

Employed Medicaid clients and their Medicaid-covered dependents

	January 2021	April 2021
Number of Employed Clients	53	60
Number Employed 0-91 Days with Firm	0	5
Number Employed 92-365 Days with Firm	15	15
Number Employed 366+ Days with Firm	38	40
Associated Medicaid Clients	102	115
Family Medical/Pregnant Women	5	8
Children's Medical and SCHIP	49	55
New Adult	47	51
Persons with Disabilities	0	1
Other Coverage	1	0
Monthly Medical and MH Expenditures - All Funds	\$30,206	\$34,599
General Fund-Federal	\$24,038	\$27,061
General Fund-State and Other Sources	\$6,167	\$7,538

Non-client individuals with dependents with Medicaid coverage

	January 2021	April 2021
Number of Employed Non-Clients	43	47
Number Employed 0-91 Days with Firm	0	1
Number Employed 92-365 Days with Firm	7	8
Number Employed 366+ Days with Firm	36	38
Associated Medicaid Clients	81	91
Family Medical/Pregnant Women	1	1
Children's Medical and SCHIP	75	85
New Adult	4	4
Persons with Disabilities	1	1
Other Coverage	0	0
Monthly Medical and MH Expenditures - All Funds	\$16,324	\$18,127
General Fund-Federal	\$8,757	\$9,603
General Fund-State and Other Sources	\$7,567	\$8,524

TOTAL

	January 2021	April 2021
Number of Employed Clients/Non-Clients	96	107
Number Employed 0-91 Days with Firm	0	6
Number Employed 92-365 Days with Firm	22	23
Number Employed 366+ Days with Firm	74	78
Associated Medicaid Clients	183	206
Family Medical/Pregnant Women	6	9
Children's Medical and SCHIP	124	140
New Adult	51	55
Persons with Disabilities	1	2
Other Coverage	1	0
Monthly Medical and MH Expenditures - All Funds	\$46,529	\$52,725
General Fund-Federal	\$32,795	\$36,664
General Fund-State and Other Sources	\$13,734	\$16,062

DATA SOURCES: This report is based on the analysis of Automated Client Eligibility System (ACES) employer name data linked to ProviderOne eligibility data. ACES employer name information does not permit the identification of separately owned franchises operating under the same business name. The employer name information used in this report is self-reported; it is not a required element of the application for public assistance and is not independently verified by DSHS.

242. AVAMERE

Clients and non-clients with dependents with Washington Apple Health coverage, by type of coverage

Associated Washington Apple Health (Medicaid) clients and estimated medical and mental health expenditures PREPARED BY: DSHS Research and Data Analysis Division, October 2021

Employed Medicaid clients and their Medicaid-covered dependents

	January 2021	April 2021
Number of Employed Clients	68	77
Number Employed 0-91 Days with Firm	7	6
Number Employed 92-365 Days with Firm	16	22
Number Employed 366+ Days with Firm	45	49
Associated Medicaid Clients	165	177
Family Medical/Pregnant Women	19	22
Children's Medical and SCHIP	94	97
New Adult	50	55
Persons with Disabilities	2	3
Other Coverage	0	0
Monthly Medical and MH Expenditures - All Funds	\$46,953	\$51,492
General Fund-Federal	\$33,047	\$36,273
General Fund-State and Other Sources	\$13,906	\$15,219

Non-client individuals with dependents with Medicaid coverage

	January 2021	April 2021
Number of Employed Non-Clients	29	28
Number Employed 0-91 Days with Firm	1	0
Number Employed 92-365 Days with Firm	2	3
Number Employed 366+ Days with Firm	26	25
Associated Medicaid Clients	59	57
Family Medical/Pregnant Women	0	0
Children's Medical and SCHIP	56	55
New Adult	2	2
Persons with Disabilities	1	0
Other Coverage	0	0
Monthly Medical and MH Expenditures - All Funds	\$11,602	\$10,952
General Fund-Federal	\$6,266	\$6,023
General Fund-State and Other Sources	\$5,336	\$4,928

TOTAL

	January 2021	April 2021
Number of Employed Clients/Non-Clients	97	105
Number Employed 0-91 Days with Firm	8	6
Number Employed 92-365 Days with Firm	18	25
Number Employed 366+ Days with Firm	71	74
Associated Medicaid Clients	224	234
Family Medical/Pregnant Women	19	22
Children's Medical and SCHIP	150	152
New Adult	52	57
Persons with Disabilities	3	3
Other Coverage	0	0
Monthly Medical and MH Expenditures - All Funds	\$58,555	\$62,444
General Fund-Federal	\$39,313	\$42,297
General Fund-State and Other Sources	\$19,242	\$20,147

DATA SOURCES: This report is based on the analysis of Automated Client Eligibility System (ACES) employer name data linked to ProviderOne eligibility data. ACES employer name information does not permit the identification of separately owned franchises operating under the same business name. The employer name information used in this report is self-reported; it is not a required element of the application for public assistance and is not independently verified by DSHS.

243. HABITAT FOR HUMANITY

Clients and non-clients with dependents with Washington Apple Health coverage, by type of coverage

Associated Washington Apple Health (Medicaid) clients and estimated medical and mental health expenditures PREPARED BY: DSHS Research and Data Analysis Division, October 2021

Employed Medicaid clients and their Medicaid-covered dependents

	January 2021	April 2021
Number of Employed Clients	81	81
Number Employed 0-91 Days with Firm	12	10
Number Employed 92-365 Days with Firm	23	21
Number Employed 366+ Days with Firm	46	50
Associated Medicaid Clients	152	155
Family Medical/Pregnant Women	27	25
Children's Medical and SCHIP	69	72
New Adult	49	52
Persons with Disabilities	7	6
Other Coverage	0	0
Monthly Medical and MH Expenditures - All Funds	\$48,391	\$48,387
General Fund-Federal	\$33,574	\$34,146
General Fund-State and Other Sources	\$14,817	\$14,240

Non-client individuals with dependents with Medicaid coverage

	January 2021	April 2021
Number of Employed Non-Clients	19	19
Number Employed 0-91 Days with Firm	0	1
Number Employed 92-365 Days with Firm	4	2
Number Employed 366+ Days with Firm	15	16
Associated Medicaid Clients	27	29
Family Medical/Pregnant Women	0	0
Children's Medical and SCHIP	26	28
New Adult	1	1
Persons with Disabilities	0	0
Other Coverage	0	0
Monthly Medical and MH Expenditures - All Funds	\$5,191	\$5,559
General Fund-Federal	\$2,979	\$3,190
General Fund-State and Other Sources	\$2,212	\$2,368

TOTAL

	January 2021	April 2021
Number of Employed Clients/Non-Clients	100	100
Number Employed 0-91 Days with Firm	12	11
Number Employed 92-365 Days with Firm	27	23
Number Employed 366+ Days with Firm	61	66
Associated Medicaid Clients	179	184
Family Medical/Pregnant Women	27	25
Children's Medical and SCHIP	95	100
New Adult	50	53
Persons with Disabilities	7	6
Other Coverage	0	0
Monthly Medical and MH Expenditures - All Funds	\$53,582	\$53,946
General Fund-Federal	\$36,554	\$37,337
General Fund-State and Other Sources	\$17,029	\$16,609

DATA SOURCES: This report is based on the analysis of Automated Client Eligibility System (ACES) employer name data linked to ProviderOne eligibility data. ACES employer name information does not permit the identification of separately owned franchises operating under the same business name. The employer name information used in this report is self-reported; it is not a required element of the application for public assistance and is not independently verified by DSHS.

243. TRIDENT SEAFOODS

Clients and non-clients with dependents with Washington Apple Health coverage, by type of coverage

Associated Washington Apple Health (Medicaid) clients and estimated medical and mental health expenditures PREPARED BY: DSHS Research and Data Analysis Division, October 2021

Employed Medicaid clients and their Medicaid-covered dependents

	January 2021	April 2021
Number of Employed Clients	35	41
Number Employed 0-91 Days with Firm	1	0
Number Employed 92-365 Days with Firm	3	6
Number Employed 366+ Days with Firm	31	35
Associated Medicaid Clients	101	107
Family Medical/Pregnant Women	7	7
Children's Medical and SCHIP	50	50
New Adult	43	47
Persons with Disabilities	1	2
Other Coverage	0	1
Monthly Medical and MH Expenditures - All Funds	\$30,063	\$32,689
General Fund-Federal	\$23,262	\$25,280
General Fund-State and Other Sources	\$6,801	\$7,409

Non-client individuals with dependents with Medicaid coverage

	January 2021	April 2021
Number of Employed Non-Clients	63	61
Number Employed 0-91 Days with Firm	0	0
Number Employed 92-365 Days with Firm	1	2
Number Employed 366+ Days with Firm	62	59
Associated Medicaid Clients	113	115
Family Medical/Pregnant Women	0	1
Children's Medical and SCHIP	106	108
New Adult	7	6
Persons with Disabilities	0	0
Other Coverage	0	0
Monthly Medical and MH Expenditures - All Funds	\$22,282	\$22,632
General Fund-Federal	\$13,248	\$13,121
General Fund-State and Other Sources	\$9,033	\$9,511

TOTAL

	January 2021	April 2021
Number of Employed Clients/Non-Clients	98	102
Number Employed 0-91 Days with Firm	1	0
Number Employed 92-365 Days with Firm	4	8
Number Employed 366+ Days with Firm	93	94
Associated Medicaid Clients	214	222
Family Medical/Pregnant Women	7	8
Children's Medical and SCHIP	156	158
New Adult	50	53
Persons with Disabilities	1	2
Other Coverage	0	1
Monthly Medical and MH Expenditures - All Funds	\$52,345	\$55,321
General Fund-Federal	\$36,510	\$38,401
General Fund-State and Other Sources	\$15,835	\$16,920



245. EASTERN WASHINGTON UNIVERSITY

Clients and non-clients with dependents with Washington Apple Health coverage, by type of coverage Associated Washington Apple Health (Medicaid) clients and estimated medical and mental health expenditures PREPARED BY: DSHS Research and Data Analysis Division, October 2021

Employed Medicaid clients and their Medicaid-covered dependents

	January 2021	April 2021
Number of Employed Clients	79	79
Number Employed 0-91 Days with Firm	3	2
Number Employed 92-365 Days with Firm	7	10
Number Employed 366+ Days with Firm	69	67
Associated Medicaid Clients	111	114
Family Medical/Pregnant Women	10	11
Children's Medical and SCHIP	31	34
New Adult	67	68
Persons with Disabilities	3	1
Other Coverage	0	0
Monthly Medical and MH Expenditures - All Funds	\$38,290	\$38,760
General Fund-Federal	\$31,969	\$32,395
General Fund-State and Other Sources	\$6,321	\$6,364

Non-client individuals with dependents with Medicaid coverage

	January 2021	April 2021
Number of Employed Non-Clients	20	21
Number Employed 0-91 Days with Firm	0	0
Number Employed 92-365 Days with Firm	0	0
Number Employed 366+ Days with Firm	20	21
Associated Medicaid Clients	38	38
Family Medical/Pregnant Women	2	1
Children's Medical and SCHIP	33	34
New Adult	3	3
Persons with Disabilities	0	0
Other Coverage	0	0
Monthly Medical and MH Expenditures - All Funds	\$8,128	\$7,892
General Fund-Federal	\$4,776	\$4,657
General Fund-State and Other Sources	\$3,353	\$3,235

TOTAL

	January 2021	April 2021
Number of Employed Clients/Non-Clients	99	100
Number Employed 0-91 Days with Firm	3	2
Number Employed 92-365 Days with Firm	7	10
Number Employed 366+ Days with Firm	89	88
Associated Medicaid Clients	149	152
Family Medical/Pregnant Women	12	12
Children's Medical and SCHIP	64	68
New Adult	70	71
Persons with Disabilities	3	1
Other Coverage	0	0
Monthly Medical and MH Expenditures - All Funds	\$46,418	\$46,652
General Fund-Federal	\$36,745	\$37,053
General Fund-State and Other Sources	\$9,674	\$9,599



246. VANCOUVER SCHOOL DISTRICT

Clients and non-clients with dependents with Washington Apple Health coverage, by type of coverage

Associated Washington Apple Health (Medicaid) clients and estimated medical and mental health expenditures PREPARED BY: DSHS Research and Data Analysis Division, October 2021

Employed Medicaid clients and their Medicaid-covered dependents

	January 2021	April 2021
Number of Employed Clients	48	53
Number Employed 0-91 Days with Firm	0	5
Number Employed 92-365 Days with Firm	1	2
Number Employed 366+ Days with Firm	47	46
Associated Medicaid Clients	108	121
Family Medical/Pregnant Women	5	8
Children's Medical and SCHIP	57	61
New Adult	45	51
Persons with Disabilities	0	0
Other Coverage	1	1
Monthly Medical and MH Expenditures - All Funds	\$30,881	\$35,276
General Fund-Federal	\$24,076	\$27,422
General Fund-State and Other Sources	\$6,806	\$7,855

Non-client individuals with dependents with Medicaid coverage

	January 2021	April 2021
Number of Employed Non-Clients	48	49
Number Employed 0-91 Days with Firm	0	1
Number Employed 92-365 Days with Firm	0	0
Number Employed 366+ Days with Firm	48	48
Associated Medicaid Clients	81	79
Family Medical/Pregnant Women	0	0
Children's Medical and SCHIP	75	73
New Adult	5	5
Persons with Disabilities	1	1
Other Coverage	0	0
Monthly Medical and MH Expenditures - All Funds	\$16,539	\$16,175
General Fund-Federal	\$9,885	\$9,621
General Fund-State and Other Sources	\$6,654	\$6,554

TOTAL

	January 2021	April 2021
Number of Employed Clients/Non-Clients	96	102
Number Employed 0-91 Days with Firm	0	6
Number Employed 92-365 Days with Firm	1	2
Number Employed 366+ Days with Firm	95	94
Associated Medicaid Clients	189	200
Family Medical/Pregnant Women	5	8
Children's Medical and SCHIP	132	134
New Adult	50	56
Persons with Disabilities	1	1
Other Coverage	1	1
Monthly Medical and MH Expenditures - All Funds	\$47,420	\$51,451
General Fund-Federal	\$33,961	\$37,042
General Fund-State and Other Sources	\$13,459	\$14,409

DATA SOURCES: This report is based on the analysis of Automated Client Eligibility System (ACES) employer name data linked to ProviderOne eligibility data. ACES employer name information does not permit the identification of separately owned franchises operating under the same business name. The employer name information used in this report is self-reported; it is not a required element of the application for public assistance and is not independently verified by DSHS.

247. ASTRIA SUNNYSIDE HOSPITAL

Clients and non-clients with dependents with Washington Apple Health coverage, by type of coverage Associated Washington Apple Health (Medicaid) clients and estimated medical and mental health expenditures PREPARED BY: DSHS Research and Data Analysis Division, October 2021

Employed Medicaid clients and their Medicaid-covered dependents

	January 2021	April 2021
Number of Employed Clients	55	60
Number Employed 0-91 Days with Firm	1	2
Number Employed 92-365 Days with Firm	4	5
Number Employed 366+ Days with Firm	50	53
Associated Medicaid Clients	187	191
Family Medical/Pregnant Women	19	16
Children's Medical and SCHIP	124	124
New Adult	44	51
Persons with Disabilities	0	0
Other Coverage	0	0
Monthly Medical and MH Expenditures - All Funds	\$48,464	\$49,992
General Fund-Federal	\$32,654	\$34,758
General Fund-State and Other Sources	\$15,810	\$15,234


Non-client individuals with dependents with Medicaid coverage

	January 2021	April 2021
Number of Employed Non-Clients	39	42
Number Employed 0-91 Days with Firm	0	0
Number Employed 92-365 Days with Firm	2	2
Number Employed 366+ Days with Firm	37	40
Associated Medicaid Clients	77	86
Family Medical/Pregnant Women	0	0
Children's Medical and SCHIP	74	83
New Adult	3	3
Persons with Disabilities	0	0
Other Coverage	0	0
Monthly Medical and MH Expenditures - All Funds	\$14,842	\$16,499
General Fund-Federal	\$8,462	\$9,373
General Fund-State and Other Sources	\$6,380	\$7,127

TOTAL

	January 2021	April 2021
Number of Employed Clients/Non-Clients	94	102
Number Employed 0-91 Days with Firm	1	2
Number Employed 92-365 Days with Firm	6	7
Number Employed 366+ Days with Firm	87	93
Associated Medicaid Clients	264	277
Family Medical/Pregnant Women	19	16
Children's Medical and SCHIP	198	207
New Adult	47	54
Persons with Disabilities	0	0
Other Coverage	0	0
Monthly Medical and MH Expenditures - All Funds	\$63,305	\$66,491
General Fund-Federal	\$41,115	\$44,130
General Fund-State and Other Sources	\$22,190	\$22,361

DATA SOURCES: This report is based on the analysis of Automated Client Eligibility System (ACES) employer name data linked to ProviderOne eligibility data. ACES employer name information does not permit the identification of separately owned franchises operating under the same business name. The employer name information used in this report is self-reported; it is not a required element of the application for public assistance and is not independently verified by DSHS.



247. BRIGHT HORIZONS

Clients and non-clients with dependents with Washington Apple Health coverage, by type of coverage

Associated Washington Apple Health (Medicaid) clients and estimated medical and mental health expenditures PREPARED BY: DSHS Research and Data Analysis Division, October 2021

Employed Medicaid clients and their Medicaid-covered dependents

	January 2021	April 2021
Number of Employed Clients	65	68
Number Employed 0-91 Days with Firm	1	3
Number Employed 92-365 Days with Firm	8	8
Number Employed 366+ Days with Firm	56	57
Associated Medicaid Clients	133	134
Family Medical/Pregnant Women	7	10
Children's Medical and SCHIP	56	56
New Adult	70	67
Persons with Disabilities	0	0
Other Coverage	0	1
Monthly Medical and MH Expenditures - All Funds	\$41,166	\$41,580
General Fund-Federal	\$33,925	\$33,554
General Fund-State and Other Sources	\$7,240	\$8,026

Non-client individuals with dependents with Medicaid coverage

	January 2021	April 2021
Number of Employed Non-Clients	32	31
Number Employed 0-91 Days with Firm	0	0
Number Employed 92-365 Days with Firm	2	2
Number Employed 366+ Days with Firm	30	29
Associated Medicaid Clients	43	42
Family Medical/Pregnant Women	0	0
Children's Medical and SCHIP	42	41
New Adult	0	1
Persons with Disabilities	0	0
Other Coverage	1	0
Monthly Medical and MH Expenditures - All Funds	\$8,046	\$7,956
General Fund-Federal	\$4,237	\$4,471
General Fund-State and Other Sources	\$3,809	\$3,485

TOTAL

	January 2021	April 2021
Number of Employed Clients/Non-Clients	97	99
Number Employed 0-91 Days with Firm	1	3
Number Employed 92-365 Days with Firm	10	10
Number Employed 366+ Days with Firm	86	86
Associated Medicaid Clients	176	176
Family Medical/Pregnant Women	7	10
Children's Medical and SCHIP	98	97
New Adult	70	68
Persons with Disabilities	0	0
Other Coverage	1	1
Monthly Medical and MH Expenditures - All Funds	\$49,212	\$49,536
General Fund-Federal	\$38,162	\$38,025
General Fund-State and Other Sources	\$11,049	\$11,511

DATA SOURCES: This report is based on the analysis of Automated Client Eligibility System (ACES) employer name data linked to ProviderOne eligibility data. ACES employer name information does not permit the identification of separately owned franchises operating under the same business name. The employer name information used in this report is self-reported; it is not a required element of the application for public assistance and is not independently verified by DSHS.



249. DELTA AIRLINES

Clients and non-clients with dependents with Washington Apple Health coverage, by type of coverage

Associated Washington Apple Health (Medicaid) clients and estimated medical and mental health expenditures PREPARED BY: DSHS Research and Data Analysis Division, October 2021

Employed Medicaid clients and their Medicaid-covered dependents

	January 2021	April 2021
Number of Employed Clients	60	67
Number Employed 0-91 Days with Firm	1	0
Number Employed 92-365 Days with Firm	7	4
Number Employed 366+ Days with Firm	52	63
Associated Medicaid Clients	155	145
Family Medical/Pregnant Women	16	20
Children's Medical and SCHIP	85	72
New Adult	54	53
Persons with Disabilities	0	0
Other Coverage	0	0
Monthly Medical and MH Expenditures - All Funds	\$43,980	\$42,863
General Fund-Federal	\$32,326	\$31,576
General Fund-State and Other Sources	\$11,654	\$11,287

Non-client individuals with dependents with Medicaid coverage

	January 2021	April 2021
Number of Employed Non-Clients	34	34
Number Employed 0-91 Days with Firm	0	0
Number Employed 92-365 Days with Firm	2	1
Number Employed 366+ Days with Firm	32	33
Associated Medicaid Clients	85	89
Family Medical/Pregnant Women	1	2
Children's Medical and SCHIP	80	83
New Adult	4	4
Persons with Disabilities	0	0
Other Coverage	0	0
Monthly Medical and MH Expenditures - All Funds	\$16,767	\$17,740
General Fund-Federal	\$9,670	\$10,185
General Fund-State and Other Sources	\$7,096	\$7,556

TOTAL

	January 2021	April 2021
Number of Employed Clients/Non-Clients	94	101
Number Employed 0-91 Days with Firm	1	0
Number Employed 92-365 Days with Firm	9	5
Number Employed 366+ Days with Firm	84	96
Associated Medicaid Clients	240	234
Family Medical/Pregnant Women	17	22
Children's Medical and SCHIP	165	155
New Adult	58	57
Persons with Disabilities	0	0
Other Coverage	0	0
Monthly Medical and MH Expenditures - All Funds	\$60,747	\$60,603
General Fund-Federal	\$41,996	\$41,761
General Fund-State and Other Sources	\$18,750	\$18,843

DATA SOURCES: This report is based on the analysis of Automated Client Eligibility System (ACES) employer name data linked to ProviderOne eligibility data. ACES employer name information does not permit the identification of separately owned franchises operating under the same business name. The employer name information used in this report is self-reported; it is not a required element of the application for public assistance and is not independently verified by DSHS.

249. SWISSPORT USA INC

Clients and non-clients with dependents with Washington Apple Health coverage, by type of coverage

Associated Washington Apple Health (Medicaid) clients and estimated medical and mental health expenditures PREPARED BY: DSHS Research and Data Analysis Division, October 2021

Employed Medicaid clients and their Medicaid-covered dependents

	January 2021	April 2021
Number of Employed Clients	60	69
Number Employed 0-91 Days with Firm	2	2
Number Employed 92-365 Days with Firm	9	12
Number Employed 366+ Days with Firm	49	55
Associated Medicaid Clients	157	180
Family Medical/Pregnant Women	18	21
Children's Medical and SCHIP	82	92
New Adult	56	66
Persons with Disabilities	1	1
Other Coverage	0	0
Monthly Medical and MH Expenditures - All Funds	\$45,793	\$52,892
General Fund-Federal	\$33,615	\$39,079
General Fund-State and Other Sources	\$12,178	\$13,813

Non-client individuals with dependents with Medicaid coverage

	January 2021	April 2021
Number of Employed Non-Clients	33	33
Number Employed 0-91 Days with Firm	0	0
Number Employed 92-365 Days with Firm	0	0
Number Employed 366+ Days with Firm	33	33
Associated Medicaid Clients	84	84
Family Medical/Pregnant Women	1	1
Children's Medical and SCHIP	73	75
New Adult	10	8
Persons with Disabilities	0	0
Other Coverage	0	0
Monthly Medical and MH Expenditures - All Funds	\$17,871	\$17,443
General Fund-Federal	\$11,289	\$10,692
General Fund-State and Other Sources	\$6,582	\$6,751

TOTAL

	January 2021	April 2021
Number of Employed Clients/Non-Clients	93	102
Number Employed 0-91 Days with Firm	2	2
Number Employed 92-365 Days with Firm	9	12
Number Employed 366+ Days with Firm	82	88
Associated Medicaid Clients	241	264
Family Medical/Pregnant Women	19	22
Children's Medical and SCHIP	155	167
New Adult	66	74
Persons with Disabilities	1	1
Other Coverage	0	0
Monthly Medical and MH Expenditures - All Funds	\$63,664	\$70,335
General Fund-Federal	\$44,904	\$49,771
General Fund-State and Other Sources	\$18,760	\$20,565

DATA SOURCES: This report is based on the analysis of Automated Client Eligibility System (ACES) employer name data linked to ProviderOne eligibility data. ACES employer name information does not permit the identification of separately owned franchises operating under the same business name. The employer name information used in this report is self-reported; it is not a required element of the application for public assistance and is not independently verified by DSHS.

251. H & R BLOCK

Clients and non-clients with dependents with Washington Apple Health coverage, by type of coverage

Associated Washington Apple Health (Medicaid) clients and estimated medical and mental health expenditures PREPARED BY: DSHS Research and Data Analysis Division, October 2021

Employed Medicaid clients and their Medicaid-covered dependents

	January 2021	April 2021
Number of Employed Clients	67	99
Number Employed 0-91 Days with Firm	15	12
Number Employed 92-365 Days with Firm	8	36
Number Employed 366+ Days with Firm	44	51
Associated Medicaid Clients	136	191
Family Medical/Pregnant Women	18	20
Children's Medical and SCHIP	69	88
New Adult	49	80
Persons with Disabilities	0	3
Other Coverage	0	0
Monthly Medical and MH Expenditures - All Funds	\$39,871	\$58,404
General Fund-Federal	\$29,314	\$44,515
General Fund-State and Other Sources	\$10,557	\$13,890

Non-client individuals with dependents with Medicaid coverage

	January 2021	April 2021
Number of Employed Non-Clients	12	16
Number Employed 0-91 Days with Firm	0	0
Number Employed 92-365 Days with Firm	2	4
Number Employed 366+ Days with Firm	10	12
Associated Medicaid Clients	9	19
Family Medical/Pregnant Women	0	0
Children's Medical and SCHIP	9	19
New Adult	0	0
Persons with Disabilities	0	0
Other Coverage	0	0
Monthly Medical and MH Expenditures - All Funds	\$1,650	\$3,499
General Fund-Federal	\$1,017	\$1,941
General Fund-State and Other Sources	\$633	\$1,557

TOTAL

	January 2021	April 2021
Number of Employed Clients/Non-Clients	79	115
Number Employed 0-91 Days with Firm	15	12
Number Employed 92-365 Days with Firm	10	40
Number Employed 366+ Days with Firm	54	63
Associated Medicaid Clients	145	210
Family Medical/Pregnant Women	18	20
Children's Medical and SCHIP	78	107
New Adult	49	80
Persons with Disabilities	0	3
Other Coverage	0	0
Monthly Medical and MH Expenditures - All Funds	\$41,522	\$61,903
General Fund-Federal	\$30,332	\$46,456
General Fund-State and Other Sources	\$11,190	\$15,447

DATA SOURCES: This report is based on the analysis of Automated Client Eligibility System (ACES) employer name data linked to ProviderOne eligibility data. ACES employer name information does not permit the identification of separately owned franchises operating under the same business name. The employer name information used in this report is self-reported; it is not a required element of the application for public assistance and is not independently verified by DSHS.

252. U-HAUL

Clients and non-clients with dependents with Washington Apple Health coverage, by type of coverage

Associated Washington Apple Health (Medicaid) clients and estimated medical and mental health expenditures PREPARED BY: DSHS Research and Data Analysis Division, October 2021

Employed Medicaid clients and their Medicaid-covered dependents

	January 2021	April 2021
Number of Employed Clients	71	79
Number Employed 0-91 Days with Firm	2	4
Number Employed 92-365 Days with Firm	21	20
Number Employed 366+ Days with Firm	48	55
Associated Medicaid Clients	122	126
Family Medical/Pregnant Women	13	12
Children's Medical and SCHIP	49	47
New Adult	57	63
Persons with Disabilities	3	4
Other Coverage	0	0
Monthly Medical and MH Expenditures - All Funds	\$38,892	\$41,222
General Fund-Federal	\$30,356	\$32,670
General Fund-State and Other Sources	\$8,536	\$8,553

Non-client individuals with dependents with Medicaid coverage

	January 2021	April 2021
Number of Employed Non-Clients	22	21
Number Employed 0-91 Days with Firm	0	0
Number Employed 92-365 Days with Firm	3	2
Number Employed 366+ Days with Firm	19	19
Associated Medicaid Clients	33	34
Family Medical/Pregnant Women	1	1
Children's Medical and SCHIP	29	31
New Adult	3	2
Persons with Disabilities	0	0
Other Coverage	0	0
Monthly Medical and MH Expenditures - All Funds	\$6,960	\$6,933
General Fund-Federal	\$4,301	\$4,069
General Fund-State and Other Sources	\$2,659	\$2,864

TOTAL

	January 2021	April 2021
Number of Employed Clients/Non-Clients	93	100
Number Employed 0-91 Days with Firm	2	4
Number Employed 92-365 Days with Firm	24	22
Number Employed 366+ Days with Firm	67	74
Associated Medicaid Clients	155	160
Family Medical/Pregnant Women	14	13
Children's Medical and SCHIP	78	78
New Adult	60	65
Persons with Disabilities	3	4
Other Coverage	0	0
Monthly Medical and MH Expenditures - All Funds	\$45,853	\$48,156
General Fund-Federal	\$34,658	\$36,739
General Fund-State and Other Sources	\$11,195	\$11,417

DATA SOURCES: This report is based on the analysis of Automated Client Eligibility System (ACES) employer name data linked to ProviderOne eligibility data. ACES employer name information does not permit the identification of separately owned franchises operating under the same business name. The employer name information used in this report is self-reported; it is not a required element of the application for public assistance and is not independently verified by DSHS.

253. ROY FARMS

Clients and non-clients with dependents with Washington Apple Health coverage, by type of coverage

Associated Washington Apple Health (Medicaid) clients and estimated medical and mental health expenditures PREPARED BY: DSHS Research and Data Analysis Division, October 2021

Employed Medicaid clients and their Medicaid-covered dependents

	January 2021	April 2021
Number of Employed Clients	18	17
Number Employed 0-91 Days with Firm	0	1
Number Employed 92-365 Days with Firm	1	2
Number Employed 366+ Days with Firm	17	14
Associated Medicaid Clients	37	42
Family Medical/Pregnant Women	1	2
Children's Medical and SCHIP	23	26
New Adult	13	14
Persons with Disabilities	0	0
Other Coverage	0	0
Monthly Medical and MH Expenditures - All Funds	\$9,811	\$11,230
General Fund-Federal	\$7,338	\$8,295
General Fund-State and Other Sources	\$2,473	\$2,935

Non-client individuals with dependents with Medicaid coverage

	January 2021	April 2021
Number of Employed Non-Clients	80	77
Number Employed 0-91 Days with Firm	1	2
Number Employed 92-365 Days with Firm	11	6
Number Employed 366+ Days with Firm	68	69
Associated Medicaid Clients	180	171
Family Medical/Pregnant Women	0	0
Children's Medical and SCHIP	174	165
New Adult	6	6
Persons with Disabilities	0	0
Other Coverage	0	0
Monthly Medical and MH Expenditures - All Funds	\$33,853	\$32,280
General Fund-Federal	\$17,539	\$16,864
General Fund-State and Other Sources	\$16,314	\$15,416

TOTAL

	January 2021	April 2021
Number of Employed Clients/Non-Clients	98	94
Number Employed 0-91 Days with Firm	1	3
Number Employed 92-365 Days with Firm	12	8
Number Employed 366+ Days with Firm	85	83
Associated Medicaid Clients	217	213
Family Medical/Pregnant Women	1	2
Children's Medical and SCHIP	197	191
New Adult	19	20
Persons with Disabilities	0	0
Other Coverage	0	0
Monthly Medical and MH Expenditures - All Funds	\$43,664	\$43,511
General Fund-Federal	\$24,877	\$25,159
General Fund-State and Other Sources	\$18,787	\$18,352

DATA SOURCES: This report is based on the analysis of Automated Client Eligibility System (ACES) employer name data linked to ProviderOne eligibility data. ACES employer name information does not permit the identification of separately owned franchises operating under the same business name. The employer name information used in this report is self-reported; it is not a required element of the application for public assistance and is not independently verified by DSHS.

253. UNITED NATURAL FOODS

Clients and non-clients with dependents with Washington Apple Health coverage, by type of coverage Associated Washington Apple Health (Medicaid) clients and estimated medical and mental health expenditures PREPARED BY: DSHS Research and Data Analysis Division, October 2021

Employed Medicaid clients and their Medicaid-covered dependents

	January 2021	April 2021
Number of Employed Clients	66	66
Number Employed 0-91 Days with Firm	13	5
Number Employed 92-365 Days with Firm	28	34
Number Employed 366+ Days with Firm	25	27
Associated Medicaid Clients	160	151
Family Medical/Pregnant Women	26	29
Children's Medical and SCHIP	83	75
New Adult	50	46
Persons with Disabilities	1	1
Other Coverage	0	0
Monthly Medical and MH Expenditures - All Funds	\$47,324	\$45,144
General Fund-Federal	\$33,232	\$31,377
General Fund-State and Other Sources	\$14,092	\$13,767

Non-client individuals with dependents with Medicaid coverage

	January 2021	April 2021
Number of Employed Non-Clients	29	31
Number Employed 0-91 Days with Firm	2	1
Number Employed 92-365 Days with Firm	4	6
Number Employed 366+ Days with Firm	23	24
Associated Medicaid Clients	75	80
Family Medical/Pregnant Women	5	4
Children's Medical and SCHIP	66	71
New Adult	3	5
Persons with Disabilities	1	0
Other Coverage	0	0
Monthly Medical and MH Expenditures - All Funds	\$16,189	\$16,765
General Fund-Federal	\$9,245	\$9,861
General Fund-State and Other Sources	\$6,944	\$6,904

TOTAL

	January 2021	April 2021
Number of Employed Clients/Non-Clients	95	97
Number Employed 0-91 Days with Firm	15	6
Number Employed 92-365 Days with Firm	32	40
Number Employed 366+ Days with Firm	48	51
Associated Medicaid Clients	235	231
Family Medical/Pregnant Women	31	33
Children's Medical and SCHIP	149	146
New Adult	53	51
Persons with Disabilities	2	1
Other Coverage	0	0
Monthly Medical and MH Expenditures - All Funds	\$63,513	\$61,909
General Fund-Federal	\$42,477	\$41,238
General Fund-State and Other Sources	\$21,036	\$20,671

DATA SOURCES: This report is based on the analysis of Automated Client Eligibility System (ACES) employer name data linked to ProviderOne eligibility data. ACES employer name information does not permit the identification of separately owned franchises operating under the same business name. The employer name information used in this report is self-reported; it is not a required element of the application for public assistance and is not independently verified by DSHS.

253. YELLOW CAB

Clients and non-clients with dependents with Washington Apple Health coverage, by type of coverage

Associated Washington Apple Health (Medicaid) clients and estimated medical and mental health expenditures PREPARED BY: DSHS Research and Data Analysis Division, October 2021

Employed Medicaid clients and their Medicaid-covered dependents

	January 2021	April 2021
Number of Employed Clients	77	78
Number Employed 0-91 Days with Firm	0	0
Number Employed 92-365 Days with Firm	5	8
Number Employed 366+ Days with Firm	72	70
Associated Medicaid Clients	230	237
Family Medical/Pregnant Women	18	15
Children's Medical and SCHIP	108	108
New Adult	102	112
Persons with Disabilities	1	1
Other Coverage	1	1
Monthly Medical and MH Expenditures - All Funds	\$68,684	\$71,408
General Fund-Federal	\$53,742	\$57,018
General Fund-State and Other Sources	\$14,942	\$14,390

Non-client individuals with dependents with Medicaid coverage

	January 2021	April 2021
Number of Employed Non-Clients	19	18
Number Employed 0-91 Days with Firm	0	0
Number Employed 92-365 Days with Firm	0	0
Number Employed 366+ Days with Firm	19	18
Associated Medicaid Clients	38	33
Family Medical/Pregnant Women	3	3
Children's Medical and SCHIP	31	25
New Adult	4	5
Persons with Disabilities	0	0
Other Coverage	0	0
Monthly Medical and MH Expenditures - All Funds	\$8,584	\$7,876
General Fund-Federal	\$5,113	\$4,922
General Fund-State and Other Sources	\$3,471	\$2,953

TOTAL

	January 2021	April 2021
Number of Employed Clients/Non-Clients	96	96
Number Employed 0-91 Days with Firm	0	0
Number Employed 92-365 Days with Firm	5	8
Number Employed 366+ Days with Firm	91	88
Associated Medicaid Clients	268	270
Family Medical/Pregnant Women	21	18
Children's Medical and SCHIP	139	133
New Adult	106	117
Persons with Disabilities	1	1
Other Coverage	1	1
Monthly Medical and MH Expenditures - All Funds	\$77,268	\$79,284
General Fund-Federal	\$58,854	\$61,940
General Fund-State and Other Sources	\$18,414	\$17,344

DATA SOURCES: This report is based on the analysis of Automated Client Eligibility System (ACES) employer name data linked to ProviderOne eligibility data. ACES employer name information does not permit the identification of separately owned franchises operating under the same business name. The employer name information used in this report is self-reported; it is not a required element of the application for public assistance and is not independently verified by DSHS.

256. SPARC GROUP LLC

Clients and non-clients with dependents with Washington Apple Health coverage, by type of coverage

Associated Washington Apple Health (Medicaid) clients and estimated medical and mental health expenditures PREPARED BY: DSHS Research and Data Analysis Division, October 2021

Employed Medicaid clients and their Medicaid-covered dependents

	January 2021	April 2021
Number of Employed Clients	86	84
Number Employed 0-91 Days with Firm	6	1
Number Employed 92-365 Days with Firm	5	12
Number Employed 366+ Days with Firm	75	71
Associated Medicaid Clients	114	108
Family Medical/Pregnant Women	14	9
Children's Medical and SCHIP	34	30
New Adult	62	65
Persons with Disabilities	4	4
Other Coverage	0	0
Monthly Medical and MH Expenditures - All Funds	\$39,448	\$37,800
General Fund-Federal	\$31,591	\$31,341
General Fund-State and Other Sources	\$7,857	\$6,458

Non-client individuals with dependents with Medicaid coverage

	January 2021	April 2021
Number of Employed Non-Clients	10	11
Number Employed 0-91 Days with Firm	1	1
Number Employed 92-365 Days with Firm	0	1
Number Employed 366+ Days with Firm	9	9
Associated Medicaid Clients	13	18
Family Medical/Pregnant Women	0	0
Children's Medical and SCHIP	13	18
New Adult	0	0
Persons with Disabilities	0	0
Other Coverage	0	0
Monthly Medical and MH Expenditures - All Funds	\$2,393	\$3,318
General Fund-Federal	\$1,334	\$1,796
General Fund-State and Other Sources	\$1,059	\$1,522

TOTAL

	January 2021	April 2021
Number of Employed Clients/Non-Clients	96	95
Number Employed 0-91 Days with Firm	7	2
Number Employed 92-365 Days with Firm	5	13
Number Employed 366+ Days with Firm	84	80
Associated Medicaid Clients	127	126
Family Medical/Pregnant Women	14	9
Children's Medical and SCHIP	47	48
New Adult	62	65
Persons with Disabilities	4	4
Other Coverage	0	0
Monthly Medical and MH Expenditures - All Funds	\$41,841	\$41,117
General Fund-Federal	\$32,925	\$33,137
General Fund-State and Other Sources	\$8,916	\$7,980

DATA SOURCES: This report is based on the analysis of Automated Client Eligibility System (ACES) employer name data linked to ProviderOne eligibility data. ACES employer name information does not permit the identification of separately owned franchises operating under the same business name. The employer name information used in this report is self-reported; it is not a required element of the application for public assistance and is not independently verified by DSHS.

257. AUBURN SCHOOL DISTRICT

Clients and non-clients with dependents with Washington Apple Health coverage, by type of coverage

Associated Washington Apple Health (Medicaid) clients and estimated medical and mental health expenditures PREPARED BY: DSHS Research and Data Analysis Division, October 2021

Employed Medicaid clients and their Medicaid-covered dependents

	January 2021	April 2021
Number of Employed Clients	51	49
Number Employed 0-91 Days with Firm	2	0
Number Employed 92-365 Days with Firm	3	2
Number Employed 366+ Days with Firm	46	47
Associated Medicaid Clients	109	107
Family Medical/Pregnant Women	14	12
Children's Medical and SCHIP	59	58
New Adult	34	35
Persons with Disabilities	2	2
Other Coverage	0	0
Monthly Medical and MH Expenditures - All Funds	\$31,262	\$30,634
General Fund-Federal	\$22,139	\$22,016
General Fund-State and Other Sources	\$9,123	\$8,618

Non-client individuals with dependents with Medicaid coverage

	January 2021	April 2021
Number of Employed Non-Clients	46	44
Number Employed 0-91 Days with Firm	0	0
Number Employed 92-365 Days with Firm	1	1
Number Employed 366+ Days with Firm	45	43
Associated Medicaid Clients	77	77
Family Medical/Pregnant Women	1	1
Children's Medical and SCHIP	73	73
New Adult	1	2
Persons with Disabilities	0	0
Other Coverage	2	1
Monthly Medical and MH Expenditures - All Funds	\$14,929	\$14,989
General Fund-Federal	\$7,884	\$8,174
General Fund-State and Other Sources	\$7,044	\$6,815

TOTAL

	January 2021	April 2021
Number of Employed Clients/Non-Clients	97	93
Number Employed 0-91 Days with Firm	2	0
Number Employed 92-365 Days with Firm	4	3
Number Employed 366+ Days with Firm	91	90
Associated Medicaid Clients	186	184
Family Medical/Pregnant Women	15	13
Children's Medical and SCHIP	132	131
New Adult	35	37
Persons with Disabilities	2	2
Other Coverage	2	1
Monthly Medical and MH Expenditures - All Funds	\$46,191	\$45,623
General Fund-Federal	\$30,023	\$30,190
General Fund-State and Other Sources	\$16,168	\$15,433

DATA SOURCES: This report is based on the analysis of Automated Client Eligibility System (ACES) employer name data linked to ProviderOne eligibility data. ACES employer name information does not permit the identification of separately owned franchises operating under the same business name. The employer name information used in this report is self-reported; it is not a required element of the application for public assistance and is not independently verified by DSHS.



257. FIRSTGROUP PLC

Clients and non-clients with dependents with Washington Apple Health coverage, by type of coverage

Associated Washington Apple Health (Medicaid) clients and estimated medical and mental health expenditures PREPARED BY: DSHS Research and Data Analysis Division, October 2021

Employed Medicaid clients and their Medicaid-covered dependents

	January 2021	April 2021
Number of Employed Clients	53	61
Number Employed 0-91 Days with Firm	2	6
Number Employed 92-365 Days with Firm	3	6
Number Employed 366+ Days with Firm	48	49
Associated Medicaid Clients	111	124
Family Medical/Pregnant Women	9	11
Children's Medical and SCHIP	48	55
New Adult	54	58
Persons with Disabilities	0	0
Other Coverage	0	0
Monthly Medical and MH Expenditures - All Funds	\$34,190	\$37,925
General Fund-Federal	\$27,486	\$30,064
General Fund-State and Other Sources	\$6,704	\$7,861

Non-client individuals with dependents with Medicaid coverage

	January 2021	April 2021
Number of Employed Non-Clients	36	40
Number Employed 0-91 Days with Firm	0	3
Number Employed 92-365 Days with Firm	2	1
Number Employed 366+ Days with Firm	34	36
Associated Medicaid Clients	53	67
Family Medical/Pregnant Women	0	1
Children's Medical and SCHIP	50	61
New Adult	2	4
Persons with Disabilities	0	0
Other Coverage	1	1
Monthly Medical and MH Expenditures - All Funds	\$10,326	\$13,578
General Fund-Federal	\$5,705	\$7,714
General Fund-State and Other Sources	\$4,621	\$5,864

TOTAL

	January 2021	April 2021
Number of Employed Clients/Non-Clients	89	101
Number Employed 0-91 Days with Firm	2	9
Number Employed 92-365 Days with Firm	5	7
Number Employed 366+ Days with Firm	82	85
Associated Medicaid Clients	164	191
Family Medical/Pregnant Women	9	12
Children's Medical and SCHIP	98	116
New Adult	56	62
Persons with Disabilities	0	0
Other Coverage	1	1
Monthly Medical and MH Expenditures - All Funds	\$44,517	\$51,503
General Fund-Federal	\$33,191	\$37,778
General Fund-State and Other Sources	\$11,326	\$13,725

DATA SOURCES: This report is based on the analysis of Automated Client Eligibility System (ACES) employer name data linked to ProviderOne eligibility data. ACES employer name information does not permit the identification of separately owned franchises operating under the same business name. The employer name information used in this report is self-reported; it is not a required element of the application for public assistance and is not independently verified by DSHS.

257. NISQUALLY INDIAN TRIBE

Clients and non-clients with dependents with Washington Apple Health coverage, by type of coverage Associated Washington Apple Health (Medicaid) clients and estimated medical and mental health expenditures PREPARED BY: DSHS Research and Data Analysis Division, October 2021

Employed Medicaid clients and their Medicaid-covered dependents

	January 2021	April 2021
Number of Employed Clients	39	43
Number Employed 0-91 Days with Firm	1	2
Number Employed 92-365 Days with Firm	9	9
Number Employed 366+ Days with Firm	29	32
Associated Medicaid Clients	89	105
Family Medical/Pregnant Women	7	8
Children's Medical and SCHIP	46	53
New Adult	36	44
Persons with Disabilities	0	0
Other Coverage	0	0
Monthly Medical and MH Expenditures - All Funds	\$25,803	\$30,708
General Fund-Federal	\$19,819	\$23,803
General Fund-State and Other Sources	\$5,983	\$6,905

Non-client individuals with dependents with Medicaid coverage

	January 2021	April 2021
Number of Employed Non-Clients	55	53
Number Employed 0-91 Days with Firm	1	0
Number Employed 92-365 Days with Firm	4	4
Number Employed 366+ Days with Firm	50	49
Associated Medicaid Clients	99	89
Family Medical/Pregnant Women	1	0
Children's Medical and SCHIP	92	85
New Adult	5	3
Persons with Disabilities	0	0
Other Coverage	1	1
Monthly Medical and MH Expenditures - All Funds	\$19,667	\$17,153
General Fund-Federal	\$11,526	\$9,914
General Fund-State and Other Sources	\$8,141	\$7,239

TOTAL

	January 2021	April 2021
Number of Employed Clients/Non-Clients	94	96
Number Employed 0-91 Days with Firm	2	2
Number Employed 92-365 Days with Firm	13	13
Number Employed 366+ Days with Firm	79	81
Associated Medicaid Clients	188	194
Family Medical/Pregnant Women	8	8
Children's Medical and SCHIP	138	138
New Adult	41	47
Persons with Disabilities	0	0
Other Coverage	1	1
Monthly Medical and MH Expenditures - All Funds	\$45,470	\$47,861
General Fund-Federal	\$31,345	\$33,717
General Fund-State and Other Sources	\$14,124	\$14,144

DATA SOURCES: This report is based on the analysis of Automated Client Eligibility System (ACES) employer name data linked to ProviderOne eligibility data. ACES employer name information does not permit the identification of separately owned franchises operating under the same business name. The employer name information used in this report is self-reported; it is not a required element of the application for public assistance and is not independently verified by DSHS.

257. RENTON SCHOOL DISTRICT

Clients and non-clients with dependents with Washington Apple Health coverage, by type of coverage

Associated Washington Apple Health (Medicaid) clients and estimated medical and mental health expenditures PREPARED BY: DSHS Research and Data Analysis Division, October 2021

Employed Medicaid clients and their Medicaid-covered dependents

	January 2021	April 2021
Number of Employed Clients	41	46
Number Employed 0-91 Days with Firm	0	1
Number Employed 92-365 Days with Firm	2	2
Number Employed 366+ Days with Firm	39	43
Associated Medicaid Clients	88	103
Family Medical/Pregnant Women	9	12
Children's Medical and SCHIP	43	51
New Adult	34	38
Persons with Disabilities	1	1
Other Coverage	1	1
Monthly Medical and MH Expenditures - All Funds	\$25,810	\$30,147
General Fund-Federal	\$19,345	\$22,279
General Fund-State and Other Sources	\$6,465	\$7,868

Non-client individuals with dependents with Medicaid coverage

	January 2021	April 2021
Number of Employed Non-Clients	52	51
Number Employed 0-91 Days with Firm	0	0
Number Employed 92-365 Days with Firm	1	1
Number Employed 366+ Days with Firm	51	50
Associated Medicaid Clients	83	82
Family Medical/Pregnant Women	0	0
Children's Medical and SCHIP	80	80
New Adult	2	2
Persons with Disabilities	1	0
Other Coverage	0	0
Monthly Medical and MH Expenditures - All Funds	\$16,287	\$15,559
General Fund-Federal	\$8,883	\$8,519
General Fund-State and Other Sources	\$7,404	\$7,040

TOTAL

	January 2021	April 2021
Number of Employed Clients/Non-Clients	93	97
Number Employed 0-91 Days with Firm	0	1
Number Employed 92-365 Days with Firm	3	3
Number Employed 366+ Days with Firm	90	93
Associated Medicaid Clients	171	185
Family Medical/Pregnant Women	9	12
Children's Medical and SCHIP	123	131
New Adult	36	40
Persons with Disabilities	2	1
Other Coverage	1	1
Monthly Medical and MH Expenditures - All Funds	\$42,097	\$45,706
General Fund-Federal	\$28,228	\$30,798
General Fund-State and Other Sources	\$13,869	\$14,908

DATA SOURCES: This report is based on the analysis of Automated Client Eligibility System (ACES) employer name data linked to ProviderOne eligibility data. ACES employer name information does not permit the identification of separately owned franchises operating under the same business name. The employer name information used in this report is self-reported; it is not a required element of the application for public assistance and is not independently verified by DSHS.

257. VOLUNTEERS OF AMERICA

Clients and non-clients with dependents with Washington Apple Health coverage, by type of coverage

Associated Washington Apple Health (Medicaid) clients and estimated medical and mental health expenditures PREPARED BY: DSHS Research and Data Analysis Division, October 2021

Employed Medicaid clients and their Medicaid-covered dependents

	January 2021	April 2021
Number of Employed Clients	63	65
Number Employed 0-91 Days with Firm	1	1
Number Employed 92-365 Days with Firm	10	5
Number Employed 366+ Days with Firm	52	59
Associated Medicaid Clients	136	150
Family Medical/Pregnant Women	15	18
Children's Medical and SCHIP	73	81
New Adult	45	48
Persons with Disabilities	3	3
Other Coverage	0	0
Monthly Medical and MH Expenditures - All Funds	\$39,669	\$43,607
General Fund-Federal	\$28,448	\$30,991
General Fund-State and Other Sources	\$11,221	\$12,616

Non-client individuals with dependents with Medicaid coverage

	January 2021	April 2021
Number of Employed Non-Clients	32	30
Number Employed 0-91 Days with Firm	0	0
Number Employed 92-365 Days with Firm	1	2
Number Employed 366+ Days with Firm	31	28
Associated Medicaid Clients	50	45
Family Medical/Pregnant Women	0	0
Children's Medical and SCHIP	48	43
New Adult	2	2
Persons with Disabilities	0	0
Other Coverage	0	0
Monthly Medical and MH Expenditures - All Funds	\$9,654	\$8,724
General Fund-Federal	\$5,429	\$5,047
General Fund-State and Other Sources	\$4,225	\$3,678

TOTAL

	January 2021	April 2021
Number of Employed Clients/Non-Clients	95	95
Number Employed 0-91 Days with Firm	1	1
Number Employed 92-365 Days with Firm	11	7
Number Employed 366+ Days with Firm	83	87
Associated Medicaid Clients	186	195
Family Medical/Pregnant Women	15	18
Children's Medical and SCHIP	121	124
New Adult	47	50
Persons with Disabilities	3	3
Other Coverage	0	0
Monthly Medical and MH Expenditures - All Funds	\$49,323	\$52,331
General Fund-Federal	\$33,877	\$36,038
General Fund-State and Other Sources	\$15,446	\$16,293

DATA SOURCES: This report is based on the analysis of Automated Client Eligibility System (ACES) employer name data linked to ProviderOne eligibility data. ACES employer name information does not permit the identification of separately owned franchises operating under the same business name. The employer name information used in this report is self-reported; it is not a required element of the application for public assistance and is not independently verified by DSHS.

262. AUVIL FRUIT COMPANY

Clients and non-clients with dependents with Washington Apple Health coverage, by type of coverage

Associated Washington Apple Health (Medicaid) clients and estimated medical and mental health expenditures PREPARED BY: DSHS Research and Data Analysis Division, October 2021

Employed Medicaid clients and their Medicaid-covered dependents

	January 2021	April 2021
Number of Employed Clients	12	12
Number Employed 0-91 Days with Firm	0	1
Number Employed 92-365 Days with Firm	0	0
Number Employed 366+ Days with Firm	12	11
Associated Medicaid Clients	35	37
Family Medical/Pregnant Women	1	1
Children's Medical and SCHIP	17	19
New Adult	17	17
Persons with Disabilities	0	0
Other Coverage	0	0
Monthly Medical and MH Expenditures - All Funds	\$10,342	\$10,712
General Fund-Federal	\$8,425	\$8,610
General Fund-State and Other Sources	\$1,917	\$2,102

Non-client individuals with dependents with Medicaid coverage

	January 2021	April 2021
Number of Employed Non-Clients	82	83
Number Employed 0-91 Days with Firm	0	3
Number Employed 92-365 Days with Firm	4	2
Number Employed 366+ Days with Firm	78	78
Associated Medicaid Clients	149	154
Family Medical/Pregnant Women	1	1
Children's Medical and SCHIP	140	144
New Adult	8	9
Persons with Disabilities	0	0
Other Coverage	0	0
Monthly Medical and MH Expenditures - All Funds	\$29,185	\$30,419
General Fund-Federal	\$16,228	\$17,066
General Fund-State and Other Sources	\$12,958	\$13,354

TOTAL

	January 2021	April 2021
Number of Employed Clients/Non-Clients	94	95
Number Employed 0-91 Days with Firm	0	4
Number Employed 92-365 Days with Firm	4	2
Number Employed 366+ Days with Firm	90	89
Associated Medicaid Clients	184	191
Family Medical/Pregnant Women	2	2
Children's Medical and SCHIP	157	163
New Adult	25	26
Persons with Disabilities	0	0
Other Coverage	0	0
Monthly Medical and MH Expenditures - All Funds	\$39,527	\$41,131
General Fund-Federal	\$24,653	\$25,675
General Fund-State and Other Sources	\$14,875	\$15,456

DATA SOURCES: This report is based on the analysis of Automated Client Eligibility System (ACES) employer name data linked to ProviderOne eligibility data. ACES employer name information does not permit the identification of separately owned franchises operating under the same business name. The employer name information used in this report is self-reported; it is not a required element of the application for public assistance and is not independently verified by DSHS.

262. BATH AND BODY WORKS

Clients and non-clients with dependents with Washington Apple Health coverage, by type of coverage

Associated Washington Apple Health (Medicaid) clients and estimated medical and mental health expenditures PREPARED BY: DSHS Research and Data Analysis Division, October 2021

Employed Medicaid clients and their Medicaid-covered dependents

	January 2021	April 2021
Number of Employed Clients	78	80
Number Employed 0-91 Days with Firm	6	7
Number Employed 92-365 Days with Firm	27	28
Number Employed 366+ Days with Firm	45	45
Associated Medicaid Clients	112	115
Family Medical/Pregnant Women	22	18
Children's Medical and SCHIP	43	42
New Adult	46	54
Persons with Disabilities	1	1
Other Coverage	0	0
Monthly Medical and MH Expenditures - All Funds	\$36,282	\$37,603
General Fund-Federal	\$26,946	\$29,137
General Fund-State and Other Sources	\$9,336	\$8,466

Non-client individuals with dependents with Medicaid coverage

	January 2021	April 2021
Number of Employed Non-Clients	16	15
Number Employed 0-91 Days with Firm	0	0
Number Employed 92-365 Days with Firm	0	0
Number Employed 366+ Days with Firm	16	15
Associated Medicaid Clients	19	17
Family Medical/Pregnant Women	0	0
Children's Medical and SCHIP	19	17
New Adult	0	0
Persons with Disabilities	0	0
Other Coverage	0	0
Monthly Medical and MH Expenditures - All Funds	\$3,499	\$3,131
General Fund-Federal	\$1,941	\$1,730
General Fund-State and Other Sources	\$1,557	\$1,401

TOTAL

	January 2021	April 2021
Number of Employed Clients/Non-Clients	94	95
Number Employed 0-91 Days with Firm	6	7
Number Employed 92-365 Days with Firm	27	28
Number Employed 366+ Days with Firm	61	60
Associated Medicaid Clients	131	132
Family Medical/Pregnant Women	22	18
Children's Medical and SCHIP	62	59
New Adult	46	54
Persons with Disabilities	1	1
Other Coverage	0	0
Monthly Medical and MH Expenditures - All Funds	\$39,781	\$40,734
General Fund-Federal	\$28,887	\$30,867
General Fund-State and Other Sources	\$10,894	\$9,866

DATA SOURCES: This report is based on the analysis of Automated Client Eligibility System (ACES) employer name data linked to ProviderOne eligibility data. ACES employer name information does not permit the identification of separately owned franchises operating under the same business name. The employer name information used in this report is self-reported; it is not a required element of the application for public assistance and is not independently verified by DSHS.

262. US NAVY

Clients and non-clients with dependents with Washington Apple Health coverage, by type of coverage

Associated Washington Apple Health (Medicaid) clients and estimated medical and mental health expenditures PREPARED BY: DSHS Research and Data Analysis Division, October 2021

Employed Medicaid clients and their Medicaid-covered dependents

	January 2021	April 2021
Number of Employed Clients	27	32
Number Employed 0-91 Days with Firm	0	2
Number Employed 92-365 Days with Firm	0	0
Number Employed 366+ Days with Firm	27	30
Associated Medicaid Clients	62	67
Family Medical/Pregnant Women	9	10
Children's Medical and SCHIP	26	28
New Adult	27	29
Persons with Disabilities	0	0
Other Coverage	0	0
Monthly Medical and MH Expenditures - All Funds	\$19,360	\$20,950
General Fund-Federal	\$14,875	\$16,026
General Fund-State and Other Sources	\$4,484	\$4,924

Non-client individuals with dependents with Medicaid coverage

	January 2021	April 2021
Number of Employed Non-Clients	66	64
Number Employed 0-91 Days with Firm	0	1
Number Employed 92-365 Days with Firm	0	0
Number Employed 366+ Days with Firm	66	63
Associated Medicaid Clients	164	162
Family Medical/Pregnant Women	7	5
Children's Medical and SCHIP	138	137
New Adult	19	20
Persons with Disabilities	0	0
Other Coverage	0	0
Monthly Medical and MH Expenditures - All Funds	\$36,009	\$35,379
General Fund-Federal	\$21,943	\$21,847
General Fund-State and Other Sources	\$14,066	\$13,532

TOTAL

	January 2021	April 2021
Number of Employed Clients/Non-Clients	93	96
Number Employed 0-91 Days with Firm	0	3
Number Employed 92-365 Days with Firm	0	0
Number Employed 366+ Days with Firm	93	93
Associated Medicaid Clients	226	229
Family Medical/Pregnant Women	16	15
Children's Medical and SCHIP	164	165
New Adult	46	49
Persons with Disabilities	0	0
Other Coverage	0	0
Monthly Medical and MH Expenditures - All Funds	\$55,369	\$56,329
General Fund-Federal	\$36,818	\$37,872
General Fund-State and Other Sources	\$18,550	\$18,456

DATA SOURCES: This report is based on the analysis of Automated Client Eligibility System (ACES) employer name data linked to ProviderOne eligibility data. ACES employer name information does not permit the identification of separately owned franchises operating under the same business name. The employer name information used in this report is self-reported; it is not a required element of the application for public assistance and is not independently verified by DSHS.

265. CLARK COLLEGE

Clients and non-clients with dependents with Washington Apple Health coverage, by type of coverage

Associated Washington Apple Health (Medicaid) clients and estimated medical and mental health expenditures PREPARED BY: DSHS Research and Data Analysis Division, October 2021

Employed Medicaid clients and their Medicaid-covered dependents

	January 2021	April 2021
Number of Employed Clients	76	74
Number Employed 0-91 Days with Firm	2	2
Number Employed 92-365 Days with Firm	9	8
Number Employed 366+ Days with Firm	65	64
Associated Medicaid Clients	98	100
Family Medical/Pregnant Women	12	12
Children's Medical and SCHIP	33	35
New Adult	50	50
Persons with Disabilities	3	3
Other Coverage	0	0
Monthly Medical and MH Expenditures - All Funds	\$32,723	\$33,093
General Fund-Federal	\$25,932	\$26,117
General Fund-State and Other Sources	\$6,791	\$6,976

Non-client individuals with dependents with Medicaid coverage

	January 2021	April 2021
Number of Employed Non-Clients	20	18
Number Employed 0-91 Days with Firm	0	0
Number Employed 92-365 Days with Firm	1	0
Number Employed 366+ Days with Firm	19	18
Associated Medicaid Clients	36	32
Family Medical/Pregnant Women	0	0
Children's Medical and SCHIP	35	31
New Adult	1	1
Persons with Disabilities	0	0
Other Coverage	0	0
Monthly Medical and MH Expenditures - All Funds	\$6,853	\$6,113
General Fund-Federal	\$3,837	\$3,468
General Fund-State and Other Sources	\$3,015	\$2,646

TOTAL

	January 2021	April 2021
Number of Employed Clients/Non-Clients	96	92
Number Employed 0-91 Days with Firm	2	2
Number Employed 92-365 Days with Firm	10	8
Number Employed 366+ Days with Firm	84	82
Associated Medicaid Clients	134	132
Family Medical/Pregnant Women	12	12
Children's Medical and SCHIP	68	66
New Adult	51	51
Persons with Disabilities	3	3
Other Coverage	0	0
Monthly Medical and MH Expenditures - All Funds	\$39,576	\$39,206
General Fund-Federal	\$29,769	\$29,584
General Fund-State and Other Sources	\$9,807	\$9,622

DATA SOURCES: This report is based on the analysis of Automated Client Eligibility System (ACES) employer name data linked to ProviderOne eligibility data. ACES employer name information does not permit the identification of separately owned franchises operating under the same business name. The employer name information used in this report is self-reported; it is not a required element of the application for public assistance and is not independently verified by DSHS.

266. HIREQUEST DIRECT

Clients and non-clients with dependents with Washington Apple Health coverage, by type of coverage

Associated Washington Apple Health (Medicaid) clients and estimated medical and mental health expenditures PREPARED BY: DSHS Research and Data Analysis Division, October 2021

Employed Medicaid clients and their Medicaid-covered dependents

	January 2021	April 2021
Number of Employed Clients	90	96
Number Employed 0-91 Days with Firm	9	6
Number Employed 92-365 Days with Firm	30	36
Number Employed 366+ Days with Firm	51	54
Associated Medicaid Clients	103	108
Family Medical/Pregnant Women	5	11
Children's Medical and SCHIP	16	17
New Adult	76	73
Persons with Disabilities	5	7
Other Coverage	1	0
Monthly Medical and MH Expenditures - All Funds	\$39,311	\$41,980
General Fund-Federal	\$34,142	\$34,963
General Fund-State and Other Sources	\$5,169	\$7,018

Non-client individuals with dependents with Medicaid coverage

	January 2021	April 2021
Number of Employed Non-Clients	1	0
Number Employed 0-91 Days with Firm	0	0
Number Employed 92-365 Days with Firm	0	0
Number Employed 366+ Days with Firm	1	0
Associated Medicaid Clients	1	0
Family Medical/Pregnant Women	0	0
Children's Medical and SCHIP	1	0
New Adult	0	0
Persons with Disabilities	0	0
Other Coverage	0	0
Monthly Medical and MH Expenditures - All Funds	\$185	\$0
General Fund-Federal	\$92	\$0
General Fund-State and Other Sources	\$92	\$0

TOTAL

	January 2021	April 2021
Number of Employed Clients/Non-Clients	91	96
Number Employed 0-91 Days with Firm	9	6
Number Employed 92-365 Days with Firm	30	36
Number Employed 366+ Days with Firm	52	54
Associated Medicaid Clients	104	108
Family Medical/Pregnant Women	5	11
Children's Medical and SCHIP	17	17
New Adult	76	73
Persons with Disabilities	5	7
Other Coverage	1	0
Monthly Medical and MH Expenditures - All Funds	\$39,496	\$41,980
General Fund-Federal	\$34,234	\$34,963
General Fund-State and Other Sources	\$5,262	\$7,018

DATA SOURCES: This report is based on the analysis of Automated Client Eligibility System (ACES) employer name data linked to ProviderOne eligibility data. ACES employer name information does not permit the identification of separately owned franchises operating under the same business name. The employer name information used in this report is self-reported; it is not a required element of the application for public assistance and is not independently verified by DSHS.

266. WESLEY HOMES DES MOINES

Clients and non-clients with dependents with Washington Apple Health coverage, by type of coverage

Associated Washington Apple Health (Medicaid) clients and estimated medical and mental health expenditures PREPARED BY: DSHS Research and Data Analysis Division, October 2021

Employed Medicaid clients and their Medicaid-covered dependents

	January 2021	April 2021
Number of Employed Clients	46	51
Number Employed 0-91 Days with Firm	0	3
Number Employed 92-365 Days with Firm	8	9
Number Employed 366+ Days with Firm	38	39
Associated Medicaid Clients	90	105
Family Medical/Pregnant Women	8	10
Children's Medical and SCHIP	42	47
New Adult	37	45
Persons with Disabilities	3	3
Other Coverage	0	0
Monthly Medical and MH Expenditures - All Funds	\$28,070	\$33,026
General Fund-Federal	\$21,117	\$25,126
General Fund-State and Other Sources	\$6,953	\$7,900

Non-client individuals with dependents with Medicaid coverage

	January 2021	April 2021
Number of Employed Non-Clients	46	44
Number Employed 0-91 Days with Firm	0	0
Number Employed 92-365 Days with Firm	1	1
Number Employed 366+ Days with Firm	45	43
Associated Medicaid Clients	69	69
Family Medical/Pregnant Women	0	0
Children's Medical and SCHIP	68	69
New Adult	1	0
Persons with Disabilities	0	0
Other Coverage	0	0
Monthly Medical and MH Expenditures - All Funds	\$12,928	\$12,717
General Fund-Federal	\$7,232	\$6,880
General Fund-State and Other Sources	\$5,696	\$5,837

TOTAL

	January 2021	April 2021
Number of Employed Clients/Non-Clients	92	95
Number Employed 0-91 Days with Firm	0	3
Number Employed 92-365 Days with Firm	9	10
Number Employed 366+ Days with Firm	83	82
Associated Medicaid Clients	159	174
Family Medical/Pregnant Women	8	10
Children's Medical and SCHIP	110	116
New Adult	38	45
Persons with Disabilities	3	3
Other Coverage	0	0
Monthly Medical and MH Expenditures - All Funds	\$40,997	\$45,743
General Fund-Federal	\$28,348	\$32,006
General Fund-State and Other Sources	\$12,649	\$13,737

DATA SOURCES: This report is based on the analysis of Automated Client Eligibility System (ACES) employer name data linked to ProviderOne eligibility data. ACES employer name information does not permit the identification of separately owned franchises operating under the same business name. The employer name information used in this report is self-reported; it is not a required element of the application for public assistance and is not independently verified by DSHS.



268. ALTERNATIVE NURSING SERVICES

Clients and non-clients with dependents with Washington Apple Health coverage, by type of coverage Associated Washington Apple Health (Medicaid) clients and estimated medical and mental health expenditures PREPARED BY: DSHS Research and Data Analysis Division, October 2021

Employed Medicaid clients and their Medicaid-covered dependents

	January 2021	April 2021
Number of Employed Clients	67	69
Number Employed 0-91 Days with Firm	6	6
Number Employed 92-365 Days with Firm	21	20
Number Employed 366+ Days with Firm	40	43
Associated Medicaid Clients	146	153
Family Medical/Pregnant Women	18	17
Children's Medical and SCHIP	77	87
New Adult	51	48
Persons with Disabilities	0	1
Other Coverage	0	0
Monthly Medical and MH Expenditures - All Funds	\$42,147	\$43,106
General Fund-Federal	\$30,835	\$30,741
General Fund-State and Other Sources	\$11,312	\$12,366

Non-client individuals with dependents with Medicaid coverage

	January 2021	April 2021
Number of Employed Non-Clients	25	25
Number Employed 0-91 Days with Firm	0	0
Number Employed 92-365 Days with Firm	6	3
Number Employed 366+ Days with Firm	19	22
Associated Medicaid Clients	38	38
Family Medical/Pregnant Women	0	0
Children's Medical and SCHIP	38	38
New Adult	0	0
Persons with Disabilities	0	0
Other Coverage	0	0
Monthly Medical and MH Expenditures - All Funds	\$6,929	\$6,929
General Fund-Federal	\$3,408	\$3,408
General Fund-State and Other Sources	\$3,521	\$3,521

TOTAL

	January 2021	April 2021
Number of Employed Clients/Non-Clients	92	94
Number Employed 0-91 Days with Firm	6	6
Number Employed 92-365 Days with Firm	27	23
Number Employed 366+ Days with Firm	59	65
Associated Medicaid Clients	184	191
Family Medical/Pregnant Women	18	17
Children's Medical and SCHIP	115	125
New Adult	51	48
Persons with Disabilities	0	1
Other Coverage	0	0
Monthly Medical and MH Expenditures - All Funds	\$49,076	\$50,035
General Fund-Federal	\$34,243	\$34,148
General Fund-State and Other Sources	\$14,833	\$15,887

DATA SOURCES: This report is based on the analysis of Automated Client Eligibility System (ACES) employer name data linked to ProviderOne eligibility data. ACES employer name information does not permit the identification of separately owned franchises operating under the same business name. The employer name information used in this report is self-reported; it is not a required element of the application for public assistance and is not independently verified by DSHS.

269. AZTECA MEXICAN RESTAURANT

Clients and non-clients with dependents with Washington Apple Health coverage, by type of coverage

Associated Washington Apple Health (Medicaid) clients and estimated medical and mental health expenditures PREPARED BY: DSHS Research and Data Analysis Division, October 2021

Employed Medicaid clients and their Medicaid-covered dependents

	January 2021	April 2021
Number of Employed Clients	40	40
Number Employed 0-91 Days with Firm	1	2
Number Employed 92-365 Days with Firm	4	3
Number Employed 366+ Days with Firm	35	35
Associated Medicaid Clients	82	80
Family Medical/Pregnant Women	5	6
Children's Medical and SCHIP	46	42
New Adult	31	32
Persons with Disabilities	0	0
Other Coverage	0	0
Monthly Medical and MH Expenditures - All Funds	\$22,969	\$23,049
General Fund-Federal	\$17,418	\$17,650
General Fund-State and Other Sources	\$5,551	\$5,400

Non-client individuals with dependents with Medicaid coverage

	January 2021	April 2021
Number of Employed Non-Clients	53	52
Number Employed 0-91 Days with Firm	0	0
Number Employed 92-365 Days with Firm	3	2
Number Employed 366+ Days with Firm	50	50
Associated Medicaid Clients	94	91
Family Medical/Pregnant Women	1	1
Children's Medical and SCHIP	88	86
New Adult	5	4
Persons with Disabilities	0	0
Other Coverage	0	0
Monthly Medical and MH Expenditures - All Funds	\$18,473	\$17,704
General Fund-Federal	\$10,354	\$9,778
General Fund-State and Other Sources	\$8,118	\$7,926

TOTAL

	January 2021	April 2021
Number of Employed Clients/Non-Clients	93	92
Number Employed 0-91 Days with Firm	1	2
Number Employed 92-365 Days with Firm	7	5
Number Employed 366+ Days with Firm	85	85
Associated Medicaid Clients	176	171
Family Medical/Pregnant Women	6	7
Children's Medical and SCHIP	134	128
New Adult	36	36
Persons with Disabilities	0	0
Other Coverage	0	0
Monthly Medical and MH Expenditures - All Funds	\$41,441	\$40,753
General Fund-Federal	\$27,772	\$27,428
General Fund-State and Other Sources	\$13,669	\$13,325

DATA SOURCES: This report is based on the analysis of Automated Client Eligibility System (ACES) employer name data linked to ProviderOne eligibility data. ACES employer name information does not permit the identification of separately owned franchises operating under the same business name. The employer name information used in this report is self-reported; it is not a required element of the application for public assistance and is not independently verified by DSHS.

269. KEY BANK

Clients and non-clients with dependents with Washington Apple Health coverage, by type of coverage

Associated Washington Apple Health (Medicaid) clients and estimated medical and mental health expenditures PREPARED BY: DSHS Research and Data Analysis Division, October 2021

Employed Medicaid clients and their Medicaid-covered dependents

	January 2021	April 2021
Number of Employed Clients	47	51
Number Employed 0-91 Days with Firm	1	2
Number Employed 92-365 Days with Firm	10	7
Number Employed 366+ Days with Firm	36	42
Associated Medicaid Clients	110	123
Family Medical/Pregnant Women	10	14
Children's Medical and SCHIP	60	67
New Adult	40	42
Persons with Disabilities	0	0
Other Coverage	0	0
Monthly Medical and MH Expenditures - All Funds	\$31,250	\$35,026
General Fund-Federal	\$23,281	\$25,552
General Fund-State and Other Sources	\$7,969	\$9,474

Non-client individuals with dependents with Medicaid coverage

	January 2021	April 2021
Number of Employed Non-Clients	43	44
Number Employed 0-91 Days with Firm	0	0
Number Employed 92-365 Days with Firm	2	1
Number Employed 366+ Days with Firm	41	43
Associated Medicaid Clients	77	78
Family Medical/Pregnant Women	0	0
Children's Medical and SCHIP	76	77
New Adult	1	1
Persons with Disabilities	0	0
Other Coverage	0	0
Monthly Medical and MH Expenditures - All Funds	\$14,419	\$14,604
General Fund-Federal	\$7,785	\$7,878
General Fund-State and Other Sources	\$6,634	\$6,726

TOTAL

	January 2021	April 2021
Number of Employed Clients/Non-Clients	90	95
Number Employed 0-91 Days with Firm	1	2
Number Employed 92-365 Days with Firm	12	8
Number Employed 366+ Days with Firm	77	85
Associated Medicaid Clients	187	201
Family Medical/Pregnant Women	10	14
Children's Medical and SCHIP	136	144
New Adult	41	43
Persons with Disabilities	0	0
Other Coverage	0	0
Monthly Medical and MH Expenditures - All Funds	\$45,670	\$49,630
General Fund-Federal	\$31,067	\$33,430
General Fund-State and Other Sources	\$14,603	\$16,200

DATA SOURCES: This report is based on the analysis of Automated Client Eligibility System (ACES) employer name data linked to ProviderOne eligibility data. ACES employer name information does not permit the identification of separately owned franchises operating under the same business name. The employer name information used in this report is self-reported; it is not a required element of the application for public assistance and is not independently verified by DSHS.

271. NORTHWEST CENTER INDUSTRIES

Clients and non-clients with dependents with Washington Apple Health coverage, by type of coverage

Associated Washington Apple Health (Medicaid) clients and estimated medical and mental health expenditures PREPARED BY: DSHS Research and Data Analysis Division, October 2021

Employed Medicaid clients and their Medicaid-covered dependents

	January 2021	April 2021
Number of Employed Clients	81	78
Number Employed 0-91 Days with Firm	1	2
Number Employed 92-365 Days with Firm	5	3
Number Employed 366+ Days with Firm	75	73
Associated Medicaid Clients	108	102
Family Medical/Pregnant Women	1	1
Children's Medical and SCHIP	27	25
New Adult	32	28
Persons with Disabilities	45	46
Other Coverage	3	2
Monthly Medical and MH Expenditures - All Funds	\$44,124	\$42,034
General Fund-Federal	\$28,006	\$26,255
General Fund-State and Other Sources	\$16,119	\$15,779

Non-client individuals with dependents with Medicaid coverage

	January 2021	April 2021
Number of Employed Non-Clients	13	12
Number Employed 0-91 Days with Firm	1	0
Number Employed 92-365 Days with Firm	0	1
Number Employed 366+ Days with Firm	12	11
Associated Medicaid Clients	25	23
Family Medical/Pregnant Women	2	0
Children's Medical and SCHIP	22	20
New Adult	1	3
Persons with Disabilities	0	0
Other Coverage	0	0
Monthly Medical and MH Expenditures - All Funds	\$5,301	\$4,887
General Fund-Federal	\$2,924	\$3,100
General Fund-State and Other Sources	\$2,377	\$1,787

TOTAL

	January 2021	April 2021
Number of Employed Clients/Non-Clients	94	90
Number Employed 0-91 Days with Firm	2	2
Number Employed 92-365 Days with Firm	5	4
Number Employed 366+ Days with Firm	87	84
Associated Medicaid Clients	133	125
Family Medical/Pregnant Women	3	1
Children's Medical and SCHIP	49	45
New Adult	33	31
Persons with Disabilities	45	46
Other Coverage	3	2
Monthly Medical and MH Expenditures - All Funds	\$49,426	\$46,921
General Fund-Federal	\$30,930	\$29,355
General Fund-State and Other Sources	\$18,496	\$17,566

DATA SOURCES: This report is based on the analysis of Automated Client Eligibility System (ACES) employer name data linked to ProviderOne eligibility data. ACES employer name information does not permit the identification of separately owned franchises operating under the same business name. The employer name information used in this report is self-reported; it is not a required element of the application for public assistance and is not independently verified by DSHS.

271. US DEPT OF DEFENSE

Clients and non-clients with dependents with Washington Apple Health coverage, by type of coverage

Associated Washington Apple Health (Medicaid) clients and estimated medical and mental health expenditures PREPARED BY: DSHS Research and Data Analysis Division, October 2021

Employed Medicaid clients and their Medicaid-covered dependents

	January 2021	April 2021
Number of Employed Clients	35	39
Number Employed 0-91 Days with Firm	1	1
Number Employed 92-365 Days with Firm	2	5
Number Employed 366+ Days with Firm	32	33
Associated Medicaid Clients	117	126
Family Medical/Pregnant Women	14	15
Children's Medical and SCHIP	69	72
New Adult	33	38
Persons with Disabilities	1	1
Other Coverage	0	0
Monthly Medical and MH Expenditures - All Funds	\$31,983	\$34,953
General Fund-Federal	\$22,308	\$24,750
General Fund-State and Other Sources	\$9,675	\$10,203

Non-client individuals with dependents with Medicaid coverage

	January 2021	April 2021
Number of Employed Non-Clients	55	55
Number Employed 0-91 Days with Firm	0	0
Number Employed 92-365 Days with Firm	0	0
Number Employed 366+ Days with Firm	55	55
Associated Medicaid Clients	152	153
Family Medical/Pregnant Women	1	1
Children's Medical and SCHIP	138	139
New Adult	11	11
Persons with Disabilities	1	1
Other Coverage	1	1
Monthly Medical and MH Expenditures - All Funds	\$31,297	\$31,480
General Fund-Federal	\$18,380	\$18,498
General Fund-State and Other Sources	\$12,917	\$12,981

TOTAL

	January 2021	April 2021
Number of Employed Clients/Non-Clients	90	94
Number Employed 0-91 Days with Firm	1	1
Number Employed 92-365 Days with Firm	2	5
Number Employed 366+ Days with Firm	87	88
Associated Medicaid Clients	269	279
Family Medical/Pregnant Women	15	16
Children's Medical and SCHIP	207	211
New Adult	44	49
Persons with Disabilities	2	2
Other Coverage	1	1
Monthly Medical and MH Expenditures - All Funds	\$63,280	\$66,433
General Fund-Federal	\$40,688	\$43,248
General Fund-State and Other Sources	\$22,593	\$23,184

DATA SOURCES: This report is based on the analysis of Automated Client Eligibility System (ACES) employer name data linked to ProviderOne eligibility data. ACES employer name information does not permit the identification of separately owned franchises operating under the same business name. The employer name information used in this report is self-reported; it is not a required element of the application for public assistance and is not independently verified by DSHS.

273. EVERGREENHEALTH

Clients and non-clients with dependents with Washington Apple Health coverage, by type of coverage

Associated Washington Apple Health (Medicaid) clients and estimated medical and mental health expenditures PREPARED BY: DSHS Research and Data Analysis Division, October 2021

Employed Medicaid clients and their Medicaid-covered dependents

	January 2021	April 2021
Number of Employed Clients	49	51
Number Employed 0-91 Days with Firm	2	2
Number Employed 92-365 Days with Firm	5	4
Number Employed 366+ Days with Firm	42	45
Associated Medicaid Clients	111	128
Family Medical/Pregnant Women	15	16
Children's Medical and SCHIP	55	68
New Adult	39	43
Persons with Disabilities	2	1
Other Coverage	0	0
Monthly Medical and MH Expenditures - All Funds	\$33,489	\$37,176
General Fund-Federal	\$24,209	\$26,873
General Fund-State and Other Sources	\$9,280	\$10,303

Non-client individuals with dependents with Medicaid coverage

	January 2021	April 2021
Number of Employed Non-Clients	41	41
Number Employed 0-91 Days with Firm	0	0
Number Employed 92-365 Days with Firm	0	0
Number Employed 366+ Days with Firm	41	41
Associated Medicaid Clients	93	101
Family Medical/Pregnant Women	0	0
Children's Medical and SCHIP	85	91
New Adult	5	7
Persons with Disabilities	2	2
Other Coverage	1	1
Monthly Medical and MH Expenditures - All Funds	\$19,427	\$21,335
General Fund-Federal	\$11,132	\$12,441
General Fund-State and Other Sources	\$8,295	\$8,894

TOTAL

	January 2021	April 2021
Number of Employed Clients/Non-Clients	90	92
Number Employed 0-91 Days with Firm	2	2
Number Employed 92-365 Days with Firm	5	4
Number Employed 366+ Days with Firm	83	86
Associated Medicaid Clients	204	229
Family Medical/Pregnant Women	15	16
Children's Medical and SCHIP	140	159
New Adult	44	50
Persons with Disabilities	4	3
Other Coverage	1	1
Monthly Medical and MH Expenditures - All Funds	\$52,916	\$58,511
General Fund-Federal	\$35,341	\$39,314
General Fund-State and Other Sources	\$17,575	\$19,197

DATA SOURCES: This report is based on the analysis of Automated Client Eligibility System (ACES) employer name data linked to ProviderOne eligibility data. ACES employer name information does not permit the identification of separately owned franchises operating under the same business name. The employer name information used in this report is self-reported; it is not a required element of the application for public assistance and is not independently verified by DSHS.

273. STAPLES INC

Clients and non-clients with dependents with Washington Apple Health coverage, by type of coverage

Associated Washington Apple Health (Medicaid) clients and estimated medical and mental health expenditures PREPARED BY: DSHS Research and Data Analysis Division, October 2021

Employed Medicaid clients and their Medicaid-covered dependents

	January 2021	April 2021
Number of Employed Clients	71	78
Number Employed 0-91 Days with Firm	1	1
Number Employed 92-365 Days with Firm	7	13
Number Employed 366+ Days with Firm	63	64
Associated Medicaid Clients	108	115
Family Medical/Pregnant Women	7	10
Children's Medical and SCHIP	40	42
New Adult	60	63
Persons with Disabilities	1	0
Other Coverage	0	0
Monthly Medical and MH Expenditures - All Funds	\$34,994	\$37,095
General Fund-Federal	\$28,981	\$30,606
General Fund-State and Other Sources	\$6,013	\$6,489

Non-client individuals with dependents with Medicaid coverage

	January 2021	April 2021
Number of Employed Non-Clients	17	16
Number Employed 0-91 Days with Firm	0	0
Number Employed 92-365 Days with Firm	1	0
Number Employed 366+ Days with Firm	16	16
Associated Medicaid Clients	25	25
Family Medical/Pregnant Women	1	1
Children's Medical and SCHIP	24	23
New Adult	0	1
Persons with Disabilities	0	0
Other Coverage	0	0
Monthly Medical and MH Expenditures - All Funds	\$4,844	\$5,060
General Fund-Federal	\$2,614	\$2,886
General Fund-State and Other Sources	\$2,230	\$2,174

TOTAL

	January 2021	April 2021
Number of Employed Clients/Non-Clients	88	94
Number Employed 0-91 Days with Firm	1	1
Number Employed 92-365 Days with Firm	8	13
Number Employed 366+ Days with Firm	79	80
Associated Medicaid Clients	133	140
Family Medical/Pregnant Women	8	11
Children's Medical and SCHIP	64	65
New Adult	60	64
Persons with Disabilities	1	0
Other Coverage	0	0
Monthly Medical and MH Expenditures - All Funds	\$39,838	\$42,155
General Fund-Federal	\$31,595	\$33,492
General Fund-State and Other Sources	\$8,243	\$8,663

DATA SOURCES: This report is based on the analysis of Automated Client Eligibility System (ACES) employer name data linked to ProviderOne eligibility data. ACES employer name information does not permit the identification of separately owned franchises operating under the same business name. The employer name information used in this report is self-reported; it is not a required element of the application for public assistance and is not independently verified by DSHS.

275. FULL LIFE CARE

Clients and non-clients with dependents with Washington Apple Health coverage, by type of coverage

Associated Washington Apple Health (Medicaid) clients and estimated medical and mental health expenditures PREPARED BY: DSHS Research and Data Analysis Division, October 2021

Employed Medicaid clients and their Medicaid-covered dependents

	January 2021	April 2021
Number of Employed Clients	64	70
Number Employed 0-91 Days with Firm	1	2
Number Employed 92-365 Days with Firm	7	8
Number Employed 366+ Days with Firm	56	60
Associated Medicaid Clients	171	184
Family Medical/Pregnant Women	8	16
Children's Medical and SCHIP	102	107
New Adult	58	57
Persons with Disabilities	1	1
Other Coverage	2	3
Monthly Medical and MH Expenditures - All Funds	\$46,681	\$50,878
General Fund-Federal	\$34,321	\$36,167
General Fund-State and Other Sources	\$12,360	\$14,710

Non-client individuals with dependents with Medicaid coverage

	January 2021	April 2021
Number of Employed Non-Clients	24	21
Number Employed 0-91 Days with Firm	0	1
Number Employed 92-365 Days with Firm	2	2
Number Employed 366+ Days with Firm	22	18
Associated Medicaid Clients	37	31
Family Medical/Pregnant Women	0	0
Children's Medical and SCHIP	37	30
New Adult	0	1
Persons with Disabilities	0	0
Other Coverage	0	0
Monthly Medical and MH Expenditures - All Funds	\$6,835	\$5,940
General Fund-Federal	\$3,472	\$3,216
General Fund-State and Other Sources	\$3,362	\$2,724

TOTAL

	January 2021	April 2021
Number of Employed Clients/Non-Clients	88	91
Number Employed 0-91 Days with Firm	1	3
Number Employed 92-365 Days with Firm	9	10
Number Employed 366+ Days with Firm	78	78
Associated Medicaid Clients	208	215
Family Medical/Pregnant Women	8	16
Children's Medical and SCHIP	139	137
New Adult	58	58
Persons with Disabilities	1	1
Other Coverage	2	3
Monthly Medical and MH Expenditures - All Funds	\$53,516	\$56,817
General Fund-Federal	\$37,793	\$39,384
General Fund-State and Other Sources	\$15,723	\$17,434

DATA SOURCES: This report is based on the analysis of Automated Client Eligibility System (ACES) employer name data linked to ProviderOne eligibility data. ACES employer name information does not permit the identification of separately owned franchises operating under the same business name. The employer name information used in this report is self-reported; it is not a required element of the application for public assistance and is not independently verified by DSHS.

275. T MOBILE

Clients and non-clients with dependents with Washington Apple Health coverage, by type of coverage

Associated Washington Apple Health (Medicaid) clients and estimated medical and mental health expenditures PREPARED BY: DSHS Research and Data Analysis Division, October 2021

Employed Medicaid clients and their Medicaid-covered dependents

	January 2021	April 2021
Number of Employed Clients	44	52
Number Employed 0-91 Days with Firm	2	6
Number Employed 92-365 Days with Firm	10	11
Number Employed 366+ Days with Firm	32	35
Associated Medicaid Clients	109	129
Family Medical/Pregnant Women	12	15
Children's Medical and SCHIP	60	71
New Adult	37	43
Persons with Disabilities	0	0
Other Coverage	0	0
Monthly Medical and MH Expenditures - All Funds	\$30,896	\$36,585
General Fund-Federal	\$22,530	\$26,523
General Fund-State and Other Sources	\$8,366	\$10,062

Non-client individuals with dependents with Medicaid coverage

	January 2021	April 2021
Number of Employed Non-Clients	41	42
Number Employed 0-91 Days with Firm	0	0
Number Employed 92-365 Days with Firm	2	2
Number Employed 366+ Days with Firm	39	40
Associated Medicaid Clients	88	87
Family Medical/Pregnant Women	3	2
Children's Medical and SCHIP	84	84
New Adult	1	1
Persons with Disabilities	0	0
Other Coverage	0	0
Monthly Medical and MH Expenditures - All Funds	\$17,114	\$16,689
General Fund-Federal	\$9,104	\$8,947
General Fund-State and Other Sources	\$8,010	\$7,742

TOTAL

	January 2021	April 2021
Number of Employed Clients/Non-Clients	85	94
Number Employed 0-91 Days with Firm	2	6
Number Employed 92-365 Days with Firm	12	13
Number Employed 366+ Days with Firm	71	75
Associated Medicaid Clients	197	216
Family Medical/Pregnant Women	15	17
Children's Medical and SCHIP	144	155
New Adult	38	44
Persons with Disabilities	0	0
Other Coverage	0	0
Monthly Medical and MH Expenditures - All Funds	\$48,010	\$53,274
General Fund-Federal	\$31,634	\$35,470
General Fund-State and Other Sources	\$16,376	\$17,805

DATA SOURCES: This report is based on the analysis of Automated Client Eligibility System (ACES) employer name data linked to ProviderOne eligibility data. ACES employer name information does not permit the identification of separately owned franchises operating under the same business name. The employer name information used in this report is self-reported; it is not a required element of the application for public assistance and is not independently verified by DSHS.

275. THE SUQUAMISH TRIBE

Clients and non-clients with dependents with Washington Apple Health coverage, by type of coverage

Associated Washington Apple Health (Medicaid) clients and estimated medical and mental health expenditures PREPARED BY: DSHS Research and Data Analysis Division, October 2021

Employed Medicaid clients and their Medicaid-covered dependents

	January 2021	April 2021
Number of Employed Clients	30	26
Number Employed 0-91 Days with Firm	0	0
Number Employed 92-365 Days with Firm	3	2
Number Employed 366+ Days with Firm	27	24
Associated Medicaid Clients	62	47
Family Medical/Pregnant Women	9	8
Children's Medical and SCHIP	29	19
New Adult	24	20
Persons with Disabilities	0	0
Other Coverage	0	0
Monthly Medical and MH Expenditures - All Funds	\$18,675	\$14,855
General Fund-Federal	\$13,875	\$11,256
General Fund-State and Other Sources	\$4,799	\$3,600

Non-client individuals with dependents with Medicaid coverage

	January 2021	April 2021
Number of Employed Non-Clients	62	61
Number Employed 0-91 Days with Firm	1	0
Number Employed 92-365 Days with Firm	2	3
Number Employed 366+ Days with Firm	59	58
Associated Medicaid Clients	127	127
Family Medical/Pregnant Women	1	1
Children's Medical and SCHIP	120	119
New Adult	6	7
Persons with Disabilities	0	0
Other Coverage	0	0
Monthly Medical and MH Expenditures - All Funds	\$24,942	\$25,116
General Fund-Federal	\$14,361	\$14,501
General Fund-State and Other Sources	\$10,582	\$10,616

TOTAL

	January 2021	April 2021
Number of Employed Clients/Non-Clients	92	87
Number Employed 0-91 Days with Firm	1	0
Number Employed 92-365 Days with Firm	5	5
Number Employed 366+ Days with Firm	86	82
Associated Medicaid Clients	189	174
Family Medical/Pregnant Women	10	9
Children's Medical and SCHIP	149	138
New Adult	30	27
Persons with Disabilities	0	0
Other Coverage	0	0
Monthly Medical and MH Expenditures - All Funds	\$43,617	\$39,972
General Fund-Federal	\$28,236	\$25,757
General Fund-State and Other Sources	\$15,381	\$14,215

DATA SOURCES: This report is based on the analysis of Automated Client Eligibility System (ACES) employer name data linked to ProviderOne eligibility data. ACES employer name information does not permit the identification of separately owned franchises operating under the same business name. The employer name information used in this report is self-reported; it is not a required element of the application for public assistance and is not independently verified by DSHS.

278. TRAVIS PATTERN

Clients and non-clients with dependents with Washington Apple Health coverage, by type of coverage

Associated Washington Apple Health (Medicaid) clients and estimated medical and mental health expenditures PREPARED BY: DSHS Research and Data Analysis Division, October 2021

Employed Medicaid clients and their Medicaid-covered dependents

	January 2021	April 2021
Number of Employed Clients	38	40
Number Employed 0-91 Days with Firm	2	3
Number Employed 92-365 Days with Firm	5	6
Number Employed 366+ Days with Firm	31	31
Associated Medicaid Clients	97	104
Family Medical/Pregnant Women	10	9
Children's Medical and SCHIP	44	48
New Adult	43	47
Persons with Disabilities	0	0
Other Coverage	0	0
Monthly Medical and MH Expenditures - All Funds	\$29,490	\$31,403
General Fund-Federal	\$22,975	\$24,697
General Fund-State and Other Sources	\$6,514	\$6,705

Non-client individuals with dependents with Medicaid coverage

	January 2021	April 2021
Number of Employed Non-Clients	51	49
Number Employed 0-91 Days with Firm	0	0
Number Employed 92-365 Days with Firm	1	1
Number Employed 366+ Days with Firm	50	48
Associated Medicaid Clients	100	93
Family Medical/Pregnant Women	3	2
Children's Medical and SCHIP	91	85
New Adult	4	4
Persons with Disabilities	2	2
Other Coverage	0	0
Monthly Medical and MH Expenditures - All Funds	\$21,098	\$19,572
General Fund-Federal	\$11,836	\$11,018
General Fund-State and Other Sources	\$9,262	\$8,554

TOTAL

	January 2021	April 2021
Number of Employed Clients/Non-Clients	89	89
Number Employed 0-91 Days with Firm	2	3
Number Employed 92-365 Days with Firm	6	7
Number Employed 366+ Days with Firm	81	79
Associated Medicaid Clients	197	197
Family Medical/Pregnant Women	13	11
Children's Medical and SCHIP	135	133
New Adult	47	51
Persons with Disabilities	2	2
Other Coverage	0	0
Monthly Medical and MH Expenditures - All Funds	\$50,588	\$50,975
General Fund-Federal	\$34,811	\$35,715
General Fund-State and Other Sources	\$15,776	\$15,259

DATA SOURCES: This report is based on the analysis of Automated Client Eligibility System (ACES) employer name data linked to ProviderOne eligibility data. ACES employer name information does not permit the identification of separately owned franchises operating under the same business name. The employer name information used in this report is self-reported; it is not a required element of the application for public assistance and is not independently verified by DSHS.

279. ADAMS TRI-CITIES

Clients and non-clients with dependents with Washington Apple Health coverage, by type of coverage

Associated Washington Apple Health (Medicaid) clients and estimated medical and mental health expenditures PREPARED BY: DSHS Research and Data Analysis Division, October 2021

Employed Medicaid clients and their Medicaid-covered dependents

	January 2021	April 2021
Number of Employed Clients	63	80
Number Employed 0-91 Days with Firm	3	4
Number Employed 92-365 Days with Firm	7	25
Number Employed 366+ Days with Firm	53	51
Associated Medicaid Clients	73	75
Family Medical/Pregnant Women	9	9
Children's Medical and SCHIP	33	33
New Adult	31	33
Persons with Disabilities	0	0
Other Coverage	0	0
Monthly Medical and MH Expenditures - All Funds	\$22,435	\$23,233
General Fund-Federal	\$17,151	\$17,933
General Fund-State and Other Sources	\$5,284	\$5,300

Non-client individuals with dependents with Medicaid coverage

	January 2021	April 2021
Number of Employed Non-Clients	17	17
Number Employed 0-91 Days with Firm	0	0
Number Employed 92-365 Days with Firm	0	0
Number Employed 366+ Days with Firm	17	17
Associated Medicaid Clients	38	43
Family Medical/Pregnant Women	0	0
Children's Medical and SCHIP	37	42
New Adult	1	1
Persons with Disabilities	0	0
Other Coverage	0	0
Monthly Medical and MH Expenditures - All Funds	\$7,232	\$8,156
General Fund-Federal	\$3,890	\$4,352
General Fund-State and Other Sources	\$3,342	\$3,804

TOTAL

	January 2021	April 2021
Number of Employed Clients/Non-Clients	80	97
Number Employed 0-91 Days with Firm	3	4
Number Employed 92-365 Days with Firm	7	25
Number Employed 366+ Days with Firm	70	68
Associated Medicaid Clients	111	118
Family Medical/Pregnant Women	9	9
Children's Medical and SCHIP	70	75
New Adult	32	34
Persons with Disabilities	0	0
Other Coverage	0	0
Monthly Medical and MH Expenditures - All Funds	\$29,667	\$31,388
General Fund-Federal	\$21,041	\$22,284
General Fund-State and Other Sources	\$8,626	\$9,104

DATA SOURCES: This report is based on the analysis of Automated Client Eligibility System (ACES) employer name data linked to ProviderOne eligibility data. ACES employer name information does not permit the identification of separately owned franchises operating under the same business name. The employer name information used in this report is self-reported; it is not a required element of the application for public assistance and is not independently verified by DSHS.

279. ALORICA

Clients and non-clients with dependents with Washington Apple Health coverage, by type of coverage

Associated Washington Apple Health (Medicaid) clients and estimated medical and mental health expenditures PREPARED BY: DSHS Research and Data Analysis Division, October 2021

Employed Medicaid clients and their Medicaid-covered dependents

	January 2021	April 2021
Number of Employed Clients	67	66
Number Employed 0-91 Days with Firm	3	3
Number Employed 92-365 Days with Firm	5	6
Number Employed 366+ Days with Firm	59	57
Associated Medicaid Clients	165	164
Family Medical/Pregnant Women	11	13
Children's Medical and SCHIP	82	84
New Adult	72	67
Persons with Disabilities	0	0
Other Coverage	0	0
Monthly Medical and MH Expenditures - All Funds	\$48,498	\$47,716
General Fund-Federal	\$38,030	\$36,682
General Fund-State and Other Sources	\$10,468	\$11,034

Non-client individuals with dependents with Medicaid coverage

	January 2021	April 2021
Number of Employed Non-Clients	21	23
Number Employed 0-91 Days with Firm	0	0
Number Employed 92-365 Days with Firm	1	1
Number Employed 366+ Days with Firm	20	22
Associated Medicaid Clients	43	45
Family Medical/Pregnant Women	2	1
Children's Medical and SCHIP	39	41
New Adult	2	3
Persons with Disabilities	0	0
Other Coverage	0	0
Monthly Medical and MH Expenditures - All Funds	\$8,829	\$9,175
General Fund-Federal	\$5,072	\$5,463
General Fund-State and Other Sources	\$3,757	\$3,711

TOTAL

	January 2021	April 2021
Number of Employed Clients/Non-Clients	88	89
Number Employed 0-91 Days with Firm	3	3
Number Employed 92-365 Days with Firm	6	7
Number Employed 366+ Days with Firm	79	79
Associated Medicaid Clients	208	209
Family Medical/Pregnant Women	13	14
Children's Medical and SCHIP	121	125
New Adult	74	70
Persons with Disabilities	0	0
Other Coverage	0	0
Monthly Medical and MH Expenditures - All Funds	\$57,327	\$56,890
General Fund-Federal	\$43,102	\$42,145
General Fund-State and Other Sources	\$14,225	\$14,745

DATA SOURCES: This report is based on the analysis of Automated Client Eligibility System (ACES) employer name data linked to ProviderOne eligibility data. ACES employer name information does not permit the identification of separately owned franchises operating under the same business name. The employer name information used in this report is self-reported; it is not a required element of the application for public assistance and is not independently verified by DSHS.

281. PIERCE COUNTY

Clients and non-clients with dependents with Washington Apple Health coverage, by type of coverage

Associated Washington Apple Health (Medicaid) clients and estimated medical and mental health expenditures PREPARED BY: DSHS Research and Data Analysis Division, October 2021

Employed Medicaid clients and their Medicaid-covered dependents

	January 2021	April 2021
Number of Employed Clients	47	51
Number Employed 0-91 Days with Firm	3	3
Number Employed 92-365 Days with Firm	5	7
Number Employed 366+ Days with Firm	39	41
Associated Medicaid Clients	83	93
Family Medical/Pregnant Women	8	7
Children's Medical and SCHIP	38	44
New Adult	36	41
Persons with Disabilities	1	1
Other Coverage	0	0
Monthly Medical and MH Expenditures - All Funds	\$25,475	\$28,157
General Fund-Federal	\$19,628	\$21,926
General Fund-State and Other Sources	\$5,847	\$6,231

Non-client individuals with dependents with Medicaid coverage

	January 2021	April 2021
Number of Employed Non-Clients	38	40
Number Employed 0-91 Days with Firm	0	0
Number Employed 92-365 Days with Firm	3	2
Number Employed 366+ Days with Firm	35	38
Associated Medicaid Clients	86	82
Family Medical/Pregnant Women	1	1
Children's Medical and SCHIP	81	73
New Adult	3	5
Persons with Disabilities	1	2
Other Coverage	0	1
Monthly Medical and MH Expenditures - All Funds	\$17,303	\$17,375
General Fund-Federal	\$9,418	\$9,913
General Fund-State and Other Sources	\$7,885	\$7,462

TOTAL

	January 2021	April 2021
Number of Employed Clients/Non-Clients	85	91
Number Employed 0-91 Days with Firm	3	3
Number Employed 92-365 Days with Firm	8	9
Number Employed 366+ Days with Firm	74	79
Associated Medicaid Clients	169	175
Family Medical/Pregnant Women	9	8
Children's Medical and SCHIP	119	117
New Adult	39	46
Persons with Disabilities	2	3
Other Coverage	0	1
Monthly Medical and MH Expenditures - All Funds	\$42,778	\$45,532
General Fund-Federal	\$29,046	\$31,840
General Fund-State and Other Sources	\$13,732	\$13,693

DATA SOURCES: This report is based on the analysis of Automated Client Eligibility System (ACES) employer name data linked to ProviderOne eligibility data. ACES employer name information does not permit the identification of separately owned franchises operating under the same business name. The employer name information used in this report is self-reported; it is not a required element of the application for public assistance and is not independently verified by DSHS.

282. CHIAWANA ORCHARDS

Clients and non-clients with dependents with Washington Apple Health coverage, by type of coverage

Associated Washington Apple Health (Medicaid) clients and estimated medical and mental health expenditures PREPARED BY: DSHS Research and Data Analysis Division, October 2021

Employed Medicaid clients and their Medicaid-covered dependents

	January 2021	April 2021
Number of Employed Clients	11	14
Number Employed 0-91 Days with Firm	0	1
Number Employed 92-365 Days with Firm	2	0
Number Employed 366+ Days with Firm	9	13
Associated Medicaid Clients	26	30
Family Medical/Pregnant Women	3	2
Children's Medical and SCHIP	11	16
New Adult	12	12
Persons with Disabilities	0	0
Other Coverage	0	0
Monthly Medical and MH Expenditures - All Funds	\$8,081	\$8,539
General Fund-Federal	\$6,338	\$6,511
General Fund-State and Other Sources	\$1,744	\$2,029

Non-client individuals with dependents with Medicaid coverage

	January 2021	April 2021
Number of Employed Non-Clients	71	79
Number Employed 0-91 Days with Firm	0	6
Number Employed 92-365 Days with Firm	11	11
Number Employed 366+ Days with Firm	60	62
Associated Medicaid Clients	139	153
Family Medical/Pregnant Women	3	3
Children's Medical and SCHIP	131	143
New Adult	5	7
Persons with Disabilities	0	0
Other Coverage	0	0
Monthly Medical and MH Expenditures - All Funds	\$27,009	\$29,935
General Fund-Federal	\$14,013	\$15,746
General Fund-State and Other Sources	\$12,997	\$14,188

TOTAL

	January 2021	April 2021
Number of Employed Clients/Non-Clients	82	93
Number Employed 0-91 Days with Firm	0	7
Number Employed 92-365 Days with Firm	13	11
Number Employed 366+ Days with Firm	69	75
Associated Medicaid Clients	165	183
Family Medical/Pregnant Women	6	5
Children's Medical and SCHIP	142	159
New Adult	17	19
Persons with Disabilities	0	0
Other Coverage	0	0
Monthly Medical and MH Expenditures - All Funds	\$35,091	\$38,474
General Fund-Federal	\$20,350	\$22,257
General Fund-State and Other Sources	\$14,740	\$16,217

DATA SOURCES: This report is based on the analysis of Automated Client Eligibility System (ACES) employer name data linked to ProviderOne eligibility data. ACES employer name information does not permit the identification of separately owned franchises operating under the same business name. The employer name information used in this report is self-reported; it is not a required element of the application for public assistance and is not independently verified by DSHS.

282. SUNRISE SERVICES

Clients and non-clients with dependents with Washington Apple Health coverage, by type of coverage

Associated Washington Apple Health (Medicaid) clients and estimated medical and mental health expenditures PREPARED BY: DSHS Research and Data Analysis Division, October 2021

Employed Medicaid clients and their Medicaid-covered dependents

	January 2021	April 2021
Number of Employed Clients	49	55
Number Employed 0-91 Days with Firm	0	3
Number Employed 92-365 Days with Firm	3	7
Number Employed 366+ Days with Firm	46	45
Associated Medicaid Clients	94	115
Family Medical/Pregnant Women	10	14
Children's Medical and SCHIP	43	56
New Adult	39	43
Persons with Disabilities	2	2
Other Coverage	0	0
Monthly Medical and MH Expenditures - All Funds	\$29,166	\$34,848
General Fund-Federal	\$22,048	\$25,654
General Fund-State and Other Sources	\$7,118	\$9,194

Non-client individuals with dependents with Medicaid coverage

	January 2021	April 2021
Number of Employed Non-Clients	37	34
Number Employed 0-91 Days with Firm	0	0
Number Employed 92-365 Days with Firm	0	0
Number Employed 366+ Days with Firm	37	34
Associated Medicaid Clients	53	49
Family Medical/Pregnant Women	0	0
Children's Medical and SCHIP	49	45
New Adult	4	4
Persons with Disabilities	0	0
Other Coverage	0	0
Monthly Medical and MH Expenditures - All Funds	\$10,609	\$9,875
General Fund-Federal	\$6,701	\$6,252
General Fund-State and Other Sources	\$3,907	\$3,623

TOTAL

	January 2021	April 2021
Number of Employed Clients/Non-Clients	86	89
Number Employed 0-91 Days with Firm	0	3
Number Employed 92-365 Days with Firm	3	7
Number Employed 366+ Days with Firm	83	79
Associated Medicaid Clients	147	164
Family Medical/Pregnant Women	10	14
Children's Medical and SCHIP	92	101
New Adult	43	47
Persons with Disabilities	2	2
Other Coverage	0	0
Monthly Medical and MH Expenditures - All Funds	\$39,775	\$44,723
General Fund-Federal	\$28,749	\$31,906
General Fund-State and Other Sources	\$11,026	\$12,817

DATA SOURCES: This report is based on the analysis of Automated Client Eligibility System (ACES) employer name data linked to ProviderOne eligibility data. ACES employer name information does not permit the identification of separately owned franchises operating under the same business name. The employer name information used in this report is self-reported; it is not a required element of the application for public assistance and is not independently verified by DSHS.

284. STADELMAN FRUIT

Clients and non-clients with dependents with Washington Apple Health coverage, by type of coverage

Associated Washington Apple Health (Medicaid) clients and estimated medical and mental health expenditures PREPARED BY: DSHS Research and Data Analysis Division, October 2021

Employed Medicaid clients and their Medicaid-covered dependents

	January 2021	April 2021
Number of Employed Clients	40	45
Number Employed 0-91 Days with Firm	1	6
Number Employed 92-365 Days with Firm	8	8
Number Employed 366+ Days with Firm	31	31
Associated Medicaid Clients	89	107
Family Medical/Pregnant Women	2	3
Children's Medical and SCHIP	47	57
New Adult	40	47
Persons with Disabilities	0	0
Other Coverage	0	0
Monthly Medical and MH Expenditures - All Funds	\$25,479	\$30,540
General Fund-Federal	\$20,396	\$24,266
General Fund-State and Other Sources	\$5,083	\$6,274

Non-client individuals with dependents with Medicaid coverage

	January 2021	April 2021
Number of Employed Non-Clients	47	42
Number Employed 0-91 Days with Firm	1	1
Number Employed 92-365 Days with Firm	7	5
Number Employed 366+ Days with Firm	39	36
Associated Medicaid Clients	87	81
Family Medical/Pregnant Women	1	0
Children's Medical and SCHIP	85	79
New Adult	1	2
Persons with Disabilities	0	0
Other Coverage	0	0
Monthly Medical and MH Expenditures - All Funds	\$16,470	\$15,257
General Fund-Federal	\$8,590	\$7,926
General Fund-State and Other Sources	\$7,880	\$7,331

TOTAL

	January 2021	April 2021
Number of Employed Clients/Non-Clients	87	87
Number Employed 0-91 Days with Firm	2	7
Number Employed 92-365 Days with Firm	15	13
Number Employed 366+ Days with Firm	70	67
Associated Medicaid Clients	176	188
Family Medical/Pregnant Women	3	3
Children's Medical and SCHIP	132	136
New Adult	41	49
Persons with Disabilities	0	0
Other Coverage	0	0
Monthly Medical and MH Expenditures - All Funds	\$41,949	\$45,797
General Fund-Federal	\$28,986	\$32,192
General Fund-State and Other Sources	\$12,963	\$13,605

DATA SOURCES: This report is based on the analysis of Automated Client Eligibility System (ACES) employer name data linked to ProviderOne eligibility data. ACES employer name information does not permit the identification of separately owned franchises operating under the same business name. The employer name information used in this report is self-reported; it is not a required element of the application for public assistance and is not independently verified by DSHS.

284. VALLEY MEDICAL CENTER

Clients and non-clients with dependents with Washington Apple Health coverage, by type of coverage

Associated Washington Apple Health (Medicaid) clients and estimated medical and mental health expenditures PREPARED BY: DSHS Research and Data Analysis Division, October 2021

Employed Medicaid clients and their Medicaid-covered dependents

	January 2021	April 2021
Number of Employed Clients	39	41
Number Employed 0-91 Days with Firm	1	3
Number Employed 92-365 Days with Firm	7	7
Number Employed 366+ Days with Firm	31	31
Associated Medicaid Clients	114	117
Family Medical/Pregnant Women	9	12
Children's Medical and SCHIP	69	68
New Adult	36	37
Persons with Disabilities	0	0
Other Coverage	0	0
Monthly Medical and MH Expenditures - All Funds	\$30,896	\$32,373
General Fund-Federal	\$22,366	\$23,296
General Fund-State and Other Sources	\$8,530	\$9,077

Non-client individuals with dependents with Medicaid coverage

	January 2021	April 2021
Number of Employed Non-Clients	48	46
Number Employed 0-91 Days with Firm	0	0
Number Employed 92-365 Days with Firm	5	4
Number Employed 366+ Days with Firm	43	42
Associated Medicaid Clients	97	94
Family Medical/Pregnant Women	0	0
Children's Medical and SCHIP	93	90
New Adult	3	3
Persons with Disabilities	1	1
Other Coverage	0	0
Monthly Medical and MH Expenditures - All Funds	\$19,079	\$18,525
General Fund-Federal	\$10,608	\$10,331
General Fund-State and Other Sources	\$8,471	\$8,194

TOTAL

	January 2021	April 2021
Number of Employed Clients/Non-Clients	87	87
Number Employed 0-91 Days with Firm	1	3
Number Employed 92-365 Days with Firm	12	11
Number Employed 366+ Days with Firm	74	73
Associated Medicaid Clients	211	211
Family Medical/Pregnant Women	9	12
Children's Medical and SCHIP	162	158
New Adult	39	40
Persons with Disabilities	1	1
Other Coverage	0	0
Monthly Medical and MH Expenditures - All Funds	\$49,975	\$50,898
General Fund-Federal	\$32,974	\$33,627
General Fund-State and Other Sources	\$17,001	\$17,271

DATA SOURCES: This report is based on the analysis of Automated Client Eligibility System (ACES) employer name data linked to ProviderOne eligibility data. ACES employer name information does not permit the identification of separately owned franchises operating under the same business name. The employer name information used in this report is self-reported; it is not a required element of the application for public assistance and is not independently verified by DSHS.

286. BI-MART

Clients and non-clients with dependents with Washington Apple Health coverage, by type of coverage

Associated Washington Apple Health (Medicaid) clients and estimated medical and mental health expenditures PREPARED BY: DSHS Research and Data Analysis Division, October 2021

Employed Medicaid clients and their Medicaid-covered dependents

	January 2021	April 2021
Number of Employed Clients	61	69
Number Employed 0-91 Days with Firm	3	1
Number Employed 92-365 Days with Firm	9	15
Number Employed 366+ Days with Firm	49	53
Associated Medicaid Clients	143	156
Family Medical/Pregnant Women	11	12
Children's Medical and SCHIP	70	76
New Adult	59	65
Persons with Disabilities	3	3
Other Coverage	0	0
Monthly Medical and MH Expenditures - All Funds	\$42,729	\$47,203
General Fund-Federal	\$32,657	\$36,043
General Fund-State and Other Sources	\$10,072	\$11,160

Non-client individuals with dependents with Medicaid coverage

	January 2021	April 2021
Number of Employed Non-Clients	22	21
Number Employed 0-91 Days with Firm	0	0
Number Employed 92-365 Days with Firm	1	1
Number Employed 366+ Days with Firm	21	20
Associated Medicaid Clients	33	29
Family Medical/Pregnant Women	0	0
Children's Medical and SCHIP	29	25
New Adult	4	4
Persons with Disabilities	0	0
Other Coverage	0	0
Monthly Medical and MH Expenditures - All Funds	\$6,942	\$6,201
General Fund-Federal	\$4,429	\$4,086
General Fund-State and Other Sources	\$2,513	\$2,115

TOTAL

	January 2021	April 2021
Number of Employed Clients/Non-Clients	83	90
Number Employed 0-91 Days with Firm	3	1
Number Employed 92-365 Days with Firm	10	16
Number Employed 366+ Days with Firm	70	73
Associated Medicaid Clients	176	185
Family Medical/Pregnant Women	11	12
Children's Medical and SCHIP	99	101
New Adult	63	69
Persons with Disabilities	3	3
Other Coverage	0	0
Monthly Medical and MH Expenditures - All Funds	\$49,671	\$53,404
General Fund-Federal	\$37,086	\$40,128
General Fund-State and Other Sources	\$12,585	\$13,275

DATA SOURCES: This report is based on the analysis of Automated Client Eligibility System (ACES) employer name data linked to ProviderOne eligibility data. ACES employer name information does not permit the identification of separately owned franchises operating under the same business name. The employer name information used in this report is self-reported; it is not a required element of the application for public assistance and is not independently verified by DSHS.

287. ARAMARK

Clients and non-clients with dependents with Washington Apple Health coverage, by type of coverage

Associated Washington Apple Health (Medicaid) clients and estimated medical and mental health expenditures PREPARED BY: DSHS Research and Data Analysis Division, October 2021

Employed Medicaid clients and their Medicaid-covered dependents

	January 2021	April 2021
Number of Employed Clients	68	69
Number Employed 0-91 Days with Firm	0	3
Number Employed 92-365 Days with Firm	6	3
Number Employed 366+ Days with Firm	62	63
Associated Medicaid Clients	107	104
Family Medical/Pregnant Women	13	15
Children's Medical and SCHIP	33	30
New Adult	56	54
Persons with Disabilities	5	5
Other Coverage	0	0
Monthly Medical and MH Expenditures - All Funds	\$35,890	\$35,380
General Fund-Federal	\$28,664	\$28,026
General Fund-State and Other Sources	\$7,226	\$7,354

Non-client individuals with dependents with Medicaid coverage

	January 2021	April 2021
Number of Employed Non-Clients	17	17
Number Employed 0-91 Days with Firm	0	0
Number Employed 92-365 Days with Firm	0	1
Number Employed 366+ Days with Firm	17	16
Associated Medicaid Clients	27	25
Family Medical/Pregnant Women	0	0
Children's Medical and SCHIP	27	25
New Adult	0	0
Persons with Disabilities	0	0
Other Coverage	0	0
Monthly Medical and MH Expenditures - All Funds	\$4,983	\$4,613
General Fund-Federal	\$2,601	\$2,416
General Fund-State and Other Sources	\$2,382	\$2,197

TOTAL

	January 2021	April 2021
Number of Employed Clients/Non-Clients	85	86
Number Employed 0-91 Days with Firm	0	3
Number Employed 92-365 Days with Firm	6	4
Number Employed 366+ Days with Firm	79	79
Associated Medicaid Clients	134	129
Family Medical/Pregnant Women	13	15
Children's Medical and SCHIP	60	55
New Adult	56	54
Persons with Disabilities	5	5
Other Coverage	0	0
Monthly Medical and MH Expenditures - All Funds	\$40,873	\$39,993
General Fund-Federal	\$31,265	\$30,442
General Fund-State and Other Sources	\$9,608	\$9,551

DATA SOURCES: This report is based on the analysis of Automated Client Eligibility System (ACES) employer name data linked to ProviderOne eligibility data. ACES employer name information does not permit the identification of separately owned franchises operating under the same business name. The employer name information used in this report is self-reported; it is not a required element of the application for public assistance and is not independently verified by DSHS.

287. EDMONDS COMMUNITY COLLEGE

Clients and non-clients with dependents with Washington Apple Health coverage, by type of coverage

Associated Washington Apple Health (Medicaid) clients and estimated medical and mental health expenditures PREPARED BY: DSHS Research and Data Analysis Division, October 2021

Employed Medicaid clients and their Medicaid-covered dependents

	January 2021	April 2021
Number of Employed Clients	68	66
Number Employed 0-91 Days with Firm	1	0
Number Employed 92-365 Days with Firm	6	3
Number Employed 366+ Days with Firm	61	63
Associated Medicaid Clients	96	97
Family Medical/Pregnant Women	7	7
Children's Medical and SCHIP	31	30
New Adult	53	56
Persons with Disabilities	5	4
Other Coverage	0	0
Monthly Medical and MH Expenditures - All Funds	\$32,900	\$33,184
General Fund-Federal	\$26,595	\$27,311
General Fund-State and Other Sources	\$6,306	\$5,873

Non-client individuals with dependents with Medicaid coverage

	January 2021	April 2021
Number of Employed Non-Clients	19	18
Number Employed 0-91 Days with Firm	0	0
Number Employed 92-365 Days with Firm	0	0
Number Employed 366+ Days with Firm	19	18
Associated Medicaid Clients	20	20
Family Medical/Pregnant Women	0	0
Children's Medical and SCHIP	20	20
New Adult	0	0
Persons with Disabilities	0	0
Other Coverage	0	0
Monthly Medical and MH Expenditures - All Funds	\$3,693	\$3,693
General Fund-Federal	\$1,901	\$1,901
General Fund-State and Other Sources	\$1,791	\$1,791

TOTAL

	January 2021	April 2021
Number of Employed Clients/Non-Clients	87	84
Number Employed 0-91 Days with Firm	1	0
Number Employed 92-365 Days with Firm	6	3
Number Employed 366+ Days with Firm	80	81
Associated Medicaid Clients	116	117
Family Medical/Pregnant Women	7	7
Children's Medical and SCHIP	51	50
New Adult	53	56
Persons with Disabilities	5	4
Other Coverage	0	0
Monthly Medical and MH Expenditures - All Funds	\$36,593	\$36,877
General Fund-Federal	\$28,496	\$29,212
General Fund-State and Other Sources	\$8,097	\$7,665

DATA SOURCES: This report is based on the analysis of Automated Client Eligibility System (ACES) employer name data linked to ProviderOne eligibility data. ACES employer name information does not permit the identification of separately owned franchises operating under the same business name. The employer name information used in this report is self-reported; it is not a required element of the application for public assistance and is not independently verified by DSHS.

287. MOSES LAKE SCHOOL DISTRICT

Clients and non-clients with dependents with Washington Apple Health coverage, by type of coverage

Associated Washington Apple Health (Medicaid) clients and estimated medical and mental health expenditures PREPARED BY: DSHS Research and Data Analysis Division, October 2021

Employed Medicaid clients and their Medicaid-covered dependents

	January 2021	April 2021
Number of Employed Clients	54	54
Number Employed 0-91 Days with Firm	1	2
Number Employed 92-365 Days with Firm	3	3
Number Employed 366+ Days with Firm	50	49
Associated Medicaid Clients	113	120
Family Medical/Pregnant Women	8	10
Children's Medical and SCHIP	54	62
New Adult	50	47
Persons with Disabilities	1	1
Other Coverage	0	0
Monthly Medical and MH Expenditures - All Funds	\$34,013	\$35,094
General Fund-Federal	\$26,604	\$26,487
General Fund-State and Other Sources	\$7,409	\$8,607

Non-client individuals with dependents with Medicaid coverage

	January 2021	April 2021
Number of Employed Non-Clients	32	31
Number Employed 0-91 Days with Firm	0	0
Number Employed 92-365 Days with Firm	0	0
Number Employed 366+ Days with Firm	32	31
Associated Medicaid Clients	65	62
Family Medical/Pregnant Women	0	0
Children's Medical and SCHIP	62	60
New Adult	3	2
Persons with Disabilities	0	0
Other Coverage	0	0
Monthly Medical and MH Expenditures - All Funds	\$12,579	\$11,810
General Fund-Federal	\$7,274	\$6,699
General Fund-State and Other Sources	\$5,304	\$5,112

TOTAL

	January 2021	April 2021
Number of Employed Clients/Non-Clients	86	85
Number Employed 0-91 Days with Firm	1	2
Number Employed 92-365 Days with Firm	3	3
Number Employed 366+ Days with Firm	82	80
Associated Medicaid Clients	178	182
Family Medical/Pregnant Women	8	10
Children's Medical and SCHIP	116	122
New Adult	53	49
Persons with Disabilities	1	1
Other Coverage	0	0
Monthly Medical and MH Expenditures - All Funds	\$46,592	\$46,904
General Fund-Federal	\$33,878	\$33,186
General Fund-State and Other Sources	\$12,713	\$13,719

DATA SOURCES: This report is based on the analysis of Automated Client Eligibility System (ACES) employer name data linked to ProviderOne eligibility data. ACES employer name information does not permit the identification of separately owned franchises operating under the same business name. The employer name information used in this report is self-reported; it is not a required element of the application for public assistance and is not independently verified by DSHS.

287. PUGET SOUND NAVAL SHIPYARD

Clients and non-clients with dependents with Washington Apple Health coverage, by type of coverage Associated Washington Apple Health (Medicaid) clients and estimated medical and mental health expenditures PREPARED BY: DSHS Research and Data Analysis Division, October 2021

Employed Medicaid clients and their Medicaid-covered dependents

	January 2021	April 2021
Number of Employed Clients	24	23
Number Employed 0-91 Days with Firm	1	0
Number Employed 92-365 Days with Firm	5	2
Number Employed 366+ Days with Firm	18	21
Associated Medicaid Clients	71	74
Family Medical/Pregnant Women	11	13
Children's Medical and SCHIP	40	43
New Adult	18	18
Persons with Disabilities	2	0
Other Coverage	0	0
Monthly Medical and MH Expenditures - All Funds	\$20,843	\$20,784
General Fund-Federal	\$13,867	\$13,837
General Fund-State and Other Sources	\$6,976	\$6,947

Non-client individuals with dependents with Medicaid coverage

	January 2021	April 2021
Number of Employed Non-Clients	60	64
Number Employed 0-91 Days with Firm	0	0
Number Employed 92-365 Days with Firm	3	4
Number Employed 366+ Days with Firm	57	60
Associated Medicaid Clients	149	162
Family Medical/Pregnant Women	4	6
Children's Medical and SCHIP	141	152
New Adult	2	2
Persons with Disabilities	0	0
Other Coverage	2	2
Monthly Medical and MH Expenditures - All Funds	\$29,100	\$31,934
General Fund-Federal	\$15,498	\$16,804
General Fund-State and Other Sources	\$13,602	\$15,130

TOTAL

	January 2021	April 2021
Number of Employed Clients/Non-Clients	84	87
Number Employed 0-91 Days with Firm	1	0
Number Employed 92-365 Days with Firm	8	6
Number Employed 366+ Days with Firm	75	81
Associated Medicaid Clients	220	236
Family Medical/Pregnant Women	15	19
Children's Medical and SCHIP	181	195
New Adult	20	20
Persons with Disabilities	2	0
Other Coverage	2	2
Monthly Medical and MH Expenditures - All Funds	\$49,943	\$52,717
General Fund-Federal	\$29,365	\$30,641
General Fund-State and Other Sources	\$20,578	\$22,076

DATA SOURCES: This report is based on the analysis of Automated Client Eligibility System (ACES) employer name data linked to ProviderOne eligibility data. ACES employer name information does not permit the identification of separately owned franchises operating under the same business name. The employer name information used in this report is self-reported; it is not a required element of the application for public assistance and is not independently verified by DSHS.

291. AEGIS LIVING

Clients and non-clients with dependents with Washington Apple Health coverage, by type of coverage

Associated Washington Apple Health (Medicaid) clients and estimated medical and mental health expenditures PREPARED BY: DSHS Research and Data Analysis Division, October 2021

Employed Medicaid clients and their Medicaid-covered dependents

	January 2021	April 2021
Number of Employed Clients	52	63
Number Employed 0-91 Days with Firm	0	0
Number Employed 92-365 Days with Firm	8	10
Number Employed 366+ Days with Firm	44	53
Associated Medicaid Clients	96	119
Family Medical/Pregnant Women	12	16
Children's Medical and SCHIP	40	54
New Adult	40	44
Persons with Disabilities	4	5
Other Coverage	0	0
Monthly Medical and MH Expenditures - All Funds	\$30,757	\$37,350
General Fund-Federal	\$23,035	\$27,124
General Fund-State and Other Sources	\$7,722	\$10,226

Non-client individuals with dependents with Medicaid coverage

	January 2021	April 2021
Number of Employed Non-Clients	30	25
Number Employed 0-91 Days with Firm	1	1
Number Employed 92-365 Days with Firm	1	0
Number Employed 366+ Days with Firm	28	24
Associated Medicaid Clients	49	33
Family Medical/Pregnant Women	1	1
Children's Medical and SCHIP	44	29
New Adult	3	3
Persons with Disabilities	0	0
Other Coverage	1	0
Monthly Medical and MH Expenditures - All Funds	\$10,043	\$6,968
General Fund-Federal	\$5,672	\$4,195
General Fund-State and Other Sources	\$4,370	\$2,773

TOTAL

	January 2021	April 2021
Number of Employed Clients/Non-Clients	82	88
Number Employed 0-91 Days with Firm	1	1
Number Employed 92-365 Days with Firm	9	10
Number Employed 366+ Days with Firm	72	77
Associated Medicaid Clients	145	152
Family Medical/Pregnant Women	13	17
Children's Medical and SCHIP	84	83
New Adult	43	47
Persons with Disabilities	4	5
Other Coverage	1	0
Monthly Medical and MH Expenditures - All Funds	\$40,800	\$44,318
General Fund-Federal	\$28,707	\$31,320
General Fund-State and Other Sources	\$12,093	\$12,998

DATA SOURCES: This report is based on the analysis of Automated Client Eligibility System (ACES) employer name data linked to ProviderOne eligibility data. ACES employer name information does not permit the identification of separately owned franchises operating under the same business name. The employer name information used in this report is self-reported; it is not a required element of the application for public assistance and is not independently verified by DSHS.

292. CPC INTERNATIONAL

Clients and non-clients with dependents with Washington Apple Health coverage, by type of coverage

Associated Washington Apple Health (Medicaid) clients and estimated medical and mental health expenditures PREPARED BY: DSHS Research and Data Analysis Division, October 2021

Employed Medicaid clients and their Medicaid-covered dependents

	January 2021	April 2021
Number of Employed Clients	39	39
Number Employed 0-91 Days with Firm	3	1
Number Employed 92-365 Days with Firm	3	6
Number Employed 366+ Days with Firm	33	32
Associated Medicaid Clients	80	85
Family Medical/Pregnant Women	9	11
Children's Medical and SCHIP	39	42
New Adult	32	32
Persons with Disabilities	0	0
Other Coverage	0	0
Monthly Medical and MH Expenditures - All Funds	\$23,756	\$25,155
General Fund-Federal	\$18,030	\$18,702
General Fund-State and Other Sources	\$5,726	\$6,452

Non-client individuals with dependents with Medicaid coverage

	January 2021	April 2021
Number of Employed Non-Clients	45	46
Number Employed 0-91 Days with Firm	1	3
Number Employed 92-365 Days with Firm	2	2
Number Employed 366+ Days with Firm	42	41
Associated Medicaid Clients	62	71
Family Medical/Pregnant Women	0	0
Children's Medical and SCHIP	60	70
New Adult	1	1
Persons with Disabilities	0	0
Other Coverage	1	0
Monthly Medical and MH Expenditures - All Funds	\$11,670	\$13,167
General Fund-Federal	\$6,294	\$7,102
General Fund-State and Other Sources	\$5,377	\$6,066

TOTAL

	January 2021	April 2021
Number of Employed Clients/Non-Clients	84	85
Number Employed 0-91 Days with Firm	4	4
Number Employed 92-365 Days with Firm	5	8
Number Employed 366+ Days with Firm	75	73
Associated Medicaid Clients	142	156
Family Medical/Pregnant Women	9	11
Children's Medical and SCHIP	99	112
New Adult	33	33
Persons with Disabilities	0	0
Other Coverage	1	0
Monthly Medical and MH Expenditures - All Funds	\$35,427	\$38,322
General Fund-Federal	\$24,324	\$25,804
General Fund-State and Other Sources	\$11,103	\$12,518

DATA SOURCES: This report is based on the analysis of Automated Client Eligibility System (ACES) employer name data linked to ProviderOne eligibility data. ACES employer name information does not permit the identification of separately owned franchises operating under the same business name. The employer name information used in this report is self-reported; it is not a required element of the application for public assistance and is not independently verified by DSHS.

292. HOBBY LOBBY

Clients and non-clients with dependents with Washington Apple Health coverage, by type of coverage

Associated Washington Apple Health (Medicaid) clients and estimated medical and mental health expenditures PREPARED BY: DSHS Research and Data Analysis Division, October 2021

Employed Medicaid clients and their Medicaid-covered dependents

	January 2021	April 2021
Number of Employed Clients	66	71
Number Employed 0-91 Days with Firm	2	1
Number Employed 92-365 Days with Firm	21	24
Number Employed 366+ Days with Firm	43	46
Associated Medicaid Clients	91	97
Family Medical/Pregnant Women	6	8
Children's Medical and SCHIP	34	34
New Adult	49	52
Persons with Disabilities	2	3
Other Coverage	0	0
Monthly Medical and MH Expenditures - All Funds	\$29,806	\$32,757
General Fund-Federal	\$24,282	\$26,332
General Fund-State and Other Sources	\$5,524	\$6,426

Non-client individuals with dependents with Medicaid coverage

	January 2021	April 2021
Number of Employed Non-Clients	16	16
Number Employed 0-91 Days with Firm	0	0
Number Employed 92-365 Days with Firm	4	5
Number Employed 366+ Days with Firm	12	11
Associated Medicaid Clients	21	21
Family Medical/Pregnant Women	0	0
Children's Medical and SCHIP	21	21
New Adult	0	0
Persons with Disabilities	0	0
Other Coverage	0	0
Monthly Medical and MH Expenditures - All Funds	\$3,878	\$3,878
General Fund-Federal	\$1,994	\$1,994
General Fund-State and Other Sources	\$1,884	\$1,884

TOTAL

	January 2021	April 2021
Number of Employed Clients/Non-Clients	82	87
Number Employed 0-91 Days with Firm	2	1
Number Employed 92-365 Days with Firm	25	29
Number Employed 366+ Days with Firm	55	57
Associated Medicaid Clients	112	118
Family Medical/Pregnant Women	6	8
Children's Medical and SCHIP	55	55
New Adult	49	52
Persons with Disabilities	2	3
Other Coverage	0	0
Monthly Medical and MH Expenditures - All Funds	\$33,683	\$36,635
General Fund-Federal	\$26,275	\$28,325
General Fund-State and Other Sources	\$7,408	\$8,309

DATA SOURCES: This report is based on the analysis of Automated Client Eligibility System (ACES) employer name data linked to ProviderOne eligibility data. ACES employer name information does not permit the identification of separately owned franchises operating under the same business name. The employer name information used in this report is self-reported; it is not a required element of the application for public assistance and is not independently verified by DSHS.

292. HOME INSTEAD SENIOR CARE

Clients and non-clients with dependents with Washington Apple Health coverage, by type of coverage

Associated Washington Apple Health (Medicaid) clients and estimated medical and mental health expenditures PREPARED BY: DSHS Research and Data Analysis Division, October 2021

Employed Medicaid clients and their Medicaid-covered dependents

	January 2021	April 2021
Number of Employed Clients	64	66
Number Employed 0-91 Days with Firm	6	6
Number Employed 92-365 Days with Firm	13	13
Number Employed 366+ Days with Firm	45	47
Associated Medicaid Clients	128	133
Family Medical/Pregnant Women	18	19
Children's Medical and SCHIP	61	65
New Adult	47	45
Persons with Disabilities	2	4
Other Coverage	0	0
Monthly Medical and MH Expenditures - All Funds	\$37,949	\$39,768
General Fund-Federal	\$27,970	\$28,497
General Fund-State and Other Sources	\$9,978	\$11,271

Non-client individuals with dependents with Medicaid coverage

	January 2021	April 2021
Number of Employed Non-Clients	18	21
Number Employed 0-91 Days with Firm	1	1
Number Employed 92-365 Days with Firm	0	2
Number Employed 366+ Days with Firm	17	18
Associated Medicaid Clients	24	32
Family Medical/Pregnant Women	0	0
Children's Medical and SCHIP	24	32
New Adult	0	0
Persons with Disabilities	0	0
Other Coverage	0	0
Monthly Medical and MH Expenditures - All Funds	\$4,436	\$5,914
General Fund-Federal	\$2,218	\$2,957
General Fund-State and Other Sources	\$2,218	\$2,957

TOTAL

	January 2021	April 2021
Number of Employed Clients/Non-Clients	82	87
Number Employed 0-91 Days with Firm	7	7
Number Employed 92-365 Days with Firm	13	15
Number Employed 366+ Days with Firm	62	65
Associated Medicaid Clients	152	165
Family Medical/Pregnant Women	18	19
Children's Medical and SCHIP	85	97
New Adult	47	45
Persons with Disabilities	2	4
Other Coverage	0	0
Monthly Medical and MH Expenditures - All Funds	\$42,384	\$45,682
General Fund-Federal	\$30,188	\$31,454
General Fund-State and Other Sources	\$12,196	\$14,228

DATA SOURCES: This report is based on the analysis of Automated Client Eligibility System (ACES) employer name data linked to ProviderOne eligibility data. ACES employer name information does not permit the identification of separately owned franchises operating under the same business name. The employer name information used in this report is self-reported; it is not a required element of the application for public assistance and is not independently verified by DSHS.

295. FIESTA FOODS

Clients and non-clients with dependents with Washington Apple Health coverage, by type of coverage

Associated Washington Apple Health (Medicaid) clients and estimated medical and mental health expenditures PREPARED BY: DSHS Research and Data Analysis Division, October 2021

Employed Medicaid clients and their Medicaid-covered dependents

	January 2021	April 2021
Number of Employed Clients	37	37
Number Employed 0-91 Days with Firm	3	4
Number Employed 92-365 Days with Firm	10	8
Number Employed 366+ Days with Firm	24	25
Associated Medicaid Clients	74	78
Family Medical/Pregnant Women	5	6
Children's Medical and SCHIP	37	42
New Adult	32	30
Persons with Disabilities	0	0
Other Coverage	0	0
Monthly Medical and MH Expenditures - All Funds	\$21,704	\$22,252
General Fund-Federal	\$16,977	\$16,868
General Fund-State and Other Sources	\$4,727	\$5,384

Non-client individuals with dependents with Medicaid coverage

	January 2021	April 2021
Number of Employed Non-Clients	48	46
Number Employed 0-91 Days with Firm	1	0
Number Employed 92-365 Days with Firm	3	3
Number Employed 366+ Days with Firm	44	43
Associated Medicaid Clients	74	71
Family Medical/Pregnant Women	0	1
Children's Medical and SCHIP	70	66
New Adult	3	3
Persons with Disabilities	1	1
Other Coverage	0	0
Monthly Medical and MH Expenditures - All Funds	\$14,806	\$14,487
General Fund-Federal	\$8,086	\$7,927
General Fund-State and Other Sources	\$6,720	\$6,561

TOTAL

	January 2021	April 2021
Number of Employed Clients/Non-Clients	85	83
Number Employed 0-91 Days with Firm	4	4
Number Employed 92-365 Days with Firm	13	11
Number Employed 366+ Days with Firm	68	68
Associated Medicaid Clients	148	149
Family Medical/Pregnant Women	5	7
Children's Medical and SCHIP	107	108
New Adult	35	33
Persons with Disabilities	1	1
Other Coverage	0	0
Monthly Medical and MH Expenditures - All Funds	\$36,510	\$36,739
General Fund-Federal	\$25,063	\$24,795
General Fund-State and Other Sources	\$11,447	\$11,944

DATA SOURCES: This report is based on the analysis of Automated Client Eligibility System (ACES) employer name data linked to ProviderOne eligibility data. ACES employer name information does not permit the identification of separately owned franchises operating under the same business name. The employer name information used in this report is self-reported; it is not a required element of the application for public assistance and is not independently verified by DSHS.

295. IVARS

Clients and non-clients with dependents with Washington Apple Health coverage, by type of coverage

Associated Washington Apple Health (Medicaid) clients and estimated medical and mental health expenditures PREPARED BY: DSHS Research and Data Analysis Division, October 2021

Employed Medicaid clients and their Medicaid-covered dependents

	January 2021	April 2021
Number of Employed Clients	62	63
Number Employed 0-91 Days with Firm	0	3
Number Employed 92-365 Days with Firm	13	13
Number Employed 366+ Days with Firm	49	47
Associated Medicaid Clients	89	88
Family Medical/Pregnant Women	10	8
Children's Medical and SCHIP	30	31
New Adult	45	46
Persons with Disabilities	4	3
Other Coverage	0	0
Monthly Medical and MH Expenditures - All Funds	\$30,061	\$29,074
General Fund-Federal	\$23,644	\$23,342
General Fund-State and Other Sources	\$6,417	\$5,732

Non-client individuals with dependents with Medicaid coverage

	January 2021	April 2021
Number of Employed Non-Clients	21	22
Number Employed 0-91 Days with Firm	0	0
Number Employed 92-365 Days with Firm	0	0
Number Employed 366+ Days with Firm	21	22
Associated Medicaid Clients	27	27
Family Medical/Pregnant Women	1	1
Children's Medical and SCHIP	26	26
New Adult	0	0
Persons with Disabilities	0	0
Other Coverage	0	0
Monthly Medical and MH Expenditures - All Funds	\$5,131	\$5,131
General Fund-Federal	\$2,536	\$2,536
General Fund-State and Other Sources	\$2,595	\$2,595

TOTAL

	January 2021	April 2021
Number of Employed Clients/Non-Clients	83	85
Number Employed 0-91 Days with Firm	0	3
Number Employed 92-365 Days with Firm	13	13
Number Employed 366+ Days with Firm	70	69
Associated Medicaid Clients	116	115
Family Medical/Pregnant Women	11	9
Children's Medical and SCHIP	56	57
New Adult	45	46
Persons with Disabilities	4	3
Other Coverage	0	0
Monthly Medical and MH Expenditures - All Funds	\$35,191	\$34,205
General Fund-Federal	\$26,179	\$25,877
General Fund-State and Other Sources	\$9,012	\$8,327

DATA SOURCES: This report is based on the analysis of Automated Client Eligibility System (ACES) employer name data linked to ProviderOne eligibility data. ACES employer name information does not permit the identification of separately owned franchises operating under the same business name. The employer name information used in this report is self-reported; it is not a required element of the application for public assistance and is not independently verified by DSHS.

295. ROBERT HALF INTERNATIONAL

Clients and non-clients with dependents with Washington Apple Health coverage, by type of coverage

Associated Washington Apple Health (Medicaid) clients and estimated medical and mental health expenditures PREPARED BY: DSHS Research and Data Analysis Division, October 2021

Employed Medicaid clients and their Medicaid-covered dependents

	January 2021	April 2021
Number of Employed Clients	57	67
Number Employed 0-91 Days with Firm	3	8
Number Employed 92-365 Days with Firm	13	15
Number Employed 366+ Days with Firm	41	44
Associated Medicaid Clients	113	130
Family Medical/Pregnant Women	13	18
Children's Medical and SCHIP	48	58
New Adult	50	52
Persons with Disabilities	2	2
Other Coverage	0	0
Monthly Medical and MH Expenditures - All Funds	\$35,472	\$40,223
General Fund-Federal	\$27,306	\$30,064
General Fund-State and Other Sources	\$8,166	\$10,158

Non-client individuals with dependents with Medicaid coverage

	January 2021	April 2021
Number of Employed Non-Clients	23	21
Number Employed 0-91 Days with Firm	1	0
Number Employed 92-365 Days with Firm	0	2
Number Employed 366+ Days with Firm	22	19
Associated Medicaid Clients	42	39
Family Medical/Pregnant Women	0	0
Children's Medical and SCHIP	41	38
New Adult	1	1
Persons with Disabilities	0	0
Other Coverage	0	0
Monthly Medical and MH Expenditures - All Funds	\$7,960	\$7,407
General Fund-Federal	\$4,418	\$4,115
General Fund-State and Other Sources	\$3,541	\$3,293

TOTAL

	January 2021	April 2021
Number of Employed Clients/Non-Clients	80	88
Number Employed 0-91 Days with Firm	4	8
Number Employed 92-365 Days with Firm	13	17
Number Employed 366+ Days with Firm	63	63
Associated Medicaid Clients	155	169
Family Medical/Pregnant Women	13	18
Children's Medical and SCHIP	89	96
New Adult	51	53
Persons with Disabilities	2	2
Other Coverage	0	0
Monthly Medical and MH Expenditures - All Funds	\$43,431	\$47,630
General Fund-Federal	\$31,724	\$34,179
General Fund-State and Other Sources	\$11,707	\$13,451

DATA SOURCES: This report is based on the analysis of Automated Client Eligibility System (ACES) employer name data linked to ProviderOne eligibility data. ACES employer name information does not permit the identification of separately owned franchises operating under the same business name. The employer name information used in this report is self-reported; it is not a required element of the application for public assistance and is not independently verified by DSHS.

295. TRAVIS INDUSTRIES

Clients and non-clients with dependents with Washington Apple Health coverage, by type of coverage

Associated Washington Apple Health (Medicaid) clients and estimated medical and mental health expenditures PREPARED BY: DSHS Research and Data Analysis Division, October 2021

Employed Medicaid clients and their Medicaid-covered dependents

	January 2021	April 2021
Number of Employed Clients	28	33
Number Employed 0-91 Days with Firm	3	3
Number Employed 92-365 Days with Firm	5	10
Number Employed 366+ Days with Firm	20	20
Associated Medicaid Clients	70	72
Family Medical/Pregnant Women	7	5
Children's Medical and SCHIP	32	33
New Adult	31	34
Persons with Disabilities	0	0
Other Coverage	0	0
Monthly Medical and MH Expenditures - All Funds	\$21,223	\$21,947
General Fund-Federal	\$16,545	\$17,481
General Fund-State and Other Sources	\$4,678	\$4,466

Non-client individuals with dependents with Medicaid coverage

	January 2021	April 2021
Number of Employed Non-Clients	53	54
Number Employed 0-91 Days with Firm	0	2
Number Employed 92-365 Days with Firm	2	2
Number Employed 366+ Days with Firm	51	50
Associated Medicaid Clients	97	103
Family Medical/Pregnant Women	1	1
Children's Medical and SCHIP	91	95
New Adult	5	7
Persons with Disabilities	0	0
Other Coverage	0	0
Monthly Medical and MH Expenditures - All Funds	\$19,148	\$20,701
General Fund-Federal	\$11,079	\$11,991
General Fund-State and Other Sources	\$8,069	\$8,710

TOTAL

	January 2021	April 2021
Number of Employed Clients/Non-Clients	81	87
Number Employed 0-91 Days with Firm	3	5
Number Employed 92-365 Days with Firm	7	12
Number Employed 366+ Days with Firm	71	70
Associated Medicaid Clients	167	175
Family Medical/Pregnant Women	8	6
Children's Medical and SCHIP	123	128
New Adult	36	41
Persons with Disabilities	0	0
Other Coverage	0	0
Monthly Medical and MH Expenditures - All Funds	\$40,371	\$42,648
General Fund-Federal	\$27,624	\$29,473
General Fund-State and Other Sources	\$12,747	\$13,176

DATA SOURCES: This report is based on the analysis of Automated Client Eligibility System (ACES) employer name data linked to ProviderOne eligibility data. ACES employer name information does not permit the identification of separately owned franchises operating under the same business name. The employer name information used in this report is self-reported; it is not a required element of the application for public assistance and is not independently verified by DSHS.

299. BAKER PRODUCE INC

Clients and non-clients with dependents with Washington Apple Health coverage, by type of coverage

Associated Washington Apple Health (Medicaid) clients and estimated medical and mental health expenditures PREPARED BY: DSHS Research and Data Analysis Division, October 2021

Employed Medicaid clients and their Medicaid-covered dependents

	January 2021	April 2021
Number of Employed Clients	24	22
Number Employed 0-91 Days with Firm	1	0
Number Employed 92-365 Days with Firm	5	4
Number Employed 366+ Days with Firm	18	18
Associated Medicaid Clients	60	54
Family Medical/Pregnant Women	5	4
Children's Medical and SCHIP	30	25
New Adult	25	25
Persons with Disabilities	0	0
Other Coverage	0	0
Monthly Medical and MH Expenditures - All Funds	\$17,619	\$16,229
General Fund-Federal	\$13,595	\$12,844
General Fund-State and Other Sources	\$4,024	\$3,385

Non-client individuals with dependents with Medicaid coverage

	January 2021	April 2021
Number of Employed Non-Clients	59	62
Number Employed 0-91 Days with Firm	1	2
Number Employed 92-365 Days with Firm	4	5
Number Employed 366+ Days with Firm	54	55
Associated Medicaid Clients	113	119
Family Medical/Pregnant Women	2	1
Children's Medical and SCHIP	103	107
New Adult	8	11
Persons with Disabilities	0	0
Other Coverage	0	0
Monthly Medical and MH Expenditures - All Funds	\$22,920	\$24,384
General Fund-Federal	\$13,016	\$14,348
General Fund-State and Other Sources	\$9,904	\$10,036

TOTAL

	January 2021	April 2021
Number of Employed Clients/Non-Clients	83	84
Number Employed 0-91 Days with Firm	2	2
Number Employed 92-365 Days with Firm	9	9
Number Employed 366+ Days with Firm	72	73
Associated Medicaid Clients	173	173
Family Medical/Pregnant Women	7	5
Children's Medical and SCHIP	133	132
New Adult	33	36
Persons with Disabilities	0	0
Other Coverage	0	0
Monthly Medical and MH Expenditures - All Funds	\$40,539	\$40,613
General Fund-Federal	\$26,611	\$27,192
General Fund-State and Other Sources	\$13,929	\$13,421

DATA SOURCES: This report is based on the analysis of Automated Client Eligibility System (ACES) employer name data linked to ProviderOne eligibility data. ACES employer name information does not permit the identification of separately owned franchises operating under the same business name. The employer name information used in this report is self-reported; it is not a required element of the application for public assistance and is not independently verified by DSHS.

299. BED BATH & BEYOND

Clients and non-clients with dependents with Washington Apple Health coverage, by type of coverage

Associated Washington Apple Health (Medicaid) clients and estimated medical and mental health expenditures PREPARED BY: DSHS Research and Data Analysis Division, October 2021

Employed Medicaid clients and their Medicaid-covered dependents

	January 2021	April 2021
Number of Employed Clients	68	74
Number Employed 0-91 Days with Firm	6	3
Number Employed 92-365 Days with Firm	16	23
Number Employed 366+ Days with Firm	46	48
Associated Medicaid Clients	85	96
Family Medical/Pregnant Women	6	9
Children's Medical and SCHIP	26	32
New Adult	52	54
Persons with Disabilities	1	1
Other Coverage	0	0
Monthly Medical and MH Expenditures - All Funds	\$28,795	\$31,965
General Fund-Federal	\$24,351	\$26,318
General Fund-State and Other Sources	\$4,445	\$5,647

Non-client individuals with dependents with Medicaid coverage

	January 2021	April 2021
Number of Employed Non-Clients	14	11
Number Employed 0-91 Days with Firm	0	0
Number Employed 92-365 Days with Firm	0	0
Number Employed 366+ Days with Firm	14	11
Associated Medicaid Clients	15	12
Family Medical/Pregnant Women	0	0
Children's Medical and SCHIP	15	12
New Adult	0	0
Persons with Disabilities	0	0
Other Coverage	0	0
Monthly Medical and MH Expenditures - All Funds	\$2,770	\$2,216
General Fund-Federal	\$1,413	\$1,135
General Fund-State and Other Sources	\$1,358	\$1,081

TOTAL

	January 2021	April 2021
Number of Employed Clients/Non-Clients	82	85
Number Employed 0-91 Days with Firm	6	3
Number Employed 92-365 Days with Firm	16	23
Number Employed 366+ Days with Firm	60	59
Associated Medicaid Clients	100	108
Family Medical/Pregnant Women	6	9
Children's Medical and SCHIP	41	44
New Adult	52	54
Persons with Disabilities	1	1
Other Coverage	0	0
Monthly Medical and MH Expenditures - All Funds	\$31,566	\$34,181
General Fund-Federal	\$25,763	\$27,454
General Fund-State and Other Sources	\$5,802	\$6,727

DATA SOURCES: This report is based on the analysis of Automated Client Eligibility System (ACES) employer name data linked to ProviderOne eligibility data. ACES employer name information does not permit the identification of separately owned franchises operating under the same business name. The employer name information used in this report is self-reported; it is not a required element of the application for public assistance and is not independently verified by DSHS.

301. VOLT INFORMATION SCIENCES INC

Clients and non-clients with dependents with Washington Apple Health coverage, by type of coverage

Associated Washington Apple Health (Medicaid) clients and estimated medical and mental health expenditures PREPARED BY: DSHS Research and Data Analysis Division, October 2021

Employed Medicaid clients and their Medicaid-covered dependents

	January 2021	April 2021
Number of Employed Clients	52	55
Number Employed 0-91 Days with Firm	1	1
Number Employed 92-365 Days with Firm	11	11
Number Employed 366+ Days with Firm	40	43
Associated Medicaid Clients	84	82
Family Medical/Pregnant Women	11	8
Children's Medical and SCHIP	30	27
New Adult	43	47
Persons with Disabilities	0	0
Other Coverage	0	0
Monthly Medical and MH Expenditures - All Funds	\$27,323	\$27,101
General Fund-Federal	\$21,892	\$22,546
General Fund-State and Other Sources	\$5,431	\$4,554

Non-client individuals with dependents with Medicaid coverage

	January 2021	April 2021
Number of Employed Non-Clients	29	30
Number Employed 0-91 Days with Firm	0	0
Number Employed 92-365 Days with Firm	0	1
Number Employed 366+ Days with Firm	29	29
Associated Medicaid Clients	53	54
Family Medical/Pregnant Women	1	1
Children's Medical and SCHIP	51	52
New Adult	1	1
Persons with Disabilities	0	0
Other Coverage	0	0
Monthly Medical and MH Expenditures - All Funds	\$10,203	\$10,343
General Fund-Federal	\$5,924	\$5,938
General Fund-State and Other Sources	\$4,279	\$4,405

TOTAL

	January 2021	April 2021
Number of Employed Clients/Non-Clients	81	85
Number Employed 0-91 Days with Firm	1	1
Number Employed 92-365 Days with Firm	11	12
Number Employed 366+ Days with Firm	69	72
Associated Medicaid Clients	137	136
Family Medical/Pregnant Women	12	9
Children's Medical and SCHIP	81	79
New Adult	44	48
Persons with Disabilities	0	0
Other Coverage	0	0
Monthly Medical and MH Expenditures - All Funds	\$37,526	\$37,443
General Fund-Federal	\$27,816	\$28,484
General Fund-State and Other Sources	\$9,710	\$8,959

DATA SOURCES: This report is based on the analysis of Automated Client Eligibility System (ACES) employer name data linked to ProviderOne eligibility data. ACES employer name information does not permit the identification of separately owned franchises operating under the same business name. The employer name information used in this report is self-reported; it is not a required element of the application for public assistance and is not independently verified by DSHS.

302. CINTAS

Clients and non-clients with dependents with Washington Apple Health coverage, by type of coverage

Associated Washington Apple Health (Medicaid) clients and estimated medical and mental health expenditures PREPARED BY: DSHS Research and Data Analysis Division, October 2021

Employed Medicaid clients and their Medicaid-covered dependents

	January 2021	April 2021
Number of Employed Clients	43	44
Number Employed 0-91 Days with Firm	4	1
Number Employed 92-365 Days with Firm	6	5
Number Employed 366+ Days with Firm	33	38
Associated Medicaid Clients	160	165
Family Medical/Pregnant Women	10	8
Children's Medical and SCHIP	102	106
New Adult	47	50
Persons with Disabilities	1	1
Other Coverage	0	0
Monthly Medical and MH Expenditures - All Funds	\$42,532	\$43,624
General Fund-Federal	\$30,262	\$31,410
General Fund-State and Other Sources	\$12,270	\$12,214

Non-client individuals with dependents with Medicaid coverage

	January 2021	April 2021
Number of Employed Non-Clients	40	38
Number Employed 0-91 Days with Firm	0	0
Number Employed 92-365 Days with Firm	1	0
Number Employed 366+ Days with Firm	39	38
Associated Medicaid Clients	98	94
Family Medical/Pregnant Women	5	4
Children's Medical and SCHIP	90	86
New Adult	2	3
Persons with Disabilities	0	0
Other Coverage	1	1
Monthly Medical and MH Expenditures - All Funds	\$19,813	\$19,053
General Fund-Federal	\$10,613	\$10,397
General Fund-State and Other Sources	\$9,200	\$8,656

TOTAL

	January 2021	April 2021
Number of Employed Clients/Non-Clients	83	82
Number Employed 0-91 Days with Firm	4	1
Number Employed 92-365 Days with Firm	7	5
Number Employed 366+ Days with Firm	72	76
Associated Medicaid Clients	258	259
Family Medical/Pregnant Women	15	12
Children's Medical and SCHIP	192	192
New Adult	49	53
Persons with Disabilities	1	1
Other Coverage	1	1
Monthly Medical and MH Expenditures - All Funds	\$62,345	\$62,677
General Fund-Federal	\$40,875	\$41,807
General Fund-State and Other Sources	\$21,470	\$20,870

DATA SOURCES: This report is based on the analysis of Automated Client Eligibility System (ACES) employer name data linked to ProviderOne eligibility data. ACES employer name information does not permit the identification of separately owned franchises operating under the same business name. The employer name information used in this report is self-reported; it is not a required element of the application for public assistance and is not independently verified by DSHS.

302. PUYALLUP SCHOOL DISTRICT

Clients and non-clients with dependents with Washington Apple Health coverage, by type of coverage

Associated Washington Apple Health (Medicaid) clients and estimated medical and mental health expenditures PREPARED BY: DSHS Research and Data Analysis Division, October 2021

Employed Medicaid clients and their Medicaid-covered dependents

	January 2021	April 2021
Number of Employed Clients	41	44
Number Employed 0-91 Days with Firm	1	3
Number Employed 92-365 Days with Firm	2	3
Number Employed 366+ Days with Firm	38	38
Associated Medicaid Clients	83	95
Family Medical/Pregnant Women	3	7
Children's Medical and SCHIP	39	45
New Adult	41	43
Persons with Disabilities	0	0
Other Coverage	0	0
Monthly Medical and MH Expenditures - All Funds	\$24,820	\$28,411
General Fund-Federal	\$20,258	\$22,436
General Fund-State and Other Sources	\$4,563	\$5,975

Non-client individuals with dependents with Medicaid coverage

	January 2021	April 2021
Number of Employed Non-Clients	38	42
Number Employed 0-91 Days with Firm	0	1
Number Employed 92-365 Days with Firm	1	3
Number Employed 366+ Days with Firm	37	38
Associated Medicaid Clients	56	68
Family Medical/Pregnant Women	0	0
Children's Medical and SCHIP	53	65
New Adult	3	3
Persons with Disabilities	0	0
Other Coverage	0	0
Monthly Medical and MH Expenditures - All Funds	\$10,970	\$13,189
General Fund-Federal	\$6,388	\$7,471
General Fund-State and Other Sources	\$4,581	\$5,719

TOTAL

	January 2021	April 2021
Number of Employed Clients/Non-Clients	79	86
Number Employed 0-91 Days with Firm	1	4
Number Employed 92-365 Days with Firm	3	6
Number Employed 366+ Days with Firm	75	76
Associated Medicaid Clients	139	163
Family Medical/Pregnant Women	3	7
Children's Medical and SCHIP	92	110
New Adult	44	46
Persons with Disabilities	0	0
Other Coverage	0	0
Monthly Medical and MH Expenditures - All Funds	\$35,790	\$41,600
General Fund-Federal	\$26,646	\$29,907
General Fund-State and Other Sources	\$9,144	\$11,694

DATA SOURCES: This report is based on the analysis of Automated Client Eligibility System (ACES) employer name data linked to ProviderOne eligibility data. ACES employer name information does not permit the identification of separately owned franchises operating under the same business name. The employer name information used in this report is self-reported; it is not a required element of the application for public assistance and is not independently verified by DSHS.

304. WENATCHEE SCHOOL DISTRICT

Clients and non-clients with dependents with Washington Apple Health coverage, by type of coverage

Associated Washington Apple Health (Medicaid) clients and estimated medical and mental health expenditures PREPARED BY: DSHS Research and Data Analysis Division, October 2021

Employed Medicaid clients and their Medicaid-covered dependents

	January 2021	April 2021
Number of Employed Clients	48	53
Number Employed 0-91 Days with Firm	1	3
Number Employed 92-365 Days with Firm	3	4
Number Employed 366+ Days with Firm	44	46
Associated Medicaid Clients	96	108
Family Medical/Pregnant Women	7	5
Children's Medical and SCHIP	48	55
New Adult	37	43
Persons with Disabilities	4	5
Other Coverage	0	0
Monthly Medical and MH Expenditures - All Funds	\$28,932	\$33,052
General Fund-Federal	\$21,576	\$24,839
General Fund-State and Other Sources	\$7,357	\$8,213

Non-client individuals with dependents with Medicaid coverage

	January 2021	April 2021
Number of Employed Non-Clients	32	31
Number Employed 0-91 Days with Firm	0	1
Number Employed 92-365 Days with Firm	0	0
Number Employed 366+ Days with Firm	32	30
Associated Medicaid Clients	40	41
Family Medical/Pregnant Women	1	1
Children's Medical and SCHIP	38	38
New Adult	1	2
Persons with Disabilities	0	0
Other Coverage	0	0
Monthly Medical and MH Expenditures - All Funds	\$7,828	\$8,231
General Fund-Federal	\$4,325	\$4,663
General Fund-State and Other Sources	\$3,503	\$3,568

TOTAL

	January 2021	April 2021
Number of Employed Clients/Non-Clients	80	84
Number Employed 0-91 Days with Firm	1	4
Number Employed 92-365 Days with Firm	3	4
Number Employed 366+ Days with Firm	76	76
Associated Medicaid Clients	136	149
Family Medical/Pregnant Women	8	6
Children's Medical and SCHIP	86	93
New Adult	38	45
Persons with Disabilities	4	5
Other Coverage	0	0
Monthly Medical and MH Expenditures - All Funds	\$36,760	\$41,283
General Fund-Federal	\$25,901	\$29,502
General Fund-State and Other Sources	\$10,860	\$11,781

DATA SOURCES: This report is based on the analysis of Automated Client Eligibility System (ACES) employer name data linked to ProviderOne eligibility data. ACES employer name information does not permit the identification of separately owned franchises operating under the same business name. The employer name information used in this report is self-reported; it is not a required element of the application for public assistance and is not independently verified by DSHS.

305. CHICK-FIL-A

Clients and non-clients with dependents with Washington Apple Health coverage, by type of coverage

Associated Washington Apple Health (Medicaid) clients and estimated medical and mental health expenditures PREPARED BY: DSHS Research and Data Analysis Division, October 2021

Employed Medicaid clients and their Medicaid-covered dependents

	January 2021	April 2021
Number of Employed Clients	69	74
Number Employed 0-91 Days with Firm	6	6
Number Employed 92-365 Days with Firm	22	27
Number Employed 366+ Days with Firm	41	41
Associated Medicaid Clients	72	74
Family Medical/Pregnant Women	8	5
Children's Medical and SCHIP	27	27
New Adult	34	38
Persons with Disabilities	3	4
Other Coverage	0	0
Monthly Medical and MH Expenditures - All Funds	\$22,998	\$24,243
General Fund-Federal	\$18,007	\$19,395
General Fund-State and Other Sources	\$4,991	\$4,848

Non-client individuals with dependents with Medicaid coverage

	January 2021	April 2021
Number of Employed Non-Clients	9	11
Number Employed 0-91 Days with Firm	1	1
Number Employed 92-365 Days with Firm	0	2
Number Employed 366+ Days with Firm	8	8
Associated Medicaid Clients	16	17
Family Medical/Pregnant Women	0	0
Children's Medical and SCHIP	12	14
New Adult	2	1
Persons with Disabilities	2	2
Other Coverage	0	0
Monthly Medical and MH Expenditures - All Funds	\$4,472	\$4,443
General Fund-Federal	\$2,619	\$2,413
General Fund-State and Other Sources	\$1,853	\$2,030

TOTAL

	January 2021	April 2021
Number of Employed Clients/Non-Clients	78	85
Number Employed 0-91 Days with Firm	7	7
Number Employed 92-365 Days with Firm	22	29
Number Employed 366+ Days with Firm	49	49
Associated Medicaid Clients	88	91
Family Medical/Pregnant Women	8	5
Children's Medical and SCHIP	39	41
New Adult	36	39
Persons with Disabilities	5	6
Other Coverage	0	0
Monthly Medical and MH Expenditures - All Funds	\$27,470	\$28,685
General Fund-Federal	\$20,625	\$21,807
General Fund-State and Other Sources	\$6,844	\$6,878

DATA SOURCES: This report is based on the analysis of Automated Client Eligibility System (ACES) employer name data linked to ProviderOne eligibility data. ACES employer name information does not permit the identification of separately owned franchises operating under the same business name. The employer name information used in this report is self-reported; it is not a required element of the application for public assistance and is not independently verified by DSHS.

305. GENE JUAREZ SALONS

Clients and non-clients with dependents with Washington Apple Health coverage, by type of coverage

Associated Washington Apple Health (Medicaid) clients and estimated medical and mental health expenditures PREPARED BY: DSHS Research and Data Analysis Division, October 2021

Employed Medicaid clients and their Medicaid-covered dependents

	January 2021	April 2021
Number of Employed Clients	45	39
Number Employed 0-91 Days with Firm	1	0
Number Employed 92-365 Days with Firm	3	2
Number Employed 366+ Days with Firm	41	37
Associated Medicaid Clients	87	72
Family Medical/Pregnant Women	13	14
Children's Medical and SCHIP	35	27
New Adult	38	30
Persons with Disabilities	1	1
Other Coverage	0	0
Monthly Medical and MH Expenditures - All Funds	\$27,272	\$23,025
General Fund-Federal	\$20,910	\$17,255
General Fund-State and Other Sources	\$6,363	\$5,770

Non-client individuals with dependents with Medicaid coverage

	January 2021	April 2021
Number of Employed Non-Clients	40	39
Number Employed 0-91 Days with Firm	0	0
Number Employed 92-365 Days with Firm	0	0
Number Employed 366+ Days with Firm	40	39
Associated Medicaid Clients	61	59
Family Medical/Pregnant Women	0	0
Children's Medical and SCHIP	60	58
New Adult	1	1
Persons with Disabilities	0	0
Other Coverage	0	0
Monthly Medical and MH Expenditures - All Funds	\$11,466	\$11,091
General Fund-Federal	\$6,254	\$6,148
General Fund-State and Other Sources	\$5,212	\$4,942

TOTAL

	January 2021	April 2021
Number of Employed Clients/Non-Clients	85	78
Number Employed 0-91 Days with Firm	1	0
Number Employed 92-365 Days with Firm	3	2
Number Employed 366+ Days with Firm	81	76
Associated Medicaid Clients	148	131
Family Medical/Pregnant Women	13	14
Children's Medical and SCHIP	95	85
New Adult	39	31
Persons with Disabilities	1	1
Other Coverage	0	0
Monthly Medical and MH Expenditures - All Funds	\$38,738	\$34,115
General Fund-Federal	\$27,163	\$23,403
General Fund-State and Other Sources	\$11,575	\$10,712

DATA SOURCES: This report is based on the analysis of Automated Client Eligibility System (ACES) employer name data linked to ProviderOne eligibility data. ACES employer name information does not permit the identification of separately owned franchises operating under the same business name. The employer name information used in this report is self-reported; it is not a required element of the application for public assistance and is not independently verified by DSHS.

305. SHERWIN WILLIAMS

Clients and non-clients with dependents with Washington Apple Health coverage, by type of coverage

Associated Washington Apple Health (Medicaid) clients and estimated medical and mental health expenditures PREPARED BY: DSHS Research and Data Analysis Division, October 2021

Employed Medicaid clients and their Medicaid-covered dependents

	January 2021	April 2021
Number of Employed Clients	52	58
Number Employed 0-91 Days with Firm	0	3
Number Employed 92-365 Days with Firm	11	9
Number Employed 366+ Days with Firm	41	46
Associated Medicaid Clients	78	84
Family Medical/Pregnant Women	7	9
Children's Medical and SCHIP	22	24
New Adult	49	51
Persons with Disabilities	0	0
Other Coverage	0	0
Monthly Medical and MH Expenditures - All Funds	\$26,553	\$28,562
General Fund-Federal	\$22,655	\$24,043
General Fund-State and Other Sources	\$3,898	\$4,519

Non-client individuals with dependents with Medicaid coverage

	January 2021	April 2021
Number of Employed Non-Clients	27	26
Number Employed 0-91 Days with Firm	0	0
Number Employed 92-365 Days with Firm	1	1
Number Employed 366+ Days with Firm	26	25
Associated Medicaid Clients	42	40
Family Medical/Pregnant Women	1	1
Children's Medical and SCHIP	37	36
New Adult	4	3
Persons with Disabilities	0	0
Other Coverage	0	0
Monthly Medical and MH Expenditures - All Funds	\$8,849	\$8,265
General Fund-Federal	\$5,272	\$4,789
General Fund-State and Other Sources	\$3,576	\$3,476

TOTAL

	January 2021	April 2021
Number of Employed Clients/Non-Clients	79	84
Number Employed 0-91 Days with Firm	0	3
Number Employed 92-365 Days with Firm	12	10
Number Employed 366+ Days with Firm	67	71
Associated Medicaid Clients	120	124
Family Medical/Pregnant Women	8	10
Children's Medical and SCHIP	59	60
New Adult	53	54
Persons with Disabilities	0	0
Other Coverage	0	0
Monthly Medical and MH Expenditures - All Funds	\$35,402	\$36,827
General Fund-Federal	\$27,928	\$28,832
General Fund-State and Other Sources	\$7,474	\$7,996

DATA SOURCES: This report is based on the analysis of Automated Client Eligibility System (ACES) employer name data linked to ProviderOne eligibility data. ACES employer name information does not permit the identification of separately owned franchises operating under the same business name. The employer name information used in this report is self-reported; it is not a required element of the application for public assistance and is not independently verified by DSHS.

305. VICTORIA'S SECRET

Clients and non-clients with dependents with Washington Apple Health coverage, by type of coverage

Associated Washington Apple Health (Medicaid) clients and estimated medical and mental health expenditures PREPARED BY: DSHS Research and Data Analysis Division, October 2021

Employed Medicaid clients and their Medicaid-covered dependents

	January 2021	April 2021
Number of Employed Clients	69	67
Number Employed 0-91 Days with Firm	7	2
Number Employed 92-365 Days with Firm	5	8
Number Employed 366+ Days with Firm	57	57
Associated Medicaid Clients	114	108
Family Medical/Pregnant Women	15	12
Children's Medical and SCHIP	44	40
New Adult	55	56
Persons with Disabilities	0	0
Other Coverage	0	0
Monthly Medical and MH Expenditures - All Funds	\$36,565	\$34,961
General Fund-Federal	\$28,810	\$28,199
General Fund-State and Other Sources	\$7,755	\$6,762

Non-client individuals with dependents with Medicaid coverage

	January 2021	April 2021
Number of Employed Non-Clients	13	14
Number Employed 0-91 Days with Firm	0	0
Number Employed 92-365 Days with Firm	0	1
Number Employed 366+ Days with Firm	13	13
Associated Medicaid Clients	17	20
Family Medical/Pregnant Women	0	0
Children's Medical and SCHIP	17	20
New Adult	0	0
Persons with Disabilities	0	0
Other Coverage	0	0
Monthly Medical and MH Expenditures - All Funds	\$3,135	\$3,689
General Fund-Federal	\$1,677	\$1,954
General Fund-State and Other Sources	\$1,457	\$1,735

TOTAL

	January 2021	April 2021
Number of Employed Clients/Non-Clients	82	81
Number Employed 0-91 Days with Firm	7	2
Number Employed 92-365 Days with Firm	5	9
Number Employed 366+ Days with Firm	70	70
Associated Medicaid Clients	131	128
Family Medical/Pregnant Women	15	12
Children's Medical and SCHIP	61	60
New Adult	55	56
Persons with Disabilities	0	0
Other Coverage	0	0
Monthly Medical and MH Expenditures - All Funds	\$39,699	\$38,650
General Fund-Federal	\$30,487	\$30,154
General Fund-State and Other Sources	\$9,213	\$8,497

DATA SOURCES: This report is based on the analysis of Automated Client Eligibility System (ACES) employer name data linked to ProviderOne eligibility data. ACES employer name information does not permit the identification of separately owned franchises operating under the same business name. The employer name information used in this report is self-reported; it is not a required element of the application for public assistance and is not independently verified by DSHS.

309. AJP ENTERPRISES

Clients and non-clients with dependents with Washington Apple Health coverage, by type of coverage

Associated Washington Apple Health (Medicaid) clients and estimated medical and mental health expenditures PREPARED BY: DSHS Research and Data Analysis Division, October 2021

Employed Medicaid clients and their Medicaid-covered dependents

	January 2021	April 2021
Number of Employed Clients	60	65
Number Employed 0-91 Days with Firm	1	2
Number Employed 92-365 Days with Firm	11	13
Number Employed 366+ Days with Firm	48	50
Associated Medicaid Clients	68	81
Family Medical/Pregnant Women	8	9
Children's Medical and SCHIP	23	31
New Adult	27	30
Persons with Disabilities	10	11
Other Coverage	0	0
Monthly Medical and MH Expenditures - All Funds	\$25,667	\$29,446
General Fund-Federal	\$18,002	\$20,409
General Fund-State and Other Sources	\$7,666	\$9,037

Non-client individuals with dependents with Medicaid coverage

	January 2021	April 2021
Number of Employed Non-Clients	18	19
Number Employed 0-91 Days with Firm	0	0
Number Employed 92-365 Days with Firm	2	1
Number Employed 366+ Days with Firm	16	18
Associated Medicaid Clients	25	28
Family Medical/Pregnant Women	0	0
Children's Medical and SCHIP	24	27
New Adult	1	1
Persons with Disabilities	0	0
Other Coverage	0	0
Monthly Medical and MH Expenditures - All Funds	\$4,774	\$5,374
General Fund-Federal	\$2,742	\$3,098
General Fund-State and Other Sources	\$2,032	\$2,276

TOTAL

	January 2021	April 2021
Number of Employed Clients/Non-Clients	78	84
Number Employed 0-91 Days with Firm	1	2
Number Employed 92-365 Days with Firm	13	14
Number Employed 366+ Days with Firm	64	68
Associated Medicaid Clients	93	109
Family Medical/Pregnant Women	8	9
Children's Medical and SCHIP	47	58
New Adult	28	31
Persons with Disabilities	10	11
Other Coverage	0	0
Monthly Medical and MH Expenditures - All Funds	\$30,442	\$34,820
General Fund-Federal	\$20,744	\$23,507
General Fund-State and Other Sources	\$9,698	\$11,313

DATA SOURCES: This report is based on the analysis of Automated Client Eligibility System (ACES) employer name data linked to ProviderOne eligibility data. ACES employer name information does not permit the identification of separately owned franchises operating under the same business name. The employer name information used in this report is self-reported; it is not a required element of the application for public assistance and is not independently verified by DSHS.

309. GREAT WOLF LODGE

Clients and non-clients with dependents with Washington Apple Health coverage, by type of coverage

Associated Washington Apple Health (Medicaid) clients and estimated medical and mental health expenditures PREPARED BY: DSHS Research and Data Analysis Division, October 2021

Employed Medicaid clients and their Medicaid-covered dependents

	January 2021	April 2021
Number of Employed Clients	58	62
Number Employed 0-91 Days with Firm	2	3
Number Employed 92-365 Days with Firm	7	11
Number Employed 366+ Days with Firm	49	48
Associated Medicaid Clients	104	98
Family Medical/Pregnant Women	7	7
Children's Medical and SCHIP	49	45
New Adult	46	45
Persons with Disabilities	2	1
Other Coverage	0	0
Monthly Medical and MH Expenditures - All Funds	\$31,803	\$29,937
General Fund-Federal	\$24,706	\$23,582
General Fund-State and Other Sources	\$7,097	\$6,355

Non-client individuals with dependents with Medicaid coverage

	January 2021	April 2021
Number of Employed Non-Clients	22	20
Number Employed 0-91 Days with Firm	0	0
Number Employed 92-365 Days with Firm	4	2
Number Employed 366+ Days with Firm	18	18
Associated Medicaid Clients	28	28
Family Medical/Pregnant Women	0	1
Children's Medical and SCHIP	27	26
New Adult	1	1
Persons with Disabilities	0	0
Other Coverage	0	0
Monthly Medical and MH Expenditures - All Funds	\$5,338	\$5,574
General Fund-Federal	\$2,887	\$3,005
General Fund-State and Other Sources	\$2,451	\$2,569

TOTAL

	January 2021	April 2021
Number of Employed Clients/Non-Clients	80	82
Number Employed 0-91 Days with Firm	2	3
Number Employed 92-365 Days with Firm	11	13
Number Employed 366+ Days with Firm	67	66
Associated Medicaid Clients	132	126
Family Medical/Pregnant Women	7	8
Children's Medical and SCHIP	76	71
New Adult	47	46
Persons with Disabilities	2	1
Other Coverage	0	0
Monthly Medical and MH Expenditures - All Funds	\$37,141	\$35,511
General Fund-Federal	\$27,593	\$26,587
General Fund-State and Other Sources	\$9,548	\$8,925

DATA SOURCES: This report is based on the analysis of Automated Client Eligibility System (ACES) employer name data linked to ProviderOne eligibility data. ACES employer name information does not permit the identification of separately owned franchises operating under the same business name. The employer name information used in this report is self-reported; it is not a required element of the application for public assistance and is not independently verified by DSHS.

309. VERIZON WIRELESS

Clients and non-clients with dependents with Washington Apple Health coverage, by type of coverage

Associated Washington Apple Health (Medicaid) clients and estimated medical and mental health expenditures PREPARED BY: DSHS Research and Data Analysis Division, October 2021

Employed Medicaid clients and their Medicaid-covered dependents

	January 2021	April 2021
Number of Employed Clients	49	48
Number Employed 0-91 Days with Firm	2	0
Number Employed 92-365 Days with Firm	8	6
Number Employed 366+ Days with Firm	39	42
Associated Medicaid Clients	108	108
Family Medical/Pregnant Women	16	14
Children's Medical and SCHIP	51	49
New Adult	41	45
Persons with Disabilities	0	0
Other Coverage	0	0
Monthly Medical and MH Expenditures - All Funds	\$32,512	\$32,896
General Fund-Federal	\$24,104	\$25,061
General Fund-State and Other Sources	\$8,409	\$7,835

Non-client individuals with dependents with Medicaid coverage

	January 2021	April 2021
Number of Employed Non-Clients	32	33
Number Employed 0-91 Days with Firm	0	1
Number Employed 92-365 Days with Firm	2	1
Number Employed 366+ Days with Firm	30	31
Associated Medicaid Clients	66	68
Family Medical/Pregnant Women	2	1
Children's Medical and SCHIP	62	64
New Adult	2	3
Persons with Disabilities	0	0
Other Coverage	0	0
Monthly Medical and MH Expenditures - All Funds	\$13,078	\$13,414
General Fund-Federal	\$7,224	\$7,748
General Fund-State and Other Sources	\$5,854	\$5,666

TOTAL

	January 2021	April 2021
Number of Employed Clients/Non-Clients	81	81
Number Employed 0-91 Days with Firm	2	1
Number Employed 92-365 Days with Firm	10	7
Number Employed 366+ Days with Firm	69	73
Associated Medicaid Clients	174	176
Family Medical/Pregnant Women	18	15
Children's Medical and SCHIP	113	113
New Adult	43	48
Persons with Disabilities	0	0
Other Coverage	0	0
Monthly Medical and MH Expenditures - All Funds	\$45,590	\$46,310
General Fund-Federal	\$31,328	\$32,809
General Fund-State and Other Sources	\$14,263	\$13,501

DATA SOURCES: This report is based on the analysis of Automated Client Eligibility System (ACES) employer name data linked to ProviderOne eligibility data. ACES employer name information does not permit the identification of separately owned franchises operating under the same business name. The employer name information used in this report is self-reported; it is not a required element of the application for public assistance and is not independently verified by DSHS.

312. BARNES & NOBLE

Clients and non-clients with dependents with Washington Apple Health coverage, by type of coverage

Associated Washington Apple Health (Medicaid) clients and estimated medical and mental health expenditures PREPARED BY: DSHS Research and Data Analysis Division, October 2021

Employed Medicaid clients and their Medicaid-covered dependents

	January 2021	April 2021
Number of Employed Clients	64	63
Number Employed 0-91 Days with Firm	2	0
Number Employed 92-365 Days with Firm	3	8
Number Employed 366+ Days with Firm	59	55
Associated Medicaid Clients	81	81
Family Medical/Pregnant Women	6	5
Children's Medical and SCHIP	21	22
New Adult	52	52
Persons with Disabilities	2	2
Other Coverage	0	0
Monthly Medical and MH Expenditures - All Funds	\$28,331	\$28,363
General Fund-Federal	\$24,119	\$24,135
General Fund-State and Other Sources	\$4,213	\$4,229

Non-client individuals with dependents with Medicaid coverage

	January 2021	April 2021
Number of Employed Non-Clients	17	17
Number Employed 0-91 Days with Firm	0	0
Number Employed 92-365 Days with Firm	0	0
Number Employed 366+ Days with Firm	17	17
Associated Medicaid Clients	29	29
Family Medical/Pregnant Women	0	0
Children's Medical and SCHIP	28	28
New Adult	1	1
Persons with Disabilities	0	0
Other Coverage	0	0
Monthly Medical and MH Expenditures - All Funds	\$5,566	\$5,566
General Fund-Federal	\$3,084	\$3,084
General Fund-State and Other Sources	\$2,482	\$2,482

TOTAL

	January 2021	April 2021
Number of Employed Clients/Non-Clients	81	80
Number Employed 0-91 Days with Firm	2	0
Number Employed 92-365 Days with Firm	3	8
Number Employed 366+ Days with Firm	76	72
Associated Medicaid Clients	110	110
Family Medical/Pregnant Women	6	5
Children's Medical and SCHIP	49	50
New Adult	53	53
Persons with Disabilities	2	2
Other Coverage	0	0
Monthly Medical and MH Expenditures - All Funds	\$33,898	\$33,930
General Fund-Federal	\$27,203	\$27,219
General Fund-State and Other Sources	\$6,695	\$6,711

DATA SOURCES: This report is based on the analysis of Automated Client Eligibility System (ACES) employer name data linked to ProviderOne eligibility data. ACES employer name information does not permit the identification of separately owned franchises operating under the same business name. The employer name information used in this report is self-reported; it is not a required element of the application for public assistance and is not independently verified by DSHS.

312. GAMESTOP

Clients and non-clients with dependents with Washington Apple Health coverage, by type of coverage

Associated Washington Apple Health (Medicaid) clients and estimated medical and mental health expenditures PREPARED BY: DSHS Research and Data Analysis Division, October 2021

Employed Medicaid clients and their Medicaid-covered dependents

	January 2021	April 2021
Number of Employed Clients	66	65
Number Employed 0-91 Days with Firm	3	1
Number Employed 92-365 Days with Firm	0	4
Number Employed 366+ Days with Firm	63	60
Associated Medicaid Clients	94	93
Family Medical/Pregnant Women	6	4
Children's Medical and SCHIP	23	24
New Adult	63	63
Persons with Disabilities	2	2
Other Coverage	0	0
Monthly Medical and MH Expenditures - All Funds	\$33,355	\$32,698
General Fund-Federal	\$28,736	\$28,408
General Fund-State and Other Sources	\$4,619	\$4,291

Non-client individuals with dependents with Medicaid coverage

	January 2021	April 2021
Number of Employed Non-Clients	15	15
Number Employed 0-91 Days with Firm	1	0
Number Employed 92-365 Days with Firm	0	1
Number Employed 366+ Days with Firm	14	14
Associated Medicaid Clients	17	17
Family Medical/Pregnant Women	2	1
Children's Medical and SCHIP	15	15
New Adult	0	1
Persons with Disabilities	0	0
Other Coverage	0	0
Monthly Medical and MH Expenditures - All Funds	\$3,605	\$3,583
General Fund-Federal	\$1,940	\$2,120
General Fund-State and Other Sources	\$1,665	\$1,463

TOTAL

	January 2021	April 2021
Number of Employed Clients/Non-Clients	81	80
Number Employed 0-91 Days with Firm	4	1
Number Employed 92-365 Days with Firm	0	5
Number Employed 366+ Days with Firm	77	74
Associated Medicaid Clients	111	110
Family Medical/Pregnant Women	8	5
Children's Medical and SCHIP	38	39
New Adult	63	64
Persons with Disabilities	2	2
Other Coverage	0	0
Monthly Medical and MH Expenditures - All Funds	\$36,961	\$36,281
General Fund-Federal	\$30,676	\$30,528
General Fund-State and Other Sources	\$6,285	\$5,753

DATA SOURCES: This report is based on the analysis of Automated Client Eligibility System (ACES) employer name data linked to ProviderOne eligibility data. ACES employer name information does not permit the identification of separately owned franchises operating under the same business name. The employer name information used in this report is self-reported; it is not a required element of the application for public assistance and is not independently verified by DSHS.

312. LEADPOINT BUSINESS SERVICES

Clients and non-clients with dependents with Washington Apple Health coverage, by type of coverage Associated Washington Apple Health (Medicaid) clients and estimated medical and mental health expenditures

PREPARED BY: DSHS Research and Data Analysis Division, October 2021

Employed Medicaid clients and their Medicaid-covered dependents

	January 2021	April 2021
Number of Employed Clients	43	46
Number Employed 0-91 Days with Firm	4	2
Number Employed 92-365 Days with Firm	19	15
Number Employed 366+ Days with Firm	20	29
Associated Medicaid Clients	70	70
Family Medical/Pregnant Women	4	3
Children's Medical and SCHIP	27	24
New Adult	38	42
Persons with Disabilities	1	1
Other Coverage	0	0
Monthly Medical and MH Expenditures - All Funds	\$22,287	\$22,907
General Fund-Federal	\$18,417	\$19,492
General Fund-State and Other Sources	\$3,870	\$3,414

Non-client individuals with dependents with Medicaid coverage

	January 2021	April 2021
Number of Employed Non-Clients	38	34
Number Employed 0-91 Days with Firm	0	1
Number Employed 92-365 Days with Firm	6	2
Number Employed 366+ Days with Firm	32	31
Associated Medicaid Clients	80	74
Family Medical/Pregnant Women	0	1
Children's Medical and SCHIP	76	69
New Adult	4	4
Persons with Disabilities	0	0
Other Coverage	0	0
Monthly Medical and MH Expenditures - All Funds	\$15,263	\$14,438
General Fund-Federal	\$8,197	\$7,813
General Fund-State and Other Sources	\$7,066	\$6,625

TOTAL

	January 2021	April 2021
Number of Employed Clients/Non-Clients	81	80
Number Employed 0-91 Days with Firm	4	3
Number Employed 92-365 Days with Firm	25	17
Number Employed 366+ Days with Firm	52	60
Associated Medicaid Clients	150	144
Family Medical/Pregnant Women	4	4
Children's Medical and SCHIP	103	93
New Adult	42	46
Persons with Disabilities	1	1
Other Coverage	0	0
Monthly Medical and MH Expenditures - All Funds	\$37,551	\$37,345
General Fund-Federal	\$26,615	\$27,306
General Fund-State and Other Sources	\$10,936	\$10,039

DATA SOURCES: This report is based on the analysis of Automated Client Eligibility System (ACES) employer name data linked to ProviderOne eligibility data. ACES employer name information does not permit the identification of separately owned franchises operating under the same business name. The employer name information used in this report is self-reported; it is not a required element of the application for public assistance and is not independently verified by DSHS.

312. SHOPKO

Clients and non-clients with dependents with Washington Apple Health coverage, by type of coverage

Associated Washington Apple Health (Medicaid) clients and estimated medical and mental health expenditures PREPARED BY: DSHS Research and Data Analysis Division, October 2021

Employed Medicaid clients and their Medicaid-covered dependents

	January 2021	April 2021
Number of Employed Clients	51	54
Number Employed 0-91 Days with Firm	0	0
Number Employed 92-365 Days with Firm	0	0
Number Employed 366+ Days with Firm	51	54
Associated Medicaid Clients	72	80
Family Medical/Pregnant Women	9	10
Children's Medical and SCHIP	23	28
New Adult	39	41
Persons with Disabilities	1	1
Other Coverage	0	0
Monthly Medical and MH Expenditures - All Funds	\$24,319	\$26,458
General Fund-Federal	\$19,651	\$21,159
General Fund-State and Other Sources	\$4,667	\$5,299

Non-client individuals with dependents with Medicaid coverage

	January 2021	April 2021
Number of Employed Non-Clients	30	26
Number Employed 0-91 Days with Firm	0	0
Number Employed 92-365 Days with Firm	0	0
Number Employed 366+ Days with Firm	30	26
Associated Medicaid Clients	46	37
Family Medical/Pregnant Women	1	1
Children's Medical and SCHIP	44	35
New Adult	1	1
Persons with Disabilities	0	0
Other Coverage	0	0
Monthly Medical and MH Expenditures - All Funds	\$8,928	\$7,268
General Fund-Federal	\$5,012	\$4,127
General Fund-State and Other Sources	\$3,916	\$3,141

TOTAL

	January 2021	April 2021
Number of Employed Clients/Non-Clients	81	80
Number Employed 0-91 Days with Firm	0	0
Number Employed 92-365 Days with Firm	0	0
Number Employed 366+ Days with Firm	81	80
Associated Medicaid Clients	118	117
Family Medical/Pregnant Women	10	11
Children's Medical and SCHIP	67	63
New Adult	40	42
Persons with Disabilities	1	1
Other Coverage	0	0
Monthly Medical and MH Expenditures - All Funds	\$33,246	\$33,726
General Fund-Federal	\$24,664	\$25,286
General Fund-State and Other Sources	\$8,583	\$8,440

DATA SOURCES: This report is based on the analysis of Automated Client Eligibility System (ACES) employer name data linked to ProviderOne eligibility data. ACES employer name information does not permit the identification of separately owned franchises operating under the same business name. The employer name information used in this report is self-reported; it is not a required element of the application for public assistance and is not independently verified by DSHS.

312. ST VINCENT DE PAUL

Clients and non-clients with dependents with Washington Apple Health coverage, by type of coverage

Associated Washington Apple Health (Medicaid) clients and estimated medical and mental health expenditures PREPARED BY: DSHS Research and Data Analysis Division, October 2021

Employed Medicaid clients and their Medicaid-covered dependents

	January 2021	April 2021
Number of Employed Clients	63	63
Number Employed 0-91 Days with Firm	10	7
Number Employed 92-365 Days with Firm	12	13
Number Employed 366+ Days with Firm	41	43
Associated Medicaid Clients	125	121
Family Medical/Pregnant Women	13	9
Children's Medical and SCHIP	50	48
New Adult	54	57
Persons with Disabilities	6	5
Other Coverage	2	2
Monthly Medical and MH Expenditures - All Funds	\$41,222	\$39,672
General Fund-Federal	\$30,826	\$30,618
General Fund-State and Other Sources	\$10,396	\$9,054

Non-client individuals with dependents with Medicaid coverage

	January 2021	April 2021
Number of Employed Non-Clients	16	19
Number Employed 0-91 Days with Firm	0	3
Number Employed 92-365 Days with Firm	0	0
Number Employed 366+ Days with Firm	16	16
Associated Medicaid Clients	25	32
Family Medical/Pregnant Women	0	0
Children's Medical and SCHIP	23	30
New Adult	2	2
Persons with Disabilities	0	0
Other Coverage	0	0
Monthly Medical and MH Expenditures - All Funds	\$4,774	\$6,067
General Fund-Federal	\$2,489	\$3,136
General Fund-State and Other Sources	\$2,284	\$2,931

TOTAL

	January 2021	April 2021
Number of Employed Clients/Non-Clients	79	82
Number Employed 0-91 Days with Firm	10	10
Number Employed 92-365 Days with Firm	12	13
Number Employed 366+ Days with Firm	57	59
Associated Medicaid Clients	150	153
Family Medical/Pregnant Women	13	9
Children's Medical and SCHIP	73	78
New Adult	56	59
Persons with Disabilities	6	5
Other Coverage	2	2
Monthly Medical and MH Expenditures - All Funds	\$45,995	\$45,740
General Fund-Federal	\$33,315	\$33,754
General Fund-State and Other Sources	\$12,680	\$11,985

DATA SOURCES: This report is based on the analysis of Automated Client Eligibility System (ACES) employer name data linked to ProviderOne eligibility data. ACES employer name information does not permit the identification of separately owned franchises operating under the same business name. The employer name information used in this report is self-reported; it is not a required element of the application for public assistance and is not independently verified by DSHS.

317. CUSTOM APPLE PACKERS INC

Clients and non-clients with dependents with Washington Apple Health coverage, by type of coverage

Associated Washington Apple Health (Medicaid) clients and estimated medical and mental health expenditures PREPARED BY: DSHS Research and Data Analysis Division, October 2021

Employed Medicaid clients and their Medicaid-covered dependents

	January 2021	April 2021
Number of Employed Clients	34	40
Number Employed 0-91 Days with Firm	0	1
Number Employed 92-365 Days with Firm	1	2
Number Employed 366+ Days with Firm	33	37
Associated Medicaid Clients	65	77
Family Medical/Pregnant Women	5	5
Children's Medical and SCHIP	30	39
New Adult	30	33
Persons with Disabilities	0	0
Other Coverage	0	0
Monthly Medical and MH Expenditures - All Funds	\$19,613	\$22,472
General Fund-Federal	\$15,549	\$17,553
General Fund-State and Other Sources	\$4,064	\$4,920

Non-client individuals with dependents with Medicaid coverage

	January 2021	April 2021
Number of Employed Non-Clients	43	42
Number Employed 0-91 Days with Firm	1	0
Number Employed 92-365 Days with Firm	1	3
Number Employed 366+ Days with Firm	41	39
Associated Medicaid Clients	79	78
Family Medical/Pregnant Women	2	3
Children's Medical and SCHIP	77	75
New Adult	0	0
Persons with Disabilities	0	0
Other Coverage	0	0
Monthly Medical and MH Expenditures - All Funds	\$14,816	\$14,822
General Fund-Federal	\$7,595	\$7,543
General Fund-State and Other Sources	\$7,221	\$7,280

TOTAL

	January 2021	April 2021
Number of Employed Clients/Non-Clients	77	82
Number Employed 0-91 Days with Firm	1	1
Number Employed 92-365 Days with Firm	2	5
Number Employed 366+ Days with Firm	74	76
Associated Medicaid Clients	144	155
Family Medical/Pregnant Women	7	8
Children's Medical and SCHIP	107	114
New Adult	30	33
Persons with Disabilities	0	0
Other Coverage	0	0
Monthly Medical and MH Expenditures - All Funds	\$34,429	\$37,295
General Fund-Federal	\$23,144	\$25,095
General Fund-State and Other Sources	\$11,285	\$12,200

DATA SOURCES: This report is based on the analysis of Automated Client Eligibility System (ACES) employer name data linked to ProviderOne eligibility data. ACES employer name information does not permit the identification of separately owned franchises operating under the same business name. The employer name information used in this report is self-reported; it is not a required element of the application for public assistance and is not independently verified by DSHS.

317. THE HOLLAND INC

Clients and non-clients with dependents with Washington Apple Health coverage, by type of coverage

Associated Washington Apple Health (Medicaid) clients and estimated medical and mental health expenditures PREPARED BY: DSHS Research and Data Analysis Division, October 2021

Employed Medicaid clients and their Medicaid-covered dependents

	January 2021	April 2021
Number of Employed Clients	63	69
Number Employed 0-91 Days with Firm	4	2
Number Employed 92-365 Days with Firm	4	8
Number Employed 366+ Days with Firm	55	59
Associated Medicaid Clients	86	91
Family Medical/Pregnant Women	4	4
Children's Medical and SCHIP	26	24
New Adult	55	62
Persons with Disabilities	1	1
Other Coverage	0	0
Monthly Medical and MH Expenditures - All Funds	\$29,334	\$31,756
General Fund-Federal	\$25,194	\$27,745
General Fund-State and Other Sources	\$4,140	\$4,011

Non-client individuals with dependents with Medicaid coverage

	January 2021	April 2021
Number of Employed Non-Clients	13	14
Number Employed 0-91 Days with Firm	0	0
Number Employed 92-365 Days with Firm	0	0
Number Employed 366+ Days with Firm	13	14
Associated Medicaid Clients	16	15
Family Medical/Pregnant Women	0	0
Children's Medical and SCHIP	15	14
New Adult	1	1
Persons with Disabilities	0	0
Other Coverage	0	0
Monthly Medical and MH Expenditures - All Funds	\$3,169	\$2,984
General Fund-Federal	\$1,803	\$1,711
General Fund-State and Other Sources	\$1,366	\$1,273

TOTAL

	January 2021	April 2021
Number of Employed Clients/Non-Clients	76	83
Number Employed 0-91 Days with Firm	4	2
Number Employed 92-365 Days with Firm	4	8
Number Employed 366+ Days with Firm	68	73
Associated Medicaid Clients	102	106
Family Medical/Pregnant Women	4	4
Children's Medical and SCHIP	41	38
New Adult	56	63
Persons with Disabilities	1	1
Other Coverage	0	0
Monthly Medical and MH Expenditures - All Funds	\$32,504	\$34,740
General Fund-Federal	\$26,998	\$29,456
General Fund-State and Other Sources	\$5,506	\$5,284

DATA SOURCES: This report is based on the analysis of Automated Client Eligibility System (ACES) employer name data linked to ProviderOne eligibility data. ACES employer name information does not permit the identification of separately owned franchises operating under the same business name. The employer name information used in this report is self-reported; it is not a required element of the application for public assistance and is not independently verified by DSHS.

319. FULL STEAM STAFFING

Clients and non-clients with dependents with Washington Apple Health coverage, by type of coverage

Associated Washington Apple Health (Medicaid) clients and estimated medical and mental health expenditures PREPARED BY: DSHS Research and Data Analysis Division, October 2021

Employed Medicaid clients and their Medicaid-covered dependents

	January 2021	April 2021
Number of Employed Clients	55	59
Number Employed 0-91 Days with Firm	4	4
Number Employed 92-365 Days with Firm	28	23
Number Employed 366+ Days with Firm	23	32
Associated Medicaid Clients	100	101
Family Medical/Pregnant Women	7	8
Children's Medical and SCHIP	38	39
New Adult	55	53
Persons with Disabilities	0	1
Other Coverage	0	0
Monthly Medical and MH Expenditures - All Funds	\$31,903	\$32,439
General Fund-Federal	\$26,479	\$26,364
General Fund-State and Other Sources	\$5,424	\$6,075

Non-client individuals with dependents with Medicaid coverage

	January 2021	April 2021
Number of Employed Non-Clients	20	24
Number Employed 0-91 Days with Firm	1	1
Number Employed 92-365 Days with Firm	1	1
Number Employed 366+ Days with Firm	18	22
Associated Medicaid Clients	26	31
Family Medical/Pregnant Women	1	0
Children's Medical and SCHIP	23	27
New Adult	2	4
Persons with Disabilities	0	0
Other Coverage	0	0
Monthly Medical and MH Expenditures - All Funds	\$5,466	\$6,581
General Fund-Federal	\$3,171	\$4,111
General Fund-State and Other Sources	\$2,295	\$2,470

TOTAL

	January 2021	April 2021
Number of Employed Clients/Non-Clients	75	83
Number Employed 0-91 Days with Firm	5	5
Number Employed 92-365 Days with Firm	29	24
Number Employed 366+ Days with Firm	41	54
Associated Medicaid Clients	126	132
Family Medical/Pregnant Women	8	8
Children's Medical and SCHIP	61	66
New Adult	57	57
Persons with Disabilities	0	1
Other Coverage	0	0
Monthly Medical and MH Expenditures - All Funds	\$37,368	\$39,021
General Fund-Federal	\$29,649	\$30,475
General Fund-State and Other Sources	\$7,719	\$8,545

DATA SOURCES: This report is based on the analysis of Automated Client Eligibility System (ACES) employer name data linked to ProviderOne eligibility data. ACES employer name information does not permit the identification of separately owned franchises operating under the same business name. The employer name information used in this report is self-reported; it is not a required element of the application for public assistance and is not independently verified by DSHS.

320. NATIONAL FOOD CORP

Clients and non-clients with dependents with Washington Apple Health coverage, by type of coverage

Associated Washington Apple Health (Medicaid) clients and estimated medical and mental health expenditures PREPARED BY: DSHS Research and Data Analysis Division, October 2021

Employed Medicaid clients and their Medicaid-covered dependents

	January 2021	April 2021
Number of Employed Clients	17	15
Number Employed 0-91 Days with Firm	1	0
Number Employed 92-365 Days with Firm	2	3
Number Employed 366+ Days with Firm	14	12
Associated Medicaid Clients	38	35
Family Medical/Pregnant Women	1	1
Children's Medical and SCHIP	26	25
New Adult	11	9
Persons with Disabilities	0	0
Other Coverage	0	0
Monthly Medical and MH Expenditures - All Funds	\$9,566	\$8,540
General Fund-Federal	\$6,860	\$5,881
General Fund-State and Other Sources	\$2,706	\$2,659

Non-client individuals with dependents with Medicaid coverage

	January 2021	April 2021
Number of Employed Non-Clients	62	62
Number Employed 0-91 Days with Firm	1	0
Number Employed 92-365 Days with Firm	6	6
Number Employed 366+ Days with Firm	55	56
Associated Medicaid Clients	141	141
Family Medical/Pregnant Women	1	1
Children's Medical and SCHIP	137	136
New Adult	3	4
Persons with Disabilities	0	0
Other Coverage	0	0
Monthly Medical and MH Expenditures - All Funds	\$26,581	\$26,753
General Fund-Federal	\$14,077	\$14,244
General Fund-State and Other Sources	\$12,503	\$12,509

TOTAL

	January 2021	April 2021
Number of Employed Clients/Non-Clients	79	77
Number Employed 0-91 Days with Firm	2	0
Number Employed 92-365 Days with Firm	8	9
Number Employed 366+ Days with Firm	69	68
Associated Medicaid Clients	179	176
Family Medical/Pregnant Women	2	2
Children's Medical and SCHIP	163	161
New Adult	14	13
Persons with Disabilities	0	0
Other Coverage	0	0
Monthly Medical and MH Expenditures - All Funds	\$36,147	\$35,293
General Fund-Federal	\$20,937	\$20,125
General Fund-State and Other Sources	\$15,209	\$15,168

DATA SOURCES: This report is based on the analysis of Automated Client Eligibility System (ACES) employer name data linked to ProviderOne eligibility data. ACES employer name information does not permit the identification of separately owned franchises operating under the same business name. The employer name information used in this report is self-reported; it is not a required element of the application for public assistance and is not independently verified by DSHS.

320. TREE TOP

Clients and non-clients with dependents with Washington Apple Health coverage, by type of coverage

Associated Washington Apple Health (Medicaid) clients and estimated medical and mental health expenditures PREPARED BY: DSHS Research and Data Analysis Division, October 2021

Employed Medicaid clients and their Medicaid-covered dependents

	January 2021	April 2021
Number of Employed Clients	32	33
Number Employed 0-91 Days with Firm	1	2
Number Employed 92-365 Days with Firm	7	6
Number Employed 366+ Days with Firm	24	25
Associated Medicaid Clients	75	76
Family Medical/Pregnant Women	7	7
Children's Medical and SCHIP	39	38
New Adult	29	31
Persons with Disabilities	0	0
Other Coverage	0	0
Monthly Medical and MH Expenditures - All Funds	\$21,904	\$22,517
General Fund-Federal	\$16,503	\$17,192
General Fund-State and Other Sources	\$5,401	\$5,325

Non-client individuals with dependents with Medicaid coverage

	January 2021	April 2021
Number of Employed Non-Clients	45	46
Number Employed 0-91 Days with Firm	0	0
Number Employed 92-365 Days with Firm	2	3
Number Employed 366+ Days with Firm	43	43
Associated Medicaid Clients	106	107
Family Medical/Pregnant Women	0	0
Children's Medical and SCHIP	103	104
New Adult	3	3
Persons with Disabilities	0	0
Other Coverage	0	0
Monthly Medical and MH Expenditures - All Funds	\$20,138	\$20,324
General Fund-Federal	\$11,328	\$11,394
General Fund-State and Other Sources	\$8,809	\$8,930

TOTAL

	January 2021	April 2021
Number of Employed Clients/Non-Clients	77	79
Number Employed 0-91 Days with Firm	1	2
Number Employed 92-365 Days with Firm	9	9
Number Employed 366+ Days with Firm	67	68
Associated Medicaid Clients	181	183
Family Medical/Pregnant Women	7	7
Children's Medical and SCHIP	142	142
New Adult	32	34
Persons with Disabilities	0	0
Other Coverage	0	0
Monthly Medical and MH Expenditures - All Funds	\$42,042	\$42,841
General Fund-Federal	\$27,831	\$28,586
General Fund-State and Other Sources	\$14,211	\$14,255

DATA SOURCES: This report is based on the analysis of Automated Client Eligibility System (ACES) employer name data linked to ProviderOne eligibility data. ACES employer name information does not permit the identification of separately owned franchises operating under the same business name. The employer name information used in this report is self-reported; it is not a required element of the application for public assistance and is not independently verified by DSHS.

322. APPLE KING

Clients and non-clients with dependents with Washington Apple Health coverage, by type of coverage

Associated Washington Apple Health (Medicaid) clients and estimated medical and mental health expenditures PREPARED BY: DSHS Research and Data Analysis Division, October 2021

Employed Medicaid clients and their Medicaid-covered dependents

	January 2021	April 2021
Number of Employed Clients	35	36
Number Employed 0-91 Days with Firm	2	2
Number Employed 92-365 Days with Firm	5	7
Number Employed 366+ Days with Firm	28	27
Associated Medicaid Clients	60	66
Family Medical/Pregnant Women	5	6
Children's Medical and SCHIP	29	32
New Adult	26	27
Persons with Disabilities	0	0
Other Coverage	0	1
Monthly Medical and MH Expenditures - All Funds	\$17,833	\$19,510
General Fund-Federal	\$13,893	\$14,862
General Fund-State and Other Sources	\$3,940	\$4,647

Non-client individuals with dependents with Medicaid coverage

	January 2021	April 2021
Number of Employed Non-Clients	41	43
Number Employed 0-91 Days with Firm	0	3
Number Employed 92-365 Days with Firm	1	2
Number Employed 366+ Days with Firm	40	38
Associated Medicaid Clients	62	77
Family Medical/Pregnant Women	1	1
Children's Medical and SCHIP	57	72
New Adult	4	4
Persons with Disabilities	0	0
Other Coverage	0	0
Monthly Medical and MH Expenditures - All Funds	\$12,354	\$15,126
General Fund-Federal	\$6,966	\$8,352
General Fund-State and Other Sources	\$5,388	\$6,774

TOTAL

	January 2021	April 2021
Number of Employed Clients/Non-Clients	76	79
Number Employed 0-91 Days with Firm	2	5
Number Employed 92-365 Days with Firm	6	9
Number Employed 366+ Days with Firm	68	65
Associated Medicaid Clients	122	143
Family Medical/Pregnant Women	6	7
Children's Medical and SCHIP	86	104
New Adult	30	31
Persons with Disabilities	0	0
Other Coverage	0	1
Monthly Medical and MH Expenditures - All Funds	\$30,187	\$34,635
General Fund-Federal	\$20,859	\$23,214
General Fund-State and Other Sources	\$9,328	\$11,421

DATA SOURCES: This report is based on the analysis of Automated Client Eligibility System (ACES) employer name data linked to ProviderOne eligibility data. ACES employer name information does not permit the identification of separately owned franchises operating under the same business name. The employer name information used in this report is self-reported; it is not a required element of the application for public assistance and is not independently verified by DSHS.

322. OTHELLO SCHOOL DISTRICT

Clients and non-clients with dependents with Washington Apple Health coverage, by type of coverage Associated Washington Apple Health (Medicaid) clients and estimated medical and mental health expenditures

PREPARED BY: DSHS Research and Data Analysis Division, October 2021

Employed Medicaid clients and their Medicaid-covered dependents

	January 2021	April 2021
Number of Employed Clients	43	43
Number Employed 0-91 Days with Firm	0	1
Number Employed 92-365 Days with Firm	0	0
Number Employed 366+ Days with Firm	43	42
Associated Medicaid Clients	99	102
Family Medical/Pregnant Women	5	5
Children's Medical and SCHIP	57	61
New Adult	37	36
Persons with Disabilities	0	0
Other Coverage	0	0
Monthly Medical and MH Expenditures - All Funds	\$27,394	\$27,735
General Fund-Federal	\$20,779	\$20,758
General Fund-State and Other Sources	\$6,615	\$6,977

Non-client individuals with dependents with Medicaid coverage

	January 2021	April 2021
Number of Employed Non-Clients	33	36
Number Employed 0-91 Days with Firm	0	0
Number Employed 92-365 Days with Firm	1	1
Number Employed 366+ Days with Firm	32	35
Associated Medicaid Clients	64	68
Family Medical/Pregnant Women	1	1
Children's Medical and SCHIP	62	66
New Adult	1	1
Persons with Disabilities	0	0
Other Coverage	0	0
Monthly Medical and MH Expenditures - All Funds	\$12,258	\$12,996
General Fund-Federal	\$6,622	\$7,019
General Fund-State and Other Sources	\$5,636	\$5,977

TOTAL

	January 2021	April 2021
Number of Employed Clients/Non-Clients	76	79
Number Employed 0-91 Days with Firm	0	1
Number Employed 92-365 Days with Firm	1	1
Number Employed 366+ Days with Firm	75	77
Associated Medicaid Clients	163	170
Family Medical/Pregnant Women	6	6
Children's Medical and SCHIP	119	127
New Adult	38	37
Persons with Disabilities	0	0
Other Coverage	0	0
Monthly Medical and MH Expenditures - All Funds	\$39,653	\$40,731
General Fund-Federal	\$27,402	\$27,777
General Fund-State and Other Sources	\$12,251	\$12,954

DATA SOURCES: This report is based on the analysis of Automated Client Eligibility System (ACES) employer name data linked to ProviderOne eligibility data. ACES employer name information does not permit the identification of separately owned franchises operating under the same business name. The employer name information used in this report is self-reported; it is not a required element of the application for public assistance and is not independently verified by DSHS.

324. TOPPENISH SCHOOL DISTRICT

Clients and non-clients with dependents with Washington Apple Health coverage, by type of coverage

Associated Washington Apple Health (Medicaid) clients and estimated medical and mental health expenditures PREPARED BY: DSHS Research and Data Analysis Division, October 2021

Employed Medicaid clients and their Medicaid-covered dependents

	January 2021	April 2021
Number of Employed Clients	45	42
Number Employed 0-91 Days with Firm	0	1
Number Employed 92-365 Days with Firm	4	2
Number Employed 366+ Days with Firm	41	39
Associated Medicaid Clients	98	99
Family Medical/Pregnant Women	10	10
Children's Medical and SCHIP	58	55
New Adult	29	33
Persons with Disabilities	1	1
Other Coverage	0	0
Monthly Medical and MH Expenditures - All Funds	\$27,219	\$28,259
General Fund-Federal	\$19,215	\$20,501
General Fund-State and Other Sources	\$8,004	\$7,758

Non-client individuals with dependents with Medicaid coverage

	January 2021	April 2021
Number of Employed Non-Clients	32	35
Number Employed 0-91 Days with Firm	0	1
Number Employed 92-365 Days with Firm	0	0
Number Employed 366+ Days with Firm	32	34
Associated Medicaid Clients	60	63
Family Medical/Pregnant Women	2	1
Children's Medical and SCHIP	56	59
New Adult	2	2
Persons with Disabilities	0	1
Other Coverage	0	0
Monthly Medical and MH Expenditures - All Funds	\$11,982	\$12,840
General Fund-Federal	\$6,484	\$6,967
General Fund-State and Other Sources	\$5,499	\$5,873

TOTAL

	January 2021	April 2021
Number of Employed Clients/Non-Clients	77	77
Number Employed 0-91 Days with Firm	0	2
Number Employed 92-365 Days with Firm	4	2
Number Employed 366+ Days with Firm	73	73
Associated Medicaid Clients	158	162
Family Medical/Pregnant Women	12	11
Children's Medical and SCHIP	114	114
New Adult	31	35
Persons with Disabilities	1	2
Other Coverage	0	0
Monthly Medical and MH Expenditures - All Funds	\$39,201	\$41,099
General Fund-Federal	\$25,699	\$27,468
General Fund-State and Other Sources	\$13,502	\$13,631

DATA SOURCES: This report is based on the analysis of Automated Client Eligibility System (ACES) employer name data linked to ProviderOne eligibility data. ACES employer name information does not permit the identification of separately owned franchises operating under the same business name. The employer name information used in this report is self-reported; it is not a required element of the application for public assistance and is not independently verified by DSHS.

324. YAKIMA COUNTY

Clients and non-clients with dependents with Washington Apple Health coverage, by type of coverage

Associated Washington Apple Health (Medicaid) clients and estimated medical and mental health expenditures PREPARED BY: DSHS Research and Data Analysis Division, October 2021

Employed Medicaid clients and their Medicaid-covered dependents

	January 2021	April 2021
Number of Employed Clients	25	28
Number Employed 0-91 Days with Firm	1	0
Number Employed 92-365 Days with Firm	5	5
Number Employed 366+ Days with Firm	19	23
Associated Medicaid Clients	79	85
Family Medical/Pregnant Women	7	6
Children's Medical and SCHIP	49	51
New Adult	23	28
Persons with Disabilities	0	0
Other Coverage	0	0
Monthly Medical and MH Expenditures - All Funds	\$21,175	\$23,118
General Fund-Federal	\$14,990	\$16,918
General Fund-State and Other Sources	\$6,185	\$6,199

Non-client individuals with dependents with Medicaid coverage

	January 2021	April 2021
Number of Employed Non-Clients	51	50
Number Employed 0-91 Days with Firm	0	0
Number Employed 92-365 Days with Firm	0	0
Number Employed 366+ Days with Firm	51	50
Associated Medicaid Clients	101	100
Family Medical/Pregnant Women	0	0
Children's Medical and SCHIP	98	97
New Adult	2	2
Persons with Disabilities	0	0
Other Coverage	1	1
Monthly Medical and MH Expenditures - All Funds	\$19,194	\$19,009
General Fund-Federal	\$10,194	\$10,101
General Fund-State and Other Sources	\$9,000	\$8,908

TOTAL

	January 2021	April 2021
Number of Employed Clients/Non-Clients	76	78
Number Employed 0-91 Days with Firm	1	0
Number Employed 92-365 Days with Firm	5	5
Number Employed 366+ Days with Firm	70	73
Associated Medicaid Clients	180	185
Family Medical/Pregnant Women	7	6
Children's Medical and SCHIP	147	148
New Adult	25	30
Persons with Disabilities	0	0
Other Coverage	1	1
Monthly Medical and MH Expenditures - All Funds	\$40,369	\$42,127
General Fund-Federal	\$25,184	\$27,019
General Fund-State and Other Sources	\$15,185	\$15,107

DATA SOURCES: This report is based on the analysis of Automated Client Eligibility System (ACES) employer name data linked to ProviderOne eligibility data. ACES employer name information does not permit the identification of separately owned franchises operating under the same business name. The employer name information used in this report is self-reported; it is not a required element of the application for public assistance and is not independently verified by DSHS.

326. BOB'S BURGERS AND BREWS

Clients and non-clients with dependents with Washington Apple Health coverage, by type of coverage Associated Washington Apple Health (Medicaid) clients and estimated medical and mental health expenditures PREPARED BY: DSHS Research and Data Analysis Division, October 2021

Employed Medicaid clients and their Medicaid-covered dependents

	January 2021	April 2021
Number of Employed Clients	58	57
Number Employed 0-91 Days with Firm	0	2
Number Employed 92-365 Days with Firm	11	8
Number Employed 366+ Days with Firm	47	47
Associated Medicaid Clients	96	98
Family Medical/Pregnant Women	11	10
Children's Medical and SCHIP	41	42
New Adult	43	46
Persons with Disabilities	1	0
Other Coverage	0	0
Monthly Medical and MH Expenditures - All Funds	\$30,084	\$30,316
General Fund-Federal	\$23,273	\$23,963
General Fund-State and Other Sources	\$6,812	\$6,353

Non-client individuals with dependents with Medicaid coverage

	January 2021	April 2021
Number of Employed Non-Clients	19	19
Number Employed 0-91 Days with Firm	0	0
Number Employed 92-365 Days with Firm	1	1
Number Employed 366+ Days with Firm	18	18
Associated Medicaid Clients	33	32
Family Medical/Pregnant Women	0	0
Children's Medical and SCHIP	31	30
New Adult	2	2
Persons with Disabilities	0	0
Other Coverage	0	0
Monthly Medical and MH Expenditures - All Funds	\$6,518	\$6,333
General Fund-Federal	\$3,779	\$3,686
General Fund-State and Other Sources	\$2,739	\$2,646

TOTAL

	January 2021	April 2021
Number of Employed Clients/Non-Clients	77	76
Number Employed 0-91 Days with Firm	0	2
Number Employed 92-365 Days with Firm	12	9
Number Employed 366+ Days with Firm	65	65
Associated Medicaid Clients	129	130
Family Medical/Pregnant Women	11	10
Children's Medical and SCHIP	72	72
New Adult	45	48
Persons with Disabilities	1	0
Other Coverage	0	0
Monthly Medical and MH Expenditures - All Funds	\$36,602	\$36,649
General Fund-Federal	\$27,051	\$27,649
General Fund-State and Other Sources	\$9,551	\$9,000

DATA SOURCES: This report is based on the analysis of Automated Client Eligibility System (ACES) employer name data linked to ProviderOne eligibility data. ACES employer name information does not permit the identification of separately owned franchises operating under the same business name. The employer name information used in this report is self-reported; it is not a required element of the application for public assistance and is not independently verified by DSHS.

326. PHILLIPS 66

Clients and non-clients with dependents with Washington Apple Health coverage, by type of coverage

Associated Washington Apple Health (Medicaid) clients and estimated medical and mental health expenditures PREPARED BY: DSHS Research and Data Analysis Division, October 2021

Employed Medicaid clients and their Medicaid-covered dependents

	January 2021	April 2021
Number of Employed Clients	57	58
Number Employed 0-91 Days with Firm	3	6
Number Employed 92-365 Days with Firm	20	16
Number Employed 366+ Days with Firm	34	36
Associated Medicaid Clients	106	107
Family Medical/Pregnant Women	10	9
Children's Medical and SCHIP	46	45
New Adult	49	52
Persons with Disabilities	1	1
Other Coverage	0	0
Monthly Medical and MH Expenditures - All Funds	\$32,980	\$33,570
General Fund-Federal	\$25,869	\$26,738
General Fund-State and Other Sources	\$7,111	\$6,832

Non-client individuals with dependents with Medicaid coverage

	January 2021	April 2021
Number of Employed Non-Clients	18	20
Number Employed 0-91 Days with Firm	0	0
Number Employed 92-365 Days with Firm	0	1
Number Employed 366+ Days with Firm	18	19
Associated Medicaid Clients	32	34
Family Medical/Pregnant Women	2	1
Children's Medical and SCHIP	28	29
New Adult	2	4
Persons with Disabilities	0	0
Other Coverage	0	0
Monthly Medical and MH Expenditures - All Funds	\$6,719	\$7,280
General Fund-Federal	\$3,713	\$4,376
General Fund-State and Other Sources	\$3,006	\$2,904

TOTAL

	January 2021	April 2021
Number of Employed Clients/Non-Clients	75	78
Number Employed 0-91 Days with Firm	3	6
Number Employed 92-365 Days with Firm	20	17
Number Employed 366+ Days with Firm	52	55
Associated Medicaid Clients	138	141
Family Medical/Pregnant Women	12	10
Children's Medical and SCHIP	74	74
New Adult	51	56
Persons with Disabilities	1	1
Other Coverage	0	0
Monthly Medical and MH Expenditures - All Funds	\$39,699	\$40,850
General Fund-Federal	\$29,582	\$31,114
General Fund-State and Other Sources	\$10,117	\$9,736

DATA SOURCES: This report is based on the analysis of Automated Client Eligibility System (ACES) employer name data linked to ProviderOne eligibility data. ACES employer name information does not permit the identification of separately owned franchises operating under the same business name. The employer name information used in this report is self-reported; it is not a required element of the application for public assistance and is not independently verified by DSHS.

328. EMERITUS CORP

Clients and non-clients with dependents with Washington Apple Health coverage, by type of coverage

Associated Washington Apple Health (Medicaid) clients and estimated medical and mental health expenditures PREPARED BY: DSHS Research and Data Analysis Division, October 2021

Employed Medicaid clients and their Medicaid-covered dependents

	January 2021	April 2021
Number of Employed Clients	44	43
Number Employed 0-91 Days with Firm	0	1
Number Employed 92-365 Days with Firm	9	8
Number Employed 366+ Days with Firm	35	34
Associated Medicaid Clients	98	91
Family Medical/Pregnant Women	12	10
Children's Medical and SCHIP	50	47
New Adult	32	30
Persons with Disabilities	4	4
Other Coverage	0	0
Monthly Medical and MH Expenditures - All Funds	\$29,415	\$27,221
General Fund-Federal	\$20,833	\$19,353
General Fund-State and Other Sources	\$8,583	\$7,868

Non-client individuals with dependents with Medicaid coverage

	January 2021	April 2021
Number of Employed Non-Clients	33	32
Number Employed 0-91 Days with Firm	0	0
Number Employed 92-365 Days with Firm	0	1
Number Employed 366+ Days with Firm	33	31
Associated Medicaid Clients	52	51
Family Medical/Pregnant Women	0	1
Children's Medical and SCHIP	51	49
New Adult	1	1
Persons with Disabilities	0	0
Other Coverage	0	0
Monthly Medical and MH Expenditures - All Funds	\$9,806	\$9,858
General Fund-Federal	\$5,369	\$5,395
General Fund-State and Other Sources	\$4,437	\$4,463

TOTAL

	January 2021	April 2021
Number of Employed Clients/Non-Clients	77	75
Number Employed 0-91 Days with Firm	0	1
Number Employed 92-365 Days with Firm	9	9
Number Employed 366+ Days with Firm	68	65
Associated Medicaid Clients	150	142
Family Medical/Pregnant Women	12	11
Children's Medical and SCHIP	101	96
New Adult	33	31
Persons with Disabilities	4	4
Other Coverage	0	0
Monthly Medical and MH Expenditures - All Funds	\$39,221	\$37,079
General Fund-Federal	\$26,202	\$24,747
General Fund-State and Other Sources	\$13,020	\$12,331

DATA SOURCES: This report is based on the analysis of Automated Client Eligibility System (ACES) employer name data linked to ProviderOne eligibility data. ACES employer name information does not permit the identification of separately owned franchises operating under the same business name. The employer name information used in this report is self-reported; it is not a required element of the application for public assistance and is not independently verified by DSHS.

328. TEREX CORPORATION

Clients and non-clients with dependents with Washington Apple Health coverage, by type of coverage

Associated Washington Apple Health (Medicaid) clients and estimated medical and mental health expenditures PREPARED BY: DSHS Research and Data Analysis Division, October 2021

Employed Medicaid clients and their Medicaid-covered dependents

	January 2021	April 2021
Number of Employed Clients	19	23
Number Employed 0-91 Days with Firm	0	1
Number Employed 92-365 Days with Firm	0	0
Number Employed 366+ Days with Firm	19	22
Associated Medicaid Clients	80	103
Family Medical/Pregnant Women	12	10
Children's Medical and SCHIP	47	63
New Adult	21	30
Persons with Disabilities	0	0
Other Coverage	0	0
Monthly Medical and MH Expenditures - All Funds	\$22,113	\$27,817
General Fund-Federal	\$15,076	\$19,651
General Fund-State and Other Sources	\$7,037	\$8,166

Non-client individuals with dependents with Medicaid coverage

	January 2021	April 2021
Number of Employed Non-Clients	55	55
Number Employed 0-91 Days with Firm	0	1
Number Employed 92-365 Days with Firm	1	1
Number Employed 366+ Days with Firm	54	53
Associated Medicaid Clients	158	141
Family Medical/Pregnant Women	1	1
Children's Medical and SCHIP	152	137
New Adult	5	3
Persons with Disabilities	0	0
Other Coverage	0	0
Monthly Medical and MH Expenditures - All Funds	\$30,408	\$26,829
General Fund-Federal	\$17,643	\$15,608
General Fund-State and Other Sources	\$12,765	\$11,221

TOTAL

	January 2021	April 2021
Number of Employed Clients/Non-Clients	74	78
Number Employed 0-91 Days with Firm	0	2
Number Employed 92-365 Days with Firm	1	1
Number Employed 366+ Days with Firm	73	75
Associated Medicaid Clients	238	244
Family Medical/Pregnant Women	13	11
Children's Medical and SCHIP	199	200
New Adult	26	33
Persons with Disabilities	0	0
Other Coverage	0	0
Monthly Medical and MH Expenditures - All Funds	\$52,521	\$54,646
General Fund-Federal	\$32,719	\$35,259
General Fund-State and Other Sources	\$19,802	\$19,387

DATA SOURCES: This report is based on the analysis of Automated Client Eligibility System (ACES) employer name data linked to ProviderOne eligibility data. ACES employer name information does not permit the identification of separately owned franchises operating under the same business name. The employer name information used in this report is self-reported; it is not a required element of the application for public assistance and is not independently verified by DSHS.

330. COMPASS ONE LLC

Clients and non-clients with dependents with Washington Apple Health coverage, by type of coverage

Associated Washington Apple Health (Medicaid) clients and estimated medical and mental health expenditures PREPARED BY: DSHS Research and Data Analysis Division, October 2021

Employed Medicaid clients and their Medicaid-covered dependents

	January 2021	April 2021
Number of Employed Clients	52	48
Number Employed 0-91 Days with Firm	0	0
Number Employed 92-365 Days with Firm	0	0
Number Employed 366+ Days with Firm	52	48
Associated Medicaid Clients	70	58
Family Medical/Pregnant Women	1	1
Children's Medical and SCHIP	13	7
New Adult	16	10
Persons with Disabilities	40	40
Other Coverage	0	0
Monthly Medical and MH Expenditures - All Funds	\$32,815	\$29,313
General Fund-Federal	\$19,470	\$16,571
General Fund-State and Other Sources	\$13,345	\$12,743

Non-client individuals with dependents with Medicaid coverage

	January 2021	April 2021
Number of Employed Non-Clients	24	26
Number Employed 0-91 Days with Firm	0	0
Number Employed 92-365 Days with Firm	2	0
Number Employed 366+ Days with Firm	22	26
Associated Medicaid Clients	50	58
Family Medical/Pregnant Women	2	3
Children's Medical and SCHIP	46	52
New Adult	2	3
Persons with Disabilities	0	0
Other Coverage	0	0
Monthly Medical and MH Expenditures - All Funds	\$10,128	\$12,057
General Fund-Federal	\$5,639	\$6,795
General Fund-State and Other Sources	\$4,489	\$5,262

TOTAL

	January 2021	April 2021
Number of Employed Clients/Non-Clients	76	74
Number Employed 0-91 Days with Firm	0	0
Number Employed 92-365 Days with Firm	2	0
Number Employed 366+ Days with Firm	74	74
Associated Medicaid Clients	120	116
Family Medical/Pregnant Women	3	4
Children's Medical and SCHIP	59	59
New Adult	18	13
Persons with Disabilities	40	40
Other Coverage	0	0
Monthly Medical and MH Expenditures - All Funds	\$42,943	\$41,370
General Fund-Federal	\$25,109	\$23,366
General Fund-State and Other Sources	\$17,834	\$18,005

DATA SOURCES: This report is based on the analysis of Automated Client Eligibility System (ACES) employer name data linked to ProviderOne eligibility data. ACES employer name information does not permit the identification of separately owned franchises operating under the same business name. The employer name information used in this report is self-reported; it is not a required element of the application for public assistance and is not independently verified by DSHS.

330. LOWER COLUMBIA COLLEGE

Clients and non-clients with dependents with Washington Apple Health coverage, by type of coverage

Associated Washington Apple Health (Medicaid) clients and estimated medical and mental health expenditures PREPARED BY: DSHS Research and Data Analysis Division, October 2021

Employed Medicaid clients and their Medicaid-covered dependents

	January 2021	April 2021
Number of Employed Clients	50	51
Number Employed 0-91 Days with Firm	0	3
Number Employed 92-365 Days with Firm	8	7
Number Employed 366+ Days with Firm	42	41
Associated Medicaid Clients	80	80
Family Medical/Pregnant Women	9	8
Children's Medical and SCHIP	31	31
New Adult	38	39
Persons with Disabilities	2	2
Other Coverage	0	0
Monthly Medical and MH Expenditures - All Funds	\$26,128	\$26,106
General Fund-Federal	\$20,338	\$20,518
General Fund-State and Other Sources	\$5,791	\$5,588

Non-client individuals with dependents with Medicaid coverage

	January 2021	April 2021
Number of Employed Non-Clients	24	25
Number Employed 0-91 Days with Firm	0	1
Number Employed 92-365 Days with Firm	0	0
Number Employed 366+ Days with Firm	24	24
Associated Medicaid Clients	33	33
Family Medical/Pregnant Women	0	0
Children's Medical and SCHIP	33	33
New Adult	0	0
Persons with Disabilities	0	0
Other Coverage	0	0
Monthly Medical and MH Expenditures - All Funds	\$6,092	\$6,092
General Fund-Federal	\$3,156	\$3,156
General Fund-State and Other Sources	\$2,936	\$2,936

TOTAL

	January 2021	April 2021
Number of Employed Clients/Non-Clients	74	76
Number Employed 0-91 Days with Firm	0	4
Number Employed 92-365 Days with Firm	8	7
Number Employed 366+ Days with Firm	66	65
Associated Medicaid Clients	113	113
Family Medical/Pregnant Women	9	8
Children's Medical and SCHIP	64	64
New Adult	38	39
Persons with Disabilities	2	2
Other Coverage	0	0
Monthly Medical and MH Expenditures - All Funds	\$32,220	\$32,198
General Fund-Federal	\$23,493	\$23,673
General Fund-State and Other Sources	\$8,727	\$8,524

DATA SOURCES: This report is based on the analysis of Automated Client Eligibility System (ACES) employer name data linked to ProviderOne eligibility data. ACES employer name information does not permit the identification of separately owned franchises operating under the same business name. The employer name information used in this report is self-reported; it is not a required element of the application for public assistance and is not independently verified by DSHS.

330. REI

Clients and non-clients with dependents with Washington Apple Health coverage, by type of coverage

Associated Washington Apple Health (Medicaid) clients and estimated medical and mental health expenditures PREPARED BY: DSHS Research and Data Analysis Division, October 2021

Employed Medicaid clients and their Medicaid-covered dependents

	January 2021	April 2021
Number of Employed Clients	59	57
Number Employed 0-91 Days with Firm	3	0
Number Employed 92-365 Days with Firm	8	8
Number Employed 366+ Days with Firm	48	49
Associated Medicaid Clients	98	94
Family Medical/Pregnant Women	7	8
Children's Medical and SCHIP	33	32
New Adult	58	53
Persons with Disabilities	0	1
Other Coverage	0	0
Monthly Medical and MH Expenditures - All Funds	\$32,175	\$31,145
General Fund-Federal	\$27,189	\$25,717
General Fund-State and Other Sources	\$4,986	\$5,428

Non-client individuals with dependents with Medicaid coverage

	January 2021	April 2021
Number of Employed Non-Clients	17	17
Number Employed 0-91 Days with Firm	0	0
Number Employed 92-365 Days with Firm	0	0
Number Employed 366+ Days with Firm	17	17
Associated Medicaid Clients	28	28
Family Medical/Pregnant Women	0	0
Children's Medical and SCHIP	26	26
New Adult	2	2
Persons with Disabilities	0	0
Other Coverage	0	0
Monthly Medical and MH Expenditures - All Funds	\$5,599	\$5,597
General Fund-Federal	\$3,237	\$3,264
General Fund-State and Other Sources	\$2,362	\$2,333

TOTAL

	January 2021	April 2021
Number of Employed Clients/Non-Clients	76	74
Number Employed 0-91 Days with Firm	3	0
Number Employed 92-365 Days with Firm	8	8
Number Employed 366+ Days with Firm	65	66
Associated Medicaid Clients	126	122
Family Medical/Pregnant Women	7	8
Children's Medical and SCHIP	59	58
New Adult	60	55
Persons with Disabilities	0	1
Other Coverage	0	0
Monthly Medical and MH Expenditures - All Funds	\$37,774	\$36,743
General Fund-Federal	\$30,426	\$28,981
General Fund-State and Other Sources	\$7,348	\$7,762

DATA SOURCES: This report is based on the analysis of Automated Client Eligibility System (ACES) employer name data linked to ProviderOne eligibility data. ACES employer name information does not permit the identification of separately owned franchises operating under the same business name. The employer name information used in this report is self-reported; it is not a required element of the application for public assistance and is not independently verified by DSHS.

333. LABCORP

Clients and non-clients with dependents with Washington Apple Health coverage, by type of coverage

Associated Washington Apple Health (Medicaid) clients and estimated medical and mental health expenditures PREPARED BY: DSHS Research and Data Analysis Division, October 2021

Employed Medicaid clients and their Medicaid-covered dependents

	January 2021	April 2021
Number of Employed Clients	36	41
Number Employed 0-91 Days with Firm	0	2
Number Employed 92-365 Days with Firm	10	7
Number Employed 366+ Days with Firm	26	32
Associated Medicaid Clients	111	119
Family Medical/Pregnant Women	19	20
Children's Medical and SCHIP	62	67
New Adult	30	32
Persons with Disabilities	0	0
Other Coverage	0	0
Monthly Medical and MH Expenditures - All Funds	\$31,422	\$33,565
General Fund-Federal	\$21,453	\$22,907
General Fund-State and Other Sources	\$9,969	\$10,657

Non-client individuals with dependents with Medicaid coverage

	January 2021	April 2021
Number of Employed Non-Clients	35	37
Number Employed 0-91 Days with Firm	0	0
Number Employed 92-365 Days with Firm	2	3
Number Employed 366+ Days with Firm	33	34
Associated Medicaid Clients	66	70
Family Medical/Pregnant Women	1	2
Children's Medical and SCHIP	63	65
New Adult	2	3
Persons with Disabilities	0	0
Other Coverage	0	0
Monthly Medical and MH Expenditures - All Funds	\$12,840	\$14,031
General Fund-Federal	\$7,132	\$7,892
General Fund-State and Other Sources	\$5,708	\$6,140

TOTAL

	January 2021	April 2021
Number of Employed Clients/Non-Clients	71	78
Number Employed 0-91 Days with Firm	0	2
Number Employed 92-365 Days with Firm	12	10
Number Employed 366+ Days with Firm	59	66
Associated Medicaid Clients	177	189
Family Medical/Pregnant Women	20	22
Children's Medical and SCHIP	125	132
New Adult	32	35
Persons with Disabilities	0	0
Other Coverage	0	0
Monthly Medical and MH Expenditures - All Funds	\$44,262	\$47,596
General Fund-Federal	\$28,585	\$30,799
General Fund-State and Other Sources	\$15,677	\$16,797

DATA SOURCES: This report is based on the analysis of Automated Client Eligibility System (ACES) employer name data linked to ProviderOne eligibility data. ACES employer name information does not permit the identification of separately owned franchises operating under the same business name. The employer name information used in this report is self-reported; it is not a required element of the application for public assistance and is not independently verified by DSHS.

334. LA FITNESS

Clients and non-clients with dependents with Washington Apple Health coverage, by type of coverage

Associated Washington Apple Health (Medicaid) clients and estimated medical and mental health expenditures PREPARED BY: DSHS Research and Data Analysis Division, October 2021

Employed Medicaid clients and their Medicaid-covered dependents

	January 2021	April 2021
Number of Employed Clients	59	52
Number Employed 0-91 Days with Firm	0	0
Number Employed 92-365 Days with Firm	5	4
Number Employed 366+ Days with Firm	54	48
Associated Medicaid Clients	74	63
Family Medical/Pregnant Women	7	4
Children's Medical and SCHIP	19	15
New Adult	46	43
Persons with Disabilities	2	1
Other Coverage	0	0
Monthly Medical and MH Expenditures - All Funds	\$25,892	\$22,516
General Fund-Federal	\$21,750	\$19,489
General Fund-State and Other Sources	\$4,141	\$3,028

Non-client individuals with dependents with Medicaid coverage

	January 2021	April 2021
Number of Employed Non-Clients	17	20
Number Employed 0-91 Days with Firm	0	2
Number Employed 92-365 Days with Firm	2	1
Number Employed 366+ Days with Firm	15	17
Associated Medicaid Clients	29	36
Family Medical/Pregnant Women	0	0
Children's Medical and SCHIP	29	35
New Adult	0	1
Persons with Disabilities	0	0
Other Coverage	0	0
Monthly Medical and MH Expenditures - All Funds	\$5,305	\$6,766
General Fund-Federal	\$2,734	\$3,627
General Fund-State and Other Sources	\$2,571	\$3,139

TOTAL

	January 2021	April 2021
Number of Employed Clients/Non-Clients	76	72
Number Employed 0-91 Days with Firm	0	2
Number Employed 92-365 Days with Firm	7	5
Number Employed 366+ Days with Firm	69	65
Associated Medicaid Clients	103	99
Family Medical/Pregnant Women	7	4
Children's Medical and SCHIP	48	50
New Adult	46	44
Persons with Disabilities	2	1
Other Coverage	0	0
Monthly Medical and MH Expenditures - All Funds	\$31,197	\$29,282
General Fund-Federal	\$24,485	\$23,116
General Fund-State and Other Sources	\$6,713	\$6,166

DATA SOURCES: This report is based on the analysis of Automated Client Eligibility System (ACES) employer name data linked to ProviderOne eligibility data. ACES employer name information does not permit the identification of separately owned franchises operating under the same business name. The employer name information used in this report is self-reported; it is not a required element of the application for public assistance and is not independently verified by DSHS.

334. SAAR'S

Clients and non-clients with dependents with Washington Apple Health coverage, by type of coverage

Associated Washington Apple Health (Medicaid) clients and estimated medical and mental health expenditures PREPARED BY: DSHS Research and Data Analysis Division, October 2021

Employed Medicaid clients and their Medicaid-covered dependents

	January 2021	April 2021
Number of Employed Clients	49	47
Number Employed 0-91 Days with Firm	1	1
Number Employed 92-365 Days with Firm	12	11
Number Employed 366+ Days with Firm	36	35
Associated Medicaid Clients	85	89
Family Medical/Pregnant Women	12	10
Children's Medical and SCHIP	40	48
New Adult	33	31
Persons with Disabilities	0	0
Other Coverage	0	0
Monthly Medical and MH Expenditures - All Funds	\$25,605	\$25,440
General Fund-Federal	\$19,119	\$18,708
General Fund-State and Other Sources	\$6,486	\$6,732

Non-client individuals with dependents with Medicaid coverage

	January 2021	April 2021
Number of Employed Non-Clients	26	26
Number Employed 0-91 Days with Firm	0	0
Number Employed 92-365 Days with Firm	3	2
Number Employed 366+ Days with Firm	23	24
Associated Medicaid Clients	42	48
Family Medical/Pregnant Women	0	1
Children's Medical and SCHIP	40	44
New Adult	2	3
Persons with Disabilities	0	0
Other Coverage	0	0
Monthly Medical and MH Expenditures - All Funds	\$8,132	\$9,691
General Fund-Federal	\$4,585	\$5,556
General Fund-State and Other Sources	\$3,547	\$4,135

TOTAL

	January 2021	April 2021
Number of Employed Clients/Non-Clients	75	73
Number Employed 0-91 Days with Firm	1	1
Number Employed 92-365 Days with Firm	15	13
Number Employed 366+ Days with Firm	59	59
Associated Medicaid Clients	127	137
Family Medical/Pregnant Women	12	11
Children's Medical and SCHIP	80	92
New Adult	35	34
Persons with Disabilities	0	0
Other Coverage	0	0
Monthly Medical and MH Expenditures - All Funds	\$33,737	\$35,131
General Fund-Federal	\$23,704	\$24,265
General Fund-State and Other Sources	\$10,033	\$10,867

DATA SOURCES: This report is based on the analysis of Automated Client Eligibility System (ACES) employer name data linked to ProviderOne eligibility data. ACES employer name information does not permit the identification of separately owned franchises operating under the same business name. The employer name information used in this report is self-reported; it is not a required element of the application for public assistance and is not independently verified by DSHS.

334. STERLING INTERNATIONAL

Clients and non-clients with dependents with Washington Apple Health coverage, by type of coverage

Associated Washington Apple Health (Medicaid) clients and estimated medical and mental health expenditures PREPARED BY: DSHS Research and Data Analysis Division, October 2021

Employed Medicaid clients and their Medicaid-covered dependents

	January 2021	April 2021
Number of Employed Clients	41	44
Number Employed 0-91 Days with Firm	2	1
Number Employed 92-365 Days with Firm	16	13
Number Employed 366+ Days with Firm	23	30
Associated Medicaid Clients	132	140
Family Medical/Pregnant Women	16	17
Children's Medical and SCHIP	70	75
New Adult	46	48
Persons with Disabilities	0	0
Other Coverage	0	0
Monthly Medical and MH Expenditures - All Funds	\$38,018	\$40,160
General Fund-Federal	\$27,813	\$29,268
General Fund-State and Other Sources	\$10,204	\$10,893

Non-client individuals with dependents with Medicaid coverage

	January 2021	April 2021
Number of Employed Non-Clients	30	33
Number Employed 0-91 Days with Firm	0	0
Number Employed 92-365 Days with Firm	2	1
Number Employed 366+ Days with Firm	28	32
Associated Medicaid Clients	50	52
Family Medical/Pregnant Women	1	0
Children's Medical and SCHIP	43	43
New Adult	6	9
Persons with Disabilities	0	0
Other Coverage	0	0
Monthly Medical and MH Expenditures - All Funds	\$10,750	\$11,525
General Fund-Federal	\$6,688	\$7,650
General Fund-State and Other Sources	\$4,062	\$3,875

TOTAL

	January 2021	April 2021
Number of Employed Clients/Non-Clients	71	77
Number Employed 0-91 Days with Firm	2	1
Number Employed 92-365 Days with Firm	18	14
Number Employed 366+ Days with Firm	51	62
Associated Medicaid Clients	182	192
Family Medical/Pregnant Women	17	17
Children's Medical and SCHIP	113	118
New Adult	52	57
Persons with Disabilities	0	0
Other Coverage	0	0
Monthly Medical and MH Expenditures - All Funds	\$48,767	\$51,685
General Fund-Federal	\$34,501	\$36,917
General Fund-State and Other Sources	\$14,266	\$14,768

DATA SOURCES: This report is based on the analysis of Automated Client Eligibility System (ACES) employer name data linked to ProviderOne eligibility data. ACES employer name information does not permit the identification of separately owned franchises operating under the same business name. The employer name information used in this report is self-reported; it is not a required element of the application for public assistance and is not independently verified by DSHS.

337. BANNER BANK

Clients and non-clients with dependents with Washington Apple Health coverage, by type of coverage

Associated Washington Apple Health (Medicaid) clients and estimated medical and mental health expenditures PREPARED BY: DSHS Research and Data Analysis Division, October 2021

Employed Medicaid clients and their Medicaid-covered dependents

	January 2021	April 2021
Number of Employed Clients	29	30
Number Employed 0-91 Days with Firm	2	0
Number Employed 92-365 Days with Firm	4	6
Number Employed 366+ Days with Firm	23	24
Associated Medicaid Clients	69	81
Family Medical/Pregnant Women	12	11
Children's Medical and SCHIP	39	48
New Adult	18	22
Persons with Disabilities	0	0
Other Coverage	0	0
Monthly Medical and MH Expenditures - All Funds	\$19,439	\$22,276
General Fund-Federal	\$13,165	\$15,349
General Fund-State and Other Sources	\$6,274	\$6,927

Non-client individuals with dependents with Medicaid coverage

	January 2021	April 2021
Number of Employed Non-Clients	44	44
Number Employed 0-91 Days with Firm	0	0
Number Employed 92-365 Days with Firm	0	0
Number Employed 366+ Days with Firm	44	44
Associated Medicaid Clients	75	76
Family Medical/Pregnant Women	0	0
Children's Medical and SCHIP	73	73
New Adult	2	3
Persons with Disabilities	0	0
Other Coverage	0	0
Monthly Medical and MH Expenditures - All Funds	\$14,251	\$14,649
General Fund-Federal	\$8,084	\$8,475
General Fund-State and Other Sources	\$6,166	\$6,174

TOTAL

	January 2021	April 2021
Number of Employed Clients/Non-Clients	73	74
Number Employed 0-91 Days with Firm	2	0
Number Employed 92-365 Days with Firm	4	6
Number Employed 366+ Days with Firm	67	68
Associated Medicaid Clients	144	157
Family Medical/Pregnant Women	12	11
Children's Medical and SCHIP	112	121
New Adult	20	25
Persons with Disabilities	0	0
Other Coverage	0	0
Monthly Medical and MH Expenditures - All Funds	\$33,689	\$36,925
General Fund-Federal	\$21,249	\$23,824
General Fund-State and Other Sources	\$12,440	\$13,101

DATA SOURCES: This report is based on the analysis of Automated Client Eligibility System (ACES) employer name data linked to ProviderOne eligibility data. ACES employer name information does not permit the identification of separately owned franchises operating under the same business name. The employer name information used in this report is self-reported; it is not a required element of the application for public assistance and is not independently verified by DSHS.

337. EAN HOLDINGS LLC

Clients and non-clients with dependents with Washington Apple Health coverage, by type of coverage

Associated Washington Apple Health (Medicaid) clients and estimated medical and mental health expenditures PREPARED BY: DSHS Research and Data Analysis Division, October 2021

Employed Medicaid clients and their Medicaid-covered dependents

	January 2021	April 2021
Number of Employed Clients	52	54
Number Employed 0-91 Days with Firm	1	0
Number Employed 92-365 Days with Firm	19	16
Number Employed 366+ Days with Firm	32	38
Associated Medicaid Clients	140	154
Family Medical/Pregnant Women	14	15
Children's Medical and SCHIP	74	82
New Adult	51	56
Persons with Disabilities	1	1
Other Coverage	0	0
Monthly Medical and MH Expenditures - All Funds	\$40,637	\$44,530
General Fund-Federal	\$30,080	\$32,984
General Fund-State and Other Sources	\$10,557	\$11,546

Non-client individuals with dependents with Medicaid coverage

	January 2021	April 2021
Number of Employed Non-Clients	22	19
Number Employed 0-91 Days with Firm	0	0
Number Employed 92-365 Days with Firm	4	3
Number Employed 366+ Days with Firm	18	16
Associated Medicaid Clients	35	31
Family Medical/Pregnant Women	0	0
Children's Medical and SCHIP	32	28
New Adult	2	2
Persons with Disabilities	0	0
Other Coverage	1	1
Monthly Medical and MH Expenditures - All Funds	\$6,918	\$6,177
General Fund-Federal	\$3,752	\$3,409
General Fund-State and Other Sources	\$3,166	\$2,768

TOTAL

	January 2021	April 2021
Number of Employed Clients/Non-Clients	74	73
Number Employed 0-91 Days with Firm	1	0
Number Employed 92-365 Days with Firm	23	19
Number Employed 366+ Days with Firm	50	54
Associated Medicaid Clients	175	185
Family Medical/Pregnant Women	14	15
Children's Medical and SCHIP	106	110
New Adult	53	58
Persons with Disabilities	1	1
Other Coverage	1	1
Monthly Medical and MH Expenditures - All Funds	\$47,555	\$50,707
General Fund-Federal	\$33,832	\$36,393
General Fund-State and Other Sources	\$13,723	\$14,315

DATA SOURCES: This report is based on the analysis of Automated Client Eligibility System (ACES) employer name data linked to ProviderOne eligibility data. ACES employer name information does not permit the identification of separately owned franchises operating under the same business name. The employer name information used in this report is self-reported; it is not a required element of the application for public assistance and is not independently verified by DSHS.

337. NORTHERN FRUIT

Clients and non-clients with dependents with Washington Apple Health coverage, by type of coverage

Associated Washington Apple Health (Medicaid) clients and estimated medical and mental health expenditures PREPARED BY: DSHS Research and Data Analysis Division, October 2021

Employed Medicaid clients and their Medicaid-covered dependents

	January 2021	April 2021
Number of Employed Clients	16	15
Number Employed 0-91 Days with Firm	0	0
Number Employed 92-365 Days with Firm	3	1
Number Employed 366+ Days with Firm	13	14
Associated Medicaid Clients	32	29
Family Medical/Pregnant Women	0	0
Children's Medical and SCHIP	16	13
New Adult	16	16
Persons with Disabilities	0	0
Other Coverage	0	0
Monthly Medical and MH Expenditures - All Funds	\$9,337	\$8,783
General Fund-Federal	\$7,731	\$7,454
General Fund-State and Other Sources	\$1,606	\$1,329

Non-client individuals with dependents with Medicaid coverage

	January 2021	April 2021
Number of Employed Non-Clients	57	59
Number Employed 0-91 Days with Firm	0	1
Number Employed 92-365 Days with Firm	6	5
Number Employed 366+ Days with Firm	51	53
Associated Medicaid Clients	106	102
Family Medical/Pregnant Women	0	0
Children's Medical and SCHIP	100	96
New Adult	6	6
Persons with Disabilities	0	0
Other Coverage	0	0
Monthly Medical and MH Expenditures - All Funds	\$20,604	\$19,912
General Fund-Federal	\$11,830	\$11,512
General Fund-State and Other Sources	\$8,774	\$8,400

TOTAL

	January 2021	April 2021
Number of Employed Clients/Non-Clients	73	74
Number Employed 0-91 Days with Firm	0	1
Number Employed 92-365 Days with Firm	9	6
Number Employed 366+ Days with Firm	64	67
Associated Medicaid Clients	138	131
Family Medical/Pregnant Women	0	0
Children's Medical and SCHIP	116	109
New Adult	22	22
Persons with Disabilities	0	0
Other Coverage	0	0
Monthly Medical and MH Expenditures - All Funds	\$29,942	\$28,695
General Fund-Federal	\$19,561	\$18,966
General Fund-State and Other Sources	\$10,381	\$9,729

DATA SOURCES: This report is based on the analysis of Automated Client Eligibility System (ACES) employer name data linked to ProviderOne eligibility data. ACES employer name information does not permit the identification of separately owned franchises operating under the same business name. The employer name information used in this report is self-reported; it is not a required element of the application for public assistance and is not independently verified by DSHS.

340. CENTRAL VALLEY SCHOOL DISTRICT

Clients and non-clients with dependents with Washington Apple Health coverage, by type of coverage

Associated Washington Apple Health (Medicaid) clients and estimated medical and mental health expenditures PREPARED BY: DSHS Research and Data Analysis Division, October 2021

Employed Medicaid clients and their Medicaid-covered dependents

	January 2021	April 2021
Number of Employed Clients	49	52
Number Employed 0-91 Days with Firm	2	1
Number Employed 92-365 Days with Firm	8	6
Number Employed 366+ Days with Firm	39	45
Associated Medicaid Clients	115	106
Family Medical/Pregnant Women	10	7
Children's Medical and SCHIP	64	55
New Adult	40	43
Persons with Disabilities	1	1
Other Coverage	0	0
Monthly Medical and MH Expenditures - All Funds	\$32,166	\$30,436
General Fund-Federal	\$23,739	\$23,448
General Fund-State and Other Sources	\$8,427	\$6,988

Non-client individuals with dependents with Medicaid coverage

	January 2021	April 2021
Number of Employed Non-Clients	22	23
Number Employed 0-91 Days with Firm	0	0
Number Employed 92-365 Days with Firm	0	1
Number Employed 366+ Days with Firm	22	22
Associated Medicaid Clients	40	38
Family Medical/Pregnant Women	0	0
Children's Medical and SCHIP	34	32
New Adult	6	6
Persons with Disabilities	0	0
Other Coverage	0	0
Monthly Medical and MH Expenditures - All Funds	\$8,656	\$8,286
General Fund-Federal	\$5,778	\$5,594
General Fund-State and Other Sources	\$2,878	\$2,693

TOTAL

	January 2021	April 2021
Number of Employed Clients/Non-Clients	71	75
Number Employed 0-91 Days with Firm	2	1
Number Employed 92-365 Days with Firm	8	7
Number Employed 366+ Days with Firm	61	67
Associated Medicaid Clients	155	144
Family Medical/Pregnant Women	10	7
Children's Medical and SCHIP	98	87
New Adult	46	49
Persons with Disabilities	1	1
Other Coverage	0	0
Monthly Medical and MH Expenditures - All Funds	\$40,822	\$38,722
General Fund-Federal	\$29,518	\$29,042
General Fund-State and Other Sources	\$11,305	\$9,681

DATA SOURCES: This report is based on the analysis of Automated Client Eligibility System (ACES) employer name data linked to ProviderOne eligibility data. ACES employer name information does not permit the identification of separately owned franchises operating under the same business name. The employer name information used in this report is self-reported; it is not a required element of the application for public assistance and is not independently verified by DSHS.

340. SACRED HEART MEDICAL CENTER

Clients and non-clients with dependents with Washington Apple Health coverage, by type of coverage

Associated Washington Apple Health (Medicaid) clients and estimated medical and mental health expenditures PREPARED BY: DSHS Research and Data Analysis Division, October 2021

Employed Medicaid clients and their Medicaid-covered dependents

	January 2021	April 2021
Number of Employed Clients	34	35
Number Employed 0-91 Days with Firm	2	1
Number Employed 92-365 Days with Firm	7	5
Number Employed 366+ Days with Firm	25	29
Associated Medicaid Clients	90	91
Family Medical/Pregnant Women	10	9
Children's Medical and SCHIP	48	48
New Adult	32	34
Persons with Disabilities	0	0
Other Coverage	0	0
Monthly Medical and MH Expenditures - All Funds	\$25,839	\$26,219
General Fund-Federal	\$19,099	\$19,617
General Fund-State and Other Sources	\$6,740	\$6,602

Non-client individuals with dependents with Medicaid coverage

	January 2021	April 2021
Number of Employed Non-Clients	37	40
Number Employed 0-91 Days with Firm	0	0
Number Employed 92-365 Days with Firm	0	0
Number Employed 366+ Days with Firm	37	40
Associated Medicaid Clients	85	89
Family Medical/Pregnant Women	1	1
Children's Medical and SCHIP	83	85
New Adult	1	2
Persons with Disabilities	0	1
Other Coverage	0	0
Monthly Medical and MH Expenditures - All Funds	\$16,121	\$17,616
General Fund-Federal	\$8,828	\$9,794
General Fund-State and Other Sources	\$7,293	\$7,821

TOTAL

	January 2021	April 2021
Number of Employed Clients/Non-Clients	71	75
Number Employed 0-91 Days with Firm	2	1
Number Employed 92-365 Days with Firm	7	5
Number Employed 366+ Days with Firm	62	69
Associated Medicaid Clients	175	180
Family Medical/Pregnant Women	11	10
Children's Medical and SCHIP	131	133
New Adult	33	36
Persons with Disabilities	0	1
Other Coverage	0	0
Monthly Medical and MH Expenditures - All Funds	\$41,960	\$43,835
General Fund-Federal	\$27,928	\$29,412
General Fund-State and Other Sources	\$14,032	\$14,423

DATA SOURCES: This report is based on the analysis of Automated Client Eligibility System (ACES) employer name data linked to ProviderOne eligibility data. ACES employer name information does not permit the identification of separately owned franchises operating under the same business name. The employer name information used in this report is self-reported; it is not a required element of the application for public assistance and is not independently verified by DSHS.

340. SERVICE ALTERNATIVES

Clients and non-clients with dependents with Washington Apple Health coverage, by type of coverage

Associated Washington Apple Health (Medicaid) clients and estimated medical and mental health expenditures PREPARED BY: DSHS Research and Data Analysis Division, October 2021

Employed Medicaid clients and their Medicaid-covered dependents

	January 2021	April 2021
Number of Employed Clients	42	39
Number Employed 0-91 Days with Firm	6	3
Number Employed 92-365 Days with Firm	7	5
Number Employed 366+ Days with Firm	29	31
Associated Medicaid Clients	97	85
Family Medical/Pregnant Women	6	5
Children's Medical and SCHIP	48	39
New Adult	40	37
Persons with Disabilities	3	4
Other Coverage	0	0
Monthly Medical and MH Expenditures - All Funds	\$29,533	\$26,980
General Fund-Federal	\$22,423	\$20,572
General Fund-State and Other Sources	\$7,110	\$6,408

Non-client individuals with dependents with Medicaid coverage

	January 2021	April 2021
Number of Employed Non-Clients	34	31
Number Employed 0-91 Days with Firm	0	0
Number Employed 92-365 Days with Firm	1	0
Number Employed 366+ Days with Firm	33	31
Associated Medicaid Clients	63	61
Family Medical/Pregnant Women	2	2
Children's Medical and SCHIP	59	57
New Adult	2	2
Persons with Disabilities	0	0
Other Coverage	0	0
Monthly Medical and MH Expenditures - All Funds	\$12,522	\$12,152
General Fund-Federal	\$6,973	\$6,788
General Fund-State and Other Sources	\$5,549	\$5,364

TOTAL

	January 2021	April 2021
Number of Employed Clients/Non-Clients	76	70
Number Employed 0-91 Days with Firm	6	3
Number Employed 92-365 Days with Firm	8	5
Number Employed 366+ Days with Firm	62	62
Associated Medicaid Clients	160	146
Family Medical/Pregnant Women	8	7
Children's Medical and SCHIP	107	96
New Adult	42	39
Persons with Disabilities	3	4
Other Coverage	0	0
Monthly Medical and MH Expenditures - All Funds	\$42,054	\$39,132
General Fund-Federal	\$29,396	\$27,360
General Fund-State and Other Sources	\$12,659	\$11,772

DATA SOURCES: This report is based on the analysis of Automated Client Eligibility System (ACES) employer name data linked to ProviderOne eligibility data. ACES employer name information does not permit the identification of separately owned franchises operating under the same business name. The employer name information used in this report is self-reported; it is not a required element of the application for public assistance and is not independently verified by DSHS.

343. BIG FOOT JAVA

Clients and non-clients with dependents with Washington Apple Health coverage, by type of coverage

Associated Washington Apple Health (Medicaid) clients and estimated medical and mental health expenditures PREPARED BY: DSHS Research and Data Analysis Division, October 2021

Employed Medicaid clients and their Medicaid-covered dependents

	January 2021	April 2021
Number of Employed Clients	51	56
Number Employed 0-91 Days with Firm	2	2
Number Employed 92-365 Days with Firm	11	15
Number Employed 366+ Days with Firm	38	39
Associated Medicaid Clients	95	109
Family Medical/Pregnant Women	11	12
Children's Medical and SCHIP	47	56
New Adult	37	41
Persons with Disabilities	0	0
Other Coverage	0	0
Monthly Medical and MH Expenditures - All Funds	\$28,257	\$31,937
General Fund-Federal	\$21,211	\$23,816
General Fund-State and Other Sources	\$7,047	\$8,121

Non-client individuals with dependents with Medicaid coverage

	January 2021	April 2021
Number of Employed Non-Clients	19	19
Number Employed 0-91 Days with Firm	0	0
Number Employed 92-365 Days with Firm	4	2
Number Employed 366+ Days with Firm	15	17
Associated Medicaid Clients	25	25
Family Medical/Pregnant Women	0	0
Children's Medical and SCHIP	25	25
New Adult	0	0
Persons with Disabilities	0	0
Other Coverage	0	0
Monthly Medical and MH Expenditures - All Funds	\$4,613	\$4,609
General Fund-Federal	\$2,416	\$2,469
General Fund-State and Other Sources	\$2,197	\$2,140

TOTAL

	January 2021	April 2021
Number of Employed Clients/Non-Clients	70	75
Number Employed 0-91 Days with Firm	2	2
Number Employed 92-365 Days with Firm	15	17
Number Employed 366+ Days with Firm	53	56
Associated Medicaid Clients	120	134
Family Medical/Pregnant Women	11	12
Children's Medical and SCHIP	72	81
New Adult	37	41
Persons with Disabilities	0	0
Other Coverage	0	0
Monthly Medical and MH Expenditures - All Funds	\$32,870	\$36,546
General Fund-Federal	\$23,627	\$26,285
General Fund-State and Other Sources	\$9,243	\$10,261

DATA SOURCES: This report is based on the analysis of Automated Client Eligibility System (ACES) employer name data linked to ProviderOne eligibility data. ACES employer name information does not permit the identification of separately owned franchises operating under the same business name. The employer name information used in this report is self-reported; it is not a required element of the application for public assistance and is not independently verified by DSHS.

343. CLOVER PARK SCHOOL DISTRICT

Clients and non-clients with dependents with Washington Apple Health coverage, by type of coverage

Associated Washington Apple Health (Medicaid) clients and estimated medical and mental health expenditures PREPARED BY: DSHS Research and Data Analysis Division, October 2021

Employed Medicaid clients and their Medicaid-covered dependents

	January 2021	April 2021
Number of Employed Clients	41	41
Number Employed 0-91 Days with Firm	0	2
Number Employed 92-365 Days with Firm	1	2
Number Employed 366+ Days with Firm	40	37
Associated Medicaid Clients	89	97
Family Medical/Pregnant Women	4	7
Children's Medical and SCHIP	47	52
New Adult	38	38
Persons with Disabilities	0	0
Other Coverage	0	0
Monthly Medical and MH Expenditures - All Funds	\$25,524	\$27,711
General Fund-Federal	\$20,035	\$21,129
General Fund-State and Other Sources	\$5,488	\$6,582


Non-client individuals with dependents with Medicaid coverage

	January 2021	April 2021
Number of Employed Non-Clients	31	32
Number Employed 0-91 Days with Firm	0	0
Number Employed 92-365 Days with Firm	0	1
Number Employed 366+ Days with Firm	31	31
Associated Medicaid Clients	49	50
Family Medical/Pregnant Women	0	0
Children's Medical and SCHIP	47	48
New Adult	2	2
Persons with Disabilities	0	0
Other Coverage	0	0
Monthly Medical and MH Expenditures - All Funds	\$9,469	\$9,652
General Fund-Federal	\$5,337	\$5,456
General Fund-State and Other Sources	\$4,132	\$4,196

TOTAL

	January 2021	April 2021
Number of Employed Clients/Non-Clients	72	73
Number Employed 0-91 Days with Firm	0	2
Number Employed 92-365 Days with Firm	1	3
Number Employed 366+ Days with Firm	71	68
Associated Medicaid Clients	138	147
Family Medical/Pregnant Women	4	7
Children's Medical and SCHIP	94	100
New Adult	40	40
Persons with Disabilities	0	0
Other Coverage	0	0
Monthly Medical and MH Expenditures - All Funds	\$34,993	\$37,363
General Fund-Federal	\$25,372	\$26,585
General Fund-State and Other Sources	\$9,621	\$10,778

DATA SOURCES: This report is based on the analysis of Automated Client Eligibility System (ACES) employer name data linked to ProviderOne eligibility data. ACES employer name information does not permit the identification of separately owned franchises operating under the same business name. The employer name information used in this report is self-reported; it is not a required element of the application for public assistance and is not independently verified by DSHS.



343. ROCK SOLID RESTAURANTS

Clients and non-clients with dependents with Washington Apple Health coverage, by type of coverage Associated Washington Apple Health (Medicaid) clients and estimated medical and mental health expenditures PREPARED BY: DSHS Research and Data Analysis Division, October 2021

Employed Medicaid clients and their Medicaid-covered dependents

	January 2021	April 2021
Number of Employed Clients	53	62
Number Employed 0-91 Days with Firm	0	5
Number Employed 92-365 Days with Firm	17	22
Number Employed 366+ Days with Firm	36	35
Associated Medicaid Clients	83	101
Family Medical/Pregnant Women	6	10
Children's Medical and SCHIP	33	43
New Adult	33	36
Persons with Disabilities	11	12
Other Coverage	0	0
Monthly Medical and MH Expenditures - All Funds	\$29,794	\$35,251
General Fund-Federal	\$21,213	\$24,516
General Fund-State and Other Sources	\$8,581	\$10,735

Non-client individuals with dependents with Medicaid coverage

	January 2021	April 2021
Number of Employed Non-Clients	14	16
Number Employed 0-91 Days with Firm	0	0
Number Employed 92-365 Days with Firm	6	5
Number Employed 366+ Days with Firm	8	11
Associated Medicaid Clients	29	32
Family Medical/Pregnant Women	0	0
Children's Medical and SCHIP	26	29
New Adult	3	3
Persons with Disabilities	0	0
Other Coverage	0	0
Monthly Medical and MH Expenditures - All Funds	\$5,956	\$6,511
General Fund-Federal	\$3,497	\$3,774
General Fund-State and Other Sources	\$2,460	\$2,737

TOTAL

	January 2021	April 2021
Number of Employed Clients/Non-Clients	67	78
Number Employed 0-91 Days with Firm	0	5
Number Employed 92-365 Days with Firm	23	27
Number Employed 366+ Days with Firm	44	46
Associated Medicaid Clients	112	133
Family Medical/Pregnant Women	6	10
Children's Medical and SCHIP	59	72
New Adult	36	39
Persons with Disabilities	11	12
Other Coverage	0	0
Monthly Medical and MH Expenditures - All Funds	\$35,750	\$41,762
General Fund-Federal	\$24,710	\$28,290
General Fund-State and Other Sources	\$11,041	\$13,472

DATA SOURCES: This report is based on the analysis of Automated Client Eligibility System (ACES) employer name data linked to ProviderOne eligibility data. ACES employer name information does not permit the identification of separately owned franchises operating under the same business name. The employer name information used in this report is self-reported; it is not a required element of the application for public assistance and is not independently verified by DSHS.

346. BELLEVUE COLLEGE

Clients and non-clients with dependents with Washington Apple Health coverage, by type of coverage

Associated Washington Apple Health (Medicaid) clients and estimated medical and mental health expenditures PREPARED BY: DSHS Research and Data Analysis Division, October 2021

Employed Medicaid clients and their Medicaid-covered dependents

	January 2021	April 2021
Number of Employed Clients	62	60
Number Employed 0-91 Days with Firm	1	3
Number Employed 92-365 Days with Firm	4	5
Number Employed 366+ Days with Firm	57	52
Associated Medicaid Clients	93	94
Family Medical/Pregnant Women	9	10
Children's Medical and SCHIP	33	35
New Adult	46	44
Persons with Disabilities	5	5
Other Coverage	0	0
Monthly Medical and MH Expenditures - All Funds	\$30,770	\$30,763
General Fund-Federal	\$24,189	\$23,803
General Fund-State and Other Sources	\$6,580	\$6,960

Non-client individuals with dependents with Medicaid coverage

	January 2021	April 2021
Number of Employed Non-Clients	11	11
Number Employed 0-91 Days with Firm	0	0
Number Employed 92-365 Days with Firm	0	0
Number Employed 366+ Days with Firm	11	11
Associated Medicaid Clients	12	12
Family Medical/Pregnant Women	0	0
Children's Medical and SCHIP	12	12
New Adult	0	0
Persons with Disabilities	0	0
Other Coverage	0	0
Monthly Medical and MH Expenditures - All Funds	\$2,210	\$2,210
General Fund-Federal	\$1,215	\$1,215
General Fund-State and Other Sources	\$995	\$995

TOTAL

	January 2021	April 2021
Number of Employed Clients/Non-Clients	73	71
Number Employed 0-91 Days with Firm	1	3
Number Employed 92-365 Days with Firm	4	5
Number Employed 366+ Days with Firm	68	63
Associated Medicaid Clients	105	106
Family Medical/Pregnant Women	9	10
Children's Medical and SCHIP	45	47
New Adult	46	44
Persons with Disabilities	5	5
Other Coverage	0	0
Monthly Medical and MH Expenditures - All Funds	\$32,980	\$32,973
General Fund-Federal	\$25,404	\$25,018
General Fund-State and Other Sources	\$7,576	\$7,955

DATA SOURCES: This report is based on the analysis of Automated Client Eligibility System (ACES) employer name data linked to ProviderOne eligibility data. ACES employer name information does not permit the identification of separately owned franchises operating under the same business name. The employer name information used in this report is self-reported; it is not a required element of the application for public assistance and is not independently verified by DSHS.

346. DESC

Clients and non-clients with dependents with Washington Apple Health coverage, by type of coverage

Associated Washington Apple Health (Medicaid) clients and estimated medical and mental health expenditures PREPARED BY: DSHS Research and Data Analysis Division, October 2021

Employed Medicaid clients and their Medicaid-covered dependents

	January 2021	April 2021
Number of Employed Clients	44	53
Number Employed 0-91 Days with Firm	1	6
Number Employed 92-365 Days with Firm	7	7
Number Employed 366+ Days with Firm	36	40
Associated Medicaid Clients	95	103
Family Medical/Pregnant Women	5	9
Children's Medical and SCHIP	49	51
New Adult	38	40
Persons with Disabilities	2	2
Other Coverage	1	1
Monthly Medical and MH Expenditures - All Funds	\$28,073	\$30,925
General Fund-Federal	\$21,249	\$23,058
General Fund-State and Other Sources	\$6,824	\$7,867

Non-client individuals with dependents with Medicaid coverage

	January 2021	April 2021
Number of Employed Non-Clients	22	25
Number Employed 0-91 Days with Firm	0	0
Number Employed 92-365 Days with Firm	0	1
Number Employed 366+ Days with Firm	22	24
Associated Medicaid Clients	40	45
Family Medical/Pregnant Women	0	0
Children's Medical and SCHIP	36	41
New Adult	4	4
Persons with Disabilities	0	0
Other Coverage	0	0
Monthly Medical and MH Expenditures - All Funds	\$8,228	\$9,150
General Fund-Federal	\$5,182	\$5,670
General Fund-State and Other Sources	\$3,047	\$3,480

TOTAL

	January 2021	April 2021
Number of Employed Clients/Non-Clients	66	78
Number Employed 0-91 Days with Firm	1	6
Number Employed 92-365 Days with Firm	7	8
Number Employed 366+ Days with Firm	58	64
Associated Medicaid Clients	135	148
Family Medical/Pregnant Women	5	9
Children's Medical and SCHIP	85	92
New Adult	42	44
Persons with Disabilities	2	2
Other Coverage	1	1
Monthly Medical and MH Expenditures - All Funds	\$36,301	\$40,075
General Fund-Federal	\$26,431	\$28,728
General Fund-State and Other Sources	\$9,870	\$11,347

DATA SOURCES: This report is based on the analysis of Automated Client Eligibility System (ACES) employer name data linked to ProviderOne eligibility data. ACES employer name information does not permit the identification of separately owned franchises operating under the same business name. The employer name information used in this report is self-reported; it is not a required element of the application for public assistance and is not independently verified by DSHS.

346. DICK'S SPORTING GOODS

Clients and non-clients with dependents with Washington Apple Health coverage, by type of coverage Associated Washington Apple Health (Medicaid) clients and estimated medical and mental health expenditures PREPARED BY: DSHS Research and Data Analysis Division, October 2021

Employed Medicaid clients and their Medicaid-covered dependents

	January 2021	April 2021
Number of Employed Clients	63	64
Number Employed 0-91 Days with Firm	9	1
Number Employed 92-365 Days with Firm	13	21
Number Employed 366+ Days with Firm	41	42
Associated Medicaid Clients	64	56
Family Medical/Pregnant Women	6	8
Children's Medical and SCHIP	18	15
New Adult	39	32
Persons with Disabilities	1	1
Other Coverage	0	0
Monthly Medical and MH Expenditures - All Funds	\$21,580	\$19,078
General Fund-Federal	\$18,282	\$15,664
General Fund-State and Other Sources	\$3,298	\$3,414

Non-client individuals with dependents with Medicaid coverage

	January 2021	April 2021
Number of Employed Non-Clients	8	9
Number Employed 0-91 Days with Firm	0	0
Number Employed 92-365 Days with Firm	1	1
Number Employed 366+ Days with Firm	7	8
Associated Medicaid Clients	12	13
Family Medical/Pregnant Women	0	0
Children's Medical and SCHIP	11	12
New Adult	1	1
Persons with Disabilities	0	0
Other Coverage	0	0
Monthly Medical and MH Expenditures - All Funds	\$2,432	\$2,617
General Fund-Federal	\$1,407	\$1,500
General Fund-State and Other Sources	\$1,024	\$1,117

TOTAL

	January 2021	April 2021
Number of Employed Clients/Non-Clients	71	73
Number Employed 0-91 Days with Firm	9	1
Number Employed 92-365 Days with Firm	14	22
Number Employed 366+ Days with Firm	48	50
Associated Medicaid Clients	76	69
Family Medical/Pregnant Women	6	8
Children's Medical and SCHIP	29	27
New Adult	40	33
Persons with Disabilities	1	1
Other Coverage	0	0
Monthly Medical and MH Expenditures - All Funds	\$24,012	\$21,695
General Fund-Federal	\$19,689	\$17,164
General Fund-State and Other Sources	\$4,322	\$4,531

DATA SOURCES: This report is based on the analysis of Automated Client Eligibility System (ACES) employer name data linked to ProviderOne eligibility data. ACES employer name information does not permit the identification of separately owned franchises operating under the same business name. The employer name information used in this report is self-reported; it is not a required element of the application for public assistance and is not independently verified by DSHS.

346. ENVIRONMENT CONTROL

Clients and non-clients with dependents with Washington Apple Health coverage, by type of coverage Associated Washington Apple Health (Medicaid) clients and estimated medical and mental health expenditures PREPARED BY: DSHS Research and Data Analysis Division, October 2021

Employed Medicaid clients and their Medicaid-covered dependents

	January 2021	April 2021
Number of Employed Clients	58	62
Number Employed 0-91 Days with Firm	4	6
Number Employed 92-365 Days with Firm	7	8
Number Employed 366+ Days with Firm	47	48
Associated Medicaid Clients	86	83
Family Medical/Pregnant Women	7	10
Children's Medical and SCHIP	28	22
New Adult	49	49
Persons with Disabilities	2	2
Other Coverage	0	0
Monthly Medical and MH Expenditures - All Funds	\$28,891	\$29,045
General Fund-Federal	\$23,769	\$23,846
General Fund-State and Other Sources	\$5,123	\$5,200

Non-client individuals with dependents with Medicaid coverage

	January 2021	April 2021
Number of Employed Non-Clients	12	12
Number Employed 0-91 Days with Firm	0	0
Number Employed 92-365 Days with Firm	0	0
Number Employed 366+ Days with Firm	12	12
Associated Medicaid Clients	19	19
Family Medical/Pregnant Women	0	0
Children's Medical and SCHIP	18	17
New Adult	1	2
Persons with Disabilities	0	0
Other Coverage	0	0
Monthly Medical and MH Expenditures - All Funds	\$3,633	\$3,847
General Fund-Federal	\$1,924	\$2,222
General Fund-State and Other Sources	\$1,710	\$1,625

TOTAL

	January 2021	April 2021
Number of Employed Clients/Non-Clients	70	74
Number Employed 0-91 Days with Firm	4	6
Number Employed 92-365 Days with Firm	7	8
Number Employed 366+ Days with Firm	59	60
Associated Medicaid Clients	105	102
Family Medical/Pregnant Women	7	10
Children's Medical and SCHIP	46	39
New Adult	50	51
Persons with Disabilities	2	2
Other Coverage	0	0
Monthly Medical and MH Expenditures - All Funds	\$32,524	\$32,893
General Fund-Federal	\$25,692	\$26,068
General Fund-State and Other Sources	\$6,832	\$6,825

DATA SOURCES: This report is based on the analysis of Automated Client Eligibility System (ACES) employer name data linked to ProviderOne eligibility data. ACES employer name information does not permit the identification of separately owned franchises operating under the same business name. The employer name information used in this report is self-reported; it is not a required element of the application for public assistance and is not independently verified by DSHS.

350. GREEN RIVER COMMUNITY COLLEGE

Clients and non-clients with dependents with Washington Apple Health coverage, by type of coverage Associated Washington Apple Health (Medicaid) clients and estimated medical and mental health expenditures PREPARED BY: DSHS Research and Data Analysis Division, October 2021

Employed Medicaid clients and their Medicaid-covered dependents

	January 2021	April 2021
Number of Employed Clients	53	59
Number Employed 0-91 Days with Firm	2	4
Number Employed 92-365 Days with Firm	7	10
Number Employed 366+ Days with Firm	44	45
Associated Medicaid Clients	80	78
Family Medical/Pregnant Women	8	7
Children's Medical and SCHIP	30	24
New Adult	40	44
Persons with Disabilities	2	3
Other Coverage	0	0
Monthly Medical and MH Expenditures - All Funds	\$25,953	\$26,746
General Fund-Federal	\$20,633	\$21,795
General Fund-State and Other Sources	\$5,320	\$4,951

Non-client individuals with dependents with Medicaid coverage

	January 2021	April 2021
Number of Employed Non-Clients	16	15
Number Employed 0-91 Days with Firm	1	1
Number Employed 92-365 Days with Firm	1	1
Number Employed 366+ Days with Firm	14	13
Associated Medicaid Clients	33	30
Family Medical/Pregnant Women	0	0
Children's Medical and SCHIP	30	26
New Adult	2	3
Persons with Disabilities	1	1
Other Coverage	0	0
Monthly Medical and MH Expenditures - All Funds	\$7,057	\$6,722
General Fund-Federal	\$4,104	\$4,045
General Fund-State and Other Sources	\$2,954	\$2,677

TOTAL

	January 2021	April 2021
Number of Employed Clients/Non-Clients	69	74
Number Employed 0-91 Days with Firm	3	5
Number Employed 92-365 Days with Firm	8	11
Number Employed 366+ Days with Firm	58	58
Associated Medicaid Clients	113	108
Family Medical/Pregnant Women	8	7
Children's Medical and SCHIP	60	50
New Adult	42	47
Persons with Disabilities	3	4
Other Coverage	0	0
Monthly Medical and MH Expenditures - All Funds	\$33,011	\$33,469
General Fund-Federal	\$24,736	\$25,840
General Fund-State and Other Sources	\$8,274	\$7,629

DATA SOURCES: This report is based on the analysis of Automated Client Eligibility System (ACES) employer name data linked to ProviderOne eligibility data. ACES employer name information does not permit the identification of separately owned franchises operating under the same business name. The employer name information used in this report is self-reported; it is not a required element of the application for public assistance and is not independently verified by DSHS.

350. HEALTHCARE SERVICES GROUP

Clients and non-clients with dependents with Washington Apple Health coverage, by type of coverage

Associated Washington Apple Health (Medicaid) clients and estimated medical and mental health expenditures PREPARED BY: DSHS Research and Data Analysis Division, October 2021

Employed Medicaid clients and their Medicaid-covered dependents

	January 2021	April 2021
Number of Employed Clients	56	59
Number Employed 0-91 Days with Firm	2	5
Number Employed 92-365 Days with Firm	14	13
Number Employed 366+ Days with Firm	40	41
Associated Medicaid Clients	89	100
Family Medical/Pregnant Women	5	12
Children's Medical and SCHIP	35	41
New Adult	44	44
Persons with Disabilities	3	2
Other Coverage	2	1
Monthly Medical and MH Expenditures - All Funds	\$28,909	\$31,935
General Fund-Federal	\$22,755	\$24,329
General Fund-State and Other Sources	\$6,153	\$7,606

Non-client individuals with dependents with Medicaid coverage

	January 2021	April 2021
Number of Employed Non-Clients	13	15
Number Employed 0-91 Days with Firm	0	0
Number Employed 92-365 Days with Firm	2	4
Number Employed 366+ Days with Firm	11	11
Associated Medicaid Clients	21	26
Family Medical/Pregnant Women	0	0
Children's Medical and SCHIP	20	25
New Adult	1	1
Persons with Disabilities	0	0
Other Coverage	0	0
Monthly Medical and MH Expenditures - All Funds	\$4,093	\$5,017
General Fund-Federal	\$2,266	\$2,728
General Fund-State and Other Sources	\$1,828	\$2,290

TOTAL

	January 2021	April 2021
Number of Employed Clients/Non-Clients	69	74
Number Employed 0-91 Days with Firm	2	5
Number Employed 92-365 Days with Firm	16	17
Number Employed 366+ Days with Firm	51	52
Associated Medicaid Clients	110	126
Family Medical/Pregnant Women	5	12
Children's Medical and SCHIP	55	66
New Adult	45	45
Persons with Disabilities	3	2
Other Coverage	2	1
Monthly Medical and MH Expenditures - All Funds	\$33,002	\$36,952
General Fund-Federal	\$25,021	\$27,056
General Fund-State and Other Sources	\$7,981	\$9,896

DATA SOURCES: This report is based on the analysis of Automated Client Eligibility System (ACES) employer name data linked to ProviderOne eligibility data. ACES employer name information does not permit the identification of separately owned franchises operating under the same business name. The employer name information used in this report is self-reported; it is not a required element of the application for public assistance and is not independently verified by DSHS.

350. KIDS COUNTRY

Clients and non-clients with dependents with Washington Apple Health coverage, by type of coverage

Associated Washington Apple Health (Medicaid) clients and estimated medical and mental health expenditures PREPARED BY: DSHS Research and Data Analysis Division, October 2021

Employed Medicaid clients and their Medicaid-covered dependents

	January 2021	April 2021
Number of Employed Clients	50	47
Number Employed 0-91 Days with Firm	0	2
Number Employed 92-365 Days with Firm	6	5
Number Employed 366+ Days with Firm	44	40
Associated Medicaid Clients	104	108
Family Medical/Pregnant Women	12	12
Children's Medical and SCHIP	57	60
New Adult	34	35
Persons with Disabilities	0	0
Other Coverage	1	1
Monthly Medical and MH Expenditures - All Funds	\$29,448	\$30,399
General Fund-Federal	\$21,171	\$21,866
General Fund-State and Other Sources	\$8,277	\$8,534

Non-client individuals with dependents with Medicaid coverage

	January 2021	April 2021
Number of Employed Non-Clients	23	23
Number Employed 0-91 Days with Firm	0	0
Number Employed 92-365 Days with Firm	0	0
Number Employed 366+ Days with Firm	23	23
Associated Medicaid Clients	31	30
Family Medical/Pregnant Women	0	0
Children's Medical and SCHIP	31	30
New Adult	0	0
Persons with Disabilities	0	0
Other Coverage	0	0
Monthly Medical and MH Expenditures - All Funds	\$5,707	\$5,522
General Fund-Federal	\$3,183	\$3,091
General Fund-State and Other Sources	\$2,524	\$2,432

TOTAL

	January 2021	April 2021
Number of Employed Clients/Non-Clients	73	70
Number Employed 0-91 Days with Firm	0	2
Number Employed 92-365 Days with Firm	6	5
Number Employed 366+ Days with Firm	67	63
Associated Medicaid Clients	135	138
Family Medical/Pregnant Women	12	12
Children's Medical and SCHIP	88	90
New Adult	34	35
Persons with Disabilities	0	0
Other Coverage	1	1
Monthly Medical and MH Expenditures - All Funds	\$35,155	\$35,922
General Fund-Federal	\$24,354	\$24,956
General Fund-State and Other Sources	\$10,801	\$10,965

DATA SOURCES: This report is based on the analysis of Automated Client Eligibility System (ACES) employer name data linked to ProviderOne eligibility data. ACES employer name information does not permit the identification of separately owned franchises operating under the same business name. The employer name information used in this report is self-reported; it is not a required element of the application for public assistance and is not independently verified by DSHS.

353. AMERICAN BEHAVIORAL HEALTH SYSTEMS

Clients and non-clients with dependents with Washington Apple Health coverage, by type of coverage Associated Washington Apple Health (Medicaid) clients and estimated medical and mental health expenditures PREPARED BY: DSHS Research and Data Analysis Division, October 2021

Employed Medicaid clients and their Medicaid-covered dependents

	January 2021	April 2021
Number of Employed Clients	47	51
Number Employed 0-91 Days with Firm	2	2
Number Employed 92-365 Days with Firm	11	11
Number Employed 366+ Days with Firm	34	38
Associated Medicaid Clients	118	126
Family Medical/Pregnant Women	10	12
Children's Medical and SCHIP	61	66
New Adult	45	46
Persons with Disabilities	1	1
Other Coverage	1	1
Monthly Medical and MH Expenditures - All Funds	\$34,460	\$36,625
General Fund-Federal	\$25,783	\$27,056
General Fund-State and Other Sources	\$8,677	\$9,568

Non-client individuals with dependents with Medicaid coverage

	January 2021	April 2021
Number of Employed Non-Clients	22	22
Number Employed 0-91 Days with Firm	0	0
Number Employed 92-365 Days with Firm	0	0
Number Employed 366+ Days with Firm	22	22
Associated Medicaid Clients	41	42
Family Medical/Pregnant Women	2	2
Children's Medical and SCHIP	35	36
New Adult	4	4
Persons with Disabilities	0	0
Other Coverage	0	0
Monthly Medical and MH Expenditures - All Funds	\$8,887	\$9,070
General Fund-Federal	\$5,484	\$5,603
General Fund-State and Other Sources	\$3,404	\$3,468

TOTAL

	January 2021	April 2021
Number of Employed Clients/Non-Clients	69	73
Number Employed 0-91 Days with Firm	2	2
Number Employed 92-365 Days with Firm	11	11
Number Employed 366+ Days with Firm	56	60
Associated Medicaid Clients	159	168
Family Medical/Pregnant Women	12	14
Children's Medical and SCHIP	96	102
New Adult	49	50
Persons with Disabilities	1	1
Other Coverage	1	1
Monthly Medical and MH Expenditures - All Funds	\$43,347	\$45,695
General Fund-Federal	\$31,266	\$32,659
General Fund-State and Other Sources	\$12,081	\$13,036

DATA SOURCES: This report is based on the analysis of Automated Client Eligibility System (ACES) employer name data linked to ProviderOne eligibility data. ACES employer name information does not permit the identification of separately owned franchises operating under the same business name. The employer name information used in this report is self-reported; it is not a required element of the application for public assistance and is not independently verified by DSHS.

353. OBERTO SAUSAGE CO

Clients and non-clients with dependents with Washington Apple Health coverage, by type of coverage

Associated Washington Apple Health (Medicaid) clients and estimated medical and mental health expenditures PREPARED BY: DSHS Research and Data Analysis Division, October 2021

Employed Medicaid clients and their Medicaid-covered dependents

	January 2021	April 2021
Number of Employed Clients	32	32
Number Employed 0-91 Days with Firm	2	1
Number Employed 92-365 Days with Firm	10	12
Number Employed 366+ Days with Firm	20	19
Associated Medicaid Clients	95	79
Family Medical/Pregnant Women	13	11
Children's Medical and SCHIP	52	38
New Adult	28	26
Persons with Disabilities	0	1
Other Coverage	2	3
Monthly Medical and MH Expenditures - All Funds	\$26,855	\$23,658
General Fund-Federal	\$18,666	\$16,624
General Fund-State and Other Sources	\$8,189	\$7,034

Non-client individuals with dependents with Medicaid coverage

	January 2021	April 2021
Number of Employed Non-Clients	39	39
Number Employed 0-91 Days with Firm	0	1
Number Employed 92-365 Days with Firm	9	6
Number Employed 366+ Days with Firm	30	32
Associated Medicaid Clients	80	82
Family Medical/Pregnant Women	0	0
Children's Medical and SCHIP	76	78
New Adult	4	4
Persons with Disabilities	0	0
Other Coverage	0	0
Monthly Medical and MH Expenditures - All Funds	\$15,625	\$15,998
General Fund-Federal	\$8,825	\$8,957
General Fund-State and Other Sources	\$6,800	\$7,041

TOTAL

	January 2021	April 2021
Number of Employed Clients/Non-Clients	71	71
Number Employed 0-91 Days with Firm	2	2
Number Employed 92-365 Days with Firm	19	18
Number Employed 366+ Days with Firm	50	51
Associated Medicaid Clients	175	161
Family Medical/Pregnant Women	13	11
Children's Medical and SCHIP	128	116
New Adult	32	30
Persons with Disabilities	0	1
Other Coverage	2	3
Monthly Medical and MH Expenditures - All Funds	\$42,479	\$39,656
General Fund-Federal	\$27,491	\$25,581
General Fund-State and Other Sources	\$14,989	\$14,075

DATA SOURCES: This report is based on the analysis of Automated Client Eligibility System (ACES) employer name data linked to ProviderOne eligibility data. ACES employer name information does not permit the identification of separately owned franchises operating under the same business name. The employer name information used in this report is self-reported; it is not a required element of the application for public assistance and is not independently verified by DSHS.

353. THE ESSENTIAL BAKING CO

Clients and non-clients with dependents with Washington Apple Health coverage, by type of coverage

Associated Washington Apple Health (Medicaid) clients and estimated medical and mental health expenditures PREPARED BY: DSHS Research and Data Analysis Division, October 2021

Employed Medicaid clients and their Medicaid-covered dependents

	January 2021	April 2021
Number of Employed Clients	40	41
Number Employed 0-91 Days with Firm	1	2
Number Employed 92-365 Days with Firm	9	7
Number Employed 366+ Days with Firm	30	32
Associated Medicaid Clients	150	151
Family Medical/Pregnant Women	16	16
Children's Medical and SCHIP	94	92
New Adult	40	43
Persons with Disabilities	0	0
Other Coverage	0	0
Monthly Medical and MH Expenditures - All Funds	\$40,061	\$40,887
General Fund-Federal	\$27,687	\$28,674
General Fund-State and Other Sources	\$12,374	\$12,213

Non-client individuals with dependents with Medicaid coverage

	January 2021	April 2021
Number of Employed Non-Clients	31	30
Number Employed 0-91 Days with Firm	1	0
Number Employed 92-365 Days with Firm	0	1
Number Employed 366+ Days with Firm	30	29
Associated Medicaid Clients	62	60
Family Medical/Pregnant Women	0	0
Children's Medical and SCHIP	62	60
New Adult	0	0
Persons with Disabilities	0	0
Other Coverage	0	0
Monthly Medical and MH Expenditures - All Funds	\$11,426	\$11,056
General Fund-Federal	\$6,207	\$6,022
General Fund-State and Other Sources	\$5,219	\$5,034

TOTAL

	January 2021	April 2021
Number of Employed Clients/Non-Clients	71	71
Number Employed 0-91 Days with Firm	2	2
Number Employed 92-365 Days with Firm	9	8
Number Employed 366+ Days with Firm	60	61
Associated Medicaid Clients	212	211
Family Medical/Pregnant Women	16	16
Children's Medical and SCHIP	156	152
New Adult	40	43
Persons with Disabilities	0	0
Other Coverage	0	0
Monthly Medical and MH Expenditures - All Funds	\$51,486	\$51,943
General Fund-Federal	\$33,893	\$34,696
General Fund-State and Other Sources	\$17,593	\$17,247

DATA SOURCES: This report is based on the analysis of Automated Client Eligibility System (ACES) employer name data linked to ProviderOne eligibility data. ACES employer name information does not permit the identification of separately owned franchises operating under the same business name. The employer name information used in this report is self-reported; it is not a required element of the application for public assistance and is not independently verified by DSHS.

356. KERSHAW FRUIT & COLD STORAGE

Clients and non-clients with dependents with Washington Apple Health coverage, by type of coverage

Associated Washington Apple Health (Medicaid) clients and estimated medical and mental health expenditures PREPARED BY: DSHS Research and Data Analysis Division, October 2021

Employed Medicaid clients and their Medicaid-covered dependents

	January 2021	April 2021
Number of Employed Clients	15	18
Number Employed 0-91 Days with Firm	0	3
Number Employed 92-365 Days with Firm	4	5
Number Employed 366+ Days with Firm	11	10
Associated Medicaid Clients	35	30
Family Medical/Pregnant Women	2	3
Children's Medical and SCHIP	19	14
New Adult	14	13
Persons with Disabilities	0	0
Other Coverage	0	0
Monthly Medical and MH Expenditures - All Funds	\$9,891	\$8,989
General Fund-Federal	\$7,569	\$6,927
General Fund-State and Other Sources	\$2,322	\$2,062

Non-client individuals with dependents with Medicaid coverage

	January 2021	April 2021
Number of Employed Non-Clients	53	55
Number Employed 0-91 Days with Firm	0	2
Number Employed 92-365 Days with Firm	5	4
Number Employed 366+ Days with Firm	48	49
Associated Medicaid Clients	113	118
Family Medical/Pregnant Women	0	0
Children's Medical and SCHIP	108	112
New Adult	5	6
Persons with Disabilities	0	0
Other Coverage	0	0
Monthly Medical and MH Expenditures - All Funds	\$21,627	\$22,720
General Fund-Federal	\$11,544	\$12,226
General Fund-State and Other Sources	\$10,083	\$10,494

TOTAL

	January 2021	April 2021
Number of Employed Clients/Non-Clients	68	73
Number Employed 0-91 Days with Firm	0	5
Number Employed 92-365 Days with Firm	9	9
Number Employed 366+ Days with Firm	59	59
Associated Medicaid Clients	148	148
Family Medical/Pregnant Women	2	3
Children's Medical and SCHIP	127	126
New Adult	19	19
Persons with Disabilities	0	0
Other Coverage	0	0
Monthly Medical and MH Expenditures - All Funds	\$31,518	\$31,709
General Fund-Federal	\$19,114	\$19,153
General Fund-State and Other Sources	\$12,405	\$12,556

DATA SOURCES: This report is based on the analysis of Automated Client Eligibility System (ACES) employer name data linked to ProviderOne eligibility data. ACES employer name information does not permit the identification of separately owned franchises operating under the same business name. The employer name information used in this report is self-reported; it is not a required element of the application for public assistance and is not independently verified by DSHS.

356. SALLY'S BEAUTY SUPPLY

Clients and non-clients with dependents with Washington Apple Health coverage, by type of coverage

Associated Washington Apple Health (Medicaid) clients and estimated medical and mental health expenditures PREPARED BY: DSHS Research and Data Analysis Division, October 2021

Employed Medicaid clients and their Medicaid-covered dependents

	January 2021	April 2021
Number of Employed Clients	54	51
Number Employed 0-91 Days with Firm	2	0
Number Employed 92-365 Days with Firm	14	16
Number Employed 366+ Days with Firm	38	35
Associated Medicaid Clients	104	96
Family Medical/Pregnant Women	15	11
Children's Medical and SCHIP	54	45
New Adult	34	39
Persons with Disabilities	1	1
Other Coverage	0	0
Monthly Medical and MH Expenditures - All Funds	\$30,029	\$28,677
General Fund-Federal	\$21,550	\$21,803
General Fund-State and Other Sources	\$8,479	\$6,874

Non-client individuals with dependents with Medicaid coverage

	January 2021	April 2021
Number of Employed Non-Clients	19	17
Number Employed 0-91 Days with Firm	1	0
Number Employed 92-365 Days with Firm	0	1
Number Employed 366+ Days with Firm	18	16
Associated Medicaid Clients	21	18
Family Medical/Pregnant Women	0	0
Children's Medical and SCHIP	21	18
New Adult	0	0
Persons with Disabilities	0	0
Other Coverage	0	0
Monthly Medical and MH Expenditures - All Funds	\$3,870	\$3,319
General Fund-Federal	\$2,100	\$1,769
General Fund-State and Other Sources	\$1,770	\$1,550

TOTAL

	January 2021	April 2021
Number of Employed Clients/Non-Clients	73	68
Number Employed 0-91 Days with Firm	3	0
Number Employed 92-365 Days with Firm	14	17
Number Employed 366+ Days with Firm	56	51
Associated Medicaid Clients	125	114
Family Medical/Pregnant Women	15	11
Children's Medical and SCHIP	75	63
New Adult	34	39
Persons with Disabilities	1	1
Other Coverage	0	0
Monthly Medical and MH Expenditures - All Funds	\$33,899	\$31,996
General Fund-Federal	\$23,650	\$23,573
General Fund-State and Other Sources	\$10,250	\$8,424

DATA SOURCES: This report is based on the analysis of Automated Client Eligibility System (ACES) employer name data linked to ProviderOne eligibility data. ACES employer name information does not permit the identification of separately owned franchises operating under the same business name. The employer name information used in this report is self-reported; it is not a required element of the application for public assistance and is not independently verified by DSHS.

358. AGRIMACS

Clients and non-clients with dependents with Washington Apple Health coverage, by type of coverage

Associated Washington Apple Health (Medicaid) clients and estimated medical and mental health expenditures PREPARED BY: DSHS Research and Data Analysis Division, October 2021

Employed Medicaid clients and their Medicaid-covered dependents

	January 2021	April 2021
Number of Employed Clients	17	15
Number Employed 0-91 Days with Firm	0	1
Number Employed 92-365 Days with Firm	4	2
Number Employed 366+ Days with Firm	13	12
Associated Medicaid Clients	40	39
Family Medical/Pregnant Women	1	3
Children's Medical and SCHIP	22	20
New Adult	17	16
Persons with Disabilities	0	0
Other Coverage	0	0
Monthly Medical and MH Expenditures - All Funds	\$11,176	\$11,295
General Fund-Federal	\$8,730	\$8,654
General Fund-State and Other Sources	\$2,446	\$2,641

Non-client individuals with dependents with Medicaid coverage

	January 2021	April 2021
Number of Employed Non-Clients	54	54
Number Employed 0-91 Days with Firm	2	2
Number Employed 92-365 Days with Firm	6	1
Number Employed 366+ Days with Firm	46	51
Associated Medicaid Clients	120	110
Family Medical/Pregnant Women	0	0
Children's Medical and SCHIP	113	103
New Adult	7	7
Persons with Disabilities	0	0
Other Coverage	0	0
Monthly Medical and MH Expenditures - All Funds	\$23,535	\$21,732
General Fund-Federal	\$13,022	\$12,176
General Fund-State and Other Sources	\$10,513	\$9,556

TOTAL

	January 2021	April 2021
Number of Employed Clients/Non-Clients	71	69
Number Employed 0-91 Days with Firm	2	3
Number Employed 92-365 Days with Firm	10	3
Number Employed 366+ Days with Firm	59	63
Associated Medicaid Clients	160	149
Family Medical/Pregnant Women	1	3
Children's Medical and SCHIP	135	123
New Adult	24	23
Persons with Disabilities	0	0
Other Coverage	0	0
Monthly Medical and MH Expenditures - All Funds	\$34,711	\$33,027
General Fund-Federal	\$21,752	\$20,830
General Fund-State and Other Sources	\$12,959	\$12,196

DATA SOURCES: This report is based on the analysis of Automated Client Eligibility System (ACES) employer name data linked to ProviderOne eligibility data. ACES employer name information does not permit the identification of separately owned franchises operating under the same business name. The employer name information used in this report is self-reported; it is not a required element of the application for public assistance and is not independently verified by DSHS.

358. AVALON HEALTH CARE

Clients and non-clients with dependents with Washington Apple Health coverage, by type of coverage

Associated Washington Apple Health (Medicaid) clients and estimated medical and mental health expenditures PREPARED BY: DSHS Research and Data Analysis Division, October 2021

Employed Medicaid clients and their Medicaid-covered dependents

	January 2021	April 2021
Number of Employed Clients	41	44
Number Employed 0-91 Days with Firm	2	2
Number Employed 92-365 Days with Firm	4	5
Number Employed 366+ Days with Firm	35	37
Associated Medicaid Clients	107	111
Family Medical/Pregnant Women	9	13
Children's Medical and SCHIP	58	59
New Adult	38	36
Persons with Disabilities	1	2
Other Coverage	1	1
Monthly Medical and MH Expenditures - All Funds	\$30,693	\$32,492
General Fund-Federal	\$22,559	\$23,076
General Fund-State and Other Sources	\$8,133	\$9,416

Non-client individuals with dependents with Medicaid coverage

	January 2021	April 2021
Number of Employed Non-Clients	27	28
Number Employed 0-91 Days with Firm	0	0
Number Employed 92-365 Days with Firm	0	2
Number Employed 366+ Days with Firm	27	26
Associated Medicaid Clients	36	46
Family Medical/Pregnant Women	0	0
Children's Medical and SCHIP	35	44
New Adult	0	1
Persons with Disabilities	1	1
Other Coverage	0	0
Monthly Medical and MH Expenditures - All Funds	\$7,184	\$9,244
General Fund-Federal	\$3,784	\$5,033
General Fund-State and Other Sources	\$3,400	\$4,211

TOTAL

	January 2021	April 2021
Number of Employed Clients/Non-Clients	68	72
Number Employed 0-91 Days with Firm	2	2
Number Employed 92-365 Days with Firm	4	7
Number Employed 366+ Days with Firm	62	63
Associated Medicaid Clients	143	157
Family Medical/Pregnant Women	9	13
Children's Medical and SCHIP	93	103
New Adult	38	37
Persons with Disabilities	2	3
Other Coverage	1	1
Monthly Medical and MH Expenditures - All Funds	\$37,877	\$41,737
General Fund-Federal	\$26,343	\$28,109
General Fund-State and Other Sources	\$11,533	\$13,627

DATA SOURCES: This report is based on the analysis of Automated Client Eligibility System (ACES) employer name data linked to ProviderOne eligibility data. ACES employer name information does not permit the identification of separately owned franchises operating under the same business name. The employer name information used in this report is self-reported; it is not a required element of the application for public assistance and is not independently verified by DSHS.

358. JERSEY MIKES

Clients and non-clients with dependents with Washington Apple Health coverage, by type of coverage

Associated Washington Apple Health (Medicaid) clients and estimated medical and mental health expenditures PREPARED BY: DSHS Research and Data Analysis Division, October 2021

Employed Medicaid clients and their Medicaid-covered dependents

	January 2021	April 2021
Number of Employed Clients	68	64
Number Employed 0-91 Days with Firm	3	5
Number Employed 92-365 Days with Firm	22	17
Number Employed 366+ Days with Firm	43	42
Associated Medicaid Clients	88	78
Family Medical/Pregnant Women	12	12
Children's Medical and SCHIP	34	26
New Adult	41	39
Persons with Disabilities	1	1
Other Coverage	0	0
Monthly Medical and MH Expenditures - All Funds	\$28,048	\$25,771
General Fund-Federal	\$21,871	\$20,351
General Fund-State and Other Sources	\$6,176	\$5,421

Non-client individuals with dependents with Medicaid coverage

	January 2021	April 2021
Number of Employed Non-Clients	5	3
Number Employed 0-91 Days with Firm	1	0
Number Employed 92-365 Days with Firm	1	0
Number Employed 366+ Days with Firm	3	3
Associated Medicaid Clients	5	1
Family Medical/Pregnant Women	0	0
Children's Medical and SCHIP	5	1
New Adult	0	0
Persons with Disabilities	0	0
Other Coverage	0	0
Monthly Medical and MH Expenditures - All Funds	\$922	\$185
General Fund-Federal	\$489	\$92
General Fund-State and Other Sources	\$434	\$92

TOTAL

	January 2021	April 2021
Number of Employed Clients/Non-Clients	73	67
Number Employed 0-91 Days with Firm	4	5
Number Employed 92-365 Days with Firm	23	17
Number Employed 366+ Days with Firm	46	45
Associated Medicaid Clients	93	79
Family Medical/Pregnant Women	12	12
Children's Medical and SCHIP	39	27
New Adult	41	39
Persons with Disabilities	1	1
Other Coverage	0	0
Monthly Medical and MH Expenditures - All Funds	\$28,970	\$25,956
General Fund-Federal	\$22,360	\$20,443
General Fund-State and Other Sources	\$6,610	\$5,513

DATA SOURCES: This report is based on the analysis of Automated Client Eligibility System (ACES) employer name data linked to ProviderOne eligibility data. ACES employer name information does not permit the identification of separately owned franchises operating under the same business name. The employer name information used in this report is self-reported; it is not a required element of the application for public assistance and is not independently verified by DSHS.

361. ANTHONYS HOME PORT

Clients and non-clients with dependents with Washington Apple Health coverage, by type of coverage

Associated Washington Apple Health (Medicaid) clients and estimated medical and mental health expenditures PREPARED BY: DSHS Research and Data Analysis Division, October 2021

Employed Medicaid clients and their Medicaid-covered dependents

	January 2021	April 2021
Number of Employed Clients	54	55
Number Employed 0-91 Days with Firm	0	3
Number Employed 92-365 Days with Firm	4	2
Number Employed 366+ Days with Firm	50	50
Associated Medicaid Clients	77	79
Family Medical/Pregnant Women	7	6
Children's Medical and SCHIP	28	28
New Adult	42	45
Persons with Disabilities	0	0
Other Coverage	0	0
Monthly Medical and MH Expenditures - All Funds	\$24,865	\$25,640
General Fund-Federal	\$20,554	\$21,516
General Fund-State and Other Sources	\$4,311	\$4,124

Non-client individuals with dependents with Medicaid coverage

	January 2021	April 2021
Number of Employed Non-Clients	15	15
Number Employed 0-91 Days with Firm	0	0
Number Employed 92-365 Days with Firm	1	1
Number Employed 366+ Days with Firm	14	14
Associated Medicaid Clients	23	24
Family Medical/Pregnant Women	0	0
Children's Medical and SCHIP	22	23
New Adult	1	1
Persons with Disabilities	0	0
Other Coverage	0	0
Monthly Medical and MH Expenditures - All Funds	\$4,463	\$4,646
General Fund-Federal	\$2,450	\$2,569
General Fund-State and Other Sources	\$2,013	\$2,077

TOTAL

	January 2021	April 2021
Number of Employed Clients/Non-Clients	69	70
Number Employed 0-91 Days with Firm	0	3
Number Employed 92-365 Days with Firm	5	3
Number Employed 366+ Days with Firm	64	64
Associated Medicaid Clients	100	103
Family Medical/Pregnant Women	7	6
Children's Medical and SCHIP	50	51
New Adult	43	46
Persons with Disabilities	0	0
Other Coverage	0	0
Monthly Medical and MH Expenditures - All Funds	\$29,328	\$30,286
General Fund-Federal	\$23,004	\$24,085
General Fund-State and Other Sources	\$6,324	\$6,201

DATA SOURCES: This report is based on the analysis of Automated Client Eligibility System (ACES) employer name data linked to ProviderOne eligibility data. ACES employer name information does not permit the identification of separately owned franchises operating under the same business name. The employer name information used in this report is self-reported; it is not a required element of the application for public assistance and is not independently verified by DSHS.

361. CENTRAL WASHINGTON HOSPITAL

Clients and non-clients with dependents with Washington Apple Health coverage, by type of coverage

Associated Washington Apple Health (Medicaid) clients and estimated medical and mental health expenditures PREPARED BY: DSHS Research and Data Analysis Division, October 2021

Employed Medicaid clients and their Medicaid-covered dependents

	January 2021	April 2021
Number of Employed Clients	28	27
Number Employed 0-91 Days with Firm	0	1
Number Employed 92-365 Days with Firm	2	1
Number Employed 366+ Days with Firm	26	25
Associated Medicaid Clients	58	57
Family Medical/Pregnant Women	8	5
Children's Medical and SCHIP	33	34
New Adult	17	18
Persons with Disabilities	0	0
Other Coverage	0	0
Monthly Medical and MH Expenditures - All Funds	\$16,247	\$15,567
General Fund-Federal	\$11,377	\$11,229
General Fund-State and Other Sources	\$4,869	\$4,338

Non-client individuals with dependents with Medicaid coverage

	January 2021	April 2021
Number of Employed Non-Clients	42	42
Number Employed 0-91 Days with Firm	0	0
Number Employed 92-365 Days with Firm	0	0
Number Employed 366+ Days with Firm	42	42
Associated Medicaid Clients	81	81
Family Medical/Pregnant Women	0	0
Children's Medical and SCHIP	81	81
New Adult	0	0
Persons with Disabilities	0	0
Other Coverage	0	0
Monthly Medical and MH Expenditures - All Funds	\$14,920	\$14,915
General Fund-Federal	\$8,201	\$8,281
General Fund-State and Other Sources	\$6,719	\$6,634

TOTAL

	January 2021	April 2021
Number of Employed Clients/Non-Clients	70	69
Number Employed 0-91 Days with Firm	0	1
Number Employed 92-365 Days with Firm	2	1
Number Employed 366+ Days with Firm	68	67
Associated Medicaid Clients	139	138
Family Medical/Pregnant Women	8	5
Children's Medical and SCHIP	114	115
New Adult	17	18
Persons with Disabilities	0	0
Other Coverage	0	0
Monthly Medical and MH Expenditures - All Funds	\$31,167	\$30,482
General Fund-Federal	\$19,578	\$19,510
General Fund-State and Other Sources	\$11,589	\$10,972

DATA SOURCES: This report is based on the analysis of Automated Client Eligibility System (ACES) employer name data linked to ProviderOne eligibility data. ACES employer name information does not permit the identification of separately owned franchises operating under the same business name. The employer name information used in this report is self-reported; it is not a required element of the application for public assistance and is not independently verified by DSHS.

363. AT&T

Clients and non-clients with dependents with Washington Apple Health coverage, by type of coverage

Associated Washington Apple Health (Medicaid) clients and estimated medical and mental health expenditures PREPARED BY: DSHS Research and Data Analysis Division, October 2021

Employed Medicaid clients and their Medicaid-covered dependents

	January 2021	April 2021
Number of Employed Clients	29	29
Number Employed 0-91 Days with Firm	1	0
Number Employed 92-365 Days with Firm	1	3
Number Employed 366+ Days with Firm	27	26
Associated Medicaid Clients	69	63
Family Medical/Pregnant Women	8	5
Children's Medical and SCHIP	32	27
New Adult	27	29
Persons with Disabilities	2	2
Other Coverage	0	0
Monthly Medical and MH Expenditures - All Funds	\$20,954	\$19,564
General Fund-Federal	\$15,645	\$15,333
General Fund-State and Other Sources	\$5,309	\$4,231

Non-client individuals with dependents with Medicaid coverage

	January 2021	April 2021
Number of Employed Non-Clients	41	39
Number Employed 0-91 Days with Firm	1	0
Number Employed 92-365 Days with Firm	0	0
Number Employed 366+ Days with Firm	40	39
Associated Medicaid Clients	90	88
Family Medical/Pregnant Women	2	1
Children's Medical and SCHIP	84	81
New Adult	4	6
Persons with Disabilities	0	0
Other Coverage	0	0
Monthly Medical and MH Expenditures - All Funds	\$17,918	\$17,738
General Fund-Federal	\$10,383	\$10,703
General Fund-State and Other Sources	\$7,535	\$7,034

TOTAL

	January 2021	April 2021
Number of Employed Clients/Non-Clients	70	68
Number Employed 0-91 Days with Firm	2	0
Number Employed 92-365 Days with Firm	1	3
Number Employed 366+ Days with Firm	67	65
Associated Medicaid Clients	159	151
Family Medical/Pregnant Women	10	6
Children's Medical and SCHIP	116	108
New Adult	31	35
Persons with Disabilities	2	2
Other Coverage	0	0
Monthly Medical and MH Expenditures - All Funds	\$38,872	\$37,302
General Fund-Federal	\$26,028	\$26,036
General Fund-State and Other Sources	\$12,844	\$11,266

DATA SOURCES: This report is based on the analysis of Automated Client Eligibility System (ACES) employer name data linked to ProviderOne eligibility data. ACES employer name information does not permit the identification of separately owned franchises operating under the same business name. The employer name information used in this report is self-reported; it is not a required element of the application for public assistance and is not independently verified by DSHS.

363. COLUMBIA DISTRIBUTING

Clients and non-clients with dependents with Washington Apple Health coverage, by type of coverage

Associated Washington Apple Health (Medicaid) clients and estimated medical and mental health expenditures PREPARED BY: DSHS Research and Data Analysis Division, October 2021

Employed Medicaid clients and their Medicaid-covered dependents

	January 2021	April 2021
Number of Employed Clients	28	32
Number Employed 0-91 Days with Firm	1	1
Number Employed 92-365 Days with Firm	10	11
Number Employed 366+ Days with Firm	17	20
Associated Medicaid Clients	72	85
Family Medical/Pregnant Women	10	9
Children's Medical and SCHIP	37	46
New Adult	25	30
Persons with Disabilities	0	0
Other Coverage	0	0
Monthly Medical and MH Expenditures - All Funds	\$21,018	\$24,254
General Fund-Federal	\$15,294	\$17,869
General Fund-State and Other Sources	\$5,724	\$6,385

Non-client individuals with dependents with Medicaid coverage

	January 2021	April 2021
Number of Employed Non-Clients	39	39
Number Employed 0-91 Days with Firm	0	0
Number Employed 92-365 Days with Firm	2	1
Number Employed 366+ Days with Firm	37	38
Associated Medicaid Clients	91	90
Family Medical/Pregnant Women	1	0
Children's Medical and SCHIP	86	84
New Adult	4	6
Persons with Disabilities	0	0
Other Coverage	0	0
Monthly Medical and MH Expenditures - All Funds	\$17,868	\$17,875
General Fund-Federal	\$10,331	\$10,717
General Fund-State and Other Sources	\$7,537	\$7,158

TOTAL

	January 2021	April 2021
Number of Employed Clients/Non-Clients	67	71
Number Employed 0-91 Days with Firm	1	1
Number Employed 92-365 Days with Firm	12	12
Number Employed 366+ Days with Firm	54	58
Associated Medicaid Clients	163	175
Family Medical/Pregnant Women	11	9
Children's Medical and SCHIP	123	130
New Adult	29	36
Persons with Disabilities	0	0
Other Coverage	0	0
Monthly Medical and MH Expenditures - All Funds	\$38,886	\$42,129
General Fund-Federal	\$25,625	\$28,586
General Fund-State and Other Sources	\$13,261	\$13,543

DATA SOURCES: This report is based on the analysis of Automated Client Eligibility System (ACES) employer name data linked to ProviderOne eligibility data. ACES employer name information does not permit the identification of separately owned franchises operating under the same business name. The employer name information used in this report is self-reported; it is not a required element of the application for public assistance and is not independently verified by DSHS.

363. HIGHLINE COMMUNITY COLLEGE

Clients and non-clients with dependents with Washington Apple Health coverage, by type of coverage

Associated Washington Apple Health (Medicaid) clients and estimated medical and mental health expenditures PREPARED BY: DSHS Research and Data Analysis Division, October 2021

Employed Medicaid clients and their Medicaid-covered dependents

	January 2021	April 2021
Number of Employed Clients	52	50
Number Employed 0-91 Days with Firm	2	2
Number Employed 92-365 Days with Firm	7	6
Number Employed 366+ Days with Firm	43	42
Associated Medicaid Clients	87	71
Family Medical/Pregnant Women	9	5
Children's Medical and SCHIP	33	23
New Adult	44	42
Persons with Disabilities	1	1
Other Coverage	0	0
Monthly Medical and MH Expenditures - All Funds	\$28,162	\$23,832
General Fund-Federal	\$22,503	\$19,955
General Fund-State and Other Sources	\$5,659	\$3,877

Non-client individuals with dependents with Medicaid coverage

	January 2021	April 2021
Number of Employed Non-Clients	18	18
Number Employed 0-91 Days with Firm	0	1
Number Employed 92-365 Days with Firm	2	1
Number Employed 366+ Days with Firm	16	16
Associated Medicaid Clients	21	21
Family Medical/Pregnant Women	0	0
Children's Medical and SCHIP	20	20
New Adult	1	1
Persons with Disabilities	0	0
Other Coverage	0	0
Monthly Medical and MH Expenditures - All Funds	\$4,090	\$4,090
General Fund-Federal	\$2,319	\$2,319
General Fund-State and Other Sources	\$1,771	\$1,771

TOTAL

	January 2021	April 2021
Number of Employed Clients/Non-Clients	70	68
Number Employed 0-91 Days with Firm	2	3
Number Employed 92-365 Days with Firm	9	7
Number Employed 366+ Days with Firm	59	58
Associated Medicaid Clients	108	92
Family Medical/Pregnant Women	9	5
Children's Medical and SCHIP	53	43
New Adult	45	43
Persons with Disabilities	1	1
Other Coverage	0	0
Monthly Medical and MH Expenditures - All Funds	\$32,252	\$27,922
General Fund-Federal	\$24,822	\$22,274
General Fund-State and Other Sources	\$7,430	\$5,648

DATA SOURCES: This report is based on the analysis of Automated Client Eligibility System (ACES) employer name data linked to ProviderOne eligibility data. ACES employer name information does not permit the identification of separately owned franchises operating under the same business name. The employer name information used in this report is self-reported; it is not a required element of the application for public assistance and is not independently verified by DSHS.

363. MAXIM HEALTH CARE

Clients and non-clients with dependents with Washington Apple Health coverage, by type of coverage

Associated Washington Apple Health (Medicaid) clients and estimated medical and mental health expenditures PREPARED BY: DSHS Research and Data Analysis Division, October 2021

Employed Medicaid clients and their Medicaid-covered dependents

	January 2021	April 2021
Number of Employed Clients	47	54
Number Employed 0-91 Days with Firm	1	2
Number Employed 92-365 Days with Firm	7	10
Number Employed 366+ Days with Firm	39	42
Associated Medicaid Clients	91	94
Family Medical/Pregnant Women	3	7
Children's Medical and SCHIP	42	36
New Adult	44	49
Persons with Disabilities	2	2
Other Coverage	0	0
Monthly Medical and MH Expenditures - All Funds	\$28,027	\$30,597
General Fund-Federal	\$22,436	\$24,677
General Fund-State and Other Sources	\$5,592	\$5,919

Non-client individuals with dependents with Medicaid coverage

	January 2021	April 2021
Number of Employed Non-Clients	18	19
Number Employed 0-91 Days with Firm	0	0
Number Employed 92-365 Days with Firm	0	0
Number Employed 366+ Days with Firm	18	19
Associated Medicaid Clients	26	28
Family Medical/Pregnant Women	0	0
Children's Medical and SCHIP	25	27
New Adult	1	1
Persons with Disabilities	0	0
Other Coverage	0	0
Monthly Medical and MH Expenditures - All Funds	\$4,999	\$5,363
General Fund-Federal	\$2,993	\$3,257
General Fund-State and Other Sources	\$2,006	\$2,106

TOTAL

	January 2021	April 2021
Number of Employed Clients/Non-Clients	65	73
Number Employed 0-91 Days with Firm	1	2
Number Employed 92-365 Days with Firm	7	10
Number Employed 366+ Days with Firm	57	61
Associated Medicaid Clients	117	122
Family Medical/Pregnant Women	3	7
Children's Medical and SCHIP	67	63
New Adult	45	50
Persons with Disabilities	2	2
Other Coverage	0	0
Monthly Medical and MH Expenditures - All Funds	\$33,026	\$35,960
General Fund-Federal	\$25,428	\$27,934
General Fund-State and Other Sources	\$7,598	\$8,025

DATA SOURCES: This report is based on the analysis of Automated Client Eligibility System (ACES) employer name data linked to ProviderOne eligibility data. ACES employer name information does not permit the identification of separately owned franchises operating under the same business name. The employer name information used in this report is self-reported; it is not a required element of the application for public assistance and is not independently verified by DSHS.

363. PEPSI

Clients and non-clients with dependents with Washington Apple Health coverage, by type of coverage

Associated Washington Apple Health (Medicaid) clients and estimated medical and mental health expenditures PREPARED BY: DSHS Research and Data Analysis Division, October 2021

Employed Medicaid clients and their Medicaid-covered dependents

	January 2021	April 2021
Number of Employed Clients	33	33
Number Employed 0-91 Days with Firm	2	2
Number Employed 92-365 Days with Firm	7	8
Number Employed 366+ Days with Firm	24	23
Associated Medicaid Clients	85	82
Family Medical/Pregnant Women	9	8
Children's Medical and SCHIP	41	37
New Adult	34	37
Persons with Disabilities	1	0
Other Coverage	0	0
Monthly Medical and MH Expenditures - All Funds	\$25,653	\$24,961
General Fund-Federal	\$19,334	\$19,563
General Fund-State and Other Sources	\$6,319	\$5,399

Non-client individuals with dependents with Medicaid coverage

	January 2021	April 2021
Number of Employed Non-Clients	37	35
Number Employed 0-91 Days with Firm	1	0
Number Employed 92-365 Days with Firm	2	2
Number Employed 366+ Days with Firm	34	33
Associated Medicaid Clients	102	96
Family Medical/Pregnant Women	2	0
Children's Medical and SCHIP	97	91
New Adult	3	5
Persons with Disabilities	0	0
Other Coverage	0	0
Monthly Medical and MH Expenditures - All Funds	\$19,933	\$18,790
General Fund-Federal	\$11,035	\$10,681
General Fund-State and Other Sources	\$8,898	\$8,109

TOTAL

	January 2021	April 2021
Number of Employed Clients/Non-Clients	70	68
Number Employed 0-91 Days with Firm	3	2
Number Employed 92-365 Days with Firm	9	10
Number Employed 366+ Days with Firm	58	56
Associated Medicaid Clients	187	178
Family Medical/Pregnant Women	11	8
Children's Medical and SCHIP	138	128
New Adult	37	42
Persons with Disabilities	1	0
Other Coverage	0	0
Monthly Medical and MH Expenditures - All Funds	\$45,586	\$43,751
General Fund-Federal	\$30,369	\$30,244
General Fund-State and Other Sources	\$15,217	\$13,507

DATA SOURCES: This report is based on the analysis of Automated Client Eligibility System (ACES) employer name data linked to ProviderOne eligibility data. ACES employer name information does not permit the identification of separately owned franchises operating under the same business name. The employer name information used in this report is self-reported; it is not a required element of the application for public assistance and is not independently verified by DSHS.

363. THE POLYCLINIC

Clients and non-clients with dependents with Washington Apple Health coverage, by type of coverage

Associated Washington Apple Health (Medicaid) clients and estimated medical and mental health expenditures PREPARED BY: DSHS Research and Data Analysis Division, October 2021

Employed Medicaid clients and their Medicaid-covered dependents

	January 2021	April 2021
Number of Employed Clients	39	36
Number Employed 0-91 Days with Firm	4	1
Number Employed 92-365 Days with Firm	13	8
Number Employed 366+ Days with Firm	22	27
Associated Medicaid Clients	95	89
Family Medical/Pregnant Women	17	16
Children's Medical and SCHIP	56	53
New Adult	22	20
Persons with Disabilities	0	0
Other Coverage	0	0
Monthly Medical and MH Expenditures - All Funds	\$26,277	\$24,504
General Fund-Federal	\$17,404	\$16,135
General Fund-State and Other Sources	\$8,873	\$8,369

Non-client individuals with dependents with Medicaid coverage

	January 2021	April 2021
Number of Employed Non-Clients	32	31
Number Employed 0-91 Days with Firm	1	0
Number Employed 92-365 Days with Firm	1	1
Number Employed 366+ Days with Firm	30	30
Associated Medicaid Clients	63	60
Family Medical/Pregnant Women	0	0
Children's Medical and SCHIP	62	59
New Adult	0	0
Persons with Disabilities	1	1
Other Coverage	0	0
Monthly Medical and MH Expenditures - All Funds	\$12,154	\$11,599
General Fund-Federal	\$6,571	\$6,294
General Fund-State and Other Sources	\$5,583	\$5,306

TOTAL

	January 2021	April 2021
Number of Employed Clients/Non-Clients	71	67
Number Employed 0-91 Days with Firm	5	1
Number Employed 92-365 Days with Firm	14	9
Number Employed 366+ Days with Firm	52	57
Associated Medicaid Clients	158	149
Family Medical/Pregnant Women	17	16
Children's Medical and SCHIP	118	112
New Adult	22	20
Persons with Disabilities	1	1
Other Coverage	0	0
Monthly Medical and MH Expenditures - All Funds	\$38,431	\$36,103
General Fund-Federal	\$23,975	\$22,429
General Fund-State and Other Sources	\$14,456	\$13,675

DATA SOURCES: This report is based on the analysis of Automated Client Eligibility System (ACES) employer name data linked to ProviderOne eligibility data. ACES employer name information does not permit the identification of separately owned franchises operating under the same business name. The employer name information used in this report is self-reported; it is not a required element of the application for public assistance and is not independently verified by DSHS.

369. BUZZ INN STEAKHOUSE

Clients and non-clients with dependents with Washington Apple Health coverage, by type of coverage

Associated Washington Apple Health (Medicaid) clients and estimated medical and mental health expenditures PREPARED BY: DSHS Research and Data Analysis Division, October 2021

Employed Medicaid clients and their Medicaid-covered dependents

	January 2021	April 2021
Number of Employed Clients	42	47
Number Employed 0-91 Days with Firm	0	4
Number Employed 92-365 Days with Firm	16	15
Number Employed 366+ Days with Firm	26	28
Associated Medicaid Clients	76	92
Family Medical/Pregnant Women	7	8
Children's Medical and SCHIP	37	46
New Adult	31	34
Persons with Disabilities	1	4
Other Coverage	0	0
Monthly Medical and MH Expenditures - All Funds	\$22,876	\$28,341
General Fund-Federal	\$17,371	\$20,678
General Fund-State and Other Sources	\$5,504	\$7,663

Non-client individuals with dependents with Medicaid coverage

	January 2021	April 2021
Number of Employed Non-Clients	26	22
Number Employed 0-91 Days with Firm	0	0
Number Employed 92-365 Days with Firm	2	2
Number Employed 366+ Days with Firm	24	20
Associated Medicaid Clients	34	26
Family Medical/Pregnant Women	1	0
Children's Medical and SCHIP	31	24
New Adult	2	2
Persons with Disabilities	0	0
Other Coverage	0	0
Monthly Medical and MH Expenditures - All Funds	\$6,948	\$5,233
General Fund-Federal	\$3,857	\$2,999
General Fund-State and Other Sources	\$3,091	\$2,234

TOTAL

	January 2021	April 2021
Number of Employed Clients/Non-Clients	68	69
Number Employed 0-91 Days with Firm	0	4
Number Employed 92-365 Days with Firm	18	17
Number Employed 366+ Days with Firm	50	48
Associated Medicaid Clients	110	118
Family Medical/Pregnant Women	8	8
Children's Medical and SCHIP	68	70
New Adult	33	36
Persons with Disabilities	1	4
Other Coverage	0	0
Monthly Medical and MH Expenditures - All Funds	\$29,824	\$33,574
General Fund-Federal	\$21,228	\$23,678
General Fund-State and Other Sources	\$8,595	\$9,896

DATA SOURCES: This report is based on the analysis of Automated Client Eligibility System (ACES) employer name data linked to ProviderOne eligibility data. ACES employer name information does not permit the identification of separately owned franchises operating under the same business name. The employer name information used in this report is self-reported; it is not a required element of the application for public assistance and is not independently verified by DSHS.

369. MERRILL GARDENS

Clients and non-clients with dependents with Washington Apple Health coverage, by type of coverage

Associated Washington Apple Health (Medicaid) clients and estimated medical and mental health expenditures PREPARED BY: DSHS Research and Data Analysis Division, October 2021

Employed Medicaid clients and their Medicaid-covered dependents

	January 2021	April 2021
Number of Employed Clients	34	33
Number Employed 0-91 Days with Firm	0	0
Number Employed 92-365 Days with Firm	4	1
Number Employed 366+ Days with Firm	30	32
Associated Medicaid Clients	68	64
Family Medical/Pregnant Women	4	3
Children's Medical and SCHIP	34	29
New Adult	28	30
Persons with Disabilities	2	2
Other Coverage	0	0
Monthly Medical and MH Expenditures - All Funds	\$20,590	\$20,042
General Fund-Federal	\$15,654	\$15,763
General Fund-State and Other Sources	\$4,936	\$4,279

Non-client individuals with dependents with Medicaid coverage

	January 2021	April 2021
Number of Employed Non-Clients	35	35
Number Employed 0-91 Days with Firm	0	0
Number Employed 92-365 Days with Firm	2	1
Number Employed 366+ Days with Firm	33	34
Associated Medicaid Clients	54	54
Family Medical/Pregnant Women	1	1
Children's Medical and SCHIP	52	51
New Adult	1	2
Persons with Disabilities	0	0
Other Coverage	0	0
Monthly Medical and MH Expenditures - All Funds	\$10,408	\$10,620
General Fund-Federal	\$5,725	\$6,050
General Fund-State and Other Sources	\$4,683	\$4,571

TOTAL

	January 2021	April 2021
Number of Employed Clients/Non-Clients	69	68
Number Employed 0-91 Days with Firm	0	0
Number Employed 92-365 Days with Firm	6	2
Number Employed 366+ Days with Firm	63	66
Associated Medicaid Clients	122	118
Family Medical/Pregnant Women	5	4
Children's Medical and SCHIP	86	80
New Adult	29	32
Persons with Disabilities	2	2
Other Coverage	0	0
Monthly Medical and MH Expenditures - All Funds	\$30,998	\$30,662
General Fund-Federal	\$21,379	\$21,813
General Fund-State and Other Sources	\$9,619	\$8,849

DATA SOURCES: This report is based on the analysis of Automated Client Eligibility System (ACES) employer name data linked to ProviderOne eligibility data. ACES employer name information does not permit the identification of separately owned franchises operating under the same business name. The employer name information used in this report is self-reported; it is not a required element of the application for public assistance and is not independently verified by DSHS.

371. AIM AEROSPACE

Clients and non-clients with dependents with Washington Apple Health coverage, by type of coverage

Associated Washington Apple Health (Medicaid) clients and estimated medical and mental health expenditures PREPARED BY: DSHS Research and Data Analysis Division, October 2021

Employed Medicaid clients and their Medicaid-covered dependents

	January 2021	April 2021
Number of Employed Clients	26	22
Number Employed 0-91 Days with Firm	0	0
Number Employed 92-365 Days with Firm	2	1
Number Employed 366+ Days with Firm	24	21
Associated Medicaid Clients	54	43
Family Medical/Pregnant Women	11	6
Children's Medical and SCHIP	24	16
New Adult	18	20
Persons with Disabilities	0	0
Other Coverage	1	1
Monthly Medical and MH Expenditures - All Funds	\$16,546	\$13,761
General Fund-Federal	\$11,685	\$10,648
General Fund-State and Other Sources	\$4,861	\$3,113

Non-client individuals with dependents with Medicaid coverage

	January 2021	April 2021
Number of Employed Non-Clients	46	42
Number Employed 0-91 Days with Firm	0	0
Number Employed 92-365 Days with Firm	2	2
Number Employed 366+ Days with Firm	44	40
Associated Medicaid Clients	104	92
Family Medical/Pregnant Women	2	1
Children's Medical and SCHIP	102	88
New Adult	0	3
Persons with Disabilities	0	0
Other Coverage	0	0
Monthly Medical and MH Expenditures - All Funds	\$19,529	\$17,718
General Fund-Federal	\$10,036	\$9,677
General Fund-State and Other Sources	\$9,493	\$8,041

TOTAL

	January 2021	April 2021
Number of Employed Clients/Non-Clients	72	64
Number Employed 0-91 Days with Firm	0	0
Number Employed 92-365 Days with Firm	4	3
Number Employed 366+ Days with Firm	68	61
Associated Medicaid Clients	158	135
Family Medical/Pregnant Women	13	7
Children's Medical and SCHIP	126	104
New Adult	18	23
Persons with Disabilities	0	0
Other Coverage	1	1
Monthly Medical and MH Expenditures - All Funds	\$36,074	\$31,479
General Fund-Federal	\$21,721	\$20,326
General Fund-State and Other Sources	\$14,353	\$11,154

DATA SOURCES: This report is based on the analysis of Automated Client Eligibility System (ACES) employer name data linked to ProviderOne eligibility data. ACES employer name information does not permit the identification of separately owned franchises operating under the same business name. The employer name information used in this report is self-reported; it is not a required element of the application for public assistance and is not independently verified by DSHS.

371. ALPHA SUPPORTED LIVING

Clients and non-clients with dependents with Washington Apple Health coverage, by type of coverage

Associated Washington Apple Health (Medicaid) clients and estimated medical and mental health expenditures PREPARED BY: DSHS Research and Data Analysis Division, October 2021

Employed Medicaid clients and their Medicaid-covered dependents

	January 2021	April 2021
Number of Employed Clients	33	33
Number Employed 0-91 Days with Firm	2	0
Number Employed 92-365 Days with Firm	5	5
Number Employed 366+ Days with Firm	26	28
Associated Medicaid Clients	93	87
Family Medical/Pregnant Women	9	6
Children's Medical and SCHIP	56	50
New Adult	27	29
Persons with Disabilities	1	2
Other Coverage	0	0
Monthly Medical and MH Expenditures - All Funds	\$25,634	\$24,236
General Fund-Federal	\$17,985	\$17,669
General Fund-State and Other Sources	\$7,649	\$6,567

Non-client individuals with dependents with Medicaid coverage

	January 2021	April 2021
Number of Employed Non-Clients	36	34
Number Employed 0-91 Days with Firm	0	0
Number Employed 92-365 Days with Firm	3	2
Number Employed 366+ Days with Firm	33	32
Associated Medicaid Clients	69	58
Family Medical/Pregnant Women	1	1
Children's Medical and SCHIP	66	55
New Adult	2	2
Persons with Disabilities	0	0
Other Coverage	0	0
Monthly Medical and MH Expenditures - All Funds	\$13,349	\$11,378
General Fund-Federal	\$7,331	\$6,154
General Fund-State and Other Sources	\$6,018	\$5,224

TOTAL

	January 2021	April 2021
Number of Employed Clients/Non-Clients	69	67
Number Employed 0-91 Days with Firm	2	0
Number Employed 92-365 Days with Firm	8	7
Number Employed 366+ Days with Firm	59	60
Associated Medicaid Clients	162	145
Family Medical/Pregnant Women	10	7
Children's Medical and SCHIP	122	105
New Adult	29	31
Persons with Disabilities	1	2
Other Coverage	0	0
Monthly Medical and MH Expenditures - All Funds	\$38,984	\$35,614
General Fund-Federal	\$25,316	\$23,823
General Fund-State and Other Sources	\$13,668	\$11,791

DATA SOURCES: This report is based on the analysis of Automated Client Eligibility System (ACES) employer name data linked to ProviderOne eligibility data. ACES employer name information does not permit the identification of separately owned franchises operating under the same business name. The employer name information used in this report is self-reported; it is not a required element of the application for public assistance and is not independently verified by DSHS.

371. FAMILY HEALTH CENTER

Clients and non-clients with dependents with Washington Apple Health coverage, by type of coverage

Associated Washington Apple Health (Medicaid) clients and estimated medical and mental health expenditures PREPARED BY: DSHS Research and Data Analysis Division, October 2021

Employed Medicaid clients and their Medicaid-covered dependents

	January 2021	April 2021
Number of Employed Clients	27	27
Number Employed 0-91 Days with Firm	1	2
Number Employed 92-365 Days with Firm	4	2
Number Employed 366+ Days with Firm	22	23
Associated Medicaid Clients	79	76
Family Medical/Pregnant Women	4	7
Children's Medical and SCHIP	52	49
New Adult	23	20
Persons with Disabilities	0	0
Other Coverage	0	0
Monthly Medical and MH Expenditures - All Funds	\$20,466	\$19,979
General Fund-Federal	\$14,636	\$13,818
General Fund-State and Other Sources	\$5,831	\$6,161

Non-client individuals with dependents with Medicaid coverage

	January 2021	April 2021
Number of Employed Non-Clients	42	40
Number Employed 0-91 Days with Firm	0	0
Number Employed 92-365 Days with Firm	2	1
Number Employed 366+ Days with Firm	40	39
Associated Medicaid Clients	81	78
Family Medical/Pregnant Women	0	0
Children's Medical and SCHIP	80	77
New Adult	1	1
Persons with Disabilities	0	0
Other Coverage	0	0
Monthly Medical and MH Expenditures - All Funds	\$15,149	\$14,598
General Fund-Federal	\$8,287	\$7,957
General Fund-State and Other Sources	\$6,862	\$6,641

TOTAL

	January 2021	April 2021
Number of Employed Clients/Non-Clients	69	67
Number Employed 0-91 Days with Firm	1	2
Number Employed 92-365 Days with Firm	6	3
Number Employed 366+ Days with Firm	62	62
Associated Medicaid Clients	160	154
Family Medical/Pregnant Women	4	7
Children's Medical and SCHIP	132	126
New Adult	24	21
Persons with Disabilities	0	0
Other Coverage	0	0
Monthly Medical and MH Expenditures - All Funds	\$35,616	\$34,577
General Fund-Federal	\$22,923	\$21,775
General Fund-State and Other Sources	\$12,693	\$12,803

DATA SOURCES: This report is based on the analysis of Automated Client Eligibility System (ACES) employer name data linked to ProviderOne eligibility data. ACES employer name information does not permit the identification of separately owned franchises operating under the same business name. The employer name information used in this report is self-reported; it is not a required element of the application for public assistance and is not independently verified by DSHS.

371. GROW OP FARMS

Clients and non-clients with dependents with Washington Apple Health coverage, by type of coverage

Associated Washington Apple Health (Medicaid) clients and estimated medical and mental health expenditures PREPARED BY: DSHS Research and Data Analysis Division, October 2021

Employed Medicaid clients and their Medicaid-covered dependents

	January 2021	April 2021
Number of Employed Clients	47	49
Number Employed 0-91 Days with Firm	5	1
Number Employed 92-365 Days with Firm	8	14
Number Employed 366+ Days with Firm	34	34
Associated Medicaid Clients	93	86
Family Medical/Pregnant Women	8	9
Children's Medical and SCHIP	38	35
New Adult	46	41
Persons with Disabilities	1	1
Other Coverage	0	0
Monthly Medical and MH Expenditures - All Funds	\$29,463	\$27,336
General Fund-Federal	\$23,536	\$21,515
General Fund-State and Other Sources	\$5,927	\$5,820

Non-client individuals with dependents with Medicaid coverage

	January 2021	April 2021
Number of Employed Non-Clients	21	19
Number Employed 0-91 Days with Firm	0	0
Number Employed 92-365 Days with Firm	1	1
Number Employed 366+ Days with Firm	20	18
Associated Medicaid Clients	29	26
Family Medical/Pregnant Women	1	1
Children's Medical and SCHIP	26	23
New Adult	1	1
Persons with Disabilities	1	1
Other Coverage	0	0
Monthly Medical and MH Expenditures - All Funds	\$6,342	\$5,786
General Fund-Federal	\$3,527	\$3,276
General Fund-State and Other Sources	\$2,815	\$2,509

TOTAL

	January 2021	April 2021
Number of Employed Clients/Non-Clients	68	68
Number Employed 0-91 Days with Firm	5	1
Number Employed 92-365 Days with Firm	9	15
Number Employed 366+ Days with Firm	54	52
Associated Medicaid Clients	122	112
Family Medical/Pregnant Women	9	10
Children's Medical and SCHIP	64	58
New Adult	47	42
Persons with Disabilities	2	2
Other Coverage	0	0
Monthly Medical and MH Expenditures - All Funds	\$35,805	\$33,122
General Fund-Federal	\$27,063	\$24,792
General Fund-State and Other Sources	\$8,742	\$8,330

DATA SOURCES: This report is based on the analysis of Automated Client Eligibility System (ACES) employer name data linked to ProviderOne eligibility data. ACES employer name information does not permit the identification of separately owned franchises operating under the same business name. The employer name information used in this report is self-reported; it is not a required element of the application for public assistance and is not independently verified by DSHS.

371. LYNEER STAFFING

Clients and non-clients with dependents with Washington Apple Health coverage, by type of coverage

Associated Washington Apple Health (Medicaid) clients and estimated medical and mental health expenditures PREPARED BY: DSHS Research and Data Analysis Division, October 2021

Employed Medicaid clients and their Medicaid-covered dependents

	January 2021	April 2021
Number of Employed Clients	38	39
Number Employed 0-91 Days with Firm	4	2
Number Employed 92-365 Days with Firm	12	14
Number Employed 366+ Days with Firm	22	23
Associated Medicaid Clients	94	77
Family Medical/Pregnant Women	12	12
Children's Medical and SCHIP	53	39
New Adult	29	26
Persons with Disabilities	0	0
Other Coverage	0	0
Monthly Medical and MH Expenditures - All Funds	\$26,412	\$22,629
General Fund-Federal	\$18,757	\$16,291
General Fund-State and Other Sources	\$7,655	\$6,338

Non-client individuals with dependents with Medicaid coverage

	January 2021	April 2021
Number of Employed Non-Clients	27	32
Number Employed 0-91 Days with Firm	0	1
Number Employed 92-365 Days with Firm	6	8
Number Employed 366+ Days with Firm	21	23
Associated Medicaid Clients	50	53
Family Medical/Pregnant Women	0	0
Children's Medical and SCHIP	47	49
New Adult	3	4
Persons with Disabilities	0	0
Other Coverage	0	0
Monthly Medical and MH Expenditures - All Funds	\$9,653	\$10,463
General Fund-Federal	\$5,176	\$5,884
General Fund-State and Other Sources	\$4,477	\$4,580

TOTAL

	January 2021	April 2021
Number of Employed Clients/Non-Clients	65	71
Number Employed 0-91 Days with Firm	4	3
Number Employed 92-365 Days with Firm	18	22
Number Employed 366+ Days with Firm	43	46
Associated Medicaid Clients	144	130
Family Medical/Pregnant Women	12	12
Children's Medical and SCHIP	100	88
New Adult	32	30
Persons with Disabilities	0	0
Other Coverage	0	0
Monthly Medical and MH Expenditures - All Funds	\$36,066	\$33,092
General Fund-Federal	\$23,933	\$22,174
General Fund-State and Other Sources	\$12,132	\$10,917

DATA SOURCES: This report is based on the analysis of Automated Client Eligibility System (ACES) employer name data linked to ProviderOne eligibility data. ACES employer name information does not permit the identification of separately owned franchises operating under the same business name. The employer name information used in this report is self-reported; it is not a required element of the application for public assistance and is not independently verified by DSHS.

371. NATIONAL FROZEN FOODS

Clients and non-clients with dependents with Washington Apple Health coverage, by type of coverage

Associated Washington Apple Health (Medicaid) clients and estimated medical and mental health expenditures PREPARED BY: DSHS Research and Data Analysis Division, October 2021

Employed Medicaid clients and their Medicaid-covered dependents

	January 2021	April 2021
Number of Employed Clients	39	40
Number Employed 0-91 Days with Firm	1	1
Number Employed 92-365 Days with Firm	14	12
Number Employed 366+ Days with Firm	24	27
Associated Medicaid Clients	76	73
Family Medical/Pregnant Women	4	5
Children's Medical and SCHIP	37	32
New Adult	35	36
Persons with Disabilities	0	0
Other Coverage	0	0
Monthly Medical and MH Expenditures - All Funds	\$22,479	\$22,375
General Fund-Federal	\$17,939	\$18,078
General Fund-State and Other Sources	\$4,540	\$4,297

Non-client individuals with dependents with Medicaid coverage

	January 2021	April 2021
Number of Employed Non-Clients	29	28
Number Employed 0-91 Days with Firm	0	0
Number Employed 92-365 Days with Firm	0	1
Number Employed 366+ Days with Firm	29	27
Associated Medicaid Clients	55	53
Family Medical/Pregnant Women	1	1
Children's Medical and SCHIP	52	50
New Adult	2	2
Persons with Disabilities	0	0
Other Coverage	0	0
Monthly Medical and MH Expenditures - All Funds	\$10,777	\$10,407
General Fund-Federal	\$5,825	\$5,640
General Fund-State and Other Sources	\$4,952	\$4,767

TOTAL

	January 2021	April 2021
Number of Employed Clients/Non-Clients	68	68
Number Employed 0-91 Days with Firm	1	1
Number Employed 92-365 Days with Firm	14	13
Number Employed 366+ Days with Firm	53	54
Associated Medicaid Clients	131	126
Family Medical/Pregnant Women	5	6
Children's Medical and SCHIP	89	82
New Adult	37	38
Persons with Disabilities	0	0
Other Coverage	0	0
Monthly Medical and MH Expenditures - All Funds	\$33,256	\$32,782
General Fund-Federal	\$23,764	\$23,718
General Fund-State and Other Sources	\$9,492	\$9,064

DATA SOURCES: This report is based on the analysis of Automated Client Eligibility System (ACES) employer name data linked to ProviderOne eligibility data. ACES employer name information does not permit the identification of separately owned franchises operating under the same business name. The employer name information used in this report is self-reported; it is not a required element of the application for public assistance and is not independently verified by DSHS.

377. MILGARD MANUFACTURING

Clients and non-clients with dependents with Washington Apple Health coverage, by type of coverage

Associated Washington Apple Health (Medicaid) clients and estimated medical and mental health expenditures PREPARED BY: DSHS Research and Data Analysis Division, October 2021

Employed Medicaid clients and their Medicaid-covered dependents

	January 2021	April 2021
Number of Employed Clients	17	20
Number Employed 0-91 Days with Firm	1	2
Number Employed 92-365 Days with Firm	3	3
Number Employed 366+ Days with Firm	13	15
Associated Medicaid Clients	59	66
Family Medical/Pregnant Women	8	9
Children's Medical and SCHIP	33	37
New Adult	18	20
Persons with Disabilities	0	0
Other Coverage	0	0
Monthly Medical and MH Expenditures - All Funds	\$16,645	\$18,603
General Fund-Federal	\$11,768	\$13,130
General Fund-State and Other Sources	\$4,877	\$5,474

Non-client individuals with dependents with Medicaid coverage

	January 2021	April 2021
Number of Employed Non-Clients	47	51
Number Employed 0-91 Days with Firm	0	1
Number Employed 92-365 Days with Firm	3	5
Number Employed 366+ Days with Firm	44	45
Associated Medicaid Clients	108	115
Family Medical/Pregnant Women	2	2
Children's Medical and SCHIP	102	108
New Adult	3	4
Persons with Disabilities	1	1
Other Coverage	0	0
Monthly Medical and MH Expenditures - All Funds	\$21,310	\$22,729
General Fund-Federal	\$11,443	\$12,205
General Fund-State and Other Sources	\$9,867	\$10,525

TOTAL

	January 2021	April 2021
Number of Employed Clients/Non-Clients	64	71
Number Employed 0-91 Days with Firm	1	3
Number Employed 92-365 Days with Firm	6	8
Number Employed 366+ Days with Firm	57	60
Associated Medicaid Clients	167	181
Family Medical/Pregnant Women	10	11
Children's Medical and SCHIP	135	145
New Adult	21	24
Persons with Disabilities	1	1
Other Coverage	0	0
Monthly Medical and MH Expenditures - All Funds	\$37,956	\$41,333
General Fund-Federal	\$23,211	\$25,335
General Fund-State and Other Sources	\$14,745	\$15,998

DATA SOURCES: This report is based on the analysis of Automated Client Eligibility System (ACES) employer name data linked to ProviderOne eligibility data. ACES employer name information does not permit the identification of separately owned franchises operating under the same business name. The employer name information used in this report is self-reported; it is not a required element of the application for public assistance and is not independently verified by DSHS.

377. ROCHE FRUIT

Clients and non-clients with dependents with Washington Apple Health coverage, by type of coverage

Associated Washington Apple Health (Medicaid) clients and estimated medical and mental health expenditures PREPARED BY: DSHS Research and Data Analysis Division, October 2021

Employed Medicaid clients and their Medicaid-covered dependents

	January 2021	April 2021
Number of Employed Clients	31	32
Number Employed 0-91 Days with Firm	0	0
Number Employed 92-365 Days with Firm	3	5
Number Employed 366+ Days with Firm	28	27
Associated Medicaid Clients	85	85
Family Medical/Pregnant Women	4	4
Children's Medical and SCHIP	49	47
New Adult	32	34
Persons with Disabilities	0	0
Other Coverage	0	0
Monthly Medical and MH Expenditures - All Funds	\$23,501	\$23,929
General Fund-Federal	\$17,875	\$18,472
General Fund-State and Other Sources	\$5,625	\$5,457

Non-client individuals with dependents with Medicaid coverage

	January 2021	April 2021
Number of Employed Non-Clients	36	36
Number Employed 0-91 Days with Firm	1	0
Number Employed 92-365 Days with Firm	5	4
Number Employed 366+ Days with Firm	30	32
Associated Medicaid Clients	60	62
Family Medical/Pregnant Women	2	3
Children's Medical and SCHIP	55	55
New Adult	3	4
Persons with Disabilities	0	0
Other Coverage	0	0
Monthly Medical and MH Expenditures - All Funds	\$12,149	\$12,971
General Fund-Federal	\$6,730	\$7,305
General Fund-State and Other Sources	\$5,419	\$5,666

TOTAL

	January 2021	April 2021
Number of Employed Clients/Non-Clients	67	68
Number Employed 0-91 Days with Firm	1	0
Number Employed 92-365 Days with Firm	8	9
Number Employed 366+ Days with Firm	58	59
Associated Medicaid Clients	145	147
Family Medical/Pregnant Women	6	7
Children's Medical and SCHIP	104	102
New Adult	35	38
Persons with Disabilities	0	0
Other Coverage	0	0
Monthly Medical and MH Expenditures - All Funds	\$35,650	\$36,900
General Fund-Federal	\$24,606	\$25,777
General Fund-State and Other Sources	\$11,044	\$11,122

DATA SOURCES: This report is based on the analysis of Automated Client Eligibility System (ACES) employer name data linked to ProviderOne eligibility data. ACES employer name information does not permit the identification of separately owned franchises operating under the same business name. The employer name information used in this report is self-reported; it is not a required element of the application for public assistance and is not independently verified by DSHS.

377. STAFF PRO

Clients and non-clients with dependents with Washington Apple Health coverage, by type of coverage

Associated Washington Apple Health (Medicaid) clients and estimated medical and mental health expenditures PREPARED BY: DSHS Research and Data Analysis Division, October 2021

Employed Medicaid clients and their Medicaid-covered dependents

	January 2021	April 2021
Number of Employed Clients	56	53
Number Employed 0-91 Days with Firm	0	0
Number Employed 92-365 Days with Firm	1	2
Number Employed 366+ Days with Firm	55	51
Associated Medicaid Clients	70	67
Family Medical/Pregnant Women	5	6
Children's Medical and SCHIP	11	11
New Adult	49	45
Persons with Disabilities	5	5
Other Coverage	0	0
Monthly Medical and MH Expenditures - All Funds	\$27,318	\$26,144
General Fund-Federal	\$23,038	\$21,685
General Fund-State and Other Sources	\$4,280	\$4,459

Non-client individuals with dependents with Medicaid coverage

	January 2021	April 2021
Number of Employed Non-Clients	14	12
Number Employed 0-91 Days with Firm	0	0
Number Employed 92-365 Days with Firm	0	0
Number Employed 366+ Days with Firm	14	12
Associated Medicaid Clients	14	11
Family Medical/Pregnant Women	0	0
Children's Medical and SCHIP	13	10
New Adult	1	1
Persons with Disabilities	0	0
Other Coverage	0	0
Monthly Medical and MH Expenditures - All Funds	\$2,801	\$2,247
General Fund-Federal	\$1,592	\$1,315
General Fund-State and Other Sources	\$1,209	\$932

TOTAL

	January 2021	April 2021
Number of Employed Clients/Non-Clients	70	65
Number Employed 0-91 Days with Firm	0	0
Number Employed 92-365 Days with Firm	1	2
Number Employed 366+ Days with Firm	69	63
Associated Medicaid Clients	84	78
Family Medical/Pregnant Women	5	6
Children's Medical and SCHIP	24	21
New Adult	50	46
Persons with Disabilities	5	5
Other Coverage	0	0
Monthly Medical and MH Expenditures - All Funds	\$30,120	\$28,391
General Fund-Federal	\$24,630	\$23,000
General Fund-State and Other Sources	\$5,490	\$5,391

DATA SOURCES: This report is based on the analysis of Automated Client Eligibility System (ACES) employer name data linked to ProviderOne eligibility data. ACES employer name information does not permit the identification of separately owned franchises operating under the same business name. The employer name information used in this report is self-reported; it is not a required element of the application for public assistance and is not independently verified by DSHS.

380. PIERCE COLLEGE

Clients and non-clients with dependents with Washington Apple Health coverage, by type of coverage

Associated Washington Apple Health (Medicaid) clients and estimated medical and mental health expenditures PREPARED BY: DSHS Research and Data Analysis Division, October 2021

Employed Medicaid clients and their Medicaid-covered dependents

	January 2021	April 2021
Number of Employed Clients	53	56
Number Employed 0-91 Days with Firm	0	2
Number Employed 92-365 Days with Firm	6	4
Number Employed 366+ Days with Firm	47	50
Associated Medicaid Clients	87	89
Family Medical/Pregnant Women	10	8
Children's Medical and SCHIP	33	32
New Adult	44	49
Persons with Disabilities	0	0
Other Coverage	0	0
Monthly Medical and MH Expenditures - All Funds	\$27,855	\$28,822
General Fund-Federal	\$22,349	\$23,790
General Fund-State and Other Sources	\$5,506	\$5,032

Non-client individuals with dependents with Medicaid coverage

	January 2021	April 2021
Number of Employed Non-Clients	13	12
Number Employed 0-91 Days with Firm	0	0
Number Employed 92-365 Days with Firm	0	0
Number Employed 366+ Days with Firm	13	12
Associated Medicaid Clients	13	13
Family Medical/Pregnant Women	1	0
Children's Medical and SCHIP	12	13
New Adult	0	0
Persons with Disabilities	0	0
Other Coverage	0	0
Monthly Medical and MH Expenditures - All Funds	\$2,639	\$2,403
General Fund-Federal	\$1,319	\$1,201
General Fund-State and Other Sources	\$1,319	\$1,201

TOTAL

	January 2021	April 2021
Number of Employed Clients/Non-Clients	66	68
Number Employed 0-91 Days with Firm	0	2
Number Employed 92-365 Days with Firm	6	4
Number Employed 366+ Days with Firm	60	62
Associated Medicaid Clients	100	102
Family Medical/Pregnant Women	11	8
Children's Medical and SCHIP	45	45
New Adult	44	49
Persons with Disabilities	0	0
Other Coverage	0	0
Monthly Medical and MH Expenditures - All Funds	\$30,494	\$31,225
General Fund-Federal	\$23,669	\$24,991
General Fund-State and Other Sources	\$6,825	\$6,234

DATA SOURCES: This report is based on the analysis of Automated Client Eligibility System (ACES) employer name data linked to ProviderOne eligibility data. ACES employer name information does not permit the identification of separately owned franchises operating under the same business name. The employer name information used in this report is self-reported; it is not a required element of the application for public assistance and is not independently verified by DSHS.

381. ROCKWOOD CLINIC

Clients and non-clients with dependents with Washington Apple Health coverage, by type of coverage

Associated Washington Apple Health (Medicaid) clients and estimated medical and mental health expenditures PREPARED BY: DSHS Research and Data Analysis Division, October 2021

Employed Medicaid clients and their Medicaid-covered dependents

	January 2021	April 2021
Number of Employed Clients	21	19
Number Employed 0-91 Days with Firm	0	0
Number Employed 92-365 Days with Firm	1	0
Number Employed 366+ Days with Firm	20	19
Associated Medicaid Clients	62	55
Family Medical/Pregnant Women	7	4
Children's Medical and SCHIP	36	31
New Adult	19	20
Persons with Disabilities	0	0
Other Coverage	0	0
Monthly Medical and MH Expenditures - All Funds	\$17,178	\$15,389
General Fund-Federal	\$12,225	\$11,523
General Fund-State and Other Sources	\$4,952	\$3,866

Non-client individuals with dependents with Medicaid coverage

	January 2021	April 2021
Number of Employed Non-Clients	46	47
Number Employed 0-91 Days with Firm	0	0
Number Employed 92-365 Days with Firm	0	0
Number Employed 366+ Days with Firm	46	47
Associated Medicaid Clients	65	66
Family Medical/Pregnant Women	0	0
Children's Medical and SCHIP	63	63
New Adult	2	3
Persons with Disabilities	0	0
Other Coverage	0	0
Monthly Medical and MH Expenditures - All Funds	\$12,400	\$12,801
General Fund-Federal	\$7,187	\$7,551
General Fund-State and Other Sources	\$5,214	\$5,250

TOTAL

	January 2021	April 2021
Number of Employed Clients/Non-Clients	67	66
Number Employed 0-91 Days with Firm	0	0
Number Employed 92-365 Days with Firm	1	0
Number Employed 366+ Days with Firm	66	66
Associated Medicaid Clients	127	121
Family Medical/Pregnant Women	7	4
Children's Medical and SCHIP	99	94
New Adult	21	23
Persons with Disabilities	0	0
Other Coverage	0	0
Monthly Medical and MH Expenditures - All Funds	\$29,578	\$28,190
General Fund-Federal	\$19,412	\$19,074
General Fund-State and Other Sources	\$10,166	\$9,116

DATA SOURCES: This report is based on the analysis of Automated Client Eligibility System (ACES) employer name data linked to ProviderOne eligibility data. ACES employer name information does not permit the identification of separately owned franchises operating under the same business name. The employer name information used in this report is self-reported; it is not a required element of the application for public assistance and is not independently verified by DSHS.

382. BLUE STAR GROWERS

Clients and non-clients with dependents with Washington Apple Health coverage, by type of coverage

Associated Washington Apple Health (Medicaid) clients and estimated medical and mental health expenditures PREPARED BY: DSHS Research and Data Analysis Division, October 2021

Employed Medicaid clients and their Medicaid-covered dependents

	January 2021	April 2021
Number of Employed Clients	41	36
Number Employed 0-91 Days with Firm	0	0
Number Employed 92-365 Days with Firm	10	8
Number Employed 366+ Days with Firm	31	28
Associated Medicaid Clients	103	92
Family Medical/Pregnant Women	8	6
Children's Medical and SCHIP	60	52
New Adult	35	34
Persons with Disabilities	0	0
Other Coverage	0	0
Monthly Medical and MH Expenditures - All Funds	\$28,409	\$25,689
General Fund-Federal	\$20,986	\$19,435
General Fund-State and Other Sources	\$7,423	\$6,255

Non-client individuals with dependents with Medicaid coverage

	January 2021	April 2021
Number of Employed Non-Clients	28	27
Number Employed 0-91 Days with Firm	1	1
Number Employed 92-365 Days with Firm	0	1
Number Employed 366+ Days with Firm	27	25
Associated Medicaid Clients	34	36
Family Medical/Pregnant Women	0	0
Children's Medical and SCHIP	31	31
New Adult	3	5
Persons with Disabilities	0	0
Other Coverage	0	0
Monthly Medical and MH Expenditures - All Funds	\$6,871	\$7,669
General Fund-Federal	\$4,091	\$4,873
General Fund-State and Other Sources	\$2,780	\$2,796

TOTAL

	January 2021	April 2021
Number of Employed Clients/Non-Clients	69	63
Number Employed 0-91 Days with Firm	1	1
Number Employed 92-365 Days with Firm	10	9
Number Employed 366+ Days with Firm	58	53
Associated Medicaid Clients	137	128
Family Medical/Pregnant Women	8	6
Children's Medical and SCHIP	91	83
New Adult	38	39
Persons with Disabilities	0	0
Other Coverage	0	0
Monthly Medical and MH Expenditures - All Funds	\$35,280	\$33,358
General Fund-Federal	\$25,077	\$24,308
General Fund-State and Other Sources	\$10,203	\$9,051

DATA SOURCES: This report is based on the analysis of Automated Client Eligibility System (ACES) employer name data linked to ProviderOne eligibility data. ACES employer name information does not permit the identification of separately owned franchises operating under the same business name. The employer name information used in this report is self-reported; it is not a required element of the application for public assistance and is not independently verified by DSHS.

382. MANOR CARE

Clients and non-clients with dependents with Washington Apple Health coverage, by type of coverage

Associated Washington Apple Health (Medicaid) clients and estimated medical and mental health expenditures PREPARED BY: DSHS Research and Data Analysis Division, October 2021

Employed Medicaid clients and their Medicaid-covered dependents

	January 2021	April 2021
Number of Employed Clients	42	44
Number Employed 0-91 Days with Firm	1	3
Number Employed 92-365 Days with Firm	7	7
Number Employed 366+ Days with Firm	34	34
Associated Medicaid Clients	96	113
Family Medical/Pregnant Women	15	15
Children's Medical and SCHIP	46	60
New Adult	34	37
Persons with Disabilities	1	1
Other Coverage	0	0
Monthly Medical and MH Expenditures - All Funds	\$28,551	\$32,334
General Fund-Federal	\$20,811	\$23,277
General Fund-State and Other Sources	\$7,740	\$9,058

Non-client individuals with dependents with Medicaid coverage

	January 2021	April 2021
Number of Employed Non-Clients	23	23
Number Employed 0-91 Days with Firm	0	0
Number Employed 92-365 Days with Firm	0	1
Number Employed 366+ Days with Firm	23	22
Associated Medicaid Clients	39	37
Family Medical/Pregnant Women	0	0
Children's Medical and SCHIP	39	37
New Adult	0	0
Persons with Disabilities	0	0
Other Coverage	0	0
Monthly Medical and MH Expenditures - All Funds	\$7,202	\$6,833
General Fund-Federal	\$3,684	\$3,499
General Fund-State and Other Sources	\$3,519	\$3,334

TOTAL

	January 2021	April 2021
Number of Employed Clients/Non-Clients	65	67
Number Employed 0-91 Days with Firm	1	3
Number Employed 92-365 Days with Firm	7	8
Number Employed 366+ Days with Firm	57	56
Associated Medicaid Clients	135	150
Family Medical/Pregnant Women	15	15
Children's Medical and SCHIP	85	97
New Adult	34	37
Persons with Disabilities	1	1
Other Coverage	0	0
Monthly Medical and MH Expenditures - All Funds	\$35,753	\$39,167
General Fund-Federal	\$24,494	\$26,775
General Fund-State and Other Sources	\$11,259	\$12,392

DATA SOURCES: This report is based on the analysis of Automated Client Eligibility System (ACES) employer name data linked to ProviderOne eligibility data. ACES employer name information does not permit the identification of separately owned franchises operating under the same business name. The employer name information used in this report is self-reported; it is not a required element of the application for public assistance and is not independently verified by DSHS.

382. OASIS FARMS INC

Clients and non-clients with dependents with Washington Apple Health coverage, by type of coverage

Associated Washington Apple Health (Medicaid) clients and estimated medical and mental health expenditures PREPARED BY: DSHS Research and Data Analysis Division, October 2021

Employed Medicaid clients and their Medicaid-covered dependents

	January 2021	April 2021
Number of Employed Clients	17	16
Number Employed 0-91 Days with Firm	0	1
Number Employed 92-365 Days with Firm	6	4
Number Employed 366+ Days with Firm	11	11
Associated Medicaid Clients	36	35
Family Medical/Pregnant Women	4	4
Children's Medical and SCHIP	19	20
New Adult	13	11
Persons with Disabilities	0	0
Other Coverage	0	0
Monthly Medical and MH Expenditures - All Funds	\$10,289	\$9,722
General Fund-Federal	\$7,521	\$6,911
General Fund-State and Other Sources	\$2,768	\$2,811

Non-client individuals with dependents with Medicaid coverage

	January 2021	April 2021
Number of Employed Non-Clients	48	51
Number Employed 0-91 Days with Firm	3	4
Number Employed 92-365 Days with Firm	8	7
Number Employed 366+ Days with Firm	37	40
Associated Medicaid Clients	97	102
Family Medical/Pregnant Women	0	0
Children's Medical and SCHIP	94	98
New Adult	3	4
Persons with Disabilities	0	0
Other Coverage	0	0
Monthly Medical and MH Expenditures - All Funds	\$18,208	\$19,301
General Fund-Federal	\$9,231	\$9,913
General Fund-State and Other Sources	\$8,977	\$9,388

TOTAL

	January 2021	April 2021
Number of Employed Clients/Non-Clients	65	67
Number Employed 0-91 Days with Firm	3	5
Number Employed 92-365 Days with Firm	14	11
Number Employed 366+ Days with Firm	48	51
Associated Medicaid Clients	133	137
Family Medical/Pregnant Women	4	4
Children's Medical and SCHIP	113	118
New Adult	16	15
Persons with Disabilities	0	0
Other Coverage	0	0
Monthly Medical and MH Expenditures - All Funds	\$28,498	\$29,023
General Fund-Federal	\$16,753	\$16,824
General Fund-State and Other Sources	\$11,745	\$12,199

DATA SOURCES: This report is based on the analysis of Automated Client Eligibility System (ACES) employer name data linked to ProviderOne eligibility data. ACES employer name information does not permit the identification of separately owned franchises operating under the same business name. The employer name information used in this report is self-reported; it is not a required element of the application for public assistance and is not independently verified by DSHS.

385. EVERGREEN STATE COLLEGE

Clients and non-clients with dependents with Washington Apple Health coverage, by type of coverage

Associated Washington Apple Health (Medicaid) clients and estimated medical and mental health expenditures PREPARED BY: DSHS Research and Data Analysis Division, October 2021

Employed Medicaid clients and their Medicaid-covered dependents

	January 2021	April 2021
Number of Employed Clients	66	55
Number Employed 0-91 Days with Firm	2	0
Number Employed 92-365 Days with Firm	15	18
Number Employed 366+ Days with Firm	49	37
Associated Medicaid Clients	77	63
Family Medical/Pregnant Women	8	3
Children's Medical and SCHIP	12	9
New Adult	57	51
Persons with Disabilities	0	0
Other Coverage	0	0
Monthly Medical and MH Expenditures - All Funds	\$28,501	\$23,263
General Fund-Federal	\$25,160	\$21,393
General Fund-State and Other Sources	\$3,340	\$1,870

Non-client individuals with dependents with Medicaid coverage

	January 2021	April 2021
Number of Employed Non-Clients	4	6
Number Employed 0-91 Days with Firm	0	0
Number Employed 92-365 Days with Firm	0	0
Number Employed 366+ Days with Firm	4	6
Associated Medicaid Clients	9	11
Family Medical/Pregnant Women	0	0
Children's Medical and SCHIP	9	10
New Adult	0	1
Persons with Disabilities	0	0
Other Coverage	0	0
Monthly Medical and MH Expenditures - All Funds	\$1,663	\$2,245
General Fund-Federal	\$832	\$1,341
General Fund-State and Other Sources	\$832	\$904

TOTAL

	January 2021	April 2021
Number of Employed Clients/Non-Clients	70	61
Number Employed 0-91 Days with Firm	2	0
Number Employed 92-365 Days with Firm	15	18
Number Employed 366+ Days with Firm	53	43
Associated Medicaid Clients	86	74
Family Medical/Pregnant Women	8	3
Children's Medical and SCHIP	21	19
New Adult	57	52
Persons with Disabilities	0	0
Other Coverage	0	0
Monthly Medical and MH Expenditures - All Funds	\$30,164	\$25,508
General Fund-Federal	\$25,992	\$22,735
General Fund-State and Other Sources	\$4,172	\$2,774

DATA SOURCES: This report is based on the analysis of Automated Client Eligibility System (ACES) employer name data linked to ProviderOne eligibility data. ACES employer name information does not permit the identification of separately owned franchises operating under the same business name. The employer name information used in this report is self-reported; it is not a required element of the application for public assistance and is not independently verified by DSHS.

385. MOLLY MAIDS

Clients and non-clients with dependents with Washington Apple Health coverage, by type of coverage

Associated Washington Apple Health (Medicaid) clients and estimated medical and mental health expenditures PREPARED BY: DSHS Research and Data Analysis Division, October 2021

Employed Medicaid clients and their Medicaid-covered dependents

	January 2021	April 2021
Number of Employed Clients	6	8
Number Employed 0-91 Days with Firm	0	1
Number Employed 92-365 Days with Firm	2	1
Number Employed 366+ Days with Firm	4	6
Associated Medicaid Clients	13	17
Family Medical/Pregnant Women	0	0
Children's Medical and SCHIP	7	10
New Adult	6	7
Persons with Disabilities	0	0
Other Coverage	0	0
Monthly Medical and MH Expenditures - All Funds	\$3,686	\$4,640
General Fund-Federal	\$2,992	\$3,660
General Fund-State and Other Sources	\$695	\$980

Non-client individuals with dependents with Medicaid coverage

	January 2021	April 2021
Number of Employed Non-Clients	58	59
Number Employed 0-91 Days with Firm	0	3
Number Employed 92-365 Days with Firm	4	5
Number Employed 366+ Days with Firm	54	51
Associated Medicaid Clients	104	105
Family Medical/Pregnant Women	0	0
Children's Medical and SCHIP	102	103
New Adult	2	2
Persons with Disabilities	0	0
Other Coverage	0	0
Monthly Medical and MH Expenditures - All Funds	\$19,422	\$19,606
General Fund-Federal	\$9,842	\$9,934
General Fund-State and Other Sources	\$9,580	\$9,672

TOTAL

	January 2021	April 2021
Number of Employed Clients/Non-Clients	64	67
Number Employed 0-91 Days with Firm	0	4
Number Employed 92-365 Days with Firm	6	6
Number Employed 366+ Days with Firm	58	57
Associated Medicaid Clients	117	122
Family Medical/Pregnant Women	0	0
Children's Medical and SCHIP	109	113
New Adult	8	9
Persons with Disabilities	0	0
Other Coverage	0	0
Monthly Medical and MH Expenditures - All Funds	\$23,108	\$24,246
General Fund-Federal	\$12,833	\$13,594
General Fund-State and Other Sources	\$10,275	\$10,652

DATA SOURCES: This report is based on the analysis of Automated Client Eligibility System (ACES) employer name data linked to ProviderOne eligibility data. ACES employer name information does not permit the identification of separately owned franchises operating under the same business name. The employer name information used in this report is self-reported; it is not a required element of the application for public assistance and is not independently verified by DSHS.

385. RICHLAND SCHOOL DISTRICT

Clients and non-clients with dependents with Washington Apple Health coverage, by type of coverage

Associated Washington Apple Health (Medicaid) clients and estimated medical and mental health expenditures PREPARED BY: DSHS Research and Data Analysis Division, October 2021

Employed Medicaid clients and their Medicaid-covered dependents

	January 2021	April 2021
Number of Employed Clients	43	46
Number Employed 0-91 Days with Firm	2	0
Number Employed 92-365 Days with Firm	3	7
Number Employed 366+ Days with Firm	38	39
Associated Medicaid Clients	106	109
Family Medical/Pregnant Women	5	8
Children's Medical and SCHIP	53	56
New Adult	45	42
Persons with Disabilities	3	3
Other Coverage	0	0
Monthly Medical and MH Expenditures - All Funds	\$31,760	\$32,381
General Fund-Federal	\$24,520	\$24,257
General Fund-State and Other Sources	\$7,239	\$8,124

Non-client individuals with dependents with Medicaid coverage

	January 2021	April 2021
Number of Employed Non-Clients	20	22
Number Employed 0-91 Days with Firm	0	0
Number Employed 92-365 Days with Firm	0	1
Number Employed 366+ Days with Firm	20	21
Associated Medicaid Clients	28	29
Family Medical/Pregnant Women	0	0
Children's Medical and SCHIP	26	27
New Adult	2	2
Persons with Disabilities	0	0
Other Coverage	0	0
Monthly Medical and MH Expenditures - All Funds	\$5,590	\$5,775
General Fund-Federal	\$3,370	\$3,462
General Fund-State and Other Sources	\$2,220	\$2,312

TOTAL

	January 2021	April 2021
Number of Employed Clients/Non-Clients	63	68
Number Employed 0-91 Days with Firm	2	0
Number Employed 92-365 Days with Firm	3	8
Number Employed 366+ Days with Firm	58	60
Associated Medicaid Clients	134	138
Family Medical/Pregnant Women	5	8
Children's Medical and SCHIP	79	83
New Adult	47	44
Persons with Disabilities	3	3
Other Coverage	0	0
Monthly Medical and MH Expenditures - All Funds	\$37,350	\$38,156
General Fund-Federal	\$27,890	\$27,719
General Fund-State and Other Sources	\$9,459	\$10,436

DATA SOURCES: This report is based on the analysis of Automated Client Eligibility System (ACES) employer name data linked to ProviderOne eligibility data. ACES employer name information does not permit the identification of separately owned franchises operating under the same business name. The employer name information used in this report is self-reported; it is not a required element of the application for public assistance and is not independently verified by DSHS.

388. AARP

Clients and non-clients with dependents with Washington Apple Health coverage, by type of coverage

Associated Washington Apple Health (Medicaid) clients and estimated medical and mental health expenditures PREPARED BY: DSHS Research and Data Analysis Division, October 2021

Employed Medicaid clients and their Medicaid-covered dependents

	January 2021	April 2021
Number of Employed Clients	63	61
Number Employed 0-91 Days with Firm	0	0
Number Employed 92-365 Days with Firm	7	1
Number Employed 366+ Days with Firm	56	60
Associated Medicaid Clients	49	46
Family Medical/Pregnant Women	1	1
Children's Medical and SCHIP	1	1
New Adult	33	31
Persons with Disabilities	7	6
Other Coverage	7	7
Monthly Medical and MH Expenditures - All Funds	\$20,195	\$19,221
General Fund-Federal	\$15,983	\$15,114
General Fund-State and Other Sources	\$4,212	\$4,108

Non-client individuals with dependents with Medicaid coverage

	January 2021	April 2021
Number of Employed Non-Clients	3	3
Number Employed 0-91 Days with Firm	0	0
Number Employed 92-365 Days with Firm	0	0
Number Employed 366+ Days with Firm	3	3
Associated Medicaid Clients	2	2
Family Medical/Pregnant Women	0	0
Children's Medical and SCHIP	1	1
New Adult	1	1
Persons with Disabilities	0	0
Other Coverage	0	0
Monthly Medical and MH Expenditures - All Funds	\$584	\$584
General Fund-Federal	\$483	\$483
General Fund-State and Other Sources	\$100	\$100

TOTAL

	January 2021	April 2021
Number of Employed Clients/Non-Clients	66	64
Number Employed 0-91 Days with Firm	0	0
Number Employed 92-365 Days with Firm	7	1
Number Employed 366+ Days with Firm	59	63
Associated Medicaid Clients	51	48
Family Medical/Pregnant Women	1	1
Children's Medical and SCHIP	2	2
New Adult	34	32
Persons with Disabilities	7	6
Other Coverage	7	7
Monthly Medical and MH Expenditures - All Funds	\$20,779	\$19,805
General Fund-Federal	\$16,467	\$15,597
General Fund-State and Other Sources	\$4,312	\$4,208

DATA SOURCES: This report is based on the analysis of Automated Client Eligibility System (ACES) employer name data linked to ProviderOne eligibility data. ACES employer name information does not permit the identification of separately owned franchises operating under the same business name. The employer name information used in this report is self-reported; it is not a required element of the application for public assistance and is not independently verified by DSHS.

388. COLUMBIA ORCHARDS

Clients and non-clients with dependents with Washington Apple Health coverage, by type of coverage

Associated Washington Apple Health (Medicaid) clients and estimated medical and mental health expenditures PREPARED BY: DSHS Research and Data Analysis Division, October 2021

Employed Medicaid clients and their Medicaid-covered dependents

	January 2021	April 2021
Number of Employed Clients	13	7
Number Employed 0-91 Days with Firm	1	0
Number Employed 92-365 Days with Firm	2	2
Number Employed 366+ Days with Firm	10	5
Associated Medicaid Clients	33	15
Family Medical/Pregnant Women	0	0
Children's Medical and SCHIP	25	11
New Adult	8	4
Persons with Disabilities	0	0
Other Coverage	0	0
Monthly Medical and MH Expenditures - All Funds	\$7,811	\$3,628
General Fund-Federal	\$5,437	\$2,580
General Fund-State and Other Sources	\$2,374	\$1,048

Non-client individuals with dependents with Medicaid coverage

	January 2021	April 2021
Number of Employed Non-Clients	54	56
Number Employed 0-91 Days with Firm	2	3
Number Employed 92-365 Days with Firm	5	5
Number Employed 366+ Days with Firm	47	48
Associated Medicaid Clients	112	125
Family Medical/Pregnant Women	0	0
Children's Medical and SCHIP	106	118
New Adult	6	7
Persons with Disabilities	0	0
Other Coverage	0	0
Monthly Medical and MH Expenditures - All Funds	\$21,528	\$24,145
General Fund-Federal	\$11,409	\$12,908
General Fund-State and Other Sources	\$10,119	\$11,236

TOTAL

	January 2021	April 2021
Number of Employed Clients/Non-Clients	67	63
Number Employed 0-91 Days with Firm	3	3
Number Employed 92-365 Days with Firm	7	7
Number Employed 366+ Days with Firm	57	53
Associated Medicaid Clients	145	140
Family Medical/Pregnant Women	0	0
Children's Medical and SCHIP	131	129
New Adult	14	11
Persons with Disabilities	0	0
Other Coverage	0	0
Monthly Medical and MH Expenditures - All Funds	\$29,339	\$27,773
General Fund-Federal	\$16,845	\$15,488
General Fund-State and Other Sources	\$12,493	\$12,285

DATA SOURCES: This report is based on the analysis of Automated Client Eligibility System (ACES) employer name data linked to ProviderOne eligibility data. ACES employer name information does not permit the identification of separately owned franchises operating under the same business name. The employer name information used in this report is self-reported; it is not a required element of the application for public assistance and is not independently verified by DSHS.

388. FARMER'S INSURANCE

Clients and non-clients with dependents with Washington Apple Health coverage, by type of coverage

Associated Washington Apple Health (Medicaid) clients and estimated medical and mental health expenditures PREPARED BY: DSHS Research and Data Analysis Division, October 2021

Employed Medicaid clients and their Medicaid-covered dependents

	January 2021	April 2021
Number of Employed Clients	38	38
Number Employed 0-91 Days with Firm	3	2
Number Employed 92-365 Days with Firm	4	6
Number Employed 366+ Days with Firm	31	30
Associated Medicaid Clients	82	80
Family Medical/Pregnant Women	8	9
Children's Medical and SCHIP	41	40
New Adult	33	31
Persons with Disabilities	0	0
Other Coverage	0	0
Monthly Medical and MH Expenditures - All Funds	\$24,105	\$23,544
General Fund-Federal	\$18,369	\$17,706
General Fund-State and Other Sources	\$5,736	\$5,838

Non-client individuals with dependents with Medicaid coverage

	January 2021	April 2021
Number of Employed Non-Clients	27	27
Number Employed 0-91 Days with Firm	0	0
Number Employed 92-365 Days with Firm	0	0
Number Employed 366+ Days with Firm	27	27
Associated Medicaid Clients	39	40
Family Medical/Pregnant Women	0	0
Children's Medical and SCHIP	37	38
New Adult	2	2
Persons with Disabilities	0	0
Other Coverage	0	0
Monthly Medical and MH Expenditures - All Funds	\$7,616	\$7,804
General Fund-Federal	\$4,492	\$4,532
General Fund-State and Other Sources	\$3,123	\$3,272

TOTAL

	January 2021	April 2021
Number of Employed Clients/Non-Clients	65	65
Number Employed 0-91 Days with Firm	3	2
Number Employed 92-365 Days with Firm	4	6
Number Employed 366+ Days with Firm	58	57
Associated Medicaid Clients	121	120
Family Medical/Pregnant Women	8	9
Children's Medical and SCHIP	78	78
New Adult	35	33
Persons with Disabilities	0	0
Other Coverage	0	0
Monthly Medical and MH Expenditures - All Funds	\$31,721	\$31,348
General Fund-Federal	\$22,861	\$22,237
General Fund-State and Other Sources	\$8,859	\$9,111

DATA SOURCES: This report is based on the analysis of Automated Client Eligibility System (ACES) employer name data linked to ProviderOne eligibility data. ACES employer name information does not permit the identification of separately owned franchises operating under the same business name. The employer name information used in this report is self-reported; it is not a required element of the application for public assistance and is not independently verified by DSHS.

391. ADECCO

Clients and non-clients with dependents with Washington Apple Health coverage, by type of coverage

Associated Washington Apple Health (Medicaid) clients and estimated medical and mental health expenditures PREPARED BY: DSHS Research and Data Analysis Division, October 2021

Employed Medicaid clients and their Medicaid-covered dependents

	January 2021	April 2021
Number of Employed Clients	44	44
Number Employed 0-91 Days with Firm	2	2
Number Employed 92-365 Days with Firm	12	10
Number Employed 366+ Days with Firm	30	32
Associated Medicaid Clients	65	61
Family Medical/Pregnant Women	8	6
Children's Medical and SCHIP	19	16
New Adult	38	37
Persons with Disabilities	0	2
Other Coverage	0	0
Monthly Medical and MH Expenditures - All Funds	\$22,033	\$21,694
General Fund-Federal	\$18,290	\$17,929
General Fund-State and Other Sources	\$3,743	\$3,765

Non-client individuals with dependents with Medicaid coverage

	January 2021	April 2021
Number of Employed Non-Clients	21	20
Number Employed 0-91 Days with Firm	0	0
Number Employed 92-365 Days with Firm	2	1
Number Employed 366+ Days with Firm	19	19
Associated Medicaid Clients	34	33
Family Medical/Pregnant Women	0	0
Children's Medical and SCHIP	32	31
New Adult	2	2
Persons with Disabilities	0	0
Other Coverage	0	0
Monthly Medical and MH Expenditures - All Funds	\$6,684	\$6,497
General Fund-Federal	\$4,136	\$4,071
General Fund-State and Other Sources	\$2,548	\$2,427

TOTAL

	January 2021	April 2021
Number of Employed Clients/Non-Clients	65	64
Number Employed 0-91 Days with Firm	2	2
Number Employed 92-365 Days with Firm	14	11
Number Employed 366+ Days with Firm	49	51
Associated Medicaid Clients	99	94
Family Medical/Pregnant Women	8	6
Children's Medical and SCHIP	51	47
New Adult	40	39
Persons with Disabilities	0	2
Other Coverage	0	0
Monthly Medical and MH Expenditures - All Funds	\$28,717	\$28,191
General Fund-Federal	\$22,426	\$22,000
General Fund-State and Other Sources	\$6,291	\$6,192

DATA SOURCES: This report is based on the analysis of Automated Client Eligibility System (ACES) employer name data linked to ProviderOne eligibility data. ACES employer name information does not permit the identification of separately owned franchises operating under the same business name. The employer name information used in this report is self-reported; it is not a required element of the application for public assistance and is not independently verified by DSHS.

391. HOPE HUMAN SERVICES

Clients and non-clients with dependents with Washington Apple Health coverage, by type of coverage

Associated Washington Apple Health (Medicaid) clients and estimated medical and mental health expenditures PREPARED BY: DSHS Research and Data Analysis Division, October 2021

Employed Medicaid clients and their Medicaid-covered dependents

	January 2021	April 2021
Number of Employed Clients	48	52
Number Employed 0-91 Days with Firm	5	1
Number Employed 92-365 Days with Firm	13	16
Number Employed 366+ Days with Firm	30	35
Associated Medicaid Clients	129	134
Family Medical/Pregnant Women	10	9
Children's Medical and SCHIP	74	76
New Adult	43	46
Persons with Disabilities	2	3
Other Coverage	0	0
Monthly Medical and MH Expenditures - All Funds	\$36,490	\$38,363
General Fund-Federal	\$26,476	\$27,986
General Fund-State and Other Sources	\$10,015	\$10,377

Non-client individuals with dependents with Medicaid coverage

	January 2021	April 2021
Number of Employed Non-Clients	17	12
Number Employed 0-91 Days with Firm	0	0
Number Employed 92-365 Days with Firm	4	2
Number Employed 366+ Days with Firm	13	10
Associated Medicaid Clients	33	26
Family Medical/Pregnant Women	0	0
Children's Medical and SCHIP	29	22
New Adult	4	4
Persons with Disabilities	0	0
Other Coverage	0	0
Monthly Medical and MH Expenditures - All Funds	\$6,906	\$5,567
General Fund-Federal	\$4,218	\$3,492
General Fund-State and Other Sources	\$2,688	\$2,075

TOTAL

	January 2021	April 2021
Number of Employed Clients/Non-Clients	65	64
Number Employed 0-91 Days with Firm	5	1
Number Employed 92-365 Days with Firm	17	18
Number Employed 366+ Days with Firm	43	45
Associated Medicaid Clients	162	160
Family Medical/Pregnant Women	10	9
Children's Medical and SCHIP	103	98
New Adult	47	50
Persons with Disabilities	2	3
Other Coverage	0	0
Monthly Medical and MH Expenditures - All Funds	\$43,396	\$43,930
General Fund-Federal	\$30,693	\$31,479
General Fund-State and Other Sources	\$12,703	\$12,452

DATA SOURCES: This report is based on the analysis of Automated Client Eligibility System (ACES) employer name data linked to ProviderOne eligibility data. ACES employer name information does not permit the identification of separately owned franchises operating under the same business name. The employer name information used in this report is self-reported; it is not a required element of the application for public assistance and is not independently verified by DSHS.

391. WAPATO SCHOOL DISTRICT

Clients and non-clients with dependents with Washington Apple Health coverage, by type of coverage

Associated Washington Apple Health (Medicaid) clients and estimated medical and mental health expenditures PREPARED BY: DSHS Research and Data Analysis Division, October 2021

Employed Medicaid clients and their Medicaid-covered dependents

	January 2021	April 2021
Number of Employed Clients	32	29
Number Employed 0-91 Days with Firm	0	0
Number Employed 92-365 Days with Firm	5	1
Number Employed 366+ Days with Firm	27	28
Associated Medicaid Clients	82	70
Family Medical/Pregnant Women	4	3
Children's Medical and SCHIP	48	40
New Adult	29	26
Persons with Disabilities	1	1
Other Coverage	0	0
Monthly Medical and MH Expenditures - All Funds	\$22,296	\$19,200
General Fund-Federal	\$16,699	\$14,577
General Fund-State and Other Sources	\$5,597	\$4,624

Non-client individuals with dependents with Medicaid coverage

	January 2021	April 2021
Number of Employed Non-Clients	34	34
Number Employed 0-91 Days with Firm	0	0
Number Employed 92-365 Days with Firm	0	0
Number Employed 366+ Days with Firm	34	34
Associated Medicaid Clients	58	60
Family Medical/Pregnant Women	0	0
Children's Medical and SCHIP	56	57
New Adult	2	3
Persons with Disabilities	0	0
Other Coverage	0	0
Monthly Medical and MH Expenditures - All Funds	\$11,129	\$11,713
General Fund-Federal	\$6,222	\$6,705
General Fund-State and Other Sources	\$4,907	\$5,008

TOTAL

	January 2021	April 2021
Number of Employed Clients/Non-Clients	66	63
Number Employed 0-91 Days with Firm	0	0
Number Employed 92-365 Days with Firm	5	1
Number Employed 366+ Days with Firm	61	62
Associated Medicaid Clients	140	130
Family Medical/Pregnant Women	4	3
Children's Medical and SCHIP	104	97
New Adult	31	29
Persons with Disabilities	1	1
Other Coverage	0	0
Monthly Medical and MH Expenditures - All Funds	\$33,425	\$30,913
General Fund-Federal	\$22,921	\$21,282
General Fund-State and Other Sources	\$10,505	\$9,631

DATA SOURCES: This report is based on the analysis of Automated Client Eligibility System (ACES) employer name data linked to ProviderOne eligibility data. ACES employer name information does not permit the identification of separately owned franchises operating under the same business name. The employer name information used in this report is self-reported; it is not a required element of the application for public assistance and is not independently verified by DSHS.

394. FRANKLIN PIERCE SCHOOL DISTRICT

Clients and non-clients with dependents with Washington Apple Health coverage, by type of coverage Associated Washington Apple Health (Medicaid) clients and estimated medical and mental health expenditures PREPARED BY: DSHS Research and Data Analysis Division, October 2021

Employed Medicaid clients and their Medicaid-covered dependents

	January 2021	April 2021
Number of Employed Clients	34	31
Number Employed 0-91 Days with Firm	0	0
Number Employed 92-365 Days with Firm	3	1
Number Employed 366+ Days with Firm	31	30
Associated Medicaid Clients	91	79
Family Medical/Pregnant Women	5	5
Children's Medical and SCHIP	48	39
New Adult	35	32
Persons with Disabilities	3	3
Other Coverage	0	0
Monthly Medical and MH Expenditures - All Funds	\$26,566	\$23,707
General Fund-Federal	\$19,982	\$17,978
General Fund-State and Other Sources	\$6,584	\$5,728

Non-client individuals with dependents with Medicaid coverage

	January 2021	April 2021
Number of Employed Non-Clients	31	32
Number Employed 0-91 Days with Firm	0	0
Number Employed 92-365 Days with Firm	0	0
Number Employed 366+ Days with Firm	31	32
Associated Medicaid Clients	58	63
Family Medical/Pregnant Women	1	0
Children's Medical and SCHIP	55	62
New Adult	2	1
Persons with Disabilities	0	0
Other Coverage	0	0
Monthly Medical and MH Expenditures - All Funds	\$11,371	\$11,845
General Fund-Federal	\$6,260	\$6,306
General Fund-State and Other Sources	\$5,110	\$5,539

TOTAL

	January 2021	April 2021
Number of Employed Clients/Non-Clients	65	63
Number Employed 0-91 Days with Firm	0	0
Number Employed 92-365 Days with Firm	3	1
Number Employed 366+ Days with Firm	62	62
Associated Medicaid Clients	149	142
Family Medical/Pregnant Women	6	5
Children's Medical and SCHIP	103	101
New Adult	37	33
Persons with Disabilities	3	3
Other Coverage	0	0
Monthly Medical and MH Expenditures - All Funds	\$37,937	\$35,551
General Fund-Federal	\$26,243	\$24,284
General Fund-State and Other Sources	\$11,694	\$11,267

DATA SOURCES: This report is based on the analysis of Automated Client Eligibility System (ACES) employer name data linked to ProviderOne eligibility data. ACES employer name information does not permit the identification of separately owned franchises operating under the same business name. The employer name information used in this report is self-reported; it is not a required element of the application for public assistance and is not independently verified by DSHS.

394. MAKAH TRIBAL COUNCIL

Clients and non-clients with dependents with Washington Apple Health coverage, by type of coverage Associated Washington Apple Health (Medicaid) clients and estimated medical and mental health expenditures

PREPARED BY: DSHS Research and Data Analysis Division, October 2021

Employed Medicaid clients and their Medicaid-covered dependents

	January 2021	April 2021
Number of Employed Clients	29	33
Number Employed 0-91 Days with Firm	1	0
Number Employed 92-365 Days with Firm	3	4
Number Employed 366+ Days with Firm	25	29
Associated Medicaid Clients	74	80
Family Medical/Pregnant Women	7	5
Children's Medical and SCHIP	44	45
New Adult	21	28
Persons with Disabilities	2	2
Other Coverage	0	0
Monthly Medical and MH Expenditures - All Funds	\$20,910	\$23,044
General Fund-Federal	\$14,474	\$16,881
General Fund-State and Other Sources	\$6,435	\$6,163

Non-client individuals with dependents with Medicaid coverage

	January 2021	April 2021
Number of Employed Non-Clients	35	31
Number Employed 0-91 Days with Firm	0	0
Number Employed 92-365 Days with Firm	0	0
Number Employed 366+ Days with Firm	35	31
Associated Medicaid Clients	69	63
Family Medical/Pregnant Women	1	1
Children's Medical and SCHIP	62	58
New Adult	6	4
Persons with Disabilities	0	0
Other Coverage	0	0
Monthly Medical and MH Expenditures - All Funds	\$14,254	\$12,717
General Fund-Federal	\$8,550	\$7,399
General Fund-State and Other Sources	\$5,704	\$5,319

TOTAL

	January 2021	April 2021
Number of Employed Clients/Non-Clients	64	64
Number Employed 0-91 Days with Firm	1	0
Number Employed 92-365 Days with Firm	3	4
Number Employed 366+ Days with Firm	60	60
Associated Medicaid Clients	143	143
Family Medical/Pregnant Women	8	6
Children's Medical and SCHIP	106	103
New Adult	27	32
Persons with Disabilities	2	2
Other Coverage	0	0
Monthly Medical and MH Expenditures - All Funds	\$35,164	\$35,761
General Fund-Federal	\$23,024	\$24,280
General Fund-State and Other Sources	\$12,140	\$11,481

DATA SOURCES: This report is based on the analysis of Automated Client Eligibility System (ACES) employer name data linked to ProviderOne eligibility data. ACES employer name information does not permit the identification of separately owned franchises operating under the same business name. The employer name information used in this report is self-reported; it is not a required element of the application for public assistance and is not independently verified by DSHS.

394. OLYMPIC FRUIT

Clients and non-clients with dependents with Washington Apple Health coverage, by type of coverage

Associated Washington Apple Health (Medicaid) clients and estimated medical and mental health expenditures PREPARED BY: DSHS Research and Data Analysis Division, October 2021

Employed Medicaid clients and their Medicaid-covered dependents

	January 2021	April 2021
Number of Employed Clients	31	28
Number Employed 0-91 Days with Firm	0	0
Number Employed 92-365 Days with Firm	4	3
Number Employed 366+ Days with Firm	27	25
Associated Medicaid Clients	75	65
Family Medical/Pregnant Women	7	7
Children's Medical and SCHIP	40	36
New Adult	28	22
Persons with Disabilities	0	0
Other Coverage	0	0
Monthly Medical and MH Expenditures - All Funds	\$21,506	\$18,374
General Fund-Federal	\$16,112	\$13,398
General Fund-State and Other Sources	\$5,393	\$4,976

Non-client individuals with dependents with Medicaid coverage

	January 2021	April 2021
Number of Employed Non-Clients	37	32
Number Employed 0-91 Days with Firm	0	0
Number Employed 92-365 Days with Firm	0	0
Number Employed 366+ Days with Firm	37	32
Associated Medicaid Clients	59	54
Family Medical/Pregnant Women	1	0
Children's Medical and SCHIP	55	51
New Adult	3	3
Persons with Disabilities	0	0
Other Coverage	0	0
Monthly Medical and MH Expenditures - All Funds	\$11,768	\$10,605
General Fund-Federal	\$6,678	\$6,124
General Fund-State and Other Sources	\$5,090	\$4,482

TOTAL

	January 2021	April 2021
Number of Employed Clients/Non-Clients	68	60
Number Employed 0-91 Days with Firm	0	0
Number Employed 92-365 Days with Firm	4	3
Number Employed 366+ Days with Firm	64	57
Associated Medicaid Clients	134	119
Family Medical/Pregnant Women	8	7
Children's Medical and SCHIP	95	87
New Adult	31	25
Persons with Disabilities	0	0
Other Coverage	0	0
Monthly Medical and MH Expenditures - All Funds	\$33,273	\$28,979
General Fund-Federal	\$22,790	\$19,522
General Fund-State and Other Sources	\$10,484	\$9,457

DATA SOURCES: This report is based on the analysis of Automated Client Eligibility System (ACES) employer name data linked to ProviderOne eligibility data. ACES employer name information does not permit the identification of separately owned franchises operating under the same business name. The employer name information used in this report is self-reported; it is not a required element of the application for public assistance and is not independently verified by DSHS.

394. REGAL CINEMAS

Clients and non-clients with dependents with Washington Apple Health coverage, by type of coverage

Associated Washington Apple Health (Medicaid) clients and estimated medical and mental health expenditures PREPARED BY: DSHS Research and Data Analysis Division, October 2021

Employed Medicaid clients and their Medicaid-covered dependents

	January 2021	April 2021
Number of Employed Clients	60	53
Number Employed 0-91 Days with Firm	0	0
Number Employed 92-365 Days with Firm	0	0
Number Employed 366+ Days with Firm	60	53
Associated Medicaid Clients	53	49
Family Medical/Pregnant Women	3	5
Children's Medical and SCHIP	3	5
New Adult	39	33
Persons with Disabilities	8	6
Other Coverage	0	0
Monthly Medical and MH Expenditures - All Funds	\$22,643	\$20,006
General Fund-Federal	\$18,786	\$16,319
General Fund-State and Other Sources	\$3,857	\$3,687

Non-client individuals with dependents with Medicaid coverage

	January 2021	April 2021
Number of Employed Non-Clients	7	8
Number Employed 0-91 Days with Firm	0	0
Number Employed 92-365 Days with Firm	0	0
Number Employed 366+ Days with Firm	7	8
Associated Medicaid Clients	7	8
Family Medical/Pregnant Women	0	0
Children's Medical and SCHIP	7	8
New Adult	0	0
Persons with Disabilities	0	0
Other Coverage	0	0
Monthly Medical and MH Expenditures - All Funds	\$1,288	\$1,473
General Fund-Federal	\$726	\$819
General Fund-State and Other Sources	\$562	\$654

TOTAL

	January 2021	April 2021
Number of Employed Clients/Non-Clients	67	61
Number Employed 0-91 Days with Firm	0	0
Number Employed 92-365 Days with Firm	0	0
Number Employed 366+ Days with Firm	67	61
Associated Medicaid Clients	60	57
Family Medical/Pregnant Women	3	5
Children's Medical and SCHIP	10	13
New Adult	39	33
Persons with Disabilities	8	6
Other Coverage	0	0
Monthly Medical and MH Expenditures - All Funds	\$23,931	\$21,479
General Fund-Federal	\$19,513	\$17,138
General Fund-State and Other Sources	\$4,418	\$4,341

DATA SOURCES: This report is based on the analysis of Automated Client Eligibility System (ACES) employer name data linked to ProviderOne eligibility data. ACES employer name information does not permit the identification of separately owned franchises operating under the same business name. The employer name information used in this report is self-reported; it is not a required element of the application for public assistance and is not independently verified by DSHS.

394. TRADESMEN INTERNATIONAL

Clients and non-clients with dependents with Washington Apple Health coverage, by type of coverage

Associated Washington Apple Health (Medicaid) clients and estimated medical and mental health expenditures PREPARED BY: DSHS Research and Data Analysis Division, October 2021

Employed Medicaid clients and their Medicaid-covered dependents

	January 2021	April 2021
Number of Employed Clients	47	54
Number Employed 0-91 Days with Firm	3	1
Number Employed 92-365 Days with Firm	11	11
Number Employed 366+ Days with Firm	33	42
Associated Medicaid Clients	99	105
Family Medical/Pregnant Women	11	10
Children's Medical and SCHIP	39	39
New Adult	48	55
Persons with Disabilities	1	1
Other Coverage	0	0
Monthly Medical and MH Expenditures - All Funds	\$31,708	\$34,079
General Fund-Federal	\$25,042	\$27,567
General Fund-State and Other Sources	\$6,667	\$6,512

Non-client individuals with dependents with Medicaid coverage

	January 2021	April 2021
Number of Employed Non-Clients	14	13
Number Employed 0-91 Days with Firm	1	1
Number Employed 92-365 Days with Firm	0	0
Number Employed 366+ Days with Firm	13	12
Associated Medicaid Clients	20	19
Family Medical/Pregnant Women	0	0
Children's Medical and SCHIP	19	18
New Adult	1	1
Persons with Disabilities	0	0
Other Coverage	0	0
Monthly Medical and MH Expenditures - All Funds	\$3,892	\$3,707
General Fund-Federal	\$2,412	\$2,319
General Fund-State and Other Sources	\$1,480	\$1,388

TOTAL

	January 2021	April 2021
Number of Employed Clients/Non-Clients	61	67
Number Employed 0-91 Days with Firm	4	2
Number Employed 92-365 Days with Firm	11	11
Number Employed 366+ Days with Firm	46	54
Associated Medicaid Clients	119	124
Family Medical/Pregnant Women	11	10
Children's Medical and SCHIP	58	57
New Adult	49	56
Persons with Disabilities	1	1
Other Coverage	0	0
Monthly Medical and MH Expenditures - All Funds	\$35,600	\$37,786
General Fund-Federal	\$27,453	\$29,886
General Fund-State and Other Sources	\$8,147	\$7,900

DATA SOURCES: This report is based on the analysis of Automated Client Eligibility System (ACES) employer name data linked to ProviderOne eligibility data. ACES employer name information does not permit the identification of separately owned franchises operating under the same business name. The employer name information used in this report is self-reported; it is not a required element of the application for public assistance and is not independently verified by DSHS.

399. DCYF

Clients and non-clients with dependents with Washington Apple Health coverage, by type of coverage

Associated Washington Apple Health (Medicaid) clients and estimated medical and mental health expenditures PREPARED BY: DSHS Research and Data Analysis Division, October 2021

Employed Medicaid clients and their Medicaid-covered dependents

	January 2021	April 2021
Number of Employed Clients	42	40
Number Employed 0-91 Days with Firm	2	3
Number Employed 92-365 Days with Firm	19	16
Number Employed 366+ Days with Firm	21	21
Associated Medicaid Clients	106	96
Family Medical/Pregnant Women	13	11
Children's Medical and SCHIP	61	51
New Adult	31	29
Persons with Disabilities	1	3
Other Coverage	0	2
Monthly Medical and MH Expenditures - All Funds	\$29,286	\$27,859
General Fund-Federal	\$20,577	\$19,360
General Fund-State and Other Sources	\$8,710	\$8,500

Non-client individuals with dependents with Medicaid coverage

	January 2021	April 2021
Number of Employed Non-Clients	22	23
Number Employed 0-91 Days with Firm	0	0
Number Employed 92-365 Days with Firm	3	1
Number Employed 366+ Days with Firm	19	22
Associated Medicaid Clients	48	53
Family Medical/Pregnant Women	1	1
Children's Medical and SCHIP	47	52
New Adult	0	0
Persons with Disabilities	0	0
Other Coverage	0	0
Monthly Medical and MH Expenditures - All Funds	\$9,095	\$10,019
General Fund-Federal	\$4,739	\$5,202
General Fund-State and Other Sources	\$4,355	\$4,817

TOTAL

	January 2021	April 2021
Number of Employed Clients/Non-Clients	64	63
Number Employed 0-91 Days with Firm	2	3
Number Employed 92-365 Days with Firm	22	17
Number Employed 366+ Days with Firm	40	43
Associated Medicaid Clients	154	149
Family Medical/Pregnant Women	14	12
Children's Medical and SCHIP	108	103
New Adult	31	29
Persons with Disabilities	1	3
Other Coverage	0	2
Monthly Medical and MH Expenditures - All Funds	\$38,381	\$37,878
General Fund-Federal	\$25,316	\$24,561
General Fund-State and Other Sources	\$13,065	\$13,317

DATA SOURCES: This report is based on the analysis of Automated Client Eligibility System (ACES) employer name data linked to ProviderOne eligibility data. ACES employer name information does not permit the identification of separately owned franchises operating under the same business name. The employer name information used in this report is self-reported; it is not a required element of the application for public assistance and is not independently verified by DSHS.

399. NORTH THURSTON SCHOOL DISTRICT

Clients and non-clients with dependents with Washington Apple Health coverage, by type of coverage Associated Washington Apple Health (Medicaid) clients and estimated medical and mental health expenditures PREPARED BY: DSHS Research and Data Analysis Division, October 2021

Employed Medicaid clients and their Medicaid-covered dependents

	January 2021	April 2021
Number of Employed Clients	36	38
Number Employed 0-91 Days with Firm	0	1
Number Employed 92-365 Days with Firm	2	2
Number Employed 366+ Days with Firm	34	35
Associated Medicaid Clients	105	113
Family Medical/Pregnant Women	12	12
Children's Medical and SCHIP	61	66
New Adult	30	33
Persons with Disabilities	2	2
Other Coverage	0	0
Monthly Medical and MH Expenditures - All Funds	\$29,195	\$31,315
General Fund-Federal	\$20,339	\$21,974
General Fund-State and Other Sources	\$8,855	\$9,341

Non-client individuals with dependents with Medicaid coverage

	January 2021	April 2021
Number of Employed Non-Clients	27	26
Number Employed 0-91 Days with Firm	0	0
Number Employed 92-365 Days with Firm	2	2
Number Employed 366+ Days with Firm	25	24
Associated Medicaid Clients	36	35
Family Medical/Pregnant Women	0	0
Children's Medical and SCHIP	35	33
New Adult	1	2
Persons with Disabilities	0	0
Other Coverage	0	0
Monthly Medical and MH Expenditures - All Funds	\$6,864	\$6,895
General Fund-Federal	\$3,678	\$3,858
General Fund-State and Other Sources	\$3,186	\$3,037

TOTAL

	January 2021	April 2021
Number of Employed Clients/Non-Clients	63	64
Number Employed 0-91 Days with Firm	0	1
Number Employed 92-365 Days with Firm	4	4
Number Employed 366+ Days with Firm	59	59
Associated Medicaid Clients	141	148
Family Medical/Pregnant Women	12	12
Children's Medical and SCHIP	96	99
New Adult	31	35
Persons with Disabilities	2	2
Other Coverage	0	0
Monthly Medical and MH Expenditures - All Funds	\$36,058	\$38,210
General Fund-Federal	\$24,018	\$25,831
General Fund-State and Other Sources	\$12,041	\$12,378

DATA SOURCES: This report is based on the analysis of Automated Client Eligibility System (ACES) employer name data linked to ProviderOne eligibility data. ACES employer name information does not permit the identification of separately owned franchises operating under the same business name. The employer name information used in this report is self-reported; it is not a required element of the application for public assistance and is not independently verified by DSHS.

399. TACOMA COMMUNITY COLLEGE

Clients and non-clients with dependents with Washington Apple Health coverage, by type of coverage

Associated Washington Apple Health (Medicaid) clients and estimated medical and mental health expenditures PREPARED BY: DSHS Research and Data Analysis Division, October 2021

Employed Medicaid clients and their Medicaid-covered dependents

	January 2021	April 2021
Number of Employed Clients	47	46
Number Employed 0-91 Days with Firm	1	2
Number Employed 92-365 Days with Firm	1	4
Number Employed 366+ Days with Firm	45	40
Associated Medicaid Clients	74	65
Family Medical/Pregnant Women	7	6
Children's Medical and SCHIP	25	20
New Adult	40	38
Persons with Disabilities	2	1
Other Coverage	0	0
Monthly Medical and MH Expenditures - All Funds	\$24,423	\$22,104
General Fund-Federal	\$19,868	\$18,325
General Fund-State and Other Sources	\$4,555	\$3,779

Non-client individuals with dependents with Medicaid coverage

	January 2021	April 2021
Number of Employed Non-Clients	17	17
Number Employed 0-91 Days with Firm	0	0
Number Employed 92-365 Days with Firm	1	0
Number Employed 366+ Days with Firm	16	17
Associated Medicaid Clients	19	19
Family Medical/Pregnant Women	0	0
Children's Medical and SCHIP	19	19
New Adult	0	0
Persons with Disabilities	0	0
Other Coverage	0	0
Monthly Medical and MH Expenditures - All Funds	\$3,510	\$3,508
General Fund-Federal	\$1,782	\$1,809
General Fund-State and Other Sources	\$1,727	\$1,699

TOTAL

	January 2021	April 2021
Number of Employed Clients/Non-Clients	64	63
Number Employed 0-91 Days with Firm	1	2
Number Employed 92-365 Days with Firm	2	4
Number Employed 366+ Days with Firm	61	57
Associated Medicaid Clients	93	84
Family Medical/Pregnant Women	7	6
Children's Medical and SCHIP	44	39
New Adult	40	38
Persons with Disabilities	2	1
Other Coverage	0	0
Monthly Medical and MH Expenditures - All Funds	\$27,933	\$25,612
General Fund-Federal	\$21,650	\$20,134
General Fund-State and Other Sources	\$6,283	\$5,478

DATA SOURCES: This report is based on the analysis of Automated Client Eligibility System (ACES) employer name data linked to ProviderOne eligibility data. ACES employer name information does not permit the identification of separately owned franchises operating under the same business name. The employer name information used in this report is self-reported; it is not a required element of the application for public assistance and is not independently verified by DSHS.

399. VALLEY FRUIT

Clients and non-clients with dependents with Washington Apple Health coverage, by type of coverage

Associated Washington Apple Health (Medicaid) clients and estimated medical and mental health expenditures PREPARED BY: DSHS Research and Data Analysis Division, October 2021

Employed Medicaid clients and their Medicaid-covered dependents

	January 2021	April 2021
Number of Employed Clients	29	26
Number Employed 0-91 Days with Firm	0	0
Number Employed 92-365 Days with Firm	0	0
Number Employed 366+ Days with Firm	29	26
Associated Medicaid Clients	60	52
Family Medical/Pregnant Women	3	1
Children's Medical and SCHIP	22	17
New Adult	35	34
Persons with Disabilities	0	0
Other Coverage	0	0
Monthly Medical and MH Expenditures - All Funds	\$19,241	\$17,076
General Fund-Federal	\$16,264	\$14,990
General Fund-State and Other Sources	\$2,977	\$2,086

Non-client individuals with dependents with Medicaid coverage

	January 2021	April 2021
Number of Employed Non-Clients	36	36
Number Employed 0-91 Days with Firm	0	2
Number Employed 92-365 Days with Firm	0	0
Number Employed 366+ Days with Firm	36	34
Associated Medicaid Clients	57	52
Family Medical/Pregnant Women	0	1
Children's Medical and SCHIP	53	47
New Adult	4	4
Persons with Disabilities	0	0
Other Coverage	0	0
Monthly Medical and MH Expenditures - All Funds	\$11,334	\$10,599
General Fund-Federal	\$6,542	\$6,146
General Fund-State and Other Sources	\$4,793	\$4,454

TOTAL

	January 2021	April 2021
Number of Employed Clients/Non-Clients	65	62
Number Employed 0-91 Days with Firm	0	2
Number Employed 92-365 Days with Firm	0	0
Number Employed 366+ Days with Firm	65	60
Associated Medicaid Clients	117	104
Family Medical/Pregnant Women	3	2
Children's Medical and SCHIP	75	64
New Adult	39	38
Persons with Disabilities	0	0
Other Coverage	0	0
Monthly Medical and MH Expenditures - All Funds	\$30,575	\$27,675
General Fund-Federal	\$22,805	\$21,135
General Fund-State and Other Sources	\$7,770	\$6,540

DATA SOURCES: This report is based on the analysis of Automated Client Eligibility System (ACES) employer name data linked to ProviderOne eligibility data. ACES employer name information does not permit the identification of separately owned franchises operating under the same business name. The employer name information used in this report is self-reported; it is not a required element of the application for public assistance and is not independently verified by DSHS.

403. SKAGIT VALLEY HOSPITAL

Clients and non-clients with dependents with Washington Apple Health coverage, by type of coverage

Associated Washington Apple Health (Medicaid) clients and estimated medical and mental health expenditures PREPARED BY: DSHS Research and Data Analysis Division, October 2021

Employed Medicaid clients and their Medicaid-covered dependents

	January 2021	April 2021
Number of Employed Clients	22	22
Number Employed 0-91 Days with Firm	0	1
Number Employed 92-365 Days with Firm	0	1
Number Employed 366+ Days with Firm	22	20
Associated Medicaid Clients	56	63
Family Medical/Pregnant Women	4	4
Children's Medical and SCHIP	36	40
New Adult	15	18
Persons with Disabilities	1	1
Other Coverage	0	0
Monthly Medical and MH Expenditures - All Funds	\$15,047	\$16,983
General Fund-Federal	\$10,395	\$11,937
General Fund-State and Other Sources	\$4,653	\$5,046

Non-client individuals with dependents with Medicaid coverage

	January 2021	April 2021
Number of Employed Non-Clients	41	41
Number Employed 0-91 Days with Firm	0	0
Number Employed 92-365 Days with Firm	0	0
Number Employed 366+ Days with Firm	41	41
Associated Medicaid Clients	83	81
Family Medical/Pregnant Women	0	0
Children's Medical and SCHIP	80	78
New Adult	2	2
Persons with Disabilities	1	1
Other Coverage	0	0
Monthly Medical and MH Expenditures - All Funds	\$16,272	\$15,908
General Fund-Federal	\$9,095	\$8,831
General Fund-State and Other Sources	\$7,177	\$7,077

TOTAL

	January 2021	April 2021
Number of Employed Clients/Non-Clients	63	63
Number Employed 0-91 Days with Firm	0	1
Number Employed 92-365 Days with Firm	0	1
Number Employed 366+ Days with Firm	63	61
Associated Medicaid Clients	139	144
Family Medical/Pregnant Women	4	4
Children's Medical and SCHIP	116	118
New Adult	17	20
Persons with Disabilities	2	2
Other Coverage	0	0
Monthly Medical and MH Expenditures - All Funds	\$31,320	\$32,891
General Fund-Federal	\$19,490	\$20,768
General Fund-State and Other Sources	\$11,830	\$12,124

DATA SOURCES: This report is based on the analysis of Automated Client Eligibility System (ACES) employer name data linked to ProviderOne eligibility data. ACES employer name information does not permit the identification of separately owned franchises operating under the same business name. The employer name information used in this report is self-reported; it is not a required element of the application for public assistance and is not independently verified by DSHS.

404. 24 HOUR FITNESS

Clients and non-clients with dependents with Washington Apple Health coverage, by type of coverage

Associated Washington Apple Health (Medicaid) clients and estimated medical and mental health expenditures PREPARED BY: DSHS Research and Data Analysis Division, October 2021

Employed Medicaid clients and their Medicaid-covered dependents

	January 2021	April 2021
Number of Employed Clients	44	40
Number Employed 0-91 Days with Firm	0	1
Number Employed 92-365 Days with Firm	4	4
Number Employed 366+ Days with Firm	40	35
Associated Medicaid Clients	64	56
Family Medical/Pregnant Women	6	4
Children's Medical and SCHIP	19	15
New Adult	38	36
Persons with Disabilities	1	1
Other Coverage	0	0
Monthly Medical and MH Expenditures - All Funds	\$22,102	\$19,725
General Fund-Federal	\$18,352	\$16,753
General Fund-State and Other Sources	\$3,750	\$2,972

Non-client individuals with dependents with Medicaid coverage

	January 2021	April 2021
Number of Employed Non-Clients	20	21
Number Employed 0-91 Days with Firm	0	0
Number Employed 92-365 Days with Firm	2	2
Number Employed 366+ Days with Firm	18	19
Associated Medicaid Clients	24	25
Family Medical/Pregnant Women	0	0
Children's Medical and SCHIP	24	25
New Adult	0	0
Persons with Disabilities	0	0
Other Coverage	0	0
Monthly Medical and MH Expenditures - All Funds	\$4,423	\$4,608
General Fund-Federal	\$2,403	\$2,496
General Fund-State and Other Sources	\$2,019	\$2,112

TOTAL

	January 2021	April 2021
Number of Employed Clients/Non-Clients	64	61
Number Employed 0-91 Days with Firm	0	1
Number Employed 92-365 Days with Firm	6	6
Number Employed 366+ Days with Firm	58	54
Associated Medicaid Clients	88	81
Family Medical/Pregnant Women	6	4
Children's Medical and SCHIP	43	40
New Adult	38	36
Persons with Disabilities	1	1
Other Coverage	0	0
Monthly Medical and MH Expenditures - All Funds	\$26,525	\$24,332
General Fund-Federal	\$20,755	\$19,249
General Fund-State and Other Sources	\$5,769	\$5,084

DATA SOURCES: This report is based on the analysis of Automated Client Eligibility System (ACES) employer name data linked to ProviderOne eligibility data. ACES employer name information does not permit the identification of separately owned franchises operating under the same business name. The employer name information used in this report is self-reported; it is not a required element of the application for public assistance and is not independently verified by DSHS.

404. ATLAS STAFFING

Clients and non-clients with dependents with Washington Apple Health coverage, by type of coverage

Associated Washington Apple Health (Medicaid) clients and estimated medical and mental health expenditures PREPARED BY: DSHS Research and Data Analysis Division, October 2021

Employed Medicaid clients and their Medicaid-covered dependents

	January 2021	April 2021
Number of Employed Clients	49	55
Number Employed 0-91 Days with Firm	6	5
Number Employed 92-365 Days with Firm	14	22
Number Employed 366+ Days with Firm	29	28
Associated Medicaid Clients	77	85
Family Medical/Pregnant Women	8	4
Children's Medical and SCHIP	27	30
New Adult	40	49
Persons with Disabilities	2	2
Other Coverage	0	0
Monthly Medical and MH Expenditures - All Funds	\$25,765	\$28,224
General Fund-Federal	\$20,539	\$23,491
General Fund-State and Other Sources	\$5,227	\$4,733

Non-client individuals with dependents with Medicaid coverage

	January 2021	April 2021
Number of Employed Non-Clients	11	10
Number Employed 0-91 Days with Firm	0	1
Number Employed 92-365 Days with Firm	2	1
Number Employed 366+ Days with Firm	9	8
Associated Medicaid Clients	16	16
Family Medical/Pregnant Women	0	0
Children's Medical and SCHIP	15	15
New Adult	1	1
Persons with Disabilities	0	0
Other Coverage	0	0
Monthly Medical and MH Expenditures - All Funds	\$3,169	\$3,169
General Fund-Federal	\$1,803	\$1,803
General Fund-State and Other Sources	\$1,366	\$1,366

TOTAL

	January 2021	April 2021
Number of Employed Clients/Non-Clients	60	65
Number Employed 0-91 Days with Firm	6	6
Number Employed 92-365 Days with Firm	16	23
Number Employed 366+ Days with Firm	38	36
Associated Medicaid Clients	93	101
Family Medical/Pregnant Women	8	4
Children's Medical and SCHIP	42	45
New Adult	41	50
Persons with Disabilities	2	2
Other Coverage	0	0
Monthly Medical and MH Expenditures - All Funds	\$28,935	\$31,394
General Fund-Federal	\$22,342	\$25,295
General Fund-State and Other Sources	\$6,592	\$6,099

DATA SOURCES: This report is based on the analysis of Automated Client Eligibility System (ACES) employer name data linked to ProviderOne eligibility data. ACES employer name information does not permit the identification of separately owned franchises operating under the same business name. The employer name information used in this report is self-reported; it is not a required element of the application for public assistance and is not independently verified by DSHS.

404. BELLINGHAM SCHOOL DISTRICT

Clients and non-clients with dependents with Washington Apple Health coverage, by type of coverage Associated Washington Apple Health (Medicaid) clients and estimated medical and mental health expenditures PREPARED BY: DSHS Research and Data Analysis Division, October 2021

Employed Medicaid clients and their Medicaid-covered dependents

	January 2021	April 2021
Number of Employed Clients	35	37
Number Employed 0-91 Days with Firm	1	2
Number Employed 92-365 Days with Firm	1	3
Number Employed 366+ Days with Firm	33	32
Associated Medicaid Clients	74	71
Family Medical/Pregnant Women	4	3
Children's Medical and SCHIP	32	28
New Adult	38	40
Persons with Disabilities	0	0
Other Coverage	0	0
Monthly Medical and MH Expenditures - All Funds	\$22,751	\$22,389
General Fund-Federal	\$18,649	\$18,850
General Fund-State and Other Sources	\$4,102	\$3,538

Non-client individuals with dependents with Medicaid coverage

	January 2021	April 2021
Number of Employed Non-Clients	27	26
Number Employed 0-91 Days with Firm	0	0
Number Employed 92-365 Days with Firm	0	0
Number Employed 366+ Days with Firm	27	26
Associated Medicaid Clients	47	46
Family Medical/Pregnant Women	0	0
Children's Medical and SCHIP	43	42
New Adult	4	4
Persons with Disabilities	0	0
Other Coverage	0	0
Monthly Medical and MH Expenditures - All Funds	\$9,520	\$9,335
General Fund-Federal	\$5,855	\$5,763
General Fund-State and Other Sources	\$3,665	\$3,573

TOTAL

	January 2021	April 2021
Number of Employed Clients/Non-Clients	62	63
Number Employed 0-91 Days with Firm	1	2
Number Employed 92-365 Days with Firm	1	3
Number Employed 366+ Days with Firm	60	58
Associated Medicaid Clients	121	117
Family Medical/Pregnant Women	4	3
Children's Medical and SCHIP	75	70
New Adult	42	44
Persons with Disabilities	0	0
Other Coverage	0	0
Monthly Medical and MH Expenditures - All Funds	\$32,272	\$31,724
General Fund-Federal	\$24,504	\$24,613
General Fund-State and Other Sources	\$7,767	\$7,111

DATA SOURCES: This report is based on the analysis of Automated Client Eligibility System (ACES) employer name data linked to ProviderOne eligibility data. ACES employer name information does not permit the identification of separately owned franchises operating under the same business name. The employer name information used in this report is self-reported; it is not a required element of the application for public assistance and is not independently verified by DSHS.

404. COLUMBIA REACH PACK

Clients and non-clients with dependents with Washington Apple Health coverage, by type of coverage

Associated Washington Apple Health (Medicaid) clients and estimated medical and mental health expenditures PREPARED BY: DSHS Research and Data Analysis Division, October 2021

Employed Medicaid clients and their Medicaid-covered dependents

	January 2021	April 2021
Number of Employed Clients	42	36
Number Employed 0-91 Days with Firm	0	0
Number Employed 92-365 Days with Firm	6	4
Number Employed 366+ Days with Firm	36	32
Associated Medicaid Clients	85	66
Family Medical/Pregnant Women	4	2
Children's Medical and SCHIP	47	34
New Adult	32	28
Persons with Disabilities	2	2
Other Coverage	0	0
Monthly Medical and MH Expenditures - All Funds	\$23,438	\$18,643
General Fund-Federal	\$17,815	\$14,708
General Fund-State and Other Sources	\$5,622	\$3,935

Non-client individuals with dependents with Medicaid coverage

	January 2021	April 2021
Number of Employed Non-Clients	24	23
Number Employed 0-91 Days with Firm	0	0
Number Employed 92-365 Days with Firm	0	0
Number Employed 366+ Days with Firm	24	23
Associated Medicaid Clients	35	34
Family Medical/Pregnant Women	1	1
Children's Medical and SCHIP	33	31
New Adult	1	2
Persons with Disabilities	0	0
Other Coverage	0	0
Monthly Medical and MH Expenditures - All Funds	\$6,900	\$6,931
General Fund-Federal	\$3,916	\$4,096
General Fund-State and Other Sources	\$2,984	\$2,836

TOTAL

	January 2021	April 2021
Number of Employed Clients/Non-Clients	66	59
Number Employed 0-91 Days with Firm	0	0
Number Employed 92-365 Days with Firm	6	4
Number Employed 366+ Days with Firm	60	55
Associated Medicaid Clients	120	100
Family Medical/Pregnant Women	5	3
Children's Medical and SCHIP	80	65
New Adult	33	30
Persons with Disabilities	2	2
Other Coverage	0	0
Monthly Medical and MH Expenditures - All Funds	\$30,338	\$25,574
General Fund-Federal	\$21,731	\$18,804
General Fund-State and Other Sources	\$8,607	\$6,771

DATA SOURCES: This report is based on the analysis of Automated Client Eligibility System (ACES) employer name data linked to ProviderOne eligibility data. ACES employer name information does not permit the identification of separately owned franchises operating under the same business name. The employer name information used in this report is self-reported; it is not a required element of the application for public assistance and is not independently verified by DSHS.

404. GENESIS HEALTHCARE

Clients and non-clients with dependents with Washington Apple Health coverage, by type of coverage

Associated Washington Apple Health (Medicaid) clients and estimated medical and mental health expenditures PREPARED BY: DSHS Research and Data Analysis Division, October 2021

Employed Medicaid clients and their Medicaid-covered dependents

	January 2021	April 2021
Number of Employed Clients	41	48
Number Employed 0-91 Days with Firm	5	1
Number Employed 92-365 Days with Firm	11	13
Number Employed 366+ Days with Firm	25	34
Associated Medicaid Clients	96	106
Family Medical/Pregnant Women	10	10
Children's Medical and SCHIP	57	59
New Adult	29	36
Persons with Disabilities	0	1
Other Coverage	0	0
Monthly Medical and MH Expenditures - All Funds	\$26,493	\$30,382
General Fund-Federal	\$18,824	\$22,109
General Fund-State and Other Sources	\$7,668	\$8,273

Non-client individuals with dependents with Medicaid coverage

	January 2021	April 2021
Number of Employed Non-Clients	19	17
Number Employed 0-91 Days with Firm	0	0
Number Employed 92-365 Days with Firm	3	2
Number Employed 366+ Days with Firm	16	15
Associated Medicaid Clients	33	29
Family Medical/Pregnant Women	1	1
Children's Medical and SCHIP	30	27
New Adult	2	1
Persons with Disabilities	0	0
Other Coverage	0	0
Monthly Medical and MH Expenditures - All Funds	\$6,703	\$5,750
General Fund-Federal	\$3,898	\$3,230
General Fund-State and Other Sources	\$2,805	\$2,520

TOTAL

	January 2021	April 2021
Number of Employed Clients/Non-Clients	60	65
Number Employed 0-91 Days with Firm	5	1
Number Employed 92-365 Days with Firm	14	15
Number Employed 366+ Days with Firm	41	49
Associated Medicaid Clients	129	135
Family Medical/Pregnant Women	11	11
Children's Medical and SCHIP	87	86
New Adult	31	37
Persons with Disabilities	0	1
Other Coverage	0	0
Monthly Medical and MH Expenditures - All Funds	\$33,196	\$36,132
General Fund-Federal	\$22,723	\$25,339
General Fund-State and Other Sources	\$10,473	\$10,793

DATA SOURCES: This report is based on the analysis of Automated Client Eligibility System (ACES) employer name data linked to ProviderOne eligibility data. ACES employer name information does not permit the identification of separately owned franchises operating under the same business name. The employer name information used in this report is self-reported; it is not a required element of the application for public assistance and is not independently verified by DSHS.

409. LIFE WORKS

Clients and non-clients with dependents with Washington Apple Health coverage, by type of coverage

Associated Washington Apple Health (Medicaid) clients and estimated medical and mental health expenditures PREPARED BY: DSHS Research and Data Analysis Division, October 2021

Employed Medicaid clients and their Medicaid-covered dependents

	January 2021	April 2021
Number of Employed Clients	51	48
Number Employed 0-91 Days with Firm	2	1
Number Employed 92-365 Days with Firm	10	5
Number Employed 366+ Days with Firm	39	42
Associated Medicaid Clients	120	112
Family Medical/Pregnant Women	6	6
Children's Medical and SCHIP	66	61
New Adult	38	35
Persons with Disabilities	10	10
Other Coverage	0	0
Monthly Medical and MH Expenditures - All Funds	\$36,056	\$33,936
General Fund-Federal	\$25,301	\$23,667
General Fund-State and Other Sources	\$10,755	\$10,269

Non-client individuals with dependents with Medicaid coverage

	January 2021	April 2021
Number of Employed Non-Clients	13	12
Number Employed 0-91 Days with Firm	0	0
Number Employed 92-365 Days with Firm	1	1
Number Employed 366+ Days with Firm	12	11
Associated Medicaid Clients	17	15
Family Medical/Pregnant Women	0	0
Children's Medical and SCHIP	16	14
New Adult	1	1
Persons with Disabilities	0	0
Other Coverage	0	0
Monthly Medical and MH Expenditures - All Funds	\$3,350	\$2,983
General Fund-Federal	\$1,949	\$1,738
General Fund-State and Other Sources	\$1,401	\$1,245

TOTAL

	January 2021	April 2021
Number of Employed Clients/Non-Clients	64	60
Number Employed 0-91 Days with Firm	2	1
Number Employed 92-365 Days with Firm	11	6
Number Employed 366+ Days with Firm	51	53
Associated Medicaid Clients	137	127
Family Medical/Pregnant Women	6	6
Children's Medical and SCHIP	82	75
New Adult	39	36
Persons with Disabilities	10	10
Other Coverage	0	0
Monthly Medical and MH Expenditures - All Funds	\$39,406	\$36,918
General Fund-Federal	\$27,250	\$25,404
General Fund-State and Other Sources	\$12,156	\$11,514

DATA SOURCES: This report is based on the analysis of Automated Client Eligibility System (ACES) employer name data linked to ProviderOne eligibility data. ACES employer name information does not permit the identification of separately owned franchises operating under the same business name. The employer name information used in this report is self-reported; it is not a required element of the application for public assistance and is not independently verified by DSHS.

409. OLSEN BROTHERS RANCHES INC

Clients and non-clients with dependents with Washington Apple Health coverage, by type of coverage

Associated Washington Apple Health (Medicaid) clients and estimated medical and mental health expenditures PREPARED BY: DSHS Research and Data Analysis Division, October 2021

Employed Medicaid clients and their Medicaid-covered dependents

	January 2021	April 2021
Number of Employed Clients	20	20
Number Employed 0-91 Days with Firm	0	0
Number Employed 92-365 Days with Firm	3	1
Number Employed 366+ Days with Firm	17	19
Associated Medicaid Clients	44	38
Family Medical/Pregnant Women	4	2
Children's Medical and SCHIP	22	16
New Adult	18	20
Persons with Disabilities	0	0
Other Coverage	0	0
Monthly Medical and MH Expenditures - All Funds	\$12,838	\$11,684
General Fund-Federal	\$9,752	\$9,558
General Fund-State and Other Sources	\$3,085	\$2,126

Non-client individuals with dependents with Medicaid coverage

	January 2021	April 2021
Number of Employed Non-Clients	41	43
Number Employed 0-91 Days with Firm	0	4
Number Employed 92-365 Days with Firm	4	1
Number Employed 366+ Days with Firm	37	38
Associated Medicaid Clients	79	86
Family Medical/Pregnant Women	0	0
Children's Medical and SCHIP	76	81
New Adult	3	5
Persons with Disabilities	0	0
Other Coverage	0	0
Monthly Medical and MH Expenditures - All Funds	\$15,047	\$16,771
General Fund-Federal	\$8,094	\$9,311
General Fund-State and Other Sources	\$6,953	\$7,460

TOTAL

	January 2021	April 2021
Number of Employed Clients/Non-Clients	61	63
Number Employed 0-91 Days with Firm	0	4
Number Employed 92-365 Days with Firm	7	2
Number Employed 366+ Days with Firm	54	57
Associated Medicaid Clients	123	124
Family Medical/Pregnant Women	4	2
Children's Medical and SCHIP	98	97
New Adult	21	25
Persons with Disabilities	0	0
Other Coverage	0	0
Monthly Medical and MH Expenditures - All Funds	\$27,885	\$28,455
General Fund-Federal	\$17,846	\$18,869
General Fund-State and Other Sources	\$10,039	\$9,585

409. UMPQUA BANK

Clients and non-clients with dependents with Washington Apple Health coverage, by type of coverage

Associated Washington Apple Health (Medicaid) clients and estimated medical and mental health expenditures PREPARED BY: DSHS Research and Data Analysis Division, October 2021

Employed Medicaid clients and their Medicaid-covered dependents

	January 2021	April 2021
Number of Employed Clients	35	35
Number Employed 0-91 Days with Firm	4	1
Number Employed 92-365 Days with Firm	8	11
Number Employed 366+ Days with Firm	23	23
Associated Medicaid Clients	92	98
Family Medical/Pregnant Women	16	17
Children's Medical and SCHIP	50	53
New Adult	26	28
Persons with Disabilities	0	0
Other Coverage	0	0
Monthly Medical and MH Expenditures - All Funds	\$26,342	\$28,119
General Fund-Federal	\$18,203	\$19,419
General Fund-State and Other Sources	\$8,140	\$8,700

Non-client individuals with dependents with Medicaid coverage

	January 2021	April 2021
Number of Employed Non-Clients	27	27
Number Employed 0-91 Days with Firm	0	0
Number Employed 92-365 Days with Firm	0	0
Number Employed 366+ Days with Firm	27	27
Associated Medicaid Clients	58	58
Family Medical/Pregnant Women	2	1
Children's Medical and SCHIP	53	53
New Adult	1	2
Persons with Disabilities	2	2
Other Coverage	0	0
Monthly Medical and MH Expenditures - All Funds	\$12,478	\$12,454
General Fund-Federal	\$6,650	\$6,857
General Fund-State and Other Sources	\$5,828	\$5,597

TOTAL

	January 2021	April 2021
Number of Employed Clients/Non-Clients	62	62
Number Employed 0-91 Days with Firm	4	1
Number Employed 92-365 Days with Firm	8	11
Number Employed 366+ Days with Firm	50	50
Associated Medicaid Clients	150	156
Family Medical/Pregnant Women	18	18
Children's Medical and SCHIP	103	106
New Adult	27	30
Persons with Disabilities	2	2
Other Coverage	0	0
Monthly Medical and MH Expenditures - All Funds	\$38,820	\$40,573
General Fund-Federal	\$24,852	\$26,276
General Fund-State and Other Sources	\$13,968	\$14,297

DATA SOURCES: This report is based on the analysis of Automated Client Eligibility System (ACES) employer name data linked to ProviderOne eligibility data. ACES employer name information does not permit the identification of separately owned franchises operating under the same business name. The employer name information used in this report is self-reported; it is not a required element of the application for public assistance and is not independently verified by DSHS.

412. CITY OF SPOKANE

Clients and non-clients with dependents with Washington Apple Health coverage, by type of coverage

Associated Washington Apple Health (Medicaid) clients and estimated medical and mental health expenditures PREPARED BY: DSHS Research and Data Analysis Division, October 2021

Employed Medicaid clients and their Medicaid-covered dependents

	January 2021	April 2021
Number of Employed Clients	30	30
Number Employed 0-91 Days with Firm	1	2
Number Employed 92-365 Days with Firm	2	2
Number Employed 366+ Days with Firm	27	26
Associated Medicaid Clients	70	63
Family Medical/Pregnant Women	6	7
Children's Medical and SCHIP	33	29
New Adult	26	22
Persons with Disabilities	5	5
Other Coverage	0	0
Monthly Medical and MH Expenditures - All Funds	\$22,079	\$20,167
General Fund-Federal	\$16,071	\$14,322
General Fund-State and Other Sources	\$6,008	\$5,845

Non-client individuals with dependents with Medicaid coverage

	January 2021	April 2021
Number of Employed Non-Clients	32	31
Number Employed 0-91 Days with Firm	0	0
Number Employed 92-365 Days with Firm	0	0
Number Employed 366+ Days with Firm	32	31
Associated Medicaid Clients	59	58
Family Medical/Pregnant Women	1	1
Children's Medical and SCHIP	55	54
New Adult	3	3
Persons with Disabilities	0	0
Other Coverage	0	0
Monthly Medical and MH Expenditures - All Funds	\$11,770	\$11,587
General Fund-Federal	\$6,651	\$6,532
General Fund-State and Other Sources	\$5,118	\$5,054

TOTAL

	January 2021	April 2021
Number of Employed Clients/Non-Clients	62	61
Number Employed 0-91 Days with Firm	1	2
Number Employed 92-365 Days with Firm	2	2
Number Employed 366+ Days with Firm	59	57
Associated Medicaid Clients	129	121
Family Medical/Pregnant Women	7	8
Children's Medical and SCHIP	88	83
New Adult	29	25
Persons with Disabilities	5	5
Other Coverage	0	0
Monthly Medical and MH Expenditures - All Funds	\$33,848	\$31,754
General Fund-Federal	\$22,722	\$20,854
General Fund-State and Other Sources	\$11,126	\$10,900

DATA SOURCES: This report is based on the analysis of Automated Client Eligibility System (ACES) employer name data linked to ProviderOne eligibility data. ACES employer name information does not permit the identification of separately owned franchises operating under the same business name. The employer name information used in this report is self-reported; it is not a required element of the application for public assistance and is not independently verified by DSHS.

412. COMMAND CENTER INC

Clients and non-clients with dependents with Washington Apple Health coverage, by type of coverage

Associated Washington Apple Health (Medicaid) clients and estimated medical and mental health expenditures PREPARED BY: DSHS Research and Data Analysis Division, October 2021

Employed Medicaid clients and their Medicaid-covered dependents

	January 2021	April 2021
Number of Employed Clients	57	51
Number Employed 0-91 Days with Firm	1	0
Number Employed 92-365 Days with Firm	0	1
Number Employed 366+ Days with Firm	56	50
Associated Medicaid Clients	70	61
Family Medical/Pregnant Women	3	3
Children's Medical and SCHIP	14	10
New Adult	49	44
Persons with Disabilities	4	4
Other Coverage	0	0
Monthly Medical and MH Expenditures - All Funds	\$26,302	\$23,569
General Fund-Federal	\$22,530	\$20,207
General Fund-State and Other Sources	\$3,772	\$3,363

Non-client individuals with dependents with Medicaid coverage

	January 2021	April 2021
Number of Employed Non-Clients	8	7
Number Employed 0-91 Days with Firm	0	0
Number Employed 92-365 Days with Firm	0	0
Number Employed 366+ Days with Firm	8	7
Associated Medicaid Clients	6	4
Family Medical/Pregnant Women	0	0
Children's Medical and SCHIP	6	4
New Adult	0	0
Persons with Disabilities	0	0
Other Coverage	0	0
Monthly Medical and MH Expenditures - All Funds	\$1,107	\$737
General Fund-Federal	\$581	\$396
General Fund-State and Other Sources	\$526	\$341

TOTAL

	January 2021	April 2021
Number of Employed Clients/Non-Clients	65	58
Number Employed 0-91 Days with Firm	1	0
Number Employed 92-365 Days with Firm	0	1
Number Employed 366+ Days with Firm	64	57
Associated Medicaid Clients	76	65
Family Medical/Pregnant Women	3	3
Children's Medical and SCHIP	20	14
New Adult	49	44
Persons with Disabilities	4	4
Other Coverage	0	0
Monthly Medical and MH Expenditures - All Funds	\$27,410	\$24,307
General Fund-Federal	\$23,111	\$20,603
General Fund-State and Other Sources	\$4,298	\$3,704

412. G4S SECURE SOLUTIONS

Clients and non-clients with dependents with Washington Apple Health coverage, by type of coverage

Associated Washington Apple Health (Medicaid) clients and estimated medical and mental health expenditures PREPARED BY: DSHS Research and Data Analysis Division, October 2021

Employed Medicaid clients and their Medicaid-covered dependents

	January 2021	April 2021
Number of Employed Clients	42	41
Number Employed 0-91 Days with Firm	1	1
Number Employed 92-365 Days with Firm	13	11
Number Employed 366+ Days with Firm	28	29
Associated Medicaid Clients	114	102
Family Medical/Pregnant Women	8	5
Children's Medical and SCHIP	59	50
New Adult	46	46
Persons with Disabilities	0	1
Other Coverage	1	0
Monthly Medical and MH Expenditures - All Funds	\$32,955	\$30,417
General Fund-Federal	\$25,214	\$24,013
General Fund-State and Other Sources	\$7,740	\$6,404

Non-client individuals with dependents with Medicaid coverage

	January 2021	April 2021
Number of Employed Non-Clients	19	21
Number Employed 0-91 Days with Firm	0	0
Number Employed 92-365 Days with Firm	0	0
Number Employed 366+ Days with Firm	19	21
Associated Medicaid Clients	32	32
Family Medical/Pregnant Women	0	0
Children's Medical and SCHIP	29	29
New Adult	3	3
Persons with Disabilities	0	0
Other Coverage	0	0
Monthly Medical and MH Expenditures - All Funds	\$6,551	\$6,547
General Fund-Federal	\$3,932	\$3,985
General Fund-State and Other Sources	\$2,619	\$2,562

TOTAL

	January 2021	April 2021
Number of Employed Clients/Non-Clients	61	62
Number Employed 0-91 Days with Firm	1	1
Number Employed 92-365 Days with Firm	13	11
Number Employed 366+ Days with Firm	47	50
Associated Medicaid Clients	146	134
Family Medical/Pregnant Women	8	5
Children's Medical and SCHIP	88	79
New Adult	49	49
Persons with Disabilities	0	1
Other Coverage	1	0
Monthly Medical and MH Expenditures - All Funds	\$39,505	\$36,964
General Fund-Federal	\$29,146	\$27,998
General Fund-State and Other Sources	\$10,359	\$8,966

DATA SOURCES: This report is based on the analysis of Automated Client Eligibility System (ACES) employer name data linked to ProviderOne eligibility data. ACES employer name information does not permit the identification of separately owned franchises operating under the same business name. The employer name information used in this report is self-reported; it is not a required element of the application for public assistance and is not independently verified by DSHS.

415. BELLEVUE SCHOOL DISTRICT

Clients and non-clients with dependents with Washington Apple Health coverage, by type of coverage

Associated Washington Apple Health (Medicaid) clients and estimated medical and mental health expenditures PREPARED BY: DSHS Research and Data Analysis Division, October 2021

Employed Medicaid clients and their Medicaid-covered dependents

	January 2021	April 2021
Number of Employed Clients	29	33
Number Employed 0-91 Days with Firm	1	0
Number Employed 92-365 Days with Firm	3	5
Number Employed 366+ Days with Firm	25	28
Associated Medicaid Clients	59	68
Family Medical/Pregnant Women	6	6
Children's Medical and SCHIP	21	24
New Adult	30	35
Persons with Disabilities	2	3
Other Coverage	0	0
Monthly Medical and MH Expenditures - All Funds	\$19,827	\$23,103
General Fund-Federal	\$15,656	\$18,251
General Fund-State and Other Sources	\$4,171	\$4,852

Non-client individuals with dependents with Medicaid coverage

	January 2021	April 2021
Number of Employed Non-Clients	30	30
Number Employed 0-91 Days with Firm	1	1
Number Employed 92-365 Days with Firm	0	1
Number Employed 366+ Days with Firm	29	28
Associated Medicaid Clients	47	54
Family Medical/Pregnant Women	1	1
Children's Medical and SCHIP	46	52
New Adult	0	1
Persons with Disabilities	0	0
Other Coverage	0	0
Monthly Medical and MH Expenditures - All Funds	\$8,874	\$10,378
General Fund-Federal	\$4,436	\$5,434
General Fund-State and Other Sources	\$4,438	\$4,944

TOTAL

	January 2021	April 2021
Number of Employed Clients/Non-Clients	59	63
Number Employed 0-91 Days with Firm	2	1
Number Employed 92-365 Days with Firm	3	6
Number Employed 366+ Days with Firm	54	56
Associated Medicaid Clients	106	122
Family Medical/Pregnant Women	7	7
Children's Medical and SCHIP	67	76
New Adult	30	36
Persons with Disabilities	2	3
Other Coverage	0	0
Monthly Medical and MH Expenditures - All Funds	\$28,701	\$33,481
General Fund-Federal	\$20,092	\$23,685
General Fund-State and Other Sources	\$8,609	\$9,796

DATA SOURCES: This report is based on the analysis of Automated Client Eligibility System (ACES) employer name data linked to ProviderOne eligibility data. ACES employer name information does not permit the identification of separately owned franchises operating under the same business name. The employer name information used in this report is self-reported; it is not a required element of the application for public assistance and is not independently verified by DSHS.

416. NAPA AUTO PARTS

Clients and non-clients with dependents with Washington Apple Health coverage, by type of coverage

Associated Washington Apple Health (Medicaid) clients and estimated medical and mental health expenditures PREPARED BY: DSHS Research and Data Analysis Division, October 2021

Employed Medicaid clients and their Medicaid-covered dependents

	January 2021	April 2021
Number of Employed Clients	41	40
Number Employed 0-91 Days with Firm	2	1
Number Employed 92-365 Days with Firm	10	6
Number Employed 366+ Days with Firm	29	33
Associated Medicaid Clients	82	81
Family Medical/Pregnant Women	2	3
Children's Medical and SCHIP	26	27
New Adult	52	49
Persons with Disabilities	2	2
Other Coverage	0	0
Monthly Medical and MH Expenditures - All Funds	\$27,756	\$27,166
General Fund-Federal	\$23,831	\$22,962
General Fund-State and Other Sources	\$3,925	\$4,204

Non-client individuals with dependents with Medicaid coverage

	January 2021	April 2021
Number of Employed Non-Clients	20	20
Number Employed 0-91 Days with Firm	0	0
Number Employed 92-365 Days with Firm	1	0
Number Employed 366+ Days with Firm	19	20
Associated Medicaid Clients	32	29
Family Medical/Pregnant Women	0	0
Children's Medical and SCHIP	30	27
New Adult	2	2
Persons with Disabilities	0	0
Other Coverage	0	0
Monthly Medical and MH Expenditures - All Funds	\$6,329	\$5,777
General Fund-Federal	\$3,740	\$3,436
General Fund-State and Other Sources	\$2,590	\$2,341

TOTAL

	January 2021	April 2021
Number of Employed Clients/Non-Clients	61	60
Number Employed 0-91 Days with Firm	2	1
Number Employed 92-365 Days with Firm	11	6
Number Employed 366+ Days with Firm	48	53
Associated Medicaid Clients	114	110
Family Medical/Pregnant Women	2	3
Children's Medical and SCHIP	56	54
New Adult	54	51
Persons with Disabilities	2	2
Other Coverage	0	0
Monthly Medical and MH Expenditures - All Funds	\$34,085	\$32,942
General Fund-Federal	\$27,571	\$26,397
General Fund-State and Other Sources	\$6,515	\$6,545

416. OLYMPIC MEDICAL CENTER

Clients and non-clients with dependents with Washington Apple Health coverage, by type of coverage

Associated Washington Apple Health (Medicaid) clients and estimated medical and mental health expenditures PREPARED BY: DSHS Research and Data Analysis Division, October 2021

Employed Medicaid clients and their Medicaid-covered dependents

	January 2021	April 2021
Number of Employed Clients	30	32
Number Employed 0-91 Days with Firm	2	2
Number Employed 92-365 Days with Firm	9	8
Number Employed 366+ Days with Firm	19	22
Associated Medicaid Clients	60	71
Family Medical/Pregnant Women	8	10
Children's Medical and SCHIP	28	37
New Adult	24	24
Persons with Disabilities	0	0
Other Coverage	0	0
Monthly Medical and MH Expenditures - All Funds	\$18,112	\$20,618
General Fund-Federal	\$13,677	\$14,930
General Fund-State and Other Sources	\$4,435	\$5,688

Non-client individuals with dependents with Medicaid coverage

	January 2021	April 2021
Number of Employed Non-Clients	30	29
Number Employed 0-91 Days with Firm	0	0
Number Employed 92-365 Days with Firm	0	1
Number Employed 366+ Days with Firm	30	28
Associated Medicaid Clients	57	54
Family Medical/Pregnant Women	0	0
Children's Medical and SCHIP	56	53
New Adult	1	1
Persons with Disabilities	0	0
Other Coverage	0	0
Monthly Medical and MH Expenditures - All Funds	\$10,741	\$10,187
General Fund-Federal	\$5,672	\$5,395
General Fund-State and Other Sources	\$5,069	\$4,792

TOTAL

	January 2021	April 2021
Number of Employed Clients/Non-Clients	60	61
Number Employed 0-91 Days with Firm	2	2
Number Employed 92-365 Days with Firm	9	9
Number Employed 366+ Days with Firm	49	50
Associated Medicaid Clients	117	125
Family Medical/Pregnant Women	8	10
Children's Medical and SCHIP	84	90
New Adult	25	25
Persons with Disabilities	0	0
Other Coverage	0	0
Monthly Medical and MH Expenditures - All Funds	\$28,853	\$30,804
General Fund-Federal	\$19,349	\$20,325
General Fund-State and Other Sources	\$9,504	\$10,480

416. SBM SITE SERVICES

Clients and non-clients with dependents with Washington Apple Health coverage, by type of coverage

Associated Washington Apple Health (Medicaid) clients and estimated medical and mental health expenditures PREPARED BY: DSHS Research and Data Analysis Division, October 2021

Employed Medicaid clients and their Medicaid-covered dependents

	January 2021	April 2021
Number of Employed Clients	36	38
Number Employed 0-91 Days with Firm	1	2
Number Employed 92-365 Days with Firm	2	2
Number Employed 366+ Days with Firm	33	34
Associated Medicaid Clients	111	123
Family Medical/Pregnant Women	3	5
Children's Medical and SCHIP	69	78
New Adult	30	31
Persons with Disabilities	9	9
Other Coverage	0	0
Monthly Medical and MH Expenditures - All Funds	\$30,236	\$33,140
General Fund-Federal	\$20,748	\$22,392
General Fund-State and Other Sources	\$9,487	\$10,748

Non-client individuals with dependents with Medicaid coverage

	January 2021	April 2021
Number of Employed Non-Clients	25	22
Number Employed 0-91 Days with Firm	0	0
Number Employed 92-365 Days with Firm	2	2
Number Employed 366+ Days with Firm	23	20
Associated Medicaid Clients	36	33
Family Medical/Pregnant Women	0	0
Children's Medical and SCHIP	35	32
New Adult	0	0
Persons with Disabilities	0	0
Other Coverage	1	1
Monthly Medical and MH Expenditures - All Funds	\$6,670	\$6,115
General Fund-Federal	\$3,327	\$3,050
General Fund-State and Other Sources	\$3,342	\$3,065

TOTAL

	January 2021	April 2021
Number of Employed Clients/Non-Clients	61	60
Number Employed 0-91 Days with Firm	1	2
Number Employed 92-365 Days with Firm	4	4
Number Employed 366+ Days with Firm	56	54
Associated Medicaid Clients	147	156
Family Medical/Pregnant Women	3	5
Children's Medical and SCHIP	104	110
New Adult	30	31
Persons with Disabilities	9	9
Other Coverage	1	1
Monthly Medical and MH Expenditures - All Funds	\$36,905	\$39,255
General Fund-Federal	\$24,076	\$25,442
General Fund-State and Other Sources	\$12,830	\$13,813

DATA SOURCES: This report is based on the analysis of Automated Client Eligibility System (ACES) employer name data linked to ProviderOne eligibility data. ACES employer name information does not permit the identification of separately owned franchises operating under the same business name. The employer name information used in this report is self-reported; it is not a required element of the application for public assistance and is not independently verified by DSHS.

416. SIERRA PACIFIC

Clients and non-clients with dependents with Washington Apple Health coverage, by type of coverage

Associated Washington Apple Health (Medicaid) clients and estimated medical and mental health expenditures PREPARED BY: DSHS Research and Data Analysis Division, October 2021

Employed Medicaid clients and their Medicaid-covered dependents

	January 2021	April 2021
Number of Employed Clients	19	20
Number Employed 0-91 Days with Firm	0	1
Number Employed 92-365 Days with Firm	8	5
Number Employed 366+ Days with Firm	11	14
Associated Medicaid Clients	67	68
Family Medical/Pregnant Women	6	5
Children's Medical and SCHIP	37	38
New Adult	24	25
Persons with Disabilities	0	0
Other Coverage	0	0
Monthly Medical and MH Expenditures - All Funds	\$18,935	\$19,098
General Fund-Federal	\$14,061	\$14,334
General Fund-State and Other Sources	\$4,874	\$4,764

Non-client individuals with dependents with Medicaid coverage

	January 2021	April 2021
Number of Employed Non-Clients	39	43
Number Employed 0-91 Days with Firm	0	0
Number Employed 92-365 Days with Firm	2	3
Number Employed 366+ Days with Firm	37	40
Associated Medicaid Clients	88	93
Family Medical/Pregnant Women	0	0
Children's Medical and SCHIP	87	91
New Adult	1	2
Persons with Disabilities	0	0
Other Coverage	0	0
Monthly Medical and MH Expenditures - All Funds	\$16,421	\$17,555
General Fund-Federal	\$9,253	\$10,066
General Fund-State and Other Sources	\$7,168	\$7,489

TOTAL

	January 2021	April 2021
Number of Employed Clients/Non-Clients	58	63
Number Employed 0-91 Days with Firm	0	1
Number Employed 92-365 Days with Firm	10	8
Number Employed 366+ Days with Firm	48	54
Associated Medicaid Clients	155	161
Family Medical/Pregnant Women	6	5
Children's Medical and SCHIP	124	129
New Adult	25	27
Persons with Disabilities	0	0
Other Coverage	0	0
Monthly Medical and MH Expenditures - All Funds	\$35,356	\$36,653
General Fund-Federal	\$23,314	\$24,400
General Fund-State and Other Sources	\$12,042	\$12,253

416. SKOOKUM EDUCATIONAL

Clients and non-clients with dependents with Washington Apple Health coverage, by type of coverage Associated Washington Apple Health (Medicaid) clients and estimated medical and mental health expenditures PREPARED BY: DSHS Research and Data Analysis Division, October 2021

Employed Medicaid clients and their Medicaid-covered dependents

	January 2021	April 2021
Number of Employed Clients	39	41
Number Employed 0-91 Days with Firm	0	1
Number Employed 92-365 Days with Firm	9	8
Number Employed 366+ Days with Firm	30	32
Associated Medicaid Clients	53	58
Family Medical/Pregnant Women	5	6
Children's Medical and SCHIP	8	9
New Adult	21	24
Persons with Disabilities	18	18
Other Coverage	1	1
Monthly Medical and MH Expenditures - All Funds	\$22,609	\$23,860
General Fund-Federal	\$15,264	\$16,463
General Fund-State and Other Sources	\$7,346	\$7,397

Non-client individuals with dependents with Medicaid coverage

	January 2021	April 2021
Number of Employed Non-Clients	21	20
Number Employed 0-91 Days with Firm	0	0
Number Employed 92-365 Days with Firm	1	0
Number Employed 366+ Days with Firm	20	20
Associated Medicaid Clients	35	34
Family Medical/Pregnant Women	0	0
Children's Medical and SCHIP	30	29
New Adult	5	5
Persons with Disabilities	0	0
Other Coverage	0	0
Monthly Medical and MH Expenditures - All Funds	\$7,531	\$7,346
General Fund-Federal	\$4,832	\$4,740
General Fund-State and Other Sources	\$2,699	\$2,606

TOTAL

	January 2021	April 2021
Number of Employed Clients/Non-Clients	60	61
Number Employed 0-91 Days with Firm	0	1
Number Employed 92-365 Days with Firm	10	8
Number Employed 366+ Days with Firm	50	52
Associated Medicaid Clients	88	92
Family Medical/Pregnant Women	5	6
Children's Medical and SCHIP	38	38
New Adult	26	29
Persons with Disabilities	18	18
Other Coverage	1	1
Monthly Medical and MH Expenditures - All Funds	\$30,140	\$31,206
General Fund-Federal	\$20,096	\$21,203
General Fund-State and Other Sources	\$10,044	\$10,003

DATA SOURCES: This report is based on the analysis of Automated Client Eligibility System (ACES) employer name data linked to ProviderOne eligibility data. ACES employer name information does not permit the identification of separately owned franchises operating under the same business name. The employer name information used in this report is self-reported; it is not a required element of the application for public assistance and is not independently verified by DSHS.

421. MV TRANSPORTATION

Clients and non-clients with dependents with Washington Apple Health coverage, by type of coverage

Associated Washington Apple Health (Medicaid) clients and estimated medical and mental health expenditures PREPARED BY: DSHS Research and Data Analysis Division, October 2021

Employed Medicaid clients and their Medicaid-covered dependents

	January 2021	April 2021
Number of Employed Clients	37	35
Number Employed 0-91 Days with Firm	0	0
Number Employed 92-365 Days with Firm	4	1
Number Employed 366+ Days with Firm	33	34
Associated Medicaid Clients	116	108
Family Medical/Pregnant Women	10	9
Children's Medical and SCHIP	68	63
New Adult	34	31
Persons with Disabilities	4	5
Other Coverage	0	0
Monthly Medical and MH Expenditures - All Funds	\$32,146	\$30,333
General Fund-Federal	\$22,581	\$21,100
General Fund-State and Other Sources	\$9,565	\$9,233

Non-client individuals with dependents with Medicaid coverage

	January 2021	April 2021
Number of Employed Non-Clients	24	24
Number Employed 0-91 Days with Firm	0	0
Number Employed 92-365 Days with Firm	0	0
Number Employed 366+ Days with Firm	24	24
Associated Medicaid Clients	44	41
Family Medical/Pregnant Women	2	2
Children's Medical and SCHIP	38	35
New Adult	4	4
Persons with Disabilities	0	0
Other Coverage	0	0
Monthly Medical and MH Expenditures - All Funds	\$9,453	\$8,899
General Fund-Federal	\$5,602	\$5,325
General Fund-State and Other Sources	\$3,851	\$3,574

TOTAL

	January 2021	April 2021
Number of Employed Clients/Non-Clients	61	59
Number Employed 0-91 Days with Firm	0	0
Number Employed 92-365 Days with Firm	4	1
Number Employed 366+ Days with Firm	57	58
Associated Medicaid Clients	160	149
Family Medical/Pregnant Women	12	11
Children's Medical and SCHIP	106	98
New Adult	38	35
Persons with Disabilities	4	5
Other Coverage	0	0
Monthly Medical and MH Expenditures - All Funds	\$41,599	\$39,231
General Fund-Federal	\$28,183	\$26,425
General Fund-State and Other Sources	\$13,416	\$12,807

421. SEATTLE CHILDREN'S HOSPITAL

Clients and non-clients with dependents with Washington Apple Health coverage, by type of coverage

Associated Washington Apple Health (Medicaid) clients and estimated medical and mental health expenditures PREPARED BY: DSHS Research and Data Analysis Division, October 2021

Employed Medicaid clients and their Medicaid-covered dependents

	January 2021	April 2021
Number of Employed Clients	35	32
Number Employed 0-91 Days with Firm	0	0
Number Employed 92-365 Days with Firm	6	4
Number Employed 366+ Days with Firm	29	28
Associated Medicaid Clients	96	83
Family Medical/Pregnant Women	14	11
Children's Medical and SCHIP	55	47
New Adult	23	21
Persons with Disabilities	4	4
Other Coverage	0	0
Monthly Medical and MH Expenditures - All Funds	\$26,488	\$22,949
General Fund-Federal	\$17,674	\$15,521
General Fund-State and Other Sources	\$8,814	\$7,427

Non-client individuals with dependents with Medicaid coverage

	January 2021	April 2021
Number of Employed Non-Clients	26	27
Number Employed 0-91 Days with Firm	0	0
Number Employed 92-365 Days with Firm	2	0
Number Employed 366+ Days with Firm	24	27
Associated Medicaid Clients	52	55
Family Medical/Pregnant Women	1	1
Children's Medical and SCHIP	51	54
New Adult	0	0
Persons with Disabilities	0	0
Other Coverage	0	0
Monthly Medical and MH Expenditures - All Funds	\$9,843	\$10,398
General Fund-Federal	\$4,976	\$5,254
General Fund-State and Other Sources	\$4,867	\$5,144

TOTAL

	January 2021	April 2021
Number of Employed Clients/Non-Clients	61	59
Number Employed 0-91 Days with Firm	0	0
Number Employed 92-365 Days with Firm	8	4
Number Employed 366+ Days with Firm	53	55
Associated Medicaid Clients	148	138
Family Medical/Pregnant Women	15	12
Children's Medical and SCHIP	106	101
New Adult	23	21
Persons with Disabilities	4	4
Other Coverage	0	0
Monthly Medical and MH Expenditures - All Funds	\$36,331	\$33,346
General Fund-Federal	\$22,650	\$20,775
General Fund-State and Other Sources	\$13,681	\$12,571

423. ARC OF SPOKANE

Clients and non-clients with dependents with Washington Apple Health coverage, by type of coverage

Associated Washington Apple Health (Medicaid) clients and estimated medical and mental health expenditures PREPARED BY: DSHS Research and Data Analysis Division, October 2021

Employed Medicaid clients and their Medicaid-covered dependents

	January 2021	April 2021
Number of Employed Clients	49	48
Number Employed 0-91 Days with Firm	1	1
Number Employed 92-365 Days with Firm	13	11
Number Employed 366+ Days with Firm	35	36
Associated Medicaid Clients	88	84
Family Medical/Pregnant Women	11	7
Children's Medical and SCHIP	37	35
New Adult	29	30
Persons with Disabilities	11	12
Other Coverage	0	0
Monthly Medical and MH Expenditures - All Funds	\$30,126	\$28,647
General Fund-Federal	\$20,614	\$20,066
General Fund-State and Other Sources	\$9,512	\$8,581

Non-client individuals with dependents with Medicaid coverage

	January 2021	April 2021
Number of Employed Non-Clients	11	11
Number Employed 0-91 Days with Firm	0	0
Number Employed 92-365 Days with Firm	0	0
Number Employed 366+ Days with Firm	11	11
Associated Medicaid Clients	18	18
Family Medical/Pregnant Women	0	0
Children's Medical and SCHIP	18	18
New Adult	0	0
Persons with Disabilities	0	0
Other Coverage	0	0
Monthly Medical and MH Expenditures - All Funds	\$3,314	\$3,310
General Fund-Federal	\$1,849	\$1,902
General Fund-State and Other Sources	\$1,465	\$1,408

TOTAL

	January 2021	April 2021
Number of Employed Clients/Non-Clients	60	59
Number Employed 0-91 Days with Firm	1	1
Number Employed 92-365 Days with Firm	13	11
Number Employed 366+ Days with Firm	46	47
Associated Medicaid Clients	106	102
Family Medical/Pregnant Women	11	7
Children's Medical and SCHIP	55	53
New Adult	29	30
Persons with Disabilities	11	12
Other Coverage	0	0
Monthly Medical and MH Expenditures - All Funds	\$33,439	\$31,957
General Fund-Federal	\$22,463	\$21,968
General Fund-State and Other Sources	\$10,977	\$9,989

DATA SOURCES: This report is based on the analysis of Automated Client Eligibility System (ACES) employer name data linked to ProviderOne eligibility data. ACES employer name information does not permit the identification of separately owned franchises operating under the same business name. The employer name information used in this report is self-reported; it is not a required element of the application for public assistance and is not independently verified by DSHS.

423. DEPT OF CORRECTIONS

Clients and non-clients with dependents with Washington Apple Health coverage, by type of coverage

Associated Washington Apple Health (Medicaid) clients and estimated medical and mental health expenditures PREPARED BY: DSHS Research and Data Analysis Division, October 2021

Employed Medicaid clients and their Medicaid-covered dependents

	January 2021	April 2021
Number of Employed Clients	17	19
Number Employed 0-91 Days with Firm	0	1
Number Employed 92-365 Days with Firm	4	1
Number Employed 366+ Days with Firm	13	17
Associated Medicaid Clients	58	66
Family Medical/Pregnant Women	8	8
Children's Medical and SCHIP	35	40
New Adult	15	18
Persons with Disabilities	0	0
Other Coverage	0	0
Monthly Medical and MH Expenditures - All Funds	\$15,819	\$17,939
General Fund-Federal	\$10,780	\$12,415
General Fund-State and Other Sources	\$5,038	\$5,524

Non-client individuals with dependents with Medicaid coverage

	January 2021	April 2021
Number of Employed Non-Clients	41	42
Number Employed 0-91 Days with Firm	0	0
Number Employed 92-365 Days with Firm	2	1
Number Employed 366+ Days with Firm	39	41
Associated Medicaid Clients	99	103
Family Medical/Pregnant Women	0	0
Children's Medical and SCHIP	94	99
New Adult	4	4
Persons with Disabilities	0	0
Other Coverage	1	0
Monthly Medical and MH Expenditures - All Funds	\$19,250	\$19,859
General Fund-Federal	\$10,632	\$11,189
General Fund-State and Other Sources	\$8,618	\$8,670

TOTAL

	January 2021	April 2021
Number of Employed Clients/Non-Clients	58	61
Number Employed 0-91 Days with Firm	0	1
Number Employed 92-365 Days with Firm	6	2
Number Employed 366+ Days with Firm	52	58
Associated Medicaid Clients	157	169
Family Medical/Pregnant Women	8	8
Children's Medical and SCHIP	129	139
New Adult	19	22
Persons with Disabilities	0	0
Other Coverage	1	0
Monthly Medical and MH Expenditures - All Funds	\$35,069	\$37,798
General Fund-Federal	\$21,413	\$23,604
General Fund-State and Other Sources	\$13,656	\$14,194

423. QUINCY SCHOOL DISTRICT

Clients and non-clients with dependents with Washington Apple Health coverage, by type of coverage

Associated Washington Apple Health (Medicaid) clients and estimated medical and mental health expenditures PREPARED BY: DSHS Research and Data Analysis Division, October 2021

Employed Medicaid clients and their Medicaid-covered dependents

	January 2021	April 2021
Number of Employed Clients	36	36
Number Employed 0-91 Days with Firm	0	1
Number Employed 92-365 Days with Firm	3	2
Number Employed 366+ Days with Firm	33	33
Associated Medicaid Clients	108	102
Family Medical/Pregnant Women	4	3
Children's Medical and SCHIP	69	66
New Adult	34	32
Persons with Disabilities	1	1
Other Coverage	0	0
Monthly Medical and MH Expenditures - All Funds	\$28,723	\$26,950
General Fund-Federal	\$20,869	\$19,600
General Fund-State and Other Sources	\$7,854	\$7,350

Non-client individuals with dependents with Medicaid coverage

	January 2021	April 2021
Number of Employed Non-Clients	23	24
Number Employed 0-91 Days with Firm	0	0
Number Employed 92-365 Days with Firm	0	0
Number Employed 366+ Days with Firm	23	24
Associated Medicaid Clients	37	39
Family Medical/Pregnant Women	0	0
Children's Medical and SCHIP	37	38
New Adult	0	1
Persons with Disabilities	0	0
Other Coverage	0	0
Monthly Medical and MH Expenditures - All Funds	\$6,827	\$7,411
General Fund-Federal	\$3,578	\$4,061
General Fund-State and Other Sources	\$3,249	\$3,349

TOTAL

	January 2021	April 2021
Number of Employed Clients/Non-Clients	59	60
Number Employed 0-91 Days with Firm	0	1
Number Employed 92-365 Days with Firm	3	2
Number Employed 366+ Days with Firm	56	57
Associated Medicaid Clients	145	141
Family Medical/Pregnant Women	4	3
Children's Medical and SCHIP	106	104
New Adult	34	33
Persons with Disabilities	1	1
Other Coverage	0	0
Monthly Medical and MH Expenditures - All Funds	\$35,550	\$34,361
General Fund-Federal	\$24,447	\$23,661
General Fund-State and Other Sources	\$11,103	\$10,699

423. SPORT CLIPS

Clients and non-clients with dependents with Washington Apple Health coverage, by type of coverage

Associated Washington Apple Health (Medicaid) clients and estimated medical and mental health expenditures PREPARED BY: DSHS Research and Data Analysis Division, October 2021

Employed Medicaid clients and their Medicaid-covered dependents

	January 2021	April 2021
Number of Employed Clients	41	42
Number Employed 0-91 Days with Firm	0	0
Number Employed 92-365 Days with Firm	9	8
Number Employed 366+ Days with Firm	32	34
Associated Medicaid Clients	79	80
Family Medical/Pregnant Women	11	8
Children's Medical and SCHIP	41	40
New Adult	25	30
Persons with Disabilities	1	1
Other Coverage	1	1
Monthly Medical and MH Expenditures - All Funds	\$23,209	\$23,755
General Fund-Federal	\$16,329	\$17,559
General Fund-State and Other Sources	\$6,880	\$6,196

Non-client individuals with dependents with Medicaid coverage

	January 2021	April 2021
Number of Employed Non-Clients	19	17
Number Employed 0-91 Days with Firm	0	0
Number Employed 92-365 Days with Firm	0	0
Number Employed 366+ Days with Firm	19	17
Associated Medicaid Clients	31	27
Family Medical/Pregnant Women	0	0
Children's Medical and SCHIP	31	27
New Adult	0	0
Persons with Disabilities	0	0
Other Coverage	0	0
Monthly Medical and MH Expenditures - All Funds	\$5,722	\$4,985
General Fund-Federal	\$2,971	\$2,575
General Fund-State and Other Sources	\$2,751	\$2,410

TOTAL

	January 2021	April 2021
Number of Employed Clients/Non-Clients	60	59
Number Employed 0-91 Days with Firm	0	0
Number Employed 92-365 Days with Firm	9	8
Number Employed 366+ Days with Firm	51	51
Associated Medicaid Clients	110	107
Family Medical/Pregnant Women	11	8
Children's Medical and SCHIP	72	67
New Adult	25	30
Persons with Disabilities	1	1
Other Coverage	1	1
Monthly Medical and MH Expenditures - All Funds	\$28,931	\$28,739
General Fund-Federal	\$19,300	\$20,134
General Fund-State and Other Sources	\$9,631	\$8,606

DATA SOURCES: This report is based on the analysis of Automated Client Eligibility System (ACES) employer name data linked to ProviderOne eligibility data. ACES employer name information does not permit the identification of separately owned franchises operating under the same business name. The employer name information used in this report is self-reported; it is not a required element of the application for public assistance and is not independently verified by DSHS.

423. WAHLUKE SCHOOL DISTRICT

Clients and non-clients with dependents with Washington Apple Health coverage, by type of coverage

Associated Washington Apple Health (Medicaid) clients and estimated medical and mental health expenditures PREPARED BY: DSHS Research and Data Analysis Division, October 2021

Employed Medicaid clients and their Medicaid-covered dependents

	January 2021	April 2021
Number of Employed Clients	24	27
Number Employed 0-91 Days with Firm	0	2
Number Employed 92-365 Days with Firm	1	1
Number Employed 366+ Days with Firm	23	24
Associated Medicaid Clients	54	55
Family Medical/Pregnant Women	5	4
Children's Medical and SCHIP	33	32
New Adult	16	19
Persons with Disabilities	0	0
Other Coverage	0	0
Monthly Medical and MH Expenditures - All Funds	\$14,585	\$15,175
General Fund-Federal	\$10,355	\$11,224
General Fund-State and Other Sources	\$4,230	\$3,951

Non-client individuals with dependents with Medicaid coverage

	January 2021	April 2021
Number of Employed Non-Clients	35	33
Number Employed 0-91 Days with Firm	0	0
Number Employed 92-365 Days with Firm	2	1
Number Employed 366+ Days with Firm	33	32
Associated Medicaid Clients	53	52
Family Medical/Pregnant Women	1	1
Children's Medical and SCHIP	51	50
New Adult	1	1
Persons with Disabilities	0	0
Other Coverage	0	0
Monthly Medical and MH Expenditures - All Funds	\$10,229	\$10,048
General Fund-Federal	\$5,553	\$5,407
General Fund-State and Other Sources	\$4,676	\$4,640

TOTAL

	January 2021	April 2021
Number of Employed Clients/Non-Clients	59	60
Number Employed 0-91 Days with Firm	0	2
Number Employed 92-365 Days with Firm	3	2
Number Employed 366+ Days with Firm	56	56
Associated Medicaid Clients	107	107
Family Medical/Pregnant Women	6	5
Children's Medical and SCHIP	84	82
New Adult	17	20
Persons with Disabilities	0	0
Other Coverage	0	0
Monthly Medical and MH Expenditures - All Funds	\$24,814	\$25,223
General Fund-Federal	\$15,908	\$16,632
General Fund-State and Other Sources	\$8,906	\$8,591

428. CHARTER COMMUNICATIONS

Clients and non-clients with dependents with Washington Apple Health coverage, by type of coverage

Associated Washington Apple Health (Medicaid) clients and estimated medical and mental health expenditures PREPARED BY: DSHS Research and Data Analysis Division, October 2021

Employed Medicaid clients and their Medicaid-covered dependents

	January 2021	April 2021
Number of Employed Clients	35	29
Number Employed 0-91 Days with Firm	4	0
Number Employed 92-365 Days with Firm	7	6
Number Employed 366+ Days with Firm	24	23
Associated Medicaid Clients	78	72
Family Medical/Pregnant Women	3	1
Children's Medical and SCHIP	37	36
New Adult	38	35
Persons with Disabilities	0	0
Other Coverage	0	0
Monthly Medical and MH Expenditures - All Funds	\$23,439	\$21,031
General Fund-Federal	\$18,993	\$17,215
General Fund-State and Other Sources	\$4,446	\$3,816

Non-client individuals with dependents with Medicaid coverage

	January 2021	April 2021
Number of Employed Non-Clients	26	28
Number Employed 0-91 Days with Firm	0	1
Number Employed 92-365 Days with Firm	0	0
Number Employed 366+ Days with Firm	26	27
Associated Medicaid Clients	57	57
Family Medical/Pregnant Women	4	3
Children's Medical and SCHIP	52	53
New Adult	1	1
Persons with Disabilities	0	0
Other Coverage	0	0
Monthly Medical and MH Expenditures - All Funds	\$11,677	\$11,443
General Fund-Federal	\$6,277	\$6,132
General Fund-State and Other Sources	\$5,400	\$5,310

TOTAL

	January 2021	April 2021
Number of Employed Clients/Non-Clients	61	57
Number Employed 0-91 Days with Firm	4	1
Number Employed 92-365 Days with Firm	7	6
Number Employed 366+ Days with Firm	50	50
Associated Medicaid Clients	135	129
Family Medical/Pregnant Women	7	4
Children's Medical and SCHIP	89	89
New Adult	39	36
Persons with Disabilities	0	0
Other Coverage	0	0
Monthly Medical and MH Expenditures - All Funds	\$35,116	\$32,474
General Fund-Federal	\$25,270	\$23,347
General Fund-State and Other Sources	\$9,846	\$9,127

428. ONTRAC

Clients and non-clients with dependents with Washington Apple Health coverage, by type of coverage

Associated Washington Apple Health (Medicaid) clients and estimated medical and mental health expenditures PREPARED BY: DSHS Research and Data Analysis Division, October 2021

Employed Medicaid clients and their Medicaid-covered dependents

	January 2021	April 2021
Number of Employed Clients	52	53
Number Employed 0-91 Days with Firm	4	1
Number Employed 92-365 Days with Firm	17	17
Number Employed 366+ Days with Firm	31	35
Associated Medicaid Clients	111	112
Family Medical/Pregnant Women	9	8
Children's Medical and SCHIP	51	50
New Adult	49	53
Persons with Disabilities	2	1
Other Coverage	0	0
Monthly Medical and MH Expenditures - All Funds	\$34,211	\$34,472
General Fund-Federal	\$26,484	\$27,380
General Fund-State and Other Sources	\$7,727	\$7,092

Non-client individuals with dependents with Medicaid coverage

	January 2021	April 2021
Number of Employed Non-Clients	7	6
Number Employed 0-91 Days with Firm	0	0
Number Employed 92-365 Days with Firm	0	0
Number Employed 366+ Days with Firm	7	6
Associated Medicaid Clients	10	8
Family Medical/Pregnant Women	1	1
Children's Medical and SCHIP	8	7
New Adult	1	0
Persons with Disabilities	0	0
Other Coverage	0	0
Monthly Medical and MH Expenditures - All Funds	\$2,298	\$1,711
General Fund-Federal	\$1,341	\$910
General Fund-State and Other Sources	\$958	\$801

TOTAL

	January 2021	April 2021
Number of Employed Clients/Non-Clients	59	59
Number Employed 0-91 Days with Firm	4	1
Number Employed 92-365 Days with Firm	17	17
Number Employed 366+ Days with Firm	38	41
Associated Medicaid Clients	121	120
Family Medical/Pregnant Women	10	9
Children's Medical and SCHIP	59	57
New Adult	50	53
Persons with Disabilities	2	1
Other Coverage	0	0
Monthly Medical and MH Expenditures - All Funds	\$36,509	\$36,183
General Fund-Federal	\$27,825	\$28,291
General Fund-State and Other Sources	\$8,684	\$7,892

DATA SOURCES: This report is based on the analysis of Automated Client Eligibility System (ACES) employer name data linked to ProviderOne eligibility data. ACES employer name information does not permit the identification of separately owned franchises operating under the same business name. The employer name information used in this report is self-reported; it is not a required element of the application for public assistance and is not independently verified by DSHS.

428. PACIFIC SEAFOOD

Clients and non-clients with dependents with Washington Apple Health coverage, by type of coverage

Associated Washington Apple Health (Medicaid) clients and estimated medical and mental health expenditures PREPARED BY: DSHS Research and Data Analysis Division, October 2021

Employed Medicaid clients and their Medicaid-covered dependents

	January 2021	April 2021
Number of Employed Clients	27	28
Number Employed 0-91 Days with Firm	5	2
Number Employed 92-365 Days with Firm	6	11
Number Employed 366+ Days with Firm	16	15
Associated Medicaid Clients	58	57
Family Medical/Pregnant Women	7	4
Children's Medical and SCHIP	32	31
New Adult	19	22
Persons with Disabilities	0	0
Other Coverage	0	0
Monthly Medical and MH Expenditures - All Funds	\$16,438	\$16,186
General Fund-Federal	\$11,856	\$12,304
General Fund-State and Other Sources	\$4,582	\$3,882

Non-client individuals with dependents with Medicaid coverage

	January 2021	April 2021
Number of Employed Non-Clients	29	34
Number Employed 0-91 Days with Firm	1	2
Number Employed 92-365 Days with Firm	3	5
Number Employed 366+ Days with Firm	25	27
Associated Medicaid Clients	53	62
Family Medical/Pregnant Women	2	2
Children's Medical and SCHIP	51	59
New Adult	0	1
Persons with Disabilities	0	0
Other Coverage	0	0
Monthly Medical and MH Expenditures - All Funds	\$10,040	\$11,914
General Fund-Federal	\$4,768	\$5,951
General Fund-State and Other Sources	\$5,272	\$5,963

TOTAL

	January 2021	April 2021
Number of Employed Clients/Non-Clients	56	62
Number Employed 0-91 Days with Firm	6	4
Number Employed 92-365 Days with Firm	9	16
Number Employed 366+ Days with Firm	41	42
Associated Medicaid Clients	111	119
Family Medical/Pregnant Women	9	6
Children's Medical and SCHIP	83	90
New Adult	19	23
Persons with Disabilities	0	0
Other Coverage	0	0
Monthly Medical and MH Expenditures - All Funds	\$26,479	\$28,100
General Fund-Federal	\$16,624	\$18,256
General Fund-State and Other Sources	\$9,854	\$9,845

DATA SOURCES: This report is based on the analysis of Automated Client Eligibility System (ACES) employer name data linked to ProviderOne eligibility data. ACES employer name information does not permit the identification of separately owned franchises operating under the same business name. The employer name information used in this report is self-reported; it is not a required element of the application for public assistance and is not independently verified by DSHS.

428. SPORTSMANS WAREHOUSE

Clients and non-clients with dependents with Washington Apple Health coverage, by type of coverage

Associated Washington Apple Health (Medicaid) clients and estimated medical and mental health expenditures PREPARED BY: DSHS Research and Data Analysis Division, October 2021

Employed Medicaid clients and their Medicaid-covered dependents

	January 2021	April 2021
Number of Employed Clients	44	39
Number Employed 0-91 Days with Firm	4	1
Number Employed 92-365 Days with Firm	10	10
Number Employed 366+ Days with Firm	30	28
Associated Medicaid Clients	82	76
Family Medical/Pregnant Women	9	6
Children's Medical and SCHIP	37	35
New Adult	35	34
Persons with Disabilities	1	1
Other Coverage	0	0
Monthly Medical and MH Expenditures - All Funds	\$25,313	\$23,281
General Fund-Federal	\$19,356	\$18,148
General Fund-State and Other Sources	\$5,957	\$5,133

Non-client individuals with dependents with Medicaid coverage

	January 2021	April 2021
Number of Employed Non-Clients	18	17
Number Employed 0-91 Days with Firm	0	0
Number Employed 92-365 Days with Firm	1	1
Number Employed 366+ Days with Firm	17	16
Associated Medicaid Clients	25	24
Family Medical/Pregnant Women	0	0
Children's Medical and SCHIP	24	23
New Adult	1	1
Persons with Disabilities	0	0
Other Coverage	0	0
Monthly Medical and MH Expenditures - All Funds	\$4,833	\$4,648
General Fund-Federal	\$2,635	\$2,543
General Fund-State and Other Sources	\$2,197	\$2,105

TOTAL

	January 2021	April 2021
Number of Employed Clients/Non-Clients	62	56
Number Employed 0-91 Days with Firm	4	1
Number Employed 92-365 Days with Firm	11	11
Number Employed 366+ Days with Firm	47	44
Associated Medicaid Clients	107	100
Family Medical/Pregnant Women	9	6
Children's Medical and SCHIP	61	58
New Adult	36	35
Persons with Disabilities	1	1
Other Coverage	0	0
Monthly Medical and MH Expenditures - All Funds	\$30,145	\$27,929
General Fund-Federal	\$21,991	\$20,691
General Fund-State and Other Sources	\$8,155	\$7,238

DATA SOURCES: This report is based on the analysis of Automated Client Eligibility System (ACES) employer name data linked to ProviderOne eligibility data. ACES employer name information does not permit the identification of separately owned franchises operating under the same business name. The employer name information used in this report is self-reported; it is not a required element of the application for public assistance and is not independently verified by DSHS.

428. THE CHEESECAKE FACTORY

Clients and non-clients with dependents with Washington Apple Health coverage, by type of coverage

Associated Washington Apple Health (Medicaid) clients and estimated medical and mental health expenditures PREPARED BY: DSHS Research and Data Analysis Division, October 2021

Employed Medicaid clients and their Medicaid-covered dependents

	January 2021	April 2021
Number of Employed Clients	30	30
Number Employed 0-91 Days with Firm	2	0
Number Employed 92-365 Days with Firm	8	10
Number Employed 366+ Days with Firm	20	20
Associated Medicaid Clients	41	41
Family Medical/Pregnant Women	2	2
Children's Medical and SCHIP	13	13
New Adult	21	22
Persons with Disabilities	5	4
Other Coverage	0	0
Monthly Medical and MH Expenditures - All Funds	\$14,440	\$14,111
General Fund-Federal	\$11,240	\$11,266
General Fund-State and Other Sources	\$3,200	\$2,844

Non-client individuals with dependents with Medicaid coverage

	January 2021	April 2021
Number of Employed Non-Clients	31	27
Number Employed 0-91 Days with Firm	0	0
Number Employed 92-365 Days with Firm	4	3
Number Employed 366+ Days with Firm	27	24
Associated Medicaid Clients	62	51
Family Medical/Pregnant Women	1	0
Children's Medical and SCHIP	60	49
New Adult	1	2
Persons with Disabilities	0	0
Other Coverage	0	0
Monthly Medical and MH Expenditures - All Funds	\$11,761	\$9,705
General Fund-Federal	\$6,096	\$5,260
General Fund-State and Other Sources	\$5,664	\$4,445

TOTAL

	January 2021	April 2021
Number of Employed Clients/Non-Clients	61	57
Number Employed 0-91 Days with Firm	2	0
Number Employed 92-365 Days with Firm	12	13
Number Employed 366+ Days with Firm	47	44
Associated Medicaid Clients	103	92
Family Medical/Pregnant Women	3	2
Children's Medical and SCHIP	73	62
New Adult	22	24
Persons with Disabilities	5	4
Other Coverage	0	0
Monthly Medical and MH Expenditures - All Funds	\$26,201	\$23,816
General Fund-Federal	\$17,336	\$16,526
General Fund-State and Other Sources	\$8,865	\$7,290

DATA SOURCES: This report is based on the analysis of Automated Client Eligibility System (ACES) employer name data linked to ProviderOne eligibility data. ACES employer name information does not permit the identification of separately owned franchises operating under the same business name. The employer name information used in this report is self-reported; it is not a required element of the application for public assistance and is not independently verified by DSHS.

433. CHILDREN'S HOSPITAL

Clients and non-clients with dependents with Washington Apple Health coverage, by type of coverage

Associated Washington Apple Health (Medicaid) clients and estimated medical and mental health expenditures PREPARED BY: DSHS Research and Data Analysis Division, October 2021

Employed Medicaid clients and their Medicaid-covered dependents

	January 2021	April 2021
Number of Employed Clients	37	40
Number Employed 0-91 Days with Firm	1	0
Number Employed 92-365 Days with Firm	7	4
Number Employed 366+ Days with Firm	29	36
Associated Medicaid Clients	88	95
Family Medical/Pregnant Women	9	11
Children's Medical and SCHIP	46	50
New Adult	30	31
Persons with Disabilities	3	3
Other Coverage	0	0
Monthly Medical and MH Expenditures - All Funds	\$25,883	\$27,867
General Fund-Federal	\$18,739	\$19,867
General Fund-State and Other Sources	\$7,145	\$8,000

Non-client individuals with dependents with Medicaid coverage

	January 2021	April 2021
Number of Employed Non-Clients	22	18
Number Employed 0-91 Days with Firm	1	0
Number Employed 92-365 Days with Firm	0	1
Number Employed 366+ Days with Firm	21	17
Associated Medicaid Clients	43	38
Family Medical/Pregnant Women	2	1
Children's Medical and SCHIP	39	34
New Adult	1	2
Persons with Disabilities	0	0
Other Coverage	1	1
Monthly Medical and MH Expenditures - All Funds	\$8,749	\$7,801
General Fund-Federal	\$4,533	\$4,278
General Fund-State and Other Sources	\$4,216	\$3,523

TOTAL

	January 2021	April 2021
Number of Employed Clients/Non-Clients	59	58
Number Employed 0-91 Days with Firm	2	0
Number Employed 92-365 Days with Firm	7	5
Number Employed 366+ Days with Firm	50	53
Associated Medicaid Clients	131	133
Family Medical/Pregnant Women	11	12
Children's Medical and SCHIP	85	84
New Adult	31	33
Persons with Disabilities	3	3
Other Coverage	1	1
Monthly Medical and MH Expenditures - All Funds	\$34,633	\$35,669
General Fund-Federal	\$23,272	\$24,145
General Fund-State and Other Sources	\$11,361	\$11,524

DATA SOURCES: This report is based on the analysis of Automated Client Eligibility System (ACES) employer name data linked to ProviderOne eligibility data. ACES employer name information does not permit the identification of separately owned franchises operating under the same business name. The employer name information used in this report is self-reported; it is not a required element of the application for public assistance and is not independently verified by DSHS.

433. EASTERDAY FARMS

Clients and non-clients with dependents with Washington Apple Health coverage, by type of coverage

Associated Washington Apple Health (Medicaid) clients and estimated medical and mental health expenditures PREPARED BY: DSHS Research and Data Analysis Division, October 2021

Employed Medicaid clients and their Medicaid-covered dependents

	January 2021	April 2021
Number of Employed Clients	5	6
Number Employed 0-91 Days with Firm	0	0
Number Employed 92-365 Days with Firm	0	0
Number Employed 366+ Days with Firm	5	6
Associated Medicaid Clients	8	13
Family Medical/Pregnant Women	0	0
Children's Medical and SCHIP	4	7
New Adult	4	6
Persons with Disabilities	0	0
Other Coverage	0	0
Monthly Medical and MH Expenditures - All Funds	\$2,331	\$3,686
General Fund-Federal	\$1,986	\$2,992
General Fund-State and Other Sources	\$345	\$695

Non-client individuals with dependents with Medicaid coverage

	January 2021	April 2021
Number of Employed Non-Clients	53	53
Number Employed 0-91 Days with Firm	1	0
Number Employed 92-365 Days with Firm	6	8
Number Employed 366+ Days with Firm	46	45
Associated Medicaid Clients	127	122
Family Medical/Pregnant Women	0	1
Children's Medical and SCHIP	123	116
New Adult	3	4
Persons with Disabilities	0	0
Other Coverage	1	1
Monthly Medical and MH Expenditures - All Funds	\$23,894	\$23,467
General Fund-Federal	\$12,913	\$12,920
General Fund-State and Other Sources	\$10,981	\$10,548

TOTAL

	January 2021	April 2021
Number of Employed Clients/Non-Clients	58	59
Number Employed 0-91 Days with Firm	1	0
Number Employed 92-365 Days with Firm	6	8
Number Employed 366+ Days with Firm	51	51
Associated Medicaid Clients	135	135
Family Medical/Pregnant Women	0	1
Children's Medical and SCHIP	127	123
New Adult	7	10
Persons with Disabilities	0	0
Other Coverage	1	1
Monthly Medical and MH Expenditures - All Funds	\$26,225	\$27,154
General Fund-Federal	\$14,899	\$15,911
General Fund-State and Other Sources	\$11,326	\$11,242

433. IMPERIAL FORCES

Clients and non-clients with dependents with Washington Apple Health coverage, by type of coverage

Associated Washington Apple Health (Medicaid) clients and estimated medical and mental health expenditures PREPARED BY: DSHS Research and Data Analysis Division, October 2021

Employed Medicaid clients and their Medicaid-covered dependents

	January 2021	April 2021
Number of Employed Clients	54	59
Number Employed 0-91 Days with Firm	2	0
Number Employed 92-365 Days with Firm	18	13
Number Employed 366+ Days with Firm	34	46
Associated Medicaid Clients	53	61
Family Medical/Pregnant Women	0	1
Children's Medical and SCHIP	0	2
New Adult	52	58
Persons with Disabilities	1	0
Other Coverage	0	0
Monthly Medical and MH Expenditures - All Funds	\$21,464	\$23,919
General Fund-Federal	\$20,685	\$23,061
General Fund-State and Other Sources	\$779	\$858

Non-client individuals with dependents with Medicaid coverage

	January 2021	April 2021
Number of Employed Non-Clients	2	2
Number Employed 0-91 Days with Firm	0	0
Number Employed 92-365 Days with Firm	0	0
Number Employed 366+ Days with Firm	2	2
Associated Medicaid Clients	3	3
Family Medical/Pregnant Women	0	0
Children's Medical and SCHIP	3	3
New Adult	0	0
Persons with Disabilities	0	0
Other Coverage	0	0
Monthly Medical and MH Expenditures - All Funds	\$551	\$551
General Fund-Federal	\$330	\$330
General Fund-State and Other Sources	\$220	\$220

TOTAL

	January 2021	April 2021
Number of Employed Clients/Non-Clients	56	61
Number Employed 0-91 Days with Firm	2	0
Number Employed 92-365 Days with Firm	18	13
Number Employed 366+ Days with Firm	36	48
Associated Medicaid Clients	56	64
Family Medical/Pregnant Women	0	1
Children's Medical and SCHIP	3	5
New Adult	52	58
Persons with Disabilities	1	0
Other Coverage	0	0
Monthly Medical and MH Expenditures - All Funds	\$22,014	\$24,470
General Fund-Federal	\$21,015	\$23,391
General Fund-State and Other Sources	\$999	\$1,078

433. MCMENAMINS

Clients and non-clients with dependents with Washington Apple Health coverage, by type of coverage

Associated Washington Apple Health (Medicaid) clients and estimated medical and mental health expenditures PREPARED BY: DSHS Research and Data Analysis Division, October 2021

Employed Medicaid clients and their Medicaid-covered dependents

	January 2021	April 2021
Number of Employed Clients	37	44
Number Employed 0-91 Days with Firm	3	2
Number Employed 92-365 Days with Firm	14	19
Number Employed 366+ Days with Firm	20	23
Associated Medicaid Clients	71	83
Family Medical/Pregnant Women	5	7
Children's Medical and SCHIP	32	37
New Adult	33	38
Persons with Disabilities	1	1
Other Coverage	0	0
Monthly Medical and MH Expenditures - All Funds	\$21,907	\$25,667
General Fund-Federal	\$17,270	\$20,107
General Fund-State and Other Sources	\$4,637	\$5,560

Non-client individuals with dependents with Medicaid coverage

	January 2021	April 2021
Number of Employed Non-Clients	18	18
Number Employed 0-91 Days with Firm	0	0
Number Employed 92-365 Days with Firm	1	1
Number Employed 366+ Days with Firm	17	17
Associated Medicaid Clients	29	29
Family Medical/Pregnant Women	0	0
Children's Medical and SCHIP	28	28
New Adult	1	1
Persons with Disabilities	0	0
Other Coverage	0	0
Monthly Medical and MH Expenditures - All Funds	\$5,552	\$5,557
General Fund-Federal	\$3,297	\$3,217
General Fund-State and Other Sources	\$2,255	\$2,340

TOTAL

	January 2021	April 2021
Number of Employed Clients/Non-Clients	55	62
Number Employed 0-91 Days with Firm	3	2
Number Employed 92-365 Days with Firm	15	20
Number Employed 366+ Days with Firm	37	40
Associated Medicaid Clients	100	112
Family Medical/Pregnant Women	5	7
Children's Medical and SCHIP	60	65
New Adult	34	39
Persons with Disabilities	1	1
Other Coverage	0	0
Monthly Medical and MH Expenditures - All Funds	\$27,458	\$31,224
General Fund-Federal	\$20,566	\$23,324
General Fund-State and Other Sources	\$6,892	\$7,900

DATA SOURCES: This report is based on the analysis of Automated Client Eligibility System (ACES) employer name data linked to ProviderOne eligibility data. ACES employer name information does not permit the identification of separately owned franchises operating under the same business name. The employer name information used in this report is self-reported; it is not a required element of the application for public assistance and is not independently verified by DSHS.

433. NEIGHBORCARE HEALTH

Clients and non-clients with dependents with Washington Apple Health coverage, by type of coverage

Associated Washington Apple Health (Medicaid) clients and estimated medical and mental health expenditures PREPARED BY: DSHS Research and Data Analysis Division, October 2021

Employed Medicaid clients and their Medicaid-covered dependents

	January 2021	April 2021
Number of Employed Clients	25	29
Number Employed 0-91 Days with Firm	0	1
Number Employed 92-365 Days with Firm	7	9
Number Employed 366+ Days with Firm	18	19
Associated Medicaid Clients	71	82
Family Medical/Pregnant Women	13	13
Children's Medical and SCHIP	44	51
New Adult	14	18
Persons with Disabilities	0	0
Other Coverage	0	0
Monthly Medical and MH Expenditures - All Funds	\$19,189	\$22,078
General Fund-Federal	\$12,274	\$14,484
General Fund-State and Other Sources	\$6,915	\$7,593

Non-client individuals with dependents with Medicaid coverage

	January 2021	April 2021
Number of Employed Non-Clients	31	32
Number Employed 0-91 Days with Firm	0	0
Number Employed 92-365 Days with Firm	1	1
Number Employed 366+ Days with Firm	30	31
Associated Medicaid Clients	59	60
Family Medical/Pregnant Women	1	0
Children's Medical and SCHIP	56	57
New Adult	2	3
Persons with Disabilities	0	0
Other Coverage	0	0
Monthly Medical and MH Expenditures - All Funds	\$11,552	\$11,714
General Fund-Federal	\$6,406	\$6,678
General Fund-State and Other Sources	\$5,146	\$5,036

TOTAL

	January 2021	April 2021
Number of Employed Clients/Non-Clients	56	61
Number Employed 0-91 Days with Firm	0	1
Number Employed 92-365 Days with Firm	8	10
Number Employed 366+ Days with Firm	48	50
Associated Medicaid Clients	130	142
Family Medical/Pregnant Women	14	13
Children's Medical and SCHIP	100	108
New Adult	16	21
Persons with Disabilities	0	0
Other Coverage	0	0
Monthly Medical and MH Expenditures - All Funds	\$30,741	\$33,792
General Fund-Federal	\$18,680	\$21,162
General Fund-State and Other Sources	\$12,061	\$12,629

DATA SOURCES: This report is based on the analysis of Automated Client Eligibility System (ACES) employer name data linked to ProviderOne eligibility data. ACES employer name information does not permit the identification of separately owned franchises operating under the same business name. The employer name information used in this report is self-reported; it is not a required element of the application for public assistance and is not independently verified by DSHS.

438. HUNTWOOD INDUSTRIES

Clients and non-clients with dependents with Washington Apple Health coverage, by type of coverage

Associated Washington Apple Health (Medicaid) clients and estimated medical and mental health expenditures PREPARED BY: DSHS Research and Data Analysis Division, October 2021

Employed Medicaid clients and their Medicaid-covered dependents

	January 2021	April 2021
Number of Employed Clients	32	31
Number Employed 0-91 Days with Firm	2	3
Number Employed 92-365 Days with Firm	8	5
Number Employed 366+ Days with Firm	22	23
Associated Medicaid Clients	82	73
Family Medical/Pregnant Women	3	0
Children's Medical and SCHIP	36	28
New Adult	38	42
Persons with Disabilities	5	3
Other Coverage	0	0
Monthly Medical and MH Expenditures - All Funds	\$26,710	\$24,107
General Fund-Federal	\$20,629	\$20,093
General Fund-State and Other Sources	\$6,082	\$4,015

Non-client individuals with dependents with Medicaid coverage

	January 2021	April 2021
Number of Employed Non-Clients	27	26
Number Employed 0-91 Days with Firm	0	1
Number Employed 92-365 Days with Firm	3	3
Number Employed 366+ Days with Firm	24	22
Associated Medicaid Clients	46	48
Family Medical/Pregnant Women	2	1
Children's Medical and SCHIP	42	45
New Adult	1	1
Persons with Disabilities	0	0
Other Coverage	1	1
Monthly Medical and MH Expenditures - All Funds	\$9,242	\$9,375
General Fund-Federal	\$4,971	\$5,037
General Fund-State and Other Sources	\$4,272	\$4,338

TOTAL

	January 2021	April 2021
Number of Employed Clients/Non-Clients	59	57
Number Employed 0-91 Days with Firm	2	4
Number Employed 92-365 Days with Firm	11	8
Number Employed 366+ Days with Firm	46	45
Associated Medicaid Clients	128	121
Family Medical/Pregnant Women	5	1
Children's Medical and SCHIP	78	73
New Adult	39	43
Persons with Disabilities	5	3
Other Coverage	1	1
Monthly Medical and MH Expenditures - All Funds	\$35,952	\$33,483
General Fund-Federal	\$25,599	\$25,130
General Fund-State and Other Sources	\$10,353	\$8,353

DATA SOURCES: This report is based on the analysis of Automated Client Eligibility System (ACES) employer name data linked to ProviderOne eligibility data. ACES employer name information does not permit the identification of separately owned franchises operating under the same business name. The employer name information used in this report is self-reported; it is not a required element of the application for public assistance and is not independently verified by DSHS.

438. LAKELAND VILLAGE

Clients and non-clients with dependents with Washington Apple Health coverage, by type of coverage

Associated Washington Apple Health (Medicaid) clients and estimated medical and mental health expenditures PREPARED BY: DSHS Research and Data Analysis Division, October 2021

Employed Medicaid clients and their Medicaid-covered dependents

	January 2021	April 2021
Number of Employed Clients	38	36
Number Employed 0-91 Days with Firm	2	0
Number Employed 92-365 Days with Firm	7	9
Number Employed 366+ Days with Firm	29	27
Associated Medicaid Clients	71	66
Family Medical/Pregnant Women	10	8
Children's Medical and SCHIP	31	29
New Adult	16	15
Persons with Disabilities	8	8
Other Coverage	6	6
Monthly Medical and MH Expenditures - All Funds	\$23,960	\$22,349
General Fund-Federal	\$14,679	\$13,683
General Fund-State and Other Sources	\$9,280	\$8,666

Non-client individuals with dependents with Medicaid coverage

	January 2021	April 2021
Number of Employed Non-Clients	21	21
Number Employed 0-91 Days with Firm	0	0
Number Employed 92-365 Days with Firm	2	2
Number Employed 366+ Days with Firm	19	19
Associated Medicaid Clients	37	37
Family Medical/Pregnant Women	0	0
Children's Medical and SCHIP	36	36
New Adult	1	1
Persons with Disabilities	0	0
Other Coverage	0	0
Monthly Medical and MH Expenditures - All Funds	\$7,047	\$7,047
General Fund-Federal	\$3,797	\$3,797
General Fund-State and Other Sources	\$3,250	\$3,250

TOTAL

	January 2021	April 2021
Number of Employed Clients/Non-Clients	59	57
Number Employed 0-91 Days with Firm	2	0
Number Employed 92-365 Days with Firm	9	11
Number Employed 366+ Days with Firm	48	46
Associated Medicaid Clients	108	103
Family Medical/Pregnant Women	10	8
Children's Medical and SCHIP	67	65
New Adult	17	16
Persons with Disabilities	8	8
Other Coverage	6	6
Monthly Medical and MH Expenditures - All Funds	\$31,006	\$29,396
General Fund-Federal	\$18,477	\$17,480
General Fund-State and Other Sources	\$12,530	\$11,916

438. MAZATLAN RESTAURANT

Clients and non-clients with dependents with Washington Apple Health coverage, by type of coverage

Associated Washington Apple Health (Medicaid) clients and estimated medical and mental health expenditures PREPARED BY: DSHS Research and Data Analysis Division, October 2021

Employed Medicaid clients and their Medicaid-covered dependents

	January 2021	April 2021
Number of Employed Clients	11	14
Number Employed 0-91 Days with Firm	0	2
Number Employed 92-365 Days with Firm	1	1
Number Employed 366+ Days with Firm	10	11
Associated Medicaid Clients	14	19
Family Medical/Pregnant Women	1	2
Children's Medical and SCHIP	6	10
New Adult	6	7
Persons with Disabilities	1	0
Other Coverage	0	0
Monthly Medical and MH Expenditures - All Funds	\$4,836	\$5,482
General Fund-Federal	\$3,566	\$4,081
General Fund-State and Other Sources	\$1,269	\$1,401

Non-client individuals with dependents with Medicaid coverage

	January 2021	April 2021
Number of Employed Non-Clients	46	45
Number Employed 0-91 Days with Firm	0	0
Number Employed 92-365 Days with Firm	2	2
Number Employed 366+ Days with Firm	44	43
Associated Medicaid Clients	67	68
Family Medical/Pregnant Women	0	0
Children's Medical and SCHIP	65	66
New Adult	2	2
Persons with Disabilities	0	0
Other Coverage	0	0
Monthly Medical and MH Expenditures - All Funds	\$12,648	\$12,791
General Fund-Federal	\$6,951	\$6,912
General Fund-State and Other Sources	\$5,697	\$5,879

TOTAL

	January 2021	April 2021
Number of Employed Clients/Non-Clients	57	59
Number Employed 0-91 Days with Firm	0	2
Number Employed 92-365 Days with Firm	3	3
Number Employed 366+ Days with Firm	54	54
Associated Medicaid Clients	81	87
Family Medical/Pregnant Women	1	2
Children's Medical and SCHIP	71	76
New Adult	8	9
Persons with Disabilities	1	0
Other Coverage	0	0
Monthly Medical and MH Expenditures - All Funds	\$17,483	\$18,273
General Fund-Federal	\$10,517	\$10,992
General Fund-State and Other Sources	\$6,966	\$7,280

441. EDMONDS SCHOOL DISTRICT

Clients and non-clients with dependents with Washington Apple Health coverage, by type of coverage

Associated Washington Apple Health (Medicaid) clients and estimated medical and mental health expenditures PREPARED BY: DSHS Research and Data Analysis Division, October 2021

Employed Medicaid clients and their Medicaid-covered dependents

	January 2021	April 2021
Number of Employed Clients	37	39
Number Employed 0-91 Days with Firm	1	1
Number Employed 92-365 Days with Firm	1	2
Number Employed 366+ Days with Firm	35	36
Associated Medicaid Clients	91	90
Family Medical/Pregnant Women	9	6
Children's Medical and SCHIP	45	39
New Adult	36	42
Persons with Disabilities	0	2
Other Coverage	1	1
Monthly Medical and MH Expenditures - All Funds	\$26,764	\$28,241
General Fund-Federal	\$20,212	\$22,099
General Fund-State and Other Sources	\$6,552	\$6,142

Non-client individuals with dependents with Medicaid coverage

	January 2021	April 2021
Number of Employed Non-Clients	20	19
Number Employed 0-91 Days with Firm	0	0
Number Employed 92-365 Days with Firm	0	1
Number Employed 366+ Days with Firm	20	18
Associated Medicaid Clients	33	34
Family Medical/Pregnant Women	1	0
Children's Medical and SCHIP	29	29
New Adult	3	3
Persons with Disabilities	0	2
Other Coverage	0	0
Monthly Medical and MH Expenditures - All Funds	\$6,975	\$8,010
General Fund-Federal	\$4,089	\$4,607
General Fund-State and Other Sources	\$2,886	\$3,404

TOTAL

	January 2021	April 2021
Number of Employed Clients/Non-Clients	57	58
Number Employed 0-91 Days with Firm	1	1
Number Employed 92-365 Days with Firm	1	3
Number Employed 366+ Days with Firm	55	54
Associated Medicaid Clients	124	124
Family Medical/Pregnant Women	10	6
Children's Medical and SCHIP	74	68
New Adult	39	45
Persons with Disabilities	0	4
Other Coverage	1	1
Monthly Medical and MH Expenditures - All Funds	\$33,740	\$36,251
General Fund-Federal	\$24,302	\$26,706
General Fund-State and Other Sources	\$9,438	\$9,546

441. LINEAGE LOGISTICS

Clients and non-clients with dependents with Washington Apple Health coverage, by type of coverage

Associated Washington Apple Health (Medicaid) clients and estimated medical and mental health expenditures PREPARED BY: DSHS Research and Data Analysis Division, October 2021

Employed Medicaid clients and their Medicaid-covered dependents

	January 2021	April 2021
Number of Employed Clients	27	35
Number Employed 0-91 Days with Firm	1	3
Number Employed 92-365 Days with Firm	5	10
Number Employed 366+ Days with Firm	21	22
Associated Medicaid Clients	80	102
Family Medical/Pregnant Women	5	8
Children's Medical and SCHIP	49	59
New Adult	26	35
Persons with Disabilities	0	0
Other Coverage	0	0
Monthly Medical and MH Expenditures - All Funds	\$21,529	\$28,230
General Fund-Federal	\$15,741	\$20,814
General Fund-State and Other Sources	\$5,788	\$7,416

Non-client individuals with dependents with Medicaid coverage

	January 2021	April 2021
Number of Employed Non-Clients	27	26
Number Employed 0-91 Days with Firm	0	0
Number Employed 92-365 Days with Firm	4	1
Number Employed 366+ Days with Firm	23	25
Associated Medicaid Clients	54	52
Family Medical/Pregnant Women	1	1
Children's Medical and SCHIP	49	47
New Adult	4	4
Persons with Disabilities	0	0
Other Coverage	0	0
Monthly Medical and MH Expenditures - All Funds	\$11,063	\$10,693
General Fund-Federal	\$6,434	\$6,250
General Fund-State and Other Sources	\$4,629	\$4,444

TOTAL

	January 2021	April 2021
Number of Employed Clients/Non-Clients	54	61
Number Employed 0-91 Days with Firm	1	3
Number Employed 92-365 Days with Firm	9	11
Number Employed 366+ Days with Firm	44	47
Associated Medicaid Clients	134	154
Family Medical/Pregnant Women	6	9
Children's Medical and SCHIP	98	106
New Adult	30	39
Persons with Disabilities	0	0
Other Coverage	0	0
Monthly Medical and MH Expenditures - All Funds	\$32,592	\$38,923
General Fund-Federal	\$22,176	\$27,064
General Fund-State and Other Sources	\$10,417	\$11,860

441. TAYLOR SHELLFISH

Clients and non-clients with dependents with Washington Apple Health coverage, by type of coverage

Associated Washington Apple Health (Medicaid) clients and estimated medical and mental health expenditures PREPARED BY: DSHS Research and Data Analysis Division, October 2021

Employed Medicaid clients and their Medicaid-covered dependents

	January 2021	April 2021
Number of Employed Clients	27	34
Number Employed 0-91 Days with Firm	0	4
Number Employed 92-365 Days with Firm	7	8
Number Employed 366+ Days with Firm	20	22
Associated Medicaid Clients	72	83
Family Medical/Pregnant Women	3	3
Children's Medical and SCHIP	38	40
New Adult	31	40
Persons with Disabilities	0	0
Other Coverage	0	0
Monthly Medical and MH Expenditures - All Funds	\$20,558	\$24,516
General Fund-Federal	\$16,101	\$19,803
General Fund-State and Other Sources	\$4,457	\$4,714

Non-client individuals with dependents with Medicaid coverage

	January 2021	April 2021
Number of Employed Non-Clients	27	27
Number Employed 0-91 Days with Firm	0	0
Number Employed 92-365 Days with Firm	4	4
Number Employed 366+ Days with Firm	23	23
Associated Medicaid Clients	60	60
Family Medical/Pregnant Women	0	0
Children's Medical and SCHIP	59	59
New Adult	1	1
Persons with Disabilities	0	0
Other Coverage	0	0
Monthly Medical and MH Expenditures - All Funds	\$11,183	\$11,187
General Fund-Federal	\$6,110	\$6,057
General Fund-State and Other Sources	\$5,073	\$5,130

TOTAL

	January 2021	April 2021
Number of Employed Clients/Non-Clients	54	61
Number Employed 0-91 Days with Firm	0	4
Number Employed 92-365 Days with Firm	11	12
Number Employed 366+ Days with Firm	43	45
Associated Medicaid Clients	132	143
Family Medical/Pregnant Women	3	3
Children's Medical and SCHIP	97	99
New Adult	32	41
Persons with Disabilities	0	0
Other Coverage	0	0
Monthly Medical and MH Expenditures - All Funds	\$31,741	\$35,703
General Fund-Federal	\$22,211	\$25,860
General Fund-State and Other Sources	\$9,530	\$9,843

444. SCHWARTZ BROTHERS

Clients and non-clients with dependents with Washington Apple Health coverage, by type of coverage

Associated Washington Apple Health (Medicaid) clients and estimated medical and mental health expenditures PREPARED BY: DSHS Research and Data Analysis Division, October 2021

Employed Medicaid clients and their Medicaid-covered dependents

	January 2021	April 2021
Number of Employed Clients	20	23
Number Employed 0-91 Days with Firm	0	0
Number Employed 92-365 Days with Firm	4	3
Number Employed 366+ Days with Firm	16	20
Associated Medicaid Clients	48	51
Family Medical/Pregnant Women	4	4
Children's Medical and SCHIP	21	20
New Adult	22	25
Persons with Disabilities	1	2
Other Coverage	0	0
Monthly Medical and MH Expenditures - All Funds	\$14,423	\$15,613
General Fund-Federal	\$11,338	\$12,480
General Fund-State and Other Sources	\$3,085	\$3,133

Non-client individuals with dependents with Medicaid coverage

	January 2021	April 2021
Number of Employed Non-Clients	35	36
Number Employed 0-91 Days with Firm	0	0
Number Employed 92-365 Days with Firm	0	0
Number Employed 366+ Days with Firm	35	36
Associated Medicaid Clients	45	45
Family Medical/Pregnant Women	0	0
Children's Medical and SCHIP	40	38
New Adult	5	7
Persons with Disabilities	0	0
Other Coverage	0	0
Monthly Medical and MH Expenditures - All Funds	\$9,366	\$9,796
General Fund-Federal	\$5,942	\$6,512
General Fund-State and Other Sources	\$3,424	\$3,284

TOTAL

	January 2021	April 2021
Number of Employed Clients/Non-Clients	55	59
Number Employed 0-91 Days with Firm	0	0
Number Employed 92-365 Days with Firm	4	3
Number Employed 366+ Days with Firm	51	56
Associated Medicaid Clients	93	96
Family Medical/Pregnant Women	4	4
Children's Medical and SCHIP	61	58
New Adult	27	32
Persons with Disabilities	1	2
Other Coverage	0	0
Monthly Medical and MH Expenditures - All Funds	\$23,789	\$25,409
General Fund-Federal	\$17,280	\$18,992
General Fund-State and Other Sources	\$6,509	\$6,417

DATA SOURCES: This report is based on the analysis of Automated Client Eligibility System (ACES) employer name data linked to ProviderOne eligibility data. ACES employer name information does not permit the identification of separately owned franchises operating under the same business name. The employer name information used in this report is self-reported; it is not a required element of the application for public assistance and is not independently verified by DSHS.

444. THE CLEANING AUTHORITY

Clients and non-clients with dependents with Washington Apple Health coverage, by type of coverage

Associated Washington Apple Health (Medicaid) clients and estimated medical and mental health expenditures PREPARED BY: DSHS Research and Data Analysis Division, October 2021

Employed Medicaid clients and their Medicaid-covered dependents

	January 2021	April 2021
Number of Employed Clients	34	37
Number Employed 0-91 Days with Firm	4	2
Number Employed 92-365 Days with Firm	9	11
Number Employed 366+ Days with Firm	21	24
Associated Medicaid Clients	75	81
Family Medical/Pregnant Women	9	10
Children's Medical and SCHIP	38	44
New Adult	28	27
Persons with Disabilities	0	0
Other Coverage	0	0
Monthly Medical and MH Expenditures - All Funds	\$21,978	\$23,061
General Fund-Federal	\$16,348	\$16,697
General Fund-State and Other Sources	\$5,630	\$6,363

Non-client individuals with dependents with Medicaid coverage

	January 2021	April 2021
Number of Employed Non-Clients	24	19
Number Employed 0-91 Days with Firm	0	0
Number Employed 92-365 Days with Firm	2	2
Number Employed 366+ Days with Firm	22	17
Associated Medicaid Clients	34	26
Family Medical/Pregnant Women	0	0
Children's Medical and SCHIP	33	25
New Adult	1	1
Persons with Disabilities	0	0
Other Coverage	0	0
Monthly Medical and MH Expenditures - All Funds	\$6,449	\$5,019
General Fund-Federal	\$3,415	\$2,701
General Fund-State and Other Sources	\$3,034	\$2,318

TOTAL

	January 2021	April 2021
Number of Employed Clients/Non-Clients	58	56
Number Employed 0-91 Days with Firm	4	2
Number Employed 92-365 Days with Firm	11	13
Number Employed 366+ Days with Firm	43	41
Associated Medicaid Clients	109	107
Family Medical/Pregnant Women	9	10
Children's Medical and SCHIP	71	69
New Adult	29	28
Persons with Disabilities	0	0
Other Coverage	0	0
Monthly Medical and MH Expenditures - All Funds	\$28,427	\$28,080
General Fund-Federal	\$19,763	\$19,398
General Fund-State and Other Sources	\$8,664	\$8,682

DATA SOURCES: This report is based on the analysis of Automated Client Eligibility System (ACES) employer name data linked to ProviderOne eligibility data. ACES employer name information does not permit the identification of separately owned franchises operating under the same business name. The employer name information used in this report is self-reported; it is not a required element of the application for public assistance and is not independently verified by DSHS.

444. WASTE CONNECTIONS

Clients and non-clients with dependents with Washington Apple Health coverage, by type of coverage

Associated Washington Apple Health (Medicaid) clients and estimated medical and mental health expenditures PREPARED BY: DSHS Research and Data Analysis Division, October 2021

Employed Medicaid clients and their Medicaid-covered dependents

	January 2021	April 2021
Number of Employed Clients	20	24
Number Employed 0-91 Days with Firm	1	1
Number Employed 92-365 Days with Firm	6	4
Number Employed 366+ Days with Firm	13	19
Associated Medicaid Clients	54	69
Family Medical/Pregnant Women	7	9
Children's Medical and SCHIP	32	42
New Adult	15	18
Persons with Disabilities	0	0
Other Coverage	0	0
Monthly Medical and MH Expenditures - All Funds	\$14,843	\$18,730
General Fund-Federal	\$10,293	\$12,810
General Fund-State and Other Sources	\$4,551	\$5,920

Non-client individuals with dependents with Medicaid coverage

	January 2021	April 2021
Number of Employed Non-Clients	34	36
Number Employed 0-91 Days with Firm	0	1
Number Employed 92-365 Days with Firm	0	1
Number Employed 366+ Days with Firm	34	34
Associated Medicaid Clients	82	85
Family Medical/Pregnant Women	0	0
Children's Medical and SCHIP	79	82
New Adult	3	3
Persons with Disabilities	0	0
Other Coverage	0	0
Monthly Medical and MH Expenditures - All Funds	\$15,756	\$16,309
General Fund-Federal	\$9,056	\$9,360
General Fund-State and Other Sources	\$6,700	\$6,949

TOTAL

	January 2021	April 2021
Number of Employed Clients/Non-Clients	54	60
Number Employed 0-91 Days with Firm	1	2
Number Employed 92-365 Days with Firm	6	5
Number Employed 366+ Days with Firm	47	53
Associated Medicaid Clients	136	154
Family Medical/Pregnant Women	7	9
Children's Medical and SCHIP	111	124
New Adult	18	21
Persons with Disabilities	0	0
Other Coverage	0	0
Monthly Medical and MH Expenditures - All Funds	\$30,600	\$35,039
General Fund-Federal	\$19,349	\$22,170
General Fund-State and Other Sources	\$11,251	\$12,869

447. BASTYR UNIVERSITY

Clients and non-clients with dependents with Washington Apple Health coverage, by type of coverage

Associated Washington Apple Health (Medicaid) clients and estimated medical and mental health expenditures PREPARED BY: DSHS Research and Data Analysis Division, October 2021

Employed Medicaid clients and their Medicaid-covered dependents

	January 2021	April 2021
Number of Employed Clients	46	53
Number Employed 0-91 Days with Firm	0	2
Number Employed 92-365 Days with Firm	6	6
Number Employed 366+ Days with Firm	40	45
Associated Medicaid Clients	59	71
Family Medical/Pregnant Women	8	8
Children's Medical and SCHIP	8	13
New Adult	43	50
Persons with Disabilities	0	0
Other Coverage	0	0
Monthly Medical and MH Expenditures - All Funds	\$21,994	\$25,709
General Fund-Federal	\$19,227	\$22,425
General Fund-State and Other Sources	\$2,767	\$3,284

Non-client individuals with dependents with Medicaid coverage

	January 2021	April 2021
Number of Employed Non-Clients	7	7
Number Employed 0-91 Days with Firm	0	0
Number Employed 92-365 Days with Firm	0	0
Number Employed 366+ Days with Firm	7	7
Associated Medicaid Clients	7	7
Family Medical/Pregnant Women	0	0
Children's Medical and SCHIP	7	7
New Adult	0	0
Persons with Disabilities	0	0
Other Coverage	0	0
Monthly Medical and MH Expenditures - All Funds	\$1,290	\$1,290
General Fund-Federal	\$700	\$700
General Fund-State and Other Sources	\$590	\$590

TOTAL

	January 2021	April 2021
Number of Employed Clients/Non-Clients	53	60
Number Employed 0-91 Days with Firm	0	2
Number Employed 92-365 Days with Firm	6	6
Number Employed 366+ Days with Firm	47	52
Associated Medicaid Clients	66	78
Family Medical/Pregnant Women	8	8
Children's Medical and SCHIP	15	20
New Adult	43	50
Persons with Disabilities	0	0
Other Coverage	0	0
Monthly Medical and MH Expenditures - All Funds	\$23,284	\$26,999
General Fund-Federal	\$19,927	\$23,125
General Fund-State and Other Sources	\$3,357	\$3,875

447. CHENEY SCHOOL DISTRICT

Clients and non-clients with dependents with Washington Apple Health coverage, by type of coverage

Associated Washington Apple Health (Medicaid) clients and estimated medical and mental health expenditures PREPARED BY: DSHS Research and Data Analysis Division, October 2021

Employed Medicaid clients and their Medicaid-covered dependents

	January 2021	April 2021
Number of Employed Clients	40	38
Number Employed 0-91 Days with Firm	1	0
Number Employed 92-365 Days with Firm	2	1
Number Employed 366+ Days with Firm	37	37
Associated Medicaid Clients	90	78
Family Medical/Pregnant Women	6	4
Children's Medical and SCHIP	45	37
New Adult	37	35
Persons with Disabilities	2	2
Other Coverage	0	0
Monthly Medical and MH Expenditures - All Funds	\$27,054	\$23,934
General Fund-Federal	\$20,609	\$18,693
General Fund-State and Other Sources	\$6,445	\$5,240

Non-client individuals with dependents with Medicaid coverage

	January 2021	April 2021
Number of Employed Non-Clients	18	17
Number Employed 0-91 Days with Firm	0	0
Number Employed 92-365 Days with Firm	0	0
Number Employed 366+ Days with Firm	18	17
Associated Medicaid Clients	23	20
Family Medical/Pregnant Women	0	0
Children's Medical and SCHIP	22	19
New Adult	1	1
Persons with Disabilities	0	0
Other Coverage	0	0
Monthly Medical and MH Expenditures - All Funds	\$4,463	\$3,908
General Fund-Federal	\$2,450	\$2,173
General Fund-State and Other Sources	\$2,013	\$1,735

TOTAL

	January 2021	April 2021
Number of Employed Clients/Non-Clients	58	55
Number Employed 0-91 Days with Firm	1	0
Number Employed 92-365 Days with Firm	2	1
Number Employed 366+ Days with Firm	55	54
Associated Medicaid Clients	113	98
Family Medical/Pregnant Women	6	4
Children's Medical and SCHIP	67	56
New Adult	38	36
Persons with Disabilities	2	2
Other Coverage	0	0
Monthly Medical and MH Expenditures - All Funds	\$31,517	\$27,842
General Fund-Federal	\$23,059	\$20,867
General Fund-State and Other Sources	\$8,458	\$6,976

447. FEAST FOODS LLC

Clients and non-clients with dependents with Washington Apple Health coverage, by type of coverage

Associated Washington Apple Health (Medicaid) clients and estimated medical and mental health expenditures PREPARED BY: DSHS Research and Data Analysis Division, October 2021

Employed Medicaid clients and their Medicaid-covered dependents

	January 2021	April 2021
Number of Employed Clients	40	48
Number Employed 0-91 Days with Firm	3	1
Number Employed 92-365 Days with Firm	7	14
Number Employed 366+ Days with Firm	30	33
Associated Medicaid Clients	56	68
Family Medical/Pregnant Women	4	6
Children's Medical and SCHIP	25	33
New Adult	26	28
Persons with Disabilities	1	1
Other Coverage	0	0
Monthly Medical and MH Expenditures - All Funds	\$17,401	\$20,519
General Fund-Federal	\$13,677	\$15,619
General Fund-State and Other Sources	\$3,724	\$4,900

Non-client individuals with dependents with Medicaid coverage

	January 2021	April 2021
Number of Employed Non-Clients	13	12
Number Employed 0-91 Days with Firm	1	0
Number Employed 92-365 Days with Firm	1	2
Number Employed 366+ Days with Firm	11	10
Associated Medicaid Clients	24	23
Family Medical/Pregnant Women	1	1
Children's Medical and SCHIP	23	22
New Adult	0	0
Persons with Disabilities	0	0
Other Coverage	0	0
Monthly Medical and MH Expenditures - All Funds	\$4,621	\$4,436
General Fund-Federal	\$2,337	\$2,245
General Fund-State and Other Sources	\$2,284	\$2,192

TOTAL

	January 2021	April 2021
Number of Employed Clients/Non-Clients	53	60
Number Employed 0-91 Days with Firm	4	1
Number Employed 92-365 Days with Firm	8	16
Number Employed 366+ Days with Firm	41	43
Associated Medicaid Clients	80	91
Family Medical/Pregnant Women	5	7
Children's Medical and SCHIP	48	55
New Adult	26	28
Persons with Disabilities	1	1
Other Coverage	0	0
Monthly Medical and MH Expenditures - All Funds	\$22,022	\$24,955
General Fund-Federal	\$16,014	\$17,863
General Fund-State and Other Sources	\$6,008	\$7,092

DATA SOURCES: This report is based on the analysis of Automated Client Eligibility System (ACES) employer name data linked to ProviderOne eligibility data. ACES employer name information does not permit the identification of separately owned franchises operating under the same business name. The employer name information used in this report is self-reported; it is not a required element of the application for public assistance and is not independently verified by DSHS.

447. FPI MANAGEMENT

Clients and non-clients with dependents with Washington Apple Health coverage, by type of coverage

Associated Washington Apple Health (Medicaid) clients and estimated medical and mental health expenditures PREPARED BY: DSHS Research and Data Analysis Division, October 2021

Employed Medicaid clients and their Medicaid-covered dependents

	January 2021	April 2021
Number of Employed Clients	19	24
Number Employed 0-91 Days with Firm	3	0
Number Employed 92-365 Days with Firm	6	10
Number Employed 366+ Days with Firm	10	14
Associated Medicaid Clients	52	64
Family Medical/Pregnant Women	5	7
Children's Medical and SCHIP	30	38
New Adult	17	19
Persons with Disabilities	0	0
Other Coverage	0	0
Monthly Medical and MH Expenditures - All Funds	\$14,429	\$17,547
General Fund-Federal	\$10,468	\$12,410
General Fund-State and Other Sources	\$3,961	\$5,137

Non-client individuals with dependents with Medicaid coverage

	January 2021	April 2021
Number of Employed Non-Clients	32	38
Number Employed 0-91 Days with Firm	2	2
Number Employed 92-365 Days with Firm	5	9
Number Employed 366+ Days with Firm	25	27
Associated Medicaid Clients	66	71
Family Medical/Pregnant Women	0	1
Children's Medical and SCHIP	63	64
New Adult	3	6
Persons with Disabilities	0	0
Other Coverage	0	0
Monthly Medical and MH Expenditures - All Funds	\$12,807	\$14,611
General Fund-Federal	\$7,472	\$8,920
General Fund-State and Other Sources	\$5,335	\$5,690

TOTAL

	January 2021	April 2021
Number of Employed Clients/Non-Clients	51	62
Number Employed 0-91 Days with Firm	5	2
Number Employed 92-365 Days with Firm	11	19
Number Employed 366+ Days with Firm	35	41
Associated Medicaid Clients	118	135
Family Medical/Pregnant Women	5	8
Children's Medical and SCHIP	93	102
New Adult	20	25
Persons with Disabilities	0	0
Other Coverage	0	0
Monthly Medical and MH Expenditures - All Funds	\$27,236	\$32,158
General Fund-Federal	\$17,940	\$21,331
General Fund-State and Other Sources	\$9,296	\$10,827

447. LIBERTY MUTUAL

Clients and non-clients with dependents with Washington Apple Health coverage, by type of coverage

Associated Washington Apple Health (Medicaid) clients and estimated medical and mental health expenditures PREPARED BY: DSHS Research and Data Analysis Division, October 2021

Employed Medicaid clients and their Medicaid-covered dependents

	January 2021	April 2021
Number of Employed Clients	19	20
Number Employed 0-91 Days with Firm	0	1
Number Employed 92-365 Days with Firm	2	0
Number Employed 366+ Days with Firm	17	19
Associated Medicaid Clients	58	57
Family Medical/Pregnant Women	3	3
Children's Medical and SCHIP	35	33
New Adult	20	21
Persons with Disabilities	0	0
Other Coverage	0	0
Monthly Medical and MH Expenditures - All Funds	\$15,707	\$15,736
General Fund-Federal	\$11,682	\$11,888
General Fund-State and Other Sources	\$4,025	\$3,849

Non-client individuals with dependents with Medicaid coverage

	January 2021	April 2021
Number of Employed Non-Clients	38	36
Number Employed 0-91 Days with Firm	0	0
Number Employed 92-365 Days with Firm	1	1
Number Employed 366+ Days with Firm	37	35
Associated Medicaid Clients	80	75
Family Medical/Pregnant Women	0	0
Children's Medical and SCHIP	79	74
New Adult	1	1
Persons with Disabilities	0	0
Other Coverage	0	0
Monthly Medical and MH Expenditures - All Funds	\$14,975	\$14,042
General Fund-Federal	\$8,036	\$7,706
General Fund-State and Other Sources	\$6,940	\$6,336

TOTAL

	January 2021	April 2021
Number of Employed Clients/Non-Clients	57	56
Number Employed 0-91 Days with Firm	0	1
Number Employed 92-365 Days with Firm	3	1
Number Employed 366+ Days with Firm	54	54
Associated Medicaid Clients	138	132
Family Medical/Pregnant Women	3	3
Children's Medical and SCHIP	114	107
New Adult	21	22
Persons with Disabilities	0	0
Other Coverage	0	0
Monthly Medical and MH Expenditures - All Funds	\$30,683	\$29,778
General Fund-Federal	\$19,718	\$19,594
General Fund-State and Other Sources	\$10,965	\$10,184

447. LOVE'S TRAVEL STOPS & COUNTRY STORES

Clients and non-clients with dependents with Washington Apple Health coverage, by type of coverage Associated Washington Apple Health (Medicaid) clients and estimated medical and mental health expenditures PREPARED BY: DSHS Research and Data Analysis Division, October 2021

Employed Medicaid clients and their Medicaid-covered dependents

	January 2021	April 2021
Number of Employed Clients	44	50
Number Employed 0-91 Days with Firm	0	4
Number Employed 92-365 Days with Firm	12	13
Number Employed 366+ Days with Firm	32	33
Associated Medicaid Clients	92	101
Family Medical/Pregnant Women	10	8
Children's Medical and SCHIP	46	50
New Adult	34	41
Persons with Disabilities	2	2
Other Coverage	0	0
Monthly Medical and MH Expenditures - All Funds	\$27,459	\$30,147
General Fund-Federal	\$20,237	\$22,921
General Fund-State and Other Sources	\$7,222	\$7,226

Non-client individuals with dependents with Medicaid coverage

	January 2021	April 2021
Number of Employed Non-Clients	10	9
Number Employed 0-91 Days with Firm	0	0
Number Employed 92-365 Days with Firm	1	1
Number Employed 366+ Days with Firm	9	8
Associated Medicaid Clients	20	20
Family Medical/Pregnant Women	0	0
Children's Medical and SCHIP	19	19
New Adult	1	1
Persons with Disabilities	0	0
Other Coverage	0	0
Monthly Medical and MH Expenditures - All Funds	\$3,903	\$3,903
General Fund-Federal	\$2,253	\$2,253
General Fund-State and Other Sources	\$1,650	\$1,650

TOTAL

	January 2021	April 2021
Number of Employed Clients/Non-Clients	54	59
Number Employed 0-91 Days with Firm	0	4
Number Employed 92-365 Days with Firm	13	14
Number Employed 366+ Days with Firm	41	41
Associated Medicaid Clients	112	121
Family Medical/Pregnant Women	10	8
Children's Medical and SCHIP	65	69
New Adult	35	42
Persons with Disabilities	2	2
Other Coverage	0	0
Monthly Medical and MH Expenditures - All Funds	\$31,362	\$34,050
General Fund-Federal	\$22,490	\$25,174
General Fund-State and Other Sources	\$8,872	\$8,876

447. NORTHWEST STAFFING

Clients and non-clients with dependents with Washington Apple Health coverage, by type of coverage

Associated Washington Apple Health (Medicaid) clients and estimated medical and mental health expenditures PREPARED BY: DSHS Research and Data Analysis Division, October 2021

Employed Medicaid clients and their Medicaid-covered dependents

	January 2021	April 2021
Number of Employed Clients	26	28
Number Employed 0-91 Days with Firm	3	3
Number Employed 92-365 Days with Firm	7	6
Number Employed 366+ Days with Firm	16	19
Associated Medicaid Clients	54	51
Family Medical/Pregnant Women	4	4
Children's Medical and SCHIP	21	17
New Adult	29	30
Persons with Disabilities	0	0
Other Coverage	0	0
Monthly Medical and MH Expenditures - All Funds	\$17,084	\$16,744
General Fund-Federal	\$14,037	\$14,058
General Fund-State and Other Sources	\$3,047	\$2,686

Non-client individuals with dependents with Medicaid coverage

	January 2021	April 2021
Number of Employed Non-Clients	30	29
Number Employed 0-91 Days with Firm	0	0
Number Employed 92-365 Days with Firm	7	8
Number Employed 366+ Days with Firm	23	21
Associated Medicaid Clients	50	51
Family Medical/Pregnant Women	2	1
Children's Medical and SCHIP	45	46
New Adult	3	4
Persons with Disabilities	0	0
Other Coverage	0	0
Monthly Medical and MH Expenditures - All Funds	\$10,252	\$10,422
General Fund-Federal	\$5,781	\$5,947
General Fund-State and Other Sources	\$4,471	\$4,475

TOTAL

	January 2021	April 2021
Number of Employed Clients/Non-Clients	56	57
Number Employed 0-91 Days with Firm	3	3
Number Employed 92-365 Days with Firm	14	14
Number Employed 366+ Days with Firm	39	40
Associated Medicaid Clients	104	102
Family Medical/Pregnant Women	6	5
Children's Medical and SCHIP	66	63
New Adult	32	34
Persons with Disabilities	0	0
Other Coverage	0	0
Monthly Medical and MH Expenditures - All Funds	\$27,336	\$27,166
General Fund-Federal	\$19,818	\$20,005
General Fund-State and Other Sources	\$7,519	\$7,160

447. SPOKESMAN REVIEW

Clients and non-clients with dependents with Washington Apple Health coverage, by type of coverage

Associated Washington Apple Health (Medicaid) clients and estimated medical and mental health expenditures PREPARED BY: DSHS Research and Data Analysis Division, October 2021

Employed Medicaid clients and their Medicaid-covered dependents

	January 2021	April 2021
Number of Employed Clients	45	46
Number Employed 0-91 Days with Firm	0	0
Number Employed 92-365 Days with Firm	3	3
Number Employed 366+ Days with Firm	42	43
Associated Medicaid Clients	74	72
Family Medical/Pregnant Women	2	1
Children's Medical and SCHIP	20	17
New Adult	52	54
Persons with Disabilities	0	0
Other Coverage	0	0
Monthly Medical and MH Expenditures - All Funds	\$25,274	\$25,096
General Fund-Federal	\$22,590	\$22,884
General Fund-State and Other Sources	\$2,684	\$2,212

Non-client individuals with dependents with Medicaid coverage

	January 2021	April 2021
Number of Employed Non-Clients	11	11
Number Employed 0-91 Days with Firm	0	0
Number Employed 92-365 Days with Firm	0	0
Number Employed 366+ Days with Firm	11	11
Associated Medicaid Clients	8	8
Family Medical/Pregnant Women	0	0
Children's Medical and SCHIP	8	8
New Adult	0	0
Persons with Disabilities	0	0
Other Coverage	0	0
Monthly Medical and MH Expenditures - All Funds	\$1,477	\$1,477
General Fund-Federal	\$766	\$766
General Fund-State and Other Sources	\$711	\$711

TOTAL

	January 2021	April 2021
Number of Employed Clients/Non-Clients	56	57
Number Employed 0-91 Days with Firm	0	0
Number Employed 92-365 Days with Firm	3	3
Number Employed 366+ Days with Firm	53	54
Associated Medicaid Clients	82	80
Family Medical/Pregnant Women	2	1
Children's Medical and SCHIP	28	25
New Adult	52	54
Persons with Disabilities	0	0
Other Coverage	0	0
Monthly Medical and MH Expenditures - All Funds	\$26,751	\$26,573
General Fund-Federal	\$23,356	\$23,650
General Fund-State and Other Sources	\$3,395	\$2,923

DATA SOURCES: This report is based on the analysis of Automated Client Eligibility System (ACES) employer name data linked to ProviderOne eligibility data. ACES employer name information does not permit the identification of separately owned franchises operating under the same business name. The employer name information used in this report is self-reported; it is not a required element of the application for public assistance and is not independently verified by DSHS.

455. GRANDVIEW SCHOOL DISTRICT

Clients and non-clients with dependents with Washington Apple Health coverage, by type of coverage Associated Washington Apple Health (Medicaid) clients and estimated medical and mental health expenditures PREPARED BY: DSHS Research and Data Analysis Division, October 2021

Employed Medicaid clients and their Medicaid-covered dependents

	January 2021	April 2021
Number of Employed Clients	25	28
Number Employed 0-91 Days with Firm	1	2
Number Employed 92-365 Days with Firm	2	1
Number Employed 366+ Days with Firm	22	25
Associated Medicaid Clients	76	86
Family Medical/Pregnant Women	7	7
Children's Medical and SCHIP	47	52
New Adult	22	27
Persons with Disabilities	0	0
Other Coverage	0	0
Monthly Medical and MH Expenditures - All Funds	\$20,407	\$23,325
General Fund-Federal	\$14,414	\$16,830
General Fund-State and Other Sources	\$5,993	\$6,494

Non-client individuals with dependents with Medicaid coverage

	January 2021	April 2021
Number of Employed Non-Clients	31	28
Number Employed 0-91 Days with Firm	0	1
Number Employed 92-365 Days with Firm	0	0
Number Employed 366+ Days with Firm	31	27
Associated Medicaid Clients	59	53
Family Medical/Pregnant Women	0	0
Children's Medical and SCHIP	57	52
New Adult	2	1
Persons with Disabilities	0	0
Other Coverage	0	0
Monthly Medical and MH Expenditures - All Funds	\$11,325	\$10,004
General Fund-Federal	\$6,155	\$5,276
General Fund-State and Other Sources	\$5,170	\$4,728

TOTAL

	January 2021	April 2021
Number of Employed Clients/Non-Clients	56	56
Number Employed 0-91 Days with Firm	1	3
Number Employed 92-365 Days with Firm	2	1
Number Employed 366+ Days with Firm	53	52
Associated Medicaid Clients	135	139
Family Medical/Pregnant Women	7	7
Children's Medical and SCHIP	104	104
New Adult	24	28
Persons with Disabilities	0	0
Other Coverage	0	0
Monthly Medical and MH Expenditures - All Funds	\$31,732	\$33,329
General Fund-Federal	\$20,569	\$22,106
General Fund-State and Other Sources	\$11,162	\$11,223

455. PRICE COLD STORAGE

Clients and non-clients with dependents with Washington Apple Health coverage, by type of coverage

Associated Washington Apple Health (Medicaid) clients and estimated medical and mental health expenditures PREPARED BY: DSHS Research and Data Analysis Division, October 2021

Employed Medicaid clients and their Medicaid-covered dependents

	January 2021	April 2021
Number of Employed Clients	33	35
Number Employed 0-91 Days with Firm	1	0
Number Employed 92-365 Days with Firm	9	11
Number Employed 366+ Days with Firm	23	24
Associated Medicaid Clients	77	75
Family Medical/Pregnant Women	3	5
Children's Medical and SCHIP	44	41
New Adult	30	29
Persons with Disabilities	0	0
Other Coverage	0	0
Monthly Medical and MH Expenditures - All Funds	\$21,358	\$21,247
General Fund-Federal	\$16,421	\$16,174
General Fund-State and Other Sources	\$4,937	\$5,073

Non-client individuals with dependents with Medicaid coverage

	January 2021	April 2021
Number of Employed Non-Clients	23	21
Number Employed 0-91 Days with Firm	0	0
Number Employed 92-365 Days with Firm	2	0
Number Employed 366+ Days with Firm	21	21
Associated Medicaid Clients	28	28
Family Medical/Pregnant Women	0	0
Children's Medical and SCHIP	24	24
New Adult	4	4
Persons with Disabilities	0	0
Other Coverage	0	0
Monthly Medical and MH Expenditures - All Funds	\$5,984	\$5,984
General Fund-Federal	\$3,729	\$3,729
General Fund-State and Other Sources	\$2,255	\$2,255

TOTAL

	January 2021	April 2021
Number of Employed Clients/Non-Clients	56	56
Number Employed 0-91 Days with Firm	1	0
Number Employed 92-365 Days with Firm	11	11
Number Employed 366+ Days with Firm	44	45
Associated Medicaid Clients	105	103
Family Medical/Pregnant Women	3	5
Children's Medical and SCHIP	68	65
New Adult	34	33
Persons with Disabilities	0	0
Other Coverage	0	0
Monthly Medical and MH Expenditures - All Funds	\$27,342	\$27,231
General Fund-Federal	\$20,150	\$19,903
General Fund-State and Other Sources	\$7,192	\$7,327

DATA SOURCES: This report is based on the analysis of Automated Client Eligibility System (ACES) employer name data linked to ProviderOne eligibility data. ACES employer name information does not permit the identification of separately owned franchises operating under the same business name. The employer name information used in this report is self-reported; it is not a required element of the application for public assistance and is not independently verified by DSHS.

457. DUTCH BROS COFFEE

Clients and non-clients with dependents with Washington Apple Health coverage, by type of coverage

Associated Washington Apple Health (Medicaid) clients and estimated medical and mental health expenditures PREPARED BY: DSHS Research and Data Analysis Division, October 2021

Employed Medicaid clients and their Medicaid-covered dependents

	January 2021	April 2021
Number of Employed Clients	53	51
Number Employed 0-91 Days with Firm	2	0
Number Employed 92-365 Days with Firm	5	7
Number Employed 366+ Days with Firm	46	44
Associated Medicaid Clients	62	57
Family Medical/Pregnant Women	4	3
Children's Medical and SCHIP	16	14
New Adult	42	40
Persons with Disabilities	0	0
Other Coverage	0	0
Monthly Medical and MH Expenditures - All Funds	\$21,389	\$19,801
General Fund-Federal	\$18,734	\$17,557
General Fund-State and Other Sources	\$2,656	\$2,244

Non-client individuals with dependents with Medicaid coverage

	January 2021	April 2021
Number of Employed Non-Clients	3	4
Number Employed 0-91 Days with Firm	0	0
Number Employed 92-365 Days with Firm	0	0
Number Employed 366+ Days with Firm	3	4
Associated Medicaid Clients	6	7
Family Medical/Pregnant Women	0	0
Children's Medical and SCHIP	6	7
New Adult	0	0
Persons with Disabilities	0	0
Other Coverage	0	0
Monthly Medical and MH Expenditures - All Funds	\$1,103	\$1,288
General Fund-Federal	\$634	\$726
General Fund-State and Other Sources	\$469	\$562

TOTAL

	January 2021	April 2021
Number of Employed Clients/Non-Clients	56	55
Number Employed 0-91 Days with Firm	2	0
Number Employed 92-365 Days with Firm	5	7
Number Employed 366+ Days with Firm	49	48
Associated Medicaid Clients	68	64
Family Medical/Pregnant Women	4	3
Children's Medical and SCHIP	22	21
New Adult	42	40
Persons with Disabilities	0	0
Other Coverage	0	0
Monthly Medical and MH Expenditures - All Funds	\$22,493	\$21,089
General Fund-Federal	\$19,368	\$18,283
General Fund-State and Other Sources	\$3,125	\$2,806

457. FIVE GUYS

Clients and non-clients with dependents with Washington Apple Health coverage, by type of coverage

Associated Washington Apple Health (Medicaid) clients and estimated medical and mental health expenditures PREPARED BY: DSHS Research and Data Analysis Division, October 2021

Employed Medicaid clients and their Medicaid-covered dependents

	January 2021	April 2021
Number of Employed Clients	44	48
Number Employed 0-91 Days with Firm	2	4
Number Employed 92-365 Days with Firm	15	15
Number Employed 366+ Days with Firm	27	29
Associated Medicaid Clients	58	63
Family Medical/Pregnant Women	4	4
Children's Medical and SCHIP	23	25
New Adult	31	31
Persons with Disabilities	0	3
Other Coverage	0	0
Monthly Medical and MH Expenditures - All Funds	\$18,621	\$20,809
General Fund-Federal	\$15,188	\$16,282
General Fund-State and Other Sources	\$3,433	\$4,527

Non-client individuals with dependents with Medicaid coverage

	January 2021	April 2021
Number of Employed Non-Clients	10	9
Number Employed 0-91 Days with Firm	0	0
Number Employed 92-365 Days with Firm	1	0
Number Employed 366+ Days with Firm	9	9
Associated Medicaid Clients	12	8
Family Medical/Pregnant Women	0	0
Children's Medical and SCHIP	11	7
New Adult	0	0
Persons with Disabilities	1	1
Other Coverage	0	0
Monthly Medical and MH Expenditures - All Funds	\$2,663	\$2,014
General Fund-Federal	\$1,330	\$1,117
General Fund-State and Other Sources	\$1,334	\$897

TOTAL

	January 2021	April 2021
Number of Employed Clients/Non-Clients	54	57
Number Employed 0-91 Days with Firm	2	4
Number Employed 92-365 Days with Firm	16	15
Number Employed 366+ Days with Firm	36	38
Associated Medicaid Clients	70	71
Family Medical/Pregnant Women	4	4
Children's Medical and SCHIP	34	32
New Adult	31	31
Persons with Disabilities	1	4
Other Coverage	0	0
Monthly Medical and MH Expenditures - All Funds	\$21,285	\$22,823
General Fund-Federal	\$16,518	\$17,399
General Fund-State and Other Sources	\$4,767	\$5,424

DATA SOURCES: This report is based on the analysis of Automated Client Eligibility System (ACES) employer name data linked to ProviderOne eligibility data. ACES employer name information does not permit the identification of separately owned franchises operating under the same business name. The employer name information used in this report is self-reported; it is not a required element of the application for public assistance and is not independently verified by DSHS.

459. EXOTIC METALS FORMING

Clients and non-clients with dependents with Washington Apple Health coverage, by type of coverage

Associated Washington Apple Health (Medicaid) clients and estimated medical and mental health expenditures PREPARED BY: DSHS Research and Data Analysis Division, October 2021

Employed Medicaid clients and their Medicaid-covered dependents

	January 2021	April 2021
Number of Employed Clients	24	26
Number Employed 0-91 Days with Firm	0	0
Number Employed 92-365 Days with Firm	1	1
Number Employed 366+ Days with Firm	23	25
Associated Medicaid Clients	63	68
Family Medical/Pregnant Women	4	5
Children's Medical and SCHIP	36	36
New Adult	23	27
Persons with Disabilities	0	0
Other Coverage	0	0
Monthly Medical and MH Expenditures - All Funds	\$17,509	\$19,525
General Fund-Federal	\$13,157	\$14,931
General Fund-State and Other Sources	\$4,352	\$4,595

Non-client individuals with dependents with Medicaid coverage

	January 2021	April 2021
Number of Employed Non-Clients	32	28
Number Employed 0-91 Days with Firm	0	0
Number Employed 92-365 Days with Firm	0	0
Number Employed 366+ Days with Firm	32	28
Associated Medicaid Clients	73	65
Family Medical/Pregnant Women	1	0
Children's Medical and SCHIP	65	59
New Adult	6	5
Persons with Disabilities	1	1
Other Coverage	0	0
Monthly Medical and MH Expenditures - All Funds	\$15,531	\$13,610
General Fund-Federal	\$9,271	\$8,009
General Fund-State and Other Sources	\$6,260	\$5,601

TOTAL

	January 2021	April 2021
Number of Employed Clients/Non-Clients	56	54
Number Employed 0-91 Days with Firm	0	0
Number Employed 92-365 Days with Firm	1	1
Number Employed 366+ Days with Firm	55	53
Associated Medicaid Clients	136	133
Family Medical/Pregnant Women	5	5
Children's Medical and SCHIP	101	95
New Adult	29	32
Persons with Disabilities	1	1
Other Coverage	0	0
Monthly Medical and MH Expenditures - All Funds	\$33,040	\$33,135
General Fund-Federal	\$22,428	\$22,940
General Fund-State and Other Sources	\$10,613	\$10,196



459. LA MEXICANA

Clients and non-clients with dependents with Washington Apple Health coverage, by type of coverage

Associated Washington Apple Health (Medicaid) clients and estimated medical and mental health expenditures PREPARED BY: DSHS Research and Data Analysis Division, October 2021

Employed Medicaid clients and their Medicaid-covered dependents

	January 2021	April 2021
Number of Employed Clients	33	33
Number Employed 0-91 Days with Firm	1	1
Number Employed 92-365 Days with Firm	11	8
Number Employed 366+ Days with Firm	21	24
Associated Medicaid Clients	47	44
Family Medical/Pregnant Women	9	9
Children's Medical and SCHIP	22	19
New Adult	16	15
Persons with Disabilities	0	1
Other Coverage	0	0
Monthly Medical and MH Expenditures - All Funds	\$14,236	\$14,011
General Fund-Federal	\$10,180	\$9,876
General Fund-State and Other Sources	\$4,055	\$4,134

Non-client individuals with dependents with Medicaid coverage

	January 2021	April 2021
Number of Employed Non-Clients	23	21
Number Employed 0-91 Days with Firm	0	0
Number Employed 92-365 Days with Firm	3	3
Number Employed 366+ Days with Firm	20	18
Associated Medicaid Clients	41	40
Family Medical/Pregnant Women	0	0
Children's Medical and SCHIP	40	38
New Adult	1	2
Persons with Disabilities	0	0
Other Coverage	0	0
Monthly Medical and MH Expenditures - All Funds	\$7,685	\$7,714
General Fund-Federal	\$4,169	\$4,375
General Fund-State and Other Sources	\$3,516	\$3,339

TOTAL

	January 2021	April 2021
Number of Employed Clients/Non-Clients	56	54
Number Employed 0-91 Days with Firm	1	1
Number Employed 92-365 Days with Firm	14	11
Number Employed 366+ Days with Firm	41	42
Associated Medicaid Clients	88	84
Family Medical/Pregnant Women	9	9
Children's Medical and SCHIP	62	57
New Adult	17	17
Persons with Disabilities	0	1
Other Coverage	0	0
Monthly Medical and MH Expenditures - All Funds	\$21,921	\$21,725
General Fund-Federal	\$14,349	\$14,251
General Fund-State and Other Sources	\$7,571	\$7,473

DATA SOURCES: This report is based on the analysis of Automated Client Eligibility System (ACES) employer name data linked to ProviderOne eligibility data. ACES employer name information does not permit the identification of separately owned franchises operating under the same business name. The employer name information used in this report is self-reported; it is not a required element of the application for public assistance and is not independently verified by DSHS.

459. TOUCHMARK RETIREMENT COMMUNITIES

Clients and non-clients with dependents with Washington Apple Health coverage, by type of coverage Associated Washington Apple Health (Medicaid) clients and estimated medical and mental health expenditures PREPARED BY: DSHS Research and Data Analysis Division, October 2021

Employed Medicaid clients and their Medicaid-covered dependents


	January 2021	April 2021
Number of Employed Clients	41	38
Number Employed 0-91 Days with Firm	1	0
Number Employed 92-365 Days with Firm	7	5
Number Employed 366+ Days with Firm	33	33
Associated Medicaid Clients	86	82
Family Medical/Pregnant Women	9	5
Children's Medical and SCHIP	41	39
New Adult	34	36
Persons with Disabilities	2	2
Other Coverage	0	0
Monthly Medical and MH Expenditures - All Funds	\$25,830	\$24,574
General Fund-Federal	\$19,423	\$19,177
General Fund-State and Other Sources	\$6,407	\$5,396

Non-client individuals with dependents with Medicaid coverage

	January 2021	April 2021
Number of Employed Non-Clients	16	15
Number Employed 0-91 Days with Firm	0	0
Number Employed 92-365 Days with Firm	1	0
Number Employed 366+ Days with Firm	15	15
Associated Medicaid Clients	22	21
Family Medical/Pregnant Women	0	0
Children's Medical and SCHIP	19	18
New Adult	3	3
Persons with Disabilities	0	0
Other Coverage	0	0
Monthly Medical and MH Expenditures - All Funds	\$4,697	\$4,512
General Fund-Federal	\$3,087	\$2,995
General Fund-State and Other Sources	\$1,609	\$1,517

TOTAL

	January 2021	April 2021
Number of Employed Clients/Non-Clients	57	53
Number Employed 0-91 Days with Firm	1	0
Number Employed 92-365 Days with Firm	8	5
Number Employed 366+ Days with Firm	48	48
Associated Medicaid Clients	108	103
Family Medical/Pregnant Women	9	5
Children's Medical and SCHIP	60	57
New Adult	37	39
Persons with Disabilities	2	2
Other Coverage	0	0
Monthly Medical and MH Expenditures - All Funds	\$30,527	\$29,086
General Fund-Federal	\$22,510	\$22,172
General Fund-State and Other Sources	\$8,017	\$6,913



462. FANEUIL

Clients and non-clients with dependents with Washington Apple Health coverage, by type of coverage

Associated Washington Apple Health (Medicaid) clients and estimated medical and mental health expenditures PREPARED BY: DSHS Research and Data Analysis Division, October 2021

Employed Medicaid clients and their Medicaid-covered dependents

	January 2021	April 2021
Number of Employed Clients	42	46
Number Employed 0-91 Days with Firm	4	0
Number Employed 92-365 Days with Firm	13	18
Number Employed 366+ Days with Firm	25	28
Associated Medicaid Clients	90	102
Family Medical/Pregnant Women	12	13
Children's Medical and SCHIP	45	51
New Adult	33	38
Persons with Disabilities	0	0
Other Coverage	0	0
Monthly Medical and MH Expenditures - All Funds	\$26,529	\$30,051
General Fund-Federal	\$19,581	\$22,326
General Fund-State and Other Sources	\$6,948	\$7,725

Non-client individuals with dependents with Medicaid coverage

	January 2021	April 2021
Number of Employed Non-Clients	10	11
Number Employed 0-91 Days with Firm	1	0
Number Employed 92-365 Days with Firm	0	3
Number Employed 366+ Days with Firm	9	8
Associated Medicaid Clients	15	16
Family Medical/Pregnant Women	0	0
Children's Medical and SCHIP	14	15
New Adult	1	1
Persons with Disabilities	0	0
Other Coverage	0	0
Monthly Medical and MH Expenditures - All Funds	\$2,983	\$3,169
General Fund-Federal	\$1,738	\$1,803
General Fund-State and Other Sources	\$1,245	\$1,366

TOTAL

	January 2021	April 2021
Number of Employed Clients/Non-Clients	52	57
Number Employed 0-91 Days with Firm	5	0
Number Employed 92-365 Days with Firm	13	21
Number Employed 366+ Days with Firm	34	36
Associated Medicaid Clients	105	118
Family Medical/Pregnant Women	12	13
Children's Medical and SCHIP	59	66
New Adult	34	39
Persons with Disabilities	0	0
Other Coverage	0	0
Monthly Medical and MH Expenditures - All Funds	\$29,511	\$33,220
General Fund-Federal	\$21,318	\$24,130
General Fund-State and Other Sources	\$8,193	\$9,090

DATA SOURCES: This report is based on the analysis of Automated Client Eligibility System (ACES) employer name data linked to ProviderOne eligibility data. ACES employer name information does not permit the identification of separately owned franchises operating under the same business name. The employer name information used in this report is self-reported; it is not a required element of the application for public assistance and is not independently verified by DSHS.

462. OLYMPIA SCHOOL DISTRICT

Clients and non-clients with dependents with Washington Apple Health coverage, by type of coverage

Associated Washington Apple Health (Medicaid) clients and estimated medical and mental health expenditures PREPARED BY: DSHS Research and Data Analysis Division, October 2021

Employed Medicaid clients and their Medicaid-covered dependents

	January 2021	April 2021
Number of Employed Clients	42	40
Number Employed 0-91 Days with Firm	0	1
Number Employed 92-365 Days with Firm	2	0
Number Employed 366+ Days with Firm	40	39
Associated Medicaid Clients	83	79
Family Medical/Pregnant Women	7	6
Children's Medical and SCHIP	34	32
New Adult	42	41
Persons with Disabilities	0	0
Other Coverage	0	0
Monthly Medical and MH Expenditures - All Funds	\$25,979	\$24,790
General Fund-Federal	\$21,029	\$20,243
General Fund-State and Other Sources	\$4,951	\$4,547

Non-client individuals with dependents with Medicaid coverage

	January 2021	April 2021
Number of Employed Non-Clients	14	13
Number Employed 0-91 Days with Firm	0	0
Number Employed 92-365 Days with Firm	0	0
Number Employed 366+ Days with Firm	14	13
Associated Medicaid Clients	19	25
Family Medical/Pregnant Women	0	0
Children's Medical and SCHIP	17	22
New Adult	2	3
Persons with Disabilities	0	0
Other Coverage	0	0
Monthly Medical and MH Expenditures - All Funds	\$3,939	\$5,262
General Fund-Federal	\$2,353	\$3,205
General Fund-State and Other Sources	\$1,587	\$2,057

TOTAL

	January 2021	April 2021
Number of Employed Clients/Non-Clients	56	53
Number Employed 0-91 Days with Firm	0	1
Number Employed 92-365 Days with Firm	2	0
Number Employed 366+ Days with Firm	54	52
Associated Medicaid Clients	102	104
Family Medical/Pregnant Women	7	6
Children's Medical and SCHIP	51	54
New Adult	44	44
Persons with Disabilities	0	0
Other Coverage	0	0
Monthly Medical and MH Expenditures - All Funds	\$29,919	\$30,052
General Fund-Federal	\$23,381	\$23,448
General Fund-State and Other Sources	\$6,538	\$6,604

DATA SOURCES: This report is based on the analysis of Automated Client Eligibility System (ACES) employer name data linked to ProviderOne eligibility data. ACES employer name information does not permit the identification of separately owned franchises operating under the same business name. The employer name information used in this report is self-reported; it is not a required element of the application for public assistance and is not independently verified by DSHS.

462. OVERLAKE HOSPITAL

Clients and non-clients with dependents with Washington Apple Health coverage, by type of coverage

Associated Washington Apple Health (Medicaid) clients and estimated medical and mental health expenditures PREPARED BY: DSHS Research and Data Analysis Division, October 2021

Employed Medicaid clients and their Medicaid-covered dependents

	January 2021	April 2021
Number of Employed Clients	31	35
Number Employed 0-91 Days with Firm	0	1
Number Employed 92-365 Days with Firm	4	6
Number Employed 366+ Days with Firm	27	28
Associated Medicaid Clients	83	94
Family Medical/Pregnant Women	8	10
Children's Medical and SCHIP	42	48
New Adult	31	34
Persons with Disabilities	2	2
Other Coverage	0	0
Monthly Medical and MH Expenditures - All Funds	\$24,397	\$27,545
General Fund-Federal	\$18,132	\$20,280
General Fund-State and Other Sources	\$6,265	\$7,265

Non-client individuals with dependents with Medicaid coverage

	January 2021	April 2021
Number of Employed Non-Clients	21	22
Number Employed 0-91 Days with Firm	0	0
Number Employed 92-365 Days with Firm	1	1
Number Employed 366+ Days with Firm	20	21
Associated Medicaid Clients	41	44
Family Medical/Pregnant Women	0	0
Children's Medical and SCHIP	38	41
New Adult	2	2
Persons with Disabilities	0	0
Other Coverage	1	1
Monthly Medical and MH Expenditures - All Funds	\$8,063	\$8,623
General Fund-Federal	\$4,518	\$4,715
General Fund-State and Other Sources	\$3,546	\$3,908

TOTAL

	January 2021	April 2021
Number of Employed Clients/Non-Clients	52	57
Number Employed 0-91 Days with Firm	0	1
Number Employed 92-365 Days with Firm	5	7
Number Employed 366+ Days with Firm	47	49
Associated Medicaid Clients	124	138
Family Medical/Pregnant Women	8	10
Children's Medical and SCHIP	80	89
New Adult	33	36
Persons with Disabilities	2	2
Other Coverage	1	1
Monthly Medical and MH Expenditures - All Funds	\$32,461	\$36,168
General Fund-Federal	\$22,650	\$24,995
General Fund-State and Other Sources	\$9,811	\$11,173

DATA SOURCES: This report is based on the analysis of Automated Client Eligibility System (ACES) employer name data linked to ProviderOne eligibility data. ACES employer name information does not permit the identification of separately owned franchises operating under the same business name. The employer name information used in this report is self-reported; it is not a required element of the application for public assistance and is not independently verified by DSHS.



462. SMITH GARDENS

Clients and non-clients with dependents with Washington Apple Health coverage, by type of coverage

Associated Washington Apple Health (Medicaid) clients and estimated medical and mental health expenditures PREPARED BY: DSHS Research and Data Analysis Division, October 2021

Employed Medicaid clients and their Medicaid-covered dependents

	January 2021	April 2021
Number of Employed Clients	32	42
Number Employed 0-91 Days with Firm	0	9
Number Employed 92-365 Days with Firm	7	2
Number Employed 366+ Days with Firm	25	31
Associated Medicaid Clients	63	71
Family Medical/Pregnant Women	5	6
Children's Medical and SCHIP	28	30
New Adult	30	34
Persons with Disabilities	0	0
Other Coverage	0	1
Monthly Medical and MH Expenditures - All Funds	\$19,424	\$22,152
General Fund-Federal	\$15,509	\$17,516
General Fund-State and Other Sources	\$3,915	\$4,636

Non-client individuals with dependents with Medicaid coverage

	January 2021	April 2021
Number of Employed Non-Clients	16	19
Number Employed 0-91 Days with Firm	0	2
Number Employed 92-365 Days with Firm	2	0
Number Employed 366+ Days with Firm	14	17
Associated Medicaid Clients	27	31
Family Medical/Pregnant Women	1	0
Children's Medical and SCHIP	25	29
New Adult	1	1
Persons with Disabilities	0	0
Other Coverage	0	1
Monthly Medical and MH Expenditures - All Funds	\$5,429	\$5,960
General Fund-Federal	\$3,071	\$3,164
General Fund-State and Other Sources	\$2,359	\$2,796

TOTAL

	January 2021	April 2021
Number of Employed Clients/Non-Clients	48	61
Number Employed 0-91 Days with Firm	0	11
Number Employed 92-365 Days with Firm	9	2
Number Employed 366+ Days with Firm	39	48
Associated Medicaid Clients	90	102
Family Medical/Pregnant Women	6	6
Children's Medical and SCHIP	53	59
New Adult	31	35
Persons with Disabilities	0	0
Other Coverage	0	2
Monthly Medical and MH Expenditures - All Funds	\$24,854	\$28,112
General Fund-Federal	\$18,580	\$20,680
General Fund-State and Other Sources	\$6,274	\$7,432

DATA SOURCES: This report is based on the analysis of Automated Client Eligibility System (ACES) employer name data linked to ProviderOne eligibility data. ACES employer name information does not permit the identification of separately owned franchises operating under the same business name. The employer name information used in this report is self-reported; it is not a required element of the application for public assistance and is not independently verified by DSHS.

466. IDEAL OPTION

Clients and non-clients with dependents with Washington Apple Health coverage, by type of coverage

Associated Washington Apple Health (Medicaid) clients and estimated medical and mental health expenditures PREPARED BY: DSHS Research and Data Analysis Division, October 2021

Employed Medicaid clients and their Medicaid-covered dependents

	January 2021	April 2021
Number of Employed Clients	33	37
Number Employed 0-91 Days with Firm	1	2
Number Employed 92-365 Days with Firm	7	7
Number Employed 366+ Days with Firm	25	28
Associated Medicaid Clients	99	106
Family Medical/Pregnant Women	6	10
Children's Medical and SCHIP	55	58
New Adult	38	38
Persons with Disabilities	0	0
Other Coverage	0	0
Monthly Medical and MH Expenditures - All Funds	\$27,844	\$30,083
General Fund-Federal	\$21,196	\$22,315
General Fund-State and Other Sources	\$6,649	\$7,768

Non-client individuals with dependents with Medicaid coverage

	January 2021	April 2021
Number of Employed Non-Clients	19	19
Number Employed 0-91 Days with Firm	0	0
Number Employed 92-365 Days with Firm	1	1
Number Employed 366+ Days with Firm	18	18
Associated Medicaid Clients	30	29
Family Medical/Pregnant Women	0	0
Children's Medical and SCHIP	30	29
New Adult	0	0
Persons with Disabilities	0	0
Other Coverage	0	0
Monthly Medical and MH Expenditures - All Funds	\$5,541	\$5,354
General Fund-Federal	\$2,825	\$2,759
General Fund-State and Other Sources	\$2,716	\$2,595

TOTAL

	January 2021	April 2021
Number of Employed Clients/Non-Clients	52	56
Number Employed 0-91 Days with Firm	1	2
Number Employed 92-365 Days with Firm	8	8
Number Employed 366+ Days with Firm	43	46
Associated Medicaid Clients	129	135
Family Medical/Pregnant Women	6	10
Children's Medical and SCHIP	85	87
New Adult	38	38
Persons with Disabilities	0	0
Other Coverage	0	0
Monthly Medical and MH Expenditures - All Funds	\$33,385	\$35,437
General Fund-Federal	\$24,021	\$25,074
General Fund-State and Other Sources	\$9,364	\$10,363

DATA SOURCES: This report is based on the analysis of Automated Client Eligibility System (ACES) employer name data linked to ProviderOne eligibility data. ACES employer name information does not permit the identification of separately owned franchises operating under the same business name. The employer name information used in this report is self-reported; it is not a required element of the application for public assistance and is not independently verified by DSHS.

466. INTERMOUNTAIN STAFFING

Clients and non-clients with dependents with Washington Apple Health coverage, by type of coverage

Associated Washington Apple Health (Medicaid) clients and estimated medical and mental health expenditures PREPARED BY: DSHS Research and Data Analysis Division, October 2021

Employed Medicaid clients and their Medicaid-covered dependents

	January 2021	April 2021
Number of Employed Clients	43	53
Number Employed 0-91 Days with Firm	9	8
Number Employed 92-365 Days with Firm	24	24
Number Employed 366+ Days with Firm	10	21
Associated Medicaid Clients	57	64
Family Medical/Pregnant Women	10	9
Children's Medical and SCHIP	13	10
New Adult	33	45
Persons with Disabilities	1	0
Other Coverage	0	0
Monthly Medical and MH Expenditures - All Funds	\$20,501	\$23,582
General Fund-Federal	\$16,567	\$20,404
General Fund-State and Other Sources	\$3,934	\$3,178

Non-client individuals with dependents with Medicaid coverage

	January 2021	April 2021
Number of Employed Non-Clients	6	6
Number Employed 0-91 Days with Firm	0	0
Number Employed 92-365 Days with Firm	3	2
Number Employed 366+ Days with Firm	3	4
Associated Medicaid Clients	13	14
Family Medical/Pregnant Women	1	1
Children's Medical and SCHIP	12	13
New Adult	0	0
Persons with Disabilities	0	0
Other Coverage	0	0
Monthly Medical and MH Expenditures - All Funds	\$2,639	\$2,824
General Fund-Federal	\$1,319	\$1,412
General Fund-State and Other Sources	\$1,319	\$1,412

TOTAL

	January 2021	April 2021
Number of Employed Clients/Non-Clients	49	59
Number Employed 0-91 Days with Firm	9	8
Number Employed 92-365 Days with Firm	27	26
Number Employed 366+ Days with Firm	13	25
Associated Medicaid Clients	70	78
Family Medical/Pregnant Women	11	10
Children's Medical and SCHIP	25	23
New Adult	33	45
Persons with Disabilities	1	0
Other Coverage	0	0
Monthly Medical and MH Expenditures - All Funds	\$23,140	\$26,406
General Fund-Federal	\$17,886	\$21,816
General Fund-State and Other Sources	\$5,253	\$4,590

DATA SOURCES: This report is based on the analysis of Automated Client Eligibility System (ACES) employer name data linked to ProviderOne eligibility data. ACES employer name information does not permit the identification of separately owned franchises operating under the same business name. The employer name information used in this report is self-reported; it is not a required element of the application for public assistance and is not independently verified by DSHS.



466. LUTHERAN COMMUNITY SERVICES

Clients and non-clients with dependents with Washington Apple Health coverage, by type of coverage

Associated Washington Apple Health (Medicaid) clients and estimated medical and mental health expenditures PREPARED BY: DSHS Research and Data Analysis Division, October 2021

Employed Medicaid clients and their Medicaid-covered dependents

	January 2021	April 2021
Number of Employed Clients	35	32
Number Employed 0-91 Days with Firm	0	0
Number Employed 92-365 Days with Firm	3	2
Number Employed 366+ Days with Firm	32	30
Associated Medicaid Clients	71	67
Family Medical/Pregnant Women	6	4
Children's Medical and SCHIP	31	26
New Adult	30	33
Persons with Disabilities	2	2
Other Coverage	2	2
Monthly Medical and MH Expenditures - All Funds	\$22,280	\$21,710
General Fund-Federal	\$16,761	\$17,050
General Fund-State and Other Sources	\$5,519	\$4,659

Non-client individuals with dependents with Medicaid coverage

	January 2021	April 2021
Number of Employed Non-Clients	21	20
Number Employed 0-91 Days with Firm	1	0
Number Employed 92-365 Days with Firm	1	2
Number Employed 366+ Days with Firm	19	18
Associated Medicaid Clients	41	38
Family Medical/Pregnant Women	0	0
Children's Medical and SCHIP	37	34
New Adult	3	3
Persons with Disabilities	1	1
Other Coverage	0	0
Monthly Medical and MH Expenditures - All Funds	\$8,744	\$8,192
General Fund-Federal	\$5,221	\$4,917
General Fund-State and Other Sources	\$3,523	\$3,275

TOTAL

	January 2021	April 2021
Number of Employed Clients/Non-Clients	56	52
Number Employed 0-91 Days with Firm	1	0
Number Employed 92-365 Days with Firm	4	4
Number Employed 366+ Days with Firm	51	48
Associated Medicaid Clients	112	105
Family Medical/Pregnant Women	6	4
Children's Medical and SCHIP	68	60
New Adult	33	36
Persons with Disabilities	3	3
Other Coverage	2	2
Monthly Medical and MH Expenditures - All Funds	\$31,024	\$29,901
General Fund-Federal	\$21,982	\$21,967
General Fund-State and Other Sources	\$9,042	\$7,934

DATA SOURCES: This report is based on the analysis of Automated Client Eligibility System (ACES) employer name data linked to ProviderOne eligibility data. ACES employer name information does not permit the identification of separately owned franchises operating under the same business name. The employer name information used in this report is self-reported; it is not a required element of the application for public assistance and is not independently verified by DSHS.



466. SAKUMA BROTHERS FARMS

Clients and non-clients with dependents with Washington Apple Health coverage, by type of coverage

Associated Washington Apple Health (Medicaid) clients and estimated medical and mental health expenditures PREPARED BY: DSHS Research and Data Analysis Division, October 2021

Employed Medicaid clients and their Medicaid-covered dependents

	January 2021	April 2021
Number of Employed Clients	14	11
Number Employed 0-91 Days with Firm	0	0
Number Employed 92-365 Days with Firm	6	3
Number Employed 366+ Days with Firm	8	8
Associated Medicaid Clients	28	22
Family Medical/Pregnant Women	4	3
Children's Medical and SCHIP	18	13
New Adult	6	6
Persons with Disabilities	0	0
Other Coverage	0	0
Monthly Medical and MH Expenditures - All Funds	\$7,404	\$6,058
General Fund-Federal	\$4,850	\$4,178
General Fund-State and Other Sources	\$2,553	\$1,881

Non-client individuals with dependents with Medicaid coverage

	January 2021	April 2021
Number of Employed Non-Clients	42	41
Number Employed 0-91 Days with Firm	0	0
Number Employed 92-365 Days with Firm	8	6
Number Employed 366+ Days with Firm	34	35
Associated Medicaid Clients	87	81
Family Medical/Pregnant Women	1	1
Children's Medical and SCHIP	85	78
New Adult	1	2
Persons with Disabilities	0	0
Other Coverage	0	0
Monthly Medical and MH Expenditures - All Funds	\$16,298	\$15,358
General Fund-Federal	\$8,144	\$7,809
General Fund-State and Other Sources	\$8,155	\$7,549

TOTAL

	January 2021	April 2021
Number of Employed Clients/Non-Clients	56	52
Number Employed 0-91 Days with Firm	0	0
Number Employed 92-365 Days with Firm	14	9
Number Employed 366+ Days with Firm	42	43
Associated Medicaid Clients	115	103
Family Medical/Pregnant Women	5	4
Children's Medical and SCHIP	103	91
New Adult	7	8
Persons with Disabilities	0	0
Other Coverage	0	0
Monthly Medical and MH Expenditures - All Funds	\$23,702	\$21,417
General Fund-Federal	\$12,994	\$11,987
General Fund-State and Other Sources	\$10,708	\$9,430

DATA SOURCES: This report is based on the analysis of Automated Client Eligibility System (ACES) employer name data linked to ProviderOne eligibility data. ACES employer name information does not permit the identification of separately owned franchises operating under the same business name. The employer name information used in this report is self-reported; it is not a required element of the application for public assistance and is not independently verified by DSHS.

470. AMERICAN DIRECTIONS GROUP

Clients and non-clients with dependents with Washington Apple Health coverage, by type of coverage

Associated Washington Apple Health (Medicaid) clients and estimated medical and mental health expenditures PREPARED BY: DSHS Research and Data Analysis Division, October 2021

Employed Medicaid clients and their Medicaid-covered dependents

	January 2021	April 2021
Number of Employed Clients	53	48
Number Employed 0-91 Days with Firm	0	0
Number Employed 92-365 Days with Firm	22	14
Number Employed 366+ Days with Firm	31	34
Associated Medicaid Clients	66	56
Family Medical/Pregnant Women	4	1
Children's Medical and SCHIP	13	8
New Adult	47	46
Persons with Disabilities	2	1
Other Coverage	0	0
Monthly Medical and MH Expenditures - All Funds	\$24,470	\$21,156
General Fund-Federal	\$21,231	\$19,382
General Fund-State and Other Sources	\$3,239	\$1,773

Non-client individuals with dependents with Medicaid coverage

	January 2021	April 2021
Number of Employed Non-Clients	3	3
Number Employed 0-91 Days with Firm	0	0
Number Employed 92-365 Days with Firm	0	0
Number Employed 366+ Days with Firm	3	3
Associated Medicaid Clients	3	3
Family Medical/Pregnant Women	0	0
Children's Medical and SCHIP	3	3
New Adult	0	0
Persons with Disabilities	0	0
Other Coverage	0	0
Monthly Medical and MH Expenditures - All Funds	\$553	\$554
General Fund-Federal	\$304	\$277
General Fund-State and Other Sources	\$249	\$277

TOTAL

	January 2021	April 2021
Number of Employed Clients/Non-Clients	56	51
Number Employed 0-91 Days with Firm	0	0
Number Employed 92-365 Days with Firm	22	14
Number Employed 366+ Days with Firm	34	37
Associated Medicaid Clients	69	59
Family Medical/Pregnant Women	4	1
Children's Medical and SCHIP	16	11
New Adult	47	46
Persons with Disabilities	2	1
Other Coverage	0	0
Monthly Medical and MH Expenditures - All Funds	\$25,022	\$21,710
General Fund-Federal	\$21,535	\$19,660
General Fund-State and Other Sources	\$3,488	\$2,050

DATA SOURCES: This report is based on the analysis of Automated Client Eligibility System (ACES) employer name data linked to ProviderOne eligibility data. ACES employer name information does not permit the identification of separately owned franchises operating under the same business name. The employer name information used in this report is self-reported; it is not a required element of the application for public assistance and is not independently verified by DSHS.

470. CDM CAREGIVING SERVICES

Clients and non-clients with dependents with Washington Apple Health coverage, by type of coverage

Associated Washington Apple Health (Medicaid) clients and estimated medical and mental health expenditures PREPARED BY: DSHS Research and Data Analysis Division, October 2021

Employed Medicaid clients and their Medicaid-covered dependents

	January 2021	April 2021
Number of Employed Clients	32	32
Number Employed 0-91 Days with Firm	0	0
Number Employed 92-365 Days with Firm	6	2
Number Employed 366+ Days with Firm	26	30
Associated Medicaid Clients	79	72
Family Medical/Pregnant Women	11	13
Children's Medical and SCHIP	46	38
New Adult	22	21
Persons with Disabilities	0	0
Other Coverage	0	0
Monthly Medical and MH Expenditures - All Funds	\$22,089	\$20,871
General Fund-Federal	\$15,283	\$14,455
General Fund-State and Other Sources	\$6,806	\$6,416

Non-client individuals with dependents with Medicaid coverage

	January 2021	April 2021
Number of Employed Non-Clients	23	20
Number Employed 0-91 Days with Firm	0	0
Number Employed 92-365 Days with Firm	1	0
Number Employed 366+ Days with Firm	22	20
Associated Medicaid Clients	32	28
Family Medical/Pregnant Women	0	0
Children's Medical and SCHIP	28	24
New Adult	4	4
Persons with Disabilities	0	0
Other Coverage	0	0
Monthly Medical and MH Expenditures - All Funds	\$6,763	\$6,029
General Fund-Federal	\$4,257	\$3,807
General Fund-State and Other Sources	\$2,506	\$2,221

TOTAL

	January 2021	April 2021
Number of Employed Clients/Non-Clients	55	52
Number Employed 0-91 Days with Firm	0	0
Number Employed 92-365 Days with Firm	7	2
Number Employed 366+ Days with Firm	48	50
Associated Medicaid Clients	111	100
Family Medical/Pregnant Women	11	13
Children's Medical and SCHIP	74	62
New Adult	26	25
Persons with Disabilities	0	0
Other Coverage	0	0
Monthly Medical and MH Expenditures - All Funds	\$28,852	\$26,900
General Fund-Federal	\$19,540	\$18,263
General Fund-State and Other Sources	\$9,312	\$8,637

DATA SOURCES: This report is based on the analysis of Automated Client Eligibility System (ACES) employer name data linked to ProviderOne eligibility data. ACES employer name information does not permit the identification of separately owned franchises operating under the same business name. The employer name information used in this report is self-reported; it is not a required element of the application for public assistance and is not independently verified by DSHS.

470. DAL GLOBAL SERVICES

Clients and non-clients with dependents with Washington Apple Health coverage, by type of coverage

Associated Washington Apple Health (Medicaid) clients and estimated medical and mental health expenditures PREPARED BY: DSHS Research and Data Analysis Division, October 2021

Employed Medicaid clients and their Medicaid-covered dependents

	January 2021	April 2021
Number of Employed Clients	37	43
Number Employed 0-91 Days with Firm	2	1
Number Employed 92-365 Days with Firm	10	13
Number Employed 366+ Days with Firm	25	29
Associated Medicaid Clients	103	117
Family Medical/Pregnant Women	13	16
Children's Medical and SCHIP	56	64
New Adult	34	37
Persons with Disabilities	0	0
Other Coverage	0	0
Monthly Medical and MH Expenditures - All Funds	\$29,382	\$33,320
General Fund-Federal	\$21,199	\$23,742
General Fund-State and Other Sources	\$8,183	\$9,578

Non-client individuals with dependents with Medicaid coverage

	January 2021	April 2021
Number of Employed Non-Clients	13	14
Number Employed 0-91 Days with Firm	1	0
Number Employed 92-365 Days with Firm	1	1
Number Employed 366+ Days with Firm	11	13
Associated Medicaid Clients	23	20
Family Medical/Pregnant Women	0	0
Children's Medical and SCHIP	22	18
New Adult	1	2
Persons with Disabilities	0	0
Other Coverage	0	0
Monthly Medical and MH Expenditures - All Funds	\$4,414	\$4,079
General Fund-Federal	\$2,425	\$2,367
General Fund-State and Other Sources	\$1,989	\$1,713

TOTAL

	January 2021	April 2021
Number of Employed Clients/Non-Clients	50	57
Number Employed 0-91 Days with Firm	3	1
Number Employed 92-365 Days with Firm	11	14
Number Employed 366+ Days with Firm	36	42
Associated Medicaid Clients	126	137
Family Medical/Pregnant Women	13	16
Children's Medical and SCHIP	78	82
New Adult	35	39
Persons with Disabilities	0	0
Other Coverage	0	0
Monthly Medical and MH Expenditures - All Funds	\$33,796	\$37,399
General Fund-Federal	\$23,624	\$26,108
General Fund-State and Other Sources	\$10,172	\$11,291

DATA SOURCES: This report is based on the analysis of Automated Client Eligibility System (ACES) employer name data linked to ProviderOne eligibility data. ACES employer name information does not permit the identification of separately owned franchises operating under the same business name. The employer name information used in this report is self-reported; it is not a required element of the application for public assistance and is not independently verified by DSHS.

470. EVERETT SCHOOL DISTRICT

Clients and non-clients with dependents with Washington Apple Health coverage, by type of coverage

Associated Washington Apple Health (Medicaid) clients and estimated medical and mental health expenditures PREPARED BY: DSHS Research and Data Analysis Division, October 2021

Employed Medicaid clients and their Medicaid-covered dependents

	January 2021	April 2021
Number of Employed Clients	38	36
Number Employed 0-91 Days with Firm	1	2
Number Employed 92-365 Days with Firm	5	4
Number Employed 366+ Days with Firm	32	30
Associated Medicaid Clients	63	66
Family Medical/Pregnant Women	5	6
Children's Medical and SCHIP	24	27
New Adult	32	31
Persons with Disabilities	2	2
Other Coverage	0	0
Monthly Medical and MH Expenditures - All Funds	\$20,206	\$20,783
General Fund-Federal	\$16,228	\$16,325
General Fund-State and Other Sources	\$3,978	\$4,458

Non-client individuals with dependents with Medicaid coverage

	January 2021	April 2021
Number of Employed Non-Clients	17	16
Number Employed 0-91 Days with Firm	0	1
Number Employed 92-365 Days with Firm	0	1
Number Employed 366+ Days with Firm	17	14
Associated Medicaid Clients	25	19
Family Medical/Pregnant Women	0	0
Children's Medical and SCHIP	23	17
New Adult	1	1
Persons with Disabilities	1	1
Other Coverage	0	0
Monthly Medical and MH Expenditures - All Funds	\$5,374	\$4,263
General Fund-Federal	\$2,933	\$2,405
General Fund-State and Other Sources	\$2,441	\$1,858

TOTAL

	January 2021	April 2021
Number of Employed Clients/Non-Clients	55	52
Number Employed 0-91 Days with Firm	1	3
Number Employed 92-365 Days with Firm	5	5
Number Employed 366+ Days with Firm	49	44
Associated Medicaid Clients	88	85
Family Medical/Pregnant Women	5	6
Children's Medical and SCHIP	47	44
New Adult	33	32
Persons with Disabilities	3	3
Other Coverage	0	0
Monthly Medical and MH Expenditures - All Funds	\$25,580	\$25,046
General Fund-Federal	\$19,161	\$18,730
General Fund-State and Other Sources	\$6,419	\$6,316

DATA SOURCES: This report is based on the analysis of Automated Client Eligibility System (ACES) employer name data linked to ProviderOne eligibility data. ACES employer name information does not permit the identification of separately owned franchises operating under the same business name. The employer name information used in this report is self-reported; it is not a required element of the application for public assistance and is not independently verified by DSHS.

470. PROLIANCE SURGEONS

Clients and non-clients with dependents with Washington Apple Health coverage, by type of coverage

Associated Washington Apple Health (Medicaid) clients and estimated medical and mental health expenditures PREPARED BY: DSHS Research and Data Analysis Division, October 2021

Employed Medicaid clients and their Medicaid-covered dependents

	January 2021	April 2021
Number of Employed Clients	30	30
Number Employed 0-91 Days with Firm	0	0
Number Employed 92-365 Days with Firm	8	8
Number Employed 366+ Days with Firm	22	22
Associated Medicaid Clients	79	79
Family Medical/Pregnant Women	9	11
Children's Medical and SCHIP	48	47
New Adult	22	21
Persons with Disabilities	0	0
Other Coverage	0	0
Monthly Medical and MH Expenditures - All Funds	\$21,432	\$21,689
General Fund-Federal	\$14,954	\$14,919
General Fund-State and Other Sources	\$6,478	\$6,770

Non-client individuals with dependents with Medicaid coverage

	January 2021	April 2021
Number of Employed Non-Clients	23	24
Number Employed 0-91 Days with Firm	0	0
Number Employed 92-365 Days with Firm	1	1
Number Employed 366+ Days with Firm	22	23
Associated Medicaid Clients	41	41
Family Medical/Pregnant Women	0	1
Children's Medical and SCHIP	40	39
New Adult	1	1
Persons with Disabilities	0	0
Other Coverage	0	0
Monthly Medical and MH Expenditures - All Funds	\$7,758	\$7,998
General Fund-Federal	\$4,565	\$4,630
General Fund-State and Other Sources	\$3,194	\$3,369

TOTAL

	January 2021	April 2021
Number of Employed Clients/Non-Clients	53	54
Number Employed 0-91 Days with Firm	0	0
Number Employed 92-365 Days with Firm	9	9
Number Employed 366+ Days with Firm	44	45
Associated Medicaid Clients	120	120
Family Medical/Pregnant Women	9	12
Children's Medical and SCHIP	88	86
New Adult	23	22
Persons with Disabilities	0	0
Other Coverage	0	0
Monthly Medical and MH Expenditures - All Funds	\$29,190	\$29,687
General Fund-Federal	\$19,519	\$19,548
General Fund-State and Other Sources	\$9,671	\$10,139

DATA SOURCES: This report is based on the analysis of Automated Client Eligibility System (ACES) employer name data linked to ProviderOne eligibility data. ACES employer name information does not permit the identification of separately owned franchises operating under the same business name. The employer name information used in this report is self-reported; it is not a required element of the application for public assistance and is not independently verified by DSHS.

470. TACO DEL MAR

Clients and non-clients with dependents with Washington Apple Health coverage, by type of coverage

Associated Washington Apple Health (Medicaid) clients and estimated medical and mental health expenditures PREPARED BY: DSHS Research and Data Analysis Division, October 2021

Employed Medicaid clients and their Medicaid-covered dependents

	January 2021	April 2021
Number of Employed Clients	31	28
Number Employed 0-91 Days with Firm	1	0
Number Employed 92-365 Days with Firm	3	4
Number Employed 366+ Days with Firm	27	24
Associated Medicaid Clients	52	48
Family Medical/Pregnant Women	6	4
Children's Medical and SCHIP	18	17
New Adult	28	27
Persons with Disabilities	0	0
Other Coverage	0	0
Monthly Medical and MH Expenditures - All Funds	\$17,019	\$15,593
General Fund-Federal	\$13,869	\$12,964
General Fund-State and Other Sources	\$3,150	\$2,628

Non-client individuals with dependents with Medicaid coverage

	January 2021	April 2021
Number of Employed Non-Clients	24	24
Number Employed 0-91 Days with Firm	0	0
Number Employed 92-365 Days with Firm	2	1
Number Employed 366+ Days with Firm	22	23
Associated Medicaid Clients	34	34
Family Medical/Pregnant Women	0	0
Children's Medical and SCHIP	34	34
New Adult	0	0
Persons with Disabilities	0	0
Other Coverage	0	0
Monthly Medical and MH Expenditures - All Funds	\$6,276	\$6,276
General Fund-Federal	\$3,248	\$3,248
General Fund-State and Other Sources	\$3,028	\$3,028

TOTAL

	January 2021	April 2021
Number of Employed Clients/Non-Clients	55	52
Number Employed 0-91 Days with Firm	1	0
Number Employed 92-365 Days with Firm	5	5
Number Employed 366+ Days with Firm	49	47
Associated Medicaid Clients	86	82
Family Medical/Pregnant Women	6	4
Children's Medical and SCHIP	52	51
New Adult	28	27
Persons with Disabilities	0	0
Other Coverage	0	0
Monthly Medical and MH Expenditures - All Funds	\$23,295	\$21,869
General Fund-Federal	\$17,117	\$16,212
General Fund-State and Other Sources	\$6,178	\$5,657

DATA SOURCES: This report is based on the analysis of Automated Client Eligibility System (ACES) employer name data linked to ProviderOne eligibility data. ACES employer name information does not permit the identification of separately owned franchises operating under the same business name. The employer name information used in this report is self-reported; it is not a required element of the application for public assistance and is not independently verified by DSHS.

476. BONAVENTURE

Clients and non-clients with dependents with Washington Apple Health coverage, by type of coverage

Associated Washington Apple Health (Medicaid) clients and estimated medical and mental health expenditures PREPARED BY: DSHS Research and Data Analysis Division, October 2021

Employed Medicaid clients and their Medicaid-covered dependents

	January 2021	April 2021
Number of Employed Clients	34	46
Number Employed 0-91 Days with Firm	1	1
Number Employed 92-365 Days with Firm	11	16
Number Employed 366+ Days with Firm	22	29
Associated Medicaid Clients	71	87
Family Medical/Pregnant Women	8	11
Children's Medical and SCHIP	36	42
New Adult	26	34
Persons with Disabilities	1	0
Other Coverage	0	0
Monthly Medical and MH Expenditures - All Funds	\$21,118	\$25,948
General Fund-Federal	\$15,536	\$19,537
General Fund-State and Other Sources	\$5,583	\$6,412

Non-client individuals with dependents with Medicaid coverage

	January 2021	April 2021
Number of Employed Non-Clients	14	12
Number Employed 0-91 Days with Firm	1	0
Number Employed 92-365 Days with Firm	1	2
Number Employed 366+ Days with Firm	12	10
Associated Medicaid Clients	25	19
Family Medical/Pregnant Women	0	0
Children's Medical and SCHIP	24	19
New Adult	1	0
Persons with Disabilities	0	0
Other Coverage	0	0
Monthly Medical and MH Expenditures - All Funds	\$4,782	\$3,465
General Fund-Federal	\$2,636	\$1,704
General Fund-State and Other Sources	\$2,146	\$1,761

TOTAL

	January 2021	April 2021
Number of Employed Clients/Non-Clients	48	58
Number Employed 0-91 Days with Firm	2	1
Number Employed 92-365 Days with Firm	12	18
Number Employed 366+ Days with Firm	34	39
Associated Medicaid Clients	96	106
Family Medical/Pregnant Women	8	11
Children's Medical and SCHIP	60	61
New Adult	27	34
Persons with Disabilities	1	0
Other Coverage	0	0
Monthly Medical and MH Expenditures - All Funds	\$25,900	\$29,413
General Fund-Federal	\$18,172	\$21,241
General Fund-State and Other Sources	\$7,728	\$8,172

DATA SOURCES: This report is based on the analysis of Automated Client Eligibility System (ACES) employer name data linked to ProviderOne eligibility data. ACES employer name information does not permit the identification of separately owned franchises operating under the same business name. The employer name information used in this report is self-reported; it is not a required element of the application for public assistance and is not independently verified by DSHS.

476. KINDRED HEALTHCARE

Clients and non-clients with dependents with Washington Apple Health coverage, by type of coverage Associated Washington Apple Health (Medicaid) clients and estimated medical and mental health expenditures

PREPARED BY: DSHS Research and Data Analysis Division, October 2021

Employed Medicaid clients and their Medicaid-covered dependents

	January 2021	April 2021
Number of Employed Clients	28	30
Number Employed 0-91 Days with Firm	2	0
Number Employed 92-365 Days with Firm	5	7
Number Employed 366+ Days with Firm	21	23
Associated Medicaid Clients	72	77
Family Medical/Pregnant Women	12	12
Children's Medical and SCHIP	39	43
New Adult	21	22
Persons with Disabilities	0	0
Other Coverage	0	0
Monthly Medical and MH Expenditures - All Funds	\$20,635	\$21,773
General Fund-Federal	\$14,337	\$15,097
General Fund-State and Other Sources	\$6,298	\$6,676

Non-client individuals with dependents with Medicaid coverage

	January 2021	April 2021
Number of Employed Non-Clients	23	25
Number Employed 0-91 Days with Firm	0	0
Number Employed 92-365 Days with Firm	0	0
Number Employed 366+ Days with Firm	23	25
Associated Medicaid Clients	43	48
Family Medical/Pregnant Women	0	1
Children's Medical and SCHIP	42	45
New Adult	1	2
Persons with Disabilities	0	0
Other Coverage	0	0
Monthly Medical and MH Expenditures - All Funds	\$8,132	\$9,510
General Fund-Federal	\$4,696	\$5,522
General Fund-State and Other Sources	\$3,435	\$3,988

TOTAL

	January 2021	April 2021
Number of Employed Clients/Non-Clients	51	55
Number Employed 0-91 Days with Firm	2	0
Number Employed 92-365 Days with Firm	5	7
Number Employed 366+ Days with Firm	44	48
Associated Medicaid Clients	115	125
Family Medical/Pregnant Women	12	13
Children's Medical and SCHIP	81	88
New Adult	22	24
Persons with Disabilities	0	0
Other Coverage	0	0
Monthly Medical and MH Expenditures - All Funds	\$28,767	\$31,283
General Fund-Federal	\$19,033	\$20,619
General Fund-State and Other Sources	\$9,733	\$10,663

DATA SOURCES: This report is based on the analysis of Automated Client Eligibility System (ACES) employer name data linked to ProviderOne eligibility data. ACES employer name information does not permit the identification of separately owned franchises operating under the same business name. The employer name information used in this report is self-reported; it is not a required element of the application for public assistance and is not independently verified by DSHS.

476. LEGACY FRUIT PACKERS

Clients and non-clients with dependents with Washington Apple Health coverage, by type of coverage

Associated Washington Apple Health (Medicaid) clients and estimated medical and mental health expenditures PREPARED BY: DSHS Research and Data Analysis Division, October 2021

Employed Medicaid clients and their Medicaid-covered dependents

	January 2021	April 2021
Number of Employed Clients	25	27
Number Employed 0-91 Days with Firm	0	0
Number Employed 92-365 Days with Firm	1	4
Number Employed 366+ Days with Firm	24	23
Associated Medicaid Clients	68	75
Family Medical/Pregnant Women	8	12
Children's Medical and SCHIP	36	42
New Adult	24	21
Persons with Disabilities	0	0
Other Coverage	0	0
Monthly Medical and MH Expenditures - All Funds	\$19,592	\$21,189
General Fund-Federal	\$14,390	\$14,614
General Fund-State and Other Sources	\$5,202	\$6,575

Non-client individuals with dependents with Medicaid coverage

	January 2021	April 2021
Number of Employed Non-Clients	27	27
Number Employed 0-91 Days with Firm	0	0
Number Employed 92-365 Days with Firm	3	2
Number Employed 366+ Days with Firm	24	25
Associated Medicaid Clients	53	48
Family Medical/Pregnant Women	0	0
Children's Medical and SCHIP	51	45
New Adult	2	3
Persons with Disabilities	0	0
Other Coverage	0	0
Monthly Medical and MH Expenditures - All Funds	\$10,126	\$9,415
General Fund-Federal	\$5,444	\$5,280
General Fund-State and Other Sources	\$4,682	\$4,135

TOTAL

	January 2021	April 2021
Number of Employed Clients/Non-Clients	52	54
Number Employed 0-91 Days with Firm	0	0
Number Employed 92-365 Days with Firm	4	6
Number Employed 366+ Days with Firm	48	48
Associated Medicaid Clients	121	123
Family Medical/Pregnant Women	8	12
Children's Medical and SCHIP	87	87
New Adult	26	24
Persons with Disabilities	0	0
Other Coverage	0	0
Monthly Medical and MH Expenditures - All Funds	\$29,718	\$30,605
General Fund-Federal	\$19,834	\$19,894
General Fund-State and Other Sources	\$9,884	\$10,711

DATA SOURCES: This report is based on the analysis of Automated Client Eligibility System (ACES) employer name data linked to ProviderOne eligibility data. ACES employer name information does not permit the identification of separately owned franchises operating under the same business name. The employer name information used in this report is self-reported; it is not a required element of the application for public assistance and is not independently verified by DSHS.

476. OLYMPIC COLLEGE

Clients and non-clients with dependents with Washington Apple Health coverage, by type of coverage

Associated Washington Apple Health (Medicaid) clients and estimated medical and mental health expenditures PREPARED BY: DSHS Research and Data Analysis Division, October 2021

Employed Medicaid clients and their Medicaid-covered dependents

	January 2021	April 2021
Number of Employed Clients	40	42
Number Employed 0-91 Days with Firm	5	7
Number Employed 92-365 Days with Firm	4	4
Number Employed 366+ Days with Firm	31	31
Associated Medicaid Clients	60	58
Family Medical/Pregnant Women	10	10
Children's Medical and SCHIP	18	17
New Adult	32	31
Persons with Disabilities	0	0
Other Coverage	0	0
Monthly Medical and MH Expenditures - All Funds	\$20,298	\$19,714
General Fund-Federal	\$16,274	\$15,791
General Fund-State and Other Sources	\$4,024	\$3,924

Non-client individuals with dependents with Medicaid coverage

	January 2021	April 2021
Number of Employed Non-Clients	11	13
Number Employed 0-91 Days with Firm	0	1
Number Employed 92-365 Days with Firm	0	1
Number Employed 366+ Days with Firm	11	11
Associated Medicaid Clients	17	20
Family Medical/Pregnant Women	1	1
Children's Medical and SCHIP	15	18
New Adult	1	1
Persons with Disabilities	0	0
Other Coverage	0	0
Monthly Medical and MH Expenditures - All Funds	\$3,543	\$4,098
General Fund-Federal	\$1,962	\$2,239
General Fund-State and Other Sources	\$1,581	\$1,858

TOTAL

	January 2021	April 2021
Number of Employed Clients/Non-Clients	51	55
Number Employed 0-91 Days with Firm	5	8
Number Employed 92-365 Days with Firm	4	5
Number Employed 366+ Days with Firm	42	42
Associated Medicaid Clients	77	78
Family Medical/Pregnant Women	11	11
Children's Medical and SCHIP	33	35
New Adult	33	32
Persons with Disabilities	0	0
Other Coverage	0	0
Monthly Medical and MH Expenditures - All Funds	\$23,841	\$23,812
General Fund-Federal	\$18,236	\$18,030
General Fund-State and Other Sources	\$5,605	\$5,782

DATA SOURCES: This report is based on the analysis of Automated Client Eligibility System (ACES) employer name data linked to ProviderOne eligibility data. ACES employer name information does not permit the identification of separately owned franchises operating under the same business name. The employer name information used in this report is self-reported; it is not a required element of the application for public assistance and is not independently verified by DSHS.

476. PLANNED PARENTHOOD

Clients and non-clients with dependents with Washington Apple Health coverage, by type of coverage

Associated Washington Apple Health (Medicaid) clients and estimated medical and mental health expenditures PREPARED BY: DSHS Research and Data Analysis Division, October 2021

Employed Medicaid clients and their Medicaid-covered dependents

	January 2021	April 2021
Number of Employed Clients	23	19
Number Employed 0-91 Days with Firm	1	0
Number Employed 92-365 Days with Firm	1	2
Number Employed 366+ Days with Firm	21	17
Associated Medicaid Clients	58	50
Family Medical/Pregnant Women	5	4
Children's Medical and SCHIP	30	27
New Adult	23	19
Persons with Disabilities	0	0
Other Coverage	0	0
Monthly Medical and MH Expenditures - All Funds	\$16,821	\$14,251
General Fund-Federal	\$12,813	\$10,762
General Fund-State and Other Sources	\$4,008	\$3,489

Non-client individuals with dependents with Medicaid coverage

	January 2021	April 2021
Number of Employed Non-Clients	32	32
Number Employed 0-91 Days with Firm	0	1
Number Employed 92-365 Days with Firm	0	0
Number Employed 366+ Days with Firm	32	31
Associated Medicaid Clients	53	52
Family Medical/Pregnant Women	0	0
Children's Medical and SCHIP	51	50
New Adult	2	2
Persons with Disabilities	0	0
Other Coverage	0	0
Monthly Medical and MH Expenditures - All Funds	\$10,196	\$10,014
General Fund-Federal	\$5,892	\$5,747
General Fund-State and Other Sources	\$4,303	\$4,268

TOTAL

	January 2021	April 2021
Number of Employed Clients/Non-Clients	55	51
Number Employed 0-91 Days with Firm	1	1
Number Employed 92-365 Days with Firm	1	2
Number Employed 366+ Days with Firm	53	48
Associated Medicaid Clients	111	102
Family Medical/Pregnant Women	5	4
Children's Medical and SCHIP	81	77
New Adult	25	21
Persons with Disabilities	0	0
Other Coverage	0	0
Monthly Medical and MH Expenditures - All Funds	\$27,017	\$24,265
General Fund-Federal	\$18,705	\$16,509
General Fund-State and Other Sources	\$8,312	\$7,756

DATA SOURCES: This report is based on the analysis of Automated Client Eligibility System (ACES) employer name data linked to ProviderOne eligibility data. ACES employer name information does not permit the identification of separately owned franchises operating under the same business name. The employer name information used in this report is self-reported; it is not a required element of the application for public assistance and is not independently verified by DSHS.

476. YAKIMA NEIGHBORHOOD HEALTH

Clients and non-clients with dependents with Washington Apple Health coverage, by type of coverage

Associated Washington Apple Health (Medicaid) clients and estimated medical and mental health expenditures PREPARED BY: DSHS Research and Data Analysis Division, October 2021

Employed Medicaid clients and their Medicaid-covered dependents

	January 2021	April 2021
Number of Employed Clients	20	26
Number Employed 0-91 Days with Firm	0	4
Number Employed 92-365 Days with Firm	3	4
Number Employed 366+ Days with Firm	17	18
Associated Medicaid Clients	65	86
Family Medical/Pregnant Women	9	13
Children's Medical and SCHIP	42	56
New Adult	14	17
Persons with Disabilities	0	0
Other Coverage	0	0
Monthly Medical and MH Expenditures - All Funds	\$17,135	\$22,603
General Fund-Federal	\$11,247	\$14,555
General Fund-State and Other Sources	\$5,888	\$8,048

Non-client individuals with dependents with Medicaid coverage

	January 2021	April 2021
Number of Employed Non-Clients	31	29
Number Employed 0-91 Days with Firm	0	0
Number Employed 92-365 Days with Firm	2	1
Number Employed 366+ Days with Firm	29	28
Associated Medicaid Clients	47	44
Family Medical/Pregnant Women	0	0
Children's Medical and SCHIP	47	44
New Adult	0	0
Persons with Disabilities	0	0
Other Coverage	0	0
Monthly Medical and MH Expenditures - All Funds	\$8,664	\$8,110
General Fund-Federal	\$4,662	\$4,384
General Fund-State and Other Sources	\$4,003	\$3,726

TOTAL

	January 2021	April 2021
Number of Employed Clients/Non-Clients	51	55
Number Employed 0-91 Days with Firm	0	4
Number Employed 92-365 Days with Firm	5	5
Number Employed 366+ Days with Firm	46	46
Associated Medicaid Clients	112	130
Family Medical/Pregnant Women	9	13
Children's Medical and SCHIP	89	100
New Adult	14	17
Persons with Disabilities	0	0
Other Coverage	0	0
Monthly Medical and MH Expenditures - All Funds	\$25,799	\$30,713
General Fund-Federal	\$15,909	\$18,940
General Fund-State and Other Sources	\$9,891	\$11,773

DATA SOURCES: This report is based on the analysis of Automated Client Eligibility System (ACES) employer name data linked to ProviderOne eligibility data. ACES employer name information does not permit the identification of separately owned franchises operating under the same business name. The employer name information used in this report is self-reported; it is not a required element of the application for public assistance and is not independently verified by DSHS.

482. FROSTY RIDGE ORCHARDS

Clients and non-clients with dependents with Washington Apple Health coverage, by type of coverage

Associated Washington Apple Health (Medicaid) clients and estimated medical and mental health expenditures PREPARED BY: DSHS Research and Data Analysis Division, October 2021

Employed Medicaid clients and their Medicaid-covered dependents

	January 2021	April 2021
Number of Employed Clients	21	19
Number Employed 0-91 Days with Firm	1	3
Number Employed 92-365 Days with Firm	6	3
Number Employed 366+ Days with Firm	14	13
Associated Medicaid Clients	42	36
Family Medical/Pregnant Women	6	5
Children's Medical and SCHIP	19	16
New Adult	16	14
Persons with Disabilities	0	0
Other Coverage	1	1
Monthly Medical and MH Expenditures - All Funds	\$12,721	\$10,902
General Fund-Federal	\$9,362	\$8,015
General Fund-State and Other Sources	\$3,358	\$2,888

Non-client individuals with dependents with Medicaid coverage

	January 2021	April 2021
Number of Employed Non-Clients	32	33
Number Employed 0-91 Days with Firm	3	1
Number Employed 92-365 Days with Firm	7	6
Number Employed 366+ Days with Firm	22	26
Associated Medicaid Clients	79	82
Family Medical/Pregnant Women	0	0
Children's Medical and SCHIP	74	75
New Adult	5	7
Persons with Disabilities	0	0
Other Coverage	0	0
Monthly Medical and MH Expenditures - All Funds	\$15,669	\$16,651
General Fund-Federal	\$8,819	\$9,693
General Fund-State and Other Sources	\$6,850	\$6,958

TOTAL

	January 2021	April 2021
Number of Employed Clients/Non-Clients	53	52
Number Employed 0-91 Days with Firm	4	4
Number Employed 92-365 Days with Firm	13	9
Number Employed 366+ Days with Firm	36	39
Associated Medicaid Clients	121	118
Family Medical/Pregnant Women	6	5
Children's Medical and SCHIP	93	91
New Adult	21	21
Persons with Disabilities	0	0
Other Coverage	1	1
Monthly Medical and MH Expenditures - All Funds	\$28,389	\$27,553
General Fund-Federal	\$18,181	\$17,707
General Fund-State and Other Sources	\$10,208	\$9,846

DATA SOURCES: This report is based on the analysis of Automated Client Eligibility System (ACES) employer name data linked to ProviderOne eligibility data. ACES employer name information does not permit the identification of separately owned franchises operating under the same business name. The employer name information used in this report is self-reported; it is not a required element of the application for public assistance and is not independently verified by DSHS.



482. GUARDIAN ANGEL HOMES

Clients and non-clients with dependents with Washington Apple Health coverage, by type of coverage

Associated Washington Apple Health (Medicaid) clients and estimated medical and mental health expenditures PREPARED BY: DSHS Research and Data Analysis Division, October 2021

Employed Medicaid clients and their Medicaid-covered dependents

	January 2021	April 2021
Number of Employed Clients	37	37
Number Employed 0-91 Days with Firm	1	2
Number Employed 92-365 Days with Firm	11	12
Number Employed 366+ Days with Firm	25	23
Associated Medicaid Clients	68	71
Family Medical/Pregnant Women	6	4
Children's Medical and SCHIP	30	32
New Adult	30	33
Persons with Disabilities	2	2
Other Coverage	0	0
Monthly Medical and MH Expenditures - All Funds	\$21,490	\$22,214
General Fund-Federal	\$16,487	\$17,423
General Fund-State and Other Sources	\$5,003	\$4,791

Non-client individuals with dependents with Medicaid coverage

	January 2021	April 2021
Number of Employed Non-Clients	16	15
Number Employed 0-91 Days with Firm	0	0
Number Employed 92-365 Days with Firm	1	0
Number Employed 366+ Days with Firm	15	15
Associated Medicaid Clients	31	30
Family Medical/Pregnant Women	0	0
Children's Medical and SCHIP	30	29
New Adult	1	1
Persons with Disabilities	0	0
Other Coverage	0	0
Monthly Medical and MH Expenditures - All Funds	\$5,940	\$5,751
General Fund-Federal	\$3,216	\$3,177
General Fund-State and Other Sources	\$2,724	\$2,574

TOTAL

	January 2021	April 2021
Number of Employed Clients/Non-Clients	53	52
Number Employed 0-91 Days with Firm	1	2
Number Employed 92-365 Days with Firm	12	12
Number Employed 366+ Days with Firm	40	38
Associated Medicaid Clients	99	101
Family Medical/Pregnant Women	6	4
Children's Medical and SCHIP	60	61
New Adult	31	34
Persons with Disabilities	2	2
Other Coverage	0	0
Monthly Medical and MH Expenditures - All Funds	\$27,430	\$27,965
General Fund-Federal	\$19,703	\$20,600
General Fund-State and Other Sources	\$7,726	\$7,365

DATA SOURCES: This report is based on the analysis of Automated Client Eligibility System (ACES) employer name data linked to ProviderOne eligibility data. ACES employer name information does not permit the identification of separately owned franchises operating under the same business name. The employer name information used in this report is self-reported; it is not a required element of the application for public assistance and is not independently verified by DSHS.

482. LONGVIEW SCHOOL DISTRICT

Clients and non-clients with dependents with Washington Apple Health coverage, by type of coverage

Associated Washington Apple Health (Medicaid) clients and estimated medical and mental health expenditures PREPARED BY: DSHS Research and Data Analysis Division, October 2021

Employed Medicaid clients and their Medicaid-covered dependents

	January 2021	April 2021
Number of Employed Clients	31	33
Number Employed 0-91 Days with Firm	3	2
Number Employed 92-365 Days with Firm	0	3
Number Employed 366+ Days with Firm	28	28
Associated Medicaid Clients	69	69
Family Medical/Pregnant Women	1	1
Children's Medical and SCHIP	32	32
New Adult	35	35
Persons with Disabilities	1	1
Other Coverage	0	0
Monthly Medical and MH Expenditures - All Funds	\$21,020	\$21,020
General Fund-Federal	\$17,209	\$17,209
General Fund-State and Other Sources	\$3,811	\$3,811

Non-client individuals with dependents with Medicaid coverage

	January 2021	April 2021
Number of Employed Non-Clients	20	21
Number Employed 0-91 Days with Firm	0	0
Number Employed 92-365 Days with Firm	1	0
Number Employed 366+ Days with Firm	19	21
Associated Medicaid Clients	29	29
Family Medical/Pregnant Women	0	0
Children's Medical and SCHIP	29	29
New Adult	0	0
Persons with Disabilities	0	0
Other Coverage	0	0
Monthly Medical and MH Expenditures - All Funds	\$5,345	\$5,347
General Fund-Federal	\$2,892	\$2,866
General Fund-State and Other Sources	\$2,453	\$2,481

TOTAL

	January 2021	April 2021
Number of Employed Clients/Non-Clients	51	54
Number Employed 0-91 Days with Firm	3	2
Number Employed 92-365 Days with Firm	1	3
Number Employed 366+ Days with Firm	47	49
Associated Medicaid Clients	98	98
Family Medical/Pregnant Women	1	1
Children's Medical and SCHIP	61	61
New Adult	35	35
Persons with Disabilities	1	1
Other Coverage	0	0
Monthly Medical and MH Expenditures - All Funds	\$26,365	\$26,367
General Fund-Federal	\$20,101	\$20,075
General Fund-State and Other Sources	\$6,264	\$6,292

DATA SOURCES: This report is based on the analysis of Automated Client Eligibility System (ACES) employer name data linked to ProviderOne eligibility data. ACES employer name information does not permit the identification of separately owned franchises operating under the same business name. The employer name information used in this report is self-reported; it is not a required element of the application for public assistance and is not independently verified by DSHS.

482. MONEYTREE

Clients and non-clients with dependents with Washington Apple Health coverage, by type of coverage

Associated Washington Apple Health (Medicaid) clients and estimated medical and mental health expenditures PREPARED BY: DSHS Research and Data Analysis Division, October 2021

Employed Medicaid clients and their Medicaid-covered dependents

	January 2021	April 2021
Number of Employed Clients	16	15
Number Employed 0-91 Days with Firm	0	1
Number Employed 92-365 Days with Firm	0	0
Number Employed 366+ Days with Firm	16	14
Associated Medicaid Clients	38	32
Family Medical/Pregnant Women	6	5
Children's Medical and SCHIP	18	14
New Adult	14	13
Persons with Disabilities	0	0
Other Coverage	0	0
Monthly Medical and MH Expenditures - All Funds	\$11,436	\$9,877
General Fund-Federal	\$8,398	\$7,427
General Fund-State and Other Sources	\$3,038	\$2,450

Non-client individuals with dependents with Medicaid coverage

	January 2021	April 2021
Number of Employed Non-Clients	38	36
Number Employed 0-91 Days with Firm	1	0
Number Employed 92-365 Days with Firm	1	2
Number Employed 366+ Days with Firm	36	34
Associated Medicaid Clients	67	65
Family Medical/Pregnant Women	0	0
Children's Medical and SCHIP	67	65
New Adult	0	0
Persons with Disabilities	0	0
Other Coverage	0	0
Monthly Medical and MH Expenditures - All Funds	\$12,351	\$11,982
General Fund-Federal	\$6,642	\$6,457
General Fund-State and Other Sources	\$5,709	\$5,524

TOTAL

	January 2021	April 2021
Number of Employed Clients/Non-Clients	54	51
Number Employed 0-91 Days with Firm	1	1
Number Employed 92-365 Days with Firm	1	2
Number Employed 366+ Days with Firm	52	48
Associated Medicaid Clients	105	97
Family Medical/Pregnant Women	6	5
Children's Medical and SCHIP	85	79
New Adult	14	13
Persons with Disabilities	0	0
Other Coverage	0	0
Monthly Medical and MH Expenditures - All Funds	\$23,787	\$21,859
General Fund-Federal	\$15,040	\$13,884
General Fund-State and Other Sources	\$8,747	\$7,974

DATA SOURCES: This report is based on the analysis of Automated Client Eligibility System (ACES) employer name data linked to ProviderOne eligibility data. ACES employer name information does not permit the identification of separately owned franchises operating under the same business name. The employer name information used in this report is self-reported; it is not a required element of the application for public assistance and is not independently verified by DSHS.

482. PINNACLE

Clients and non-clients with dependents with Washington Apple Health coverage, by type of coverage

Associated Washington Apple Health (Medicaid) clients and estimated medical and mental health expenditures PREPARED BY: DSHS Research and Data Analysis Division, October 2021

Employed Medicaid clients and their Medicaid-covered dependents

	January 2021	April 2021
Number of Employed Clients	27	26
Number Employed 0-91 Days with Firm	0	0
Number Employed 92-365 Days with Firm	6	1
Number Employed 366+ Days with Firm	21	25
Associated Medicaid Clients	81	76
Family Medical/Pregnant Women	12	11
Children's Medical and SCHIP	44	40
New Adult	24	24
Persons with Disabilities	1	1
Other Coverage	0	0
Monthly Medical and MH Expenditures - All Funds	\$22,932	\$21,772
General Fund-Federal	\$16,060	\$15,480
General Fund-State and Other Sources	\$6,872	\$6,292

Non-client individuals with dependents with Medicaid coverage

	January 2021	April 2021
Number of Employed Non-Clients	25	27
Number Employed 0-91 Days with Firm	0	0
Number Employed 92-365 Days with Firm	0	1
Number Employed 366+ Days with Firm	25	26
Associated Medicaid Clients	52	56
Family Medical/Pregnant Women	0	0
Children's Medical and SCHIP	48	53
New Adult	4	3
Persons with Disabilities	0	0
Other Coverage	0	0
Monthly Medical and MH Expenditures - All Funds	\$10,420	\$10,848
General Fund-Federal	\$6,662	\$6,682
General Fund-State and Other Sources	\$3,758	\$4,165

TOTAL

	January 2021	April 2021
Number of Employed Clients/Non-Clients	52	53
Number Employed 0-91 Days with Firm	0	0
Number Employed 92-365 Days with Firm	6	2
Number Employed 366+ Days with Firm	46	51
Associated Medicaid Clients	133	132
Family Medical/Pregnant Women	12	11
Children's Medical and SCHIP	92	93
New Adult	28	27
Persons with Disabilities	1	1
Other Coverage	0	0
Monthly Medical and MH Expenditures - All Funds	\$33,352	\$32,619
General Fund-Federal	\$22,722	\$22,162
General Fund-State and Other Sources	\$10,631	\$10,458

DATA SOURCES: This report is based on the analysis of Automated Client Eligibility System (ACES) employer name data linked to ProviderOne eligibility data. ACES employer name information does not permit the identification of separately owned franchises operating under the same business name. The employer name information used in this report is self-reported; it is not a required element of the application for public assistance and is not independently verified by DSHS.

487. FAMILY RESOURCE HOME CARE

Clients and non-clients with dependents with Washington Apple Health coverage, by type of coverage

Associated Washington Apple Health (Medicaid) clients and estimated medical and mental health expenditures PREPARED BY: DSHS Research and Data Analysis Division, October 2021

Employed Medicaid clients and their Medicaid-covered dependents

	January 2021	April 2021
Number of Employed Clients	39	42
Number Employed 0-91 Days with Firm	2	2
Number Employed 92-365 Days with Firm	9	14
Number Employed 366+ Days with Firm	28	26
Associated Medicaid Clients	84	83
Family Medical/Pregnant Women	9	7
Children's Medical and SCHIP	46	45
New Adult	29	31
Persons with Disabilities	0	0
Other Coverage	0	0
Monthly Medical and MH Expenditures - All Funds	\$23,855	\$23,626
General Fund-Federal	\$17,478	\$17,747
General Fund-State and Other Sources	\$6,377	\$5,879

Non-client individuals with dependents with Medicaid coverage

	January 2021	April 2021
Number of Employed Non-Clients	12	11
Number Employed 0-91 Days with Firm	0	0
Number Employed 92-365 Days with Firm	2	0
Number Employed 366+ Days with Firm	10	11
Associated Medicaid Clients	18	17
Family Medical/Pregnant Women	0	0
Children's Medical and SCHIP	18	16
New Adult	0	1
Persons with Disabilities	0	0
Other Coverage	0	0
Monthly Medical and MH Expenditures - All Funds	\$3,323	\$3,352
General Fund-Federal	\$1,716	\$1,922
General Fund-State and Other Sources	\$1,607	\$1,430

TOTAL

	January 2021	April 2021
Number of Employed Clients/Non-Clients	51	53
Number Employed 0-91 Days with Firm	2	2
Number Employed 92-365 Days with Firm	11	14
Number Employed 366+ Days with Firm	38	37
Associated Medicaid Clients	102	100
Family Medical/Pregnant Women	9	7
Children's Medical and SCHIP	64	61
New Adult	29	32
Persons with Disabilities	0	0
Other Coverage	0	0
Monthly Medical and MH Expenditures - All Funds	\$27,179	\$26,978
General Fund-Federal	\$19,195	\$19,669
General Fund-State and Other Sources	\$7,984	\$7,309

DATA SOURCES: This report is based on the analysis of Automated Client Eligibility System (ACES) employer name data linked to ProviderOne eligibility data. ACES employer name information does not permit the identification of separately owned franchises operating under the same business name. The employer name information used in this report is self-reported; it is not a required element of the application for public assistance and is not independently verified by DSHS.

487. PAGLIACCI PIZZA

Clients and non-clients with dependents with Washington Apple Health coverage, by type of coverage

Associated Washington Apple Health (Medicaid) clients and estimated medical and mental health expenditures PREPARED BY: DSHS Research and Data Analysis Division, October 2021

Employed Medicaid clients and their Medicaid-covered dependents

	January 2021	April 2021
Number of Employed Clients	38	38
Number Employed 0-91 Days with Firm	0	1
Number Employed 92-365 Days with Firm	2	2
Number Employed 366+ Days with Firm	36	35
Associated Medicaid Clients	43	44
Family Medical/Pregnant Women	1	1
Children's Medical and SCHIP	5	5
New Adult	36	37
Persons with Disabilities	1	1
Other Coverage	0	0
Monthly Medical and MH Expenditures - All Funds	\$16,429	\$16,827
General Fund-Federal	\$15,105	\$15,496
General Fund-State and Other Sources	\$1,324	\$1,332

Non-client individuals with dependents with Medicaid coverage

	January 2021	April 2021
Number of Employed Non-Clients	14	14
Number Employed 0-91 Days with Firm	0	0
Number Employed 92-365 Days with Firm	0	0
Number Employed 366+ Days with Firm	14	14
Associated Medicaid Clients	19	19
Family Medical/Pregnant Women	0	0
Children's Medical and SCHIP	18	18
New Adult	0	0
Persons with Disabilities	1	1
Other Coverage	0	0
Monthly Medical and MH Expenditures - All Funds	\$3,957	\$3,957
General Fund-Federal	\$1,977	\$1,977
General Fund-State and Other Sources	\$1,981	\$1,981

TOTAL

	January 2021	April 2021
Number of Employed Clients/Non-Clients	52	52
Number Employed 0-91 Days with Firm	0	1
Number Employed 92-365 Days with Firm	2	2
Number Employed 366+ Days with Firm	50	49
Associated Medicaid Clients	62	63
Family Medical/Pregnant Women	1	1
Children's Medical and SCHIP	23	23
New Adult	36	37
Persons with Disabilities	2	2
Other Coverage	0	0
Monthly Medical and MH Expenditures - All Funds	\$20,386	\$20,785
General Fund-Federal	\$17,082	\$17,472
General Fund-State and Other Sources	\$3,304	\$3,312

DATA SOURCES: This report is based on the analysis of Automated Client Eligibility System (ACES) employer name data linked to ProviderOne eligibility data. ACES employer name information does not permit the identification of separately owned franchises operating under the same business name. The employer name information used in this report is self-reported; it is not a required element of the application for public assistance and is not independently verified by DSHS.

487. PITNEY BOWES

Clients and non-clients with dependents with Washington Apple Health coverage, by type of coverage

Associated Washington Apple Health (Medicaid) clients and estimated medical and mental health expenditures PREPARED BY: DSHS Research and Data Analysis Division, October 2021

Employed Medicaid clients and their Medicaid-covered dependents

	January 2021	April 2021
Number of Employed Clients	26	27
Number Employed 0-91 Days with Firm	0	0
Number Employed 92-365 Days with Firm	1	0
Number Employed 366+ Days with Firm	25	27
Associated Medicaid Clients	59	60
Family Medical/Pregnant Women	4	3
Children's Medical and SCHIP	28	29
New Adult	26	27
Persons with Disabilities	1	1
Other Coverage	0	0
Monthly Medical and MH Expenditures - All Funds	\$17,404	\$18,026
General Fund-Federal	\$13,678	\$14,181
General Fund-State and Other Sources	\$3,725	\$3,845

Non-client individuals with dependents with Medicaid coverage

	January 2021	April 2021
Number of Employed Non-Clients	26	25
Number Employed 0-91 Days with Firm	0	0
Number Employed 92-365 Days with Firm	1	2
Number Employed 366+ Days with Firm	25	23
Associated Medicaid Clients	47	49
Family Medical/Pregnant Women	1	1
Children's Medical and SCHIP	43	44
New Adult	2	3
Persons with Disabilities	0	0
Other Coverage	1	1
Monthly Medical and MH Expenditures - All Funds	\$9,437	\$10,033
General Fund-Federal	\$5,507	\$5,805
General Fund-State and Other Sources	\$3,929	\$4,228

TOTAL

	January 2021	April 2021
Number of Employed Clients/Non-Clients	52	52
Number Employed 0-91 Days with Firm	0	0
Number Employed 92-365 Days with Firm	2	2
Number Employed 366+ Days with Firm	50	50
Associated Medicaid Clients	106	109
Family Medical/Pregnant Women	5	4
Children's Medical and SCHIP	71	73
New Adult	28	30
Persons with Disabilities	1	1
Other Coverage	1	1
Monthly Medical and MH Expenditures - All Funds	\$26,841	\$28,060
General Fund-Federal	\$19,186	\$19,986
General Fund-State and Other Sources	\$7,655	\$8,074

DATA SOURCES: This report is based on the analysis of Automated Client Eligibility System (ACES) employer name data linked to ProviderOne eligibility data. ACES employer name information does not permit the identification of separately owned franchises operating under the same business name. The employer name information used in this report is self-reported; it is not a required element of the application for public assistance and is not independently verified by DSHS.

487. ROVER

Clients and non-clients with dependents with Washington Apple Health coverage, by type of coverage

Associated Washington Apple Health (Medicaid) clients and estimated medical and mental health expenditures PREPARED BY: DSHS Research and Data Analysis Division, October 2021

Employed Medicaid clients and their Medicaid-covered dependents

	January 2021	April 2021
Number of Employed Clients	46	46
Number Employed 0-91 Days with Firm	4	1
Number Employed 92-365 Days with Firm	4	7
Number Employed 366+ Days with Firm	38	38
Associated Medicaid Clients	49	50
Family Medical/Pregnant Women	5	4
Children's Medical and SCHIP	7	8
New Adult	37	37
Persons with Disabilities	0	1
Other Coverage	0	0
Monthly Medical and MH Expenditures - All Funds	\$18,153	\$18,645
General Fund-Federal	\$16,159	\$16,405
General Fund-State and Other Sources	\$1,995	\$2,241

Non-client individuals with dependents with Medicaid coverage

	January 2021	April 2021
Number of Employed Non-Clients	6	6
Number Employed 0-91 Days with Firm	0	0
Number Employed 92-365 Days with Firm	0	0
Number Employed 366+ Days with Firm	6	6
Associated Medicaid Clients	6	6
Family Medical/Pregnant Women	0	0
Children's Medical and SCHIP	5	5
New Adult	1	1
Persons with Disabilities	0	0
Other Coverage	0	0
Monthly Medical and MH Expenditures - All Funds	\$1,323	\$1,323
General Fund-Federal	\$853	\$853
General Fund-State and Other Sources	\$470	\$470

TOTAL

	January 2021	April 2021
Number of Employed Clients/Non-Clients	52	52
Number Employed 0-91 Days with Firm	4	1
Number Employed 92-365 Days with Firm	4	7
Number Employed 366+ Days with Firm	44	44
Associated Medicaid Clients	55	56
Family Medical/Pregnant Women	5	4
Children's Medical and SCHIP	12	13
New Adult	38	38
Persons with Disabilities	0	1
Other Coverage	0	0
Monthly Medical and MH Expenditures - All Funds	\$19,476	\$19,968
General Fund-Federal	\$17,011	\$17,257
General Fund-State and Other Sources	\$2,465	\$2,711

DATA SOURCES: This report is based on the analysis of Automated Client Eligibility System (ACES) employer name data linked to ProviderOne eligibility data. ACES employer name information does not permit the identification of separately owned franchises operating under the same business name. The employer name information used in this report is self-reported; it is not a required element of the application for public assistance and is not independently verified by DSHS.

487. SNOQUALMIE CASINO

Clients and non-clients with dependents with Washington Apple Health coverage, by type of coverage

Associated Washington Apple Health (Medicaid) clients and estimated medical and mental health expenditures PREPARED BY: DSHS Research and Data Analysis Division, October 2021

Employed Medicaid clients and their Medicaid-covered dependents

	January 2021	April 2021
Number of Employed Clients	26	25
Number Employed 0-91 Days with Firm	2	1
Number Employed 92-365 Days with Firm	2	3
Number Employed 366+ Days with Firm	22	21
Associated Medicaid Clients	55	54
Family Medical/Pregnant Women	5	5
Children's Medical and SCHIP	23	25
New Adult	26	22
Persons with Disabilities	1	1
Other Coverage	0	1
Monthly Medical and MH Expenditures - All Funds	\$16,901	\$15,978
General Fund-Federal	\$13,427	\$12,139
General Fund-State and Other Sources	\$3,474	\$3,838

Non-client individuals with dependents with Medicaid coverage

	January 2021	April 2021
Number of Employed Non-Clients	27	26
Number Employed 0-91 Days with Firm	0	0
Number Employed 92-365 Days with Firm	0	0
Number Employed 366+ Days with Firm	27	26
Associated Medicaid Clients	47	44
Family Medical/Pregnant Women	1	1
Children's Medical and SCHIP	46	43
New Adult	0	0
Persons with Disabilities	0	0
Other Coverage	0	0
Monthly Medical and MH Expenditures - All Funds	\$8,906	\$8,352
General Fund-Federal	\$4,700	\$4,423
General Fund-State and Other Sources	\$4,206	\$3,929

TOTAL

	January 2021	April 2021
Number of Employed Clients/Non-Clients	53	51
Number Employed 0-91 Days with Firm	2	1
Number Employed 92-365 Days with Firm	2	3
Number Employed 366+ Days with Firm	49	47
Associated Medicaid Clients	102	98
Family Medical/Pregnant Women	6	6
Children's Medical and SCHIP	69	68
New Adult	26	22
Persons with Disabilities	1	1
Other Coverage	0	1
Monthly Medical and MH Expenditures - All Funds	\$25,807	\$24,329
General Fund-Federal	\$18,127	\$16,562
General Fund-State and Other Sources	\$7,680	\$7,767

DATA SOURCES: This report is based on the analysis of Automated Client Eligibility System (ACES) employer name data linked to ProviderOne eligibility data. ACES employer name information does not permit the identification of separately owned franchises operating under the same business name. The employer name information used in this report is self-reported; it is not a required element of the application for public assistance and is not independently verified by DSHS.

487. WINDERMERE REAL ESTATE

Clients and non-clients with dependents with Washington Apple Health coverage, by type of coverage

Associated Washington Apple Health (Medicaid) clients and estimated medical and mental health expenditures PREPARED BY: DSHS Research and Data Analysis Division, October 2021

Employed Medicaid clients and their Medicaid-covered dependents

	January 2021	April 2021
Number of Employed Clients	34	35
Number Employed 0-91 Days with Firm	1	0
Number Employed 92-365 Days with Firm	4	5
Number Employed 366+ Days with Firm	29	30
Associated Medicaid Clients	56	54
Family Medical/Pregnant Women	7	7
Children's Medical and SCHIP	21	19
New Adult	26	26
Persons with Disabilities	1	1
Other Coverage	1	1
Monthly Medical and MH Expenditures - All Funds	\$18,227	\$17,856
General Fund-Federal	\$14,030	\$13,871
General Fund-State and Other Sources	\$4,197	\$3,984

Non-client individuals with dependents with Medicaid coverage

	January 2021	April 2021
Number of Employed Non-Clients	17	18
Number Employed 0-91 Days with Firm	0	0
Number Employed 92-365 Days with Firm	1	1
Number Employed 366+ Days with Firm	16	17
Associated Medicaid Clients	26	29
Family Medical/Pregnant Women	0	0
Children's Medical and SCHIP	26	29
New Adult	0	0
Persons with Disabilities	0	0
Other Coverage	0	0
Monthly Medical and MH Expenditures - All Funds	\$4,796	\$5,351
General Fund-Federal	\$2,535	\$2,812
General Fund-State and Other Sources	\$2,261	\$2,538

TOTAL

	January 2021	April 2021
Number of Employed Clients/Non-Clients	51	53
Number Employed 0-91 Days with Firm	1	0
Number Employed 92-365 Days with Firm	5	6
Number Employed 366+ Days with Firm	45	47
Associated Medicaid Clients	82	83
Family Medical/Pregnant Women	7	7
Children's Medical and SCHIP	47	48
New Adult	26	26
Persons with Disabilities	1	1
Other Coverage	1	1
Monthly Medical and MH Expenditures - All Funds	\$23,023	\$23,206
General Fund-Federal	\$16,565	\$16,684
General Fund-State and Other Sources	\$6,458	\$6,522

DATA SOURCES: This report is based on the analysis of Automated Client Eligibility System (ACES) employer name data linked to ProviderOne eligibility data. ACES employer name information does not permit the identification of separately owned franchises operating under the same business name. The employer name information used in this report is self-reported; it is not a required element of the application for public assistance and is not independently verified by DSHS.

493. ABERCROMBIE & FITCH

Clients and non-clients with dependents with Washington Apple Health coverage, by type of coverage

Associated Washington Apple Health (Medicaid) clients and estimated medical and mental health expenditures PREPARED BY: DSHS Research and Data Analysis Division, October 2021

Employed Medicaid clients and their Medicaid-covered dependents

	January 2021	April 2021
Number of Employed Clients	43	46
Number Employed 0-91 Days with Firm	2	0
Number Employed 92-365 Days with Firm	3	5
Number Employed 366+ Days with Firm	38	41
Associated Medicaid Clients	42	44
Family Medical/Pregnant Women	5	2
Children's Medical and SCHIP	12	11
New Adult	25	31
Persons with Disabilities	0	0
Other Coverage	0	0
Monthly Medical and MH Expenditures - All Funds	\$14,292	\$15,237
General Fund-Federal	\$11,931	\$13,552
General Fund-State and Other Sources	\$2,361	\$1,685

Non-client individuals with dependents with Medicaid coverage

	January 2021	April 2021
Number of Employed Non-Clients	7	7
Number Employed 0-91 Days with Firm	0	0
Number Employed 92-365 Days with Firm	0	0
Number Employed 366+ Days with Firm	7	7
Associated Medicaid Clients	12	12
Family Medical/Pregnant Women	1	1
Children's Medical and SCHIP	11	11
New Adult	0	0
Persons with Disabilities	0	0
Other Coverage	0	0
Monthly Medical and MH Expenditures - All Funds	\$2,445	\$2,447
General Fund-Federal	\$1,360	\$1,333
General Fund-State and Other Sources	\$1,085	\$1,114

TOTAL

	January 2021	April 2021
Number of Employed Clients/Non-Clients	50	53
Number Employed 0-91 Days with Firm	2	0
Number Employed 92-365 Days with Firm	3	5
Number Employed 366+ Days with Firm	45	48
Associated Medicaid Clients	54	56
Family Medical/Pregnant Women	6	3
Children's Medical and SCHIP	23	22
New Adult	25	31
Persons with Disabilities	0	0
Other Coverage	0	0
Monthly Medical and MH Expenditures - All Funds	\$16,737	\$17,683
General Fund-Federal	\$13,291	\$14,885
General Fund-State and Other Sources	\$3,446	\$2,798

DATA SOURCES: This report is based on the analysis of Automated Client Eligibility System (ACES) employer name data linked to ProviderOne eligibility data. ACES employer name information does not permit the identification of separately owned franchises operating under the same business name. The employer name information used in this report is self-reported; it is not a required element of the application for public assistance and is not independently verified by DSHS.

493. CRISTA MINISTRIES

Clients and non-clients with dependents with Washington Apple Health coverage, by type of coverage

Associated Washington Apple Health (Medicaid) clients and estimated medical and mental health expenditures PREPARED BY: DSHS Research and Data Analysis Division, October 2021

Employed Medicaid clients and their Medicaid-covered dependents

	January 2021	April 2021
Number of Employed Clients	25	25
Number Employed 0-91 Days with Firm	0	0
Number Employed 92-365 Days with Firm	1	1
Number Employed 366+ Days with Firm	24	24
Associated Medicaid Clients	53	53
Family Medical/Pregnant Women	4	5
Children's Medical and SCHIP	21	21
New Adult	25	24
Persons with Disabilities	2	2
Other Coverage	1	1
Monthly Medical and MH Expenditures - All Funds	\$17,291	\$17,314
General Fund-Federal	\$13,398	\$13,218
General Fund-State and Other Sources	\$3,894	\$4,096

Non-client individuals with dependents with Medicaid coverage

	January 2021	April 2021
Number of Employed Non-Clients	27	26
Number Employed 0-91 Days with Firm	0	0
Number Employed 92-365 Days with Firm	0	0
Number Employed 366+ Days with Firm	27	26
Associated Medicaid Clients	54	54
Family Medical/Pregnant Women	1	1
Children's Medical and SCHIP	50	48
New Adult	2	4
Persons with Disabilities	0	0
Other Coverage	1	1
Monthly Medical and MH Expenditures - All Funds	\$10,743	\$11,175
General Fund-Federal	\$5,969	\$6,512
General Fund-State and Other Sources	\$4,775	\$4,663

TOTAL

	January 2021	April 2021
Number of Employed Clients/Non-Clients	52	51
Number Employed 0-91 Days with Firm	0	0
Number Employed 92-365 Days with Firm	1	1
Number Employed 366+ Days with Firm	51	50
Associated Medicaid Clients	107	107
Family Medical/Pregnant Women	5	6
Children's Medical and SCHIP	71	69
New Adult	27	28
Persons with Disabilities	2	2
Other Coverage	2	2
Monthly Medical and MH Expenditures - All Funds	\$28,035	\$28,489
General Fund-Federal	\$19,366	\$19,730
General Fund-State and Other Sources	\$8,669	\$8,759

DATA SOURCES: This report is based on the analysis of Automated Client Eligibility System (ACES) employer name data linked to ProviderOne eligibility data. ACES employer name information does not permit the identification of separately owned franchises operating under the same business name. The employer name information used in this report is self-reported; it is not a required element of the application for public assistance and is not independently verified by DSHS.

493. CUSTOM ORCHARDS

Clients and non-clients with dependents with Washington Apple Health coverage, by type of coverage

Associated Washington Apple Health (Medicaid) clients and estimated medical and mental health expenditures PREPARED BY: DSHS Research and Data Analysis Division, October 2021

Employed Medicaid clients and their Medicaid-covered dependents

	January 2021	April 2021
Number of Employed Clients	9	11
Number Employed 0-91 Days with Firm	0	0
Number Employed 92-365 Days with Firm	0	0
Number Employed 366+ Days with Firm	9	11
Associated Medicaid Clients	21	25
Family Medical/Pregnant Women	4	5
Children's Medical and SCHIP	9	12
New Adult	8	8
Persons with Disabilities	0	0
Other Coverage	0	0
Monthly Medical and MH Expenditures - All Funds	\$6,538	\$7,513
General Fund-Federal	\$4,800	\$5,288
General Fund-State and Other Sources	\$1,738	\$2,225

Non-client individuals with dependents with Medicaid coverage

	January 2021	April 2021
Number of Employed Non-Clients	42	41
Number Employed 0-91 Days with Firm	2	2
Number Employed 92-365 Days with Firm	1	1
Number Employed 366+ Days with Firm	39	38
Associated Medicaid Clients	75	77
Family Medical/Pregnant Women	0	0
Children's Medical and SCHIP	71	74
New Adult	4	3
Persons with Disabilities	0	0
Other Coverage	0	0
Monthly Medical and MH Expenditures - All Funds	\$14,561	\$14,627
General Fund-Federal	\$8,181	\$7,910
General Fund-State and Other Sources	\$6,381	\$6,717

TOTAL

	January 2021	April 2021
Number of Employed Clients/Non-Clients	51	52
Number Employed 0-91 Days with Firm	2	2
Number Employed 92-365 Days with Firm	1	1
Number Employed 366+ Days with Firm	48	49
Associated Medicaid Clients	96	102
Family Medical/Pregnant Women	4	5
Children's Medical and SCHIP	80	86
New Adult	12	11
Persons with Disabilities	0	0
Other Coverage	0	0
Monthly Medical and MH Expenditures - All Funds	\$21,099	\$22,140
General Fund-Federal	\$12,981	\$13,198
General Fund-State and Other Sources	\$8,118	\$8,942

DATA SOURCES: This report is based on the analysis of Automated Client Eligibility System (ACES) employer name data linked to ProviderOne eligibility data. ACES employer name information does not permit the identification of separately owned franchises operating under the same business name. The employer name information used in this report is self-reported; it is not a required element of the application for public assistance and is not independently verified by DSHS.

493. ELMVIEW

Clients and non-clients with dependents with Washington Apple Health coverage, by type of coverage

Associated Washington Apple Health (Medicaid) clients and estimated medical and mental health expenditures PREPARED BY: DSHS Research and Data Analysis Division, October 2021

Employed Medicaid clients and their Medicaid-covered dependents

	January 2021	April 2021
Number of Employed Clients	39	35
Number Employed 0-91 Days with Firm	2	0
Number Employed 92-365 Days with Firm	4	3
Number Employed 366+ Days with Firm	33	32
Associated Medicaid Clients	72	69
Family Medical/Pregnant Women	3	4
Children's Medical and SCHIP	35	35
New Adult	30	26
Persons with Disabilities	4	4
Other Coverage	0	0
Monthly Medical and MH Expenditures - All Funds	\$22,607	\$21,433
General Fund-Federal	\$17,046	\$15,693
General Fund-State and Other Sources	\$5,561	\$5,740

Non-client individuals with dependents with Medicaid coverage

	January 2021	April 2021
Number of Employed Non-Clients	16	13
Number Employed 0-91 Days with Firm	0	0
Number Employed 92-365 Days with Firm	0	0
Number Employed 366+ Days with Firm	16	13
Associated Medicaid Clients	23	19
Family Medical/Pregnant Women	0	0
Children's Medical and SCHIP	19	16
New Adult	4	3
Persons with Disabilities	0	0
Other Coverage	0	0
Monthly Medical and MH Expenditures - All Funds	\$5,105	\$4,150
General Fund-Federal	\$3,345	\$2,704
General Fund-State and Other Sources	\$1,759	\$1,446

TOTAL

	January 2021	April 2021
Number of Employed Clients/Non-Clients	55	48
Number Employed 0-91 Days with Firm	2	0
Number Employed 92-365 Days with Firm	4	3
Number Employed 366+ Days with Firm	49	45
Associated Medicaid Clients	95	88
Family Medical/Pregnant Women	3	4
Children's Medical and SCHIP	54	51
New Adult	34	29
Persons with Disabilities	4	4
Other Coverage	0	0
Monthly Medical and MH Expenditures - All Funds	\$27,712	\$25,583
General Fund-Federal	\$20,391	\$18,397
General Fund-State and Other Sources	\$7,321	\$7,186

DATA SOURCES: This report is based on the analysis of Automated Client Eligibility System (ACES) employer name data linked to ProviderOne eligibility data. ACES employer name information does not permit the identification of separately owned franchises operating under the same business name. The employer name information used in this report is self-reported; it is not a required element of the application for public assistance and is not independently verified by DSHS.

493. MARTHA & MARY REHAB

Clients and non-clients with dependents with Washington Apple Health coverage, by type of coverage

Associated Washington Apple Health (Medicaid) clients and estimated medical and mental health expenditures PREPARED BY: DSHS Research and Data Analysis Division, October 2021

Employed Medicaid clients and their Medicaid-covered dependents

	January 2021	April 2021
Number of Employed Clients	30	34
Number Employed 0-91 Days with Firm	0	0
Number Employed 92-365 Days with Firm	7	5
Number Employed 366+ Days with Firm	23	29
Associated Medicaid Clients	56	61
Family Medical/Pregnant Women	4	5
Children's Medical and SCHIP	25	27
New Adult	26	27
Persons with Disabilities	1	2
Other Coverage	0	0
Monthly Medical and MH Expenditures - All Funds	\$16,849	\$18,767
General Fund-Federal	\$13,401	\$14,551
General Fund-State and Other Sources	\$3,448	\$4,216

Non-client individuals with dependents with Medicaid coverage

	January 2021	April 2021
Number of Employed Non-Clients	21	18
Number Employed 0-91 Days with Firm	0	0
Number Employed 92-365 Days with Firm	2	0
Number Employed 366+ Days with Firm	19	18
Associated Medicaid Clients	19	18
Family Medical/Pregnant Women	0	0
Children's Medical and SCHIP	17	17
New Adult	2	1
Persons with Disabilities	0	0
Other Coverage	0	0
Monthly Medical and MH Expenditures - All Funds	\$3,936	\$3,537
General Fund-Federal	\$2,406	\$2,015
General Fund-State and Other Sources	\$1,530	\$1,522

TOTAL

	January 2021	April 2021
Number of Employed Clients/Non-Clients	51	52
Number Employed 0-91 Days with Firm	0	0
Number Employed 92-365 Days with Firm	9	5
Number Employed 366+ Days with Firm	42	47
Associated Medicaid Clients	75	79
Family Medical/Pregnant Women	4	5
Children's Medical and SCHIP	42	44
New Adult	28	28
Persons with Disabilities	1	2
Other Coverage	0	0
Monthly Medical and MH Expenditures - All Funds	\$20,785	\$22,304
General Fund-Federal	\$15,807	\$16,566
General Fund-State and Other Sources	\$4,978	\$5,738

DATA SOURCES: This report is based on the analysis of Automated Client Eligibility System (ACES) employer name data linked to ProviderOne eligibility data. ACES employer name information does not permit the identification of separately owned franchises operating under the same business name. The employer name information used in this report is self-reported; it is not a required element of the application for public assistance and is not independently verified by DSHS.

493. MEAD SCHOOL DISTRICT

Clients and non-clients with dependents with Washington Apple Health coverage, by type of coverage Associated Washington Apple Health (Medicaid) clients and estimated medical and mental health expenditures

Employed Medicaid clients and their Medicaid-covered dependents

PREPARED BY: DSHS Research and Data Analysis Division, October 2021

	January 2021	April 2021
Number of Employed Clients	30	31
Number Employed 0-91 Days with Firm	1	1
Number Employed 92-365 Days with Firm	6	4
Number Employed 366+ Days with Firm	23	26
Associated Medicaid Clients	81	79
Family Medical/Pregnant Women	4	6
Children's Medical and SCHIP	43	41
New Adult	34	32
Persons with Disabilities	0	0
Other Coverage	0	0
Monthly Medical and MH Expenditures - All Funds	\$23,189	\$22,864
General Fund-Federal	\$18,102	\$17,557
General Fund-State and Other Sources	\$5,087	\$5,307

Non-client individuals with dependents with Medicaid coverage

	January 2021	April 2021
Number of Employed Non-Clients	20	22
Number Employed 0-91 Days with Firm	0	0
Number Employed 92-365 Days with Firm	1	2
Number Employed 366+ Days with Firm	19	20
Associated Medicaid Clients	31	35
Family Medical/Pregnant Women	0	0
Children's Medical and SCHIP	28	31
New Adult	3	4
Persons with Disabilities	0	0
Other Coverage	0	0
Monthly Medical and MH Expenditures - All Funds	\$6,317	\$7,270
General Fund-Federal	\$3,814	\$4,482
General Fund-State and Other Sources	\$2,503	\$2,788

TOTAL

	January 2021	April 2021
Number of Employed Clients/Non-Clients	50	53
Number Employed 0-91 Days with Firm	1	1
Number Employed 92-365 Days with Firm	7	6
Number Employed 366+ Days with Firm	42	46
Associated Medicaid Clients	112	114
Family Medical/Pregnant Women	4	6
Children's Medical and SCHIP	71	72
New Adult	37	36
Persons with Disabilities	0	0
Other Coverage	0	0
Monthly Medical and MH Expenditures - All Funds	\$29,506	\$30,134
General Fund-Federal	\$21,916	\$22,039
General Fund-State and Other Sources	\$7,590	\$8,095

DATA SOURCES: This report is based on the analysis of Automated Client Eligibility System (ACES) employer name data linked to ProviderOne eligibility data. ACES employer name information does not permit the identification of separately owned franchises operating under the same business name. The employer name information used in this report is self-reported; it is not a required element of the application for public assistance and is not independently verified by DSHS.

493. MILLIONAIR CLUB CHARITY

Clients and non-clients with dependents with Washington Apple Health coverage, by type of coverage

Associated Washington Apple Health (Medicaid) clients and estimated medical and mental health expenditures PREPARED BY: DSHS Research and Data Analysis Division, October 2021

Employed Medicaid clients and their Medicaid-covered dependents

	January 2021	April 2021
Number of Employed Clients	51	51
Number Employed 0-91 Days with Firm	1	1
Number Employed 92-365 Days with Firm	9	9
Number Employed 366+ Days with Firm	41	41
Associated Medicaid Clients	53	54
Family Medical/Pregnant Women	5	6
Children's Medical and SCHIP	5	6
New Adult	36	35
Persons with Disabilities	3	3
Other Coverage	4	4
Monthly Medical and MH Expenditures - All Funds	\$20,779	\$20,718
General Fund-Federal	\$17,038	\$16,816
General Fund-State and Other Sources	\$3,741	\$3,902

Non-client individuals with dependents with Medicaid coverage

	January 2021	April 2021
Number of Employed Non-Clients	1	0
Number Employed 0-91 Days with Firm	0	0
Number Employed 92-365 Days with Firm	0	0
Number Employed 366+ Days with Firm	1	0
Associated Medicaid Clients	1	0
Family Medical/Pregnant Women	0	0
Children's Medical and SCHIP	1	0
New Adult	0	0
Persons with Disabilities	0	0
Other Coverage	0	0
Monthly Medical and MH Expenditures - All Funds	\$185	\$0
General Fund-Federal	\$92	\$0
General Fund-State and Other Sources	\$92	\$0

TOTAL

	January 2021	April 2021
Number of Employed Clients/Non-Clients	52	51
Number Employed 0-91 Days with Firm	1	1
Number Employed 92-365 Days with Firm	9	9
Number Employed 366+ Days with Firm	42	41
Associated Medicaid Clients	54	54
Family Medical/Pregnant Women	5	6
Children's Medical and SCHIP	6	6
New Adult	36	35
Persons with Disabilities	3	3
Other Coverage	4	4
Monthly Medical and MH Expenditures - All Funds	\$20,964	\$20,718
General Fund-Federal	\$17,130	\$16,816
General Fund-State and Other Sources	\$3,833	\$3,902

DATA SOURCES: This report is based on the analysis of Automated Client Eligibility System (ACES) employer name data linked to ProviderOne eligibility data. ACES employer name information does not permit the identification of separately owned franchises operating under the same business name. The employer name information used in this report is self-reported; it is not a required element of the application for public assistance and is not independently verified by DSHS.

493. PAYLESS SHOE SOURCE

Clients and non-clients with dependents with Washington Apple Health coverage, by type of coverage

Associated Washington Apple Health (Medicaid) clients and estimated medical and mental health expenditures PREPARED BY: DSHS Research and Data Analysis Division, October 2021

Employed Medicaid clients and their Medicaid-covered dependents

	January 2021	April 2021
Number of Employed Clients	40	38
Number Employed 0-91 Days with Firm	0	0
Number Employed 92-365 Days with Firm	0	0
Number Employed 366+ Days with Firm	40	38
Associated Medicaid Clients	63	62
Family Medical/Pregnant Women	13	12
Children's Medical and SCHIP	24	24
New Adult	26	26
Persons with Disabilities	0	0
Other Coverage	0	0
Monthly Medical and MH Expenditures - All Funds	\$20,647	\$20,226
General Fund-Federal	\$15,300	\$15,090
General Fund-State and Other Sources	\$5,347	\$5,136

Non-client individuals with dependents with Medicaid coverage

	January 2021	April 2021
Number of Employed Non-Clients	12	13
Number Employed 0-91 Days with Firm	0	0
Number Employed 92-365 Days with Firm	0	0
Number Employed 366+ Days with Firm	12	13
Associated Medicaid Clients	16	16
Family Medical/Pregnant Women	0	0
Children's Medical and SCHIP	16	16
New Adult	0	0
Persons with Disabilities	0	0
Other Coverage	0	0
Monthly Medical and MH Expenditures - All Funds	\$2,940	\$2,937
General Fund-Federal	\$1,717	\$1,770
General Fund-State and Other Sources	\$1,223	\$1,166

TOTAL

	January 2021	April 2021
Number of Employed Clients/Non-Clients	52	51
Number Employed 0-91 Days with Firm	0	0
Number Employed 92-365 Days with Firm	0	0
Number Employed 366+ Days with Firm	52	51
Associated Medicaid Clients	79	78
Family Medical/Pregnant Women	13	12
Children's Medical and SCHIP	40	40
New Adult	26	26
Persons with Disabilities	0	0
Other Coverage	0	0
Monthly Medical and MH Expenditures - All Funds	\$23,588	\$23,163
General Fund-Federal	\$17,017	\$16,860
General Fund-State and Other Sources	\$6,570	\$6,303

DATA SOURCES: This report is based on the analysis of Automated Client Eligibility System (ACES) employer name data linked to ProviderOne eligibility data. ACES employer name information does not permit the identification of separately owned franchises operating under the same business name. The employer name information used in this report is self-reported; it is not a required element of the application for public assistance and is not independently verified by DSHS.

493. WEST VALLEY SCHOOL DISTRICT

Clients and non-clients with dependents with Washington Apple Health coverage, by type of coverage

Associated Washington Apple Health (Medicaid) clients and estimated medical and mental health expenditures PREPARED BY: DSHS Research and Data Analysis Division, October 2021

Employed Medicaid clients and their Medicaid-covered dependents

	January 2021	April 2021
Number of Employed Clients	33	38
Number Employed 0-91 Days with Firm	2	3
Number Employed 92-365 Days with Firm	0	2
Number Employed 366+ Days with Firm	31	33
Associated Medicaid Clients	70	79
Family Medical/Pregnant Women	5	7
Children's Medical and SCHIP	37	38
New Adult	28	34
Persons with Disabilities	0	0
Other Coverage	0	0
Monthly Medical and MH Expenditures - All Funds	\$20,109	\$23,529
General Fund-Federal	\$15,414	\$18,272
General Fund-State and Other Sources	\$4,695	\$5,257

Non-client individuals with dependents with Medicaid coverage

	January 2021	April 2021
Number of Employed Non-Clients	16	16
Number Employed 0-91 Days with Firm	0	0
Number Employed 92-365 Days with Firm	0	0
Number Employed 366+ Days with Firm	16	16
Associated Medicaid Clients	26	25
Family Medical/Pregnant Women	0	0
Children's Medical and SCHIP	26	25
New Adult	0	0
Persons with Disabilities	0	0
Other Coverage	0	0
Monthly Medical and MH Expenditures - All Funds	\$4,792	\$4,608
General Fund-Federal	\$2,588	\$2,496
General Fund-State and Other Sources	\$2,204	\$2,112

TOTAL

	January 2021	April 2021
Number of Employed Clients/Non-Clients	49	54
Number Employed 0-91 Days with Firm	2	3
Number Employed 92-365 Days with Firm	0	2
Number Employed 366+ Days with Firm	47	49
Associated Medicaid Clients	96	104
Family Medical/Pregnant Women	5	7
Children's Medical and SCHIP	63	63
New Adult	28	34
Persons with Disabilities	0	0
Other Coverage	0	0
Monthly Medical and MH Expenditures - All Funds	\$24,901	\$28,136
General Fund-Federal	\$18,002	\$20,768
General Fund-State and Other Sources	\$6,899	\$7,368

DATA SOURCES: This report is based on the analysis of Automated Client Eligibility System (ACES) employer name data linked to ProviderOne eligibility data. ACES employer name information does not permit the identification of separately owned franchises operating under the same business name. The employer name information used in this report is self-reported; it is not a required element of the application for public assistance and is not independently verified by DSHS.

502. ADVANCE SERVICES INC

Clients and non-clients with dependents with Washington Apple Health coverage, by type of coverage

Associated Washington Apple Health (Medicaid) clients and estimated medical and mental health expenditures PREPARED BY: DSHS Research and Data Analysis Division, October 2021

Employed Medicaid clients and their Medicaid-covered dependents

	January 2021	April 2021
Number of Employed Clients	34	25
Number Employed 0-91 Days with Firm	2	1
Number Employed 92-365 Days with Firm	12	8
Number Employed 366+ Days with Firm	20	16
Associated Medicaid Clients	70	51
Family Medical/Pregnant Women	7	5
Children's Medical and SCHIP	35	26
New Adult	28	20
Persons with Disabilities	0	0
Other Coverage	0	0
Monthly Medical and MH Expenditures - All Funds	\$20,536	\$14,841
General Fund-Federal	\$15,572	\$11,193
General Fund-State and Other Sources	\$4,965	\$3,648

Non-client individuals with dependents with Medicaid coverage

	January 2021	April 2021
Number of Employed Non-Clients	21	22
Number Employed 0-91 Days with Firm	0	1
Number Employed 92-365 Days with Firm	5	6
Number Employed 366+ Days with Firm	16	15
Associated Medicaid Clients	36	43
Family Medical/Pregnant Women	0	0
Children's Medical and SCHIP	34	40
New Adult	2	3
Persons with Disabilities	0	0
Other Coverage	0	0
Monthly Medical and MH Expenditures - All Funds	\$6,937	\$8,535
General Fund-Federal	\$3,821	\$4,923
General Fund-State and Other Sources	\$3,116	\$3,612

TOTAL

	January 2021	April 2021
Number of Employed Clients/Non-Clients	55	47
Number Employed 0-91 Days with Firm	2	2
Number Employed 92-365 Days with Firm	17	14
Number Employed 366+ Days with Firm	36	31
Associated Medicaid Clients	106	94
Family Medical/Pregnant Women	7	5
Children's Medical and SCHIP	69	66
New Adult	30	23
Persons with Disabilities	0	0
Other Coverage	0	0
Monthly Medical and MH Expenditures - All Funds	\$27,473	\$23,375
General Fund-Federal	\$19,392	\$16,116
General Fund-State and Other Sources	\$8,081	\$7,260

DATA SOURCES: This report is based on the analysis of Automated Client Eligibility System (ACES) employer name data linked to ProviderOne eligibility data. ACES employer name information does not permit the identification of separately owned franchises operating under the same business name. The employer name information used in this report is self-reported; it is not a required element of the application for public assistance and is not independently verified by DSHS.

502. COLUMBIA HOSPITALITY

Clients and non-clients with dependents with Washington Apple Health coverage, by type of coverage Associated Washington Apple Health (Medicaid) clients and estimated medical and mental health expenditures PREPARED BY: DSHS Research and Data Analysis Division, October 2021

Employed Medicaid clients and their Medicaid-covered dependents

	January 2021	April 2021
Number of Employed Clients	35	36
Number Employed 0-91 Days with Firm	0	1
Number Employed 92-365 Days with Firm	14	10
Number Employed 366+ Days with Firm	21	25
Associated Medicaid Clients	54	57
Family Medical/Pregnant Women	6	8
Children's Medical and SCHIP	23	24
New Adult	25	25
Persons with Disabilities	0	0
Other Coverage	0	0
Monthly Medical and MH Expenditures - All Funds	\$16,746	\$17,773
General Fund-Federal	\$13,158	\$13,672
General Fund-State and Other Sources	\$3,588	\$4,102

Non-client individuals with dependents with Medicaid coverage

	January 2021	April 2021
Number of Employed Non-Clients	15	16
Number Employed 0-91 Days with Firm	0	0
Number Employed 92-365 Days with Firm	2	2
Number Employed 366+ Days with Firm	13	14
Associated Medicaid Clients	25	27
Family Medical/Pregnant Women	0	0
Children's Medical and SCHIP	23	25
New Adult	2	2
Persons with Disabilities	0	0
Other Coverage	0	0
Monthly Medical and MH Expenditures - All Funds	\$5,035	\$5,405
General Fund-Federal	\$3,093	\$3,277
General Fund-State and Other Sources	\$1,943	\$2,128

TOTAL

	January 2021	April 2021
Number of Employed Clients/Non-Clients	50	52
Number Employed 0-91 Days with Firm	0	1
Number Employed 92-365 Days with Firm	16	12
Number Employed 366+ Days with Firm	34	39
Associated Medicaid Clients	79	84
Family Medical/Pregnant Women	6	8
Children's Medical and SCHIP	46	49
New Adult	27	27
Persons with Disabilities	0	0
Other Coverage	0	0
Monthly Medical and MH Expenditures - All Funds	\$21,782	\$23,178
General Fund-Federal	\$16,251	\$16,949
General Fund-State and Other Sources	\$5,531	\$6,229

DATA SOURCES: This report is based on the analysis of Automated Client Eligibility System (ACES) employer name data linked to ProviderOne eligibility data. ACES employer name information does not permit the identification of separately owned franchises operating under the same business name. The employer name information used in this report is self-reported; it is not a required element of the application for public assistance and is not independently verified by DSHS.

502. DISCOUNT TIRE

Clients and non-clients with dependents with Washington Apple Health coverage, by type of coverage

Associated Washington Apple Health (Medicaid) clients and estimated medical and mental health expenditures PREPARED BY: DSHS Research and Data Analysis Division, October 2021

Employed Medicaid clients and their Medicaid-covered dependents

	January 2021	April 2021
Number of Employed Clients	40	44
Number Employed 0-91 Days with Firm	1	2
Number Employed 92-365 Days with Firm	9	13
Number Employed 366+ Days with Firm	30	29
Associated Medicaid Clients	35	38
Family Medical/Pregnant Women	4	5
Children's Medical and SCHIP	10	10
New Adult	21	23
Persons with Disabilities	0	0
Other Coverage	0	0
Monthly Medical and MH Expenditures - All Funds	\$11,906	\$13,125
General Fund-Federal	\$9,973	\$10,965
General Fund-State and Other Sources	\$1,934	\$2,160

Non-client individuals with dependents with Medicaid coverage

	January 2021	April 2021
Number of Employed Non-Clients	9	9
Number Employed 0-91 Days with Firm	1	0
Number Employed 92-365 Days with Firm	0	1
Number Employed 366+ Days with Firm	8	8
Associated Medicaid Clients	15	19
Family Medical/Pregnant Women	1	1
Children's Medical and SCHIP	13	16
New Adult	1	2
Persons with Disabilities	0	0
Other Coverage	0	0
Monthly Medical and MH Expenditures - All Funds	\$3,221	\$4,174
General Fund-Federal	\$1,829	\$2,497
General Fund-State and Other Sources	\$1,391	\$1,677

TOTAL

	January 2021	April 2021
Number of Employed Clients/Non-Clients	49	53
Number Employed 0-91 Days with Firm	2	2
Number Employed 92-365 Days with Firm	9	14
Number Employed 366+ Days with Firm	38	37
Associated Medicaid Clients	50	57
Family Medical/Pregnant Women	5	6
Children's Medical and SCHIP	23	26
New Adult	22	25
Persons with Disabilities	0	0
Other Coverage	0	0
Monthly Medical and MH Expenditures - All Funds	\$15,127	\$17,299
General Fund-Federal	\$11,802	\$13,462
General Fund-State and Other Sources	\$3,325	\$3,837

DATA SOURCES: This report is based on the analysis of Automated Client Eligibility System (ACES) employer name data linked to ProviderOne eligibility data. ACES employer name information does not permit the identification of separately owned franchises operating under the same business name. The employer name information used in this report is self-reported; it is not a required element of the application for public assistance and is not independently verified by DSHS.

502. MOUNT VERNON SCHOOL DISTRICT

Clients and non-clients with dependents with Washington Apple Health coverage, by type of coverage Associated Washington Apple Health (Medicaid) clients and estimated medical and mental health expenditures PREPARED BY: DSHS Research and Data Analysis Division, October 2021

Employed Medicaid clients and their Medicaid-covered dependents

	January 2021	April 2021
Number of Employed Clients	23	24
Number Employed 0-91 Days with Firm	0	0
Number Employed 92-365 Days with Firm	3	3
Number Employed 366+ Days with Firm	20	21
Associated Medicaid Clients	50	58
Family Medical/Pregnant Women	5	4
Children's Medical and SCHIP	30	34
New Adult	14	19
Persons with Disabilities	1	1
Other Coverage	0	0
Monthly Medical and MH Expenditures - All Funds	\$13,961	\$16,273
General Fund-Federal	\$9,660	\$11,773
General Fund-State and Other Sources	\$4,301	\$4,500

Non-client individuals with dependents with Medicaid coverage

	January 2021	April 2021
Number of Employed Non-Clients	28	27
Number Employed 0-91 Days with Firm	0	0
Number Employed 92-365 Days with Firm	0	0
Number Employed 366+ Days with Firm	28	27
Associated Medicaid Clients	39	36
Family Medical/Pregnant Women	0	0
Children's Medical and SCHIP	36	34
New Adult	3	2
Persons with Disabilities	0	0
Other Coverage	0	0
Monthly Medical and MH Expenditures - All Funds	\$7,841	\$7,072
General Fund-Federal	\$4,632	\$4,056
General Fund-State and Other Sources	\$3,209	\$3,016

TOTAL

	January 2021	April 2021
Number of Employed Clients/Non-Clients	51	51
Number Employed 0-91 Days with Firm	0	0
Number Employed 92-365 Days with Firm	3	3
Number Employed 366+ Days with Firm	48	48
Associated Medicaid Clients	89	94
Family Medical/Pregnant Women	5	4
Children's Medical and SCHIP	66	68
New Adult	17	21
Persons with Disabilities	1	1
Other Coverage	0	0
Monthly Medical and MH Expenditures - All Funds	\$21,801	\$23,345
General Fund-Federal	\$14,292	\$15,829
General Fund-State and Other Sources	\$7,510	\$7,516

DATA SOURCES: This report is based on the analysis of Automated Client Eligibility System (ACES) employer name data linked to ProviderOne eligibility data. ACES employer name information does not permit the identification of separately owned franchises operating under the same business name. The employer name information used in this report is self-reported; it is not a required element of the application for public assistance and is not independently verified by DSHS.

502. NORTHSHORE SCHOOL DISTRICT

Clients and non-clients with dependents with Washington Apple Health coverage, by type of coverage

Associated Washington Apple Health (Medicaid) clients and estimated medical and mental health expenditures PREPARED BY: DSHS Research and Data Analysis Division, October 2021

Employed Medicaid clients and their Medicaid-covered dependents

	January 2021	April 2021
Number of Employed Clients	27	27
Number Employed 0-91 Days with Firm	0	0
Number Employed 92-365 Days with Firm	0	0
Number Employed 366+ Days with Firm	27	27
Associated Medicaid Clients	52	54
Family Medical/Pregnant Women	2	2
Children's Medical and SCHIP	23	25
New Adult	25	26
Persons with Disabilities	2	1
Other Coverage	0	0
Monthly Medical and MH Expenditures - All Funds	\$15,967	\$16,007
General Fund-Federal	\$12,769	\$12,980
General Fund-State and Other Sources	\$3,198	\$3,027

Non-client individuals with dependents with Medicaid coverage

	January 2021	April 2021
Number of Employed Non-Clients	23	25
Number Employed 0-91 Days with Firm	0	0
Number Employed 92-365 Days with Firm	0	0
Number Employed 366+ Days with Firm	23	25
Associated Medicaid Clients	40	42
Family Medical/Pregnant Women	0	0
Children's Medical and SCHIP	37	38
New Adult	3	4
Persons with Disabilities	0	0
Other Coverage	0	0
Monthly Medical and MH Expenditures - All Funds	\$8,031	\$8,615
General Fund-Federal	\$4,645	\$5,128
General Fund-State and Other Sources	\$3,386	\$3,487

TOTAL

	January 2021	April 2021
Number of Employed Clients/Non-Clients	50	52
Number Employed 0-91 Days with Firm	0	0
Number Employed 92-365 Days with Firm	0	0
Number Employed 366+ Days with Firm	50	52
Associated Medicaid Clients	92	96
Family Medical/Pregnant Women	2	2
Children's Medical and SCHIP	60	63
New Adult	28	30
Persons with Disabilities	2	1
Other Coverage	0	0
Monthly Medical and MH Expenditures - All Funds	\$23,998	\$24,622
General Fund-Federal	\$17,413	\$18,108
General Fund-State and Other Sources	\$6,585	\$6,514

DATA SOURCES: This report is based on the analysis of Automated Client Eligibility System (ACES) employer name data linked to ProviderOne eligibility data. ACES employer name information does not permit the identification of separately owned franchises operating under the same business name. The employer name information used in this report is self-reported; it is not a required element of the application for public assistance and is not independently verified by DSHS.

502. TOYS 'R' US

Clients and non-clients with dependents with Washington Apple Health coverage, by type of coverage

Associated Washington Apple Health (Medicaid) clients and estimated medical and mental health expenditures PREPARED BY: DSHS Research and Data Analysis Division, October 2021

Employed Medicaid clients and their Medicaid-covered dependents

	January 2021	April 2021
Number of Employed Clients	33	32
Number Employed 0-91 Days with Firm	0	0
Number Employed 92-365 Days with Firm	0	0
Number Employed 366+ Days with Firm	33	32
Associated Medicaid Clients	49	39
Family Medical/Pregnant Women	0	0
Children's Medical and SCHIP	16	10
New Adult	31	27
Persons with Disabilities	2	2
Other Coverage	0	0
Monthly Medical and MH Expenditures - All Funds	\$16,775	\$14,071
General Fund-Federal	\$14,321	\$12,203
General Fund-State and Other Sources	\$2,454	\$1,868

Non-client individuals with dependents with Medicaid coverage

	January 2021	April 2021
Number of Employed Non-Clients	19	18
Number Employed 0-91 Days with Firm	0	0
Number Employed 92-365 Days with Firm	0	0
Number Employed 366+ Days with Firm	19	18
Associated Medicaid Clients	31	31
Family Medical/Pregnant Women	0	0
Children's Medical and SCHIP	29	29
New Adult	2	2
Persons with Disabilities	0	0
Other Coverage	0	0
Monthly Medical and MH Expenditures - All Funds	\$6,150	\$6,150
General Fund-Federal	\$3,568	\$3,568
General Fund-State and Other Sources	\$2,582	\$2,582

TOTAL

	January 2021	April 2021
Number of Employed Clients/Non-Clients	52	50
Number Employed 0-91 Days with Firm	0	0
Number Employed 92-365 Days with Firm	0	0
Number Employed 366+ Days with Firm	52	50
Associated Medicaid Clients	80	70
Family Medical/Pregnant Women	0	0
Children's Medical and SCHIP	45	39
New Adult	33	29
Persons with Disabilities	2	2
Other Coverage	0	0
Monthly Medical and MH Expenditures - All Funds	\$22,925	\$20,221
General Fund-Federal	\$17,889	\$15,771
General Fund-State and Other Sources	\$5,036	\$4,450

DATA SOURCES: This report is based on the analysis of Automated Client Eligibility System (ACES) employer name data linked to ProviderOne eligibility data. ACES employer name information does not permit the identification of separately owned franchises operating under the same business name. The employer name information used in this report is self-reported; it is not a required element of the application for public assistance and is not independently verified by DSHS.

502. YAKIMA FRUIT AND COLD STORAGE

Clients and non-clients with dependents with Washington Apple Health coverage, by type of coverage

Associated Washington Apple Health (Medicaid) clients and estimated medical and mental health expenditures PREPARED BY: DSHS Research and Data Analysis Division, October 2021

Employed Medicaid clients and their Medicaid-covered dependents

	January 2021	April 2021
Number of Employed Clients	34	39
Number Employed 0-91 Days with Firm	1	2
Number Employed 92-365 Days with Firm	7	10
Number Employed 366+ Days with Firm	26	27
Associated Medicaid Clients	73	79
Family Medical/Pregnant Women	3	5
Children's Medical and SCHIP	38	37
New Adult	32	37
Persons with Disabilities	0	0
Other Coverage	0	0
Monthly Medical and MH Expenditures - All Funds	\$21,047	\$23,698
General Fund-Federal	\$16,648	\$18,931
General Fund-State and Other Sources	\$4,398	\$4,767

Non-client individuals with dependents with Medicaid coverage

	January 2021	April 2021
Number of Employed Non-Clients	14	15
Number Employed 0-91 Days with Firm	0	1
Number Employed 92-365 Days with Firm	0	0
Number Employed 366+ Days with Firm	14	14
Associated Medicaid Clients	23	20
Family Medical/Pregnant Women	0	0
Children's Medical and SCHIP	22	19
New Adult	1	1
Persons with Disabilities	0	0
Other Coverage	0	0
Monthly Medical and MH Expenditures - All Funds	\$4,454	\$3,899
General Fund-Federal	\$2,583	\$2,306
General Fund-State and Other Sources	\$1,871	\$1,594

TOTAL

	January 2021	April 2021
Number of Employed Clients/Non-Clients	48	54
Number Employed 0-91 Days with Firm	1	3
Number Employed 92-365 Days with Firm	7	10
Number Employed 366+ Days with Firm	40	41
Associated Medicaid Clients	96	99
Family Medical/Pregnant Women	3	5
Children's Medical and SCHIP	60	56
New Adult	33	38
Persons with Disabilities	0	0
Other Coverage	0	0
Monthly Medical and MH Expenditures - All Funds	\$25,500	\$27,597
General Fund-Federal	\$19,231	\$21,237
General Fund-State and Other Sources	\$6,269	\$6,360

DATA SOURCES: This report is based on the analysis of Automated Client Eligibility System (ACES) employer name data linked to ProviderOne eligibility data. ACES employer name information does not permit the identification of separately owned franchises operating under the same business name. The employer name information used in this report is self-reported; it is not a required element of the application for public assistance and is not independently verified by DSHS.

509. ANOTHER OPTION

Clients and non-clients with dependents with Washington Apple Health coverage, by type of coverage

Associated Washington Apple Health (Medicaid) clients and estimated medical and mental health expenditures PREPARED BY: DSHS Research and Data Analysis Division, October 2021

Employed Medicaid clients and their Medicaid-covered dependents

	January 2021	April 2021
Number of Employed Clients	34	30
Number Employed 0-91 Days with Firm	2	0
Number Employed 92-365 Days with Firm	6	4
Number Employed 366+ Days with Firm	26	26
Associated Medicaid Clients	65	55
Family Medical/Pregnant Women	3	2
Children's Medical and SCHIP	27	23
New Adult	32	27
Persons with Disabilities	3	3
Other Coverage	0	0
Monthly Medical and MH Expenditures - All Funds	\$20,647	\$17,492
General Fund-Federal	\$16,448	\$13,914
General Fund-State and Other Sources	\$4,198	\$3,578

Non-client individuals with dependents with Medicaid coverage

	January 2021	April 2021
Number of Employed Non-Clients	18	19
Number Employed 0-91 Days with Firm	0	1
Number Employed 92-365 Days with Firm	1	0
Number Employed 366+ Days with Firm	17	18
Associated Medicaid Clients	29	32
Family Medical/Pregnant Women	0	0
Children's Medical and SCHIP	27	29
New Adult	2	3
Persons with Disabilities	0	0
Other Coverage	0	0
Monthly Medical and MH Expenditures - All Funds	\$5,778	\$6,547
General Fund-Federal	\$3,409	\$3,985
General Fund-State and Other Sources	\$2,369	\$2,562

TOTAL

	January 2021	April 2021
Number of Employed Clients/Non-Clients	52	49
Number Employed 0-91 Days with Firm	2	1
Number Employed 92-365 Days with Firm	7	4
Number Employed 366+ Days with Firm	43	44
Associated Medicaid Clients	94	87
Family Medical/Pregnant Women	3	2
Children's Medical and SCHIP	54	52
New Adult	34	30
Persons with Disabilities	3	3
Other Coverage	0	0
Monthly Medical and MH Expenditures - All Funds	\$26,425	\$24,039
General Fund-Federal	\$19,858	\$17,899
General Fund-State and Other Sources	\$6,568	\$6,140

DATA SOURCES: This report is based on the analysis of Automated Client Eligibility System (ACES) employer name data linked to ProviderOne eligibility data. ACES employer name information does not permit the identification of separately owned franchises operating under the same business name. The employer name information used in this report is self-reported; it is not a required element of the application for public assistance and is not independently verified by DSHS.



509. EAST VALLEY SCHOOL DISTRICT

Clients and non-clients with dependents with Washington Apple Health coverage, by type of coverage

Associated Washington Apple Health (Medicaid) clients and estimated medical and mental health expenditures PREPARED BY: DSHS Research and Data Analysis Division, October 2021

Employed Medicaid clients and their Medicaid-covered dependents

	January 2021	April 2021
Number of Employed Clients	22	25
Number Employed 0-91 Days with Firm	0	1
Number Employed 92-365 Days with Firm	1	0
Number Employed 366+ Days with Firm	21	24
Associated Medicaid Clients	58	74
Family Medical/Pregnant Women	2	4
Children's Medical and SCHIP	33	45
New Adult	23	25
Persons with Disabilities	0	0
Other Coverage	0	0
Monthly Medical and MH Expenditures - All Funds	\$16,113	\$19,963
General Fund-Federal	\$12,459	\$14,876
General Fund-State and Other Sources	\$3,654	\$5,087

Non-client individuals with dependents with Medicaid coverage

	January 2021	April 2021
Number of Employed Non-Clients	27	27
Number Employed 0-91 Days with Firm	0	0
Number Employed 92-365 Days with Firm	2	2
Number Employed 366+ Days with Firm	25	25
Associated Medicaid Clients	46	45
Family Medical/Pregnant Women	0	0
Children's Medical and SCHIP	41	39
New Adult	5	6
Persons with Disabilities	0	0
Other Coverage	0	0
Monthly Medical and MH Expenditures - All Funds	\$9,564	\$9,589
General Fund-Federal	\$5,849	\$6,108
General Fund-State and Other Sources	\$3,715	\$3,482

TOTAL

	January 2021	April 2021
Number of Employed Clients/Non-Clients	49	52
Number Employed 0-91 Days with Firm	0	1
Number Employed 92-365 Days with Firm	3	2
Number Employed 366+ Days with Firm	46	49
Associated Medicaid Clients	104	119
Family Medical/Pregnant Women	2	4
Children's Medical and SCHIP	74	84
New Adult	28	31
Persons with Disabilities	0	0
Other Coverage	0	0
Monthly Medical and MH Expenditures - All Funds	\$25,677	\$29,552
General Fund-Federal	\$18,307	\$20,984
General Fund-State and Other Sources	\$7,369	\$8,568

DATA SOURCES: This report is based on the analysis of Automated Client Eligibility System (ACES) employer name data linked to ProviderOne eligibility data. ACES employer name information does not permit the identification of separately owned franchises operating under the same business name. The employer name information used in this report is self-reported; it is not a required element of the application for public assistance and is not independently verified by DSHS.

509. GREAT AMERICAN GAMING CORP

Clients and non-clients with dependents with Washington Apple Health coverage, by type of coverage

Associated Washington Apple Health (Medicaid) clients and estimated medical and mental health expenditures PREPARED BY: DSHS Research and Data Analysis Division, October 2021

Employed Medicaid clients and their Medicaid-covered dependents

	January 2021	April 2021
Number of Employed Clients	29	30
Number Employed 0-91 Days with Firm	0	0
Number Employed 92-365 Days with Firm	5	6
Number Employed 366+ Days with Firm	24	24
Associated Medicaid Clients	73	74
Family Medical/Pregnant Women	15	13
Children's Medical and SCHIP	39	39
New Adult	19	21
Persons with Disabilities	0	0
Other Coverage	0	1
Monthly Medical and MH Expenditures - All Funds	\$21,101	\$21,357
General Fund-Federal	\$14,187	\$14,665
General Fund-State and Other Sources	\$6,914	\$6,692

Non-client individuals with dependents with Medicaid coverage

	January 2021	April 2021
Number of Employed Non-Clients	22	20
Number Employed 0-91 Days with Firm	0	0
Number Employed 92-365 Days with Firm	0	0
Number Employed 366+ Days with Firm	22	20
Associated Medicaid Clients	40	36
Family Medical/Pregnant Women	0	0
Children's Medical and SCHIP	39	35
New Adult	1	1
Persons with Disabilities	0	0
Other Coverage	0	0
Monthly Medical and MH Expenditures - All Funds	\$7,579	\$6,842
General Fund-Federal	\$4,393	\$3,996
General Fund-State and Other Sources	\$3,186	\$2,845

TOTAL

	January 2021	April 2021
Number of Employed Clients/Non-Clients	51	50
Number Employed 0-91 Days with Firm	0	0
Number Employed 92-365 Days with Firm	5	6
Number Employed 366+ Days with Firm	46	44
Associated Medicaid Clients	113	110
Family Medical/Pregnant Women	15	13
Children's Medical and SCHIP	78	74
New Adult	20	22
Persons with Disabilities	0	0
Other Coverage	0	1
Monthly Medical and MH Expenditures - All Funds	\$28,680	\$28,198
General Fund-Federal	\$18,580	\$18,661
General Fund-State and Other Sources	\$10,100	\$9,537

DATA SOURCES: This report is based on the analysis of Automated Client Eligibility System (ACES) employer name data linked to ProviderOne eligibility data. ACES employer name information does not permit the identification of separately owned franchises operating under the same business name. The employer name information used in this report is self-reported; it is not a required element of the application for public assistance and is not independently verified by DSHS.

509. MANKE LUMBER

Clients and non-clients with dependents with Washington Apple Health coverage, by type of coverage

Associated Washington Apple Health (Medicaid) clients and estimated medical and mental health expenditures PREPARED BY: DSHS Research and Data Analysis Division, October 2021

Employed Medicaid clients and their Medicaid-covered dependents

	January 2021	April 2021
Number of Employed Clients	19	18
Number Employed 0-91 Days with Firm	1	0
Number Employed 92-365 Days with Firm	4	4
Number Employed 366+ Days with Firm	14	14
Associated Medicaid Clients	55	53
Family Medical/Pregnant Women	5	4
Children's Medical and SCHIP	26	27
New Adult	24	22
Persons with Disabilities	0	0
Other Coverage	0	0
Monthly Medical and MH Expenditures - All Funds	\$16,666	\$15,632
General Fund-Federal	\$12,927	\$12,027
General Fund-State and Other Sources	\$3,739	\$3,605

Non-client individuals with dependents with Medicaid coverage

	January 2021	April 2021
Number of Employed Non-Clients	32	32
Number Employed 0-91 Days with Firm	0	0
Number Employed 92-365 Days with Firm	1	0
Number Employed 366+ Days with Firm	31	32
Associated Medicaid Clients	62	59
Family Medical/Pregnant Women	1	0
Children's Medical and SCHIP	58	56
New Adult	3	3
Persons with Disabilities	0	0
Other Coverage	0	0
Monthly Medical and MH Expenditures - All Funds	\$12,318	\$11,530
General Fund-Federal	\$7,008	\$6,586
General Fund-State and Other Sources	\$5,311	\$4,944

TOTAL

	January 2021	April 2021
Number of Employed Clients/Non-Clients	51	50
Number Employed 0-91 Days with Firm	1	0
Number Employed 92-365 Days with Firm	5	4
Number Employed 366+ Days with Firm	45	46
Associated Medicaid Clients	117	112
Family Medical/Pregnant Women	6	4
Children's Medical and SCHIP	84	83
New Adult	27	25
Persons with Disabilities	0	0
Other Coverage	0	0
Monthly Medical and MH Expenditures - All Funds	\$28,984	\$27,162
General Fund-Federal	\$19,934	\$18,613
General Fund-State and Other Sources	\$9,050	\$8,549

DATA SOURCES: This report is based on the analysis of Automated Client Eligibility System (ACES) employer name data linked to ProviderOne eligibility data. ACES employer name information does not permit the identification of separately owned franchises operating under the same business name. The employer name information used in this report is self-reported; it is not a required element of the application for public assistance and is not independently verified by DSHS.



509. TRIOS HEALTH

Clients and non-clients with dependents with Washington Apple Health coverage, by type of coverage

Associated Washington Apple Health (Medicaid) clients and estimated medical and mental health expenditures PREPARED BY: DSHS Research and Data Analysis Division, October 2021

Employed Medicaid clients and their Medicaid-covered dependents

	January 2021	April 2021
Number of Employed Clients	37	38
Number Employed 0-91 Days with Firm	0	3
Number Employed 92-365 Days with Firm	4	2
Number Employed 366+ Days with Firm	33	33
Associated Medicaid Clients	114	126
Family Medical/Pregnant Women	10	12
Children's Medical and SCHIP	74	83
New Adult	30	31
Persons with Disabilities	0	0
Other Coverage	0	0
Monthly Medical and MH Expenditures - All Funds	\$29,850	\$32,755
General Fund-Federal	\$20,667	\$22,311
General Fund-State and Other Sources	\$9,183	\$10,444

Non-client individuals with dependents with Medicaid coverage

	January 2021	April 2021
Number of Employed Non-Clients	13	13
Number Employed 0-91 Days with Firm	0	0
Number Employed 92-365 Days with Firm	0	0
Number Employed 366+ Days with Firm	13	13
Associated Medicaid Clients	24	24
Family Medical/Pregnant Women	0	0
Children's Medical and SCHIP	23	23
New Adult	1	1
Persons with Disabilities	0	0
Other Coverage	0	0
Monthly Medical and MH Expenditures - All Funds	\$4,639	\$4,639
General Fund-Federal	\$2,675	\$2,675
General Fund-State and Other Sources	\$1,963	\$1,963

TOTAL

	January 2021	April 2021
Number of Employed Clients/Non-Clients	50	51
Number Employed 0-91 Days with Firm	0	3
Number Employed 92-365 Days with Firm	4	2
Number Employed 366+ Days with Firm	46	46
Associated Medicaid Clients	138	150
Family Medical/Pregnant Women	10	12
Children's Medical and SCHIP	97	106
New Adult	31	32
Persons with Disabilities	0	0
Other Coverage	0	0
Monthly Medical and MH Expenditures - All Funds	\$34,489	\$37,393
General Fund-Federal	\$23,343	\$24,986
General Fund-State and Other Sources	\$11,146	\$12,407

DATA SOURCES: This report is based on the analysis of Automated Client Eligibility System (ACES) employer name data linked to ProviderOne eligibility data. ACES employer name information does not permit the identification of separately owned franchises operating under the same business name. The employer name information used in this report is self-reported; it is not a required element of the application for public assistance and is not independently verified by DSHS.

509. WASHINGTON BULB

Clients and non-clients with dependents with Washington Apple Health coverage, by type of coverage

Associated Washington Apple Health (Medicaid) clients and estimated medical and mental health expenditures PREPARED BY: DSHS Research and Data Analysis Division, October 2021

Employed Medicaid clients and their Medicaid-covered dependents

	January 2021	April 2021
Number of Employed Clients	4	5
Number Employed 0-91 Days with Firm	0	0
Number Employed 92-365 Days with Firm	0	0
Number Employed 366+ Days with Firm	4	5
Associated Medicaid Clients	5	7
Family Medical/Pregnant Women	0	0
Children's Medical and SCHIP	2	4
New Adult	3	3
Persons with Disabilities	0	0
Other Coverage	0	0
Monthly Medical and MH Expenditures - All Funds	\$1,566	\$1,890
General Fund-Federal	\$1,357	\$1,464
General Fund-State and Other Sources	\$209	\$427

Non-client individuals with dependents with Medicaid coverage

	January 2021	April 2021
Number of Employed Non-Clients	44	48
Number Employed 0-91 Days with Firm	0	4
Number Employed 92-365 Days with Firm	3	2
Number Employed 366+ Days with Firm	41	42
Associated Medicaid Clients	85	93
Family Medical/Pregnant Women	0	0
Children's Medical and SCHIP	83	91
New Adult	2	2
Persons with Disabilities	0	0
Other Coverage	0	0
Monthly Medical and MH Expenditures - All Funds	\$15,901	\$17,379
General Fund-Federal	\$8,219	\$8,958
General Fund-State and Other Sources	\$7,682	\$8,421

TOTAL

	January 2021	April 2021
Number of Employed Clients/Non-Clients	48	53
Number Employed 0-91 Days with Firm	0	4
Number Employed 92-365 Days with Firm	3	2
Number Employed 366+ Days with Firm	45	47
Associated Medicaid Clients	90	100
Family Medical/Pregnant Women	0	0
Children's Medical and SCHIP	85	95
New Adult	5	5
Persons with Disabilities	0	0
Other Coverage	0	0
Monthly Medical and MH Expenditures - All Funds	\$17,467	\$19,270
General Fund-Federal	\$9,576	\$10,421
General Fund-State and Other Sources	\$7,891	\$8,848

DATA SOURCES: This report is based on the analysis of Automated Client Eligibility System (ACES) employer name data linked to ProviderOne eligibility data. ACES employer name information does not permit the identification of separately owned franchises operating under the same business name. The employer name information used in this report is self-reported; it is not a required element of the application for public assistance and is not independently verified by DSHS.



515. AUTOGRILL SPA

Clients and non-clients with dependents with Washington Apple Health coverage, by type of coverage

Associated Washington Apple Health (Medicaid) clients and estimated medical and mental health expenditures PREPARED BY: DSHS Research and Data Analysis Division, October 2021

Employed Medicaid clients and their Medicaid-covered dependents

	January 2021	April 2021
Number of Employed Clients	24	24
Number Employed 0-91 Days with Firm	2	1
Number Employed 92-365 Days with Firm	3	5
Number Employed 366+ Days with Firm	19	18
Associated Medicaid Clients	48	52
Family Medical/Pregnant Women	4	5
Children's Medical and SCHIP	23	25
New Adult	21	22
Persons with Disabilities	0	0
Other Coverage	0	0
Monthly Medical and MH Expenditures - All Funds	\$14,309	\$15,499
General Fund-Federal	\$11,174	\$11,960
General Fund-State and Other Sources	\$3,135	\$3,538

Non-client individuals with dependents with Medicaid coverage

	January 2021	April 2021
Number of Employed Non-Clients	27	25
Number Employed 0-91 Days with Firm	0	0
Number Employed 92-365 Days with Firm	1	1
Number Employed 366+ Days with Firm	26	24
Associated Medicaid Clients	43	42
Family Medical/Pregnant Women	2	2
Children's Medical and SCHIP	41	40
New Adult	0	0
Persons with Disabilities	0	0
Other Coverage	0	0
Monthly Medical and MH Expenditures - All Funds	\$8,401	\$8,215
General Fund-Federal	\$4,475	\$4,409
General Fund-State and Other Sources	\$3,926	\$3,805

TOTAL

	January 2021	April 2021
Number of Employed Clients/Non-Clients	51	49
Number Employed 0-91 Days with Firm	2	1
Number Employed 92-365 Days with Firm	4	6
Number Employed 366+ Days with Firm	45	42
Associated Medicaid Clients	91	94
Family Medical/Pregnant Women	6	7
Children's Medical and SCHIP	64	65
New Adult	21	22
Persons with Disabilities	0	0
Other Coverage	0	0
Monthly Medical and MH Expenditures - All Funds	\$22,710	\$23,713
General Fund-Federal	\$15,649	\$16,369
General Fund-State and Other Sources	\$7,061	\$7,344

DATA SOURCES: This report is based on the analysis of Automated Client Eligibility System (ACES) employer name data linked to ProviderOne eligibility data. ACES employer name information does not permit the identification of separately owned franchises operating under the same business name. The employer name information used in this report is self-reported; it is not a required element of the application for public assistance and is not independently verified by DSHS.

515. CABELAS

Clients and non-clients with dependents with Washington Apple Health coverage, by type of coverage

Associated Washington Apple Health (Medicaid) clients and estimated medical and mental health expenditures PREPARED BY: DSHS Research and Data Analysis Division, October 2021

Employed Medicaid clients and their Medicaid-covered dependents

	January 2021	April 2021
Number of Employed Clients	33	32
Number Employed 0-91 Days with Firm	1	0
Number Employed 92-365 Days with Firm	6	6
Number Employed 366+ Days with Firm	26	26
Associated Medicaid Clients	68	65
Family Medical/Pregnant Women	4	6
Children's Medical and SCHIP	33	31
New Adult	30	27
Persons with Disabilities	1	1
Other Coverage	0	0
Monthly Medical and MH Expenditures - All Funds	\$20,469	\$19,745
General Fund-Federal	\$16,059	\$15,123
General Fund-State and Other Sources	\$4,410	\$4,622

Non-client individuals with dependents with Medicaid coverage

	January 2021	April 2021
Number of Employed Non-Clients	17	18
Number Employed 0-91 Days with Firm	0	0
Number Employed 92-365 Days with Firm	0	1
Number Employed 366+ Days with Firm	17	17
Associated Medicaid Clients	29	29
Family Medical/Pregnant Women	1	1
Children's Medical and SCHIP	27	27
New Adult	1	1
Persons with Disabilities	0	0
Other Coverage	0	0
Monthly Medical and MH Expenditures - All Funds	\$5,803	\$5,803
General Fund-Federal	\$3,202	\$3,202
General Fund-State and Other Sources	\$2,600	\$2,600

TOTAL

	January 2021	April 2021
Number of Employed Clients/Non-Clients	50	50
Number Employed 0-91 Days with Firm	1	0
Number Employed 92-365 Days with Firm	6	7
Number Employed 366+ Days with Firm	43	43
Associated Medicaid Clients	97	94
Family Medical/Pregnant Women	5	7
Children's Medical and SCHIP	60	58
New Adult	31	28
Persons with Disabilities	1	1
Other Coverage	0	0
Monthly Medical and MH Expenditures - All Funds	\$26,271	\$25,548
General Fund-Federal	\$19,261	\$18,325
General Fund-State and Other Sources	\$7,010	\$7,222

DATA SOURCES: This report is based on the analysis of Automated Client Eligibility System (ACES) employer name data linked to ProviderOne eligibility data. ACES employer name information does not permit the identification of separately owned franchises operating under the same business name. The employer name information used in this report is self-reported; it is not a required element of the application for public assistance and is not independently verified by DSHS.

515. G2 SECURE

Clients and non-clients with dependents with Washington Apple Health coverage, by type of coverage

Associated Washington Apple Health (Medicaid) clients and estimated medical and mental health expenditures PREPARED BY: DSHS Research and Data Analysis Division, October 2021

Employed Medicaid clients and their Medicaid-covered dependents

	January 2021	April 2021
Number of Employed Clients	36	34
Number Employed 0-91 Days with Firm	0	1
Number Employed 92-365 Days with Firm	6	5
Number Employed 366+ Days with Firm	30	28
Associated Medicaid Clients	107	104
Family Medical/Pregnant Women	3	2
Children's Medical and SCHIP	62	63
New Adult	40	38
Persons with Disabilities	1	1
Other Coverage	1	0
Monthly Medical and MH Expenditures - All Funds	\$29,737	\$28,365
General Fund-Federal	\$22,485	\$21,483
General Fund-State and Other Sources	\$7,253	\$6,882

Non-client individuals with dependents with Medicaid coverage

	January 2021	April 2021
Number of Employed Non-Clients	14	16
Number Employed 0-91 Days with Firm	0	0
Number Employed 92-365 Days with Firm	3	2
Number Employed 366+ Days with Firm	11	14
Associated Medicaid Clients	28	30
Family Medical/Pregnant Women	1	1
Children's Medical and SCHIP	25	27
New Adult	2	2
Persons with Disabilities	0	0
Other Coverage	0	0
Monthly Medical and MH Expenditures - All Funds	\$5,794	\$6,160
General Fund-Federal	\$3,224	\$3,462
General Fund-State and Other Sources	\$2,570	\$2,698

TOTAL

	January 2021	April 2021
Number of Employed Clients/Non-Clients	50	50
Number Employed 0-91 Days with Firm	0	1
Number Employed 92-365 Days with Firm	9	7
Number Employed 366+ Days with Firm	41	42
Associated Medicaid Clients	135	134
Family Medical/Pregnant Women	4	3
Children's Medical and SCHIP	87	90
New Adult	42	40
Persons with Disabilities	1	1
Other Coverage	1	0
Monthly Medical and MH Expenditures - All Funds	\$35,531	\$34,525
General Fund-Federal	\$25,709	\$24,945
General Fund-State and Other Sources	\$9,823	\$9,580

DATA SOURCES: This report is based on the analysis of Automated Client Eligibility System (ACES) employer name data linked to ProviderOne eligibility data. ACES employer name information does not permit the identification of separately owned franchises operating under the same business name. The employer name information used in this report is self-reported; it is not a required element of the application for public assistance and is not independently verified by DSHS.



515. PREMERA BLUE CROSS

Clients and non-clients with dependents with Washington Apple Health coverage, by type of coverage

Associated Washington Apple Health (Medicaid) clients and estimated medical and mental health expenditures PREPARED BY: DSHS Research and Data Analysis Division, October 2021

Employed Medicaid clients and their Medicaid-covered dependents

	January 2021	April 2021
Number of Employed Clients	22	26
Number Employed 0-91 Days with Firm	1	3
Number Employed 92-365 Days with Firm	4	1
Number Employed 366+ Days with Firm	17	22
Associated Medicaid Clients	58	82
Family Medical/Pregnant Women	11	14
Children's Medical and SCHIP	29	46
New Adult	18	22
Persons with Disabilities	0	0
Other Coverage	0	0
Monthly Medical and MH Expenditures - All Funds	\$17,169	\$23,170
General Fund-Federal	\$12,030	\$15,796
General Fund-State and Other Sources	\$5,139	\$7,374

Non-client individuals with dependents with Medicaid coverage

	January 2021	April 2021
Number of Employed Non-Clients	27	25
Number Employed 0-91 Days with Firm	0	0
Number Employed 92-365 Days with Firm	1	0
Number Employed 366+ Days with Firm	26	25
Associated Medicaid Clients	61	59
Family Medical/Pregnant Women	0	0
Children's Medical and SCHIP	59	57
New Adult	2	2
Persons with Disabilities	0	0
Other Coverage	0	0
Monthly Medical and MH Expenditures - All Funds	\$11,696	\$11,329
General Fund-Federal	\$6,313	\$6,102
General Fund-State and Other Sources	\$5,383	\$5,227

TOTAL

	January 2021	April 2021
Number of Employed Clients/Non-Clients	49	51
Number Employed 0-91 Days with Firm	1	3
Number Employed 92-365 Days with Firm	5	1
Number Employed 366+ Days with Firm	43	47
Associated Medicaid Clients	119	141
Family Medical/Pregnant Women	11	14
Children's Medical and SCHIP	88	103
New Adult	20	24
Persons with Disabilities	0	0
Other Coverage	0	0
Monthly Medical and MH Expenditures - All Funds	\$28,866	\$34,498
General Fund-Federal	\$18,343	\$21,898
General Fund-State and Other Sources	\$10,522	\$12,600

DATA SOURCES: This report is based on the analysis of Automated Client Eligibility System (ACES) employer name data linked to ProviderOne eligibility data. ACES employer name information does not permit the identification of separately owned franchises operating under the same business name. The employer name information used in this report is self-reported; it is not a required element of the application for public assistance and is not independently verified by DSHS.



519. CASCADE LIVING GROUP

Clients and non-clients with dependents with Washington Apple Health coverage, by type of coverage Associated Washington Apple Health (Medicaid) clients and estimated medical and mental health expenditures

PREPARED BY: DSHS Research and Data Analysis Division, October 2021

Employed Medicaid clients and their Medicaid-covered dependents

	January 2021	April 2021
Number of Employed Clients	29	30
Number Employed 0-91 Days with Firm	1	2
Number Employed 92-365 Days with Firm	5	5
Number Employed 366+ Days with Firm	23	23
Associated Medicaid Clients	51	51
Family Medical/Pregnant Women	3	4
Children's Medical and SCHIP	29	27
New Adult	18	19
Persons with Disabilities	1	1
Other Coverage	0	0
Monthly Medical and MH Expenditures - All Funds	\$14,529	\$14,979
General Fund-Federal	\$10,710	\$11,126
General Fund-State and Other Sources	\$3,819	\$3,853

Non-client individuals with dependents with Medicaid coverage

	January 2021	April 2021
Number of Employed Non-Clients	19	21
Number Employed 0-91 Days with Firm	0	0
Number Employed 92-365 Days with Firm	1	2
Number Employed 366+ Days with Firm	18	19
Associated Medicaid Clients	28	34
Family Medical/Pregnant Women	0	1
Children's Medical and SCHIP	28	32
New Adult	0	1
Persons with Disabilities	0	0
Other Coverage	0	0
Monthly Medical and MH Expenditures - All Funds	\$5,168	\$6,727
General Fund-Federal	\$2,694	\$3,665
General Fund-State and Other Sources	\$2,474	\$3,062

TOTAL

	January 2021	April 2021
Number of Employed Clients/Non-Clients	48	51
Number Employed 0-91 Days with Firm	1	2
Number Employed 92-365 Days with Firm	6	7
Number Employed 366+ Days with Firm	41	42
Associated Medicaid Clients	79	85
Family Medical/Pregnant Women	3	5
Children's Medical and SCHIP	57	59
New Adult	18	20
Persons with Disabilities	1	1
Other Coverage	0	0
Monthly Medical and MH Expenditures - All Funds	\$19,696	\$21,706
General Fund-Federal	\$13,403	\$14,791
General Fund-State and Other Sources	\$6,293	\$6,915

DATA SOURCES: This report is based on the analysis of Automated Client Eligibility System (ACES) employer name data linked to ProviderOne eligibility data. ACES employer name information does not permit the identification of separately owned franchises operating under the same business name. The employer name information used in this report is self-reported; it is not a required element of the application for public assistance and is not independently verified by DSHS.

519. FASTENAL

Clients and non-clients with dependents with Washington Apple Health coverage, by type of coverage

Associated Washington Apple Health (Medicaid) clients and estimated medical and mental health expenditures PREPARED BY: DSHS Research and Data Analysis Division, October 2021

Employed Medicaid clients and their Medicaid-covered dependents

	January 2021	April 2021
Number of Employed Clients	32	32
Number Employed 0-91 Days with Firm	0	1
Number Employed 92-365 Days with Firm	6	3
Number Employed 366+ Days with Firm	26	28
Associated Medicaid Clients	49	50
Family Medical/Pregnant Women	4	3
Children's Medical and SCHIP	16	17
New Adult	28	28
Persons with Disabilities	1	2
Other Coverage	0	0
Monthly Medical and MH Expenditures - All Funds	\$16,535	\$17,027
General Fund-Federal	\$13,627	\$13,873
General Fund-State and Other Sources	\$2,908	\$3,154

Non-client individuals with dependents with Medicaid coverage

	January 2021	April 2021
Number of Employed Non-Clients	18	17
Number Employed 0-91 Days with Firm	0	0
Number Employed 92-365 Days with Firm	0	0
Number Employed 366+ Days with Firm	18	17
Associated Medicaid Clients	35	33
Family Medical/Pregnant Women	0	0
Children's Medical and SCHIP	35	33
New Adult	0	0
Persons with Disabilities	0	0
Other Coverage	0	0
Monthly Medical and MH Expenditures - All Funds	\$6,448	\$6,079
General Fund-Federal	\$3,526	\$3,341
General Fund-State and Other Sources	\$2,922	\$2,737

TOTAL

	January 2021	April 2021
Number of Employed Clients/Non-Clients	50	49
Number Employed 0-91 Days with Firm	0	1
Number Employed 92-365 Days with Firm	6	3
Number Employed 366+ Days with Firm	44	45
Associated Medicaid Clients	84	83
Family Medical/Pregnant Women	4	3
Children's Medical and SCHIP	51	50
New Adult	28	28
Persons with Disabilities	1	2
Other Coverage	0	0
Monthly Medical and MH Expenditures - All Funds	\$22,983	\$23,105
General Fund-Federal	\$17,153	\$17,214
General Fund-State and Other Sources	\$5,830	\$5,891

DATA SOURCES: This report is based on the analysis of Automated Client Eligibility System (ACES) employer name data linked to ProviderOne eligibility data. ACES employer name information does not permit the identification of separately owned franchises operating under the same business name. The employer name information used in this report is self-reported; it is not a required element of the application for public assistance and is not independently verified by DSHS.

519. GREEN ACRE FARMS INC

Clients and non-clients with dependents with Washington Apple Health coverage, by type of coverage

Associated Washington Apple Health (Medicaid) clients and estimated medical and mental health expenditures PREPARED BY: DSHS Research and Data Analysis Division, October 2021

Employed Medicaid clients and their Medicaid-covered dependents

	January 2021	April 2021
Number of Employed Clients	13	14
Number Employed 0-91 Days with Firm	0	0
Number Employed 92-365 Days with Firm	0	1
Number Employed 366+ Days with Firm	13	13
Associated Medicaid Clients	29	30
Family Medical/Pregnant Women	1	1
Children's Medical and SCHIP	13	13
New Adult	15	16
Persons with Disabilities	0	0
Other Coverage	0	0
Monthly Medical and MH Expenditures - All Funds	\$8,715	\$9,114
General Fund-Federal	\$7,117	\$7,508
General Fund-State and Other Sources	\$1,598	\$1,606

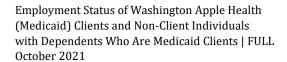
Non-client individuals with dependents with Medicaid coverage

	January 2021	April 2021
Number of Employed Non-Clients	34	38
Number Employed 0-91 Days with Firm	0	4
Number Employed 92-365 Days with Firm	2	1
Number Employed 366+ Days with Firm	32	33
Associated Medicaid Clients	64	75
Family Medical/Pregnant Women	2	2
Children's Medical and SCHIP	57	66
New Adult	5	7
Persons with Disabilities	0	0
Other Coverage	0	0
Monthly Medical and MH Expenditures - All Funds	\$13,266	\$15,683
General Fund-Federal	\$7,698	\$9,206
General Fund-State and Other Sources	\$5,568	\$6,477

TOTAL

	January 2021	April 2021
Number of Employed Clients/Non-Clients	47	52
Number Employed 0-91 Days with Firm	0	4
Number Employed 92-365 Days with Firm	2	2
Number Employed 366+ Days with Firm	45	46
Associated Medicaid Clients	93	105
Family Medical/Pregnant Women	3	3
Children's Medical and SCHIP	70	79
New Adult	20	23
Persons with Disabilities	0	0
Other Coverage	0	0
Monthly Medical and MH Expenditures - All Funds	\$21,980	\$24,797
General Fund-Federal	\$14,814	\$16,713
General Fund-State and Other Sources	\$7,166	\$8,083

DATA SOURCES: This report is based on the analysis of Automated Client Eligibility System (ACES) employer name data linked to ProviderOne eligibility data. ACES employer name information does not permit the identification of separately owned franchises operating under the same business name. The employer name information used in this report is self-reported; it is not a required element of the application for public assistance and is not independently verified by DSHS.



519. LYNDEN DOOR INC

Clients and non-clients with dependents with Washington Apple Health coverage, by type of coverage

Associated Washington Apple Health (Medicaid) clients and estimated medical and mental health expenditures PREPARED BY: DSHS Research and Data Analysis Division, October 2021

Employed Medicaid clients and their Medicaid-covered dependents

	January 2021	April 2021
Number of Employed Clients	14	16
Number Employed 0-91 Days with Firm	1	1
Number Employed 92-365 Days with Firm	2	3
Number Employed 366+ Days with Firm	11	12
Associated Medicaid Clients	49	54
Family Medical/Pregnant Women	1	6
Children's Medical and SCHIP	27	28
New Adult	20	19
Persons with Disabilities	1	1
Other Coverage	0	0
Monthly Medical and MH Expenditures - All Funds	\$14,115	\$16,006
General Fund-Federal	\$10,885	\$11,640
General Fund-State and Other Sources	\$3,229	\$4,366

Non-client individuals with dependents with Medicaid coverage

	January 2021	April 2021
Number of Employed Non-Clients	34	35
Number Employed 0-91 Days with Firm	0	0
Number Employed 92-365 Days with Firm	4	3
Number Employed 366+ Days with Firm	30	32
Associated Medicaid Clients	75	77
Family Medical/Pregnant Women	1	1
Children's Medical and SCHIP	71	73
New Adult	3	3
Persons with Disabilities	0	0
Other Coverage	0	0
Monthly Medical and MH Expenditures - All Funds	\$14,714	\$15,080
General Fund-Federal	\$8,315	\$8,553
General Fund-State and Other Sources	\$6,398	\$6,526

TOTAL

	January 2021	April 2021
Number of Employed Clients/Non-Clients	48	51
Number Employed 0-91 Days with Firm	1	1
Number Employed 92-365 Days with Firm	6	6
Number Employed 366+ Days with Firm	41	44
Associated Medicaid Clients	124	131
Family Medical/Pregnant Women	2	7
Children's Medical and SCHIP	98	101
New Adult	23	22
Persons with Disabilities	1	1
Other Coverage	0	0
Monthly Medical and MH Expenditures - All Funds	\$28,828	\$31,086
General Fund-Federal	\$19,201	\$20,193
General Fund-State and Other Sources	\$9,628	\$10,893

DATA SOURCES: This report is based on the analysis of Automated Client Eligibility System (ACES) employer name data linked to ProviderOne eligibility data. ACES employer name information does not permit the identification of separately owned franchises operating under the same business name. The employer name information used in this report is self-reported; it is not a required element of the application for public assistance and is not independently verified by DSHS.

519. TOTAL CARE

Clients and non-clients with dependents with Washington Apple Health coverage, by type of coverage

Associated Washington Apple Health (Medicaid) clients and estimated medical and mental health expenditures PREPARED BY: DSHS Research and Data Analysis Division, October 2021

Employed Medicaid clients and their Medicaid-covered dependents

	January 2021	April 2021
Number of Employed Clients	35	36
Number Employed 0-91 Days with Firm	0	1
Number Employed 92-365 Days with Firm	6	2
Number Employed 366+ Days with Firm	29	33
Associated Medicaid Clients	69	68
Family Medical/Pregnant Women	6	8
Children's Medical and SCHIP	34	33
New Adult	28	26
Persons with Disabilities	1	1
Other Coverage	0	0
Monthly Medical and MH Expenditures - All Funds	\$20,704	\$20,562
General Fund-Federal	\$15,711	\$15,285
General Fund-State and Other Sources	\$4,993	\$5,277

Non-client individuals with dependents with Medicaid coverage

	January 2021	April 2021
Number of Employed Non-Clients	16	12
Number Employed 0-91 Days with Firm	0	0
Number Employed 92-365 Days with Firm	1	0
Number Employed 366+ Days with Firm	15	12
Associated Medicaid Clients	26	18
Family Medical/Pregnant Women	0	0
Children's Medical and SCHIP	25	16
New Adult	1	2
Persons with Disabilities	0	0
Other Coverage	0	0
Monthly Medical and MH Expenditures - All Funds	\$5,008	\$3,745
General Fund-Federal	\$2,860	\$2,393
General Fund-State and Other Sources	\$2,148	\$1,353

TOTAL

	January 2021	April 2021
Number of Employed Clients/Non-Clients	51	48
Number Employed 0-91 Days with Firm	0	1
Number Employed 92-365 Days with Firm	7	2
Number Employed 366+ Days with Firm	44	45
Associated Medicaid Clients	95	86
Family Medical/Pregnant Women	6	8
Children's Medical and SCHIP	59	49
New Adult	29	28
Persons with Disabilities	1	1
Other Coverage	0	0
Monthly Medical and MH Expenditures - All Funds	\$25,712	\$24,307
General Fund-Federal	\$18,571	\$17,678
General Fund-State and Other Sources	\$7,141	\$6,630

DATA SOURCES: This report is based on the analysis of Automated Client Eligibility System (ACES) employer name data linked to ProviderOne eligibility data. ACES employer name information does not permit the identification of separately owned franchises operating under the same business name. The employer name information used in this report is self-reported; it is not a required element of the application for public assistance and is not independently verified by DSHS.

524. HARBORVIEW MEDICAL CENTER

Clients and non-clients with dependents with Washington Apple Health coverage, by type of coverage

Associated Washington Apple Health (Medicaid) clients and estimated medical and mental health expenditures PREPARED BY: DSHS Research and Data Analysis Division, October 2021

Employed Medicaid clients and their Medicaid-covered dependents

	January 2021	April 2021
Number of Employed Clients	23	25
Number Employed 0-91 Days with Firm	0	0
Number Employed 92-365 Days with Firm	4	2
Number Employed 366+ Days with Firm	19	23
Associated Medicaid Clients	79	88
Family Medical/Pregnant Women	11	11
Children's Medical and SCHIP	47	52
New Adult	21	25
Persons with Disabilities	0	0
Other Coverage	0	0
Monthly Medical and MH Expenditures - All Funds	\$21,692	\$24,212
General Fund-Federal	\$14,866	\$16,891
General Fund-State and Other Sources	\$6,827	\$7,321

Non-client individuals with dependents with Medicaid coverage

	January 2021	April 2021
Number of Employed Non-Clients	25	25
Number Employed 0-91 Days with Firm	0	0
Number Employed 92-365 Days with Firm	2	3
Number Employed 366+ Days with Firm	23	22
Associated Medicaid Clients	45	49
Family Medical/Pregnant Women	0	0
Children's Medical and SCHIP	42	45
New Adult	3	4
Persons with Disabilities	0	0
Other Coverage	0	0
Monthly Medical and MH Expenditures - All Funds	\$8,937	\$9,890
General Fund-Federal	\$5,372	\$6,040
General Fund-State and Other Sources	\$3,565	\$3,850

TOTAL

	January 2021	April 2021
Number of Employed Clients/Non-Clients	48	50
Number Employed 0-91 Days with Firm	0	0
Number Employed 92-365 Days with Firm	6	5
Number Employed 366+ Days with Firm	42	45
Associated Medicaid Clients	124	137
Family Medical/Pregnant Women	11	11
Children's Medical and SCHIP	89	97
New Adult	24	29
Persons with Disabilities	0	0
Other Coverage	0	0
Monthly Medical and MH Expenditures - All Funds	\$30,629	\$34,101
General Fund-Federal	\$20,238	\$22,931
General Fund-State and Other Sources	\$10,391	\$11,171

DATA SOURCES: This report is based on the analysis of Automated Client Eligibility System (ACES) employer name data linked to ProviderOne eligibility data. ACES employer name information does not permit the identification of separately owned franchises operating under the same business name. The employer name information used in this report is self-reported; it is not a required element of the application for public assistance and is not independently verified by DSHS.

524. IKEA

Clients and non-clients with dependents with Washington Apple Health coverage, by type of coverage

Associated Washington Apple Health (Medicaid) clients and estimated medical and mental health expenditures PREPARED BY: DSHS Research and Data Analysis Division, October 2021

Employed Medicaid clients and their Medicaid-covered dependents

	January 2021	April 2021
Number of Employed Clients	33	31
Number Employed 0-91 Days with Firm	1	0
Number Employed 92-365 Days with Firm	9	4
Number Employed 366+ Days with Firm	23	27
Associated Medicaid Clients	67	63
Family Medical/Pregnant Women	3	1
Children's Medical and SCHIP	33	30
New Adult	28	29
Persons with Disabilities	3	3
Other Coverage	0	0
Monthly Medical and MH Expenditures - All Funds	\$20,161	\$19,163
General Fund-Federal	\$15,440	\$15,132
General Fund-State and Other Sources	\$4,721	\$4,031

Non-client individuals with dependents with Medicaid coverage

	January 2021	April 2021
Number of Employed Non-Clients	16	18
Number Employed 0-91 Days with Firm	0	0
Number Employed 92-365 Days with Firm	2	3
Number Employed 366+ Days with Firm	14	15
Associated Medicaid Clients	33	37
Family Medical/Pregnant Women	0	0
Children's Medical and SCHIP	30	33
New Adult	3	4
Persons with Disabilities	0	0
Other Coverage	0	0
Monthly Medical and MH Expenditures - All Funds	\$6,739	\$7,692
General Fund-Federal	\$3,971	\$4,639
General Fund-State and Other Sources	\$2,768	\$3,053

TOTAL

	January 2021	April 2021
Number of Employed Clients/Non-Clients	49	49
Number Employed 0-91 Days with Firm	1	0
Number Employed 92-365 Days with Firm	11	7
Number Employed 366+ Days with Firm	37	42
Associated Medicaid Clients	100	100
Family Medical/Pregnant Women	3	1
Children's Medical and SCHIP	63	63
New Adult	31	33
Persons with Disabilities	3	3
Other Coverage	0	0
Monthly Medical and MH Expenditures - All Funds	\$26,900	\$26,855
General Fund-Federal	\$19,411	\$19,771
General Fund-State and Other Sources	\$7,489	\$7,084

DATA SOURCES: This report is based on the analysis of Automated Client Eligibility System (ACES) employer name data linked to ProviderOne eligibility data. ACES employer name information does not permit the identification of separately owned franchises operating under the same business name. The employer name information used in this report is self-reported; it is not a required element of the application for public assistance and is not independently verified by DSHS.

524. KELSO SCHOOL DISTRICT

Clients and non-clients with dependents with Washington Apple Health coverage, by type of coverage

Associated Washington Apple Health (Medicaid) clients and estimated medical and mental health expenditures PREPARED BY: DSHS Research and Data Analysis Division, October 2021

Employed Medicaid clients and their Medicaid-covered dependents

	January 2021	April 2021
Number of Employed Clients	29	30
Number Employed 0-91 Days with Firm	0	1
Number Employed 92-365 Days with Firm	1	2
Number Employed 366+ Days with Firm	28	27
Associated Medicaid Clients	65	73
Family Medical/Pregnant Women	4	5
Children's Medical and SCHIP	30	36
New Adult	31	32
Persons with Disabilities	0	0
Other Coverage	0	0
Monthly Medical and MH Expenditures - All Funds	\$19,590	\$21,519
General Fund-Federal	\$15,729	\$16,885
General Fund-State and Other Sources	\$3,862	\$4,635

Non-client individuals with dependents with Medicaid coverage

	January 2021	April 2021
Number of Employed Non-Clients	20	19
Number Employed 0-91 Days with Firm	0	0
Number Employed 92-365 Days with Firm	0	0
Number Employed 366+ Days with Firm	20	19
Associated Medicaid Clients	17	17
Family Medical/Pregnant Women	0	0
Children's Medical and SCHIP	15	15
New Adult	2	2
Persons with Disabilities	0	0
Other Coverage	0	0
Monthly Medical and MH Expenditures - All Funds	\$3,570	\$3,566
General Fund-Federal	\$2,168	\$2,221
General Fund-State and Other Sources	\$1,402	\$1,345

TOTAL

	January 2021	April 2021
Number of Employed Clients/Non-Clients	49	49
Number Employed 0-91 Days with Firm	0	1
Number Employed 92-365 Days with Firm	1	2
Number Employed 366+ Days with Firm	48	46
Associated Medicaid Clients	82	90
Family Medical/Pregnant Women	4	5
Children's Medical and SCHIP	45	51
New Adult	33	34
Persons with Disabilities	0	0
Other Coverage	0	0
Monthly Medical and MH Expenditures - All Funds	\$23,160	\$25,085
General Fund-Federal	\$17,897	\$19,105
General Fund-State and Other Sources	\$5,264	\$5,980

DATA SOURCES: This report is based on the analysis of Automated Client Eligibility System (ACES) employer name data linked to ProviderOne eligibility data. ACES employer name information does not permit the identification of separately owned franchises operating under the same business name. The employer name information used in this report is self-reported; it is not a required element of the application for public assistance and is not independently verified by DSHS.

524. METROPOLITAN MARKET

Clients and non-clients with dependents with Washington Apple Health coverage, by type of coverage Associated Washington Apple Health (Medicaid) clients and estimated medical and mental health expenditures PREPARED BY: DSHS Research and Data Analysis Division, October 2021

Employed Medicaid clients and their Medicaid-covered dependents

	January 2021	April 2021
Number of Employed Clients	34	35
Number Employed 0-91 Days with Firm	0	1
Number Employed 92-365 Days with Firm	7	7
Number Employed 366+ Days with Firm	27	27
Associated Medicaid Clients	51	57
Family Medical/Pregnant Women	7	6
Children's Medical and SCHIP	20	24
New Adult	18	21
Persons with Disabilities	6	6
Other Coverage	0	0
Monthly Medical and MH Expenditures - All Funds	\$17,637	\$19,152
General Fund-Federal	\$12,291	\$13,623
General Fund-State and Other Sources	\$5,346	\$5,529

Non-client individuals with dependents with Medicaid coverage

	January 2021	April 2021
Number of Employed Non-Clients	14	15
Number Employed 0-91 Days with Firm	0	0
Number Employed 92-365 Days with Firm	3	1
Number Employed 366+ Days with Firm	11	14
Associated Medicaid Clients	17	19
Family Medical/Pregnant Women	0	0
Children's Medical and SCHIP	16	18
New Adult	1	1
Persons with Disabilities	0	0
Other Coverage	0	0
Monthly Medical and MH Expenditures - All Funds	\$3,350	\$3,720
General Fund-Federal	\$1,949	\$2,134
General Fund-State and Other Sources	\$1,401	\$1,586

TOTAL

	January 2021	April 2021
Number of Employed Clients/Non-Clients	48	50
Number Employed 0-91 Days with Firm	0	1
Number Employed 92-365 Days with Firm	10	8
Number Employed 366+ Days with Firm	38	41
Associated Medicaid Clients	68	76
Family Medical/Pregnant Women	7	6
Children's Medical and SCHIP	36	42
New Adult	19	22
Persons with Disabilities	6	6
Other Coverage	0	0
Monthly Medical and MH Expenditures - All Funds	\$20,987	\$22,872
General Fund-Federal	\$14,240	\$15,756
General Fund-State and Other Sources	\$6,747	\$7,115

DATA SOURCES: This report is based on the analysis of Automated Client Eligibility System (ACES) employer name data linked to ProviderOne eligibility data. ACES employer name information does not permit the identification of separately owned franchises operating under the same business name. The employer name information used in this report is self-reported; it is not a required element of the application for public assistance and is not independently verified by DSHS.



524. NIKE

Clients and non-clients with dependents with Washington Apple Health coverage, by type of coverage

Associated Washington Apple Health (Medicaid) clients and estimated medical and mental health expenditures PREPARED BY: DSHS Research and Data Analysis Division, October 2021

Employed Medicaid clients and their Medicaid-covered dependents

	January 2021	April 2021
Number of Employed Clients	40	42
Number Employed 0-91 Days with Firm	1	1
Number Employed 92-365 Days with Firm	4	5
Number Employed 366+ Days with Firm	35	36
Associated Medicaid Clients	47	57
Family Medical/Pregnant Women	4	3
Children's Medical and SCHIP	12	19
New Adult	30	34
Persons with Disabilities	1	1
Other Coverage	0	0
Monthly Medical and MH Expenditures - All Funds	\$16,963	\$19,430
General Fund-Federal	\$14,224	\$16,223
General Fund-State and Other Sources	\$2,739	\$3,207

Non-client individuals with dependents with Medicaid coverage

	January 2021	April 2021
Number of Employed Non-Clients	8	8
Number Employed 0-91 Days with Firm	0	0
Number Employed 92-365 Days with Firm	0	0
Number Employed 366+ Days with Firm	8	8
Associated Medicaid Clients	13	13
Family Medical/Pregnant Women	0	0
Children's Medical and SCHIP	13	12
New Adult	0	1
Persons with Disabilities	0	0
Other Coverage	0	0
Monthly Medical and MH Expenditures - All Funds	\$2,403	\$2,617
General Fund-Federal	\$1,201	\$1,500
General Fund-State and Other Sources	\$1,201	\$1,117

TOTAL

	January 2021	April 2021
Number of Employed Clients/Non-Clients	48	50
Number Employed 0-91 Days with Firm	1	1
Number Employed 92-365 Days with Firm	4	5
Number Employed 366+ Days with Firm	43	44
Associated Medicaid Clients	60	70
Family Medical/Pregnant Women	4	3
Children's Medical and SCHIP	25	31
New Adult	30	35
Persons with Disabilities	1	1
Other Coverage	0	0
Monthly Medical and MH Expenditures - All Funds	\$19,365	\$22,047
General Fund-Federal	\$15,425	\$17,723
General Fund-State and Other Sources	\$3,941	\$4,324

DATA SOURCES: This report is based on the analysis of Automated Client Eligibility System (ACES) employer name data linked to ProviderOne eligibility data. ACES employer name information does not permit the identification of separately owned franchises operating under the same business name. The employer name information used in this report is self-reported; it is not a required element of the application for public assistance and is not independently verified by DSHS.

524. REMEDY

Clients and non-clients with dependents with Washington Apple Health coverage, by type of coverage

Associated Washington Apple Health (Medicaid) clients and estimated medical and mental health expenditures PREPARED BY: DSHS Research and Data Analysis Division, October 2021

Employed Medicaid clients and their Medicaid-covered dependents

	January 2021	April 2021
Number of Employed Clients	46	36
Number Employed 0-91 Days with Firm	0	4
Number Employed 92-365 Days with Firm	15	7
Number Employed 366+ Days with Firm	31	25
Associated Medicaid Clients	62	53
Family Medical/Pregnant Women	11	7
Children's Medical and SCHIP	18	17
New Adult	32	27
Persons with Disabilities	1	2
Other Coverage	0	0
Monthly Medical and MH Expenditures - All Funds	\$20,896	\$17,761
General Fund-Federal	\$16,573	\$14,048
General Fund-State and Other Sources	\$4,323	\$3,712

Non-client individuals with dependents with Medicaid coverage

	January 2021	April 2021
Number of Employed Non-Clients	8	8
Number Employed 0-91 Days with Firm	0	0
Number Employed 92-365 Days with Firm	1	2
Number Employed 366+ Days with Firm	7	6
Associated Medicaid Clients	14	14
Family Medical/Pregnant Women	0	0
Children's Medical and SCHIP	14	14
New Adult	0	0
Persons with Disabilities	0	0
Other Coverage	0	0
Monthly Medical and MH Expenditures - All Funds	\$2,584	\$2,584
General Fund-Federal	\$1,347	\$1,347
General Fund-State and Other Sources	\$1,237	\$1,237

TOTAL

	January 2021	April 2021
Number of Employed Clients/Non-Clients	54	44
Number Employed 0-91 Days with Firm	0	4
Number Employed 92-365 Days with Firm	16	9
Number Employed 366+ Days with Firm	38	31
Associated Medicaid Clients	76	67
Family Medical/Pregnant Women	11	7
Children's Medical and SCHIP	32	31
New Adult	32	27
Persons with Disabilities	1	2
Other Coverage	0	0
Monthly Medical and MH Expenditures - All Funds	\$23,479	\$20,345
General Fund-Federal	\$17,920	\$15,395
General Fund-State and Other Sources	\$5,560	\$4,949

DATA SOURCES: This report is based on the analysis of Automated Client Eligibility System (ACES) employer name data linked to ProviderOne eligibility data. ACES employer name information does not permit the identification of separately owned franchises operating under the same business name. The employer name information used in this report is self-reported; it is not a required element of the application for public assistance and is not independently verified by DSHS.

530. COUNTRY MERCANTILE

Clients and non-clients with dependents with Washington Apple Health coverage, by type of coverage

Associated Washington Apple Health (Medicaid) clients and estimated medical and mental health expenditures PREPARED BY: DSHS Research and Data Analysis Division, October 2021

Employed Medicaid clients and their Medicaid-covered dependents

	January 2021	April 2021
Number of Employed Clients	19	23
Number Employed 0-91 Days with Firm	0	0
Number Employed 92-365 Days with Firm	3	5
Number Employed 366+ Days with Firm	16	18
Associated Medicaid Clients	19	25
Family Medical/Pregnant Women	2	3
Children's Medical and SCHIP	7	10
New Adult	10	12
Persons with Disabilities	0	0
Other Coverage	0	0
Monthly Medical and MH Expenditures - All Funds	\$6,124	\$7,897
General Fund-Federal	\$4,976	\$6,245
General Fund-State and Other Sources	\$1,148	\$1,651

Non-client individuals with dependents with Medicaid coverage

	January 2021	April 2021
Number of Employed Non-Clients	28	27
Number Employed 0-91 Days with Firm	0	0
Number Employed 92-365 Days with Firm	1	1
Number Employed 366+ Days with Firm	27	26
Associated Medicaid Clients	52	51
Family Medical/Pregnant Women	0	0
Children's Medical and SCHIP	49	47
New Adult	3	4
Persons with Disabilities	0	0
Other Coverage	0	0
Monthly Medical and MH Expenditures - All Funds	\$10,238	\$10,267
General Fund-Federal	\$5,913	\$6,119
General Fund-State and Other Sources	\$4,325	\$4,148

TOTAL

	January 2021	April 2021
Number of Employed Clients/Non-Clients	47	50
Number Employed 0-91 Days with Firm	0	0
Number Employed 92-365 Days with Firm	4	6
Number Employed 366+ Days with Firm	43	44
Associated Medicaid Clients	71	76
Family Medical/Pregnant Women	2	3
Children's Medical and SCHIP	56	57
New Adult	13	16
Persons with Disabilities	0	0
Other Coverage	0	0
Monthly Medical and MH Expenditures - All Funds	\$16,361	\$18,163
General Fund-Federal	\$10,888	\$12,364
General Fund-State and Other Sources	\$5,473	\$5,800

DATA SOURCES: This report is based on the analysis of Automated Client Eligibility System (ACES) employer name data linked to ProviderOne eligibility data. ACES employer name information does not permit the identification of separately owned franchises operating under the same business name. The employer name information used in this report is self-reported; it is not a required element of the application for public assistance and is not independently verified by DSHS.

530. JACKSONS FOOD STORES

Clients and non-clients with dependents with Washington Apple Health coverage, by type of coverage Associated Washington Apple Health (Medicaid) clients and estimated medical and mental health expenditures

PREPARED BY: DSHS Research and Data Analysis Division, October 2021

Employed Medicaid	clients and their	Medicaid-covered	dependents
Lilipioyeu Medicalu	Chenia and then	Wieulcalu-covereu	dependents

	January 2021	April 2021
Number of Employed Clients	33	29
Number Employed 0-91 Days with Firm	2	1
Number Employed 92-365 Days with Firm	10	5
Number Employed 366+ Days with Firm	21	23
Associated Medicaid Clients	62	54
Family Medical/Pregnant Women	7	7
Children's Medical and SCHIP	23	19
New Adult	29	25
Persons with Disabilities	3	3
Other Coverage	0	0
Monthly Medical and MH Expenditures - All Funds	\$20,395	\$18,061
General Fund-Federal	\$15,748	\$13,816
General Fund-State and Other Sources	\$4,647	\$4,245

Non-client individuals with dependents with Medicaid coverage

	January 2021	April 2021
Number of Employed Non-Clients	19	16
Number Employed 0-91 Days with Firm	0	0
Number Employed 92-365 Days with Firm	1	1
Number Employed 366+ Days with Firm	18	15
Associated Medicaid Clients	29	26
Family Medical/Pregnant Women	0	0
Children's Medical and SCHIP	29	26
New Adult	0	0
Persons with Disabilities	0	0
Other Coverage	0	0
Monthly Medical and MH Expenditures - All Funds	\$5,349	\$4,794
General Fund-Federal	\$2,839	\$2,562
General Fund-State and Other Sources	\$2,510	\$2,232

TOTAL

	January 2021	April 2021
Number of Employed Clients/Non-Clients	52	45
Number Employed 0-91 Days with Firm	2	1
Number Employed 92-365 Days with Firm	11	6
Number Employed 366+ Days with Firm	39	38
Associated Medicaid Clients	91	80
Family Medical/Pregnant Women	7	7
Children's Medical and SCHIP	52	45
New Adult	29	25
Persons with Disabilities	3	3
Other Coverage	0	0
Monthly Medical and MH Expenditures - All Funds	\$25,744	\$22,855
General Fund-Federal	\$18,587	\$16,377
General Fund-State and Other Sources	\$7,157	\$6,478

DATA SOURCES: This report is based on the analysis of Automated Client Eligibility System (ACES) employer name data linked to ProviderOne eligibility data. ACES employer name information does not permit the identification of separately owned franchises operating under the same business name. The employer name information used in this report is self-reported; it is not a required element of the application for public assistance and is not independently verified by DSHS.

530. SKAGIT REGIONAL HEALTH

Clients and non-clients with dependents with Washington Apple Health coverage, by type of coverage

Associated Washington Apple Health (Medicaid) clients and estimated medical and mental health expenditures PREPARED BY: DSHS Research and Data Analysis Division, October 2021

Employed Medicaid clients and their Medicaid-covered dependents

	January 2021	April 2021
Number of Employed Clients	25	29
Number Employed 0-91 Days with Firm	6	2
Number Employed 92-365 Days with Firm	3	9
Number Employed 366+ Days with Firm	16	18
Associated Medicaid Clients	66	87
Family Medical/Pregnant Women	7	10
Children's Medical and SCHIP	42	57
New Adult	17	20
Persons with Disabilities	0	0
Other Coverage	0	0
Monthly Medical and MH Expenditures - All Funds	\$17,489	\$22,721
General Fund-Federal	\$11,998	\$15,188
General Fund-State and Other Sources	\$5,491	\$7,532

Non-client individuals with dependents with Medicaid coverage

	January 2021	April 2021
Number of Employed Non-Clients	21	22
Number Employed 0-91 Days with Firm	0	0
Number Employed 92-365 Days with Firm	2	2
Number Employed 366+ Days with Firm	19	20
Associated Medicaid Clients	50	47
Family Medical/Pregnant Women	0	0
Children's Medical and SCHIP	47	44
New Adult	3	3
Persons with Disabilities	0	0
Other Coverage	0	0
Monthly Medical and MH Expenditures - All Funds	\$9,866	\$9,319
General Fund-Federal	\$5,754	\$5,371
General Fund-State and Other Sources	\$4,112	\$3,948

TOTAL

	January 2021	April 2021
Number of Employed Clients/Non-Clients	46	51
Number Employed 0-91 Days with Firm	6	2
Number Employed 92-365 Days with Firm	5	11
Number Employed 366+ Days with Firm	35	38
Associated Medicaid Clients	116	134
Family Medical/Pregnant Women	7	10
Children's Medical and SCHIP	89	101
New Adult	20	23
Persons with Disabilities	0	0
Other Coverage	0	0
Monthly Medical and MH Expenditures - All Funds	\$27,355	\$32,040
General Fund-Federal	\$17,753	\$20,559
General Fund-State and Other Sources	\$9,602	\$11,480

DATA SOURCES: This report is based on the analysis of Automated Client Eligibility System (ACES) employer name data linked to ProviderOne eligibility data. ACES employer name information does not permit the identification of separately owned franchises operating under the same business name. The employer name information used in this report is self-reported; it is not a required element of the application for public assistance and is not independently verified by DSHS.

530. YUSEN LOGISTICS

Clients and non-clients with dependents with Washington Apple Health coverage, by type of coverage

Associated Washington Apple Health (Medicaid) clients and estimated medical and mental health expenditures PREPARED BY: DSHS Research and Data Analysis Division, October 2021

Employed Medicaid clients and their Medicaid-covered dependents

	January 2021	April 2021
Number of Employed Clients	29	28
Number Employed 0-91 Days with Firm	2	0
Number Employed 92-365 Days with Firm	10	10
Number Employed 366+ Days with Firm	17	18
Associated Medicaid Clients	77	75
Family Medical/Pregnant Women	5	7
Children's Medical and SCHIP	48	45
New Adult	22	22
Persons with Disabilities	2	1
Other Coverage	0	0
Monthly Medical and MH Expenditures - All Funds	\$21,206	\$20,765
General Fund-Federal	\$14,814	\$14,594
General Fund-State and Other Sources	\$6,392	\$6,172

Non-client individuals with dependents with Medicaid coverage

	January 2021	April 2021
Number of Employed Non-Clients	20	20
Number Employed 0-91 Days with Firm	0	0
Number Employed 92-365 Days with Firm	3	3
Number Employed 366+ Days with Firm	17	17
Associated Medicaid Clients	41	40
Family Medical/Pregnant Women	0	0
Children's Medical and SCHIP	39	38
New Adult	2	2
Persons with Disabilities	0	0
Other Coverage	0	0
Monthly Medical and MH Expenditures - All Funds	\$8,000	\$7,815
General Fund-Federal	\$4,465	\$4,373
General Fund-State and Other Sources	\$3,535	\$3,442

TOTAL

	January 2021	April 2021
Number of Employed Clients/Non-Clients	49	48
Number Employed 0-91 Days with Firm	2	0
Number Employed 92-365 Days with Firm	13	13
Number Employed 366+ Days with Firm	34	35
Associated Medicaid Clients	118	115
Family Medical/Pregnant Women	5	7
Children's Medical and SCHIP	87	83
New Adult	24	24
Persons with Disabilities	2	1
Other Coverage	0	0
Monthly Medical and MH Expenditures - All Funds	\$29,206	\$28,580
General Fund-Federal	\$19,279	\$18,966
General Fund-State and Other Sources	\$9,927	\$9,614

DATA SOURCES: This report is based on the analysis of Automated Client Eligibility System (ACES) employer name data linked to ProviderOne eligibility data. ACES employer name information does not permit the identification of separately owned franchises operating under the same business name. The employer name information used in this report is self-reported; it is not a required element of the application for public assistance and is not independently verified by DSHS.

534. SWIFT TRANSPORTATION

Clients and non-clients with dependents with Washington Apple Health coverage, by type of coverage

Associated Washington Apple Health (Medicaid) clients and estimated medical and mental health expenditures PREPARED BY: DSHS Research and Data Analysis Division, October 2021

Employed Medicaid clients and their Medicaid-covered dependents

	January 2021	April 2021
Number of Employed Clients	20	27
Number Employed 0-91 Days with Firm	0	3
Number Employed 92-365 Days with Firm	2	3
Number Employed 366+ Days with Firm	18	21
Associated Medicaid Clients	52	78
Family Medical/Pregnant Women	3	11
Children's Medical and SCHIP	24	38
New Adult	25	29
Persons with Disabilities	0	0
Other Coverage	0	0
Monthly Medical and MH Expenditures - All Funds	\$15,668	\$23,219
General Fund-Federal	\$12,619	\$17,160
General Fund-State and Other Sources	\$3,049	\$6,059

Non-client individuals with dependents with Medicaid coverage

	January 2021	April 2021
Number of Employed Non-Clients	25	24
Number Employed 0-91 Days with Firm	0	1
Number Employed 92-365 Days with Firm	3	1
Number Employed 366+ Days with Firm	22	22
Associated Medicaid Clients	67	64
Family Medical/Pregnant Women	1	1
Children's Medical and SCHIP	63	59
New Adult	3	4
Persons with Disabilities	0	0
Other Coverage	0	0
Monthly Medical and MH Expenditures - All Funds	\$13,103	\$12,806
General Fund-Federal	\$7,288	\$7,414
General Fund-State and Other Sources	\$5,816	\$5,392

TOTAL

	January 2021	April 2021
Number of Employed Clients/Non-Clients	45	51
Number Employed 0-91 Days with Firm	0	4
Number Employed 92-365 Days with Firm	5	4
Number Employed 366+ Days with Firm	40	43
Associated Medicaid Clients	119	142
Family Medical/Pregnant Women	4	12
Children's Medical and SCHIP	87	97
New Adult	28	33
Persons with Disabilities	0	0
Other Coverage	0	0
Monthly Medical and MH Expenditures - All Funds	\$28,771	\$36,025
General Fund-Federal	\$19,907	\$24,574
General Fund-State and Other Sources	\$8,865	\$11,451

DATA SOURCES: This report is based on the analysis of Automated Client Eligibility System (ACES) employer name data linked to ProviderOne eligibility data. ACES employer name information does not permit the identification of separately owned franchises operating under the same business name. The employer name information used in this report is self-reported; it is not a required element of the application for public assistance and is not independently verified by DSHS.

535. BIOLIFE PLASMA SERVICES

Clients and non-clients with dependents with Washington Apple Health coverage, by type of coverage

Associated Washington Apple Health (Medicaid) clients and estimated medical and mental health expenditures PREPARED BY: DSHS Research and Data Analysis Division, October 2021

Employed Medicaid clients and their Medicaid-covered dependents

	January 2021	April 2021
Number of Employed Clients	43	38
Number Employed 0-91 Days with Firm	0	1
Number Employed 92-365 Days with Firm	5	2
Number Employed 366+ Days with Firm	38	35
Associated Medicaid Clients	71	58
Family Medical/Pregnant Women	8	7
Children's Medical and SCHIP	27	19
New Adult	35	31
Persons with Disabilities	1	1
Other Coverage	0	0
Monthly Medical and MH Expenditures - All Funds	\$23,044	\$19,549
General Fund-Federal	\$18,221	\$15,708
General Fund-State and Other Sources	\$4,823	\$3,841

Non-client individuals with dependents with Medicaid coverage

	January 2021	April 2021
Number of Employed Non-Clients	7	7
Number Employed 0-91 Days with Firm	0	0
Number Employed 92-365 Days with Firm	0	0
Number Employed 366+ Days with Firm	7	7
Associated Medicaid Clients	14	14
Family Medical/Pregnant Women	0	0
Children's Medical and SCHIP	12	12
New Adult	2	2
Persons with Disabilities	0	0
Other Coverage	0	0
Monthly Medical and MH Expenditures - All Funds	\$3,014	\$3,014
General Fund-Federal	\$1,917	\$1,917
General Fund-State and Other Sources	\$1,096	\$1,096

TOTAL

	January 2021	April 2021
Number of Employed Clients/Non-Clients	50	45
Number Employed 0-91 Days with Firm	0	1
Number Employed 92-365 Days with Firm	5	2
Number Employed 366+ Days with Firm	45	42
Associated Medicaid Clients	85	72
Family Medical/Pregnant Women	8	7
Children's Medical and SCHIP	39	31
New Adult	37	33
Persons with Disabilities	1	1
Other Coverage	0	0
Monthly Medical and MH Expenditures - All Funds	\$26,057	\$22,562
General Fund-Federal	\$20,138	\$17,625
General Fund-State and Other Sources	\$5,919	\$4,937

DATA SOURCES: This report is based on the analysis of Automated Client Eligibility System (ACES) employer name data linked to ProviderOne eligibility data. ACES employer name information does not permit the identification of separately owned franchises operating under the same business name. The employer name information used in this report is self-reported; it is not a required element of the application for public assistance and is not independently verified by DSHS.

535. MAD ANTHONY'S INC

Clients and non-clients with dependents with Washington Apple Health coverage, by type of coverage

Associated Washington Apple Health (Medicaid) clients and estimated medical and mental health expenditures PREPARED BY: DSHS Research and Data Analysis Division, October 2021

Employed Medicaid clients and their Medicaid-covered dependents

	January 2021	April 2021
Number of Employed Clients	24	26
Number Employed 0-91 Days with Firm	0	1
Number Employed 92-365 Days with Firm	2	1
Number Employed 366+ Days with Firm	22	24
Associated Medicaid Clients	41	45
Family Medical/Pregnant Women	3	3
Children's Medical and SCHIP	14	15
New Adult	22	24
Persons with Disabilities	2	2
Other Coverage	0	1
Monthly Medical and MH Expenditures - All Funds	\$14,078	\$15,401
General Fund-Federal	\$11,277	\$12,226
General Fund-State and Other Sources	\$2,801	\$3,174

Non-client individuals with dependents with Medicaid coverage

	January 2021	April 2021
Number of Employed Non-Clients	22	23
Number Employed 0-91 Days with Firm	0	1
Number Employed 92-365 Days with Firm	2	2
Number Employed 366+ Days with Firm	20	20
Associated Medicaid Clients	28	30
Family Medical/Pregnant Women	0	0
Children's Medical and SCHIP	26	28
New Adult	2	2
Persons with Disabilities	0	0
Other Coverage	0	0
Monthly Medical and MH Expenditures - All Funds	\$5,590	\$5,960
General Fund-Federal	\$3,370	\$3,555
General Fund-State and Other Sources	\$2,220	\$2,405

TOTAL

	January 2021	April 2021
Number of Employed Clients/Non-Clients	46	49
Number Employed 0-91 Days with Firm	0	2
Number Employed 92-365 Days with Firm	4	3
Number Employed 366+ Days with Firm	42	44
Associated Medicaid Clients	69	75
Family Medical/Pregnant Women	3	3
Children's Medical and SCHIP	40	43
New Adult	24	26
Persons with Disabilities	2	2
Other Coverage	0	1
Monthly Medical and MH Expenditures - All Funds	\$19,668	\$21,360
General Fund-Federal	\$14,647	\$15,781
General Fund-State and Other Sources	\$5,021	\$5,579

DATA SOURCES: This report is based on the analysis of Automated Client Eligibility System (ACES) employer name data linked to ProviderOne eligibility data. ACES employer name information does not permit the identification of separately owned franchises operating under the same business name. The employer name information used in this report is self-reported; it is not a required element of the application for public assistance and is not independently verified by DSHS.

535. PRIDE PACKING

Clients and non-clients with dependents with Washington Apple Health coverage, by type of coverage

Associated Washington Apple Health (Medicaid) clients and estimated medical and mental health expenditures PREPARED BY: DSHS Research and Data Analysis Division, October 2021

Employed Medicaid clients and their Medicaid-covered dependents

	January 2021	April 2021
Number of Employed Clients	11	12
Number Employed 0-91 Days with Firm	0	0
Number Employed 92-365 Days with Firm	1	0
Number Employed 366+ Days with Firm	10	12
Associated Medicaid Clients	20	21
Family Medical/Pregnant Women	4	4
Children's Medical and SCHIP	6	6
New Adult	10	11
Persons with Disabilities	0	0
Other Coverage	0	0
Monthly Medical and MH Expenditures - All Funds	\$6,781	\$7,180
General Fund-Federal	\$5,304	\$5,695
General Fund-State and Other Sources	\$1,476	\$1,484

Non-client individuals with dependents with Medicaid coverage

	January 2021	April 2021
Number of Employed Non-Clients	37	35
Number Employed 0-91 Days with Firm	0	0
Number Employed 92-365 Days with Firm	0	0
Number Employed 366+ Days with Firm	37	35
Associated Medicaid Clients	60	59
Family Medical/Pregnant Women	1	1
Children's Medical and SCHIP	56	55
New Adult	3	3
Persons with Disabilities	0	0
Other Coverage	0	0
Monthly Medical and MH Expenditures - All Funds	\$11,774	\$11,589
General Fund-Federal	\$6,430	\$6,337
General Fund-State and Other Sources	\$5,344	\$5,252

TOTAL

	January 2021	April 2021
Number of Employed Clients/Non-Clients	48	47
Number Employed 0-91 Days with Firm	0	0
Number Employed 92-365 Days with Firm	1	0
Number Employed 366+ Days with Firm	47	47
Associated Medicaid Clients	80	80
Family Medical/Pregnant Women	5	5
Children's Medical and SCHIP	62	61
New Adult	13	14
Persons with Disabilities	0	0
Other Coverage	0	0
Monthly Medical and MH Expenditures - All Funds	\$18,555	\$18,768
General Fund-Federal	\$11,734	\$12,033
General Fund-State and Other Sources	\$6,820	\$6,736

DATA SOURCES: This report is based on the analysis of Automated Client Eligibility System (ACES) employer name data linked to ProviderOne eligibility data. ACES employer name information does not permit the identification of separately owned franchises operating under the same business name. The employer name information used in this report is self-reported; it is not a required element of the application for public assistance and is not independently verified by DSHS.

538. BRIGHTON ENTERPRISES

Clients and non-clients with dependents with Washington Apple Health coverage, by type of coverage Associated Washington Apple Health (Medicaid) clients and estimated medical and mental health expenditures

PREPARED BY: DSHS Research and Data Analysis Division, October 2021

	January 2021	April 2021
Number of Employed Clients	34	33
Number Employed 0-91 Days with Firm	0	0
Number Employed 92-365 Days with Firm	0	0
Number Employed 366+ Days with Firm	34	33
Associated Medicaid Clients	73	78
Family Medical/Pregnant Women	10	12
Children's Medical and SCHIP	38	43
New Adult	23	21
Persons with Disabilities	2	2
Other Coverage	0	0
Monthly Medical and MH Expenditures - All Funds	\$21,310	\$22,279
General Fund-Federal	\$15,057	\$15,159
General Fund-State and Other Sources	\$6,253	\$7,120

Non-client individuals with dependents with Medicaid coverage

	January 2021	April 2021
Number of Employed Non-Clients	13	14
Number Employed 0-91 Days with Firm	0	0
Number Employed 92-365 Days with Firm	0	0
Number Employed 366+ Days with Firm	13	14
Associated Medicaid Clients	14	16
Family Medical/Pregnant Women	0	0
Children's Medical and SCHIP	14	15
New Adult	0	0
Persons with Disabilities	0	0
Other Coverage	0	1
Monthly Medical and MH Expenditures - All Funds	\$2,587	\$3,111
General Fund-Federal	\$1,294	\$1,488
General Fund-State and Other Sources	\$1,294	\$1,623

TOTAL

	January 2021	April 2021
Number of Employed Clients/Non-Clients	47	47
Number Employed 0-91 Days with Firm	0	0
Number Employed 92-365 Days with Firm	0	0
Number Employed 366+ Days with Firm	47	47
Associated Medicaid Clients	87	94
Family Medical/Pregnant Women	10	12
Children's Medical and SCHIP	52	58
New Adult	23	21
Persons with Disabilities	2	2
Other Coverage	0	1
Monthly Medical and MH Expenditures - All Funds	\$23,898	\$25,390
General Fund-Federal	\$16,351	\$16,647
General Fund-State and Other Sources	\$7,547	\$8,743

DATA SOURCES: This report is based on the analysis of Automated Client Eligibility System (ACES) employer name data linked to ProviderOne eligibility data. ACES employer name information does not permit the identification of separately owned franchises operating under the same business name. The employer name information used in this report is self-reported; it is not a required element of the application for public assistance and is not independently verified by DSHS.

538. SECURITY INDUSTRY SPECIALISTS INC

Clients and non-clients with dependents with Washington Apple Health coverage, by type of coverage Associated Washington Apple Health (Medicaid) clients and estimated medical and mental health expenditures PREPARED BY: DSHS Research and Data Analysis Division, October 2021

Employed Medicaid clients and their Medicaid-covered dependents


	January 2021	April 2021
Number of Employed Clients	33	34
Number Employed 0-91 Days with Firm	2	1
Number Employed 92-365 Days with Firm	2	3
Number Employed 366+ Days with Firm	29	30
Associated Medicaid Clients	47	51
Family Medical/Pregnant Women	3	4
Children's Medical and SCHIP	13	16
New Adult	30	30
Persons with Disabilities	1	1
Other Coverage	0	0
Monthly Medical and MH Expenditures - All Funds	\$16,357	\$17,332
General Fund-Federal	\$13,921	\$14,408
General Fund-State and Other Sources	\$2,436	\$2,924

Non-client individuals with dependents with Medicaid coverage

	January 2021	April 2021
Number of Employed Non-Clients	14	13
Number Employed 0-91 Days with Firm	0	0
Number Employed 92-365 Days with Firm	0	0
Number Employed 366+ Days with Firm	14	13
Associated Medicaid Clients	24	23
Family Medical/Pregnant Women	0	0
Children's Medical and SCHIP	23	22
New Adult	1	1
Persons with Disabilities	0	0
Other Coverage	0	0
Monthly Medical and MH Expenditures - All Funds	\$4,640	\$4,457
General Fund-Federal	\$2,649	\$2,530
General Fund-State and Other Sources	\$1,992	\$1,928

TOTAL

	January 2021	April 2021
Number of Employed Clients/Non-Clients	47	47
Number Employed 0-91 Days with Firm	2	1
Number Employed 92-365 Days with Firm	2	3
Number Employed 366+ Days with Firm	43	43
Associated Medicaid Clients	71	74
Family Medical/Pregnant Women	3	4
Children's Medical and SCHIP	36	38
New Adult	31	31
Persons with Disabilities	1	1
Other Coverage	0	0
Monthly Medical and MH Expenditures - All Funds	\$20,997	\$21,790
General Fund-Federal	\$16,569	\$16,938
General Fund-State and Other Sources	\$4,428	\$4,852



538. SUNRISE SENIOR LIVING

Clients and non-clients with dependents with Washington Apple Health coverage, by type of coverage Associated Washington Apple Health (Medicaid) clients and estimated medical and mental health expenditures PREPARED BY: DSHS Research and Data Analysis Division, October 2021

Employed Medicaid clients and their Medicaid-covered dependents

	January 2021	April 2021
Number of Employed Clients	26	30
Number Employed 0-91 Days with Firm	0	1
Number Employed 92-365 Days with Firm	5	5
Number Employed 366+ Days with Firm	21	24
Associated Medicaid Clients	62	64
Family Medical/Pregnant Women	4	4
Children's Medical and SCHIP	35	35
New Adult	22	24
Persons with Disabilities	0	0
Other Coverage	1	1
Monthly Medical and MH Expenditures - All Funds	\$17,224	\$18,026
General Fund-Federal	\$12,818	\$13,546
General Fund-State and Other Sources	\$4,407	\$4,480

Non-client individuals with dependents with Medicaid coverage

	January 2021	April 2021
Number of Employed Non-Clients	18	20
Number Employed 0-91 Days with Firm	0	0
Number Employed 92-365 Days with Firm	1	0
Number Employed 366+ Days with Firm	17	20
Associated Medicaid Clients	38	40
Family Medical/Pregnant Women	1	1
Children's Medical and SCHIP	35	37
New Adult	2	2
Persons with Disabilities	0	0
Other Coverage	0	0
Monthly Medical and MH Expenditures - All Funds	\$7,661	\$8,038
General Fund-Federal	\$4,598	\$4,676
General Fund-State and Other Sources	\$3,064	\$3,362

TOTAL

	January 2021	April 2021
Number of Employed Clients/Non-Clients	44	50
Number Employed 0-91 Days with Firm	0	1
Number Employed 92-365 Days with Firm	6	5
Number Employed 366+ Days with Firm	38	44
Associated Medicaid Clients	100	104
Family Medical/Pregnant Women	5	5
Children's Medical and SCHIP	70	72
New Adult	24	26
Persons with Disabilities	0	0
Other Coverage	1	1
Monthly Medical and MH Expenditures - All Funds	\$24,886	\$26,064
General Fund-Federal	\$17,415	\$18,223
General Fund-State and Other Sources	\$7,471	\$7,842

DATA SOURCES: This report is based on the analysis of Automated Client Eligibility System (ACES) employer name data linked to ProviderOne eligibility data. ACES employer name information does not permit the identification of separately owned franchises operating under the same business name. The employer name information used in this report is self-reported; it is not a required element of the application for public assistance and is not independently verified by DSHS.

538. TRI-CITIES COMMUNITY HEALTH

Clients and non-clients with dependents with Washington Apple Health coverage, by type of coverage

Associated Washington Apple Health (Medicaid) clients and estimated medical and mental health expenditures PREPARED BY: DSHS Research and Data Analysis Division, October 2021

Employed Medicaid clients and their Medicaid-covered dependents

	January 2021	April 2021
Number of Employed Clients	20	27
Number Employed 0-91 Days with Firm	0	3
Number Employed 92-365 Days with Firm	5	3
Number Employed 366+ Days with Firm	15	21
Associated Medicaid Clients	63	82
Family Medical/Pregnant Women	6	7
Children's Medical and SCHIP	42	55
New Adult	15	20
Persons with Disabilities	0	0
Other Coverage	0	0
Monthly Medical and MH Expenditures - All Funds	\$16,270	\$21,088
General Fund-Federal	\$11,006	\$14,372
General Fund-State and Other Sources	\$5,264	\$6,716

Non-client individuals with dependents with Medicaid coverage

	January 2021	April 2021
Number of Employed Non-Clients	23	24
Number Employed 0-91 Days with Firm	1	0
Number Employed 92-365 Days with Firm	2	1
Number Employed 366+ Days with Firm	20	23
Associated Medicaid Clients	50	51
Family Medical/Pregnant Women	0	0
Children's Medical and SCHIP	50	51
New Adult	0	0
Persons with Disabilities	0	0
Other Coverage	0	0
Monthly Medical and MH Expenditures - All Funds	\$9,235	\$9,420
General Fund-Federal	\$4,700	\$4,792
General Fund-State and Other Sources	\$4,535	\$4,628

TOTAL

	January 2021	April 2021
Number of Employed Clients/Non-Clients	43	51
Number Employed 0-91 Days with Firm	1	3
Number Employed 92-365 Days with Firm	7	4
Number Employed 366+ Days with Firm	35	44
Associated Medicaid Clients	113	133
Family Medical/Pregnant Women	6	7
Children's Medical and SCHIP	92	106
New Adult	15	20
Persons with Disabilities	0	0
Other Coverage	0	0
Monthly Medical and MH Expenditures - All Funds	\$25,506	\$30,508
General Fund-Federal	\$15,706	\$19,164
General Fund-State and Other Sources	\$9,799	\$11,344

DATA SOURCES: This report is based on the analysis of Automated Client Eligibility System (ACES) employer name data linked to ProviderOne eligibility data. ACES employer name information does not permit the identification of separately owned franchises operating under the same business name. The employer name information used in this report is self-reported; it is not a required element of the application for public assistance and is not independently verified by DSHS.

538. US DEPT OF VETERANS AFFAIRS

Clients and non-clients with dependents with Washington Apple Health coverage, by type of coverage

Associated Washington Apple Health (Medicaid) clients and estimated medical and mental health expenditures PREPARED BY: DSHS Research and Data Analysis Division, October 2021

Employed Medicaid clients and their Medicaid-covered dependents


	January 2021	April 2021
Number of Employed Clients	29	35
Number Employed 0-91 Days with Firm	2	0
Number Employed 92-365 Days with Firm	8	12
Number Employed 366+ Days with Firm	19	23
Associated Medicaid Clients	83	101
Family Medical/Pregnant Women	13	16
Children's Medical and SCHIP	43	52
New Adult	25	32
Persons with Disabilities	2	1
Other Coverage	0	0
Monthly Medical and MH Expenditures - All Funds	\$24,847	\$29,836
General Fund-Federal	\$17,208	\$21,043
General Fund-State and Other Sources	\$7,638	\$8,793

Non-client individuals with dependents with Medicaid coverage

	January 2021	April 2021
Number of Employed Non-Clients	14	16
Number Employed 0-91 Days with Firm	0	0
Number Employed 92-365 Days with Firm	0	0
Number Employed 366+ Days with Firm	14	16
Associated Medicaid Clients	28	32
Family Medical/Pregnant Women	0	0
Children's Medical and SCHIP	27	30
New Adult	1	2
Persons with Disabilities	0	0
Other Coverage	0	0
Monthly Medical and MH Expenditures - All Funds	\$5,387	\$6,340
General Fund-Federal	\$2,912	\$3,580
General Fund-State and Other Sources	\$2,475	\$2,760

TOTAL

	January 2021	April 2021
Number of Employed Clients/Non-Clients	43	51
Number Employed 0-91 Days with Firm	2	0
Number Employed 92-365 Days with Firm	8	12
Number Employed 366+ Days with Firm	33	39
Associated Medicaid Clients	111	133
Family Medical/Pregnant Women	13	16
Children's Medical and SCHIP	70	82
New Adult	26	34
Persons with Disabilities	2	1
Other Coverage	0	0
Monthly Medical and MH Expenditures - All Funds	\$30,234	\$36,177
General Fund-Federal	\$20,121	\$24,624
General Fund-State and Other Sources	\$10,113	\$11,553



543. LINCARE

Clients and non-clients with dependents with Washington Apple Health coverage, by type of coverage

Associated Washington Apple Health (Medicaid) clients and estimated medical and mental health expenditures PREPARED BY: DSHS Research and Data Analysis Division, October 2021

Employed Medicaid clients and their Medicaid-covered dependents

	January 2021	April 2021
Number of Employed Clients	23	21
Number Employed 0-91 Days with Firm	0	1
Number Employed 92-365 Days with Firm	4	3
Number Employed 366+ Days with Firm	19	17
Associated Medicaid Clients	66	55
Family Medical/Pregnant Women	3	3
Children's Medical and SCHIP	40	32
New Adult	22	19
Persons with Disabilities	1	1
Other Coverage	0	0
Monthly Medical and MH Expenditures - All Funds	\$18,157	\$15,482
General Fund-Federal	\$13,289	\$11,378
General Fund-State and Other Sources	\$4,868	\$4,104

Non-client individuals with dependents with Medicaid coverage

	January 2021	April 2021
Number of Employed Non-Clients	26	23
Number Employed 0-91 Days with Firm	1	0
Number Employed 92-365 Days with Firm	1	1
Number Employed 366+ Days with Firm	24	22
Associated Medicaid Clients	47	43
Family Medical/Pregnant Women	0	0
Children's Medical and SCHIP	45	42
New Adult	2	1
Persons with Disabilities	0	0
Other Coverage	0	0
Monthly Medical and MH Expenditures - All Funds	\$9,105	\$8,152
General Fund-Federal	\$5,073	\$4,405
General Fund-State and Other Sources	\$4,033	\$3,747

TOTAL

	January 2021	April 2021
Number of Employed Clients/Non-Clients	49	44
Number Employed 0-91 Days with Firm	1	1
Number Employed 92-365 Days with Firm	5	4
Number Employed 366+ Days with Firm	43	39
Associated Medicaid Clients	113	98
Family Medical/Pregnant Women	3	3
Children's Medical and SCHIP	85	74
New Adult	24	20
Persons with Disabilities	1	1
Other Coverage	0	0
Monthly Medical and MH Expenditures - All Funds	\$27,262	\$23,634
General Fund-Federal	\$18,362	\$15,782
General Fund-State and Other Sources	\$8,900	\$7,852

DATA SOURCES: This report is based on the analysis of Automated Client Eligibility System (ACES) employer name data linked to ProviderOne eligibility data. ACES employer name information does not permit the identification of separately owned franchises operating under the same business name. The employer name information used in this report is self-reported; it is not a required element of the application for public assistance and is not independently verified by DSHS.

543. SPOKANE COMMUNITY COLLEGE

Clients and non-clients with dependents with Washington Apple Health coverage, by type of coverage

Associated Washington Apple Health (Medicaid) clients and estimated medical and mental health expenditures PREPARED BY: DSHS Research and Data Analysis Division, October 2021

Employed Medicaid clients and their Medicaid-covered dependents

	January 2021	April 2021
Number of Employed Clients	35	38
Number Employed 0-91 Days with Firm	1	5
Number Employed 92-365 Days with Firm	7	7
Number Employed 366+ Days with Firm	27	26
Associated Medicaid Clients	73	73
Family Medical/Pregnant Women	6	7
Children's Medical and SCHIP	35	36
New Adult	30	28
Persons with Disabilities	2	2
Other Coverage	0	0
Monthly Medical and MH Expenditures - All Funds	\$22,232	\$22,139
General Fund-Federal	\$16,858	\$16,429
General Fund-State and Other Sources	\$5,374	\$5,710

Non-client individuals with dependents with Medicaid coverage

	January 2021	April 2021
Number of Employed Non-Clients	10	10
Number Employed 0-91 Days with Firm	0	0
Number Employed 92-365 Days with Firm	0	0
Number Employed 366+ Days with Firm	10	10
Associated Medicaid Clients	15	14
Family Medical/Pregnant Women	0	0
Children's Medical and SCHIP	15	13
New Adult	0	1
Persons with Disabilities	0	0
Other Coverage	0	0
Monthly Medical and MH Expenditures - All Funds	\$2,767	\$2,798
General Fund-Federal	\$1,466	\$1,645
General Fund-State and Other Sources	\$1,301	\$1,153

TOTAL

	January 2021	April 2021
Number of Employed Clients/Non-Clients	45	48
Number Employed 0-91 Days with Firm	1	5
Number Employed 92-365 Days with Firm	7	7
Number Employed 366+ Days with Firm	37	36
Associated Medicaid Clients	88	87
Family Medical/Pregnant Women	6	7
Children's Medical and SCHIP	50	49
New Adult	30	29
Persons with Disabilities	2	2
Other Coverage	0	0
Monthly Medical and MH Expenditures - All Funds	\$24,999	\$24,937
General Fund-Federal	\$18,324	\$18,074
General Fund-State and Other Sources	\$6,675	\$6,863



543. SPOKANE COUNTY

Clients and non-clients with dependents with Washington Apple Health coverage, by type of coverage

Associated Washington Apple Health (Medicaid) clients and estimated medical and mental health expenditures PREPARED BY: DSHS Research and Data Analysis Division, October 2021

Employed Medicaid clients and their Medicaid-covered dependents

	January 2021	April 2021
Number of Employed Clients	25	28
Number Employed 0-91 Days with Firm	0	2
Number Employed 92-365 Days with Firm	7	5
Number Employed 366+ Days with Firm	18	21
Associated Medicaid Clients	50	58
Family Medical/Pregnant Women	9	9
Children's Medical and SCHIP	22	29
New Adult	18	19
Persons with Disabilities	0	0
Other Coverage	1	1
Monthly Medical and MH Expenditures - All Funds	\$15,336	\$17,028
General Fund-Federal	\$11,053	\$12,090
General Fund-State and Other Sources	\$4,283	\$4,938

Non-client individuals with dependents with Medicaid coverage

	January 2021	April 2021
Number of Employed Non-Clients	20	20
Number Employed 0-91 Days with Firm	0	0
Number Employed 92-365 Days with Firm	0	1
Number Employed 366+ Days with Firm	20	19
Associated Medicaid Clients	39	41
Family Medical/Pregnant Women	0	0
Children's Medical and SCHIP	37	39
New Adult	2	2
Persons with Disabilities	0	0
Other Coverage	0	0
Monthly Medical and MH Expenditures - All Funds	\$7,628	\$7,998
General Fund-Federal	\$4,307	\$4,492
General Fund-State and Other Sources	\$3,322	\$3,506

TOTAL

	January 2021	April 2021
Number of Employed Clients/Non-Clients	45	48
Number Employed 0-91 Days with Firm	0	2
Number Employed 92-365 Days with Firm	7	6
Number Employed 366+ Days with Firm	38	40
Associated Medicaid Clients	89	99
Family Medical/Pregnant Women	9	9
Children's Medical and SCHIP	59	68
New Adult	20	21
Persons with Disabilities	0	0
Other Coverage	1	1
Monthly Medical and MH Expenditures - All Funds	\$22,964	\$25,026
General Fund-Federal	\$15,360	\$16,582
General Fund-State and Other Sources	\$7,605	\$8,444

DATA SOURCES: This report is based on the analysis of Automated Client Eligibility System (ACES) employer name data linked to ProviderOne eligibility data. ACES employer name information does not permit the identification of separately owned franchises operating under the same business name. The employer name information used in this report is self-reported; it is not a required element of the application for public assistance and is not independently verified by DSHS.

543. VARSITY CONTRACTORS

Clients and non-clients with dependents with Washington Apple Health coverage, by type of coverage

Associated Washington Apple Health (Medicaid) clients and estimated medical and mental health expenditures PREPARED BY: DSHS Research and Data Analysis Division, October 2021

Employed Medicaid clients and their Medicaid-covered dependents

	January 2021	April 2021
Number of Employed Clients	25	23
Number Employed 0-91 Days with Firm	0	0
Number Employed 92-365 Days with Firm	4	1
Number Employed 366+ Days with Firm	21	22
Associated Medicaid Clients	49	45
Family Medical/Pregnant Women	7	7
Children's Medical and SCHIP	22	22
New Adult	16	12
Persons with Disabilities	3	3
Other Coverage	1	1
Monthly Medical and MH Expenditures - All Funds	\$15,881	\$13,734
General Fund-Federal	\$10,942	\$9,103
General Fund-State and Other Sources	\$4,938	\$4,631

Non-client individuals with dependents with Medicaid coverage

	January 2021	April 2021
Number of Employed Non-Clients	25	20
Number Employed 0-91 Days with Firm	0	0
Number Employed 92-365 Days with Firm	2	0
Number Employed 366+ Days with Firm	23	20
Associated Medicaid Clients	48	38
Family Medical/Pregnant Women	0	0
Children's Medical and SCHIP	46	35
New Adult	2	3
Persons with Disabilities	0	0
Other Coverage	0	0
Monthly Medical and MH Expenditures - All Funds	\$9,156	\$7,567
General Fund-Federal	\$4,903	\$4,356
General Fund-State and Other Sources	\$4,253	\$3,211

TOTAL

	January 2021	April 2021
Number of Employed Clients/Non-Clients	50	43
Number Employed 0-91 Days with Firm	0	0
Number Employed 92-365 Days with Firm	6	1
Number Employed 366+ Days with Firm	44	42
Associated Medicaid Clients	97	83
Family Medical/Pregnant Women	7	7
Children's Medical and SCHIP	68	57
New Adult	18	15
Persons with Disabilities	3	3
Other Coverage	1	1
Monthly Medical and MH Expenditures - All Funds	\$25,037	\$21,301
General Fund-Federal	\$15,845	\$13,459
General Fund-State and Other Sources	\$9,191	\$7,842

DATA SOURCES: This report is based on the analysis of Automated Client Eligibility System (ACES) employer name data linked to ProviderOne eligibility data. ACES employer name information does not permit the identification of separately owned franchises operating under the same business name. The employer name information used in this report is self-reported; it is not a required element of the application for public assistance and is not independently verified by DSHS.

547. EVERETT COMMUNITY COLLEGE

Clients and non-clients with dependents with Washington Apple Health coverage, by type of coverage Associated Washington Apple Health (Medicaid) clients and estimated medical and mental health expenditures PREPARED BY: DSHS Research and Data Analysis Division, October 2021

Employed Medicaid clients and their Medicaid-covered dependents

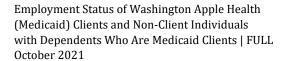
	January 2021	April 2021
Number of Employed Clients	33	32
Number Employed 0-91 Days with Firm	0	1
Number Employed 92-365 Days with Firm	2	3
Number Employed 366+ Days with Firm	31	28
Associated Medicaid Clients	80	72
Family Medical/Pregnant Women	9	7
Children's Medical and SCHIP	44	40
New Adult	26	24
Persons with Disabilities	1	1
Other Coverage	0	0
Monthly Medical and MH Expenditures - All Funds	\$23,018	\$20,639
General Fund-Federal	\$16,485	\$14,913
General Fund-State and Other Sources	\$6,532	\$5,726

Non-client individuals with dependents with Medicaid coverage

	January 2021	April 2021
Number of Employed Non-Clients	14	13
Number Employed 0-91 Days with Firm	0	0
Number Employed 92-365 Days with Firm	0	0
Number Employed 366+ Days with Firm	14	13
Associated Medicaid Clients	23	22
Family Medical/Pregnant Women	0	0
Children's Medical and SCHIP	19	19
New Adult	3	2
Persons with Disabilities	0	0
Other Coverage	1	1
Monthly Medical and MH Expenditures - All Funds	\$5,008	\$4,610
General Fund-Federal	\$3,045	\$2,655
General Fund-State and Other Sources	\$1,963	\$1,955

TOTAL

	January 2021	April 2021
Number of Employed Clients/Non-Clients	47	45
Number Employed 0-91 Days with Firm	0	1
Number Employed 92-365 Days with Firm	2	3
Number Employed 366+ Days with Firm	45	41
Associated Medicaid Clients	103	94
Family Medical/Pregnant Women	9	7
Children's Medical and SCHIP	63	59
New Adult	29	26
Persons with Disabilities	1	1
Other Coverage	1	1
Monthly Medical and MH Expenditures - All Funds	\$28,026	\$25,248
General Fund-Federal	\$19,531	\$17,568
General Fund-State and Other Sources	\$8,495	\$7,681



547. FROSTY PACKING

Clients and non-clients with dependents with Washington Apple Health coverage, by type of coverage

Associated Washington Apple Health (Medicaid) clients and estimated medical and mental health expenditures PREPARED BY: DSHS Research and Data Analysis Division, October 2021

Employed Medicaid clients and their Medicaid-covered dependents

	January 2021	April 2021
Number of Employed Clients	11	11
Number Employed 0-91 Days with Firm	0	0
Number Employed 92-365 Days with Firm	3	3
Number Employed 366+ Days with Firm	8	8
Associated Medicaid Clients	16	16
Family Medical/Pregnant Women	2	2
Children's Medical and SCHIP	6	6
New Adult	8	8
Persons with Disabilities	0	0
Other Coverage	0	0
Monthly Medical and MH Expenditures - All Funds	\$5,141	\$5,141
General Fund-Federal	\$4,102	\$4,102
General Fund-State and Other Sources	\$1,039	\$1,039

Non-client individuals with dependents with Medicaid coverage

	January 2021	April 2021
Number of Employed Non-Clients	35	35
Number Employed 0-91 Days with Firm	1	2
Number Employed 92-365 Days with Firm	3	1
Number Employed 366+ Days with Firm	31	32
Associated Medicaid Clients	68	67
Family Medical/Pregnant Women	0	0
Children's Medical and SCHIP	62	61
New Adult	6	6
Persons with Disabilities	0	0
Other Coverage	0	0
Monthly Medical and MH Expenditures - All Funds	\$13,662	\$13,477
General Fund-Federal	\$7,893	\$7,801
General Fund-State and Other Sources	\$5,769	\$5,676

TOTAL

	January 2021	April 2021
Number of Employed Clients/Non-Clients	46	46
Number Employed 0-91 Days with Firm	1	2
Number Employed 92-365 Days with Firm	6	4
Number Employed 366+ Days with Firm	39	40
Associated Medicaid Clients	84	83
Family Medical/Pregnant Women	2	2
Children's Medical and SCHIP	68	67
New Adult	14	14
Persons with Disabilities	0	0
Other Coverage	0	0
Monthly Medical and MH Expenditures - All Funds	\$18,803	\$18,618
General Fund-Federal	\$11,995	\$11,902
General Fund-State and Other Sources	\$6,808	\$6,715



547. KITSAP MENTAL HEALTH

Clients and non-clients with dependents with Washington Apple Health coverage, by type of coverage

Associated Washington Apple Health (Medicaid) clients and estimated medical and mental health expenditures PREPARED BY: DSHS Research and Data Analysis Division, October 2021

Employed Medicaid clients and their Medicaid-covered dependents

	January 2021	April 2021
Number of Employed Clients	33	34
Number Employed 0-91 Days with Firm	1	0
Number Employed 92-365 Days with Firm	4	2
Number Employed 366+ Days with Firm	28	32
Associated Medicaid Clients	70	73
Family Medical/Pregnant Women	6	5
Children's Medical and SCHIP	33	35
New Adult	25	27
Persons with Disabilities	5	5
Other Coverage	1	1
Monthly Medical and MH Expenditures - All Funds	\$22,002	\$22,748
General Fund-Federal	\$15,725	\$16,481
General Fund-State and Other Sources	\$6,276	\$6,266

Non-client individuals with dependents with Medicaid coverage

	January 2021	April 2021
Number of Employed Non-Clients	12	13
Number Employed 0-91 Days with Firm	0	0
Number Employed 92-365 Days with Firm	0	0
Number Employed 366+ Days with Firm	12	13
Associated Medicaid Clients	24	25
Family Medical/Pregnant Women	1	1
Children's Medical and SCHIP	22	23
New Adult	1	1
Persons with Disabilities	0	0
Other Coverage	0	0
Monthly Medical and MH Expenditures - All Funds	\$4,873	\$5,058
General Fund-Federal	\$2,820	\$2,912
General Fund-State and Other Sources	\$2,053	\$2,145

TOTAL

	January 2021	April 2021
Number of Employed Clients/Non-Clients	45	47
Number Employed 0-91 Days with Firm	1	0
Number Employed 92-365 Days with Firm	4	2
Number Employed 366+ Days with Firm	40	45
Associated Medicaid Clients	94	98
Family Medical/Pregnant Women	7	6
Children's Medical and SCHIP	55	58
New Adult	26	28
Persons with Disabilities	5	5
Other Coverage	1	1
Monthly Medical and MH Expenditures - All Funds	\$26,875	\$27,805
General Fund-Federal	\$18,545	\$19,394
General Fund-State and Other Sources	\$8,329	\$8,412

DATA SOURCES: This report is based on the analysis of Automated Client Eligibility System (ACES) employer name data linked to ProviderOne eligibility data. ACES employer name information does not permit the identification of separately owned franchises operating under the same business name. The employer name information used in this report is self-reported; it is not a required element of the application for public assistance and is not independently verified by DSHS.

547. LABORMAX STAFFING

Clients and non-clients with dependents with Washington Apple Health coverage, by type of coverage

Associated Washington Apple Health (Medicaid) clients and estimated medical and mental health expenditures PREPARED BY: DSHS Research and Data Analysis Division, October 2021

Employed Medicaid clients and their Medicaid-covered dependents

	January 2021	April 2021
Number of Employed Clients	43	42
Number Employed 0-91 Days with Firm	5	1
Number Employed 92-365 Days with Firm	9	12
Number Employed 366+ Days with Firm	29	29
Associated Medicaid Clients	61	65
Family Medical/Pregnant Women	7	7
Children's Medical and SCHIP	16	23
New Adult	35	32
Persons with Disabilities	3	3
Other Coverage	0	0
Monthly Medical and MH Expenditures - All Funds	\$21,494	\$21,592
General Fund-Federal	\$17,446	\$16,921
General Fund-State and Other Sources	\$4,048	\$4,671

Non-client individuals with dependents with Medicaid coverage

	January 2021	April 2021
Number of Employed Non-Clients	4	3
Number Employed 0-91 Days with Firm	0	0
Number Employed 92-365 Days with Firm	2	1
Number Employed 366+ Days with Firm	2	2
Associated Medicaid Clients	6	5
Family Medical/Pregnant Women	0	0
Children's Medical and SCHIP	5	4
New Adult	1	1
Persons with Disabilities	0	0
Other Coverage	0	0
Monthly Medical and MH Expenditures - All Funds	\$1,323	\$1,138
General Fund-Federal	\$853	\$760
General Fund-State and Other Sources	\$470	\$378

TOTAL

	January 2021	April 2021
Number of Employed Clients/Non-Clients	47	45
Number Employed 0-91 Days with Firm	5	1
Number Employed 92-365 Days with Firm	11	13
Number Employed 366+ Days with Firm	31	31
Associated Medicaid Clients	67	70
Family Medical/Pregnant Women	7	7
Children's Medical and SCHIP	21	27
New Adult	36	33
Persons with Disabilities	3	3
Other Coverage	0	0
Monthly Medical and MH Expenditures - All Funds	\$22,817	\$22,730
General Fund-Federal	\$18,299	\$17,681
General Fund-State and Other Sources	\$4,518	\$5,049

547. PASCO PROCESSING

Clients and non-clients with dependents with Washington Apple Health coverage, by type of coverage

Associated Washington Apple Health (Medicaid) clients and estimated medical and mental health expenditures PREPARED BY: DSHS Research and Data Analysis Division, October 2021

Employed Medicaid clients and their Medicaid-covered dependents

	January 2021	April 2021
Number of Employed Clients	31	31
Number Employed 0-91 Days with Firm	1	0
Number Employed 92-365 Days with Firm	8	9
Number Employed 366+ Days with Firm	22	22
Associated Medicaid Clients	62	61
Family Medical/Pregnant Women	5	5
Children's Medical and SCHIP	29	29
New Adult	28	27
Persons with Disabilities	0	0
Other Coverage	0	0
Monthly Medical and MH Expenditures - All Funds	\$18,630	\$18,232
General Fund-Federal	\$14,675	\$14,284
General Fund-State and Other Sources	\$3,956	\$3,948

Non-client individuals with dependents with Medicaid coverage

	January 2021	April 2021
Number of Employed Non-Clients	16	14
Number Employed 0-91 Days with Firm	0	0
Number Employed 92-365 Days with Firm	4	4
Number Employed 366+ Days with Firm	12	10
Associated Medicaid Clients	35	31
Family Medical/Pregnant Women	0	0
Children's Medical and SCHIP	34	30
New Adult	1	1
Persons with Disabilities	0	0
Other Coverage	0	0
Monthly Medical and MH Expenditures - All Funds	\$6,547	\$5,808
General Fund-Federal	\$3,297	\$2,928
General Fund-State and Other Sources	\$3,250	\$2,880

TOTAL

	January 2021	April 2021
Number of Employed Clients/Non-Clients	47	45
Number Employed 0-91 Days with Firm	1	0
Number Employed 92-365 Days with Firm	12	13
Number Employed 366+ Days with Firm	34	32
Associated Medicaid Clients	97	92
Family Medical/Pregnant Women	5	5
Children's Medical and SCHIP	63	59
New Adult	29	28
Persons with Disabilities	0	0
Other Coverage	0	0
Monthly Medical and MH Expenditures - All Funds	\$25,178	\$24,040
General Fund-Federal	\$17,972	\$17,212
General Fund-State and Other Sources	\$7,206	\$6,828

DATA SOURCES: This report is based on the analysis of Automated Client Eligibility System (ACES) employer name data linked to ProviderOne eligibility data. ACES employer name information does not permit the identification of separately owned franchises operating under the same business name. The employer name information used in this report is self-reported; it is not a required element of the application for public assistance and is not independently verified by DSHS.

547. RENT A CENTER

Clients and non-clients with dependents with Washington Apple Health coverage, by type of coverage

Associated Washington Apple Health (Medicaid) clients and estimated medical and mental health expenditures PREPARED BY: DSHS Research and Data Analysis Division, October 2021

Employed Medicaid clients and their Medicaid-covered dependents

	January 2021	April 2021
Number of Employed Clients	18	22
Number Employed 0-91 Days with Firm	0	2
Number Employed 92-365 Days with Firm	4	3
Number Employed 366+ Days with Firm	14	17
Associated Medicaid Clients	52	59
Family Medical/Pregnant Women	5	6
Children's Medical and SCHIP	29	32
New Adult	18	21
Persons with Disabilities	0	0
Other Coverage	0	0
Monthly Medical and MH Expenditures - All Funds	\$14,643	\$16,815
General Fund-Federal	\$10,767	\$12,427
General Fund-State and Other Sources	\$3,876	\$4,388

Non-client individuals with dependents with Medicaid coverage

	January 2021	April 2021
Number of Employed Non-Clients	26	26
Number Employed 0-91 Days with Firm	1	0
Number Employed 92-365 Days with Firm	0	1
Number Employed 366+ Days with Firm	25	25
Associated Medicaid Clients	60	60
Family Medical/Pregnant Women	1	1
Children's Medical and SCHIP	58	58
New Adult	1	1
Persons with Disabilities	0	0
Other Coverage	0	0
Monthly Medical and MH Expenditures - All Funds	\$11,506	\$11,508
General Fund-Federal	\$6,438	\$6,412
General Fund-State and Other Sources	\$5,068	\$5,096

TOTAL

	January 2021	April 2021
Number of Employed Clients/Non-Clients	44	48
Number Employed 0-91 Days with Firm	1	2
Number Employed 92-365 Days with Firm	4	4
Number Employed 366+ Days with Firm	39	42
Associated Medicaid Clients	112	119
Family Medical/Pregnant Women	6	7
Children's Medical and SCHIP	87	90
New Adult	19	22
Persons with Disabilities	0	0
Other Coverage	0	0
Monthly Medical and MH Expenditures - All Funds	\$26,149	\$28,323
General Fund-Federal	\$17,205	\$18,839
General Fund-State and Other Sources	\$8,944	\$9,484

DATA SOURCES: This report is based on the analysis of Automated Client Eligibility System (ACES) employer name data linked to ProviderOne eligibility data. ACES employer name information does not permit the identification of separately owned franchises operating under the same business name. The employer name information used in this report is self-reported; it is not a required element of the application for public assistance and is not independently verified by DSHS.

547. VALLEY ROZ

Clients and non-clients with dependents with Washington Apple Health coverage, by type of coverage

Associated Washington Apple Health (Medicaid) clients and estimated medical and mental health expenditures PREPARED BY: DSHS Research and Data Analysis Division, October 2021

Employed Medicaid clients and their Medicaid-covered dependents

	January 2021	April 2021
Number of Employed Clients	7	9
Number Employed 0-91 Days with Firm	0	2
Number Employed 92-365 Days with Firm	0	0
Number Employed 366+ Days with Firm	7	7
Associated Medicaid Clients	24	26
Family Medical/Pregnant Women	0	0
Children's Medical and SCHIP	10	10
New Adult	14	16
Persons with Disabilities	0	0
Other Coverage	0	0
Monthly Medical and MH Expenditures - All Funds	\$7,431	\$8,228
General Fund-Federal	\$6,395	\$7,177
General Fund-State and Other Sources	\$1,036	\$1,052

Non-client individuals with dependents with Medicaid coverage

	January 2021	April 2021
Number of Employed Non-Clients	40	36
Number Employed 0-91 Days with Firm	0	0
Number Employed 92-365 Days with Firm	0	0
Number Employed 366+ Days with Firm	40	36
Associated Medicaid Clients	79	65
Family Medical/Pregnant Women	2	2
Children's Medical and SCHIP	74	60
New Adult	3	3
Persons with Disabilities	0	0
Other Coverage	0	0
Monthly Medical and MH Expenditures - All Funds	\$15,345	\$12,753
General Fund-Federal	\$7,937	\$6,696
General Fund-State and Other Sources	\$7,408	\$6,057

TOTAL

	January 2021	April 2021
Number of Employed Clients/Non-Clients	47	45
Number Employed 0-91 Days with Firm	0	2
Number Employed 92-365 Days with Firm	0	0
Number Employed 366+ Days with Firm	47	43
Associated Medicaid Clients	103	91
Family Medical/Pregnant Women	2	2
Children's Medical and SCHIP	84	70
New Adult	17	19
Persons with Disabilities	0	0
Other Coverage	0	0
Monthly Medical and MH Expenditures - All Funds	\$22,775	\$20,982
General Fund-Federal	\$14,332	\$13,873
General Fund-State and Other Sources	\$8,444	\$7,109

DATA SOURCES: This report is based on the analysis of Automated Client Eligibility System (ACES) employer name data linked to ProviderOne eligibility data. ACES employer name information does not permit the identification of separately owned franchises operating under the same business name. The employer name information used in this report is self-reported; it is not a required element of the application for public assistance and is not independently verified by DSHS.

547. WALLA WALLA SCHOOL DISTRICT

Clients and non-clients with dependents with Washington Apple Health coverage, by type of coverage Associated Washington Apple Health (Medicaid) clients and estimated medical and mental health expenditures

PREPARED BY: DSHS Research and Data Analysis Division, October 2021

Employed Medicaid clients and their Medicaid-covered dependents

	January 2021	April 2021
Number of Employed Clients	24	24
Number Employed 0-91 Days with Firm	1	1
Number Employed 92-365 Days with Firm	1	2
Number Employed 366+ Days with Firm	22	21
Associated Medicaid Clients	52	53
Family Medical/Pregnant Women	4	4
Children's Medical and SCHIP	27	28
New Adult	21	21
Persons with Disabilities	0	0
Other Coverage	0	0
Monthly Medical and MH Expenditures - All Funds	\$15,048	\$15,233
General Fund-Federal	\$11,544	\$11,636
General Fund-State and Other Sources	\$3,505	\$3,597

Non-client individuals with dependents with Medicaid coverage

	January 2021	April 2021
Number of Employed Non-Clients	22	22
Number Employed 0-91 Days with Firm	0	0
Number Employed 92-365 Days with Firm	0	0
Number Employed 366+ Days with Firm	22	22
Associated Medicaid Clients	31	31
Family Medical/Pregnant Women	0	0
Children's Medical and SCHIP	28	28
New Adult	3	3
Persons with Disabilities	0	0
Other Coverage	0	0
Monthly Medical and MH Expenditures - All Funds	\$6,360	\$6,360
General Fund-Federal	\$3,919	\$3,919
General Fund-State and Other Sources	\$2,441	\$2,441

TOTAL

	January 2021	April 2021
Number of Employed Clients/Non-Clients	46	46
Number Employed 0-91 Days with Firm	1	1
Number Employed 92-365 Days with Firm	1	2
Number Employed 366+ Days with Firm	44	43
Associated Medicaid Clients	83	84
Family Medical/Pregnant Women	4	4
Children's Medical and SCHIP	55	56
New Adult	24	24
Persons with Disabilities	0	0
Other Coverage	0	0
Monthly Medical and MH Expenditures - All Funds	\$21,409	\$21,593
General Fund-Federal	\$15,463	\$15,555
General Fund-State and Other Sources	\$5,946	\$6,038

DATA SOURCES: This report is based on the analysis of Automated Client Eligibility System (ACES) employer name data linked to ProviderOne eligibility data. ACES employer name information does not permit the identification of separately owned franchises operating under the same business name. The employer name information used in this report is self-reported; it is not a required element of the application for public assistance and is not independently verified by DSHS.

555. APPLE HOUSE

Clients and non-clients with dependents with Washington Apple Health coverage, by type of coverage

Associated Washington Apple Health (Medicaid) clients and estimated medical and mental health expenditures PREPARED BY: DSHS Research and Data Analysis Division, October 2021

Employed Medicaid clients and their Medicaid-covered dependents

	January 2021	April 2021
Number of Employed Clients	5	6
Number Employed 0-91 Days with Firm	0	0
Number Employed 92-365 Days with Firm	2	1
Number Employed 366+ Days with Firm	3	5
Associated Medicaid Clients	11	16
Family Medical/Pregnant Women	0	0
Children's Medical and SCHIP	7	10
New Adult	4	6
Persons with Disabilities	0	0
Other Coverage	0	0
Monthly Medical and MH Expenditures - All Funds	\$2,889	\$4,241
General Fund-Federal	\$2,210	\$3,269
General Fund-State and Other Sources	\$679	\$972

Non-client individuals with dependents with Medicaid coverage

	January 2021	April 2021
Number of Employed Non-Clients	41	39
Number Employed 0-91 Days with Firm	0	0
Number Employed 92-365 Days with Firm	1	0
Number Employed 366+ Days with Firm	40	39
Associated Medicaid Clients	51	46
Family Medical/Pregnant Women	0	0
Children's Medical and SCHIP	48	42
New Adult	3	4
Persons with Disabilities	0	0
Other Coverage	0	0
Monthly Medical and MH Expenditures - All Funds	\$9,786	\$9,204
General Fund-Federal	\$5,296	\$5,474
General Fund-State and Other Sources	\$4,489	\$3,729

TOTAL

	January 2021	April 2021
Number of Employed Clients/Non-Clients	46	45
Number Employed 0-91 Days with Firm	0	0
Number Employed 92-365 Days with Firm	3	1
Number Employed 366+ Days with Firm	43	44
Associated Medicaid Clients	62	62
Family Medical/Pregnant Women	0	0
Children's Medical and SCHIP	55	52
New Adult	7	10
Persons with Disabilities	0	0
Other Coverage	0	0
Monthly Medical and MH Expenditures - All Funds	\$12,674	\$13,444
General Fund-Federal	\$7,507	\$8,743
General Fund-State and Other Sources	\$5,168	\$4,701

DATA SOURCES: This report is based on the analysis of Automated Client Eligibility System (ACES) employer name data linked to ProviderOne eligibility data. ACES employer name information does not permit the identification of separately owned franchises operating under the same business name. The employer name information used in this report is self-reported; it is not a required element of the application for public assistance and is not independently verified by DSHS.

555. SERVPRO

Clients and non-clients with dependents with Washington Apple Health coverage, by type of coverage

Associated Washington Apple Health (Medicaid) clients and estimated medical and mental health expenditures PREPARED BY: DSHS Research and Data Analysis Division, October 2021

Employed Medicaid clients and their Medicaid-covered dependents

	January 2021	April 2021
Number of Employed Clients	22	23
Number Employed 0-91 Days with Firm	1	0
Number Employed 92-365 Days with Firm	5	4
Number Employed 366+ Days with Firm	16	19
Associated Medicaid Clients	65	67
Family Medical/Pregnant Women	5	6
Children's Medical and SCHIP	36	36
New Adult	23	24
Persons with Disabilities	1	1
Other Coverage	0	0
Monthly Medical and MH Expenditures - All Funds	\$18,659	\$19,478
General Fund-Federal	\$13,732	\$14,333
General Fund-State and Other Sources	\$4,927	\$5,145

Non-client individuals with dependents with Medicaid coverage

	January 2021	April 2021
Number of Employed Non-Clients	24	22
Number Employed 0-91 Days with Firm	0	0
Number Employed 92-365 Days with Firm	0	0
Number Employed 366+ Days with Firm	24	22
Associated Medicaid Clients	43	40
Family Medical/Pregnant Women	0	0
Children's Medical and SCHIP	40	37
New Adult	3	3
Persons with Disabilities	0	0
Other Coverage	0	0
Monthly Medical and MH Expenditures - All Funds	\$8,571	\$8,020
General Fund-Federal	\$5,134	\$4,804
General Fund-State and Other Sources	\$3,437	\$3,216

TOTAL

	January 2021	April 2021
Number of Employed Clients/Non-Clients	46	45
Number Employed 0-91 Days with Firm	1	0
Number Employed 92-365 Days with Firm	5	4
Number Employed 366+ Days with Firm	40	41
Associated Medicaid Clients	108	107
Family Medical/Pregnant Women	5	6
Children's Medical and SCHIP	76	73
New Adult	26	27
Persons with Disabilities	1	1
Other Coverage	0	0
Monthly Medical and MH Expenditures - All Funds	\$27,229	\$27,498
General Fund-Federal	\$18,866	\$19,137
General Fund-State and Other Sources	\$8,364	\$8,362

DATA SOURCES: This report is based on the analysis of Automated Client Eligibility System (ACES) employer name data linked to ProviderOne eligibility data. ACES employer name information does not permit the identification of separately owned franchises operating under the same business name. The employer name information used in this report is self-reported; it is not a required element of the application for public assistance and is not independently verified by DSHS.

557. COLUMBIA BANK

Clients and non-clients with dependents with Washington Apple Health coverage, by type of coverage

Associated Washington Apple Health (Medicaid) clients and estimated medical and mental health expenditures PREPARED BY: DSHS Research and Data Analysis Division, October 2021

Employed Medicaid clients and their Medicaid-covered dependents

	January 2021	April 2021
Number of Employed Clients	16	21
Number Employed 0-91 Days with Firm	1	0
Number Employed 92-365 Days with Firm	2	7
Number Employed 366+ Days with Firm	13	14
Associated Medicaid Clients	47	59
Family Medical/Pregnant Women	7	8
Children's Medical and SCHIP	30	35
New Adult	10	16
Persons with Disabilities	0	0
Other Coverage	0	0
Monthly Medical and MH Expenditures - All Funds	\$12,480	\$16,218
General Fund-Federal	\$8,154	\$11,171
General Fund-State and Other Sources	\$4,326	\$5,046

Non-client individuals with dependents with Medicaid coverage

	January 2021	April 2021
Number of Employed Non-Clients	27	26
Number Employed 0-91 Days with Firm	0	0
Number Employed 92-365 Days with Firm	1	0
Number Employed 366+ Days with Firm	26	26
Associated Medicaid Clients	47	46
Family Medical/Pregnant Women	1	1
Children's Medical and SCHIP	45	44
New Adult	1	1
Persons with Disabilities	0	0
Other Coverage	0	0
Monthly Medical and MH Expenditures - All Funds	\$9,116	\$8,930
General Fund-Federal	\$5,052	\$4,986
General Fund-State and Other Sources	\$4,065	\$3,944

TOTAL

	January 2021	April 2021
Number of Employed Clients/Non-Clients	43	47
Number Employed 0-91 Days with Firm	1	0
Number Employed 92-365 Days with Firm	3	7
Number Employed 366+ Days with Firm	39	40
Associated Medicaid Clients	94	105
Family Medical/Pregnant Women	8	9
Children's Medical and SCHIP	75	79
New Adult	11	17
Persons with Disabilities	0	0
Other Coverage	0	0
Monthly Medical and MH Expenditures - All Funds	\$21,596	\$25,147
General Fund-Federal	\$13,205	\$16,157
General Fund-State and Other Sources	\$8,391	\$8,990



557. YAKIMA SPECIALTIES

Clients and non-clients with dependents with Washington Apple Health coverage, by type of coverage

Associated Washington Apple Health (Medicaid) clients and estimated medical and mental health expenditures PREPARED BY: DSHS Research and Data Analysis Division, October 2021

Employed Medicaid clients and their Medicaid-covered dependents

	January 2021	April 2021
Number of Employed Clients	45	38
Number Employed 0-91 Days with Firm	0	1
Number Employed 92-365 Days with Firm	0	0
Number Employed 366+ Days with Firm	45	37
Associated Medicaid Clients	46	39
Family Medical/Pregnant Women	0	0
Children's Medical and SCHIP	3	3
New Adult	2	3
Persons with Disabilities	40	32
Other Coverage	1	1
Monthly Medical and MH Expenditures - All Funds	\$28,574	\$23,148
General Fund-Federal	\$14,609	\$12,087
General Fund-State and Other Sources	\$13,965	\$11,060

Non-client individuals with dependents with Medicaid coverage

	January 2021	April 2021
Number of Employed Non-Clients	3	4
Number Employed 0-91 Days with Firm	0	0
Number Employed 92-365 Days with Firm	0	0
Number Employed 366+ Days with Firm	3	4
Associated Medicaid Clients	5	6
Family Medical/Pregnant Women	0	0
Children's Medical and SCHIP	5	6
New Adult	0	0
Persons with Disabilities	0	0
Other Coverage	0	0
Monthly Medical and MH Expenditures - All Funds	\$919	\$1,103
General Fund-Federal	\$542	\$634
General Fund-State and Other Sources	\$377	\$469

TOTAL

	January 2021	April 2021
Number of Employed Clients/Non-Clients	48	42
Number Employed 0-91 Days with Firm	0	1
Number Employed 92-365 Days with Firm	0	0
Number Employed 366+ Days with Firm	48	41
Associated Medicaid Clients	51	45
Family Medical/Pregnant Women	0	0
Children's Medical and SCHIP	8	9
New Adult	2	3
Persons with Disabilities	40	32
Other Coverage	1	1
Monthly Medical and MH Expenditures - All Funds	\$29,492	\$24,251
General Fund-Federal	\$15,151	\$12,722
General Fund-State and Other Sources	\$14,342	\$11,529

DATA SOURCES: This report is based on the analysis of Automated Client Eligibility System (ACES) employer name data linked to ProviderOne eligibility data. ACES employer name information does not permit the identification of separately owned franchises operating under the same business name. The employer name information used in this report is self-reported; it is not a required element of the application for public assistance and is not independently verified by DSHS.

559. CENTRALIA COLLEGE

Clients and non-clients with dependents with Washington Apple Health coverage, by type of coverage

Associated Washington Apple Health (Medicaid) clients and estimated medical and mental health expenditures PREPARED BY: DSHS Research and Data Analysis Division, October 2021

Employed Medicaid clients and their Medicaid-covered dependents


	January 2021	April 2021
Number of Employed Clients	30	30
Number Employed 0-91 Days with Firm	0	0
Number Employed 92-365 Days with Firm	4	4
Number Employed 366+ Days with Firm	26	26
Associated Medicaid Clients	66	63
Family Medical/Pregnant Women	6	5
Children's Medical and SCHIP	30	25
New Adult	29	31
Persons with Disabilities	1	2
Other Coverage	0	0
Monthly Medical and MH Expenditures - All Funds	\$20,363	\$20,544
General Fund-Federal	\$15,732	\$16,205
General Fund-State and Other Sources	\$4,631	\$4,338

Non-client individuals with dependents with Medicaid coverage

	January 2021	April 2021
Number of Employed Non-Clients	14	15
Number Employed 0-91 Days with Firm	1	0
Number Employed 92-365 Days with Firm	0	1
Number Employed 366+ Days with Firm	13	14
Associated Medicaid Clients	27	27
Family Medical/Pregnant Women	1	1
Children's Medical and SCHIP	24	24
New Adult	2	2
Persons with Disabilities	0	0
Other Coverage	0	0
Monthly Medical and MH Expenditures - All Funds	\$5,649	\$5,649
General Fund-Federal	\$3,290	\$3,290
General Fund-State and Other Sources	\$2,359	\$2,359

TOTAL

	January 2021	April 2021
Number of Employed Clients/Non-Clients	44	45
Number Employed 0-91 Days with Firm	1	0
Number Employed 92-365 Days with Firm	4	5
Number Employed 366+ Days with Firm	39	40
Associated Medicaid Clients	93	90
Family Medical/Pregnant Women	7	6
Children's Medical and SCHIP	54	49
New Adult	31	33
Persons with Disabilities	1	2
Other Coverage	0	0
Monthly Medical and MH Expenditures - All Funds	\$26,012	\$26,192
General Fund-Federal	\$19,022	\$19,495
General Fund-State and Other Sources	\$6,990	\$6,698



559. COMPREHENSIVE HEALTHCARE

Clients and non-clients with dependents with Washington Apple Health coverage, by type of coverage

Associated Washington Apple Health (Medicaid) clients and estimated medical and mental health expenditures PREPARED BY: DSHS Research and Data Analysis Division, October 2021

Employed Medicaid clients and their Medicaid-covered dependents


	January 2021	April 2021
Number of Employed Clients	23	27
Number Employed 0-91 Days with Firm	0	1
Number Employed 92-365 Days with Firm	3	2
Number Employed 366+ Days with Firm	20	24
Associated Medicaid Clients	69	78
Family Medical/Pregnant Women	5	5
Children's Medical and SCHIP	43	48
New Adult	21	25
Persons with Disabilities	0	0
Other Coverage	0	0
Monthly Medical and MH Expenditures - All Funds	\$18,427	\$20,946
General Fund-Federal	\$13,233	\$15,258
General Fund-State and Other Sources	\$5,194	\$5,688

Non-client individuals with dependents with Medicaid coverage

	January 2021	April 2021
Number of Employed Non-Clients	19	20
Number Employed 0-91 Days with Firm	0	2
Number Employed 92-365 Days with Firm	1	0
Number Employed 366+ Days with Firm	18	18
Associated Medicaid Clients	41	40
Family Medical/Pregnant Women	0	0
Children's Medical and SCHIP	41	40
New Adult	0	0
Persons with Disabilities	0	0
Other Coverage	0	0
Monthly Medical and MH Expenditures - All Funds	\$7,570	\$7,384
General Fund-Federal	\$3,895	\$3,829
General Fund-State and Other Sources	\$3,675	\$3,555

TOTAL

	January 2021	April 2021
Number of Employed Clients/Non-Clients	42	47
Number Employed 0-91 Days with Firm	0	3
Number Employed 92-365 Days with Firm	4	2
Number Employed 366+ Days with Firm	38	42
Associated Medicaid Clients	110	118
Family Medical/Pregnant Women	5	5
Children's Medical and SCHIP	84	88
New Adult	21	25
Persons with Disabilities	0	0
Other Coverage	0	0
Monthly Medical and MH Expenditures - All Funds	\$25,997	\$28,329
General Fund-Federal	\$17,128	\$19,087
General Fund-State and Other Sources	\$8,869	\$9,242



559. PUBLIC STORAGE

Clients and non-clients with dependents with Washington Apple Health coverage, by type of coverage

Associated Washington Apple Health (Medicaid) clients and estimated medical and mental health expenditures PREPARED BY: DSHS Research and Data Analysis Division, October 2021

Employed Medicaid clients and their Medicaid-covered dependents

	January 2021	April 2021
Number of Employed Clients	24	28
Number Employed 0-91 Days with Firm	1	0
Number Employed 92-365 Days with Firm	5	5
Number Employed 366+ Days with Firm	18	23
Associated Medicaid Clients	57	66
Family Medical/Pregnant Women	14	13
Children's Medical and SCHIP	30	34
New Adult	13	19
Persons with Disabilities	0	0
Other Coverage	0	0
Monthly Medical and MH Expenditures - All Funds	\$16,624	\$19,334
General Fund-Federal	\$10,800	\$13,304
General Fund-State and Other Sources	\$5,824	\$6,030

Non-client individuals with dependents with Medicaid coverage

	January 2021	April 2021
Number of Employed Non-Clients	19	18
Number Employed 0-91 Days with Firm	0	0
Number Employed 92-365 Days with Firm	2	1
Number Employed 366+ Days with Firm	17	17
Associated Medicaid Clients	33	31
Family Medical/Pregnant Women	0	0
Children's Medical and SCHIP	29	28
New Adult	2	2
Persons with Disabilities	2	1
Other Coverage	0	0
Monthly Medical and MH Expenditures - All Funds	\$7,340	\$6,427
General Fund-Federal	\$4,135	\$3,679
General Fund-State and Other Sources	\$3,205	\$2,748

TOTAL

	January 2021	April 2021
Number of Employed Clients/Non-Clients	43	46
Number Employed 0-91 Days with Firm	1	0
Number Employed 92-365 Days with Firm	7	6
Number Employed 366+ Days with Firm	35	40
Associated Medicaid Clients	90	97
Family Medical/Pregnant Women	14	13
Children's Medical and SCHIP	59	62
New Adult	15	21
Persons with Disabilities	2	1
Other Coverage	0	0
Monthly Medical and MH Expenditures - All Funds	\$23,964	\$25,761
General Fund-Federal	\$14,935	\$16,983
General Fund-State and Other Sources	\$9,028	\$8,779



559. WESTSIDE PIZZA

Clients and non-clients with dependents with Washington Apple Health coverage, by type of coverage

Associated Washington Apple Health (Medicaid) clients and estimated medical and mental health expenditures PREPARED BY: DSHS Research and Data Analysis Division, October 2021

Employed Medicaid clients and their Medicaid-covered dependents

	January 2021	April 2021
Number of Employed Clients	36	38
Number Employed 0-91 Days with Firm	1	1
Number Employed 92-365 Days with Firm	6	7
Number Employed 366+ Days with Firm	29	30
Associated Medicaid Clients	53	55
Family Medical/Pregnant Women	5	5
Children's Medical and SCHIP	19	18
New Adult	27	30
Persons with Disabilities	2	2
Other Coverage	0	0
Monthly Medical and MH Expenditures - All Funds	\$17,840	\$18,851
General Fund-Federal	\$14,088	\$15,168
General Fund-State and Other Sources	\$3,752	\$3,683

Non-client individuals with dependents with Medicaid coverage

	January 2021	April 2021
Number of Employed Non-Clients	8	7
Number Employed 0-91 Days with Firm	0	0
Number Employed 92-365 Days with Firm	0	0
Number Employed 366+ Days with Firm	8	7
Associated Medicaid Clients	13	13
Family Medical/Pregnant Women	0	1
Children's Medical and SCHIP	13	12
New Adult	0	0
Persons with Disabilities	0	0
Other Coverage	0	0
Monthly Medical and MH Expenditures - All Funds	\$2,395	\$2,632
General Fund-Federal	\$1,307	\$1,426
General Fund-State and Other Sources	\$1,088	\$1,206

TOTAL

	January 2021	April 2021
Number of Employed Clients/Non-Clients	44	45
Number Employed 0-91 Days with Firm	1	1
Number Employed 92-365 Days with Firm	6	7
Number Employed 366+ Days with Firm	37	37
Associated Medicaid Clients	66	68
Family Medical/Pregnant Women	5	6
Children's Medical and SCHIP	32	30
New Adult	27	30
Persons with Disabilities	2	2
Other Coverage	0	0
Monthly Medical and MH Expenditures - All Funds	\$20,235	\$21,483
General Fund-Federal	\$15,395	\$16,593
General Fund-State and Other Sources	\$4,840	\$4,889



563. BECU

Clients and non-clients with dependents with Washington Apple Health coverage, by type of coverage

Associated Washington Apple Health (Medicaid) clients and estimated medical and mental health expenditures PREPARED BY: DSHS Research and Data Analysis Division, October 2021

Employed Medicaid clients and their Medicaid-covered dependents

	January 2021	April 2021
Number of Employed Clients	23	25
Number Employed 0-91 Days with Firm	2	3
Number Employed 92-365 Days with Firm	4	4
Number Employed 366+ Days with Firm	17	18
Associated Medicaid Clients	57	55
Family Medical/Pregnant Women	8	8
Children's Medical and SCHIP	31	27
New Adult	18	20
Persons with Disabilities	0	0
Other Coverage	0	0
Monthly Medical and MH Expenditures - All Funds	\$16,276	\$16,332
General Fund-Federal	\$11,583	\$12,022
General Fund-State and Other Sources	\$4,693	\$4,311

Non-client individuals with dependents with Medicaid coverage

	January 2021	April 2021
Number of Employed Non-Clients	20	20
Number Employed 0-91 Days with Firm	0	1
Number Employed 92-365 Days with Firm	1	1
Number Employed 366+ Days with Firm	19	18
Associated Medicaid Clients	38	39
Family Medical/Pregnant Women	0	0
Children's Medical and SCHIP	38	37
New Adult	0	2
Persons with Disabilities	0	0
Other Coverage	0	0
Monthly Medical and MH Expenditures - All Funds	\$7,010	\$7,621
General Fund-Federal	\$3,697	\$4,413
General Fund-State and Other Sources	\$3,313	\$3,208

TOTAL

	January 2021	April 2021
Number of Employed Clients/Non-Clients	43	45
Number Employed 0-91 Days with Firm	2	4
Number Employed 92-365 Days with Firm	5	5
Number Employed 366+ Days with Firm	36	36
Associated Medicaid Clients	95	94
Family Medical/Pregnant Women	8	8
Children's Medical and SCHIP	69	64
New Adult	18	22
Persons with Disabilities	0	0
Other Coverage	0	0
Monthly Medical and MH Expenditures - All Funds	\$23,286	\$23,953
General Fund-Federal	\$15,280	\$16,435
General Fund-State and Other Sources	\$8,006	\$7,519

DATA SOURCES: This report is based on the analysis of Automated Client Eligibility System (ACES) employer name data linked to ProviderOne eligibility data. ACES employer name information does not permit the identification of separately owned franchises operating under the same business name. The employer name information used in this report is self-reported; it is not a required element of the application for public assistance and is not independently verified by DSHS.

563. CHURCH AND DWIGHT

Clients and non-clients with dependents with Washington Apple Health coverage, by type of coverage

Associated Washington Apple Health (Medicaid) clients and estimated medical and mental health expenditures PREPARED BY: DSHS Research and Data Analysis Division, October 2021

Employed Medicaid clients and their Medicaid-covered dependents

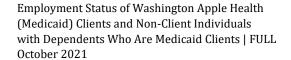
	January 2021	April 2021
Number of Employed Clients	12	12
Number Employed 0-91 Days with Firm	0	0
Number Employed 92-365 Days with Firm	3	4
Number Employed 366+ Days with Firm	9	8
Associated Medicaid Clients	43	45
Family Medical/Pregnant Women	4	3
Children's Medical and SCHIP	23	25
New Adult	16	17
Persons with Disabilities	0	0
Other Coverage	0	0
Monthly Medical and MH Expenditures - All Funds	\$12,315	\$12,663
General Fund-Federal	\$9,220	\$9,585
General Fund-State and Other Sources	\$3,095	\$3,077

Non-client individuals with dependents with Medicaid coverage

	January 2021	April 2021
Number of Employed Non-Clients	31	33
Number Employed 0-91 Days with Firm	0	0
Number Employed 92-365 Days with Firm	2	3
Number Employed 366+ Days with Firm	29	30
Associated Medicaid Clients	59	61
Family Medical/Pregnant Women	1	1
Children's Medical and SCHIP	54	56
New Adult	4	4
Persons with Disabilities	0	0
Other Coverage	0	0
Monthly Medical and MH Expenditures - All Funds	\$11,978	\$12,346
General Fund-Federal	\$7,029	\$7,240
General Fund-State and Other Sources	\$4,949	\$5,105

TOTAL

	January 2021	April 2021
Number of Employed Clients/Non-Clients	43	45
Number Employed 0-91 Days with Firm	0	0
Number Employed 92-365 Days with Firm	5	7
Number Employed 366+ Days with Firm	38	38
Associated Medicaid Clients	102	106
Family Medical/Pregnant Women	5	4
Children's Medical and SCHIP	77	81
New Adult	20	21
Persons with Disabilities	0	0
Other Coverage	0	0
Monthly Medical and MH Expenditures - All Funds	\$24,293	\$25,008
General Fund-Federal	\$16,249	\$16,826
General Fund-State and Other Sources	\$8,044	\$8,183



563. GESA CREDIT UNION

Clients and non-clients with dependents with Washington Apple Health coverage, by type of coverage

Associated Washington Apple Health (Medicaid) clients and estimated medical and mental health expenditures PREPARED BY: DSHS Research and Data Analysis Division, October 2021

Employed Medicaid clients and their Medicaid-covered dependents

	January 2021	April 2021
Number of Employed Clients	27	25
Number Employed 0-91 Days with Firm	2	1
Number Employed 92-365 Days with Firm	7	7
Number Employed 366+ Days with Firm	18	17
Associated Medicaid Clients	51	45
Family Medical/Pregnant Women	5	5
Children's Medical and SCHIP	30	25
New Adult	15	14
Persons with Disabilities	1	1
Other Coverage	0	0
Monthly Medical and MH Expenditures - All Funds	\$14,360	\$13,035
General Fund-Federal	\$10,051	\$9,225
General Fund-State and Other Sources	\$4,309	\$3,810

Non-client individuals with dependents with Medicaid coverage

	January 2021	April 2021
Number of Employed Non-Clients	18	18
Number Employed 0-91 Days with Firm	0	0
Number Employed 92-365 Days with Firm	1	1
Number Employed 366+ Days with Firm	17	17
Associated Medicaid Clients	28	28
Family Medical/Pregnant Women	0	0
Children's Medical and SCHIP	27	27
New Adult	0	0
Persons with Disabilities	1	1
Other Coverage	0	0
Monthly Medical and MH Expenditures - All Funds	\$5,439	\$5,707
General Fund-Federal	\$2,884	\$3,018
General Fund-State and Other Sources	\$2,555	\$2,689

TOTAL

	January 2021	April 2021
Number of Employed Clients/Non-Clients	45	43
Number Employed 0-91 Days with Firm	2	1
Number Employed 92-365 Days with Firm	8	8
Number Employed 366+ Days with Firm	35	34
Associated Medicaid Clients	79	73
Family Medical/Pregnant Women	5	5
Children's Medical and SCHIP	57	52
New Adult	15	14
Persons with Disabilities	2	2
Other Coverage	0	0
Monthly Medical and MH Expenditures - All Funds	\$19,799	\$18,742
General Fund-Federal	\$12,935	\$12,243
General Fund-State and Other Sources	\$6,864	\$6,499



563. KLINE GALLAND

Clients and non-clients with dependents with Washington Apple Health coverage, by type of coverage

Associated Washington Apple Health (Medicaid) clients and estimated medical and mental health expenditures PREPARED BY: DSHS Research and Data Analysis Division, October 2021

Employed Medicaid clients and their Medicaid-covered dependents

	January 2021	April 2021
Number of Employed Clients	19	17
Number Employed 0-91 Days with Firm	0	2
Number Employed 92-365 Days with Firm	3	2
Number Employed 366+ Days with Firm	16	13
Associated Medicaid Clients	54	54
Family Medical/Pregnant Women	5	6
Children's Medical and SCHIP	33	34
New Adult	16	14
Persons with Disabilities	0	0
Other Coverage	0	0
Monthly Medical and MH Expenditures - All Funds	\$14,583	\$14,393
General Fund-Federal	\$10,381	\$9,876
General Fund-State and Other Sources	\$4,201	\$4,517

Non-client individuals with dependents with Medicaid coverage

	January 2021	April 2021
Number of Employed Non-Clients	26	26
Number Employed 0-91 Days with Firm	0	0
Number Employed 92-365 Days with Firm	0	0
Number Employed 366+ Days with Firm	26	26
Associated Medicaid Clients	37	34
Family Medical/Pregnant Women	0	0
Children's Medical and SCHIP	36	33
New Adult	0	0
Persons with Disabilities	1	1
Other Coverage	0	0
Monthly Medical and MH Expenditures - All Funds	\$7,090	\$6,533
General Fund-Federal	\$3,902	\$3,651
General Fund-State and Other Sources	\$3,188	\$2,882

TOTAL

	January 2021	April 2021
Number of Employed Clients/Non-Clients	45	43
Number Employed 0-91 Days with Firm	0	2
Number Employed 92-365 Days with Firm	3	2
Number Employed 366+ Days with Firm	42	39
Associated Medicaid Clients	91	88
Family Medical/Pregnant Women	5	6
Children's Medical and SCHIP	69	67
New Adult	16	14
Persons with Disabilities	1	1
Other Coverage	0	0
Monthly Medical and MH Expenditures - All Funds	\$21,672	\$20,926
General Fund-Federal	\$14,283	\$13,527
General Fund-State and Other Sources	\$7,389	\$7,399

DATA SOURCES: This report is based on the analysis of Automated Client Eligibility System (ACES) employer name data linked to ProviderOne eligibility data. ACES employer name information does not permit the identification of separately owned franchises operating under the same business name. The employer name information used in this report is self-reported; it is not a required element of the application for public assistance and is not independently verified by DSHS.

563. LIFELINE CONNECTIONS

Clients and non-clients with dependents with Washington Apple Health coverage, by type of coverage

Associated Washington Apple Health (Medicaid) clients and estimated medical and mental health expenditures PREPARED BY: DSHS Research and Data Analysis Division, October 2021

Employed Medicaid clients and their Medicaid-covered dependents

	January 2021	April 2021
Number of Employed Clients	31	35
Number Employed 0-91 Days with Firm	2	3
Number Employed 92-365 Days with Firm	10	10
Number Employed 366+ Days with Firm	19	22
Associated Medicaid Clients	61	65
Family Medical/Pregnant Women	9	7
Children's Medical and SCHIP	23	24
New Adult	24	27
Persons with Disabilities	5	7
Other Coverage	0	0
Monthly Medical and MH Expenditures - All Funds	\$20,149	\$22,144
General Fund-Federal	\$14,668	\$16,240
General Fund-State and Other Sources	\$5,481	\$5,904

Non-client individuals with dependents with Medicaid coverage

	January 2021	April 2021
Number of Employed Non-Clients	11	11
Number Employed 0-91 Days with Firm	0	0
Number Employed 92-365 Days with Firm	0	0
Number Employed 366+ Days with Firm	11	11
Associated Medicaid Clients	14	14
Family Medical/Pregnant Women	0	0
Children's Medical and SCHIP	12	12
New Adult	2	2
Persons with Disabilities	0	0
Other Coverage	0	0
Monthly Medical and MH Expenditures - All Funds	\$3,014	\$3,015
General Fund-Federal	\$1,917	\$1,890
General Fund-State and Other Sources	\$1,096	\$1,125

TOTAL

	January 2021	April 2021
Number of Employed Clients/Non-Clients	42	46
Number Employed 0-91 Days with Firm	2	3
Number Employed 92-365 Days with Firm	10	10
Number Employed 366+ Days with Firm	30	33
Associated Medicaid Clients	75	79
Family Medical/Pregnant Women	9	7
Children's Medical and SCHIP	35	36
New Adult	26	29
Persons with Disabilities	5	7
Other Coverage	0	0
Monthly Medical and MH Expenditures - All Funds	\$23,162	\$25,159
General Fund-Federal	\$16,585	\$18,130
General Fund-State and Other Sources	\$6,577	\$7,029



563. REMAX

Clients and non-clients with dependents with Washington Apple Health coverage, by type of coverage

Associated Washington Apple Health (Medicaid) clients and estimated medical and mental health expenditures PREPARED BY: DSHS Research and Data Analysis Division, October 2021

Employed Medicaid clients and their Medicaid-covered dependents

	January 2021	April 2021
Number of Employed Clients	29	28
Number Employed 0-91 Days with Firm	0	0
Number Employed 92-365 Days with Firm	3	3
Number Employed 366+ Days with Firm	26	25
Associated Medicaid Clients	59	56
Family Medical/Pregnant Women	8	6
Children's Medical and SCHIP	26	23
New Adult	24	26
Persons with Disabilities	1	1
Other Coverage	0	0
Monthly Medical and MH Expenditures - All Funds	\$18,472	\$17,873
General Fund-Federal	\$13,830	\$13,913
General Fund-State and Other Sources	\$4,642	\$3,960

Non-client individuals with dependents with Medicaid coverage

	January 2021	April 2021
Number of Employed Non-Clients	15	16
Number Employed 0-91 Days with Firm	0	0
Number Employed 92-365 Days with Firm	0	0
Number Employed 366+ Days with Firm	15	16
Associated Medicaid Clients	18	20
Family Medical/Pregnant Women	0	0
Children's Medical and SCHIP	16	18
New Adult	2	2
Persons with Disabilities	0	0
Other Coverage	0	0
Monthly Medical and MH Expenditures - All Funds	\$3,745	\$4,111
General Fund-Federal	\$2,393	\$2,631
General Fund-State and Other Sources	\$1,353	\$1,481

TOTAL

	January 2021	April 2021
Number of Employed Clients/Non-Clients	44	44
Number Employed 0-91 Days with Firm	0	0
Number Employed 92-365 Days with Firm	3	3
Number Employed 366+ Days with Firm	41	41
Associated Medicaid Clients	77	76
Family Medical/Pregnant Women	8	6
Children's Medical and SCHIP	42	41
New Adult	26	28
Persons with Disabilities	1	1
Other Coverage	0	0
Monthly Medical and MH Expenditures - All Funds	\$22,218	\$21,985
General Fund-Federal	\$16,223	\$16,544
General Fund-State and Other Sources	\$5,995	\$5,441

DATA SOURCES: This report is based on the analysis of Automated Client Eligibility System (ACES) employer name data linked to ProviderOne eligibility data. ACES employer name information does not permit the identification of separately owned franchises operating under the same business name. The employer name information used in this report is self-reported; it is not a required element of the application for public assistance and is not independently verified by DSHS.

563. RUE 21

Clients and non-clients with dependents with Washington Apple Health coverage, by type of coverage

Associated Washington Apple Health (Medicaid) clients and estimated medical and mental health expenditures PREPARED BY: DSHS Research and Data Analysis Division, October 2021

Employed Medicaid clients and their Medicaid-covered dependents

	January 2021	April 2021
Number of Employed Clients	37	37
Number Employed 0-91 Days with Firm	5	2
Number Employed 92-365 Days with Firm	2	7
Number Employed 366+ Days with Firm	30	28
Associated Medicaid Clients	38	40
Family Medical/Pregnant Women	8	6
Children's Medical and SCHIP	10	12
New Adult	20	22
Persons with Disabilities	0	0
Other Coverage	0	0
Monthly Medical and MH Expenditures - All Funds	\$13,377	\$13,702
General Fund-Federal	\$10,517	\$11,062
General Fund-State and Other Sources	\$2,860	\$2,640

Non-client individuals with dependents with Medicaid coverage

	January 2021	April 2021
Number of Employed Non-Clients	6	8
Number Employed 0-91 Days with Firm	0	0
Number Employed 92-365 Days with Firm	0	0
Number Employed 366+ Days with Firm	6	8
Associated Medicaid Clients	9	10
Family Medical/Pregnant Women	0	0
Children's Medical and SCHIP	9	10
New Adult	0	0
Persons with Disabilities	0	0
Other Coverage	0	0
Monthly Medical and MH Expenditures - All Funds	\$1,660	\$1,843
General Fund-Federal	\$885	\$1,004
General Fund-State and Other Sources	\$775	\$839

TOTAL

	January 2021	April 2021
Number of Employed Clients/Non-Clients	43	45
Number Employed 0-91 Days with Firm	5	2
Number Employed 92-365 Days with Firm	2	7
Number Employed 366+ Days with Firm	36	36
Associated Medicaid Clients	47	50
Family Medical/Pregnant Women	8	6
Children's Medical and SCHIP	19	22
New Adult	20	22
Persons with Disabilities	0	0
Other Coverage	0	0
Monthly Medical and MH Expenditures - All Funds	\$15,037	\$15,545
General Fund-Federal	\$11,401	\$12,065
General Fund-State and Other Sources	\$3,635	\$3,479

DATA SOURCES: This report is based on the analysis of Automated Client Eligibility System (ACES) employer name data linked to ProviderOne eligibility data. ACES employer name information does not permit the identification of separately owned franchises operating under the same business name. The employer name information used in this report is self-reported; it is not a required element of the application for public assistance and is not independently verified by DSHS.

563. UNDERWOOD FRUIT

Clients and non-clients with dependents with Washington Apple Health coverage, by type of coverage

Associated Washington Apple Health (Medicaid) clients and estimated medical and mental health expenditures PREPARED BY: DSHS Research and Data Analysis Division, October 2021

Employed Medicaid clients and their Medicaid-covered dependents

	January 2021	April 2021
Number of Employed Clients	8	10
Number Employed 0-91 Days with Firm	0	1
Number Employed 92-365 Days with Firm	2	2
Number Employed 366+ Days with Firm	6	7
Associated Medicaid Clients	14	16
Family Medical/Pregnant Women	0	1
Children's Medical and SCHIP	5	6
New Adult	8	9
Persons with Disabilities	0	0
Other Coverage	1	0
Monthly Medical and MH Expenditures - All Funds	\$4,453	\$5,119
General Fund-Federal	\$3,690	\$4,282
General Fund-State and Other Sources	\$763	\$837

Non-client individuals with dependents with Medicaid coverage

	January 2021	April 2021
Number of Employed Non-Clients	36	34
Number Employed 0-91 Days with Firm	1	0
Number Employed 92-365 Days with Firm	3	1
Number Employed 366+ Days with Firm	32	33
Associated Medicaid Clients	45	41
Family Medical/Pregnant Women	0	0
Children's Medical and SCHIP	43	40
New Adult	2	1
Persons with Disabilities	0	0
Other Coverage	0	0
Monthly Medical and MH Expenditures - All Funds	\$8,638	\$7,692
General Fund-Federal	\$4,837	\$4,063
General Fund-State and Other Sources	\$3,801	\$3,629

TOTAL

	January 2021	April 2021
Number of Employed Clients/Non-Clients	44	44
Number Employed 0-91 Days with Firm	1	1
Number Employed 92-365 Days with Firm	5	3
Number Employed 366+ Days with Firm	38	40
Associated Medicaid Clients	59	57
Family Medical/Pregnant Women	0	1
Children's Medical and SCHIP	48	46
New Adult	10	10
Persons with Disabilities	0	0
Other Coverage	1	0
Monthly Medical and MH Expenditures - All Funds	\$13,091	\$12,811
General Fund-Federal	\$8,527	\$8,345
General Fund-State and Other Sources	\$4,564	\$4,466

DATA SOURCES: This report is based on the analysis of Automated Client Eligibility System (ACES) employer name data linked to ProviderOne eligibility data. ACES employer name information does not permit the identification of separately owned franchises operating under the same business name. The employer name information used in this report is self-reported; it is not a required element of the application for public assistance and is not independently verified by DSHS.

563. WASTE MANAGEMENT

Clients and non-clients with dependents with Washington Apple Health coverage, by type of coverage

Associated Washington Apple Health (Medicaid) clients and estimated medical and mental health expenditures PREPARED BY: DSHS Research and Data Analysis Division, October 2021

Employed Medicaid clients and their Medicaid-covered dependents

	January 2021	April 2021
Number of Employed Clients	18	17
Number Employed 0-91 Days with Firm	0	0
Number Employed 92-365 Days with Firm	0	0
Number Employed 366+ Days with Firm	18	17
Associated Medicaid Clients	61	56
Family Medical/Pregnant Women	7	5
Children's Medical and SCHIP	35	31
New Adult	18	19
Persons with Disabilities	1	1
Other Coverage	0	0
Monthly Medical and MH Expenditures - All Funds	\$17,322	\$16,139
General Fund-Federal	\$12,106	\$11,706
General Fund-State and Other Sources	\$5,216	\$4,433

Non-client individuals with dependents with Medicaid coverage

	January 2021	April 2021
Number of Employed Non-Clients	26	27
Number Employed 0-91 Days with Firm	0	0
Number Employed 92-365 Days with Firm	0	0
Number Employed 366+ Days with Firm	26	27
Associated Medicaid Clients	52	53
Family Medical/Pregnant Women	1	0
Children's Medical and SCHIP	49	50
New Adult	2	3
Persons with Disabilities	0	0
Other Coverage	0	0
Monthly Medical and MH Expenditures - All Funds	\$10,254	\$10,419
General Fund-Federal	\$5,812	\$6,058
General Fund-State and Other Sources	\$4,443	\$4,361

TOTAL

	January 2021	April 2021
Number of Employed Clients/Non-Clients	44	44
Number Employed 0-91 Days with Firm	0	0
Number Employed 92-365 Days with Firm	0	0
Number Employed 366+ Days with Firm	44	44
Associated Medicaid Clients	113	109
Family Medical/Pregnant Women	8	5
Children's Medical and SCHIP	84	81
New Adult	20	22
Persons with Disabilities	1	1
Other Coverage	0	0
Monthly Medical and MH Expenditures - All Funds	\$27,577	\$26,558
General Fund-Federal	\$17,918	\$17,764
General Fund-State and Other Sources	\$9,658	\$8,794

DATA SOURCES: This report is based on the analysis of Automated Client Eligibility System (ACES) employer name data linked to ProviderOne eligibility data. ACES employer name information does not permit the identification of separately owned franchises operating under the same business name. The employer name information used in this report is self-reported; it is not a required element of the application for public assistance and is not independently verified by DSHS.

563. ZUMIEZ INC

Clients and non-clients with dependents with Washington Apple Health coverage, by type of coverage

Associated Washington Apple Health (Medicaid) clients and estimated medical and mental health expenditures PREPARED BY: DSHS Research and Data Analysis Division, October 2021

Employed Medicaid clients and their Medicaid-covered dependents

	January 2021	April 2021
Number of Employed Clients	37	42
Number Employed 0-91 Days with Firm	2	3
Number Employed 92-365 Days with Firm	1	4
Number Employed 366+ Days with Firm	34	35
Associated Medicaid Clients	35	42
Family Medical/Pregnant Women	2	2
Children's Medical and SCHIP	6	8
New Adult	25	30
Persons with Disabilities	2	2
Other Coverage	0	0
Monthly Medical and MH Expenditures - All Funds	\$13,376	\$15,740
General Fund-Federal	\$11,473	\$13,612
General Fund-State and Other Sources	\$1,903	\$2,128

Non-client individuals with dependents with Medicaid coverage

	January 2021	April 2021
Number of Employed Non-Clients	4	5
Number Employed 0-91 Days with Firm	0	0
Number Employed 92-365 Days with Firm	0	0
Number Employed 366+ Days with Firm	4	5
Associated Medicaid Clients	6	8
Family Medical/Pregnant Women	0	0
Children's Medical and SCHIP	6	8
New Adult	0	0
Persons with Disabilities	0	0
Other Coverage	0	0
Monthly Medical and MH Expenditures - All Funds	\$1,102	\$1,467
General Fund-Federal	\$661	\$898
General Fund-State and Other Sources	\$441	\$569

TOTAL

	January 2021	April 2021
Number of Employed Clients/Non-Clients	41	47
Number Employed 0-91 Days with Firm	2	3
Number Employed 92-365 Days with Firm	1	4
Number Employed 366+ Days with Firm	38	40
Associated Medicaid Clients	41	50
Family Medical/Pregnant Women	2	2
Children's Medical and SCHIP	12	16
New Adult	25	30
Persons with Disabilities	2	2
Other Coverage	0	0
Monthly Medical and MH Expenditures - All Funds	\$14,478	\$17,207
General Fund-Federal	\$12,134	\$14,510
General Fund-State and Other Sources	\$2,344	\$2,697

DATA SOURCES: This report is based on the analysis of Automated Client Eligibility System (ACES) employer name data linked to ProviderOne eligibility data. ACES employer name information does not permit the identification of separately owned franchises operating under the same business name. The employer name information used in this report is self-reported; it is not a required element of the application for public assistance and is not independently verified by DSHS.

573. DOUBLE DIAMOND

Clients and non-clients with dependents with Washington Apple Health coverage, by type of coverage

Associated Washington Apple Health (Medicaid) clients and estimated medical and mental health expenditures PREPARED BY: DSHS Research and Data Analysis Division, October 2021

Employed Medicaid clients and their Medicaid-covered dependents

	January 2021	April 2021
Number of Employed Clients	6	6
Number Employed 0-91 Days with Firm	0	1
Number Employed 92-365 Days with Firm	0	1
Number Employed 366+ Days with Firm	6	4
Associated Medicaid Clients	15	18
Family Medical/Pregnant Women	2	2
Children's Medical and SCHIP	9	12
New Adult	4	4
Persons with Disabilities	0	0
Other Coverage	0	0
Monthly Medical and MH Expenditures - All Funds	\$4,101	\$4,655
General Fund-Federal	\$2,816	\$3,093
General Fund-State and Other Sources	\$1,285	\$1,562

Non-client individuals with dependents with Medicaid coverage

	January 2021	April 2021
Number of Employed Non-Clients	38	37
Number Employed 0-91 Days with Firm	0	0
Number Employed 92-365 Days with Firm	0	0
Number Employed 366+ Days with Firm	38	37
Associated Medicaid Clients	71	67
Family Medical/Pregnant Women	0	0
Children's Medical and SCHIP	67	63
New Adult	4	4
Persons with Disabilities	0	0
Other Coverage	0	0
Monthly Medical and MH Expenditures - All Funds	\$13,830	\$13,137
General Fund-Federal	\$7,705	\$7,387
General Fund-State and Other Sources	\$6,125	\$5,750

TOTAL

	January 2021	April 2021
Number of Employed Clients/Non-Clients	44	43
Number Employed 0-91 Days with Firm	0	1
Number Employed 92-365 Days with Firm	0	1
Number Employed 366+ Days with Firm	44	41
Associated Medicaid Clients	86	85
Family Medical/Pregnant Women	2	2
Children's Medical and SCHIP	76	75
New Adult	8	8
Persons with Disabilities	0	0
Other Coverage	0	0
Monthly Medical and MH Expenditures - All Funds	\$17,930	\$17,792
General Fund-Federal	\$10,521	\$10,480
General Fund-State and Other Sources	\$7,409	\$7,312

DATA SOURCES: This report is based on the analysis of Automated Client Eligibility System (ACES) employer name data linked to ProviderOne eligibility data. ACES employer name information does not permit the identification of separately owned franchises operating under the same business name. The employer name information used in this report is self-reported; it is not a required element of the application for public assistance and is not independently verified by DSHS.

573. MARYSVILLE SCHOOL DISTRICT

Clients and non-clients with dependents with Washington Apple Health coverage, by type of coverage

Associated Washington Apple Health (Medicaid) clients and estimated medical and mental health expenditures PREPARED BY: DSHS Research and Data Analysis Division, October 2021

Employed Medicaid clients and their Medicaid-covered dependents

	January 2021	April 2021
Number of Employed Clients	25	25
Number Employed 0-91 Days with Firm	1	0
Number Employed 92-365 Days with Firm	0	3
Number Employed 366+ Days with Firm	24	22
Associated Medicaid Clients	54	54
Family Medical/Pregnant Women	5	5
Children's Medical and SCHIP	29	28
New Adult	20	21
Persons with Disabilities	0	0
Other Coverage	0	0
Monthly Medical and MH Expenditures - All Funds	\$15,440	\$15,654
General Fund-Federal	\$11,548	\$11,847
General Fund-State and Other Sources	\$3,892	\$3,808

Non-client individuals with dependents with Medicaid coverage

	January 2021	April 2021
Number of Employed Non-Clients	18	19
Number Employed 0-91 Days with Firm	0	0
Number Employed 92-365 Days with Firm	0	1
Number Employed 366+ Days with Firm	18	18
Associated Medicaid Clients	28	31
Family Medical/Pregnant Women	1	1
Children's Medical and SCHIP	26	29
New Adult	1	1
Persons with Disabilities	0	0
Other Coverage	0	0
Monthly Medical and MH Expenditures - All Funds	\$5,618	\$6,172
General Fund-Federal	\$3,110	\$3,387
General Fund-State and Other Sources	\$2,508	\$2,785

TOTAL

	January 2021	April 2021
Number of Employed Clients/Non-Clients	43	44
Number Employed 0-91 Days with Firm	1	0
Number Employed 92-365 Days with Firm	0	4
Number Employed 366+ Days with Firm	42	40
Associated Medicaid Clients	82	85
Family Medical/Pregnant Women	6	6
Children's Medical and SCHIP	55	57
New Adult	21	22
Persons with Disabilities	0	0
Other Coverage	0	0
Monthly Medical and MH Expenditures - All Funds	\$21,058	\$21,827
General Fund-Federal	\$14,658	\$15,234
General Fund-State and Other Sources	\$6,400	\$6,593

DATA SOURCES: This report is based on the analysis of Automated Client Eligibility System (ACES) employer name data linked to ProviderOne eligibility data. ACES employer name information does not permit the identification of separately owned franchises operating under the same business name. The employer name information used in this report is self-reported; it is not a required element of the application for public assistance and is not independently verified by DSHS.

573. OLYMPIC MANAGEMENT COMPANY

Clients and non-clients with dependents with Washington Apple Health coverage, by type of coverage

Associated Washington Apple Health (Medicaid) clients and estimated medical and mental health expenditures PREPARED BY: DSHS Research and Data Analysis Division, October 2021

Employed Medicaid clients and their Medicaid-covered dependents

	January 2021	April 2021
Number of Employed Clients	21	20
Number Employed 0-91 Days with Firm	0	0
Number Employed 92-365 Days with Firm	5	4
Number Employed 366+ Days with Firm	16	16
Associated Medicaid Clients	29	27
Family Medical/Pregnant Women	6	5
Children's Medical and SCHIP	11	10
New Adult	12	12
Persons with Disabilities	0	0
Other Coverage	0	0
Monthly Medical and MH Expenditures - All Funds	\$9,529	\$8,924
General Fund-Federal	\$7,062	\$6,759
General Fund-State and Other Sources	\$2,468	\$2,165

Non-client individuals with dependents with Medicaid coverage

	January 2021	April 2021
Number of Employed Non-Clients	23	23
Number Employed 0-91 Days with Firm	0	0
Number Employed 92-365 Days with Firm	1	1
Number Employed 366+ Days with Firm	22	22
Associated Medicaid Clients	34	33
Family Medical/Pregnant Women	1	0
Children's Medical and SCHIP	31	31
New Adult	2	2
Persons with Disabilities	0	0
Other Coverage	0	0
Monthly Medical and MH Expenditures - All Funds	\$6,930	\$6,508
General Fund-Federal	\$4,122	\$3,911
General Fund-State and Other Sources	\$2,807	\$2,597

TOTAL

	January 2021	April 2021
Number of Employed Clients/Non-Clients	44	43
Number Employed 0-91 Days with Firm	0	0
Number Employed 92-365 Days with Firm	6	5
Number Employed 366+ Days with Firm	38	38
Associated Medicaid Clients	63	60
Family Medical/Pregnant Women	7	5
Children's Medical and SCHIP	42	41
New Adult	14	14
Persons with Disabilities	0	0
Other Coverage	0	0
Monthly Medical and MH Expenditures - All Funds	\$16,459	\$15,432
General Fund-Federal	\$11,184	\$10,670
General Fund-State and Other Sources	\$5,275	\$4,762

DATA SOURCES: This report is based on the analysis of Automated Client Eligibility System (ACES) employer name data linked to ProviderOne eligibility data. ACES employer name information does not permit the identification of separately owned franchises operating under the same business name. The employer name information used in this report is self-reported; it is not a required element of the application for public assistance and is not independently verified by DSHS.

573. PARTY CITY

Clients and non-clients with dependents with Washington Apple Health coverage, by type of coverage

Associated Washington Apple Health (Medicaid) clients and estimated medical and mental health expenditures PREPARED BY: DSHS Research and Data Analysis Division, October 2021

Employed Medicaid clients and their Medicaid-covered dependents

	January 2021	April 2021
Number of Employed Clients	35	38
Number Employed 0-91 Days with Firm	0	0
Number Employed 92-365 Days with Firm	7	11
Number Employed 366+ Days with Firm	28	27
Associated Medicaid Clients	45	46
Family Medical/Pregnant Women	3	3
Children's Medical and SCHIP	15	15
New Adult	27	28
Persons with Disabilities	0	0
Other Coverage	0	0
Monthly Medical and MH Expenditures - All Funds	\$14,802	\$15,201
General Fund-Federal	\$12,569	\$12,960
General Fund-State and Other Sources	\$2,233	\$2,241

Non-client individuals with dependents with Medicaid coverage

	January 2021	April 2021
Number of Employed Non-Clients	7	7
Number Employed 0-91 Days with Firm	0	0
Number Employed 92-365 Days with Firm	0	0
Number Employed 366+ Days with Firm	7	7
Associated Medicaid Clients	6	6
Family Medical/Pregnant Women	0	0
Children's Medical and SCHIP	6	6
New Adult	0	0
Persons with Disabilities	0	0
Other Coverage	0	0
Monthly Medical and MH Expenditures - All Funds	\$1,109	\$1,109
General Fund-Federal	\$554	\$554
General Fund-State and Other Sources	\$554	\$554

TOTAL

	January 2021	April 2021
Number of Employed Clients/Non-Clients	42	45
Number Employed 0-91 Days with Firm	0	0
Number Employed 92-365 Days with Firm	7	11
Number Employed 366+ Days with Firm	35	34
Associated Medicaid Clients	51	52
Family Medical/Pregnant Women	3	3
Children's Medical and SCHIP	21	21
New Adult	27	28
Persons with Disabilities	0	0
Other Coverage	0	0
Monthly Medical and MH Expenditures - All Funds	\$15,911	\$16,310
General Fund-Federal	\$13,123	\$13,514
General Fund-State and Other Sources	\$2,788	\$2,796

DATA SOURCES: This report is based on the analysis of Automated Client Eligibility System (ACES) employer name data linked to ProviderOne eligibility data. ACES employer name information does not permit the identification of separately owned franchises operating under the same business name. The employer name information used in this report is self-reported; it is not a required element of the application for public assistance and is not independently verified by DSHS.

573. PESHASTIN HI-UP

Clients and non-clients with dependents with Washington Apple Health coverage, by type of coverage

Associated Washington Apple Health (Medicaid) clients and estimated medical and mental health expenditures PREPARED BY: DSHS Research and Data Analysis Division, October 2021

Employed Medicaid clients and their Medicaid-covered dependents

	January 2021	April 2021
Number of Employed Clients	17	15
Number Employed 0-91 Days with Firm	0	0
Number Employed 92-365 Days with Firm	6	5
Number Employed 366+ Days with Firm	11	10
Associated Medicaid Clients	38	33
Family Medical/Pregnant Women	1	1
Children's Medical and SCHIP	17	14
New Adult	20	18
Persons with Disabilities	0	0
Other Coverage	0	0
Monthly Medical and MH Expenditures - All Funds	\$11,538	\$10,186
General Fund-Federal	\$9,597	\$8,538
General Fund-State and Other Sources	\$1,941	\$1,648

Non-client individuals with dependents with Medicaid coverage

	January 2021	April 2021
Number of Employed Non-Clients	29	26
Number Employed 0-91 Days with Firm	1	0
Number Employed 92-365 Days with Firm	2	4
Number Employed 366+ Days with Firm	26	22
Associated Medicaid Clients	51	35
Family Medical/Pregnant Women	1	0
Children's Medical and SCHIP	48	32
New Adult	2	3
Persons with Disabilities	0	0
Other Coverage	0	0
Monthly Medical and MH Expenditures - All Funds	\$9,896	\$7,098
General Fund-Federal	\$5,300	\$4,315
General Fund-State and Other Sources	\$4,597	\$2,782

TOTAL

	January 2021	April 2021
Number of Employed Clients/Non-Clients	46	41
Number Employed 0-91 Days with Firm	1	0
Number Employed 92-365 Days with Firm	8	9
Number Employed 366+ Days with Firm	37	32
Associated Medicaid Clients	89	68
Family Medical/Pregnant Women	2	1
Children's Medical and SCHIP	65	46
New Adult	22	21
Persons with Disabilities	0	0
Other Coverage	0	0
Monthly Medical and MH Expenditures - All Funds	\$21,435	\$17,284
General Fund-Federal	\$14,897	\$12,854
General Fund-State and Other Sources	\$6,538	\$4,430

DATA SOURCES: This report is based on the analysis of Automated Client Eligibility System (ACES) employer name data linked to ProviderOne eligibility data. ACES employer name information does not permit the identification of separately owned franchises operating under the same business name. The employer name information used in this report is self-reported; it is not a required element of the application for public assistance and is not independently verified by DSHS.

573. SKAGIT VALLEY COLLEGE

Clients and non-clients with dependents with Washington Apple Health coverage, by type of coverage

Associated Washington Apple Health (Medicaid) clients and estimated medical and mental health expenditures PREPARED BY: DSHS Research and Data Analysis Division, October 2021

Employed Medicaid clients and their Medicaid-covered dependents

	January 2021	April 2021
Number of Employed Clients	28	28
Number Employed 0-91 Days with Firm	0	1
Number Employed 92-365 Days with Firm	1	2
Number Employed 366+ Days with Firm	27	25
Associated Medicaid Clients	52	49
Family Medical/Pregnant Women	5	4
Children's Medical and SCHIP	20	17
New Adult	23	25
Persons with Disabilities	4	3
Other Coverage	0	0
Monthly Medical and MH Expenditures - All Funds	\$17,886	\$16,980
General Fund-Federal	\$13,345	\$13,275
General Fund-State and Other Sources	\$4,541	\$3,705

Non-client individuals with dependents with Medicaid coverage

	January 2021	April 2021
Number of Employed Non-Clients	15	16
Number Employed 0-91 Days with Firm	0	0
Number Employed 92-365 Days with Firm	0	0
Number Employed 366+ Days with Firm	15	16
Associated Medicaid Clients	22	22
Family Medical/Pregnant Women	0	0
Children's Medical and SCHIP	20	20
New Adult	1	1
Persons with Disabilities	0	0
Other Coverage	1	1
Monthly Medical and MH Expenditures - All Funds	\$4,392	\$4,398
General Fund-Federal	\$2,409	\$2,330
General Fund-State and Other Sources	\$1,983	\$2,068

TOTAL

	January 2021	April 2021
Number of Employed Clients/Non-Clients	43	44
Number Employed 0-91 Days with Firm	0	1
Number Employed 92-365 Days with Firm	1	2
Number Employed 366+ Days with Firm	42	41
Associated Medicaid Clients	74	71
Family Medical/Pregnant Women	5	4
Children's Medical and SCHIP	40	37
New Adult	24	26
Persons with Disabilities	4	3
Other Coverage	1	1
Monthly Medical and MH Expenditures - All Funds	\$22,278	\$21,377
General Fund-Federal	\$15,754	\$15,605
General Fund-State and Other Sources	\$6,523	\$5,773

DATA SOURCES: This report is based on the analysis of Automated Client Eligibility System (ACES) employer name data linked to ProviderOne eligibility data. ACES employer name information does not permit the identification of separately owned franchises operating under the same business name. The employer name information used in this report is self-reported; it is not a required element of the application for public assistance and is not independently verified by DSHS.

573. TAPANI INC

Clients and non-clients with dependents with Washington Apple Health coverage, by type of coverage

Associated Washington Apple Health (Medicaid) clients and estimated medical and mental health expenditures PREPARED BY: DSHS Research and Data Analysis Division, October 2021

Employed Medicaid clients and their Medicaid-covered dependents

	January 2021	April 2021
Number of Employed Clients	9	8
Number Employed 0-91 Days with Firm	1	0
Number Employed 92-365 Days with Firm	0	1
Number Employed 366+ Days with Firm	8	7
Associated Medicaid Clients	38	39
Family Medical/Pregnant Women	2	1
Children's Medical and SCHIP	24	26
New Adult	12	12
Persons with Disabilities	0	0
Other Coverage	0	0
Monthly Medical and MH Expenditures - All Funds	\$10,061	\$10,012
General Fund-Federal	\$7,355	\$7,303
General Fund-State and Other Sources	\$2,706	\$2,709

Non-client individuals with dependents with Medicaid coverage

	January 2021	April 2021
Number of Employed Non-Clients	35	35
Number Employed 0-91 Days with Firm	0	0
Number Employed 92-365 Days with Firm	1	0
Number Employed 366+ Days with Firm	34	35
Associated Medicaid Clients	154	157
Family Medical/Pregnant Women	4	4
Children's Medical and SCHIP	144	147
New Adult	6	6
Persons with Disabilities	0	0
Other Coverage	0	0
Monthly Medical and MH Expenditures - All Funds	\$30,641	\$31,207
General Fund-Federal	\$17,210	\$17,328
General Fund-State and Other Sources	\$13,431	\$13,879

TOTAL

	January 2021	April 2021
Number of Employed Clients/Non-Clients	44	43
Number Employed 0-91 Days with Firm	1	0
Number Employed 92-365 Days with Firm	1	1
Number Employed 366+ Days with Firm	42	42
Associated Medicaid Clients	192	196
Family Medical/Pregnant Women	6	5
Children's Medical and SCHIP	168	173
New Adult	18	18
Persons with Disabilities	0	0
Other Coverage	0	0
Monthly Medical and MH Expenditures - All Funds	\$40,702	\$41,218
General Fund-Federal	\$24,565	\$24,631
General Fund-State and Other Sources	\$16,137	\$16,587

DATA SOURCES: This report is based on the analysis of Automated Client Eligibility System (ACES) employer name data linked to ProviderOne eligibility data. ACES employer name information does not permit the identification of separately owned franchises operating under the same business name. The employer name information used in this report is self-reported; it is not a required element of the application for public assistance and is not independently verified by DSHS.

573. WASHINGTON FEDERAL

Clients and non-clients with dependents with Washington Apple Health coverage, by type of coverage

Associated Washington Apple Health (Medicaid) clients and estimated medical and mental health expenditures PREPARED BY: DSHS Research and Data Analysis Division, October 2021

Employed Medicaid clients and their Medicaid-covered dependents

	January 2021	April 2021
Number of Employed Clients	21	23
Number Employed 0-91 Days with Firm	0	0
Number Employed 92-365 Days with Firm	2	1
Number Employed 366+ Days with Firm	19	22
Associated Medicaid Clients	57	71
Family Medical/Pregnant Women	5	6
Children's Medical and SCHIP	32	41
New Adult	20	24
Persons with Disabilities	0	0
Other Coverage	0	0
Monthly Medical and MH Expenditures - All Funds	\$15,995	\$19,674
General Fund-Federal	\$11,826	\$14,431
General Fund-State and Other Sources	\$4,169	\$5,243

Non-client individuals with dependents with Medicaid coverage

	January 2021	April 2021
Number of Employed Non-Clients	21	22
Number Employed 0-91 Days with Firm	0	0
Number Employed 92-365 Days with Firm	2	1
Number Employed 366+ Days with Firm	19	21
Associated Medicaid Clients	29	29
Family Medical/Pregnant Women	0	0
Children's Medical and SCHIP	29	29
New Adult	0	0
Persons with Disabilities	0	0
Other Coverage	0	0
Monthly Medical and MH Expenditures - All Funds	\$5,352	\$5,351
General Fund-Federal	\$2,786	\$2,812
General Fund-State and Other Sources	\$2,566	\$2,538

TOTAL

	January 2021	April 2021
Number of Employed Clients/Non-Clients	42	45
Number Employed 0-91 Days with Firm	0	0
Number Employed 92-365 Days with Firm	4	2
Number Employed 366+ Days with Firm	38	43
Associated Medicaid Clients	86	100
Family Medical/Pregnant Women	5	6
Children's Medical and SCHIP	61	70
New Adult	20	24
Persons with Disabilities	0	0
Other Coverage	0	0
Monthly Medical and MH Expenditures - All Funds	\$21,347	\$25,025
General Fund-Federal	\$14,611	\$17,243
General Fund-State and Other Sources	\$6,736	\$7,781

581. AMERICAN EAGLE

Clients and non-clients with dependents with Washington Apple Health coverage, by type of coverage

Associated Washington Apple Health (Medicaid) clients and estimated medical and mental health expenditures PREPARED BY: DSHS Research and Data Analysis Division, October 2021

Employed Medicaid clients and their Medicaid-covered dependents

	January 2021	April 2021
Number of Employed Clients	35	38
Number Employed 0-91 Days with Firm	1	0
Number Employed 92-365 Days with Firm	1	4
Number Employed 366+ Days with Firm	33	34
Associated Medicaid Clients	38	43
Family Medical/Pregnant Women	6	6
Children's Medical and SCHIP	11	13
New Adult	21	24
Persons with Disabilities	0	0
Other Coverage	0	0
Monthly Medical and MH Expenditures - All Funds	\$12,933	\$14,499
General Fund-Federal	\$10,486	\$11,843
General Fund-State and Other Sources	\$2,447	\$2,656

Non-client individuals with dependents with Medicaid coverage

	January 2021	April 2021
Number of Employed Non-Clients	7	6
Number Employed 0-91 Days with Firm	0	0
Number Employed 92-365 Days with Firm	1	0
Number Employed 366+ Days with Firm	6	6
Associated Medicaid Clients	8	7
Family Medical/Pregnant Women	0	0
Children's Medical and SCHIP	8	7
New Adult	0	0
Persons with Disabilities	0	0
Other Coverage	0	0
Monthly Medical and MH Expenditures - All Funds	\$1,477	\$1,292
General Fund-Federal	\$766	\$673
General Fund-State and Other Sources	\$711	\$618

TOTAL

	January 2021	April 2021
Number of Employed Clients/Non-Clients	42	44
Number Employed 0-91 Days with Firm	1	0
Number Employed 92-365 Days with Firm	2	4
Number Employed 366+ Days with Firm	39	40
Associated Medicaid Clients	46	50
Family Medical/Pregnant Women	6	6
Children's Medical and SCHIP	19	20
New Adult	21	24
Persons with Disabilities	0	0
Other Coverage	0	0
Monthly Medical and MH Expenditures - All Funds	\$14,410	\$15,791
General Fund-Federal	\$11,252	\$12,517
General Fund-State and Other Sources	\$3,158	\$3,274

581. EMPLOYMENT SECURITY DEPT

Clients and non-clients with dependents with Washington Apple Health coverage, by type of coverage Associated Washington Apple Health (Medicaid) clients and estimated medical and mental health expenditures PREPARED BY: DSHS Research and Data Analysis Division, October 2021

Employed Medicaid clients and their Medicaid-covered dependents

	January 2021	April 2021
Number of Employed Clients	27	28
Number Employed 0-91 Days with Firm	1	1
Number Employed 92-365 Days with Firm	20	21
Number Employed 366+ Days with Firm	6	6
Associated Medicaid Clients	77	80
Family Medical/Pregnant Women	8	6
Children's Medical and SCHIP	43	44
New Adult	25	29
Persons with Disabilities	1	1
Other Coverage	0	0
Monthly Medical and MH Expenditures - All Funds	\$22,013	\$22,951
General Fund-Federal	\$15,792	\$17,026
General Fund-State and Other Sources	\$6,221	\$5,925

Non-client individuals with dependents with Medicaid coverage

	January 2021	April 2021
Number of Employed Non-Clients	15	16
Number Employed 0-91 Days with Firm	0	0
Number Employed 92-365 Days with Firm	4	4
Number Employed 366+ Days with Firm	11	12
Associated Medicaid Clients	30	32
Family Medical/Pregnant Women	1	1
Children's Medical and SCHIP	26	28
New Adult	2	2
Persons with Disabilities	0	0
Other Coverage	1	1
Monthly Medical and MH Expenditures - All Funds	\$6,323	\$6,689
General Fund-Federal	\$3,539	\$3,776
General Fund-State and Other Sources	\$2,784	\$2,912

TOTAL

	January 2021	April 2021
Number of Employed Clients/Non-Clients	42	44
Number Employed 0-91 Days with Firm	1	1
Number Employed 92-365 Days with Firm	24	25
Number Employed 366+ Days with Firm	17	18
Associated Medicaid Clients	107	112
Family Medical/Pregnant Women	9	7
Children's Medical and SCHIP	69	72
New Adult	27	31
Persons with Disabilities	1	1
Other Coverage	1	1
Monthly Medical and MH Expenditures - All Funds	\$28,336	\$29,639
General Fund-Federal	\$19,330	\$20,802
General Fund-State and Other Sources	\$9,005	\$8,837

581. HCSG WEST LLC

Clients and non-clients with dependents with Washington Apple Health coverage, by type of coverage

Associated Washington Apple Health (Medicaid) clients and estimated medical and mental health expenditures PREPARED BY: DSHS Research and Data Analysis Division, October 2021

Employed Medicaid clients and their Medicaid-covered dependents

	January 2021	April 2021
Number of Employed Clients	32	37
Number Employed 0-91 Days with Firm	0	1
Number Employed 92-365 Days with Firm	3	6
Number Employed 366+ Days with Firm	29	30
Associated Medicaid Clients	64	74
Family Medical/Pregnant Women	2	4
Children's Medical and SCHIP	30	36
New Adult	32	33
Persons with Disabilities	0	1
Other Coverage	0	0
Monthly Medical and MH Expenditures - All Funds	\$19,147	\$22,225
General Fund-Federal	\$15,698	\$17,429
General Fund-State and Other Sources	\$3,449	\$4,796

Non-client individuals with dependents with Medicaid coverage

	January 2021	April 2021
Number of Employed Non-Clients	9	8
Number Employed 0-91 Days with Firm	0	0
Number Employed 92-365 Days with Firm	1	0
Number Employed 366+ Days with Firm	8	8
Associated Medicaid Clients	18	15
Family Medical/Pregnant Women	0	0
Children's Medical and SCHIP	16	13
New Adult	1	1
Persons with Disabilities	0	0
Other Coverage	1	1
Monthly Medical and MH Expenditures - All Funds	\$3,658	\$3,104
General Fund-Federal	\$1,960	\$1,683
General Fund-State and Other Sources	\$1,698	\$1,421

TOTAL

	January 2021	April 2021
Number of Employed Clients/Non-Clients	41	45
Number Employed 0-91 Days with Firm	0	1
Number Employed 92-365 Days with Firm	4	6
Number Employed 366+ Days with Firm	37	38
Associated Medicaid Clients	82	89
Family Medical/Pregnant Women	2	4
Children's Medical and SCHIP	46	49
New Adult	33	34
Persons with Disabilities	0	1
Other Coverage	1	1
Monthly Medical and MH Expenditures - All Funds	\$22,805	\$25,329
General Fund-Federal	\$17,659	\$19,112
General Fund-State and Other Sources	\$5,147	\$6,217

DATA SOURCES: This report is based on the analysis of Automated Client Eligibility System (ACES) employer name data linked to ProviderOne eligibility data. ACES employer name information does not permit the identification of separately owned franchises operating under the same business name. The employer name information used in this report is self-reported; it is not a required element of the application for public assistance and is not independently verified by DSHS.

581. NEIGHBORHOOD HOUSE

Clients and non-clients with dependents with Washington Apple Health coverage, by type of coverage Associated Washington Apple Health (Medicaid) clients and estimated medical and mental health expenditures PREPARED BY: DSHS Research and Data Analysis Division, October 2021

Employed Medicaid clients and their Medicaid-covered dependents


	January 2021	April 2021
Number of Employed Clients	22	22
Number Employed 0-91 Days with Firm	1	1
Number Employed 92-365 Days with Firm	4	4
Number Employed 366+ Days with Firm	17	17
Associated Medicaid Clients	72	70
Family Medical/Pregnant Women	9	8
Children's Medical and SCHIP	46	45
New Adult	16	16
Persons with Disabilities	1	1
Other Coverage	0	0
Monthly Medical and MH Expenditures - All Funds	\$18,848	\$18,242
General Fund-Federal	\$12,487	\$12,184
General Fund-State and Other Sources	\$6,362	\$6,059

Non-client individuals with dependents with Medicaid coverage

	January 2021	April 2021
Number of Employed Non-Clients	21	21
Number Employed 0-91 Days with Firm	0	0
Number Employed 92-365 Days with Firm	0	0
Number Employed 366+ Days with Firm	21	21
Associated Medicaid Clients	37	37
Family Medical/Pregnant Women	0	0
Children's Medical and SCHIP	36	36
New Adult	1	1
Persons with Disabilities	0	0
Other Coverage	0	0
Monthly Medical and MH Expenditures - All Funds	\$7,039	\$7,039
General Fund-Federal	\$3,903	\$3,903
General Fund-State and Other Sources	\$3,136	\$3,136

TOTAL

	January 2021	April 2021
Number of Employed Clients/Non-Clients	43	43
Number Employed 0-91 Days with Firm	1	1
Number Employed 92-365 Days with Firm	4	4
Number Employed 366+ Days with Firm	38	38
Associated Medicaid Clients	109	107
Family Medical/Pregnant Women	9	8
Children's Medical and SCHIP	82	81
New Adult	17	17
Persons with Disabilities	1	1
Other Coverage	0	0
Monthly Medical and MH Expenditures - All Funds	\$25,888	\$25,282
General Fund-Federal	\$16,390	\$16,087
General Fund-State and Other Sources	\$9,498	\$9,195



581. NOOKSACK INDIAN TRIBE

Clients and non-clients with dependents with Washington Apple Health coverage, by type of coverage

Associated Washington Apple Health (Medicaid) clients and estimated medical and mental health expenditures PREPARED BY: DSHS Research and Data Analysis Division, October 2021

Employed Medicaid clients and their Medicaid-covered dependents

	January 2021	April 2021
Number of Employed Clients	20	23
Number Employed 0-91 Days with Firm	0	0
Number Employed 92-365 Days with Firm	1	2
Number Employed 366+ Days with Firm	19	21
Associated Medicaid Clients	46	53
Family Medical/Pregnant Women	4	5
Children's Medical and SCHIP	25	28
New Adult	17	20
Persons with Disabilities	0	0
Other Coverage	0	0
Monthly Medical and MH Expenditures - All Funds	\$13,084	\$15,256
General Fund-Federal	\$9,796	\$11,456
General Fund-State and Other Sources	\$3,288	\$3,800

Non-client individuals with dependents with Medicaid coverage

	January 2021	April 2021
Number of Employed Non-Clients	22	21
Number Employed 0-91 Days with Firm	0	0
Number Employed 92-365 Days with Firm	0	0
Number Employed 366+ Days with Firm	22	21
Associated Medicaid Clients	46	42
Family Medical/Pregnant Women	0	0
Children's Medical and SCHIP	41	38
New Adult	4	3
Persons with Disabilities	1	1
Other Coverage	0	0
Monthly Medical and MH Expenditures - All Funds	\$9,875	\$8,922
General Fund-Federal	\$6,087	\$5,419
General Fund-State and Other Sources	\$3,788	\$3,502

TOTAL

	January 2021	April 2021
Number of Employed Clients/Non-Clients	42	44
Number Employed 0-91 Days with Firm	0	0
Number Employed 92-365 Days with Firm	1	2
Number Employed 366+ Days with Firm	41	42
Associated Medicaid Clients	92	95
Family Medical/Pregnant Women	4	5
Children's Medical and SCHIP	66	66
New Adult	21	23
Persons with Disabilities	1	1
Other Coverage	0	0
Monthly Medical and MH Expenditures - All Funds	\$22,959	\$24,177
General Fund-Federal	\$15,883	\$16,875
General Fund-State and Other Sources	\$7,076	\$7,302

581. NORTH STAR RESTAURANTS INC

Clients and non-clients with dependents with Washington Apple Health coverage, by type of coverage Associated Washington Apple Health (Medicaid) clients and estimated medical and mental health expenditures PREPARED BY: DSHS Research and Data Analysis Division, October 2021

Employed Medicaid clients and their Medicaid-covered dependents

	January 2021	April 2021
Number of Employed Clients	27	34
Number Employed 0-91 Days with Firm	1	1
Number Employed 92-365 Days with Firm	3	6
Number Employed 366+ Days with Firm	23	27
Associated Medicaid Clients	39	43
Family Medical/Pregnant Women	6	5
Children's Medical and SCHIP	20	21
New Adult	13	17
Persons with Disabilities	0	0
Other Coverage	0	0
Monthly Medical and MH Expenditures - All Funds	\$11,407	\$12,766
General Fund-Federal	\$8,192	\$9,637
General Fund-State and Other Sources	\$3,215	\$3,129

Non-client individuals with dependents with Medicaid coverage

	January 2021	April 2021
Number of Employed Non-Clients	13	12
Number Employed 0-91 Days with Firm	1	0
Number Employed 92-365 Days with Firm	0	1
Number Employed 366+ Days with Firm	12	11
Associated Medicaid Clients	16	16
Family Medical/Pregnant Women	0	0
Children's Medical and SCHIP	16	16
New Adult	0	0
Persons with Disabilities	0	0
Other Coverage	0	0
Monthly Medical and MH Expenditures - All Funds	\$2,957	\$2,912
General Fund-Federal	\$1,479	\$1,400
General Fund-State and Other Sources	\$1,479	\$1,512

TOTAL

	January 2021	April 2021
Number of Employed Clients/Non-Clients	40	46
Number Employed 0-91 Days with Firm	2	1
Number Employed 92-365 Days with Firm	3	7
Number Employed 366+ Days with Firm	35	38
Associated Medicaid Clients	55	59
Family Medical/Pregnant Women	6	5
Children's Medical and SCHIP	36	37
New Adult	13	17
Persons with Disabilities	0	0
Other Coverage	0	0
Monthly Medical and MH Expenditures - All Funds	\$14,364	\$15,678
General Fund-Federal	\$9,670	\$11,037
General Fund-State and Other Sources	\$4,694	\$4,641

DATA SOURCES: This report is based on the analysis of Automated Client Eligibility System (ACES) employer name data linked to ProviderOne eligibility data. ACES employer name information does not permit the identification of separately owned franchises operating under the same business name. The employer name information used in this report is self-reported; it is not a required element of the application for public assistance and is not independently verified by DSHS.

581. PF CHANGS

Clients and non-clients with dependents with Washington Apple Health coverage, by type of coverage

Associated Washington Apple Health (Medicaid) clients and estimated medical and mental health expenditures PREPARED BY: DSHS Research and Data Analysis Division, October 2021

Employed Medicaid clients and their Medicaid-covered dependents

	January 2021	April 2021
Number of Employed Clients	34	32
Number Employed 0-91 Days with Firm	0	0
Number Employed 92-365 Days with Firm	5	4
Number Employed 366+ Days with Firm	29	28
Associated Medicaid Clients	47	40
Family Medical/Pregnant Women	5	3
Children's Medical and SCHIP	13	9
New Adult	28	27
Persons with Disabilities	1	1
Other Coverage	0	0
Monthly Medical and MH Expenditures - All Funds	\$16,586	\$14,606
General Fund-Federal	\$13,652	\$12,471
General Fund-State and Other Sources	\$2,934	\$2,135

Non-client individuals with dependents with Medicaid coverage

	January 2021	April 2021
Number of Employed Non-Clients	10	10
Number Employed 0-91 Days with Firm	0	0
Number Employed 92-365 Days with Firm	0	0
Number Employed 366+ Days with Firm	10	10
Associated Medicaid Clients	13	16
Family Medical/Pregnant Women	0	0
Children's Medical and SCHIP	13	16
New Adult	0	0
Persons with Disabilities	0	0
Other Coverage	0	0
Monthly Medical and MH Expenditures - All Funds	\$2,399	\$2,948
General Fund-Federal	\$1,254	\$1,611
General Fund-State and Other Sources	\$1,145	\$1,337

TOTAL

	January 2021	April 2021
Number of Employed Clients/Non-Clients	44	42
Number Employed 0-91 Days with Firm	0	0
Number Employed 92-365 Days with Firm	5	4
Number Employed 366+ Days with Firm	39	38
Associated Medicaid Clients	60	56
Family Medical/Pregnant Women	5	3
Children's Medical and SCHIP	26	25
New Adult	28	27
Persons with Disabilities	1	1
Other Coverage	0	0
Monthly Medical and MH Expenditures - All Funds	\$18,985	\$17,554
General Fund-Federal	\$14,907	\$14,082
General Fund-State and Other Sources	\$4,078	\$3,472

DATA SOURCES: This report is based on the analysis of Automated Client Eligibility System (ACES) employer name data linked to ProviderOne eligibility data. ACES employer name information does not permit the identification of separately owned franchises operating under the same business name. The employer name information used in this report is self-reported; it is not a required element of the application for public assistance and is not independently verified by DSHS.

581. PIERCE COUNTY SECURITY

Clients and non-clients with dependents with Washington Apple Health coverage, by type of coverage

Associated Washington Apple Health (Medicaid) clients and estimated medical and mental health expenditures PREPARED BY: DSHS Research and Data Analysis Division, October 2021

Employed Medicaid clients and their Medicaid-covered dependents

	January 2021	April 2021
Number of Employed Clients	31	32
Number Employed 0-91 Days with Firm	1	1
Number Employed 92-365 Days with Firm	4	5
Number Employed 366+ Days with Firm	26	26
Associated Medicaid Clients	55	57
Family Medical/Pregnant Women	4	7
Children's Medical and SCHIP	19	22
New Adult	32	28
Persons with Disabilities	0	0
Other Coverage	0	0
Monthly Medical and MH Expenditures - All Funds	\$17,956	\$18,179
General Fund-Federal	\$15,103	\$14,449
General Fund-State and Other Sources	\$2,853	\$3,730

Non-client individuals with dependents with Medicaid coverage

	January 2021	April 2021
Number of Employed Non-Clients	11	12
Number Employed 0-91 Days with Firm	0	0
Number Employed 92-365 Days with Firm	0	1
Number Employed 366+ Days with Firm	11	11
Associated Medicaid Clients	16	22
Family Medical/Pregnant Women	0	1
Children's Medical and SCHIP	13	18
New Adult	2	2
Persons with Disabilities	0	0
Other Coverage	1	1
Monthly Medical and MH Expenditures - All Funds	\$3,501	\$4,844
General Fund-Federal	\$2,100	\$2,799
General Fund-State and Other Sources	\$1,401	\$2,045

TOTAL

	January 2021	April 2021
Number of Employed Clients/Non-Clients	42	44
Number Employed 0-91 Days with Firm	1	1
Number Employed 92-365 Days with Firm	4	6
Number Employed 366+ Days with Firm	37	37
Associated Medicaid Clients	71	79
Family Medical/Pregnant Women	4	8
Children's Medical and SCHIP	32	40
New Adult	34	30
Persons with Disabilities	0	0
Other Coverage	1	1
Monthly Medical and MH Expenditures - All Funds	\$21,457	\$23,023
General Fund-Federal	\$17,203	\$17,248
General Fund-State and Other Sources	\$4,254	\$5,775



589. CHILDREN'S HOME SOCIETY

Clients and non-clients with dependents with Washington Apple Health coverage, by type of coverage

Associated Washington Apple Health (Medicaid) clients and estimated medical and mental health expenditures PREPARED BY: DSHS Research and Data Analysis Division, October 2021

Employed Medicaid clients and their Medicaid-covered dependents

	January 2021	April 2021
Number of Employed Clients	19	19
Number Employed 0-91 Days with Firm	1	0
Number Employed 92-365 Days with Firm	2	3
Number Employed 366+ Days with Firm	16	16
Associated Medicaid Clients	40	40
Family Medical/Pregnant Women	4	4
Children's Medical and SCHIP	21	21
New Adult	15	15
Persons with Disabilities	0	0
Other Coverage	0	0
Monthly Medical and MH Expenditures - All Funds	\$11,547	\$11,547
General Fund-Federal	\$8,645	\$8,645
General Fund-State and Other Sources	\$2,902	\$2,902

Non-client individuals with dependents with Medicaid coverage

	January 2021	April 2021
Number of Employed Non-Clients	24	23
Number Employed 0-91 Days with Firm	0	0
Number Employed 92-365 Days with Firm	1	1
Number Employed 366+ Days with Firm	23	22
Associated Medicaid Clients	44	38
Family Medical/Pregnant Women	0	0
Children's Medical and SCHIP	42	36
New Adult	2	2
Persons with Disabilities	0	0
Other Coverage	0	0
Monthly Medical and MH Expenditures - All Funds	\$8,543	\$7,434
General Fund-Federal	\$4,901	\$4,347
General Fund-State and Other Sources	\$3,642	\$3,087

TOTAL

	January 2021	April 2021
Number of Employed Clients/Non-Clients	43	42
Number Employed 0-91 Days with Firm	1	0
Number Employed 92-365 Days with Firm	3	4
Number Employed 366+ Days with Firm	39	38
Associated Medicaid Clients	84	78
Family Medical/Pregnant Women	4	4
Children's Medical and SCHIP	63	57
New Adult	17	17
Persons with Disabilities	0	0
Other Coverage	0	0
Monthly Medical and MH Expenditures - All Funds	\$20,090	\$18,981
General Fund-Federal	\$13,546	\$12,992
General Fund-State and Other Sources	\$6,544	\$5,990



589. COWICHE GROWERS

Clients and non-clients with dependents with Washington Apple Health coverage, by type of coverage

Associated Washington Apple Health (Medicaid) clients and estimated medical and mental health expenditures PREPARED BY: DSHS Research and Data Analysis Division, October 2021

Employed Medicaid clients and their Medicaid-covered dependents

	January 2021	April 2021
Number of Employed Clients	22	22
Number Employed 0-91 Days with Firm	0	0
Number Employed 92-365 Days with Firm	3	6
Number Employed 366+ Days with Firm	19	16
Associated Medicaid Clients	41	49
Family Medical/Pregnant Women	3	5
Children's Medical and SCHIP	23	30
New Adult	14	13
Persons with Disabilities	0	0
Other Coverage	1	1
Monthly Medical and MH Expenditures - All Funds	\$11,435	\$13,173
General Fund-Federal	\$8,330	\$9,007
General Fund-State and Other Sources	\$3,106	\$4,166

Non-client individuals with dependents with Medicaid coverage

	January 2021	April 2021
Number of Employed Non-Clients	19	22
Number Employed 0-91 Days with Firm	0	2
Number Employed 92-365 Days with Firm	4	4
Number Employed 366+ Days with Firm	15	16
Associated Medicaid Clients	45	51
Family Medical/Pregnant Women	0	0
Children's Medical and SCHIP	44	50
New Adult	1	1
Persons with Disabilities	0	0
Other Coverage	0	0
Monthly Medical and MH Expenditures - All Funds	\$8,345	\$9,273
General Fund-Federal	\$4,223	\$4,463
General Fund-State and Other Sources	\$4,122	\$4,810

TOTAL

	January 2021	April 2021
Number of Employed Clients/Non-Clients	41	44
Number Employed 0-91 Days with Firm	0	2
Number Employed 92-365 Days with Firm	7	10
Number Employed 366+ Days with Firm	34	32
Associated Medicaid Clients	86	100
Family Medical/Pregnant Women	3	5
Children's Medical and SCHIP	67	80
New Adult	15	14
Persons with Disabilities	0	0
Other Coverage	1	1
Monthly Medical and MH Expenditures - All Funds	\$19,780	\$22,446
General Fund-Federal	\$12,552	\$13,470
General Fund-State and Other Sources	\$7,228	\$8,975

DATA SOURCES: This report is based on the analysis of Automated Client Eligibility System (ACES) employer name data linked to ProviderOne eligibility data. ACES employer name information does not permit the identification of separately owned franchises operating under the same business name. The employer name information used in this report is self-reported; it is not a required element of the application for public assistance and is not independently verified by DSHS.

589. ETSY

Clients and non-clients with dependents with Washington Apple Health coverage, by type of coverage

Associated Washington Apple Health (Medicaid) clients and estimated medical and mental health expenditures PREPARED BY: DSHS Research and Data Analysis Division, October 2021

Employed Medicaid clients and their Medicaid-covered dependents

	January 2021	April 2021
Number of Employed Clients	37	40
Number Employed 0-91 Days with Firm	0	1
Number Employed 92-365 Days with Firm	8	9
Number Employed 366+ Days with Firm	29	30
Associated Medicaid Clients	42	51
Family Medical/Pregnant Women	5	6
Children's Medical and SCHIP	15	19
New Adult	21	24
Persons with Disabilities	1	2
Other Coverage	0	0
Monthly Medical and MH Expenditures - All Funds	\$13,980	\$17,065
General Fund-Federal	\$11,009	\$13,126
General Fund-State and Other Sources	\$2,970	\$3,939

Non-client individuals with dependents with Medicaid coverage

	January 2021	April 2021
Number of Employed Non-Clients	4	4
Number Employed 0-91 Days with Firm	0	0
Number Employed 92-365 Days with Firm	0	0
Number Employed 366+ Days with Firm	4	4
Associated Medicaid Clients	6	6
Family Medical/Pregnant Women	0	0
Children's Medical and SCHIP	6	6
New Adult	0	0
Persons with Disabilities	0	0
Other Coverage	0	0
Monthly Medical and MH Expenditures - All Funds	\$1,100	\$1,100
General Fund-Federal	\$687	\$687
General Fund-State and Other Sources	\$413	\$413

TOTAL

	January 2021	April 2021
Number of Employed Clients/Non-Clients	41	44
Number Employed 0-91 Days with Firm	0	1
Number Employed 92-365 Days with Firm	8	9
Number Employed 366+ Days with Firm	33	34
Associated Medicaid Clients	48	57
Family Medical/Pregnant Women	5	6
Children's Medical and SCHIP	21	25
New Adult	21	24
Persons with Disabilities	1	2
Other Coverage	0	0
Monthly Medical and MH Expenditures - All Funds	\$15,079	\$18,164
General Fund-Federal	\$11,696	\$13,813
General Fund-State and Other Sources	\$3,383	\$4,351

589. OVERSTOCK.COM

Clients and non-clients with dependents with Washington Apple Health coverage, by type of coverage

Associated Washington Apple Health (Medicaid) clients and estimated medical and mental health expenditures PREPARED BY: DSHS Research and Data Analysis Division, October 2021

Employed Medicaid clients and their Medicaid-covered dependents

	January 2021	April 2021
Number of Employed Clients	32	30
Number Employed 0-91 Days with Firm	2	0
Number Employed 92-365 Days with Firm	10	10
Number Employed 366+ Days with Firm	20	20
Associated Medicaid Clients	66	56
Family Medical/Pregnant Women	12	8
Children's Medical and SCHIP	29	24
New Adult	25	23
Persons with Disabilities	0	1
Other Coverage	0	0
Monthly Medical and MH Expenditures - All Funds	\$20,382	\$17,704
General Fund-Federal	\$14,976	\$13,254
General Fund-State and Other Sources	\$5,406	\$4,450

Non-client individuals with dependents with Medicaid coverage

	January 2021	April 2021
Number of Employed Non-Clients	11	12
Number Employed 0-91 Days with Firm	0	0
Number Employed 92-365 Days with Firm	1	2
Number Employed 366+ Days with Firm	10	10
Associated Medicaid Clients	14	15
Family Medical/Pregnant Women	0	0
Children's Medical and SCHIP	13	14
New Adult	0	0
Persons with Disabilities	1	1
Other Coverage	0	0
Monthly Medical and MH Expenditures - All Funds	\$3,131	\$3,316
General Fund-Federal	\$1,565	\$1,658
General Fund-State and Other Sources	\$1,565	\$1,658

TOTAL

	January 2021	April 2021
Number of Employed Clients/Non-Clients	43	42
Number Employed 0-91 Days with Firm	2	0
Number Employed 92-365 Days with Firm	11	12
Number Employed 366+ Days with Firm	30	30
Associated Medicaid Clients	80	71
Family Medical/Pregnant Women	12	8
Children's Medical and SCHIP	42	38
New Adult	25	23
Persons with Disabilities	1	2
Other Coverage	0	0
Monthly Medical and MH Expenditures - All Funds	\$23,513	\$21,020
General Fund-Federal	\$16,541	\$14,912
General Fund-State and Other Sources	\$6,971	\$6,107

DATA SOURCES: This report is based on the analysis of Automated Client Eligibility System (ACES) employer name data linked to ProviderOne eligibility data. ACES employer name information does not permit the identification of separately owned franchises operating under the same business name. The employer name information used in this report is self-reported; it is not a required element of the application for public assistance and is not independently verified by DSHS.

589. S & S PETROLEUM INC

Clients and non-clients with dependents with Washington Apple Health coverage, by type of coverage

Associated Washington Apple Health (Medicaid) clients and estimated medical and mental health expenditures PREPARED BY: DSHS Research and Data Analysis Division, October 2021

Employed Medicaid clients and their Medicaid-covered dependents

	January 2021	April 2021
Number of Employed Clients	35	41
Number Employed 0-91 Days with Firm	1	3
Number Employed 92-365 Days with Firm	10	12
Number Employed 366+ Days with Firm	24	26
Associated Medicaid Clients	68	76
Family Medical/Pregnant Women	11	10
Children's Medical and SCHIP	30	32
New Adult	27	31
Persons with Disabilities	0	3
Other Coverage	0	0
Monthly Medical and MH Expenditures - All Funds	\$20,943	\$23,852
General Fund-Federal	\$15,639	\$17,859
General Fund-State and Other Sources	\$5,304	\$5,992

Non-client individuals with dependents with Medicaid coverage

	January 2021	April 2021
Number of Employed Non-Clients	4	5
Number Employed 0-91 Days with Firm	0	0
Number Employed 92-365 Days with Firm	0	1
Number Employed 366+ Days with Firm	4	4
Associated Medicaid Clients	7	8
Family Medical/Pregnant Women	0	0
Children's Medical and SCHIP	6	7
New Adult	1	1
Persons with Disabilities	0	0
Other Coverage	0	0
Monthly Medical and MH Expenditures - All Funds	\$1,508	\$1,693
General Fund-Federal	\$945	\$1,038
General Fund-State and Other Sources	\$562	\$655

TOTAL

	January 2021	April 2021
Number of Employed Clients/Non-Clients	39	46
Number Employed 0-91 Days with Firm	1	3
Number Employed 92-365 Days with Firm	10	13
Number Employed 366+ Days with Firm	28	30
Associated Medicaid Clients	75	84
Family Medical/Pregnant Women	11	10
Children's Medical and SCHIP	36	39
New Adult	28	32
Persons with Disabilities	0	3
Other Coverage	0	0
Monthly Medical and MH Expenditures - All Funds	\$22,451	\$25,544
General Fund-Federal	\$16,585	\$18,897
General Fund-State and Other Sources	\$5,866	\$6,647

589. SANMAR CORPORATION

Clients and non-clients with dependents with Washington Apple Health coverage, by type of coverage

Associated Washington Apple Health (Medicaid) clients and estimated medical and mental health expenditures PREPARED BY: DSHS Research and Data Analysis Division, October 2021

Employed Medicaid clients and their Medicaid-covered dependents

	January 2021	April 2021
Number of Employed Clients	10	11
Number Employed 0-91 Days with Firm	2	0
Number Employed 92-365 Days with Firm	0	2
Number Employed 366+ Days with Firm	8	9
Associated Medicaid Clients	25	25
Family Medical/Pregnant Women	5	5
Children's Medical and SCHIP	12	12
New Adult	7	7
Persons with Disabilities	1	1
Other Coverage	0	0
Monthly Medical and MH Expenditures - All Funds	\$7,843	\$7,843
General Fund-Federal	\$5,261	\$5,261
General Fund-State and Other Sources	\$2,582	\$2,582

Non-client individuals with dependents with Medicaid coverage

	January 2021	April 2021
Number of Employed Non-Clients	32	32
Number Employed 0-91 Days with Firm	0	1
Number Employed 92-365 Days with Firm	1	1
Number Employed 366+ Days with Firm	31	30
Associated Medicaid Clients	61	60
Family Medical/Pregnant Women	0	0
Children's Medical and SCHIP	61	60
New Adult	0	0
Persons with Disabilities	0	0
Other Coverage	0	0
Monthly Medical and MH Expenditures - All Funds	\$11,201	\$11,056
General Fund-Federal	\$5,956	\$6,022
General Fund-State and Other Sources	\$5,245	\$5,034

TOTAL

	January 2021	April 2021
Number of Employed Clients/Non-Clients	42	43
Number Employed 0-91 Days with Firm	2	1
Number Employed 92-365 Days with Firm	1	3
Number Employed 366+ Days with Firm	39	39
Associated Medicaid Clients	86	85
Family Medical/Pregnant Women	5	5
Children's Medical and SCHIP	73	72
New Adult	7	7
Persons with Disabilities	1	1
Other Coverage	0	0
Monthly Medical and MH Expenditures - All Funds	\$19,044	\$18,899
General Fund-Federal	\$11,218	\$11,283
General Fund-State and Other Sources	\$7,826	\$7,615

DATA SOURCES: This report is based on the analysis of Automated Client Eligibility System (ACES) employer name data linked to ProviderOne eligibility data. ACES employer name information does not permit the identification of separately owned franchises operating under the same business name. The employer name information used in this report is self-reported; it is not a required element of the application for public assistance and is not independently verified by DSHS.

589. T.E.A.M.

Clients and non-clients with dependents with Washington Apple Health coverage, by type of coverage

Associated Washington Apple Health (Medicaid) clients and estimated medical and mental health expenditures PREPARED BY: DSHS Research and Data Analysis Division, October 2021

Employed Medicaid clients and their Medicaid-covered dependents

	January 2021	April 2021
Number of Employed Clients	19	25
Number Employed 0-91 Days with Firm	2	4
Number Employed 92-365 Days with Firm	4	6
Number Employed 366+ Days with Firm	13	15
Associated Medicaid Clients	28	36
Family Medical/Pregnant Women	2	2
Children's Medical and SCHIP	10	13
New Adult	16	21
Persons with Disabilities	0	0
Other Coverage	0	0
Monthly Medical and MH Expenditures - All Funds	\$9,025	\$11,574
General Fund-Federal	\$7,519	\$9,750
General Fund-State and Other Sources	\$1,506	\$1,823

Non-client individuals with dependents with Medicaid coverage

	January 2021	April 2021
Number of Employed Non-Clients	21	20
Number Employed 0-91 Days with Firm	1	0
Number Employed 92-365 Days with Firm	6	5
Number Employed 366+ Days with Firm	14	15
Associated Medicaid Clients	50	44
Family Medical/Pregnant Women	0	0
Children's Medical and SCHIP	49	43
New Adult	1	1
Persons with Disabilities	0	0
Other Coverage	0	0
Monthly Medical and MH Expenditures - All Funds	\$9,455	\$8,346
General Fund-Federal	\$4,919	\$4,364
General Fund-State and Other Sources	\$4,536	\$3,982

TOTAL

	January 2021	April 2021
Number of Employed Clients/Non-Clients	40	45
Number Employed 0-91 Days with Firm	3	4
Number Employed 92-365 Days with Firm	10	11
Number Employed 366+ Days with Firm	27	30
Associated Medicaid Clients	78	80
Family Medical/Pregnant Women	2	2
Children's Medical and SCHIP	59	56
New Adult	17	22
Persons with Disabilities	0	0
Other Coverage	0	0
Monthly Medical and MH Expenditures - All Funds	\$18,480	\$19,920
General Fund-Federal	\$12,438	\$14,115
General Fund-State and Other Sources	\$6,042	\$5,805

DATA SOURCES: This report is based on the analysis of Automated Client Eligibility System (ACES) employer name data linked to ProviderOne eligibility data. ACES employer name information does not permit the identification of separately owned franchises operating under the same business name. The employer name information used in this report is self-reported; it is not a required element of the application for public assistance and is not independently verified by DSHS.

596. COMFORT KEEPERS

Clients and non-clients with dependents with Washington Apple Health coverage, by type of coverage

Associated Washington Apple Health (Medicaid) clients and estimated medical and mental health expenditures PREPARED BY: DSHS Research and Data Analysis Division, October 2021

Employed Medicaid clients and their Medicaid-covered dependents

	January 2021	April 2021
Number of Employed Clients	29	29
Number Employed 0-91 Days with Firm	1	1
Number Employed 92-365 Days with Firm	6	7
Number Employed 366+ Days with Firm	22	21
Associated Medicaid Clients	50	53
Family Medical/Pregnant Women	6	5
Children's Medical and SCHIP	22	25
New Adult	21	23
Persons with Disabilities	0	0
Other Coverage	1	0
Monthly Medical and MH Expenditures - All Funds	\$15,269	\$15,897
General Fund-Federal	\$11,593	\$12,351
General Fund-State and Other Sources	\$3,675	\$3,546

Non-client individuals with dependents with Medicaid coverage

	January 2021	April 2021
Number of Employed Non-Clients	14	12
Number Employed 0-91 Days with Firm	1	0
Number Employed 92-365 Days with Firm	1	0
Number Employed 366+ Days with Firm	12	12
Associated Medicaid Clients	17	10
Family Medical/Pregnant Women	0	0
Children's Medical and SCHIP	15	8
New Adult	2	1
Persons with Disabilities	0	0
Other Coverage	0	1
Monthly Medical and MH Expenditures - All Funds	\$3,570	\$2,180
General Fund-Federal	\$2,168	\$1,221
General Fund-State and Other Sources	\$1,402	\$959

TOTAL

	January 2021	April 2021
Number of Employed Clients/Non-Clients	43	41
Number Employed 0-91 Days with Firm	2	1
Number Employed 92-365 Days with Firm	7	7
Number Employed 366+ Days with Firm	34	33
Associated Medicaid Clients	67	63
Family Medical/Pregnant Women	6	5
Children's Medical and SCHIP	37	33
New Adult	23	24
Persons with Disabilities	0	0
Other Coverage	1	1
Monthly Medical and MH Expenditures - All Funds	\$18,839	\$18,077
General Fund-Federal	\$13,761	\$13,572
General Fund-State and Other Sources	\$5,078	\$4,505

DATA SOURCES: This report is based on the analysis of Automated Client Eligibility System (ACES) employer name data linked to ProviderOne eligibility data. ACES employer name information does not permit the identification of separately owned franchises operating under the same business name. The employer name information used in this report is self-reported; it is not a required element of the application for public assistance and is not independently verified by DSHS.

596. ILANI CASINO

Clients and non-clients with dependents with Washington Apple Health coverage, by type of coverage

Associated Washington Apple Health (Medicaid) clients and estimated medical and mental health expenditures PREPARED BY: DSHS Research and Data Analysis Division, October 2021

Employed Medicaid clients and their Medicaid-covered dependents

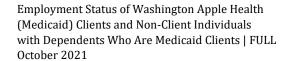
	January 2021	April 2021
Number of Employed Clients	19	26
Number Employed 0-91 Days with Firm	3	3
Number Employed 92-365 Days with Firm	2	7
Number Employed 366+ Days with Firm	14	16
Associated Medicaid Clients	43	59
Family Medical/Pregnant Women	3	5
Children's Medical and SCHIP	21	32
New Adult	17	20
Persons with Disabilities	2	2
Other Coverage	0	0
Monthly Medical and MH Expenditures - All Funds	\$13,380	\$17,451
General Fund-Federal	\$9,944	\$12,554
General Fund-State and Other Sources	\$3,436	\$4,897

Non-client individuals with dependents with Medicaid coverage

	January 2021	April 2021
Number of Employed Non-Clients	20	19
Number Employed 0-91 Days with Firm	0	0
Number Employed 92-365 Days with Firm	4	3
Number Employed 366+ Days with Firm	16	16
Associated Medicaid Clients	35	33
Family Medical/Pregnant Women	0	0
Children's Medical and SCHIP	31	28
New Adult	3	4
Persons with Disabilities	1	1
Other Coverage	0	0
Monthly Medical and MH Expenditures - All Funds	\$7,650	\$7,494
General Fund-Federal	\$4,454	\$4,568
General Fund-State and Other Sources	\$3,196	\$2,927

TOTAL

	January 2021	April 2021
Number of Employed Clients/Non-Clients	39	45
Number Employed 0-91 Days with Firm	3	3
Number Employed 92-365 Days with Firm	6	10
Number Employed 366+ Days with Firm	30	32
Associated Medicaid Clients	78	92
Family Medical/Pregnant Women	3	5
Children's Medical and SCHIP	52	60
New Adult	20	24
Persons with Disabilities	3	3
Other Coverage	0	0
Monthly Medical and MH Expenditures - All Funds	\$21,030	\$24,946
General Fund-Federal	\$14,398	\$17,121
General Fund-State and Other Sources	\$6,632	\$7,824



596. MANSON GROWERS COOPERATIVE

Clients and non-clients with dependents with Washington Apple Health coverage, by type of coverage

Associated Washington Apple Health (Medicaid) clients and estimated medical and mental health expenditures PREPARED BY: DSHS Research and Data Analysis Division, October 2021

Employed Medicaid clients and their Medicaid-covered dependents

	January 2021	April 2021
Number of Employed Clients	8	8
Number Employed 0-91 Days with Firm	0	0
Number Employed 92-365 Days with Firm	0	0
Number Employed 366+ Days with Firm	8	8
Associated Medicaid Clients	12	12
Family Medical/Pregnant Women	1	1
Children's Medical and SCHIP	4	4
New Adult	7	7
Persons with Disabilities	0	0
Other Coverage	0	0
Monthly Medical and MH Expenditures - All Funds	\$3,952	\$3,952
General Fund-Federal	\$3,316	\$3,316
General Fund-State and Other Sources	\$636	\$636

Non-client individuals with dependents with Medicaid coverage

	January 2021	April 2021
Number of Employed Non-Clients	35	33
Number Employed 0-91 Days with Firm	0	0
Number Employed 92-365 Days with Firm	2	0
Number Employed 366+ Days with Firm	33	33
Associated Medicaid Clients	48	42
Family Medical/Pregnant Women	0	0
Children's Medical and SCHIP	47	41
New Adult	1	1
Persons with Disabilities	0	0
Other Coverage	0	0
Monthly Medical and MH Expenditures - All Funds	\$8,764	\$7,705
General Fund-Federal	\$4,265	\$3,709
General Fund-State and Other Sources	\$4,499	\$3,996

TOTAL

	January 2021	April 2021
Number of Employed Clients/Non-Clients	43	41
Number Employed 0-91 Days with Firm	0	0
Number Employed 92-365 Days with Firm	2	0
Number Employed 366+ Days with Firm	41	41
Associated Medicaid Clients	60	54
Family Medical/Pregnant Women	1	1
Children's Medical and SCHIP	51	45
New Adult	8	8
Persons with Disabilities	0	0
Other Coverage	0	0
Monthly Medical and MH Expenditures - All Funds	\$12,715	\$11,657
General Fund-Federal	\$7,580	\$7,025
General Fund-State and Other Sources	\$5,135	\$4,632

DATA SOURCES: This report is based on the analysis of Automated Client Eligibility System (ACES) employer name data linked to ProviderOne eligibility data. ACES employer name information does not permit the identification of separately owned franchises operating under the same business name. The employer name information used in this report is self-reported; it is not a required element of the application for public assistance and is not independently verified by DSHS.

596. MENZIES AVIATION

Clients and non-clients with dependents with Washington Apple Health coverage, by type of coverage

Associated Washington Apple Health (Medicaid) clients and estimated medical and mental health expenditures PREPARED BY: DSHS Research and Data Analysis Division, October 2021

Employed Medicaid clients and their Medicaid-covered dependents

	January 2021	April 2021
Number of Employed Clients	16	18
Number Employed 0-91 Days with Firm	0	0
Number Employed 92-365 Days with Firm	0	0
Number Employed 366+ Days with Firm	16	18
Associated Medicaid Clients	26	30
Family Medical/Pregnant Women	4	4
Children's Medical and SCHIP	10	11
New Adult	12	15
Persons with Disabilities	0	0
Other Coverage	0	0
Monthly Medical and MH Expenditures - All Funds	\$8,502	\$9,884
General Fund-Federal	\$6,548	\$7,813
General Fund-State and Other Sources	\$1,954	\$2,071

Non-client individuals with dependents with Medicaid coverage

	January 2021	April 2021
Number of Employed Non-Clients	25	25
Number Employed 0-91 Days with Firm	0	0
Number Employed 92-365 Days with Firm	0	0
Number Employed 366+ Days with Firm	25	25
Associated Medicaid Clients	48	47
Family Medical/Pregnant Women	0	0
Children's Medical and SCHIP	44	43
New Adult	4	4
Persons with Disabilities	0	0
Other Coverage	0	0
Monthly Medical and MH Expenditures - All Funds	\$9,699	\$9,515
General Fund-Federal	\$6,027	\$5,935
General Fund-State and Other Sources	\$3,672	\$3,580

TOTAL

	January 2021	April 2021
Number of Employed Clients/Non-Clients	41	43
Number Employed 0-91 Days with Firm	0	0
Number Employed 92-365 Days with Firm	0	0
Number Employed 366+ Days with Firm	41	43
Associated Medicaid Clients	74	77
Family Medical/Pregnant Women	4	4
Children's Medical and SCHIP	54	54
New Adult	16	19
Persons with Disabilities	0	0
Other Coverage	0	0
Monthly Medical and MH Expenditures - All Funds	\$18,202	\$19,398
General Fund-Federal	\$12,575	\$13,747
General Fund-State and Other Sources	\$5,627	\$5,651

DATA SOURCES: This report is based on the analysis of Automated Client Eligibility System (ACES) employer name data linked to ProviderOne eligibility data. ACES employer name information does not permit the identification of separately owned franchises operating under the same business name. The employer name information used in this report is self-reported; it is not a required element of the application for public assistance and is not independently verified by DSHS.

596. OCTAPHARMA AG

Clients and non-clients with dependents with Washington Apple Health coverage, by type of coverage

Associated Washington Apple Health (Medicaid) clients and estimated medical and mental health expenditures PREPARED BY: DSHS Research and Data Analysis Division, October 2021

Employed Medicaid clients and their Medicaid-covered dependents

	January 2021	April 2021
Number of Employed Clients	42	36
Number Employed 0-91 Days with Firm	0	0
Number Employed 92-365 Days with Firm	5	2
Number Employed 366+ Days with Firm	37	34
Associated Medicaid Clients	63	53
Family Medical/Pregnant Women	7	5
Children's Medical and SCHIP	20	17
New Adult	36	31
Persons with Disabilities	0	0
Other Coverage	0	0
Monthly Medical and MH Expenditures - All Funds	\$20,999	\$17,609
General Fund-Federal	\$17,390	\$14,738
General Fund-State and Other Sources	\$3,609	\$2,871

Non-client individuals with dependents with Medicaid coverage

	January 2021	April 2021
Number of Employed Non-Clients	3	3
Number Employed 0-91 Days with Firm	0	0
Number Employed 92-365 Days with Firm	0	0
Number Employed 366+ Days with Firm	3	3
Associated Medicaid Clients	5	5
Family Medical/Pregnant Women	0	0
Children's Medical and SCHIP	5	5
New Adult	0	0
Persons with Disabilities	0	0
Other Coverage	0	0
Monthly Medical and MH Expenditures - All Funds	\$924	\$924
General Fund-Federal	\$462	\$462
General Fund-State and Other Sources	\$462	\$462

TOTAL

	January 2021	April 2021
Number of Employed Clients/Non-Clients	45	39
Number Employed 0-91 Days with Firm	0	0
Number Employed 92-365 Days with Firm	5	2
Number Employed 366+ Days with Firm	40	37
Associated Medicaid Clients	68	58
Family Medical/Pregnant Women	7	5
Children's Medical and SCHIP	25	22
New Adult	36	31
Persons with Disabilities	0	0
Other Coverage	0	0
Monthly Medical and MH Expenditures - All Funds	\$21,923	\$18,533
General Fund-Federal	\$17,852	\$15,200
General Fund-State and Other Sources	\$4,071	\$3,333

DATA SOURCES: This report is based on the analysis of Automated Client Eligibility System (ACES) employer name data linked to ProviderOne eligibility data. ACES employer name information does not permit the identification of separately owned franchises operating under the same business name. The employer name information used in this report is self-reported; it is not a required element of the application for public assistance and is not independently verified by DSHS.

596. PROVAIL

Clients and non-clients with dependents with Washington Apple Health coverage, by type of coverage

Associated Washington Apple Health (Medicaid) clients and estimated medical and mental health expenditures PREPARED BY: DSHS Research and Data Analysis Division, October 2021

Employed Medicaid clients and their Medicaid-covered dependents

	January 2021	April 2021
Number of Employed Clients	16	16
Number Employed 0-91 Days with Firm	0	0
Number Employed 92-365 Days with Firm	4	3
Number Employed 366+ Days with Firm	12	13
Associated Medicaid Clients	31	31
Family Medical/Pregnant Women	3	3
Children's Medical and SCHIP	16	16
New Adult	12	12
Persons with Disabilities	0	0
Other Coverage	0	0
Monthly Medical and MH Expenditures - All Funds	\$8,960	\$8,960
General Fund-Federal	\$6,721	\$6,721
General Fund-State and Other Sources	\$2,239	\$2,239

Non-client individuals with dependents with Medicaid coverage

	January 2021	April 2021
Number of Employed Non-Clients	26	26
Number Employed 0-91 Days with Firm	0	0
Number Employed 92-365 Days with Firm	2	1
Number Employed 366+ Days with Firm	24	25
Associated Medicaid Clients	60	60
Family Medical/Pregnant Women	3	3
Children's Medical and SCHIP	54	54
New Adult	3	3
Persons with Disabilities	0	0
Other Coverage	0	0
Monthly Medical and MH Expenditures - All Funds	\$12,385	\$12,395
General Fund-Federal	\$6,848	\$6,716
General Fund-State and Other Sources	\$5,537	\$5,679

TOTAL

	January 2021	April 2021
Number of Employed Clients/Non-Clients	42	42
Number Employed 0-91 Days with Firm	0	0
Number Employed 92-365 Days with Firm	6	4
Number Employed 366+ Days with Firm	36	38
Associated Medicaid Clients	91	91
Family Medical/Pregnant Women	6	6
Children's Medical and SCHIP	70	70
New Adult	15	15
Persons with Disabilities	0	0
Other Coverage	0	0
Monthly Medical and MH Expenditures - All Funds	\$21,346	\$21,355
General Fund-Federal	\$13,569	\$13,437
General Fund-State and Other Sources	\$7,776	\$7,918

DATA SOURCES: This report is based on the analysis of Automated Client Eligibility System (ACES) employer name data linked to ProviderOne eligibility data. ACES employer name information does not permit the identification of separately owned franchises operating under the same business name. The employer name information used in this report is self-reported; it is not a required element of the application for public assistance and is not independently verified by DSHS.

596. ROCKWOOD RETIREMENT COMMUNITIES

Clients and non-clients with dependents with Washington Apple Health coverage, by type of coverage Associated Washington Apple Health (Medicaid) clients and estimated medical and mental health expenditures PREPARED BY: DSHS Research and Data Analysis Division, October 2021

Employed Medicaid clients and their Medicaid-covered dependents

	January 2021	April 2021
Number of Employed Clients	30	33
Number Employed 0-91 Days with Firm	1	1
Number Employed 92-365 Days with Firm	3	5
Number Employed 366+ Days with Firm	26	27
Associated Medicaid Clients	66	62
Family Medical/Pregnant Women	11	9
Children's Medical and SCHIP	35	31
New Adult	20	22
Persons with Disabilities	0	0
Other Coverage	0	0
Monthly Medical and MH Expenditures - All Funds	\$19,261	\$18,477
General Fund-Federal	\$13,458	\$13,449
General Fund-State and Other Sources	\$5,802	\$5,027

Non-client individuals with dependents with Medicaid coverage

	January 2021	April 2021
Number of Employed Non-Clients	11	10
Number Employed 0-91 Days with Firm	0	0
Number Employed 92-365 Days with Firm	0	0
Number Employed 366+ Days with Firm	11	10
Associated Medicaid Clients	18	17
Family Medical/Pregnant Women	1	1
Children's Medical and SCHIP	17	16
New Adult	0	0
Persons with Disabilities	0	0
Other Coverage	0	0
Monthly Medical and MH Expenditures - All Funds	\$3,561	\$3,376
General Fund-Federal	\$1,808	\$1,716
General Fund-State and Other Sources	\$1,753	\$1,661

TOTAL

	January 2021	April 2021
Number of Employed Clients/Non-Clients	41	43
Number Employed 0-91 Days with Firm	1	1
Number Employed 92-365 Days with Firm	3	5
Number Employed 366+ Days with Firm	37	37
Associated Medicaid Clients	84	79
Family Medical/Pregnant Women	12	10
Children's Medical and SCHIP	52	47
New Adult	20	22
Persons with Disabilities	0	0
Other Coverage	0	0
Monthly Medical and MH Expenditures - All Funds	\$22,822	\$21,853
General Fund-Federal	\$15,266	\$15,165
General Fund-State and Other Sources	\$7,555	\$6,688

DATA SOURCES: This report is based on the analysis of Automated Client Eligibility System (ACES) employer name data linked to ProviderOne eligibility data. ACES employer name information does not permit the identification of separately owned franchises operating under the same business name. The employer name information used in this report is self-reported; it is not a required element of the application for public assistance and is not independently verified by DSHS.

596. UNIVERSAL LANGUAGE

Clients and non-clients with dependents with Washington Apple Health coverage, by type of coverage

Associated Washington Apple Health (Medicaid) clients and estimated medical and mental health expenditures PREPARED BY: DSHS Research and Data Analysis Division, October 2021

Employed Medicaid clients and their Medicaid-covered dependents

	January 2021	April 2021
Number of Employed Clients	30	34
Number Employed 0-91 Days with Firm	0	0
Number Employed 92-365 Days with Firm	2	3
Number Employed 366+ Days with Firm	28	31
Associated Medicaid Clients	51	53
Family Medical/Pregnant Women	2	2
Children's Medical and SCHIP	20	19
New Adult	27	30
Persons with Disabilities	0	0
Other Coverage	2	2
Monthly Medical and MH Expenditures - All Funds	\$15,910	\$16,921
General Fund-Federal	\$13,002	\$14,082
General Fund-State and Other Sources	\$2,908	\$2,839

Non-client individuals with dependents with Medicaid coverage

	January 2021	April 2021
Number of Employed Non-Clients	10	10
Number Employed 0-91 Days with Firm	0	1
Number Employed 92-365 Days with Firm	1	1
Number Employed 366+ Days with Firm	9	8
Associated Medicaid Clients	9	8
Family Medical/Pregnant Women	0	0
Children's Medical and SCHIP	7	6
New Adult	1	1
Persons with Disabilities	0	0
Other Coverage	1	1
Monthly Medical and MH Expenditures - All Funds	\$1,991	\$1,806
General Fund-Federal	\$1,181	\$1,089
General Fund-State and Other Sources	\$810	\$717

TOTAL

	January 2021	April 2021
Number of Employed Clients/Non-Clients	40	44
Number Employed 0-91 Days with Firm	0	1
Number Employed 92-365 Days with Firm	3	4
Number Employed 366+ Days with Firm	37	39
Associated Medicaid Clients	60	61
Family Medical/Pregnant Women	2	2
Children's Medical and SCHIP	27	25
New Adult	28	31
Persons with Disabilities	0	0
Other Coverage	3	3
Monthly Medical and MH Expenditures - All Funds	\$17,901	\$18,728
General Fund-Federal	\$14,183	\$15,171
General Fund-State and Other Sources	\$3,718	\$3,557

DATA SOURCES: This report is based on the analysis of Automated Client Eligibility System (ACES) employer name data linked to ProviderOne eligibility data. ACES employer name information does not permit the identification of separately owned franchises operating under the same business name. The employer name information used in this report is self-reported; it is not a required element of the application for public assistance and is not independently verified by DSHS.

604. 7 CEDARS CASINO

Clients and non-clients with dependents with Washington Apple Health coverage, by type of coverage

Associated Washington Apple Health (Medicaid) clients and estimated medical and mental health expenditures PREPARED BY: DSHS Research and Data Analysis Division, October 2021

Employed Medicaid clients and their Medicaid-covered dependents

	January 2021	April 2021
Number of Employed Clients	26	27
Number Employed 0-91 Days with Firm	0	3
Number Employed 92-365 Days with Firm	8	8
Number Employed 366+ Days with Firm	18	16
Associated Medicaid Clients	50	51
Family Medical/Pregnant Women	7	7
Children's Medical and SCHIP	23	24
New Adult	19	19
Persons with Disabilities	1	1
Other Coverage	0	0
Monthly Medical and MH Expenditures - All Funds	\$14,952	\$15,136
General Fund-Federal	\$11,112	\$11,205
General Fund-State and Other Sources	\$3,839	\$3,931

Non-client individuals with dependents with Medicaid coverage

	January 2021	April 2021
Number of Employed Non-Clients	14	16
Number Employed 0-91 Days with Firm	0	0
Number Employed 92-365 Days with Firm	0	0
Number Employed 366+ Days with Firm	14	16
Associated Medicaid Clients	21	22
Family Medical/Pregnant Women	0	0
Children's Medical and SCHIP	20	21
New Adult	1	1
Persons with Disabilities	0	0
Other Coverage	0	0
Monthly Medical and MH Expenditures - All Funds	\$4,091	\$4,278
General Fund-Federal	\$2,292	\$2,358
General Fund-State and Other Sources	\$1,799	\$1,920

TOTAL

	January 2021	April 2021
Number of Employed Clients/Non-Clients	40	43
Number Employed 0-91 Days with Firm	0	3
Number Employed 92-365 Days with Firm	8	8
Number Employed 366+ Days with Firm	32	32
Associated Medicaid Clients	71	73
Family Medical/Pregnant Women	7	7
Children's Medical and SCHIP	43	45
New Adult	20	20
Persons with Disabilities	1	1
Other Coverage	0	0
Monthly Medical and MH Expenditures - All Funds	\$19,043	\$19,415
General Fund-Federal	\$13,404	\$13,563
General Fund-State and Other Sources	\$5,639	\$5,852

DATA SOURCES: This report is based on the analysis of Automated Client Eligibility System (ACES) employer name data linked to ProviderOne eligibility data. ACES employer name information does not permit the identification of separately owned franchises operating under the same business name. The employer name information used in this report is self-reported; it is not a required element of the application for public assistance and is not independently verified by DSHS.

604. DAVID'S BRIDAL

Clients and non-clients with dependents with Washington Apple Health coverage, by type of coverage

Associated Washington Apple Health (Medicaid) clients and estimated medical and mental health expenditures PREPARED BY: DSHS Research and Data Analysis Division, October 2021

Employed Medicaid clients and their Medicaid-covered dependents

	January 2021	April 2021
Number of Employed Clients	32	31
Number Employed 0-91 Days with Firm	1	2
Number Employed 92-365 Days with Firm	8	5
Number Employed 366+ Days with Firm	23	24
Associated Medicaid Clients	44	40
Family Medical/Pregnant Women	6	5
Children's Medical and SCHIP	14	13
New Adult	24	22
Persons with Disabilities	0	0
Other Coverage	0	0
Monthly Medical and MH Expenditures - All Funds	\$14,684	\$13,281
General Fund-Federal	\$11,936	\$10,851
General Fund-State and Other Sources	\$2,748	\$2,429

Non-client individuals with dependents with Medicaid coverage

	January 2021	April 2021
Number of Employed Non-Clients	10	10
Number Employed 0-91 Days with Firm	0	0
Number Employed 92-365 Days with Firm	1	1
Number Employed 366+ Days with Firm	9	9
Associated Medicaid Clients	7	8
Family Medical/Pregnant Women	0	0
Children's Medical and SCHIP	6	7
New Adult	1	1
Persons with Disabilities	0	0
Other Coverage	0	0
Monthly Medical and MH Expenditures - All Funds	\$1,504	\$1,689
General Fund-Federal	\$998	\$1,091
General Fund-State and Other Sources	\$506	\$598

TOTAL

	January 2021	April 2021
Number of Employed Clients/Non-Clients	42	41
Number Employed 0-91 Days with Firm	1	2
Number Employed 92-365 Days with Firm	9	6
Number Employed 366+ Days with Firm	32	33
Associated Medicaid Clients	51	48
Family Medical/Pregnant Women	6	5
Children's Medical and SCHIP	20	20
New Adult	25	23
Persons with Disabilities	0	0
Other Coverage	0	0
Monthly Medical and MH Expenditures - All Funds	\$16,188	\$14,970
General Fund-Federal	\$12,934	\$11,942
General Fund-State and Other Sources	\$3,254	\$3,028

DATA SOURCES: This report is based on the analysis of Automated Client Eligibility System (ACES) employer name data linked to ProviderOne eligibility data. ACES employer name information does not permit the identification of separately owned franchises operating under the same business name. The employer name information used in this report is self-reported; it is not a required element of the application for public assistance and is not independently verified by DSHS.

604. MARATHON PETROLEUM

Clients and non-clients with dependents with Washington Apple Health coverage, by type of coverage

Associated Washington Apple Health (Medicaid) clients and estimated medical and mental health expenditures PREPARED BY: DSHS Research and Data Analysis Division, October 2021

Employed Medicaid clients and their Medicaid-covered dependents

	January 2021	April 2021
Number of Employed Clients	31	34
Number Employed 0-91 Days with Firm	2	3
Number Employed 92-365 Days with Firm	4	4
Number Employed 366+ Days with Firm	25	27
Associated Medicaid Clients	69	77
Family Medical/Pregnant Women	4	8
Children's Medical and SCHIP	31	34
New Adult	34	35
Persons with Disabilities	0	0
Other Coverage	0	0
Monthly Medical and MH Expenditures - All Funds	\$20,972	\$23,609
General Fund-Federal	\$16,994	\$18,504
General Fund-State and Other Sources	\$3,978	\$5,105

Non-client individuals with dependents with Medicaid coverage

	January 2021	April 2021
Number of Employed Non-Clients	9	9
Number Employed 0-91 Days with Firm	0	0
Number Employed 92-365 Days with Firm	0	0
Number Employed 366+ Days with Firm	9	9
Associated Medicaid Clients	12	12
Family Medical/Pregnant Women	0	0
Children's Medical and SCHIP	12	12
New Adult	0	0
Persons with Disabilities	0	0
Other Coverage	0	0
Monthly Medical and MH Expenditures - All Funds	\$2,218	\$2,216
General Fund-Federal	\$1,109	\$1,135
General Fund-State and Other Sources	\$1,109	\$1,081

TOTAL

	January 2021	April 2021
Number of Employed Clients/Non-Clients	40	43
Number Employed 0-91 Days with Firm	2	3
Number Employed 92-365 Days with Firm	4	4
Number Employed 366+ Days with Firm	34	36
Associated Medicaid Clients	81	89
Family Medical/Pregnant Women	4	8
Children's Medical and SCHIP	43	46
New Adult	34	35
Persons with Disabilities	0	0
Other Coverage	0	0
Monthly Medical and MH Expenditures - All Funds	\$23,189	\$25,825
General Fund-Federal	\$18,102	\$19,639
General Fund-State and Other Sources	\$5,087	\$6,186

DATA SOURCES: This report is based on the analysis of Automated Client Eligibility System (ACES) employer name data linked to ProviderOne eligibility data. ACES employer name information does not permit the identification of separately owned franchises operating under the same business name. The employer name information used in this report is self-reported; it is not a required element of the application for public assistance and is not independently verified by DSHS.

607. CONFEDERATED TRIBES

Clients and non-clients with dependents with Washington Apple Health coverage, by type of coverage

Associated Washington Apple Health (Medicaid) clients and estimated medical and mental health expenditures PREPARED BY: DSHS Research and Data Analysis Division, October 2021

Employed Medicaid clients and their Medicaid-covered dependents

	January 2021	April 2021
Number of Employed Clients	11	10
Number Employed 0-91 Days with Firm	0	0
Number Employed 92-365 Days with Firm	0	1
Number Employed 366+ Days with Firm	11	9
Associated Medicaid Clients	22	22
Family Medical/Pregnant Women	0	0
Children's Medical and SCHIP	12	12
New Adult	10	10
Persons with Disabilities	0	0
Other Coverage	0	0
Monthly Medical and MH Expenditures - All Funds	\$6,205	\$6,205
General Fund-Federal	\$5,017	\$5,017
General Fund-State and Other Sources	\$1,189	\$1,189

Non-client individuals with dependents with Medicaid coverage

	January 2021	April 2021
Number of Employed Non-Clients	31	30
Number Employed 0-91 Days with Firm	0	0
Number Employed 92-365 Days with Firm	2	2
Number Employed 366+ Days with Firm	29	28
Associated Medicaid Clients	66	66
Family Medical/Pregnant Women	0	0
Children's Medical and SCHIP	64	63
New Adult	2	3
Persons with Disabilities	0	0
Other Coverage	0	0
Monthly Medical and MH Expenditures - All Funds	\$12,589	\$12,808
General Fund-Federal	\$7,226	\$7,445
General Fund-State and Other Sources	\$5,363	\$5,363

TOTAL

	January 2021	April 2021
Number of Employed Clients/Non-Clients	42	40
Number Employed 0-91 Days with Firm	0	0
Number Employed 92-365 Days with Firm	2	3
Number Employed 366+ Days with Firm	40	37
Associated Medicaid Clients	88	88
Family Medical/Pregnant Women	0	0
Children's Medical and SCHIP	76	75
New Adult	12	13
Persons with Disabilities	0	0
Other Coverage	0	0
Monthly Medical and MH Expenditures - All Funds	\$18,794	\$19,014
General Fund-Federal	\$12,243	\$12,462
General Fund-State and Other Sources	\$6,551	\$6,552

DATA SOURCES: This report is based on the analysis of Automated Client Eligibility System (ACES) employer name data linked to ProviderOne eligibility data. ACES employer name information does not permit the identification of separately owned franchises operating under the same business name. The employer name information used in this report is self-reported; it is not a required element of the application for public assistance and is not independently verified by DSHS.

607. JAN-PRO CLEANING SYSTEMS

Clients and non-clients with dependents with Washington Apple Health coverage, by type of coverage

Associated Washington Apple Health (Medicaid) clients and estimated medical and mental health expenditures PREPARED BY: DSHS Research and Data Analysis Division, October 2021

Employed Medicaid clients and their Medicaid-covered dependents

	January 2021	April 2021
Number of Employed Clients	23	20
Number Employed 0-91 Days with Firm	0	0
Number Employed 92-365 Days with Firm	0	0
Number Employed 366+ Days with Firm	23	20
Associated Medicaid Clients	50	41
Family Medical/Pregnant Women	2	0
Children's Medical and SCHIP	20	16
New Adult	25	22
Persons with Disabilities	1	1
Other Coverage	2	2
Monthly Medical and MH Expenditures - All Funds	\$15,840	\$13,059
General Fund-Federal	\$12,584	\$10,674
General Fund-State and Other Sources	\$3,256	\$2,385

Non-client individuals with dependents with Medicaid coverage

	January 2021	April 2021
Number of Employed Non-Clients	19	20
Number Employed 0-91 Days with Firm	0	0
Number Employed 92-365 Days with Firm	0	0
Number Employed 366+ Days with Firm	19	20
Associated Medicaid Clients	27	27
Family Medical/Pregnant Women	0	0
Children's Medical and SCHIP	26	26
New Adult	1	1
Persons with Disabilities	0	0
Other Coverage	0	0
Monthly Medical and MH Expenditures - All Funds	\$5,191	\$5,191
General Fund-Federal	\$2,979	\$2,979
General Fund-State and Other Sources	\$2,212	\$2,212

TOTAL

	January 2021	April 2021
Number of Employed Clients/Non-Clients	42	40
Number Employed 0-91 Days with Firm	0	0
Number Employed 92-365 Days with Firm	0	0
Number Employed 366+ Days with Firm	42	40
Associated Medicaid Clients	77	68
Family Medical/Pregnant Women	2	0
Children's Medical and SCHIP	46	42
New Adult	26	23
Persons with Disabilities	1	1
Other Coverage	2	2
Monthly Medical and MH Expenditures - All Funds	\$21,032	\$18,250
General Fund-Federal	\$15,563	\$13,653
General Fund-State and Other Sources	\$5,468	\$4,597

DATA SOURCES: This report is based on the analysis of Automated Client Eligibility System (ACES) employer name data linked to ProviderOne eligibility data. ACES employer name information does not permit the identification of separately owned franchises operating under the same business name. The employer name information used in this report is self-reported; it is not a required element of the application for public assistance and is not independently verified by DSHS.

607. PORT GAMBLE S'KLALLAM

Clients and non-clients with dependents with Washington Apple Health coverage, by type of coverage

Associated Washington Apple Health (Medicaid) clients and estimated medical and mental health expenditures PREPARED BY: DSHS Research and Data Analysis Division, October 2021

Employed Medicaid clients and their Medicaid-covered dependents

	January 2021	April 2021
Number of Employed Clients	19	18
Number Employed 0-91 Days with Firm	0	0
Number Employed 92-365 Days with Firm	4	3
Number Employed 366+ Days with Firm	15	15
Associated Medicaid Clients	62	60
Family Medical/Pregnant Women	10	8
Children's Medical and SCHIP	43	42
New Adult	9	10
Persons with Disabilities	0	0
Other Coverage	0	0
Monthly Medical and MH Expenditures - All Funds	\$15,747	\$15,119
General Fund-Federal	\$9,596	\$9,473
General Fund-State and Other Sources	\$6,151	\$5,645

Non-client individuals with dependents with Medicaid coverage

	January 2021	April 2021
Number of Employed Non-Clients	22	23
Number Employed 0-91 Days with Firm	0	0
Number Employed 92-365 Days with Firm	0	0
Number Employed 366+ Days with Firm	22	23
Associated Medicaid Clients	41	45
Family Medical/Pregnant Women	0	1
Children's Medical and SCHIP	39	42
New Adult	2	2
Persons with Disabilities	0	0
Other Coverage	0	0
Monthly Medical and MH Expenditures - All Funds	\$7,993	\$8,968
General Fund-Federal	\$4,571	\$5,059
General Fund-State and Other Sources	\$3,421	\$3,909

TOTAL

	January 2021	April 2021
Number of Employed Clients/Non-Clients	41	41
Number Employed 0-91 Days with Firm	0	0
Number Employed 92-365 Days with Firm	4	3
Number Employed 366+ Days with Firm	37	38
Associated Medicaid Clients	103	105
Family Medical/Pregnant Women	10	9
Children's Medical and SCHIP	82	84
New Adult	11	12
Persons with Disabilities	0	0
Other Coverage	0	0
Monthly Medical and MH Expenditures - All Funds	\$23,739	\$24,087
General Fund-Federal	\$14,167	\$14,532
General Fund-State and Other Sources	\$9,572	\$9,554



607. SELAH SCHOOL DISTRICT

Clients and non-clients with dependents with Washington Apple Health coverage, by type of coverage

Associated Washington Apple Health (Medicaid) clients and estimated medical and mental health expenditures PREPARED BY: DSHS Research and Data Analysis Division, October 2021

Employed Medicaid clients and their Medicaid-covered dependents

	January 2021	April 2021
Number of Employed Clients	24	26
Number Employed 0-91 Days with Firm	0	0
Number Employed 92-365 Days with Firm	2	4
Number Employed 366+ Days with Firm	22	22
Associated Medicaid Clients	60	64
Family Medical/Pregnant Women	6	6
Children's Medical and SCHIP	33	36
New Adult	20	21
Persons with Disabilities	1	1
Other Coverage	0	0
Monthly Medical and MH Expenditures - All Funds	\$16,777	\$17,731
General Fund-Federal	\$12,217	\$12,885
General Fund-State and Other Sources	\$4,561	\$4,846

Non-client individuals with dependents with Medicaid coverage

	January 2021	April 2021
Number of Employed Non-Clients	16	16
Number Employed 0-91 Days with Firm	0	0
Number Employed 92-365 Days with Firm	1	1
Number Employed 366+ Days with Firm	15	15
Associated Medicaid Clients	31	33
Family Medical/Pregnant Women	0	0
Children's Medical and SCHIP	30	32
New Adult	1	1
Persons with Disabilities	0	0
Other Coverage	0	0
Monthly Medical and MH Expenditures - All Funds	\$5,943	\$6,313
General Fund-Federal	\$3,163	\$3,348
General Fund-State and Other Sources	\$2,780	\$2,965

TOTAL

	January 2021	April 2021
Number of Employed Clients/Non-Clients	40	42
Number Employed 0-91 Days with Firm	0	0
Number Employed 92-365 Days with Firm	3	5
Number Employed 366+ Days with Firm	37	37
Associated Medicaid Clients	91	97
Family Medical/Pregnant Women	6	6
Children's Medical and SCHIP	63	68
New Adult	21	22
Persons with Disabilities	1	1
Other Coverage	0	0
Monthly Medical and MH Expenditures - All Funds	\$22,721	\$24,044
General Fund-Federal	\$15,380	\$16,233
General Fund-State and Other Sources	\$7,341	\$7,811

DATA SOURCES: This report is based on the analysis of Automated Client Eligibility System (ACES) employer name data linked to ProviderOne eligibility data. ACES employer name information does not permit the identification of separately owned franchises operating under the same business name. The employer name information used in this report is self-reported; it is not a required element of the application for public assistance and is not independently verified by DSHS.

607. TRI-CITIES RESIDENTIAL SERVICES

Clients and non-clients with dependents with Washington Apple Health coverage, by type of coverage

Associated Washington Apple Health (Medicaid) clients and estimated medical and mental health expenditures PREPARED BY: DSHS Research and Data Analysis Division, October 2021

Employed Medicaid clients and their Medicaid-covered dependents

	January 2021	April 2021
Number of Employed Clients	24	28
Number Employed 0-91 Days with Firm	1	0
Number Employed 92-365 Days with Firm	7	8
Number Employed 366+ Days with Firm	16	20
Associated Medicaid Clients	51	60
Family Medical/Pregnant Women	1	2
Children's Medical and SCHIP	25	29
New Adult	24	28
Persons with Disabilities	1	1
Other Coverage	0	0
Monthly Medical and MH Expenditures - All Funds	\$15,340	\$18,095
General Fund-Federal	\$12,264	\$14,407
General Fund-State and Other Sources	\$3,076	\$3,688

Non-client individuals with dependents with Medicaid coverage

	January 2021	April 2021
Number of Employed Non-Clients	16	14
Number Employed 0-91 Days with Firm	0	0
Number Employed 92-365 Days with Firm	0	0
Number Employed 366+ Days with Firm	16	14
Associated Medicaid Clients	26	18
Family Medical/Pregnant Women	0	0
Children's Medical and SCHIP	25	18
New Adult	1	0
Persons with Disabilities	0	0
Other Coverage	0	0
Monthly Medical and MH Expenditures - All Funds	\$5,006	\$3,319
General Fund-Federal	\$2,887	\$1,769
General Fund-State and Other Sources	\$2,120	\$1,550

TOTAL

	January 2021	April 2021
Number of Employed Clients/Non-Clients	40	42
Number Employed 0-91 Days with Firm	1	0
Number Employed 92-365 Days with Firm	7	8
Number Employed 366+ Days with Firm	32	34
Associated Medicaid Clients	77	78
Family Medical/Pregnant Women	1	2
Children's Medical and SCHIP	50	47
New Adult	25	28
Persons with Disabilities	1	1
Other Coverage	0	0
Monthly Medical and MH Expenditures - All Funds	\$20,346	\$21,415
General Fund-Federal	\$15,150	\$16,176
General Fund-State and Other Sources	\$5,196	\$5,238

DATA SOURCES: This report is based on the analysis of Automated Client Eligibility System (ACES) employer name data linked to ProviderOne eligibility data. ACES employer name information does not permit the identification of separately owned franchises operating under the same business name. The employer name information used in this report is self-reported; it is not a required element of the application for public assistance and is not independently verified by DSHS.

607. WORLDWIDE FLIGHT SERVICES

Clients and non-clients with dependents with Washington Apple Health coverage, by type of coverage

Associated Washington Apple Health (Medicaid) clients and estimated medical and mental health expenditures PREPARED BY: DSHS Research and Data Analysis Division, October 2021

Employed Medicaid clients and their Medicaid-covered dependents

	January 2021	April 2021
Number of Employed Clients	28	29
Number Employed 0-91 Days with Firm	2	0
Number Employed 92-365 Days with Firm	8	10
Number Employed 366+ Days with Firm	18	19
Associated Medicaid Clients	75	69
Family Medical/Pregnant Women	9	10
Children's Medical and SCHIP	38	35
New Adult	28	24
Persons with Disabilities	0	0
Other Coverage	0	0
Monthly Medical and MH Expenditures - All Funds	\$21,933	\$20,205
General Fund-Federal	\$16,270	\$14,640
General Fund-State and Other Sources	\$5,663	\$5,564

Non-client individuals with dependents with Medicaid coverage

	January 2021	April 2021
Number of Employed Non-Clients	11	14
Number Employed 0-91 Days with Firm	0	1
Number Employed 92-365 Days with Firm	2	1
Number Employed 366+ Days with Firm	9	12
Associated Medicaid Clients	25	29
Family Medical/Pregnant Women	3	2
Children's Medical and SCHIP	21	26
New Adult	1	1
Persons with Disabilities	0	0
Other Coverage	0	0
Monthly Medical and MH Expenditures - All Funds	\$5,541	\$6,044
General Fund-Federal	\$2,990	\$3,241
General Fund-State and Other Sources	\$2,552	\$2,803

TOTAL

	January 2021	April 2021
Number of Employed Clients/Non-Clients	39	43
Number Employed 0-91 Days with Firm	2	1
Number Employed 92-365 Days with Firm	10	11
Number Employed 366+ Days with Firm	27	31
Associated Medicaid Clients	100	98
Family Medical/Pregnant Women	12	12
Children's Medical and SCHIP	59	61
New Adult	29	25
Persons with Disabilities	0	0
Other Coverage	0	0
Monthly Medical and MH Expenditures - All Funds	\$27,474	\$26,249
General Fund-Federal	\$19,260	\$17,881
General Fund-State and Other Sources	\$8,215	\$8,368



613. AMERICAN WORKFORCE GROUP

Clients and non-clients with dependents with Washington Apple Health coverage, by type of coverage

Associated Washington Apple Health (Medicaid) clients and estimated medical and mental health expenditures PREPARED BY: DSHS Research and Data Analysis Division, October 2021

Employed Medicaid clients and their Medicaid-covered dependents

	January 2021	April 2021
Number of Employed Clients	29	34
Number Employed 0-91 Days with Firm	7	4
Number Employed 92-365 Days with Firm	12	18
Number Employed 366+ Days with Firm	10	12
Associated Medicaid Clients	50	59
Family Medical/Pregnant Women	8	10
Children's Medical and SCHIP	18	22
New Adult	23	27
Persons with Disabilities	1	0
Other Coverage	0	0
Monthly Medical and MH Expenditures - All Funds	\$16,595	\$19,043
General Fund-Federal	\$12,700	\$14,690
General Fund-State and Other Sources	\$3,895	\$4,354

Non-client individuals with dependents with Medicaid coverage

	January 2021	April 2021
Number of Employed Non-Clients	10	8
Number Employed 0-91 Days with Firm	2	0
Number Employed 92-365 Days with Firm	0	1
Number Employed 366+ Days with Firm	8	7
Associated Medicaid Clients	15	13
Family Medical/Pregnant Women	0	0
Children's Medical and SCHIP	14	13
New Adult	0	0
Persons with Disabilities	0	0
Other Coverage	1	0
Monthly Medical and MH Expenditures - All Funds	\$2,886	\$2,399
General Fund-Federal	\$1,437	\$1,254
General Fund-State and Other Sources	\$1,449	\$1,145

TOTAL

	January 2021	April 2021
Number of Employed Clients/Non-Clients	39	42
Number Employed 0-91 Days with Firm	9	4
Number Employed 92-365 Days with Firm	12	19
Number Employed 366+ Days with Firm	18	19
Associated Medicaid Clients	65	72
Family Medical/Pregnant Women	8	10
Children's Medical and SCHIP	32	35
New Adult	23	27
Persons with Disabilities	1	0
Other Coverage	1	0
Monthly Medical and MH Expenditures - All Funds	\$19,481	\$21,442
General Fund-Federal	\$14,137	\$15,944
General Fund-State and Other Sources	\$5,344	\$5,498

DATA SOURCES: This report is based on the analysis of Automated Client Eligibility System (ACES) employer name data linked to ProviderOne eligibility data. ACES employer name information does not permit the identification of separately owned franchises operating under the same business name. The employer name information used in this report is self-reported; it is not a required element of the application for public assistance and is not independently verified by DSHS.

613. CASCADE DAFO INC

Clients and non-clients with dependents with Washington Apple Health coverage, by type of coverage

Associated Washington Apple Health (Medicaid) clients and estimated medical and mental health expenditures PREPARED BY: DSHS Research and Data Analysis Division, October 2021

Employed Medicaid clients and their Medicaid-covered dependents

	January 2021	April 2021
Number of Employed Clients	18	19
Number Employed 0-91 Days with Firm	0	0
Number Employed 92-365 Days with Firm	4	4
Number Employed 366+ Days with Firm	14	15
Associated Medicaid Clients	42	47
Family Medical/Pregnant Women	4	3
Children's Medical and SCHIP	20	23
New Adult	16	19
Persons with Disabilities	2	2
Other Coverage	0	0
Monthly Medical and MH Expenditures - All Funds	\$12,666	\$13,995
General Fund-Federal	\$9,395	\$10,634
General Fund-State and Other Sources	\$3,270	\$3,361

Non-client individuals with dependents with Medicaid coverage

	January 2021	April 2021
Number of Employed Non-Clients	22	22
Number Employed 0-91 Days with Firm	0	0
Number Employed 92-365 Days with Firm	0	0
Number Employed 366+ Days with Firm	22	22
Associated Medicaid Clients	36	36
Family Medical/Pregnant Women	1	0
Children's Medical and SCHIP	33	33
New Adult	2	3
Persons with Disabilities	0	0
Other Coverage	0	0
Monthly Medical and MH Expenditures - All Funds	\$7,307	\$7,284
General Fund-Federal	\$4,201	\$4,381
General Fund-State and Other Sources	\$3,106	\$2,903

TOTAL

	January 2021	April 2021
Number of Employed Clients/Non-Clients	40	41
Number Employed 0-91 Days with Firm	0	0
Number Employed 92-365 Days with Firm	4	4
Number Employed 366+ Days with Firm	36	37
Associated Medicaid Clients	78	83
Family Medical/Pregnant Women	5	3
Children's Medical and SCHIP	53	56
New Adult	18	22
Persons with Disabilities	2	2
Other Coverage	0	0
Monthly Medical and MH Expenditures - All Funds	\$19,972	\$21,280
General Fund-Federal	\$13,596	\$15,015
General Fund-State and Other Sources	\$6,376	\$6,264



613. CHARLIES PRODUCE

Clients and non-clients with dependents with Washington Apple Health coverage, by type of coverage

Associated Washington Apple Health (Medicaid) clients and estimated medical and mental health expenditures PREPARED BY: DSHS Research and Data Analysis Division, October 2021

Employed Medicaid clients and their Medicaid-covered dependents

	January 2021	April 2021
Number of Employed Clients	19	19
Number Employed 0-91 Days with Firm	0	0
Number Employed 92-365 Days with Firm	4	2
Number Employed 366+ Days with Firm	15	17
Associated Medicaid Clients	33	34
Family Medical/Pregnant Women	2	3
Children's Medical and SCHIP	11	11
New Adult	20	20
Persons with Disabilities	0	0
Other Coverage	0	0
Monthly Medical and MH Expenditures - All Funds	\$10,850	\$11,271
General Fund-Federal	\$9,253	\$9,464
General Fund-State and Other Sources	\$1,597	\$1,808

Non-client individuals with dependents with Medicaid coverage

	January 2021	April 2021
Number of Employed Non-Clients	21	22
Number Employed 0-91 Days with Firm	0	0
Number Employed 92-365 Days with Firm	1	2
Number Employed 366+ Days with Firm	20	20
Associated Medicaid Clients	40	42
Family Medical/Pregnant Women	1	0
Children's Medical and SCHIP	39	41
New Adult	0	1
Persons with Disabilities	0	0
Other Coverage	0	0
Monthly Medical and MH Expenditures - All Funds	\$7,603	\$7,952
General Fund-Federal	\$4,186	\$4,524
General Fund-State and Other Sources	\$3,417	\$3,428

TOTAL

	January 2021	April 2021
Number of Employed Clients/Non-Clients	40	41
Number Employed 0-91 Days with Firm	0	0
Number Employed 92-365 Days with Firm	5	4
Number Employed 366+ Days with Firm	35	37
Associated Medicaid Clients	73	76
Family Medical/Pregnant Women	3	3
Children's Medical and SCHIP	50	52
New Adult	20	21
Persons with Disabilities	0	0
Other Coverage	0	0
Monthly Medical and MH Expenditures - All Funds	\$18,454	\$19,224
General Fund-Federal	\$13,439	\$13,988
General Fund-State and Other Sources	\$5,014	\$5,236



613. HERITAGE UNIVERSITY

Clients and non-clients with dependents with Washington Apple Health coverage, by type of coverage

Associated Washington Apple Health (Medicaid) clients and estimated medical and mental health expenditures PREPARED BY: DSHS Research and Data Analysis Division, October 2021

Employed Medicaid clients and their Medicaid-covered dependents

	January 2021	April 2021
Number of Employed Clients	21	23
Number Employed 0-91 Days with Firm	0	1
Number Employed 92-365 Days with Firm	4	7
Number Employed 366+ Days with Firm	17	15
Associated Medicaid Clients	48	48
Family Medical/Pregnant Women	4	3
Children's Medical and SCHIP	27	27
New Adult	16	17
Persons with Disabilities	1	1
Other Coverage	0	0
Monthly Medical and MH Expenditures - All Funds	\$13,231	\$13,394
General Fund-Federal	\$9,678	\$9,951
General Fund-State and Other Sources	\$3,553	\$3,443

Non-client individuals with dependents with Medicaid coverage

	January 2021	April 2021
Number of Employed Non-Clients	18	19
Number Employed 0-91 Days with Firm	0	1
Number Employed 92-365 Days with Firm	0	0
Number Employed 366+ Days with Firm	18	18
Associated Medicaid Clients	33	33
Family Medical/Pregnant Women	1	1
Children's Medical and SCHIP	32	32
New Adult	0	0
Persons with Disabilities	0	0
Other Coverage	0	0
Monthly Medical and MH Expenditures - All Funds	\$6,317	\$6,317
General Fund-Federal	\$3,433	\$3,433
General Fund-State and Other Sources	\$2,884	\$2,884

TOTAL

	January 2021	April 2021
Number of Employed Clients/Non-Clients	39	42
Number Employed 0-91 Days with Firm	0	2
Number Employed 92-365 Days with Firm	4	7
Number Employed 366+ Days with Firm	35	33
Associated Medicaid Clients	81	81
Family Medical/Pregnant Women	5	4
Children's Medical and SCHIP	59	59
New Adult	16	17
Persons with Disabilities	1	1
Other Coverage	0	0
Monthly Medical and MH Expenditures - All Funds	\$19,548	\$19,711
General Fund-Federal	\$13,111	\$13,384
General Fund-State and Other Sources	\$6,437	\$6,327

DATA SOURCES: This report is based on the analysis of Automated Client Eligibility System (ACES) employer name data linked to ProviderOne eligibility data. ACES employer name information does not permit the identification of separately owned franchises operating under the same business name. The employer name information used in this report is self-reported; it is not a required element of the application for public assistance and is not independently verified by DSHS.

613. SKILS'KIN

Clients and non-clients with dependents with Washington Apple Health coverage, by type of coverage

Associated Washington Apple Health (Medicaid) clients and estimated medical and mental health expenditures PREPARED BY: DSHS Research and Data Analysis Division, October 2021

Employed Medicaid clients and their Medicaid-covered dependents

	January 2021	April 2021
Number of Employed Clients	32	35
Number Employed 0-91 Days with Firm	1	1
Number Employed 92-365 Days with Firm	6	5
Number Employed 366+ Days with Firm	25	29
Associated Medicaid Clients	53	55
Family Medical/Pregnant Women	4	3
Children's Medical and SCHIP	15	15
New Adult	18	19
Persons with Disabilities	15	17
Other Coverage	1	1
Monthly Medical and MH Expenditures - All Funds	\$20,101	\$20,984
General Fund-Federal	\$13,436	\$14,068
General Fund-State and Other Sources	\$6,666	\$6,916

Non-client individuals with dependents with Medicaid coverage

	January 2021	April 2021
Number of Employed Non-Clients	7	7
Number Employed 0-91 Days with Firm	0	0
Number Employed 92-365 Days with Firm	0	0
Number Employed 366+ Days with Firm	7	7
Associated Medicaid Clients	10	10
Family Medical/Pregnant Women	0	0
Children's Medical and SCHIP	8	8
New Adult	2	2
Persons with Disabilities	0	0
Other Coverage	0	0
Monthly Medical and MH Expenditures - All Funds	\$2,274	\$2,274
General Fund-Federal	\$1,547	\$1,547
General Fund-State and Other Sources	\$727	\$727

TOTAL

	January 2021	April 2021
Number of Employed Clients/Non-Clients	39	42
Number Employed 0-91 Days with Firm	1	1
Number Employed 92-365 Days with Firm	6	5
Number Employed 366+ Days with Firm	32	36
Associated Medicaid Clients	63	65
Family Medical/Pregnant Women	4	3
Children's Medical and SCHIP	23	23
New Adult	20	21
Persons with Disabilities	15	17
Other Coverage	1	1
Monthly Medical and MH Expenditures - All Funds	\$22,376	\$23,258
General Fund-Federal	\$14,983	\$15,616
General Fund-State and Other Sources	\$7,393	\$7,643



618. BLACK ANGUS

Clients and non-clients with dependents with Washington Apple Health coverage, by type of coverage

Associated Washington Apple Health (Medicaid) clients and estimated medical and mental health expenditures PREPARED BY: DSHS Research and Data Analysis Division, October 2021

Employed Medicaid clients and their Medicaid-covered dependents

	January 2021	April 2021
Number of Employed Clients	27	26
Number Employed 0-91 Days with Firm	0	2
Number Employed 92-365 Days with Firm	5	3
Number Employed 366+ Days with Firm	22	21
Associated Medicaid Clients	37	32
Family Medical/Pregnant Women	0	0
Children's Medical and SCHIP	12	9
New Adult	25	23
Persons with Disabilities	0	0
Other Coverage	0	0
Monthly Medical and MH Expenditures - All Funds	\$12,187	\$10,835
General Fund-Federal	\$10,879	\$9,820
General Fund-State and Other Sources	\$1,308	\$1,015

Non-client individuals with dependents with Medicaid coverage

	January 2021	April 2021
Number of Employed Non-Clients	14	13
Number Employed 0-91 Days with Firm	0	0
Number Employed 92-365 Days with Firm	0	0
Number Employed 366+ Days with Firm	14	13
Associated Medicaid Clients	21	19
Family Medical/Pregnant Women	0	0
Children's Medical and SCHIP	19	18
New Adult	2	1
Persons with Disabilities	0	0
Other Coverage	0	0
Monthly Medical and MH Expenditures - All Funds	\$4,298	\$3,714
General Fund-Federal	\$2,696	\$2,213
General Fund-State and Other Sources	\$1,602	\$1,501

TOTAL

	January 2021	April 2021
Number of Employed Clients/Non-Clients	41	39
Number Employed 0-91 Days with Firm	0	2
Number Employed 92-365 Days with Firm	5	3
Number Employed 366+ Days with Firm	36	34
Associated Medicaid Clients	58	51
Family Medical/Pregnant Women	0	0
Children's Medical and SCHIP	31	27
New Adult	27	24
Persons with Disabilities	0	0
Other Coverage	0	0
Monthly Medical and MH Expenditures - All Funds	\$16,485	\$14,549
General Fund-Federal	\$13,575	\$12,033
General Fund-State and Other Sources	\$2,910	\$2,516

DATA SOURCES: This report is based on the analysis of Automated Client Eligibility System (ACES) employer name data linked to ProviderOne eligibility data. ACES employer name information does not permit the identification of separately owned franchises operating under the same business name. The employer name information used in this report is self-reported; it is not a required element of the application for public assistance and is not independently verified by DSHS.

618. CHAS HEALTH

Clients and non-clients with dependents with Washington Apple Health coverage, by type of coverage

Associated Washington Apple Health (Medicaid) clients and estimated medical and mental health expenditures PREPARED BY: DSHS Research and Data Analysis Division, October 2021

Employed Medicaid clients and their Medicaid-covered dependents

	January 2021	April 2021
Number of Employed Clients	13	20
Number Employed 0-91 Days with Firm	0	5
Number Employed 92-365 Days with Firm	7	7
Number Employed 366+ Days with Firm	6	8
Associated Medicaid Clients	47	60
Family Medical/Pregnant Women	8	13
Children's Medical and SCHIP	30	36
New Adult	9	11
Persons with Disabilities	0	0
Other Coverage	0	0
Monthly Medical and MH Expenditures - All Funds	\$12,502	\$16,514
General Fund-Federal	\$7,974	\$10,362
General Fund-State and Other Sources	\$4,528	\$6,152

Non-client individuals with dependents with Medicaid coverage

	January 2021	April 2021
Number of Employed Non-Clients	23	24
Number Employed 0-91 Days with Firm	0	0
Number Employed 92-365 Days with Firm	0	0
Number Employed 366+ Days with Firm	23	24
Associated Medicaid Clients	46	47
Family Medical/Pregnant Women	0	0
Children's Medical and SCHIP	45	45
New Adult	1	2
Persons with Disabilities	0	0
Other Coverage	0	0
Monthly Medical and MH Expenditures - All Funds	\$8,697	\$9,094
General Fund-Federal	\$4,814	\$5,232
General Fund-State and Other Sources	\$3,883	\$3,862

TOTAL

	January 2021	April 2021
Number of Employed Clients/Non-Clients	36	44
Number Employed 0-91 Days with Firm	0	5
Number Employed 92-365 Days with Firm	7	7
Number Employed 366+ Days with Firm	29	32
Associated Medicaid Clients	93	107
Family Medical/Pregnant Women	8	13
Children's Medical and SCHIP	75	81
New Adult	10	13
Persons with Disabilities	0	0
Other Coverage	0	0
Monthly Medical and MH Expenditures - All Funds	\$21,199	\$25,608
General Fund-Federal	\$12,788	\$15,594
General Fund-State and Other Sources	\$8,411	\$10,014

DATA SOURCES: This report is based on the analysis of Automated Client Eligibility System (ACES) employer name data linked to ProviderOne eligibility data. ACES employer name information does not permit the identification of separately owned franchises operating under the same business name. The employer name information used in this report is self-reported; it is not a required element of the application for public assistance and is not independently verified by DSHS.

618. COMPASS HEALTH

Clients and non-clients with dependents with Washington Apple Health coverage, by type of coverage

Associated Washington Apple Health (Medicaid) clients and estimated medical and mental health expenditures PREPARED BY: DSHS Research and Data Analysis Division, October 2021

Employed Medicaid clients and their Medicaid-covered dependents

	January 2021	April 2021
Number of Employed Clients	24	22
Number Employed 0-91 Days with Firm	0	1
Number Employed 92-365 Days with Firm	2	2
Number Employed 366+ Days with Firm	22	19
Associated Medicaid Clients	43	44
Family Medical/Pregnant Women	4	5
Children's Medical and SCHIP	20	22
New Adult	17	15
Persons with Disabilities	2	2
Other Coverage	0	0
Monthly Medical and MH Expenditures - All Funds	\$13,064	\$13,058
General Fund-Federal	\$9,786	\$9,400
General Fund-State and Other Sources	\$3,278	\$3,658

Non-client individuals with dependents with Medicaid coverage

	January 2021	April 2021
Number of Employed Non-Clients	18	16
Number Employed 0-91 Days with Firm	0	0
Number Employed 92-365 Days with Firm	1	1
Number Employed 366+ Days with Firm	17	15
Associated Medicaid Clients	36	34
Family Medical/Pregnant Women	1	1
Children's Medical and SCHIP	34	33
New Adult	1	0
Persons with Disabilities	0	0
Other Coverage	0	0
Monthly Medical and MH Expenditures - All Funds	\$7,094	\$6,507
General Fund-Federal	\$3,876	\$3,446
General Fund-State and Other Sources	\$3,219	\$3,061

TOTAL

	January 2021	April 2021
Number of Employed Clients/Non-Clients	42	38
Number Employed 0-91 Days with Firm	0	1
Number Employed 92-365 Days with Firm	3	3
Number Employed 366+ Days with Firm	39	34
Associated Medicaid Clients	79	78
Family Medical/Pregnant Women	5	6
Children's Medical and SCHIP	54	55
New Adult	18	15
Persons with Disabilities	2	2
Other Coverage	0	0
Monthly Medical and MH Expenditures - All Funds	\$20,159	\$19,565
General Fund-Federal	\$13,662	\$12,846
General Fund-State and Other Sources	\$6,497	\$6,719

DATA SOURCES: This report is based on the analysis of Automated Client Eligibility System (ACES) employer name data linked to ProviderOne eligibility data. ACES employer name information does not permit the identification of separately owned franchises operating under the same business name. The employer name information used in this report is self-reported; it is not a required element of the application for public assistance and is not independently verified by DSHS.

618. KELLER WILLIAMS REALTY

Clients and non-clients with dependents with Washington Apple Health coverage, by type of coverage

Associated Washington Apple Health (Medicaid) clients and estimated medical and mental health expenditures PREPARED BY: DSHS Research and Data Analysis Division, October 2021

Employed Medicaid clients and their Medicaid-covered dependents

	January 2021	April 2021
Number of Employed Clients	26	26
Number Employed 0-91 Days with Firm	0	0
Number Employed 92-365 Days with Firm	1	2
Number Employed 366+ Days with Firm	25	24
Associated Medicaid Clients	52	51
Family Medical/Pregnant Women	4	4
Children's Medical and SCHIP	24	23
New Adult	24	24
Persons with Disabilities	0	0
Other Coverage	0	0
Monthly Medical and MH Expenditures - All Funds	\$15,690	\$15,505
General Fund-Federal	\$12,439	\$12,346
General Fund-State and Other Sources	\$3,251	\$3,159

Non-client individuals with dependents with Medicaid coverage

	January 2021	April 2021
Number of Employed Non-Clients	14	14
Number Employed 0-91 Days with Firm	0	0
Number Employed 92-365 Days with Firm	1	0
Number Employed 366+ Days with Firm	13	14
Associated Medicaid Clients	25	24
Family Medical/Pregnant Women	1	1
Children's Medical and SCHIP	24	23
New Adult	0	0
Persons with Disabilities	0	0
Other Coverage	0	0
Monthly Medical and MH Expenditures - All Funds	\$4,844	\$4,661
General Fund-Federal	\$2,614	\$2,495
General Fund-State and Other Sources	\$2,230	\$2,166

TOTAL

	January 2021	April 2021
Number of Employed Clients/Non-Clients	40	40
Number Employed 0-91 Days with Firm	0	0
Number Employed 92-365 Days with Firm	2	2
Number Employed 366+ Days with Firm	38	38
Associated Medicaid Clients	77	75
Family Medical/Pregnant Women	5	5
Children's Medical and SCHIP	48	46
New Adult	24	24
Persons with Disabilities	0	0
Other Coverage	0	0
Monthly Medical and MH Expenditures - All Funds	\$20,534	\$20,166
General Fund-Federal	\$15,053	\$14,842
General Fund-State and Other Sources	\$5,481	\$5,325

DATA SOURCES: This report is based on the analysis of Automated Client Eligibility System (ACES) employer name data linked to ProviderOne eligibility data. ACES employer name information does not permit the identification of separately owned franchises operating under the same business name. The employer name information used in this report is self-reported; it is not a required element of the application for public assistance and is not independently verified by DSHS.

618. PLANET FITNESS

Clients and non-clients with dependents with Washington Apple Health coverage, by type of coverage

Associated Washington Apple Health (Medicaid) clients and estimated medical and mental health expenditures PREPARED BY: DSHS Research and Data Analysis Division, October 2021

Employed Medicaid clients and their Medicaid-covered dependents


	January 2021	April 2021
Number of Employed Clients	33	41
Number Employed 0-91 Days with Firm	2	9
Number Employed 92-365 Days with Firm	3	4
Number Employed 366+ Days with Firm	28	28
Associated Medicaid Clients	41	55
Family Medical/Pregnant Women	2	2
Children's Medical and SCHIP	10	16
New Adult	28	35
Persons with Disabilities	1	2
Other Coverage	0	0
Monthly Medical and MH Expenditures - All Funds	\$14,582	\$19,210
General Fund-Federal	\$12,678	\$16,332
General Fund-State and Other Sources	\$1,904	\$2,879

Non-client individuals with dependents with Medicaid coverage

	January 2021	April 2021
Number of Employed Non-Clients	3	3
Number Employed 0-91 Days with Firm	0	0
Number Employed 92-365 Days with Firm	0	0
Number Employed 366+ Days with Firm	3	3
Associated Medicaid Clients	4	4
Family Medical/Pregnant Women	0	0
Children's Medical and SCHIP	4	4
New Adult	0	0
Persons with Disabilities	0	0
Other Coverage	0	0
Monthly Medical and MH Expenditures - All Funds	\$739	\$739
General Fund-Federal	\$370	\$370
General Fund-State and Other Sources	\$370	\$370

TOTAL

	January 2021	April 2021
Number of Employed Clients/Non-Clients	36	44
Number Employed 0-91 Days with Firm	2	9
Number Employed 92-365 Days with Firm	3	4
Number Employed 366+ Days with Firm	31	31
Associated Medicaid Clients	45	59
Family Medical/Pregnant Women	2	2
Children's Medical and SCHIP	14	20
New Adult	28	35
Persons with Disabilities	1	2
Other Coverage	0	0
Monthly Medical and MH Expenditures - All Funds	\$15,321	\$19,950
General Fund-Federal	\$13,047	\$16,701
General Fund-State and Other Sources	\$2,274	\$3,248



618. TAGGARES FRUIT COMPANY

Clients and non-clients with dependents with Washington Apple Health coverage, by type of coverage

Associated Washington Apple Health (Medicaid) clients and estimated medical and mental health expenditures PREPARED BY: DSHS Research and Data Analysis Division, October 2021

Employed Medicaid clients and their Medicaid-covered dependents

	January 2021	April 2021
Number of Employed Clients	6	7
Number Employed 0-91 Days with Firm	1	0
Number Employed 92-365 Days with Firm	1	3
Number Employed 366+ Days with Firm	4	4
Associated Medicaid Clients	21	18
Family Medical/Pregnant Women	0	1
Children's Medical and SCHIP	11	9
New Adult	10	8
Persons with Disabilities	0	0
Other Coverage	0	0
Monthly Medical and MH Expenditures - All Funds	\$6,021	\$5,229
General Fund-Federal	\$4,924	\$4,090
General Fund-State and Other Sources	\$1,096	\$1,139

Non-client individuals with dependents with Medicaid coverage

	January 2021	April 2021
Number of Employed Non-Clients	29	38
Number Employed 0-91 Days with Firm	3	4
Number Employed 92-365 Days with Firm	7	9
Number Employed 366+ Days with Firm	19	25
Associated Medicaid Clients	72	95
Family Medical/Pregnant Women	0	0
Children's Medical and SCHIP	67	89
New Adult	5	6
Persons with Disabilities	0	0
Other Coverage	0	0
Monthly Medical and MH Expenditures - All Funds	\$14,328	\$18,702
General Fund-Federal	\$8,120	\$10,387
General Fund-State and Other Sources	\$6,208	\$8,315

TOTAL

	January 2021	April 2021
Number of Employed Clients/Non-Clients	35	45
Number Employed 0-91 Days with Firm	4	4
Number Employed 92-365 Days with Firm	8	12
Number Employed 366+ Days with Firm	23	29
Associated Medicaid Clients	93	113
Family Medical/Pregnant Women	0	1
Children's Medical and SCHIP	78	98
New Adult	15	14
Persons with Disabilities	0	0
Other Coverage	0	0
Monthly Medical and MH Expenditures - All Funds	\$20,349	\$23,932
General Fund-Federal	\$13,044	\$14,477
General Fund-State and Other Sources	\$7,304	\$9,455

DATA SOURCES: This report is based on the analysis of Automated Client Eligibility System (ACES) employer name data linked to ProviderOne eligibility data. ACES employer name information does not permit the identification of separately owned franchises operating under the same business name. The employer name information used in this report is self-reported; it is not a required element of the application for public assistance and is not independently verified by DSHS.

618. TAYLOR FARMS

Clients and non-clients with dependents with Washington Apple Health coverage, by type of coverage

Associated Washington Apple Health (Medicaid) clients and estimated medical and mental health expenditures PREPARED BY: DSHS Research and Data Analysis Division, October 2021

Employed Medicaid clients and their Medicaid-covered dependents

	January 2021	April 2021
Number of Employed Clients	20	22
Number Employed 0-91 Days with Firm	0	1
Number Employed 92-365 Days with Firm	4	4
Number Employed 366+ Days with Firm	16	17
Associated Medicaid Clients	74	73
Family Medical/Pregnant Women	7	6
Children's Medical and SCHIP	45	41
New Adult	18	25
Persons with Disabilities	2	1
Other Coverage	2	0
Monthly Medical and MH Expenditures - All Funds	\$20,503	\$20,801
General Fund-Federal	\$13,576	\$15,186
General Fund-State and Other Sources	\$6,927	\$5,615

Non-client individuals with dependents with Medicaid coverage

	January 2021	April 2021
Number of Employed Non-Clients	19	19
Number Employed 0-91 Days with Firm	0	0
Number Employed 92-365 Days with Firm	1	2
Number Employed 366+ Days with Firm	18	17
Associated Medicaid Clients	35	35
Family Medical/Pregnant Women	0	1
Children's Medical and SCHIP	29	30
New Adult	4	2
Persons with Disabilities	0	0
Other Coverage	2	2
Monthly Medical and MH Expenditures - All Funds	\$7,588	\$7,361
General Fund-Federal	\$4,541	\$4,052
General Fund-State and Other Sources	\$3,047	\$3,309

TOTAL

	January 2021	April 2021
Number of Employed Clients/Non-Clients	39	41
Number Employed 0-91 Days with Firm	0	1
Number Employed 92-365 Days with Firm	5	6
Number Employed 366+ Days with Firm	34	34
Associated Medicaid Clients	109	108
Family Medical/Pregnant Women	7	7
Children's Medical and SCHIP	74	71
New Adult	22	27
Persons with Disabilities	2	1
Other Coverage	4	2
Monthly Medical and MH Expenditures - All Funds	\$28,092	\$28,162
General Fund-Federal	\$18,117	\$19,238
General Fund-State and Other Sources	\$9,974	\$8,924

DATA SOURCES: This report is based on the analysis of Automated Client Eligibility System (ACES) employer name data linked to ProviderOne eligibility data. ACES employer name information does not permit the identification of separately owned franchises operating under the same business name. The employer name information used in this report is self-reported; it is not a required element of the application for public assistance and is not independently verified by DSHS.

618. TEXAS ROADHOUSE

Clients and non-clients with dependents with Washington Apple Health coverage, by type of coverage

Associated Washington Apple Health (Medicaid) clients and estimated medical and mental health expenditures PREPARED BY: DSHS Research and Data Analysis Division, October 2021

Employed Medicaid clients and their Medicaid-covered dependents

	January 2021	April 2021
Number of Employed Clients	28	30
Number Employed 0-91 Days with Firm	1	0
Number Employed 92-365 Days with Firm	11	4
Number Employed 366+ Days with Firm	16	26
Associated Medicaid Clients	49	51
Family Medical/Pregnant Women	2	3
Children's Medical and SCHIP	21	22
New Adult	24	24
Persons with Disabilities	2	2
Other Coverage	0	0
Monthly Medical and MH Expenditures - All Funds	\$15,198	\$15,804
General Fund-Federal	\$12,193	\$12,496
General Fund-State and Other Sources	\$3,006	\$3,308

Non-client individuals with dependents with Medicaid coverage

	January 2021	April 2021
Number of Employed Non-Clients	11	11
Number Employed 0-91 Days with Firm	0	0
Number Employed 92-365 Days with Firm	1	0
Number Employed 366+ Days with Firm	10	11
Associated Medicaid Clients	22	22
Family Medical/Pregnant Women	0	0
Children's Medical and SCHIP	21	21
New Adult	1	1
Persons with Disabilities	0	0
Other Coverage	0	0
Monthly Medical and MH Expenditures - All Funds	\$4,190	\$4,190
General Fund-Federal	\$2,175	\$2,175
General Fund-State and Other Sources	\$2,015	\$2,015

TOTAL

	January 2021	April 2021
Number of Employed Clients/Non-Clients	39	41
Number Employed 0-91 Days with Firm	1	0
Number Employed 92-365 Days with Firm	12	4
Number Employed 366+ Days with Firm	26	37
Associated Medicaid Clients	71	73
Family Medical/Pregnant Women	2	3
Children's Medical and SCHIP	42	43
New Adult	25	25
Persons with Disabilities	2	2
Other Coverage	0	0
Monthly Medical and MH Expenditures - All Funds	\$19,388	\$19,994
General Fund-Federal	\$14,367	\$14,670
General Fund-State and Other Sources	\$5,021	\$5,324



618. THE CHILDREN'S PLACE

Clients and non-clients with dependents with Washington Apple Health coverage, by type of coverage

Associated Washington Apple Health (Medicaid) clients and estimated medical and mental health expenditures PREPARED BY: DSHS Research and Data Analysis Division, October 2021

Employed Medicaid clients and their Medicaid-covered dependents

	January 2021	April 2021
Number of Employed Clients	29	30
Number Employed 0-91 Days with Firm	0	1
Number Employed 92-365 Days with Firm	5	6
Number Employed 366+ Days with Firm	24	23
Associated Medicaid Clients	43	47
Family Medical/Pregnant Women	7	8
Children's Medical and SCHIP	20	22
New Adult	16	17
Persons with Disabilities	0	0
Other Coverage	0	0
Monthly Medical and MH Expenditures - All Funds	\$13,209	\$14,398
General Fund-Federal	\$9,667	\$10,453
General Fund-State and Other Sources	\$3,542	\$3,945

Non-client individuals with dependents with Medicaid coverage

	January 2021	April 2021
Number of Employed Non-Clients	10	11
Number Employed 0-91 Days with Firm	0	0
Number Employed 92-365 Days with Firm	0	0
Number Employed 366+ Days with Firm	10	11
Associated Medicaid Clients	12	13
Family Medical/Pregnant Women	0	0
Children's Medical and SCHIP	12	13
New Adult	0	0
Persons with Disabilities	0	0
Other Coverage	0	0
Monthly Medical and MH Expenditures - All Funds	\$2,207	\$2,392
General Fund-Federal	\$1,268	\$1,360
General Fund-State and Other Sources	\$939	\$1,031

TOTAL

	January 2021	April 2021
Number of Employed Clients/Non-Clients	39	41
Number Employed 0-91 Days with Firm	0	1
Number Employed 92-365 Days with Firm	5	6
Number Employed 366+ Days with Firm	34	34
Associated Medicaid Clients	55	60
Family Medical/Pregnant Women	7	8
Children's Medical and SCHIP	32	35
New Adult	16	17
Persons with Disabilities	0	0
Other Coverage	0	0
Monthly Medical and MH Expenditures - All Funds	\$15,416	\$16,790
General Fund-Federal	\$10,935	\$11,814
General Fund-State and Other Sources	\$4,481	\$4,976

DATA SOURCES: This report is based on the analysis of Automated Client Eligibility System (ACES) employer name data linked to ProviderOne eligibility data. ACES employer name information does not permit the identification of separately owned franchises operating under the same business name. The employer name information used in this report is self-reported; it is not a required element of the application for public assistance and is not independently verified by DSHS.

618. TOTAL EMPLOYMENT

Clients and non-clients with dependents with Washington Apple Health coverage, by type of coverage

Associated Washington Apple Health (Medicaid) clients and estimated medical and mental health expenditures PREPARED BY: DSHS Research and Data Analysis Division, October 2021

Employed Medicaid clients and their Medicaid-covered dependents

	January 2021	April 2021
Number of Employed Clients	19	21
Number Employed 0-91 Days with Firm	1	2
Number Employed 92-365 Days with Firm	9	7
Number Employed 366+ Days with Firm	9	12
Associated Medicaid Clients	41	45
Family Medical/Pregnant Women	4	5
Children's Medical and SCHIP	21	24
New Adult	16	16
Persons with Disabilities	0	0
Other Coverage	0	0
Monthly Medical and MH Expenditures - All Funds	\$11,946	\$12,921
General Fund-Federal	\$9,035	\$9,523
General Fund-State and Other Sources	\$2,910	\$3,398

Non-client individuals with dependents with Medicaid coverage

	January 2021	April 2021
Number of Employed Non-Clients	20	20
Number Employed 0-91 Days with Firm	0	0
Number Employed 92-365 Days with Firm	4	4
Number Employed 366+ Days with Firm	16	16
Associated Medicaid Clients	42	42
Family Medical/Pregnant Women	1	1
Children's Medical and SCHIP	40	40
New Adult	1	1
Persons with Disabilities	0	0
Other Coverage	0	0
Monthly Medical and MH Expenditures - All Funds	\$8,119	\$8,120
General Fund-Federal	\$4,194	\$4,167
General Fund-State and Other Sources	\$3,925	\$3,953

TOTAL

	January 2021	April 2021
Number of Employed Clients/Non-Clients	39	41
Number Employed 0-91 Days with Firm	1	2
Number Employed 92-365 Days with Firm	13	11
Number Employed 366+ Days with Firm	25	28
Associated Medicaid Clients	83	87
Family Medical/Pregnant Women	5	6
Children's Medical and SCHIP	61	64
New Adult	17	17
Persons with Disabilities	0	0
Other Coverage	0	0
Monthly Medical and MH Expenditures - All Funds	\$20,064	\$21,042
General Fund-Federal	\$13,229	\$13,690
General Fund-State and Other Sources	\$6,835	\$7,351



618. WASHINGTON STATE MIGRANT COUNCIL

Clients and non-clients with dependents with Washington Apple Health coverage, by type of coverage Associated Washington Apple Health (Medicaid) clients and estimated medical and mental health expenditures PREPARED BY: DSHS Research and Data Analysis Division, October 2021

Employed Medicaid clients and their Medicaid-covered dependents

	January 2021	April 2021
Number of Employed Clients	18	18
Number Employed 0-91 Days with Firm	0	0
Number Employed 92-365 Days with Firm	0	0
Number Employed 366+ Days with Firm	18	18
Associated Medicaid Clients	34	32
Family Medical/Pregnant Women	5	4
Children's Medical and SCHIP	13	12
New Adult	16	16
Persons with Disabilities	0	0
Other Coverage	0	0
Monthly Medical and MH Expenditures - All Funds	\$10,888	\$10,282
General Fund-Federal	\$8,507	\$8,204
General Fund-State and Other Sources	\$2,382	\$2,079

Non-client individuals with dependents with Medicaid coverage

	January 2021	April 2021
Number of Employed Non-Clients	22	22
Number Employed 0-91 Days with Firm	0	0
Number Employed 92-365 Days with Firm	0	0
Number Employed 366+ Days with Firm	22	22
Associated Medicaid Clients	25	25
Family Medical/Pregnant Women	0	0
Children's Medical and SCHIP	24	24
New Adult	1	1
Persons with Disabilities	0	0
Other Coverage	0	0
Monthly Medical and MH Expenditures - All Funds	\$4,821	\$4,821
General Fund-Federal	\$2,794	\$2,794
General Fund-State and Other Sources	\$2,027	\$2,027

TOTAL

	January 2021	April 2021
Number of Employed Clients/Non-Clients	40	40
Number Employed 0-91 Days with Firm	0	0
Number Employed 92-365 Days with Firm	0	0
Number Employed 366+ Days with Firm	40	40
Associated Medicaid Clients	59	57
Family Medical/Pregnant Women	5	4
Children's Medical and SCHIP	37	36
New Adult	17	17
Persons with Disabilities	0	0
Other Coverage	0	0
Monthly Medical and MH Expenditures - All Funds	\$15,710	\$15,104
General Fund-Federal	\$11,301	\$10,998
General Fund-State and Other Sources	\$4,409	\$4,106



629. DRAPER VALLEY FARMS

Clients and non-clients with dependents with Washington Apple Health coverage, by type of coverage

Associated Washington Apple Health (Medicaid) clients and estimated medical and mental health expenditures PREPARED BY: DSHS Research and Data Analysis Division, October 2021

Employed Medicaid clients and their Medicaid-covered dependents

	January 2021	April 2021
Number of Employed Clients	15	18
Number Employed 0-91 Days with Firm	1	1
Number Employed 92-365 Days with Firm	1	3
Number Employed 366+ Days with Firm	13	14
Associated Medicaid Clients	24	31
Family Medical/Pregnant Women	1	1
Children's Medical and SCHIP	11	13
New Adult	12	17
Persons with Disabilities	0	0
Other Coverage	0	0
Monthly Medical and MH Expenditures - All Funds	\$7,239	\$9,603
General Fund-Federal	\$5,916	\$8,055
General Fund-State and Other Sources	\$1,323	\$1,547

Non-client individuals with dependents with Medicaid coverage

	January 2021	April 2021
Number of Employed Non-Clients	23	23
Number Employed 0-91 Days with Firm	0	1
Number Employed 92-365 Days with Firm	0	1
Number Employed 366+ Days with Firm	23	21
Associated Medicaid Clients	42	44
Family Medical/Pregnant Women	0	0
Children's Medical and SCHIP	41	43
New Adult	1	1
Persons with Disabilities	0	0
Other Coverage	0	0
Monthly Medical and MH Expenditures - All Funds	\$7,873	\$8,199
General Fund-Federal	\$4,208	\$4,288
General Fund-State and Other Sources	\$3,665	\$3,911

TOTAL

	January 2021	April 2021
Number of Employed Clients/Non-Clients	38	41
Number Employed 0-91 Days with Firm	1	2
Number Employed 92-365 Days with Firm	1	4
Number Employed 366+ Days with Firm	36	35
Associated Medicaid Clients	66	75
Family Medical/Pregnant Women	1	1
Children's Medical and SCHIP	52	56
New Adult	13	18
Persons with Disabilities	0	0
Other Coverage	0	0
Monthly Medical and MH Expenditures - All Funds	\$15,112	\$17,802
General Fund-Federal	\$10,125	\$12,343
General Fund-State and Other Sources	\$4,988	\$5,459

629. EPIC

Clients and non-clients with dependents with Washington Apple Health coverage, by type of coverage

Associated Washington Apple Health (Medicaid) clients and estimated medical and mental health expenditures PREPARED BY: DSHS Research and Data Analysis Division, October 2021

Employed Medicaid clients and their Medicaid-covered dependents

	January 2021	April 2021
Number of Employed Clients	25	26
Number Employed 0-91 Days with Firm	0	2
Number Employed 92-365 Days with Firm	2	3
Number Employed 366+ Days with Firm	23	21
Associated Medicaid Clients	68	70
Family Medical/Pregnant Women	3	5
Children's Medical and SCHIP	39	40
New Adult	26	25
Persons with Disabilities	0	0
Other Coverage	0	0
Monthly Medical and MH Expenditures - All Funds	\$18,839	\$19,467
General Fund-Federal	\$14,396	\$14,519
General Fund-State and Other Sources	\$4,443	\$4,948

Non-client individuals with dependents with Medicaid coverage

	January 2021	April 2021
Number of Employed Non-Clients	14	14
Number Employed 0-91 Days with Firm	0	0
Number Employed 92-365 Days with Firm	1	0
Number Employed 366+ Days with Firm	13	14
Associated Medicaid Clients	20	18
Family Medical/Pregnant Women	0	0
Children's Medical and SCHIP	19	17
New Adult	1	1
Persons with Disabilities	0	0
Other Coverage	0	0
Monthly Medical and MH Expenditures - All Funds	\$3,903	\$3,531
General Fund-Federal	\$2,253	\$2,094
General Fund-State and Other Sources	\$1,650	\$1,437

TOTAL

	January 2021	April 2021
Number of Employed Clients/Non-Clients	39	40
Number Employed 0-91 Days with Firm	0	2
Number Employed 92-365 Days with Firm	3	3
Number Employed 366+ Days with Firm	36	35
Associated Medicaid Clients	88	88
Family Medical/Pregnant Women	3	5
Children's Medical and SCHIP	58	57
New Adult	27	26
Persons with Disabilities	0	0
Other Coverage	0	0
Monthly Medical and MH Expenditures - All Funds	\$22,742	\$22,999
General Fund-Federal	\$16,649	\$16,613
General Fund-State and Other Sources	\$6,093	\$6,386

DATA SOURCES: This report is based on the analysis of Automated Client Eligibility System (ACES) employer name data linked to ProviderOne eligibility data. ACES employer name information does not permit the identification of separately owned franchises operating under the same business name. The employer name information used in this report is self-reported; it is not a required element of the application for public assistance and is not independently verified by DSHS.

629. OUTBACK STEAKHOUSE

Clients and non-clients with dependents with Washington Apple Health coverage, by type of coverage

Associated Washington Apple Health (Medicaid) clients and estimated medical and mental health expenditures PREPARED BY: DSHS Research and Data Analysis Division, October 2021

Employed Medicaid clients and their Medicaid-covered dependents


	January 2021	April 2021
Number of Employed Clients	27	28
Number Employed 0-91 Days with Firm	0	2
Number Employed 92-365 Days with Firm	1	1
Number Employed 366+ Days with Firm	26	25
Associated Medicaid Clients	44	48
Family Medical/Pregnant Women	4	6
Children's Medical and SCHIP	16	19
New Adult	23	22
Persons with Disabilities	1	1
Other Coverage	0	0
Monthly Medical and MH Expenditures - All Funds	\$14,541	\$15,539
General Fund-Federal	\$11,673	\$11,980
General Fund-State and Other Sources	\$2,868	\$3,559

Non-client individuals with dependents with Medicaid coverage

	January 2021	April 2021
Number of Employed Non-Clients	12	12
Number Employed 0-91 Days with Firm	0	0
Number Employed 92-365 Days with Firm	0	0
Number Employed 366+ Days with Firm	12	12
Associated Medicaid Clients	23	23
Family Medical/Pregnant Women	0	0
Children's Medical and SCHIP	23	23
New Adult	0	0
Persons with Disabilities	0	0
Other Coverage	0	0
Monthly Medical and MH Expenditures - All Funds	\$4,247	\$4,247
General Fund-Federal	\$2,178	\$2,178
General Fund-State and Other Sources	\$2,069	\$2,069

TOTAL

	January 2021	April 2021
Number of Employed Clients/Non-Clients	39	40
Number Employed 0-91 Days with Firm	0	2
Number Employed 92-365 Days with Firm	1	1
Number Employed 366+ Days with Firm	38	37
Associated Medicaid Clients	67	71
Family Medical/Pregnant Women	4	6
Children's Medical and SCHIP	39	42
New Adult	23	22
Persons with Disabilities	1	1
Other Coverage	0	0
Monthly Medical and MH Expenditures - All Funds	\$18,788	\$19,786
General Fund-Federal	\$13,851	\$14,159
General Fund-State and Other Sources	\$4,937	\$5,627



629. RIGHT AT HOME

Clients and non-clients with dependents with Washington Apple Health coverage, by type of coverage

Associated Washington Apple Health (Medicaid) clients and estimated medical and mental health expenditures PREPARED BY: DSHS Research and Data Analysis Division, October 2021

Employed Medicaid clients and their Medicaid-covered dependents

	January 2021	April 2021
Number of Employed Clients	34	35
Number Employed 0-91 Days with Firm	2	1
Number Employed 92-365 Days with Firm	2	5
Number Employed 366+ Days with Firm	30	29
Associated Medicaid Clients	57	53
Family Medical/Pregnant Women	5	4
Children's Medical and SCHIP	20	19
New Adult	28	26
Persons with Disabilities	4	4
Other Coverage	0	0
Monthly Medical and MH Expenditures - All Funds	\$18,777	\$17,373
General Fund-Federal	\$14,748	\$13,663
General Fund-State and Other Sources	\$4,029	\$3,710

Non-client individuals with dependents with Medicaid coverage

	January 2021	April 2021
Number of Employed Non-Clients	5	5
Number Employed 0-91 Days with Firm	0	0
Number Employed 92-365 Days with Firm	1	0
Number Employed 366+ Days with Firm	4	5
Associated Medicaid Clients	9	9
Family Medical/Pregnant Women	0	0
Children's Medical and SCHIP	9	9
New Adult	0	0
Persons with Disabilities	0	0
Other Coverage	0	0
Monthly Medical and MH Expenditures - All Funds	\$1,613	\$1,607
General Fund-Federal	\$833	\$912
General Fund-State and Other Sources	\$780	\$695

TOTAL

	January 2021	April 2021
Number of Employed Clients/Non-Clients	39	40
Number Employed 0-91 Days with Firm	2	1
Number Employed 92-365 Days with Firm	3	5
Number Employed 366+ Days with Firm	34	34
Associated Medicaid Clients	66	62
Family Medical/Pregnant Women	5	4
Children's Medical and SCHIP	29	28
New Adult	28	26
Persons with Disabilities	4	4
Other Coverage	0	0
Monthly Medical and MH Expenditures - All Funds	\$20,389	\$18,980
General Fund-Federal	\$15,581	\$14,576
General Fund-State and Other Sources	\$4,809	\$4,405

629. THE BARBERS

Clients and non-clients with dependents with Washington Apple Health coverage, by type of coverage

Associated Washington Apple Health (Medicaid) clients and estimated medical and mental health expenditures PREPARED BY: DSHS Research and Data Analysis Division, October 2021

Employed Medicaid clients and their Medicaid-covered dependents

	January 2021	April 2021
Number of Employed Clients	31	31
Number Employed 0-91 Days with Firm	1	2
Number Employed 92-365 Days with Firm	7	4
Number Employed 366+ Days with Firm	23	25
Associated Medicaid Clients	66	61
Family Medical/Pregnant Women	10	9
Children's Medical and SCHIP	33	30
New Adult	23	22
Persons with Disabilities	0	0
Other Coverage	0	0
Monthly Medical and MH Expenditures - All Funds	\$19,481	\$18,107
General Fund-Federal	\$14,143	\$13,264
General Fund-State and Other Sources	\$5,338	\$4,843

Non-client individuals with dependents with Medicaid coverage

	January 2021	April 2021
Number of Employed Non-Clients	8	9
Number Employed 0-91 Days with Firm	0	0
Number Employed 92-365 Days with Firm	0	0
Number Employed 366+ Days with Firm	8	9
Associated Medicaid Clients	11	13
Family Medical/Pregnant Women	0	0
Children's Medical and SCHIP	11	12
New Adult	0	1
Persons with Disabilities	0	0
Other Coverage	0	0
Monthly Medical and MH Expenditures - All Funds	\$2,026	\$2,609
General Fund-Federal	\$1,123	\$1,606
General Fund-State and Other Sources	\$903	\$1,003

TOTAL

	January 2021	April 2021
Number of Employed Clients/Non-Clients	39	40
Number Employed 0-91 Days with Firm	1	2
Number Employed 92-365 Days with Firm	7	4
Number Employed 366+ Days with Firm	31	34
Associated Medicaid Clients	77	74
Family Medical/Pregnant Women	10	9
Children's Medical and SCHIP	44	42
New Adult	23	23
Persons with Disabilities	0	0
Other Coverage	0	0
Monthly Medical and MH Expenditures - All Funds	\$21,507	\$20,716
General Fund-Federal	\$15,266	\$14,870
General Fund-State and Other Sources	\$6,241	\$5,846

DATA SOURCES: This report is based on the analysis of Automated Client Eligibility System (ACES) employer name data linked to ProviderOne eligibility data. ACES employer name information does not permit the identification of separately owned franchises operating under the same business name. The employer name information used in this report is self-reported; it is not a required element of the application for public assistance and is not independently verified by DSHS.

629. US DEPT OF AGRICULTURE

Clients and non-clients with dependents with Washington Apple Health coverage, by type of coverage

Associated Washington Apple Health (Medicaid) clients and estimated medical and mental health expenditures PREPARED BY: DSHS Research and Data Analysis Division, October 2021

Employed Medicaid clients and their Medicaid-covered dependents

	January 2021	April 2021
Number of Employed Clients	20	20
Number Employed 0-91 Days with Firm	1	1
Number Employed 92-365 Days with Firm	3	1
Number Employed 366+ Days with Firm	16	18
Associated Medicaid Clients	44	39
Family Medical/Pregnant Women	5	5
Children's Medical and SCHIP	18	13
New Adult	20	20
Persons with Disabilities	1	1
Other Coverage	0	0
Monthly Medical and MH Expenditures - All Funds	\$14,135	\$13,211
General Fund-Federal	\$10,896	\$10,434
General Fund-State and Other Sources	\$3,240	\$2,778

Non-client individuals with dependents with Medicaid coverage

	January 2021	April 2021
Number of Employed Non-Clients	19	20
Number Employed 0-91 Days with Firm	0	0
Number Employed 92-365 Days with Firm	2	1
Number Employed 366+ Days with Firm	17	19
Associated Medicaid Clients	34	35
Family Medical/Pregnant Women	1	1
Children's Medical and SCHIP	32	32
New Adult	0	1
Persons with Disabilities	1	1
Other Coverage	0	0
Monthly Medical and MH Expenditures - All Funds	\$7,063	\$7,459
General Fund-Federal	\$3,532	\$3,976
General Fund-State and Other Sources	\$3,532	\$3,483

TOTAL

	January 2021	April 2021
Number of Employed Clients/Non-Clients	39	40
Number Employed 0-91 Days with Firm	1	1
Number Employed 92-365 Days with Firm	5	2
Number Employed 366+ Days with Firm	33	37
Associated Medicaid Clients	78	74
Family Medical/Pregnant Women	6	6
Children's Medical and SCHIP	50	45
New Adult	20	21
Persons with Disabilities	2	2
Other Coverage	0	0
Monthly Medical and MH Expenditures - All Funds	\$21,199	\$20,670
General Fund-Federal	\$14,428	\$14,409
General Fund-State and Other Sources	\$6,771	\$6,261

DATA SOURCES: This report is based on the analysis of Automated Client Eligibility System (ACES) employer name data linked to ProviderOne eligibility data. ACES employer name information does not permit the identification of separately owned franchises operating under the same business name. The employer name information used in this report is self-reported; it is not a required element of the application for public assistance and is not independently verified by DSHS.

629. VALICOFF FRUIT

Clients and non-clients with dependents with Washington Apple Health coverage, by type of coverage

Associated Washington Apple Health (Medicaid) clients and estimated medical and mental health expenditures PREPARED BY: DSHS Research and Data Analysis Division, October 2021

Employed Medicaid clients and their Medicaid-covered dependents

	January 2021	April 2021
Number of Employed Clients	15	18
Number Employed 0-91 Days with Firm	1	0
Number Employed 92-365 Days with Firm	4	8
Number Employed 366+ Days with Firm	10	10
Associated Medicaid Clients	45	46
Family Medical/Pregnant Women	3	3
Children's Medical and SCHIP	26	26
New Adult	16	16
Persons with Disabilities	0	1
Other Coverage	0	0
Monthly Medical and MH Expenditures - All Funds	\$12,449	\$13,177
General Fund-Federal	\$9,287	\$9,651
General Fund-State and Other Sources	\$3,162	\$3,526

Non-client individuals with dependents with Medicaid coverage

	January 2021	April 2021
Number of Employed Non-Clients	21	25
Number Employed 0-91 Days with Firm	0	2
Number Employed 92-365 Days with Firm	2	3
Number Employed 366+ Days with Firm	19	20
Associated Medicaid Clients	24	35
Family Medical/Pregnant Women	0	0
Children's Medical and SCHIP	22	33
New Adult	2	2
Persons with Disabilities	0	0
Other Coverage	0	0
Monthly Medical and MH Expenditures - All Funds	\$4,862	\$6,895
General Fund-Federal	\$2,841	\$3,858
General Fund-State and Other Sources	\$2,021	\$3,037

TOTAL

	January 2021	April 2021
Number of Employed Clients/Non-Clients	36	43
Number Employed 0-91 Days with Firm	1	2
Number Employed 92-365 Days with Firm	6	11
Number Employed 366+ Days with Firm	29	30
Associated Medicaid Clients	69	81
Family Medical/Pregnant Women	3	3
Children's Medical and SCHIP	48	59
New Adult	18	18
Persons with Disabilities	0	1
Other Coverage	0	0
Monthly Medical and MH Expenditures - All Funds	\$17,310	\$20,072
General Fund-Federal	\$12,128	\$13,509
General Fund-State and Other Sources	\$5,182	\$6,563

DATA SOURCES: This report is based on the analysis of Automated Client Eligibility System (ACES) employer name data linked to ProviderOne eligibility data. ACES employer name information does not permit the identification of separately owned franchises operating under the same business name. The employer name information used in this report is self-reported; it is not a required element of the application for public assistance and is not independently verified by DSHS.

636. AMERICAN MEDICAL RESPONSE INC

Clients and non-clients with dependents with Washington Apple Health coverage, by type of coverage Associated Washington Apple Health (Medicaid) clients and estimated medical and mental health expenditures PREPARED BY: DSHS Research and Data Analysis Division, October 2021

Employed Medicaid clients and their Medicaid-covered dependents

	January 2021	April 2021
Number of Employed Clients	21	23
Number Employed 0-91 Days with Firm	0	1
Number Employed 92-365 Days with Firm	1	0
Number Employed 366+ Days with Firm	20	22
Associated Medicaid Clients	63	72
Family Medical/Pregnant Women	4	4
Children's Medical and SCHIP	36	42
New Adult	23	26
Persons with Disabilities	0	0
Other Coverage	0	0
Monthly Medical and MH Expenditures - All Funds	\$17,509	\$19,815
General Fund-Federal	\$13,157	\$14,884
General Fund-State and Other Sources	\$4,352	\$4,931

Non-client individuals with dependents with Medicaid coverage

	January 2021	April 2021
Number of Employed Non-Clients	18	16
Number Employed 0-91 Days with Firm	0	0
Number Employed 92-365 Days with Firm	0	0
Number Employed 366+ Days with Firm	18	16
Associated Medicaid Clients	40	31
Family Medical/Pregnant Women	2	1
Children's Medical and SCHIP	36	28
New Adult	2	2
Persons with Disabilities	0	0
Other Coverage	0	0
Monthly Medical and MH Expenditures - All Funds	\$8,288	\$6,384
General Fund-Federal	\$4,609	\$3,712
General Fund-State and Other Sources	\$3,679	\$2,672

TOTAL

	January 2021	April 2021
Number of Employed Clients/Non-Clients	39	39
Number Employed 0-91 Days with Firm	0	1
Number Employed 92-365 Days with Firm	1	0
Number Employed 366+ Days with Firm	38	38
Associated Medicaid Clients	103	103
Family Medical/Pregnant Women	6	5
Children's Medical and SCHIP	72	70
New Adult	25	28
Persons with Disabilities	0	0
Other Coverage	0	0
Monthly Medical and MH Expenditures - All Funds	\$25,797	\$26,199
General Fund-Federal	\$17,766	\$18,596
General Fund-State and Other Sources	\$8,031	\$7,603



636. COLUMBIA BASIN HEALTH

Clients and non-clients with dependents with Washington Apple Health coverage, by type of coverage

Associated Washington Apple Health (Medicaid) clients and estimated medical and mental health expenditures PREPARED BY: DSHS Research and Data Analysis Division, October 2021

Employed Medicaid clients and their Medicaid-covered dependents

	January 2021	April 2021
Number of Employed Clients	22	23
Number Employed 0-91 Days with Firm	0	2
Number Employed 92-365 Days with Firm	4	3
Number Employed 366+ Days with Firm	18	18
Associated Medicaid Clients	72	81
Family Medical/Pregnant Women	7	9
Children's Medical and SCHIP	50	57
New Adult	15	15
Persons with Disabilities	0	0
Other Coverage	0	0
Monthly Medical and MH Expenditures - All Funds	\$18,166	\$20,306
General Fund-Federal	\$12,009	\$13,024
General Fund-State and Other Sources	\$6,157	\$7,282

Non-client individuals with dependents with Medicaid coverage

	January 2021	April 2021
Number of Employed Non-Clients	15	18
Number Employed 0-91 Days with Firm	0	0
Number Employed 92-365 Days with Firm	0	0
Number Employed 366+ Days with Firm	15	18
Associated Medicaid Clients	26	29
Family Medical/Pregnant Women	0	0
Children's Medical and SCHIP	26	29
New Adult	0	0
Persons with Disabilities	0	0
Other Coverage	0	0
Monthly Medical and MH Expenditures - All Funds	\$4,783	\$5,336
General Fund-Federal	\$2,721	\$3,025
General Fund-State and Other Sources	\$2,062	\$2,311

TOTAL

	January 2021	April 2021
Number of Employed Clients/Non-Clients	37	41
Number Employed 0-91 Days with Firm	0	2
Number Employed 92-365 Days with Firm	4	3
Number Employed 366+ Days with Firm	33	36
Associated Medicaid Clients	98	110
Family Medical/Pregnant Women	7	9
Children's Medical and SCHIP	76	86
New Adult	15	15
Persons with Disabilities	0	0
Other Coverage	0	0
Monthly Medical and MH Expenditures - All Funds	\$22,949	\$25,642
General Fund-Federal	\$14,730	\$16,049
General Fund-State and Other Sources	\$8,219	\$9,593

DATA SOURCES: This report is based on the analysis of Automated Client Eligibility System (ACES) employer name data linked to ProviderOne eligibility data. ACES employer name information does not permit the identification of separately owned franchises operating under the same business name. The employer name information used in this report is self-reported; it is not a required element of the application for public assistance and is not independently verified by DSHS.

636. GOLDEN CORRAL

Clients and non-clients with dependents with Washington Apple Health coverage, by type of coverage

Associated Washington Apple Health (Medicaid) clients and estimated medical and mental health expenditures PREPARED BY: DSHS Research and Data Analysis Division, October 2021

Employed Medicaid clients and their Medicaid-covered dependents

	January 2021	April 2021
Number of Employed Clients	33	32
Number Employed 0-91 Days with Firm	0	1
Number Employed 92-365 Days with Firm	3	3
Number Employed 366+ Days with Firm	30	28
Associated Medicaid Clients	56	53
Family Medical/Pregnant Women	3	3
Children's Medical and SCHIP	22	20
New Adult	29	28
Persons with Disabilities	2	2
Other Coverage	0	0
Monthly Medical and MH Expenditures - All Funds	\$18,082	\$17,313
General Fund-Federal	\$14,592	\$14,016
General Fund-State and Other Sources	\$3,490	\$3,297

Non-client individuals with dependents with Medicaid coverage

	January 2021	April 2021
Number of Employed Non-Clients	6	7
Number Employed 0-91 Days with Firm	0	0
Number Employed 92-365 Days with Firm	0	0
Number Employed 366+ Days with Firm	6	7
Associated Medicaid Clients	6	7
Family Medical/Pregnant Women	0	0
Children's Medical and SCHIP	6	7
New Adult	0	0
Persons with Disabilities	0	0
Other Coverage	0	0
Monthly Medical and MH Expenditures - All Funds	\$1,102	\$1,286
General Fund-Federal	\$661	\$753
General Fund-State and Other Sources	\$441	\$533

TOTAL

	January 2021	April 2021
Number of Employed Clients/Non-Clients	39	39
Number Employed 0-91 Days with Firm	0	1
Number Employed 92-365 Days with Firm	3	3
Number Employed 366+ Days with Firm	36	35
Associated Medicaid Clients	62	60
Family Medical/Pregnant Women	3	3
Children's Medical and SCHIP	28	27
New Adult	29	28
Persons with Disabilities	2	2
Other Coverage	0	0
Monthly Medical and MH Expenditures - All Funds	\$19,183	\$18,600
General Fund-Federal	\$15,252	\$14,769
General Fund-State and Other Sources	\$3,931	\$3,831

DATA SOURCES: This report is based on the analysis of Automated Client Eligibility System (ACES) employer name data linked to ProviderOne eligibility data. ACES employer name information does not permit the identification of separately owned franchises operating under the same business name. The employer name information used in this report is self-reported; it is not a required element of the application for public assistance and is not independently verified by DSHS.

636. QUINCY FOODS

Clients and non-clients with dependents with Washington Apple Health coverage, by type of coverage

Associated Washington Apple Health (Medicaid) clients and estimated medical and mental health expenditures PREPARED BY: DSHS Research and Data Analysis Division, October 2021

Employed Medicaid clients and their Medicaid-covered dependents

	January 2021	April 2021
Number of Employed Clients	22	28
Number Employed 0-91 Days with Firm	0	0
Number Employed 92-365 Days with Firm	4	5
Number Employed 366+ Days with Firm	18	23
Associated Medicaid Clients	39	50
Family Medical/Pregnant Women	5	7
Children's Medical and SCHIP	12	17
New Adult	22	26
Persons with Disabilities	0	0
Other Coverage	0	0
Monthly Medical and MH Expenditures - All Funds	\$13,096	\$16,457
General Fund-Federal	\$10,759	\$13,205
General Fund-State and Other Sources	\$2,337	\$3,252

Non-client individuals with dependents with Medicaid coverage

	January 2021	April 2021
Number of Employed Non-Clients	14	14
Number Employed 0-91 Days with Firm	0	0
Number Employed 92-365 Days with Firm	1	1
Number Employed 366+ Days with Firm	13	13
Associated Medicaid Clients	30	30
Family Medical/Pregnant Women	0	0
Children's Medical and SCHIP	28	28
New Adult	2	2
Persons with Disabilities	0	0
Other Coverage	0	0
Monthly Medical and MH Expenditures - All Funds	\$5,916	\$5,916
General Fund-Federal	\$3,450	\$3,450
General Fund-State and Other Sources	\$2,466	\$2,466

TOTAL

	January 2021	April 2021
Number of Employed Clients/Non-Clients	36	42
Number Employed 0-91 Days with Firm	0	0
Number Employed 92-365 Days with Firm	5	6
Number Employed 366+ Days with Firm	31	36
Associated Medicaid Clients	69	80
Family Medical/Pregnant Women	5	7
Children's Medical and SCHIP	40	45
New Adult	24	28
Persons with Disabilities	0	0
Other Coverage	0	0
Monthly Medical and MH Expenditures - All Funds	\$19,012	\$22,373
General Fund-Federal	\$14,209	\$16,655
General Fund-State and Other Sources	\$4,804	\$5,719



636. THE COWLITZ INDIAN TRIBE

Clients and non-clients with dependents with Washington Apple Health coverage, by type of coverage

Associated Washington Apple Health (Medicaid) clients and estimated medical and mental health expenditures PREPARED BY: DSHS Research and Data Analysis Division, October 2021

Employed Medicaid clients and their Medicaid-covered dependents

	January 2021	April 2021
Number of Employed Clients	23	22
Number Employed 0-91 Days with Firm	1	1
Number Employed 92-365 Days with Firm	4	4
Number Employed 366+ Days with Firm	18	17
Associated Medicaid Clients	60	59
Family Medical/Pregnant Women	8	5
Children's Medical and SCHIP	32	31
New Adult	18	21
Persons with Disabilities	2	2
Other Coverage	0	0
Monthly Medical and MH Expenditures - All Funds	\$17,917	\$17,665
General Fund-Federal	\$12,404	\$12,852
General Fund-State and Other Sources	\$5,513	\$4,813

Non-client individuals with dependents with Medicaid coverage

	January 2021	April 2021
Number of Employed Non-Clients	16	17
Number Employed 0-91 Days with Firm	0	1
Number Employed 92-365 Days with Firm	2	3
Number Employed 366+ Days with Firm	14	13
Associated Medicaid Clients	29	30
Family Medical/Pregnant Women	0	0
Children's Medical and SCHIP	28	29
New Adult	1	1
Persons with Disabilities	0	0
Other Coverage	0	0
Monthly Medical and MH Expenditures - All Funds	\$5,566	\$5,751
General Fund-Federal	\$3,084	\$3,177
General Fund-State and Other Sources	\$2,482	\$2,574

TOTAL

	January 2021	April 2021
Number of Employed Clients/Non-Clients	39	39
Number Employed 0-91 Days with Firm	1	2
Number Employed 92-365 Days with Firm	6	7
Number Employed 366+ Days with Firm	32	30
Associated Medicaid Clients	89	89
Family Medical/Pregnant Women	8	5
Children's Medical and SCHIP	60	60
New Adult	19	22
Persons with Disabilities	2	2
Other Coverage	0	0
Monthly Medical and MH Expenditures - All Funds	\$23,483	\$23,416
General Fund-Federal	\$15,488	\$16,029
General Fund-State and Other Sources	\$7,995	\$7,387



636. TRAPPERS SUSHI

Clients and non-clients with dependents with Washington Apple Health coverage, by type of coverage

Associated Washington Apple Health (Medicaid) clients and estimated medical and mental health expenditures PREPARED BY: DSHS Research and Data Analysis Division, October 2021

Employed Medicaid clients and their Medicaid-covered dependents

	January 2021	April 2021
Number of Employed Clients	32	32
Number Employed 0-91 Days with Firm	0	3
Number Employed 92-365 Days with Firm	8	6
Number Employed 366+ Days with Firm	24	23
Associated Medicaid Clients	48	49
Family Medical/Pregnant Women	6	4
Children's Medical and SCHIP	17	18
New Adult	18	20
Persons with Disabilities	7	7
Other Coverage	0	0
Monthly Medical and MH Expenditures - All Funds	\$15,737	\$15,877
General Fund-Federal	\$11,314	\$11,767
General Fund-State and Other Sources	\$4,423	\$4,111

Non-client individuals with dependents with Medicaid coverage

	January 2021	April 2021
Number of Employed Non-Clients	7	7
Number Employed 0-91 Days with Firm	0	0
Number Employed 92-365 Days with Firm	0	0
Number Employed 366+ Days with Firm	7	7
Associated Medicaid Clients	7	7
Family Medical/Pregnant Women	0	0
Children's Medical and SCHIP	7	7
New Adult	0	0
Persons with Disabilities	0	0
Other Coverage	0	0
Monthly Medical and MH Expenditures - All Funds	\$1,292	\$1,292
General Fund-Federal	\$673	\$673
General Fund-State and Other Sources	\$618	\$618

TOTAL

	January 2021	April 2021
Number of Employed Clients/Non-Clients	39	39
Number Employed 0-91 Days with Firm	0	3
Number Employed 92-365 Days with Firm	8	6
Number Employed 366+ Days with Firm	31	30
Associated Medicaid Clients	55	56
Family Medical/Pregnant Women	6	4
Children's Medical and SCHIP	24	25
New Adult	18	20
Persons with Disabilities	7	7
Other Coverage	0	0
Monthly Medical and MH Expenditures - All Funds	\$17,029	\$17,169
General Fund-Federal	\$11,987	\$12,440
General Fund-State and Other Sources	\$5,042	\$4,729

636. WIS INTERNATIONAL

Clients and non-clients with dependents with Washington Apple Health coverage, by type of coverage

Associated Washington Apple Health (Medicaid) clients and estimated medical and mental health expenditures PREPARED BY: DSHS Research and Data Analysis Division, October 2021

Employed Medicaid clients and their Medicaid-covered dependents

	January 2021	April 2021
Number of Employed Clients	31	32
Number Employed 0-91 Days with Firm	1	1
Number Employed 92-365 Days with Firm	2	3
Number Employed 366+ Days with Firm	28	28
Associated Medicaid Clients	40	43
Family Medical/Pregnant Women	5	6
Children's Medical and SCHIP	8	10
New Adult	24	25
Persons with Disabilities	3	2
Other Coverage	0	0
Monthly Medical and MH Expenditures - All Funds	\$15,339	\$15,800
General Fund-Federal	\$12,263	\$12,685
General Fund-State and Other Sources	\$3,076	\$3,115

Non-client individuals with dependents with Medicaid coverage

	January 2021	April 2021
Number of Employed Non-Clients	7	8
Number Employed 0-91 Days with Firm	0	0
Number Employed 92-365 Days with Firm	0	1
Number Employed 366+ Days with Firm	7	7
Associated Medicaid Clients	10	12
Family Medical/Pregnant Women	0	0
Children's Medical and SCHIP	8	10
New Adult	2	2
Persons with Disabilities	0	0
Other Coverage	0	0
Monthly Medical and MH Expenditures - All Funds	\$2,276	\$2,646
General Fund-Federal	\$1,521	\$1,706
General Fund-State and Other Sources	\$755	\$940

TOTAL

	January 2021	April 2021
Number of Employed Clients/Non-Clients	38	40
Number Employed 0-91 Days with Firm	1	1
Number Employed 92-365 Days with Firm	2	4
Number Employed 366+ Days with Firm	35	35
Associated Medicaid Clients	50	55
Family Medical/Pregnant Women	5	6
Children's Medical and SCHIP	16	20
New Adult	26	27
Persons with Disabilities	3	2
Other Coverage	0	0
Monthly Medical and MH Expenditures - All Funds	\$17,615	\$18,446
General Fund-Federal	\$13,784	\$14,391
General Fund-State and Other Sources	\$3,831	\$4,055



643. CAPSTONE LOGISTICS

Clients and non-clients with dependents with Washington Apple Health coverage, by type of coverage

Associated Washington Apple Health (Medicaid) clients and estimated medical and mental health expenditures PREPARED BY: DSHS Research and Data Analysis Division, October 2021

Employed Medicaid clients and their Medicaid-covered dependents

	January 2021	April 2021
Number of Employed Clients	30	27
Number Employed 0-91 Days with Firm	6	1
Number Employed 92-365 Days with Firm	15	11
Number Employed 366+ Days with Firm	9	15
Associated Medicaid Clients	42	38
Family Medical/Pregnant Women	6	5
Children's Medical and SCHIP	13	11
New Adult	22	21
Persons with Disabilities	0	0
Other Coverage	1	1
Monthly Medical and MH Expenditures - All Funds	\$14,041	\$12,851
General Fund-Federal	\$11,163	\$10,377
General Fund-State and Other Sources	\$2,877	\$2,474

Non-client individuals with dependents with Medicaid coverage

	January 2021	April 2021
Number of Employed Non-Clients	11	9
Number Employed 0-91 Days with Firm	0	0
Number Employed 92-365 Days with Firm	4	2
Number Employed 366+ Days with Firm	7	7
Associated Medicaid Clients	26	25
Family Medical/Pregnant Women	0	0
Children's Medical and SCHIP	25	24
New Adult	1	1
Persons with Disabilities	0	0
Other Coverage	0	0
Monthly Medical and MH Expenditures - All Funds	\$4,929	\$4,834
General Fund-Federal	\$2,544	\$2,609
General Fund-State and Other Sources	\$2,385	\$2,226

TOTAL

	January 2021	April 2021
Number of Employed Clients/Non-Clients	41	36
Number Employed 0-91 Days with Firm	6	1
Number Employed 92-365 Days with Firm	19	13
Number Employed 366+ Days with Firm	16	22
Associated Medicaid Clients	68	63
Family Medical/Pregnant Women	6	5
Children's Medical and SCHIP	38	35
New Adult	23	22
Persons with Disabilities	0	0
Other Coverage	1	1
Monthly Medical and MH Expenditures - All Funds	\$18,969	\$17,686
General Fund-Federal	\$13,708	\$12,986
General Fund-State and Other Sources	\$5,262	\$4,700

643. CASCADE CONNECTIONS

Clients and non-clients with dependents with Washington Apple Health coverage, by type of coverage

Associated Washington Apple Health (Medicaid) clients and estimated medical and mental health expenditures PREPARED BY: DSHS Research and Data Analysis Division, October 2021

Employed Medicaid clients and their Medicaid-covered dependents

	January 2021	April 2021
Number of Employed Clients	37	32
Number Employed 0-91 Days with Firm	3	0
Number Employed 92-365 Days with Firm	3	5
Number Employed 366+ Days with Firm	31	27
Associated Medicaid Clients	46	37
Family Medical/Pregnant Women	4	4
Children's Medical and SCHIP	9	6
New Adult	13	11
Persons with Disabilities	19	16
Other Coverage	1	0
Monthly Medical and MH Expenditures - All Funds	\$20,463	\$17,175
General Fund-Federal	\$12,659	\$10,693
General Fund-State and Other Sources	\$7,804	\$6,482

Non-client individuals with dependents with Medicaid coverage

	January 2021	April 2021
Number of Employed Non-Clients	4	4
Number Employed 0-91 Days with Firm	0	0
Number Employed 92-365 Days with Firm	0	0
Number Employed 366+ Days with Firm	4	4
Associated Medicaid Clients	4	4
Family Medical/Pregnant Women	0	0
Children's Medical and SCHIP	4	4
New Adult	0	0
Persons with Disabilities	0	0
Other Coverage	0	0
Monthly Medical and MH Expenditures - All Funds	\$737	\$737
General Fund-Federal	\$396	\$396
General Fund-State and Other Sources	\$341	\$341

TOTAL

	January 2021	April 2021
Number of Employed Clients/Non-Clients	41	36
Number Employed 0-91 Days with Firm	3	0
Number Employed 92-365 Days with Firm	3	5
Number Employed 366+ Days with Firm	35	31
Associated Medicaid Clients	50	41
Family Medical/Pregnant Women	4	4
Children's Medical and SCHIP	13	10
New Adult	13	11
Persons with Disabilities	19	16
Other Coverage	1	0
Monthly Medical and MH Expenditures - All Funds	\$21,200	\$17,913
General Fund-Federal	\$13,055	\$11,089
General Fund-State and Other Sources	\$8,145	\$6,823



643. GATE GOURMET INC

Clients and non-clients with dependents with Washington Apple Health coverage, by type of coverage

Associated Washington Apple Health (Medicaid) clients and estimated medical and mental health expenditures PREPARED BY: DSHS Research and Data Analysis Division, October 2021

Employed Medicaid clients and their Medicaid-covered dependents


	January 2021	April 2021
Number of Employed Clients	17	20
Number Employed 0-91 Days with Firm	0	2
Number Employed 92-365 Days with Firm	3	3
Number Employed 366+ Days with Firm	14	15
Associated Medicaid Clients	45	46
Family Medical/Pregnant Women	5	3
Children's Medical and SCHIP	20	20
New Adult	20	23
Persons with Disabilities	0	0
Other Coverage	0	0
Monthly Medical and MH Expenditures - All Funds	\$13,777	\$14,131
General Fund-Federal	\$10,717	\$11,468
General Fund-State and Other Sources	\$3,060	\$2,663

Non-client individuals with dependents with Medicaid coverage

	January 2021	April 2021
Number of Employed Non-Clients	20	20
Number Employed 0-91 Days with Firm	0	0
Number Employed 92-365 Days with Firm	1	1
Number Employed 366+ Days with Firm	19	19
Associated Medicaid Clients	33	30
Family Medical/Pregnant Women	3	2
Children's Medical and SCHIP	27	26
New Adult	3	2
Persons with Disabilities	0	0
Other Coverage	0	0
Monthly Medical and MH Expenditures - All Funds	\$7,440	\$6,439
General Fund-Federal	\$4,432	\$3,685
General Fund-State and Other Sources	\$3,009	\$2,755

TOTAL

	January 2021	April 2021
Number of Employed Clients/Non-Clients	37	40
Number Employed 0-91 Days with Firm	0	2
Number Employed 92-365 Days with Firm	4	4
Number Employed 366+ Days with Firm	33	34
Associated Medicaid Clients	78	76
Family Medical/Pregnant Women	8	5
Children's Medical and SCHIP	47	46
New Adult	23	25
Persons with Disabilities	0	0
Other Coverage	0	0
Monthly Medical and MH Expenditures - All Funds	\$21,217	\$20,571
General Fund-Federal	\$15,148	\$15,153
General Fund-State and Other Sources	\$6,069	\$5,418



643. HANNAH MOTORS

Clients and non-clients with dependents with Washington Apple Health coverage, by type of coverage

Associated Washington Apple Health (Medicaid) clients and estimated medical and mental health expenditures PREPARED BY: DSHS Research and Data Analysis Division, October 2021

Employed Medicaid clients and their Medicaid-covered dependents

	January 2021	April 2021
Number of Employed Clients	11	11
Number Employed 0-91 Days with Firm	0	0
Number Employed 92-365 Days with Firm	1	0
Number Employed 366+ Days with Firm	10	11
Associated Medicaid Clients	21	20
Family Medical/Pregnant Women	3	3
Children's Medical and SCHIP	9	8
New Adult	8	8
Persons with Disabilities	1	1
Other Coverage	0	0
Monthly Medical and MH Expenditures - All Funds	\$6,845	\$6,660
General Fund-Federal	\$4,954	\$4,861
General Fund-State and Other Sources	\$1,891	\$1,799

Non-client individuals with dependents with Medicaid coverage

	January 2021	April 2021
Number of Employed Non-Clients	28	27
Number Employed 0-91 Days with Firm	1	0
Number Employed 92-365 Days with Firm	3	3
Number Employed 366+ Days with Firm	24	24
Associated Medicaid Clients	54	55
Family Medical/Pregnant Women	3	3
Children's Medical and SCHIP	49	50
New Adult	2	2
Persons with Disabilities	0	0
Other Coverage	0	0
Monthly Medical and MH Expenditures - All Funds	\$11,051	\$11,238
General Fund-Federal	\$6,155	\$6,220
General Fund-State and Other Sources	\$4,897	\$5,018

TOTAL

	January 2021	April 2021
Number of Employed Clients/Non-Clients	39	38
Number Employed 0-91 Days with Firm	1	0
Number Employed 92-365 Days with Firm	4	3
Number Employed 366+ Days with Firm	34	35
Associated Medicaid Clients	75	75
Family Medical/Pregnant Women	6	6
Children's Medical and SCHIP	58	58
New Adult	10	10
Persons with Disabilities	1	1
Other Coverage	0	0
Monthly Medical and MH Expenditures - All Funds	\$17,896	\$17,898
General Fund-Federal	\$11,108	\$11,082
General Fund-State and Other Sources	\$6,788	\$6,816

DATA SOURCES: This report is based on the analysis of Automated Client Eligibility System (ACES) employer name data linked to ProviderOne eligibility data. ACES employer name information does not permit the identification of separately owned franchises operating under the same business name. The employer name information used in this report is self-reported; it is not a required element of the application for public assistance and is not independently verified by DSHS.

643. KYLE MATHISON ORCHARDS

Clients and non-clients with dependents with Washington Apple Health coverage, by type of coverage Associated Washington Apple Health (Medicaid) clients and estimated medical and mental health expenditures PREPARED BY: DSHS Research and Data Analysis Division, October 2021

Employed Medicaid clients and their Medicaid-covered dependents

	January 2021	April 2021
Number of Employed Clients	7	4
Number Employed 0-91 Days with Firm	0	0
Number Employed 92-365 Days with Firm	3	1
Number Employed 366+ Days with Firm	4	3
Associated Medicaid Clients	13	10
Family Medical/Pregnant Women	0	1
Children's Medical and SCHIP	9	6
New Adult	4	3
Persons with Disabilities	0	0
Other Coverage	0	0
Monthly Medical and MH Expenditures - All Funds	\$3,258	\$2,726
General Fund-Federal	\$2,395	\$1,937
General Fund-State and Other Sources	\$864	\$789

Non-client individuals with dependents with Medicaid coverage

	January 2021	April 2021
Number of Employed Non-Clients	33	33
Number Employed 0-91 Days with Firm	0	0
Number Employed 92-365 Days with Firm	3	3
Number Employed 366+ Days with Firm	30	30
Associated Medicaid Clients	62	63
Family Medical/Pregnant Women	0	0
Children's Medical and SCHIP	61	62
New Adult	1	1
Persons with Disabilities	0	0
Other Coverage	0	0
Monthly Medical and MH Expenditures - All Funds	\$11,524	\$11,709
General Fund-Federal	\$5,978	\$6,071
General Fund-State and Other Sources	\$5,546	\$5,639

TOTAL

	January 2021	April 2021
Number of Employed Clients/Non-Clients	40	37
Number Employed 0-91 Days with Firm	0	0
Number Employed 92-365 Days with Firm	6	4
Number Employed 366+ Days with Firm	34	33
Associated Medicaid Clients	75	73
Family Medical/Pregnant Women	0	1
Children's Medical and SCHIP	70	68
New Adult	5	4
Persons with Disabilities	0	0
Other Coverage	0	0
Monthly Medical and MH Expenditures - All Funds	\$14,783	\$14,435
General Fund-Federal	\$8,373	\$8,008
General Fund-State and Other Sources	\$6,410	\$6,428



643. MAR JON LABOR LLC

Clients and non-clients with dependents with Washington Apple Health coverage, by type of coverage

Associated Washington Apple Health (Medicaid) clients and estimated medical and mental health expenditures PREPARED BY: DSHS Research and Data Analysis Division, October 2021

Employed Medicaid clients and their Medicaid-covered dependents

	January 2021	April 2021
Number of Employed Clients	10	11
Number Employed 0-91 Days with Firm	0	1
Number Employed 92-365 Days with Firm	5	4
Number Employed 366+ Days with Firm	5	6
Associated Medicaid Clients	15	24
Family Medical/Pregnant Women	1	2
Children's Medical and SCHIP	8	16
New Adult	6	6
Persons with Disabilities	0	0
Other Coverage	0	0
Monthly Medical and MH Expenditures - All Funds	\$4,202	\$6,102
General Fund-Federal	\$3,138	\$4,087
General Fund-State and Other Sources	\$1,064	\$2,014

Non-client individuals with dependents with Medicaid coverage

	January 2021	April 2021
Number of Employed Non-Clients	26	30
Number Employed 0-91 Days with Firm	3	0
Number Employed 92-365 Days with Firm	5	9
Number Employed 366+ Days with Firm	18	21
Associated Medicaid Clients	58	64
Family Medical/Pregnant Women	1	1
Children's Medical and SCHIP	55	61
New Adult	2	2
Persons with Disabilities	0	0
Other Coverage	0	0
Monthly Medical and MH Expenditures - All Funds	\$11,158	\$12,312
General Fund-Federal	\$5,682	\$6,315
General Fund-State and Other Sources	\$5,475	\$5,997

TOTAL

	January 2021	April 2021
Number of Employed Clients/Non-Clients	36	41
Number Employed 0-91 Days with Firm	3	1
Number Employed 92-365 Days with Firm	10	13
Number Employed 366+ Days with Firm	23	27
Associated Medicaid Clients	73	88
Family Medical/Pregnant Women	2	3
Children's Medical and SCHIP	63	77
New Adult	8	8
Persons with Disabilities	0	0
Other Coverage	0	0
Monthly Medical and MH Expenditures - All Funds	\$15,360	\$18,414
General Fund-Federal	\$8,820	\$10,403
General Fund-State and Other Sources	\$6,540	\$8,011



643. PROSSER SCHOOL DISTRICT

Clients and non-clients with dependents with Washington Apple Health coverage, by type of coverage Associated Washington Apple Health (Medicaid) clients and estimated medical and mental health expenditures PREPARED BY: DSHS Research and Data Analysis Division, October 2021

Employed Medicaid clients and their Medicaid-covered dependents

	January 2021	April 2021
Number of Employed Clients	19	22
Number Employed 0-91 Days with Firm	0	3
Number Employed 92-365 Days with Firm	1	2
Number Employed 366+ Days with Firm	18	17
Associated Medicaid Clients	34	36
Family Medical/Pregnant Women	1	2
Children's Medical and SCHIP	14	14
New Adult	18	18
Persons with Disabilities	1	1
Other Coverage	0	1
Monthly Medical and MH Expenditures - All Funds	\$10,914	\$11,638
General Fund-Federal	\$8,902	\$9,204
General Fund-State and Other Sources	\$2,012	\$2,434

Non-client individuals with dependents with Medicaid coverage

	January 2021	April 2021
Number of Employed Non-Clients	19	17
Number Employed 0-91 Days with Firm	0	0
Number Employed 92-365 Days with Firm	0	0
Number Employed 366+ Days with Firm	19	17
Associated Medicaid Clients	38	36
Family Medical/Pregnant Women	0	0
Children's Medical and SCHIP	36	34
New Adult	2	2
Persons with Disabilities	0	0
Other Coverage	0	0
Monthly Medical and MH Expenditures - All Funds	\$7,440	\$7,070
General Fund-Federal	\$4,267	\$4,083
General Fund-State and Other Sources	\$3,172	\$2,988

TOTAL

	January 2021	April 2021
Number of Employed Clients/Non-Clients	38	39
Number Employed 0-91 Days with Firm	0	3
Number Employed 92-365 Days with Firm	1	2
Number Employed 366+ Days with Firm	37	34
Associated Medicaid Clients	72	72
Family Medical/Pregnant Women	1	2
Children's Medical and SCHIP	50	48
New Adult	20	20
Persons with Disabilities	1	1
Other Coverage	0	1
Monthly Medical and MH Expenditures - All Funds	\$18,354	\$18,708
General Fund-Federal	\$13,170	\$13,286
General Fund-State and Other Sources	\$5,184	\$5,422



643. RIVERSIDE CASINO

Clients and non-clients with dependents with Washington Apple Health coverage, by type of coverage

Associated Washington Apple Health (Medicaid) clients and estimated medical and mental health expenditures PREPARED BY: DSHS Research and Data Analysis Division, October 2021

Employed Medicaid clients and their Medicaid-covered dependents

	January 2021	April 2021
Number of Employed Clients	24	23
Number Employed 0-91 Days with Firm	1	2
Number Employed 92-365 Days with Firm	4	4
Number Employed 366+ Days with Firm	19	17
Associated Medicaid Clients	66	62
Family Medical/Pregnant Women	14	12
Children's Medical and SCHIP	33	31
New Adult	19	19
Persons with Disabilities	0	0
Other Coverage	0	0
Monthly Medical and MH Expenditures - All Funds	\$19,565	\$18,355
General Fund-Federal	\$13,502	\$12,869
General Fund-State and Other Sources	\$6,064	\$5,486

Non-client individuals with dependents with Medicaid coverage

	January 2021	April 2021
Number of Employed Non-Clients	14	16
Number Employed 0-91 Days with Firm	0	0
Number Employed 92-365 Days with Firm	0	0
Number Employed 366+ Days with Firm	14	16
Associated Medicaid Clients	24	29
Family Medical/Pregnant Women	0	1
Children's Medical and SCHIP	24	28
New Adult	0	0
Persons with Disabilities	0	0
Other Coverage	0	0
Monthly Medical and MH Expenditures - All Funds	\$4,425	\$5,585
General Fund-Federal	\$2,377	\$2,957
General Fund-State and Other Sources	\$2,048	\$2,628

TOTAL

	January 2021	April 2021
Number of Employed Clients/Non-Clients	38	39
Number Employed 0-91 Days with Firm	1	2
Number Employed 92-365 Days with Firm	4	4
Number Employed 366+ Days with Firm	33	33
Associated Medicaid Clients	90	91
Family Medical/Pregnant Women	14	13
Children's Medical and SCHIP	57	59
New Adult	19	19
Persons with Disabilities	0	0
Other Coverage	0	0
Monthly Medical and MH Expenditures - All Funds	\$23,990	\$23,940
General Fund-Federal	\$15,879	\$15,826
General Fund-State and Other Sources	\$8,111	\$8,114

643. SENSKE

Clients and non-clients with dependents with Washington Apple Health coverage, by type of coverage

Associated Washington Apple Health (Medicaid) clients and estimated medical and mental health expenditures PREPARED BY: DSHS Research and Data Analysis Division, October 2021

Employed Medicaid clients and their Medicaid-covered dependents

	January 2021	April 2021
Number of Employed Clients	24	24
Number Employed 0-91 Days with Firm	2	3
Number Employed 92-365 Days with Firm	5	4
Number Employed 366+ Days with Firm	17	17
Associated Medicaid Clients	62	60
Family Medical/Pregnant Women	6	2
Children's Medical and SCHIP	36	34
New Adult	20	24
Persons with Disabilities	0	0
Other Coverage	0	0
Monthly Medical and MH Expenditures - All Funds	\$17,155	\$16,696
General Fund-Federal	\$12,406	\$12,942
General Fund-State and Other Sources	\$4,750	\$3,754

Non-client individuals with dependents with Medicaid coverage

	January 2021	April 2021
Number of Employed Non-Clients	15	14
Number Employed 0-91 Days with Firm	0	0
Number Employed 92-365 Days with Firm	0	0
Number Employed 366+ Days with Firm	15	14
Associated Medicaid Clients	21	20
Family Medical/Pregnant Women	0	0
Children's Medical and SCHIP	21	20
New Adult	0	0
Persons with Disabilities	0	0
Other Coverage	0	0
Monthly Medical and MH Expenditures - All Funds	\$3,866	\$3,678
General Fund-Federal	\$2,153	\$2,113
General Fund-State and Other Sources	\$1,714	\$1,564

TOTAL

	January 2021	April 2021
Number of Employed Clients/Non-Clients	39	38
Number Employed 0-91 Days with Firm	2	3
Number Employed 92-365 Days with Firm	5	4
Number Employed 366+ Days with Firm	32	31
Associated Medicaid Clients	83	80
Family Medical/Pregnant Women	6	2
Children's Medical and SCHIP	57	54
New Adult	20	24
Persons with Disabilities	0	0
Other Coverage	0	0
Monthly Medical and MH Expenditures - All Funds	\$21,022	\$20,374
General Fund-Federal	\$14,558	\$15,055
General Fund-State and Other Sources	\$6,463	\$5,319

DATA SOURCES: This report is based on the analysis of Automated Client Eligibility System (ACES) employer name data linked to ProviderOne eligibility data. ACES employer name information does not permit the identification of separately owned franchises operating under the same business name. The employer name information used in this report is self-reported; it is not a required element of the application for public assistance and is not independently verified by DSHS.

643. THE RAM

Clients and non-clients with dependents with Washington Apple Health coverage, by type of coverage

Associated Washington Apple Health (Medicaid) clients and estimated medical and mental health expenditures PREPARED BY: DSHS Research and Data Analysis Division, October 2021

Employed Medicaid clients and their Medicaid-covered dependents

	January 2021	April 2021
Number of Employed Clients	26	30
Number Employed 0-91 Days with Firm	0	4
Number Employed 92-365 Days with Firm	3	2
Number Employed 366+ Days with Firm	23	24
Associated Medicaid Clients	50	58
Family Medical/Pregnant Women	5	8
Children's Medical and SCHIP	22	26
New Adult	23	24
Persons with Disabilities	0	0
Other Coverage	0	0
Monthly Medical and MH Expenditures - All Funds	\$15,343	\$17,744
General Fund-Federal	\$12,074	\$13,466
General Fund-State and Other Sources	\$3,269	\$4,278

Non-client individuals with dependents with Medicaid coverage

	January 2021	April 2021
Number of Employed Non-Clients	11	10
Number Employed 0-91 Days with Firm	0	0
Number Employed 92-365 Days with Firm	0	0
Number Employed 366+ Days with Firm	11	10
Associated Medicaid Clients	21	15
Family Medical/Pregnant Women	0	0
Children's Medical and SCHIP	19	14
New Adult	2	1
Persons with Disabilities	0	0
Other Coverage	0	0
Monthly Medical and MH Expenditures - All Funds	\$4,300	\$2,977
General Fund-Federal	\$2,670	\$1,817
General Fund-State and Other Sources	\$1,630	\$1,160

TOTAL

	January 2021	April 2021
Number of Employed Clients/Non-Clients	37	40
Number Employed 0-91 Days with Firm	0	4
Number Employed 92-365 Days with Firm	3	2
Number Employed 366+ Days with Firm	34	34
Associated Medicaid Clients	71	73
Family Medical/Pregnant Women	5	8
Children's Medical and SCHIP	41	40
New Adult	25	25
Persons with Disabilities	0	0
Other Coverage	0	0
Monthly Medical and MH Expenditures - All Funds	\$19,643	\$20,721
General Fund-Federal	\$14,744	\$15,283
General Fund-State and Other Sources	\$4,899	\$5,438

DATA SOURCES: This report is based on the analysis of Automated Client Eligibility System (ACES) employer name data linked to ProviderOne eligibility data. ACES employer name information does not permit the identification of separately owned franchises operating under the same business name. The employer name information used in this report is self-reported; it is not a required element of the application for public assistance and is not independently verified by DSHS.

643. UNION GOSPEL MISSION

Clients and non-clients with dependents with Washington Apple Health coverage, by type of coverage Associated Washington Apple Health (Medicaid) clients and estimated medical and mental health expenditures PREPARED BY: DSHS Research and Data Analysis Division, October 2021

Employed Medicaid clients and their Medicaid-covered dependents

	January 2021	April 2021
Number of Employed Clients	24	27
Number Employed 0-91 Days with Firm	0	1
Number Employed 92-365 Days with Firm	5	5
Number Employed 366+ Days with Firm	19	21
Associated Medicaid Clients	61	67
Family Medical/Pregnant Women	8	9
Children's Medical and SCHIP	29	31
New Adult	23	26
Persons with Disabilities	0	0
Other Coverage	1	1
Monthly Medical and MH Expenditures - All Funds	\$18,202	\$20,189
General Fund-Federal	\$13,443	\$15,011
General Fund-State and Other Sources	\$4,759	\$5,179

Non-client individuals with dependents with Medicaid coverage

	January 2021	April 2021
Number of Employed Non-Clients	12	14
Number Employed 0-91 Days with Firm	0	0
Number Employed 92-365 Days with Firm	0	1
Number Employed 366+ Days with Firm	12	13
Associated Medicaid Clients	32	34
Family Medical/Pregnant Women	0	0
Children's Medical and SCHIP	30	32
New Adult	2	2
Persons with Disabilities	0	0
Other Coverage	0	0
Monthly Medical and MH Expenditures - All Funds	\$6,331	\$6,699
General Fund-Federal	\$3,713	\$3,924
General Fund-State and Other Sources	\$2,618	\$2,774

TOTAL

	January 2021	April 2021
Number of Employed Clients/Non-Clients	36	41
Number Employed 0-91 Days with Firm	0	1
Number Employed 92-365 Days with Firm	5	6
Number Employed 366+ Days with Firm	31	34
Associated Medicaid Clients	93	101
Family Medical/Pregnant Women	8	9
Children's Medical and SCHIP	59	63
New Adult	25	28
Persons with Disabilities	0	0
Other Coverage	1	1
Monthly Medical and MH Expenditures - All Funds	\$24,533	\$26,888
General Fund-Federal	\$17,156	\$18,935
General Fund-State and Other Sources	\$7,377	\$7,953

643. VACASA

Clients and non-clients with dependents with Washington Apple Health coverage, by type of coverage

Associated Washington Apple Health (Medicaid) clients and estimated medical and mental health expenditures PREPARED BY: DSHS Research and Data Analysis Division, October 2021

Employed Medicaid clients and their Medicaid-covered dependents


	January 2021	April 2021
Number of Employed Clients	31	36
Number Employed 0-91 Days with Firm	1	1
Number Employed 92-365 Days with Firm	11	15
Number Employed 366+ Days with Firm	19	20
Associated Medicaid Clients	70	73
Family Medical/Pregnant Women	12	17
Children's Medical and SCHIP	36	35
New Adult	22	21
Persons with Disabilities	0	0
Other Coverage	0	0
Monthly Medical and MH Expenditures - All Funds	\$20,479	\$22,001
General Fund-Federal	\$14,451	\$15,020
General Fund-State and Other Sources	\$6,029	\$6,981

Non-client individuals with dependents with Medicaid coverage

	January 2021	April 2021
Number of Employed Non-Clients	5	5
Number Employed 0-91 Days with Firm	0	0
Number Employed 92-365 Days with Firm	2	3
Number Employed 366+ Days with Firm	3	2
Associated Medicaid Clients	4	9
Family Medical/Pregnant Women	0	0
Children's Medical and SCHIP	4	9
New Adult	0	0
Persons with Disabilities	0	0
Other Coverage	0	0
Monthly Medical and MH Expenditures - All Funds	\$737	\$1,662
General Fund-Federal	\$396	\$858
General Fund-State and Other Sources	\$341	\$803

TOTAL

	January 2021	April 2021
Number of Employed Clients/Non-Clients	36	41
Number Employed 0-91 Days with Firm	1	1
Number Employed 92-365 Days with Firm	13	18
Number Employed 366+ Days with Firm	22	22
Associated Medicaid Clients	74	82
Family Medical/Pregnant Women	12	17
Children's Medical and SCHIP	40	44
New Adult	22	21
Persons with Disabilities	0	0
Other Coverage	0	0
Monthly Medical and MH Expenditures - All Funds	\$21,217	\$23,663
General Fund-Federal	\$14,847	\$15,878
General Fund-State and Other Sources	\$6,370	\$7,784



643. VALVOLINE

Clients and non-clients with dependents with Washington Apple Health coverage, by type of coverage

Associated Washington Apple Health (Medicaid) clients and estimated medical and mental health expenditures PREPARED BY: DSHS Research and Data Analysis Division, October 2021

Employed Medicaid clients and their Medicaid-covered dependents

	January 2021	April 2021
Number of Employed Clients	26	31
Number Employed 0-91 Days with Firm	2	3
Number Employed 92-365 Days with Firm	9	10
Number Employed 366+ Days with Firm	15	18
Associated Medicaid Clients	40	49
Family Medical/Pregnant Women	6	6
Children's Medical and SCHIP	16	20
New Adult	17	22
Persons with Disabilities	1	1
Other Coverage	0	0
Monthly Medical and MH Expenditures - All Funds	\$12,991	\$15,724
General Fund-Federal	\$9,749	\$12,073
General Fund-State and Other Sources	\$3,241	\$3,651

Non-client individuals with dependents with Medicaid coverage

	January 2021	April 2021
Number of Employed Non-Clients	10	10
Number Employed 0-91 Days with Firm	0	0
Number Employed 92-365 Days with Firm	1	1
Number Employed 366+ Days with Firm	9	9
Associated Medicaid Clients	26	25
Family Medical/Pregnant Women	3	1
Children's Medical and SCHIP	21	21
New Adult	2	3
Persons with Disabilities	0	0
Other Coverage	0	0
Monthly Medical and MH Expenditures - All Funds	\$5,942	\$5,497
General Fund-Federal	\$3,354	\$3,350
General Fund-State and Other Sources	\$2,588	\$2,147

TOTAL

	January 2021	April 2021
Number of Employed Clients/Non-Clients	36	41
Number Employed 0-91 Days with Firm	2	3
Number Employed 92-365 Days with Firm	10	11
Number Employed 366+ Days with Firm	24	27
Associated Medicaid Clients	66	74
Family Medical/Pregnant Women	9	7
Children's Medical and SCHIP	37	41
New Adult	19	25
Persons with Disabilities	1	1
Other Coverage	0	0
Monthly Medical and MH Expenditures - All Funds	\$18,933	\$21,220
General Fund-Federal	\$13,103	\$15,423
General Fund-State and Other Sources	\$5,830	\$5,798

DATA SOURCES: This report is based on the analysis of Automated Client Eligibility System (ACES) employer name data linked to ProviderOne eligibility data. ACES employer name information does not permit the identification of separately owned franchises operating under the same business name. The employer name information used in this report is self-reported; it is not a required element of the application for public assistance and is not independently verified by DSHS.

656. RMSI

Clients and non-clients with dependents with Washington Apple Health coverage, by type of coverage

Associated Washington Apple Health (Medicaid) clients and estimated medical and mental health expenditures PREPARED BY: DSHS Research and Data Analysis Division, October 2021

Employed Medicaid clients and their Medicaid-covered dependents

	January 2021	April 2021
Number of Employed Clients	34	37
Number Employed 0-91 Days with Firm	1	4
Number Employed 92-365 Days with Firm	6	6
Number Employed 366+ Days with Firm	27	27
Associated Medicaid Clients	67	68
Family Medical/Pregnant Women	4	4
Children's Medical and SCHIP	28	26
New Adult	35	37
Persons with Disabilities	0	1
Other Coverage	0	0
Monthly Medical and MH Expenditures - All Funds	\$20,816	\$21,972
General Fund-Federal	\$17,107	\$18,068
General Fund-State and Other Sources	\$3,709	\$3,904

Non-client individuals with dependents with Medicaid coverage

	January 2021	April 2021
Number of Employed Non-Clients	2	3
Number Employed 0-91 Days with Firm	0	0
Number Employed 92-365 Days with Firm	0	0
Number Employed 366+ Days with Firm	2	3
Associated Medicaid Clients	1	2
Family Medical/Pregnant Women	0	0
Children's Medical and SCHIP	1	2
New Adult	0	0
Persons with Disabilities	0	0
Other Coverage	0	0
Monthly Medical and MH Expenditures - All Funds	\$185	\$366
General Fund-Federal	\$92	\$238
General Fund-State and Other Sources	\$92	\$128

TOTAL

	January 2021	April 2021
Number of Employed Clients/Non-Clients	36	40
Number Employed 0-91 Days with Firm	1	4
Number Employed 92-365 Days with Firm	6	6
Number Employed 366+ Days with Firm	29	30
Associated Medicaid Clients	68	70
Family Medical/Pregnant Women	4	4
Children's Medical and SCHIP	29	28
New Adult	35	37
Persons with Disabilities	0	1
Other Coverage	0	0
Monthly Medical and MH Expenditures - All Funds	\$21,001	\$22,338
General Fund-Federal	\$17,200	\$18,306
General Fund-State and Other Sources	\$3,801	\$4,032

656. SUPERMEX

Clients and non-clients with dependents with Washington Apple Health coverage, by type of coverage

Associated Washington Apple Health (Medicaid) clients and estimated medical and mental health expenditures PREPARED BY: DSHS Research and Data Analysis Division, October 2021

Employed Medicaid clients and their Medicaid-covered dependents


	January 2021	April 2021
Number of Employed Clients	14	14
Number Employed 0-91 Days with Firm	0	0
Number Employed 92-365 Days with Firm	3	3
Number Employed 366+ Days with Firm	11	11
Associated Medicaid Clients	22	30
Family Medical/Pregnant Women	6	6
Children's Medical and SCHIP	11	19
New Adult	5	5
Persons with Disabilities	0	0
Other Coverage	0	0
Monthly Medical and MH Expenditures - All Funds	\$6,551	\$7,942
General Fund-Federal	\$4,260	\$4,816
General Fund-State and Other Sources	\$2,291	\$3,125

Non-client individuals with dependents with Medicaid coverage

	January 2021	April 2021
Number of Employed Non-Clients	25	23
Number Employed 0-91 Days with Firm	1	0
Number Employed 92-365 Days with Firm	3	3
Number Employed 366+ Days with Firm	21	20
Associated Medicaid Clients	59	48
Family Medical/Pregnant Women	0	0
Children's Medical and SCHIP	57	47
New Adult	2	1
Persons with Disabilities	0	0
Other Coverage	0	0
Monthly Medical and MH Expenditures - All Funds	\$11,059	\$8,903
General Fund-Federal	\$5,605	\$4,447
General Fund-State and Other Sources	\$5,455	\$4,456

TOTAL

	January 2021	April 2021
Number of Employed Clients/Non-Clients	39	37
Number Employed 0-91 Days with Firm	1	0
Number Employed 92-365 Days with Firm	6	6
Number Employed 366+ Days with Firm	32	31
Associated Medicaid Clients	81	78
Family Medical/Pregnant Women	6	6
Children's Medical and SCHIP	68	66
New Adult	7	6
Persons with Disabilities	0	0
Other Coverage	0	0
Monthly Medical and MH Expenditures - All Funds	\$17,611	\$16,844
General Fund-Federal	\$9,865	\$9,263
General Fund-State and Other Sources	\$7,746	\$7,581



658. CARLISLE INTERCONNECT TECHNOLOGIES

Clients and non-clients with dependents with Washington Apple Health coverage, by type of coverage Associated Washington Apple Health (Medicaid) clients and estimated medical and mental health expenditures PREPARED BY: DSHS Research and Data Analysis Division, October 2021

Employed Medicaid clients and their Medicaid-covered dependents


	January 2021	April 2021
Number of Employed Clients	13	16
Number Employed 0-91 Days with Firm	0	0
Number Employed 92-365 Days with Firm	1	0
Number Employed 366+ Days with Firm	12	16
Associated Medicaid Clients	35	37
Family Medical/Pregnant Women	6	5
Children's Medical and SCHIP	18	19
New Adult	11	13
Persons with Disabilities	0	0
Other Coverage	0	0
Monthly Medical and MH Expenditures - All Funds	\$10,240	\$10,801
General Fund-Federal	\$7,225	\$7,889
General Fund-State and Other Sources	\$3,014	\$2,912

Non-client individuals with dependents with Medicaid coverage

	January 2021	April 2021
Number of Employed Non-Clients	23	23
Number Employed 0-91 Days with Firm	0	0
Number Employed 92-365 Days with Firm	0	0
Number Employed 366+ Days with Firm	23	23
Associated Medicaid Clients	35	37
Family Medical/Pregnant Women	1	0
Children's Medical and SCHIP	34	36
New Adult	0	1
Persons with Disabilities	0	0
Other Coverage	0	0
Monthly Medical and MH Expenditures - All Funds	\$6,688	\$7,037
General Fund-Federal	\$3,591	\$3,930
General Fund-State and Other Sources	\$3,097	\$3,108

TOTAL

	January 2021	April 2021
Number of Employed Clients/Non-Clients	36	39
Number Employed 0-91 Days with Firm	0	0
Number Employed 92-365 Days with Firm	1	0
Number Employed 366+ Days with Firm	35	39
Associated Medicaid Clients	70	74
Family Medical/Pregnant Women	7	5
Children's Medical and SCHIP	52	55
New Adult	11	14
Persons with Disabilities	0	0
Other Coverage	0	0
Monthly Medical and MH Expenditures - All Funds	\$16,928	\$17,838
General Fund-Federal	\$10,816	\$11,818
General Fund-State and Other Sources	\$6,111	\$6,020



658. COCA COLA

Clients and non-clients with dependents with Washington Apple Health coverage, by type of coverage

Associated Washington Apple Health (Medicaid) clients and estimated medical and mental health expenditures PREPARED BY: DSHS Research and Data Analysis Division, October 2021

Employed Medicaid clients and their Medicaid-covered dependents

	January 2021	April 2021
Number of Employed Clients	12	11
Number Employed 0-91 Days with Firm	1	0
Number Employed 92-365 Days with Firm	0	1
Number Employed 366+ Days with Firm	11	10
Associated Medicaid Clients	49	42
Family Medical/Pregnant Women	3	3
Children's Medical and SCHIP	30	25
New Adult	16	14
Persons with Disabilities	0	0
Other Coverage	0	0
Monthly Medical and MH Expenditures - All Funds	\$13,188	\$11,466
General Fund-Federal	\$9,656	\$8,413
General Fund-State and Other Sources	\$3,532	\$3,054

Non-client individuals with dependents with Medicaid coverage

	January 2021	April 2021
Number of Employed Non-Clients	26	26
Number Employed 0-91 Days with Firm	0	0
Number Employed 92-365 Days with Firm	0	0
Number Employed 366+ Days with Firm	26	26
Associated Medicaid Clients	60	60
Family Medical/Pregnant Women	1	1
Children's Medical and SCHIP	58	57
New Adult	1	2
Persons with Disabilities	0	0
Other Coverage	0	0
Monthly Medical and MH Expenditures - All Funds	\$11,510	\$11,722
General Fund-Federal	\$6,385	\$6,710
General Fund-State and Other Sources	\$5,124	\$5,012

TOTAL

	January 2021	April 2021
Number of Employed Clients/Non-Clients	38	37
Number Employed 0-91 Days with Firm	1	0
Number Employed 92-365 Days with Firm	0	1
Number Employed 366+ Days with Firm	37	36
Associated Medicaid Clients	109	102
Family Medical/Pregnant Women	4	4
Children's Medical and SCHIP	88	82
New Adult	17	16
Persons with Disabilities	0	0
Other Coverage	0	0
Monthly Medical and MH Expenditures - All Funds	\$24,698	\$23,188
General Fund-Federal	\$16,042	\$15,123
General Fund-State and Other Sources	\$8,656	\$8,065

DATA SOURCES: This report is based on the analysis of Automated Client Eligibility System (ACES) employer name data linked to ProviderOne eligibility data. ACES employer name information does not permit the identification of separately owned franchises operating under the same business name. The employer name information used in this report is self-reported; it is not a required element of the application for public assistance and is not independently verified by DSHS.

658. FAMOUS DAVES

Clients and non-clients with dependents with Washington Apple Health coverage, by type of coverage

Associated Washington Apple Health (Medicaid) clients and estimated medical and mental health expenditures PREPARED BY: DSHS Research and Data Analysis Division, October 2021

Employed Medicaid clients and their Medicaid-covered dependents

	January 2021	April 2021
Number of Employed Clients	23	25
Number Employed 0-91 Days with Firm	0	1
Number Employed 92-365 Days with Firm	3	4
Number Employed 366+ Days with Firm	20	20
Associated Medicaid Clients	37	45
Family Medical/Pregnant Women	3	2
Children's Medical and SCHIP	14	21
New Adult	19	21
Persons with Disabilities	1	1
Other Coverage	0	0
Monthly Medical and MH Expenditures - All Funds	\$12,340	\$14,010
General Fund-Federal	\$9,807	\$11,025
General Fund-State and Other Sources	\$2,533	\$2,986

Non-client individuals with dependents with Medicaid coverage

	January 2021	April 2021
Number of Employed Non-Clients	13	14
Number Employed 0-91 Days with Firm	0	0
Number Employed 92-365 Days with Firm	0	2
Number Employed 366+ Days with Firm	13	12
Associated Medicaid Clients	16	16
Family Medical/Pregnant Women	0	0
Children's Medical and SCHIP	16	15
New Adult	0	1
Persons with Disabilities	0	0
Other Coverage	0	0
Monthly Medical and MH Expenditures - All Funds	\$2,948	\$3,162
General Fund-Federal	\$1,611	\$1,910
General Fund-State and Other Sources	\$1,337	\$1,252

TOTAL

	January 2021	April 2021
Number of Employed Clients/Non-Clients	36	39
Number Employed 0-91 Days with Firm	0	1
Number Employed 92-365 Days with Firm	3	6
Number Employed 366+ Days with Firm	33	32
Associated Medicaid Clients	53	61
Family Medical/Pregnant Women	3	2
Children's Medical and SCHIP	30	36
New Adult	19	22
Persons with Disabilities	1	1
Other Coverage	0	0
Monthly Medical and MH Expenditures - All Funds	\$15,288	\$17,172
General Fund-Federal	\$11,418	\$12,934
General Fund-State and Other Sources	\$3,870	\$4,238

DATA SOURCES: This report is based on the analysis of Automated Client Eligibility System (ACES) employer name data linked to ProviderOne eligibility data. ACES employer name information does not permit the identification of separately owned franchises operating under the same business name. The employer name information used in this report is self-reported; it is not a required element of the application for public assistance and is not independently verified by DSHS.

658. HIGHLAND FRUIT

Clients and non-clients with dependents with Washington Apple Health coverage, by type of coverage

Associated Washington Apple Health (Medicaid) clients and estimated medical and mental health expenditures PREPARED BY: DSHS Research and Data Analysis Division, October 2021

Employed Medicaid clients and their Medicaid-covered dependents

	January 2021	April 2021
Number of Employed Clients	19	19
Number Employed 0-91 Days with Firm	0	1
Number Employed 92-365 Days with Firm	5	6
Number Employed 366+ Days with Firm	14	12
Associated Medicaid Clients	36	42
Family Medical/Pregnant Women	6	6
Children's Medical and SCHIP	16	20
New Adult	14	16
Persons with Disabilities	0	0
Other Coverage	0	0
Monthly Medical and MH Expenditures - All Funds	\$11,066	\$12,603
General Fund-Federal	\$8,213	\$9,364
General Fund-State and Other Sources	\$2,853	\$3,239

Non-client individuals with dependents with Medicaid coverage

	January 2021	April 2021
Number of Employed Non-Clients	20	17
Number Employed 0-91 Days with Firm	2	0
Number Employed 92-365 Days with Firm	3	3
Number Employed 366+ Days with Firm	15	14
Associated Medicaid Clients	43	38
Family Medical/Pregnant Women	0	0
Children's Medical and SCHIP	40	35
New Adult	3	3
Persons with Disabilities	0	0
Other Coverage	0	0
Monthly Medical and MH Expenditures - All Funds	\$8,495	\$7,571
General Fund-Federal	\$4,765	\$4,303
General Fund-State and Other Sources	\$3,730	\$3,268

TOTAL

	January 2021	April 2021
Number of Employed Clients/Non-Clients	39	36
Number Employed 0-91 Days with Firm	2	1
Number Employed 92-365 Days with Firm	8	9
Number Employed 366+ Days with Firm	29	26
Associated Medicaid Clients	79	80
Family Medical/Pregnant Women	6	6
Children's Medical and SCHIP	56	55
New Adult	17	19
Persons with Disabilities	0	0
Other Coverage	0	0
Monthly Medical and MH Expenditures - All Funds	\$19,561	\$20,174
General Fund-Federal	\$12,978	\$13,667
General Fund-State and Other Sources	\$6,584	\$6,507

DATA SOURCES: This report is based on the analysis of Automated Client Eligibility System (ACES) employer name data linked to ProviderOne eligibility data. ACES employer name information does not permit the identification of separately owned franchises operating under the same business name. The employer name information used in this report is self-reported; it is not a required element of the application for public assistance and is not independently verified by DSHS.

658. MAURICES

Clients and non-clients with dependents with Washington Apple Health coverage, by type of coverage

Associated Washington Apple Health (Medicaid) clients and estimated medical and mental health expenditures PREPARED BY: DSHS Research and Data Analysis Division, October 2021

Employed Medicaid clients and their Medicaid-covered dependents

	January 2021	April 2021
Number of Employed Clients	25	32
Number Employed 0-91 Days with Firm	1	2
Number Employed 92-365 Days with Firm	6	10
Number Employed 366+ Days with Firm	18	20
Associated Medicaid Clients	38	52
Family Medical/Pregnant Women	7	7
Children's Medical and SCHIP	18	28
New Adult	13	17
Persons with Disabilities	0	0
Other Coverage	0	0
Monthly Medical and MH Expenditures - All Funds	\$11,458	\$14,901
General Fund-Federal	\$8,217	\$10,705
General Fund-State and Other Sources	\$3,241	\$4,197

Non-client individuals with dependents with Medicaid coverage

	January 2021	April 2021
Number of Employed Non-Clients	9	9
Number Employed 0-91 Days with Firm	0	0
Number Employed 92-365 Days with Firm	0	0
Number Employed 366+ Days with Firm	9	9
Associated Medicaid Clients	8	8
Family Medical/Pregnant Women	0	0
Children's Medical and SCHIP	8	8
New Adult	0	0
Persons with Disabilities	0	0
Other Coverage	0	0
Monthly Medical and MH Expenditures - All Funds	\$1,479	\$1,479
General Fund-Federal	\$739	\$739
General Fund-State and Other Sources	\$739	\$739

TOTAL

	January 2021	April 2021
Number of Employed Clients/Non-Clients	34	41
Number Employed 0-91 Days with Firm	1	2
Number Employed 92-365 Days with Firm	6	10
Number Employed 366+ Days with Firm	27	29
Associated Medicaid Clients	46	60
Family Medical/Pregnant Women	7	7
Children's Medical and SCHIP	26	36
New Adult	13	17
Persons with Disabilities	0	0
Other Coverage	0	0
Monthly Medical and MH Expenditures - All Funds	\$12,937	\$16,380
General Fund-Federal	\$8,957	\$11,444
General Fund-State and Other Sources	\$3,980	\$4,936

DATA SOURCES: This report is based on the analysis of Automated Client Eligibility System (ACES) employer name data linked to ProviderOne eligibility data. ACES employer name information does not permit the identification of separately owned franchises operating under the same business name. The employer name information used in this report is self-reported; it is not a required element of the application for public assistance and is not independently verified by DSHS.

658. MONARCH LANDSCAPING

Clients and non-clients with dependents with Washington Apple Health coverage, by type of coverage

Associated Washington Apple Health (Medicaid) clients and estimated medical and mental health expenditures PREPARED BY: DSHS Research and Data Analysis Division, October 2021

Employed Medicaid clients and their Medicaid-covered dependents

	January 2021	April 2021
Number of Employed Clients	8	9
Number Employed 0-91 Days with Firm	0	1
Number Employed 92-365 Days with Firm	3	2
Number Employed 366+ Days with Firm	5	6
Associated Medicaid Clients	13	18
Family Medical/Pregnant Women	0	0
Children's Medical and SCHIP	5	8
New Adult	5	7
Persons with Disabilities	3	3
Other Coverage	0	0
Monthly Medical and MH Expenditures - All Funds	\$5,102	\$6,364
General Fund-Federal	\$3,508	\$4,410
General Fund-State and Other Sources	\$1,594	\$1,954

Non-client individuals with dependents with Medicaid coverage

	January 2021	April 2021
Number of Employed Non-Clients	29	29
Number Employed 0-91 Days with Firm	0	1
Number Employed 92-365 Days with Firm	1	1
Number Employed 366+ Days with Firm	28	27
Associated Medicaid Clients	78	77
Family Medical/Pregnant Women	1	0
Children's Medical and SCHIP	75	74
New Adult	2	3
Persons with Disabilities	0	0
Other Coverage	0	0
Monthly Medical and MH Expenditures - All Funds	\$14,802	\$14,632
General Fund-Federal	\$7,558	\$7,831
General Fund-State and Other Sources	\$7,243	\$6,802

TOTAL

	January 2021	April 2021
Number of Employed Clients/Non-Clients	37	38
Number Employed 0-91 Days with Firm	0	2
Number Employed 92-365 Days with Firm	4	3
Number Employed 366+ Days with Firm	33	33
Associated Medicaid Clients	91	95
Family Medical/Pregnant Women	1	0
Children's Medical and SCHIP	80	82
New Adult	7	10
Persons with Disabilities	3	3
Other Coverage	0	0
Monthly Medical and MH Expenditures - All Funds	\$19,904	\$20,996
General Fund-Federal	\$11,066	\$12,241
General Fund-State and Other Sources	\$8,838	\$8,756

DATA SOURCES: This report is based on the analysis of Automated Client Eligibility System (ACES) employer name data linked to ProviderOne eligibility data. ACES employer name information does not permit the identification of separately owned franchises operating under the same business name. The employer name information used in this report is self-reported; it is not a required element of the application for public assistance and is not independently verified by DSHS.

658. QUALFON

Clients and non-clients with dependents with Washington Apple Health coverage, by type of coverage

Associated Washington Apple Health (Medicaid) clients and estimated medical and mental health expenditures PREPARED BY: DSHS Research and Data Analysis Division, October 2021

Employed Medicaid clients and their Medicaid-covered dependents

	January 2021	April 2021
Number of Employed Clients	26	27
Number Employed 0-91 Days with Firm	1	2
Number Employed 92-365 Days with Firm	3	2
Number Employed 366+ Days with Firm	22	23
Associated Medicaid Clients	58	52
Family Medical/Pregnant Women	9	6
Children's Medical and SCHIP	29	24
New Adult	19	21
Persons with Disabilities	0	0
Other Coverage	1	1
Monthly Medical and MH Expenditures - All Funds	\$17,028	\$15,639
General Fund-Federal	\$12,090	\$11,778
General Fund-State and Other Sources	\$4,938	\$3,860

Non-client individuals with dependents with Medicaid coverage

	January 2021	April 2021
Number of Employed Non-Clients	11	11
Number Employed 0-91 Days with Firm	0	0
Number Employed 92-365 Days with Firm	0	0
Number Employed 366+ Days with Firm	11	11
Associated Medicaid Clients	13	14
Family Medical/Pregnant Women	0	1
Children's Medical and SCHIP	11	10
New Adult	1	2
Persons with Disabilities	1	1
Other Coverage	0	0
Monthly Medical and MH Expenditures - All Funds	\$3,160	\$3,795
General Fund-Federal	\$1,771	\$2,280
General Fund-State and Other Sources	\$1,389	\$1,515

TOTAL

	January 2021	April 2021
Number of Employed Clients/Non-Clients	37	38
Number Employed 0-91 Days with Firm	1	2
Number Employed 92-365 Days with Firm	3	2
Number Employed 366+ Days with Firm	33	34
Associated Medicaid Clients	71	66
Family Medical/Pregnant Women	9	7
Children's Medical and SCHIP	40	34
New Adult	20	23
Persons with Disabilities	1	1
Other Coverage	1	1
Monthly Medical and MH Expenditures - All Funds	\$20,188	\$19,433
General Fund-Federal	\$13,862	\$14,059
General Fund-State and Other Sources	\$6,326	\$5,375

DATA SOURCES: This report is based on the analysis of Automated Client Eligibility System (ACES) employer name data linked to ProviderOne eligibility data. ACES employer name information does not permit the identification of separately owned franchises operating under the same business name. The employer name information used in this report is self-reported; it is not a required element of the application for public assistance and is not independently verified by DSHS.

665. ABERDEEN SCHOOL DISTRICT

Clients and non-clients with dependents with Washington Apple Health coverage, by type of coverage

Associated Washington Apple Health (Medicaid) clients and estimated medical and mental health expenditures PREPARED BY: DSHS Research and Data Analysis Division, October 2021

Employed Medicaid clients and their Medicaid-covered dependents

	January 2021	April 2021
Number of Employed Clients	20	20
Number Employed 0-91 Days with Firm	0	0
Number Employed 92-365 Days with Firm	2	3
Number Employed 366+ Days with Firm	18	17
Associated Medicaid Clients	41	46
Family Medical/Pregnant Women	3	3
Children's Medical and SCHIP	22	25
New Adult	16	18
Persons with Disabilities	0	0
Other Coverage	0	0
Monthly Medical and MH Expenditures - All Funds	\$11,709	\$13,061
General Fund-Federal	\$8,917	\$9,976
General Fund-State and Other Sources	\$2,792	\$3,085

Non-client individuals with dependents with Medicaid coverage

	January 2021	April 2021
Number of Employed Non-Clients	17	17
Number Employed 0-91 Days with Firm	0	1
Number Employed 92-365 Days with Firm	1	1
Number Employed 366+ Days with Firm	16	15
Associated Medicaid Clients	25	25
Family Medical/Pregnant Women	0	0
Children's Medical and SCHIP	24	23
New Adult	1	2
Persons with Disabilities	0	0
Other Coverage	0	0
Monthly Medical and MH Expenditures - All Funds	\$4,833	\$5,048
General Fund-Federal	\$2,635	\$2,907
General Fund-State and Other Sources	\$2,197	\$2,141

TOTAL

	January 2021	April 2021
Number of Employed Clients/Non-Clients	37	37
Number Employed 0-91 Days with Firm	0	1
Number Employed 92-365 Days with Firm	3	4
Number Employed 366+ Days with Firm	34	32
Associated Medicaid Clients	66	71
Family Medical/Pregnant Women	3	3
Children's Medical and SCHIP	46	48
New Adult	17	20
Persons with Disabilities	0	0
Other Coverage	0	0
Monthly Medical and MH Expenditures - All Funds	\$16,542	\$18,110
General Fund-Federal	\$11,552	\$12,883
General Fund-State and Other Sources	\$4,990	\$5,227

DATA SOURCES: This report is based on the analysis of Automated Client Eligibility System (ACES) employer name data linked to ProviderOne eligibility data. ACES employer name information does not permit the identification of separately owned franchises operating under the same business name. The employer name information used in this report is self-reported; it is not a required element of the application for public assistance and is not independently verified by DSHS.

665. AMTECH LLC

Clients and non-clients with dependents with Washington Apple Health coverage, by type of coverage

Associated Washington Apple Health (Medicaid) clients and estimated medical and mental health expenditures PREPARED BY: DSHS Research and Data Analysis Division, October 2021

Employed Medicaid clients and their Medicaid-covered dependents

	January 2021	April 2021
Number of Employed Clients	13	11
Number Employed 0-91 Days with Firm	0	0
Number Employed 92-365 Days with Firm	0	0
Number Employed 366+ Days with Firm	13	11
Associated Medicaid Clients	27	25
Family Medical/Pregnant Women	1	1
Children's Medical and SCHIP	8	8
New Adult	18	16
Persons with Disabilities	0	0
Other Coverage	0	0
Monthly Medical and MH Expenditures - All Funds	\$9,077	\$8,280
General Fund-Federal	\$7,984	\$7,202
General Fund-State and Other Sources	\$1,093	\$1,077

Non-client individuals with dependents with Medicaid coverage

	January 2021	April 2021
Number of Employed Non-Clients	25	25
Number Employed 0-91 Days with Firm	0	0
Number Employed 92-365 Days with Firm	0	0
Number Employed 366+ Days with Firm	25	25
Associated Medicaid Clients	44	43
Family Medical/Pregnant Women	1	1
Children's Medical and SCHIP	41	39
New Adult	2	3
Persons with Disabilities	0	0
Other Coverage	0	0
Monthly Medical and MH Expenditures - All Funds	\$8,770	\$8,799
General Fund-Federal	\$5,152	\$5,358
General Fund-State and Other Sources	\$3,618	\$3,441

TOTAL

	January 2021	April 2021
Number of Employed Clients/Non-Clients	38	36
Number Employed 0-91 Days with Firm	0	0
Number Employed 92-365 Days with Firm	0	0
Number Employed 366+ Days with Firm	38	36
Associated Medicaid Clients	71	68
Family Medical/Pregnant Women	2	2
Children's Medical and SCHIP	49	47
New Adult	20	19
Persons with Disabilities	0	0
Other Coverage	0	0
Monthly Medical and MH Expenditures - All Funds	\$17,848	\$17,079
General Fund-Federal	\$13,136	\$12,561
General Fund-State and Other Sources	\$4,711	\$4,519

DATA SOURCES: This report is based on the analysis of Automated Client Eligibility System (ACES) employer name data linked to ProviderOne eligibility data. ACES employer name information does not permit the identification of separately owned franchises operating under the same business name. The employer name information used in this report is self-reported; it is not a required element of the application for public assistance and is not independently verified by DSHS.

665. PIEPEL PREMIUM FRUIT

Clients and non-clients with dependents with Washington Apple Health coverage, by type of coverage

Associated Washington Apple Health (Medicaid) clients and estimated medical and mental health expenditures PREPARED BY: DSHS Research and Data Analysis Division, October 2021

Employed Medicaid clients and their Medicaid-covered dependents

	January 2021	April 2021
Number of Employed Clients	16	14
Number Employed 0-91 Days with Firm	0	0
Number Employed 92-365 Days with Firm	2	2
Number Employed 366+ Days with Firm	14	12
Associated Medicaid Clients	39	29
Family Medical/Pregnant Women	4	4
Children's Medical and SCHIP	24	15
New Adult	11	10
Persons with Disabilities	0	0
Other Coverage	0	0
Monthly Medical and MH Expenditures - All Funds	\$10,506	\$8,444
General Fund-Federal	\$7,359	\$6,136
General Fund-State and Other Sources	\$3,148	\$2,308

Non-client individuals with dependents with Medicaid coverage

	January 2021	April 2021
Number of Employed Non-Clients	22	22
Number Employed 0-91 Days with Firm	0	1
Number Employed 92-365 Days with Firm	3	2
Number Employed 366+ Days with Firm	19	19
Associated Medicaid Clients	47	42
Family Medical/Pregnant Women	0	0
Children's Medical and SCHIP	43	38
New Adult	4	4
Persons with Disabilities	0	0
Other Coverage	0	0
Monthly Medical and MH Expenditures - All Funds	\$9,392	\$8,472
General Fund-Federal	\$5,514	\$4,999
General Fund-State and Other Sources	\$3,878	\$3,473

TOTAL

	January 2021	April 2021
Number of Employed Clients/Non-Clients	38	36
Number Employed 0-91 Days with Firm	0	1
Number Employed 92-365 Days with Firm	5	4
Number Employed 366+ Days with Firm	33	31
Associated Medicaid Clients	86	71
Family Medical/Pregnant Women	4	4
Children's Medical and SCHIP	67	53
New Adult	15	14
Persons with Disabilities	0	0
Other Coverage	0	0
Monthly Medical and MH Expenditures - All Funds	\$19,898	\$16,916
General Fund-Federal	\$12,872	\$11,135
General Fund-State and Other Sources	\$7,026	\$5,781

DATA SOURCES: This report is based on the analysis of Automated Client Eligibility System (ACES) employer name data linked to ProviderOne eligibility data. ACES employer name information does not permit the identification of separately owned franchises operating under the same business name. The employer name information used in this report is self-reported; it is not a required element of the application for public assistance and is not independently verified by DSHS.

665. TRUGREEN LAWN CARE

Clients and non-clients with dependents with Washington Apple Health coverage, by type of coverage

Associated Washington Apple Health (Medicaid) clients and estimated medical and mental health expenditures PREPARED BY: DSHS Research and Data Analysis Division, October 2021

Employed Medicaid clients and their Medicaid-covered dependents

	January 2021	April 2021
Number of Employed Clients	16	17
Number Employed 0-91 Days with Firm	0	1
Number Employed 92-365 Days with Firm	6	5
Number Employed 366+ Days with Firm	10	11
Associated Medicaid Clients	30	36
Family Medical/Pregnant Women	2	3
Children's Medical and SCHIP	12	15
New Adult	16	18
Persons with Disabilities	0	0
Other Coverage	0	0
Monthly Medical and MH Expenditures - All Funds	\$9,395	\$11,168
General Fund-Federal	\$7,704	\$8,973
General Fund-State and Other Sources	\$1,691	\$2,195

Non-client individuals with dependents with Medicaid coverage

	January 2021	April 2021
Number of Employed Non-Clients	21	20
Number Employed 0-91 Days with Firm	0	0
Number Employed 92-365 Days with Firm	0	0
Number Employed 366+ Days with Firm	21	20
Associated Medicaid Clients	38	37
Family Medical/Pregnant Women	1	2
Children's Medical and SCHIP	36	34
New Adult	1	1
Persons with Disabilities	0	0
Other Coverage	0	0
Monthly Medical and MH Expenditures - All Funds	\$7,462	\$7,517
General Fund-Federal	\$4,087	\$4,060
General Fund-State and Other Sources	\$3,375	\$3,458

TOTAL

	January 2021	April 2021
Number of Employed Clients/Non-Clients	37	37
Number Employed 0-91 Days with Firm	0	1
Number Employed 92-365 Days with Firm	6	5
Number Employed 366+ Days with Firm	31	31
Associated Medicaid Clients	68	73
Family Medical/Pregnant Women	3	5
Children's Medical and SCHIP	48	49
New Adult	17	19
Persons with Disabilities	0	0
Other Coverage	0	0
Monthly Medical and MH Expenditures - All Funds	\$16,857	\$18,685
General Fund-Federal	\$11,791	\$13,033
General Fund-State and Other Sources	\$5,066	\$5,652

DATA SOURCES: This report is based on the analysis of Automated Client Eligibility System (ACES) employer name data linked to ProviderOne eligibility data. ACES employer name information does not permit the identification of separately owned franchises operating under the same business name. The employer name information used in this report is self-reported; it is not a required element of the application for public assistance and is not independently verified by DSHS.

665. VALLEY RESIDENTIAL SERVICES

Clients and non-clients with dependents with Washington Apple Health coverage, by type of coverage

Associated Washington Apple Health (Medicaid) clients and estimated medical and mental health expenditures PREPARED BY: DSHS Research and Data Analysis Division, October 2021

Employed Medicaid clients and their Medicaid-covered dependents

	January 2021	April 2021
Number of Employed Clients	25	24
Number Employed 0-91 Days with Firm	1	0
Number Employed 92-365 Days with Firm	4	2
Number Employed 366+ Days with Firm	20	22
Associated Medicaid Clients	62	63
Family Medical/Pregnant Women	6	9
Children's Medical and SCHIP	33	33
New Adult	22	20
Persons with Disabilities	1	1
Other Coverage	0	0
Monthly Medical and MH Expenditures - All Funds	\$18,126	\$18,592
General Fund-Federal	\$13,274	\$13,124
General Fund-State and Other Sources	\$4,852	\$5,468

Non-client individuals with dependents with Medicaid coverage

	January 2021	April 2021
Number of Employed Non-Clients	13	12
Number Employed 0-91 Days with Firm	0	0
Number Employed 92-365 Days with Firm	0	0
Number Employed 366+ Days with Firm	13	12
Associated Medicaid Clients	23	22
Family Medical/Pregnant Women	0	0
Children's Medical and SCHIP	21	20
New Adult	1	1
Persons with Disabilities	1	1
Other Coverage	0	0
Monthly Medical and MH Expenditures - All Funds	\$4,993	\$4,808
General Fund-Federal	\$2,908	\$2,815
General Fund-State and Other Sources	\$2,086	\$1,993

TOTAL

	January 2021	April 2021
Number of Employed Clients/Non-Clients	38	36
Number Employed 0-91 Days with Firm	1	0
Number Employed 92-365 Days with Firm	4	2
Number Employed 366+ Days with Firm	33	34
Associated Medicaid Clients	85	85
Family Medical/Pregnant Women	6	9
Children's Medical and SCHIP	54	53
New Adult	23	21
Persons with Disabilities	2	2
Other Coverage	0	0
Monthly Medical and MH Expenditures - All Funds	\$23,120	\$23,401
General Fund-Federal	\$16,182	\$15,939
General Fund-State and Other Sources	\$6,938	\$7,461

DATA SOURCES: This report is based on the analysis of Automated Client Eligibility System (ACES) employer name data linked to ProviderOne eligibility data. ACES employer name information does not permit the identification of separately owned franchises operating under the same business name. The employer name information used in this report is self-reported; it is not a required element of the application for public assistance and is not independently verified by DSHS.

670. AERO PRECISION

Clients and non-clients with dependents with Washington Apple Health coverage, by type of coverage

Associated Washington Apple Health (Medicaid) clients and estimated medical and mental health expenditures PREPARED BY: DSHS Research and Data Analysis Division, October 2021

Employed Medicaid clients and their Medicaid-covered dependents

	January 2021	April 2021
Number of Employed Clients	14	16
Number Employed 0-91 Days with Firm	1	0
Number Employed 92-365 Days with Firm	3	8
Number Employed 366+ Days with Firm	10	8
Associated Medicaid Clients	47	50
Family Medical/Pregnant Women	7	7
Children's Medical and SCHIP	26	27
New Adult	14	16
Persons with Disabilities	0	0
Other Coverage	0	0
Monthly Medical and MH Expenditures - All Funds	\$13,336	\$14,318
General Fund-Federal	\$9,347	\$10,221
General Fund-State and Other Sources	\$3,988	\$4,096

Non-client individuals with dependents with Medicaid coverage

	January 2021	April 2021
Number of Employed Non-Clients	21	22
Number Employed 0-91 Days with Firm	0	0
Number Employed 92-365 Days with Firm	4	3
Number Employed 366+ Days with Firm	17	19
Associated Medicaid Clients	42	42
Family Medical/Pregnant Women	1	1
Children's Medical and SCHIP	37	37
New Adult	4	4
Persons with Disabilities	0	0
Other Coverage	0	0
Monthly Medical and MH Expenditures - All Funds	\$8,834	\$8,834
General Fund-Federal	\$5,485	\$5,485
General Fund-State and Other Sources	\$3,350	\$3,350

TOTAL

	January 2021	April 2021
Number of Employed Clients/Non-Clients	35	38
Number Employed 0-91 Days with Firm	1	0
Number Employed 92-365 Days with Firm	7	11
Number Employed 366+ Days with Firm	27	27
Associated Medicaid Clients	89	92
Family Medical/Pregnant Women	8	8
Children's Medical and SCHIP	63	64
New Adult	18	20
Persons with Disabilities	0	0
Other Coverage	0	0
Monthly Medical and MH Expenditures - All Funds	\$22,170	\$23,152
General Fund-Federal	\$14,832	\$15,706
General Fund-State and Other Sources	\$7,338	\$7,446

DATA SOURCES: This report is based on the analysis of Automated Client Eligibility System (ACES) employer name data linked to ProviderOne eligibility data. ACES employer name information does not permit the identification of separately owned franchises operating under the same business name. The employer name information used in this report is self-reported; it is not a required element of the application for public assistance and is not independently verified by DSHS.

670. APPLE VALLEY DENTAL

Clients and non-clients with dependents with Washington Apple Health coverage, by type of coverage

Associated Washington Apple Health (Medicaid) clients and estimated medical and mental health expenditures PREPARED BY: DSHS Research and Data Analysis Division, October 2021

Employed Medicaid clients and their Medicaid-covered dependents

	January 2021	April 2021
Number of Employed Clients	20	22
Number Employed 0-91 Days with Firm	1	2
Number Employed 92-365 Days with Firm	9	12
Number Employed 366+ Days with Firm	10	8
Associated Medicaid Clients	50	57
Family Medical/Pregnant Women	6	3
Children's Medical and SCHIP	28	33
New Adult	15	20
Persons with Disabilities	0	0
Other Coverage	1	1
Monthly Medical and MH Expenditures - All Funds	\$14,022	\$15,676
General Fund-Federal	\$9,814	\$11,598
General Fund-State and Other Sources	\$4,207	\$4,078

Non-client individuals with dependents with Medicaid coverage

	January 2021	April 2021
Number of Employed Non-Clients	16	15
Number Employed 0-91 Days with Firm	0	0
Number Employed 92-365 Days with Firm	1	0
Number Employed 366+ Days with Firm	15	15
Associated Medicaid Clients	22	20
Family Medical/Pregnant Women	0	0
Children's Medical and SCHIP	22	19
New Adult	0	1
Persons with Disabilities	0	0
Other Coverage	0	0
Monthly Medical and MH Expenditures - All Funds	\$4,059	\$3,903
General Fund-Federal	\$2,139	\$2,253
General Fund-State and Other Sources	\$1,920	\$1,650

TOTAL

	January 2021	April 2021
Number of Employed Clients/Non-Clients	36	37
Number Employed 0-91 Days with Firm	1	2
Number Employed 92-365 Days with Firm	10	12
Number Employed 366+ Days with Firm	25	23
Associated Medicaid Clients	72	77
Family Medical/Pregnant Women	6	3
Children's Medical and SCHIP	50	52
New Adult	15	21
Persons with Disabilities	0	0
Other Coverage	1	1
Monthly Medical and MH Expenditures - All Funds	\$18,080	\$19,579
General Fund-Federal	\$11,953	\$13,851
General Fund-State and Other Sources	\$6,127	\$5,728

DATA SOURCES: This report is based on the analysis of Automated Client Eligibility System (ACES) employer name data linked to ProviderOne eligibility data. ACES employer name information does not permit the identification of separately owned franchises operating under the same business name. The employer name information used in this report is self-reported; it is not a required element of the application for public assistance and is not independently verified by DSHS.

670. HUMANIX

Clients and non-clients with dependents with Washington Apple Health coverage, by type of coverage

Associated Washington Apple Health (Medicaid) clients and estimated medical and mental health expenditures PREPARED BY: DSHS Research and Data Analysis Division, October 2021

Employed Medicaid clients and their Medicaid-covered dependents

	January 2021	April 2021
Number of Employed Clients	21	24
Number Employed 0-91 Days with Firm	2	2
Number Employed 92-365 Days with Firm	4	9
Number Employed 366+ Days with Firm	15	13
Associated Medicaid Clients	43	48
Family Medical/Pregnant Women	4	3
Children's Medical and SCHIP	20	21
New Adult	19	24
Persons with Disabilities	0	0
Other Coverage	0	0
Monthly Medical and MH Expenditures - All Funds	\$12,957	\$14,715
General Fund-Federal	\$10,115	\$11,951
General Fund-State and Other Sources	\$2,842	\$2,764

Non-client individuals with dependents with Medicaid coverage

	January 2021	April 2021
Number of Employed Non-Clients	14	14
Number Employed 0-91 Days with Firm	2	1
Number Employed 92-365 Days with Firm	2	3
Number Employed 366+ Days with Firm	10	10
Associated Medicaid Clients	18	18
Family Medical/Pregnant Women	0	0
Children's Medical and SCHIP	17	17
New Adult	1	1
Persons with Disabilities	0	0
Other Coverage	0	0
Monthly Medical and MH Expenditures - All Funds	\$3,535	\$3,535
General Fund-Federal	\$2,041	\$2,041
General Fund-State and Other Sources	\$1,494	\$1,494

TOTAL

	January 2021	April 2021
Number of Employed Clients/Non-Clients	35	38
Number Employed 0-91 Days with Firm	4	3
Number Employed 92-365 Days with Firm	6	12
Number Employed 366+ Days with Firm	25	23
Associated Medicaid Clients	61	66
Family Medical/Pregnant Women	4	3
Children's Medical and SCHIP	37	38
New Adult	20	25
Persons with Disabilities	0	0
Other Coverage	0	0
Monthly Medical and MH Expenditures - All Funds	\$16,492	\$18,250
General Fund-Federal	\$12,157	\$13,992
General Fund-State and Other Sources	\$4,336	\$4,257

DATA SOURCES: This report is based on the analysis of Automated Client Eligibility System (ACES) employer name data linked to ProviderOne eligibility data. ACES employer name information does not permit the identification of separately owned franchises operating under the same business name. The employer name information used in this report is self-reported; it is not a required element of the application for public assistance and is not independently verified by DSHS.

670. INLAND IMAGING

Clients and non-clients with dependents with Washington Apple Health coverage, by type of coverage

Associated Washington Apple Health (Medicaid) clients and estimated medical and mental health expenditures PREPARED BY: DSHS Research and Data Analysis Division, October 2021

Employed Medicaid clients and their Medicaid-covered dependents

	January 2021	April 2021
Number of Employed Clients	17	20
Number Employed 0-91 Days with Firm	1	2
Number Employed 92-365 Days with Firm	4	5
Number Employed 366+ Days with Firm	12	13
Associated Medicaid Clients	48	51
Family Medical/Pregnant Women	6	7
Children's Medical and SCHIP	27	28
New Adult	15	16
Persons with Disabilities	0	0
Other Coverage	0	0
Monthly Medical and MH Expenditures - All Funds	\$13,498	\$14,503
General Fund-Federal	\$9,620	\$10,314
General Fund-State and Other Sources	\$3,878	\$4,189

Non-client individuals with dependents with Medicaid coverage

	January 2021	April 2021
Number of Employed Non-Clients	17	19
Number Employed 0-91 Days with Firm	0	1
Number Employed 92-365 Days with Firm	0	0
Number Employed 366+ Days with Firm	17	18
Associated Medicaid Clients	22	26
Family Medical/Pregnant Women	0	0
Children's Medical and SCHIP	20	23
New Adult	2	3
Persons with Disabilities	0	0
Other Coverage	0	0
Monthly Medical and MH Expenditures - All Funds	\$4,483	\$5,436
General Fund-Federal	\$2,789	\$3,457
General Fund-State and Other Sources	\$1,694	\$1,979

TOTAL

	January 2021	April 2021
Number of Employed Clients/Non-Clients	34	39
Number Employed 0-91 Days with Firm	1	3
Number Employed 92-365 Days with Firm	4	5
Number Employed 366+ Days with Firm	29	31
Associated Medicaid Clients	70	77
Family Medical/Pregnant Women	6	7
Children's Medical and SCHIP	47	51
New Adult	17	19
Persons with Disabilities	0	0
Other Coverage	0	0
Monthly Medical and MH Expenditures - All Funds	\$17,981	\$19,939
General Fund-Federal	\$12,409	\$13,771
General Fund-State and Other Sources	\$5,572	\$6,168

DATA SOURCES: This report is based on the analysis of Automated Client Eligibility System (ACES) employer name data linked to ProviderOne eligibility data. ACES employer name information does not permit the identification of separately owned franchises operating under the same business name. The employer name information used in this report is self-reported; it is not a required element of the application for public assistance and is not independently verified by DSHS.

670. PEDIATRIC ASSOCIATES

Clients and non-clients with dependents with Washington Apple Health coverage, by type of coverage

Associated Washington Apple Health (Medicaid) clients and estimated medical and mental health expenditures PREPARED BY: DSHS Research and Data Analysis Division, October 2021

Employed Medicaid clients and their Medicaid-covered dependents

	January 2021	April 2021
Number of Employed Clients	15	16
Number Employed 0-91 Days with Firm	0	0
Number Employed 92-365 Days with Firm	0	0
Number Employed 366+ Days with Firm	15	16
Associated Medicaid Clients	40	42
Family Medical/Pregnant Women	4	4
Children's Medical and SCHIP	24	24
New Adult	7	9
Persons with Disabilities	5	5
Other Coverage	0	0
Monthly Medical and MH Expenditures - All Funds	\$12,001	\$12,798
General Fund-Federal	\$7,340	\$8,122
General Fund-State and Other Sources	\$4,660	\$4,676

Non-client individuals with dependents with Medicaid coverage

	January 2021	April 2021
Number of Employed Non-Clients	21	21
Number Employed 0-91 Days with Firm	0	0
Number Employed 92-365 Days with Firm	0	0
Number Employed 366+ Days with Firm	21	21
Associated Medicaid Clients	31	30
Family Medical/Pregnant Women	0	0
Children's Medical and SCHIP	31	30
New Adult	0	0
Persons with Disabilities	0	0
Other Coverage	0	0
Monthly Medical and MH Expenditures - All Funds	\$5,715	\$5,535
General Fund-Federal	\$3,077	\$2,905
General Fund-State and Other Sources	\$2,638	\$2,630

TOTAL

	January 2021	April 2021
Number of Employed Clients/Non-Clients	36	37
Number Employed 0-91 Days with Firm	0	0
Number Employed 92-365 Days with Firm	0	0
Number Employed 366+ Days with Firm	36	37
Associated Medicaid Clients	71	72
Family Medical/Pregnant Women	4	4
Children's Medical and SCHIP	55	54
New Adult	7	9
Persons with Disabilities	5	5
Other Coverage	0	0
Monthly Medical and MH Expenditures - All Funds	\$17,715	\$18,333
General Fund-Federal	\$10,417	\$11,027
General Fund-State and Other Sources	\$7,298	\$7,307

DATA SOURCES: This report is based on the analysis of Automated Client Eligibility System (ACES) employer name data linked to ProviderOne eligibility data. ACES employer name information does not permit the identification of separately owned franchises operating under the same business name. The employer name information used in this report is self-reported; it is not a required element of the application for public assistance and is not independently verified by DSHS.

670. SHIELDS BAG & PRINTING

Clients and non-clients with dependents with Washington Apple Health coverage, by type of coverage

Associated Washington Apple Health (Medicaid) clients and estimated medical and mental health expenditures PREPARED BY: DSHS Research and Data Analysis Division, October 2021

Employed Medicaid clients and their Medicaid-covered dependents

	January 2021	April 2021
Number of Employed Clients	13	12
Number Employed 0-91 Days with Firm	1	1
Number Employed 92-365 Days with Firm	1	1
Number Employed 366+ Days with Firm	11	10
Associated Medicaid Clients	34	32
Family Medical/Pregnant Women	5	4
Children's Medical and SCHIP	18	17
New Adult	11	10
Persons with Disabilities	0	1
Other Coverage	0	0
Monthly Medical and MH Expenditures - All Funds	\$9,819	\$9,542
General Fund-Federal	\$7,015	\$6,685
General Fund-State and Other Sources	\$2,804	\$2,857

Non-client individuals with dependents with Medicaid coverage

	January 2021	April 2021
Number of Employed Non-Clients	24	24
Number Employed 0-91 Days with Firm	0	0
Number Employed 92-365 Days with Firm	0	0
Number Employed 366+ Days with Firm	24	24
Associated Medicaid Clients	48	47
Family Medical/Pregnant Women	1	1
Children's Medical and SCHIP	47	46
New Adult	0	0
Persons with Disabilities	0	0
Other Coverage	0	0
Monthly Medical and MH Expenditures - All Funds	\$9,097	\$8,910
General Fund-Federal	\$4,713	\$4,647
General Fund-State and Other Sources	\$4,384	\$4,263

TOTAL

	January 2021	April 2021
Number of Employed Clients/Non-Clients	37	36
Number Employed 0-91 Days with Firm	1	1
Number Employed 92-365 Days with Firm	1	1
Number Employed 366+ Days with Firm	35	34
Associated Medicaid Clients	82	79
Family Medical/Pregnant Women	6	5
Children's Medical and SCHIP	65	63
New Adult	11	10
Persons with Disabilities	0	1
Other Coverage	0	0
Monthly Medical and MH Expenditures - All Funds	\$18,915	\$18,452
General Fund-Federal	\$11,728	\$11,332
General Fund-State and Other Sources	\$7,187	\$7,120

DATA SOURCES: This report is based on the analysis of Automated Client Eligibility System (ACES) employer name data linked to ProviderOne eligibility data. ACES employer name information does not permit the identification of separately owned franchises operating under the same business name. The employer name information used in this report is self-reported; it is not a required element of the application for public assistance and is not independently verified by DSHS.

670. SKAGIT HORTICULTURE

Clients and non-clients with dependents with Washington Apple Health coverage, by type of coverage

Associated Washington Apple Health (Medicaid) clients and estimated medical and mental health expenditures PREPARED BY: DSHS Research and Data Analysis Division, October 2021

Employed Medicaid clients and their Medicaid-covered dependents

	January 2021	April 2021
Number of Employed Clients	17	19
Number Employed 0-91 Days with Firm	1	3
Number Employed 92-365 Days with Firm	3	2
Number Employed 366+ Days with Firm	13	14
Associated Medicaid Clients	37	38
Family Medical/Pregnant Women	4	2
Children's Medical and SCHIP	20	20
New Adult	13	16
Persons with Disabilities	0	0
Other Coverage	0	0
Monthly Medical and MH Expenditures - All Funds	\$10,565	\$10,919
General Fund-Federal	\$7,771	\$8,522
General Fund-State and Other Sources	\$2,794	\$2,397

Non-client individuals with dependents with Medicaid coverage

	January 2021	April 2021
Number of Employed Non-Clients	15	22
Number Employed 0-91 Days with Firm	0	6
Number Employed 92-365 Days with Firm	4	3
Number Employed 366+ Days with Firm	11	13
Associated Medicaid Clients	35	56
Family Medical/Pregnant Women	0	0
Children's Medical and SCHIP	35	56
New Adult	0	0
Persons with Disabilities	0	0
Other Coverage	0	0
Monthly Medical and MH Expenditures - All Funds	\$6,469	\$10,350
General Fund-Federal	\$3,234	\$5,175
General Fund-State and Other Sources	\$3,234	\$5,175

TOTAL

	January 2021	April 2021
Number of Employed Clients/Non-Clients	32	41
Number Employed 0-91 Days with Firm	1	9
Number Employed 92-365 Days with Firm	7	5
Number Employed 366+ Days with Firm	24	27
Associated Medicaid Clients	72	94
Family Medical/Pregnant Women	4	2
Children's Medical and SCHIP	55	76
New Adult	13	16
Persons with Disabilities	0	0
Other Coverage	0	0
Monthly Medical and MH Expenditures - All Funds	\$17,033	\$21,269
General Fund-Federal	\$11,005	\$13,697
General Fund-State and Other Sources	\$6,028	\$7,572

DATA SOURCES: This report is based on the analysis of Automated Client Eligibility System (ACES) employer name data linked to ProviderOne eligibility data. ACES employer name information does not permit the identification of separately owned franchises operating under the same business name. The employer name information used in this report is self-reported; it is not a required element of the application for public assistance and is not independently verified by DSHS.

677. CASCADE GASKET

Clients and non-clients with dependents with Washington Apple Health coverage, by type of coverage

Associated Washington Apple Health (Medicaid) clients and estimated medical and mental health expenditures PREPARED BY: DSHS Research and Data Analysis Division, October 2021

Employed Medicaid clients and their Medicaid-covered dependents

	January 2021	April 2021
Number of Employed Clients	22	19
Number Employed 0-91 Days with Firm	0	0
Number Employed 92-365 Days with Firm	1	0
Number Employed 366+ Days with Firm	21	19
Associated Medicaid Clients	94	79
Family Medical/Pregnant Women	9	7
Children's Medical and SCHIP	58	49
New Adult	26	22
Persons with Disabilities	1	1
Other Coverage	0	0
Monthly Medical and MH Expenditures - All Funds	\$25,605	\$21,505
General Fund-Federal	\$17,779	\$14,963
General Fund-State and Other Sources	\$7,826	\$6,541

Non-client individuals with dependents with Medicaid coverage

	January 2021	April 2021
Number of Employed Non-Clients	16	15
Number Employed 0-91 Days with Firm	0	0
Number Employed 92-365 Days with Firm	0	0
Number Employed 366+ Days with Firm	16	15
Associated Medicaid Clients	30	30
Family Medical/Pregnant Women	0	0
Children's Medical and SCHIP	28	28
New Adult	2	2
Persons with Disabilities	0	0
Other Coverage	0	0
Monthly Medical and MH Expenditures - All Funds	\$5,950	\$5,954
General Fund-Federal	\$3,687	\$3,634
General Fund-State and Other Sources	\$2,263	\$2,320

TOTAL

	January 2021	April 2021
Number of Employed Clients/Non-Clients	38	34
Number Employed 0-91 Days with Firm	0	0
Number Employed 92-365 Days with Firm	1	0
Number Employed 366+ Days with Firm	37	34
Associated Medicaid Clients	124	109
Family Medical/Pregnant Women	9	7
Children's Medical and SCHIP	86	77
New Adult	28	24
Persons with Disabilities	1	1
Other Coverage	0	0
Monthly Medical and MH Expenditures - All Funds	\$31,555	\$27,459
General Fund-Federal	\$21,466	\$18,597
General Fund-State and Other Sources	\$10,089	\$8,861

DATA SOURCES: This report is based on the analysis of Automated Client Eligibility System (ACES) employer name data linked to ProviderOne eligibility data. ACES employer name information does not permit the identification of separately owned franchises operating under the same business name. The employer name information used in this report is self-reported; it is not a required element of the application for public assistance and is not independently verified by DSHS.

677. COMMUNITY INTEGRATED SERVICES

Clients and non-clients with dependents with Washington Apple Health coverage, by type of coverage Associated Washington Apple Health (Medicaid) clients and estimated medical and mental health expenditures

PREPARED BY: DSHS Research and Data Analysis Division, October 2021

Employed Medicaid clients and their Medicaid-covered dependents

	January 2021	April 2021
Number of Employed Clients	26	29
Number Employed 0-91 Days with Firm	0	1
Number Employed 92-365 Days with Firm	4	2
Number Employed 366+ Days with Firm	22	26
Associated Medicaid Clients	64	76
Family Medical/Pregnant Women	4	6
Children's Medical and SCHIP	34	41
New Adult	26	29
Persons with Disabilities	0	0
Other Coverage	0	0
Monthly Medical and MH Expenditures - All Funds	\$18,336	\$21,668
General Fund-Federal	\$14,145	\$16,385
General Fund-State and Other Sources	\$4,191	\$5,283

Non-client individuals with dependents with Medicaid coverage

	January 2021	April 2021
Number of Employed Non-Clients	8	9
Number Employed 0-91 Days with Firm	0	0
Number Employed 92-365 Days with Firm	1	1
Number Employed 366+ Days with Firm	7	8
Associated Medicaid Clients	25	27
Family Medical/Pregnant Women	0	0
Children's Medical and SCHIP	23	25
New Adult	2	2
Persons with Disabilities	0	0
Other Coverage	0	0
Monthly Medical and MH Expenditures - All Funds	\$5,048	\$5,418
General Fund-Federal	\$2,907	\$3,092
General Fund-State and Other Sources	\$2,141	\$2,326

TOTAL

	January 2021	April 2021
Number of Employed Clients/Non-Clients	34	38
Number Employed 0-91 Days with Firm	0	1
Number Employed 92-365 Days with Firm	5	3
Number Employed 366+ Days with Firm	29	34
Associated Medicaid Clients	89	103
Family Medical/Pregnant Women	4	6
Children's Medical and SCHIP	57	66
New Adult	28	31
Persons with Disabilities	0	0
Other Coverage	0	0
Monthly Medical and MH Expenditures - All Funds	\$23,384	\$27,086
General Fund-Federal	\$17,052	\$19,477
General Fund-State and Other Sources	\$6,333	\$7,610

DATA SOURCES: This report is based on the analysis of Automated Client Eligibility System (ACES) employer name data linked to ProviderOne eligibility data. ACES employer name information does not permit the identification of separately owned franchises operating under the same business name. The employer name information used in this report is self-reported; it is not a required element of the application for public assistance and is not independently verified by DSHS.

677. FIRST AMERICAN

Clients and non-clients with dependents with Washington Apple Health coverage, by type of coverage

Associated Washington Apple Health (Medicaid) clients and estimated medical and mental health expenditures PREPARED BY: DSHS Research and Data Analysis Division, October 2021

Employed Medicaid clients and their Medicaid-covered dependents

	January 2021	April 2021
Number of Employed Clients	24	34
Number Employed 0-91 Days with Firm	0	3
Number Employed 92-365 Days with Firm	5	5
Number Employed 366+ Days with Firm	19	26
Associated Medicaid Clients	47	64
Family Medical/Pregnant Women	4	7
Children's Medical and SCHIP	21	29
New Adult	21	27
Persons with Disabilities	0	0
Other Coverage	1	1
Monthly Medical and MH Expenditures - All Funds	\$14,242	\$19,376
General Fund-Federal	\$11,080	\$14,796
General Fund-State and Other Sources	\$3,162	\$4,581

Non-client individuals with dependents with Medicaid coverage

	January 2021	April 2021
Number of Employed Non-Clients	7	7
Number Employed 0-91 Days with Firm	0	0
Number Employed 92-365 Days with Firm	0	0
Number Employed 366+ Days with Firm	7	7
Associated Medicaid Clients	10	11
Family Medical/Pregnant Women	0	1
Children's Medical and SCHIP	10	10
New Adult	0	0
Persons with Disabilities	0	0
Other Coverage	0	0
Monthly Medical and MH Expenditures - All Funds	\$1,841	\$2,269
General Fund-Federal	\$1,030	\$1,135
General Fund-State and Other Sources	\$811	\$1,135

TOTAL

	January 2021	April 2021
Number of Employed Clients/Non-Clients	31	41
Number Employed 0-91 Days with Firm	0	3
Number Employed 92-365 Days with Firm	5	5
Number Employed 366+ Days with Firm	26	33
Associated Medicaid Clients	57	75
Family Medical/Pregnant Women	4	8
Children's Medical and SCHIP	31	39
New Adult	21	27
Persons with Disabilities	0	0
Other Coverage	1	1
Monthly Medical and MH Expenditures - All Funds	\$16,083	\$21,646
General Fund-Federal	\$12,110	\$15,930
General Fund-State and Other Sources	\$3,973	\$5,715

DATA SOURCES: This report is based on the analysis of Automated Client Eligibility System (ACES) employer name data linked to ProviderOne eligibility data. ACES employer name information does not permit the identification of separately owned franchises operating under the same business name. The employer name information used in this report is self-reported; it is not a required element of the application for public assistance and is not independently verified by DSHS.

677. MASON GENERAL HOSPITAL

Clients and non-clients with dependents with Washington Apple Health coverage, by type of coverage

Associated Washington Apple Health (Medicaid) clients and estimated medical and mental health expenditures PREPARED BY: DSHS Research and Data Analysis Division, October 2021

Employed Medicaid clients and their Medicaid-covered dependents

	January 2021	April 2021
Number of Employed Clients	16	17
Number Employed 0-91 Days with Firm	0	0
Number Employed 92-365 Days with Firm	3	3
Number Employed 366+ Days with Firm	13	14
Associated Medicaid Clients	31	37
Family Medical/Pregnant Women	4	4
Children's Medical and SCHIP	14	18
New Adult	13	15
Persons with Disabilities	0	0
Other Coverage	0	0
Monthly Medical and MH Expenditures - All Funds	\$9,456	\$10,992
General Fund-Federal	\$7,216	\$8,367
General Fund-State and Other Sources	\$2,240	\$2,625

Non-client individuals with dependents with Medicaid coverage

	January 2021	April 2021
Number of Employed Non-Clients	19	20
Number Employed 0-91 Days with Firm	0	0
Number Employed 92-365 Days with Firm	0	0
Number Employed 366+ Days with Firm	19	20
Associated Medicaid Clients	30	30
Family Medical/Pregnant Women	0	0
Children's Medical and SCHIP	27	28
New Adult	3	2
Persons with Disabilities	0	0
Other Coverage	0	0
Monthly Medical and MH Expenditures - All Funds	\$6,179	\$5,965
General Fund-Federal	\$3,774	\$3,475
General Fund-State and Other Sources	\$2,406	\$2,490

TOTAL

	January 2021	April 2021
Number of Employed Clients/Non-Clients	35	37
Number Employed 0-91 Days with Firm	0	0
Number Employed 92-365 Days with Firm	3	3
Number Employed 366+ Days with Firm	32	34
Associated Medicaid Clients	61	67
Family Medical/Pregnant Women	4	4
Children's Medical and SCHIP	41	46
New Adult	16	17
Persons with Disabilities	0	0
Other Coverage	0	0
Monthly Medical and MH Expenditures - All Funds	\$15,635	\$16,958
General Fund-Federal	\$10,990	\$11,842
General Fund-State and Other Sources	\$4,645	\$5,115

DATA SOURCES: This report is based on the analysis of Automated Client Eligibility System (ACES) employer name data linked to ProviderOne eligibility data. ACES employer name information does not permit the identification of separately owned franchises operating under the same business name. The employer name information used in this report is self-reported; it is not a required element of the application for public assistance and is not independently verified by DSHS.

677. SKILLS INC

Clients and non-clients with dependents with Washington Apple Health coverage, by type of coverage

Associated Washington Apple Health (Medicaid) clients and estimated medical and mental health expenditures PREPARED BY: DSHS Research and Data Analysis Division, October 2021

Employed Medicaid clients and their Medicaid-covered dependents

	January 2021	April 2021
Number of Employed Clients	22	20
Number Employed 0-91 Days with Firm	0	0
Number Employed 92-365 Days with Firm	0	0
Number Employed 366+ Days with Firm	22	20
Associated Medicaid Clients	35	31
Family Medical/Pregnant Women	1	0
Children's Medical and SCHIP	14	13
New Adult	16	14
Persons with Disabilities	4	4
Other Coverage	0	0
Monthly Medical and MH Expenditures - All Funds	\$12,301	\$10,898
General Fund-Federal	\$9,213	\$8,129
General Fund-State and Other Sources	\$3,088	\$2,769

Non-client individuals with dependents with Medicaid coverage

	January 2021	April 2021
Number of Employed Non-Clients	14	16
Number Employed 0-91 Days with Firm	0	0
Number Employed 92-365 Days with Firm	1	1
Number Employed 366+ Days with Firm	13	15
Associated Medicaid Clients	27	28
Family Medical/Pregnant Women	0	0
Children's Medical and SCHIP	25	26
New Adult	1	1
Persons with Disabilities	1	1
Other Coverage	0	0
Monthly Medical and MH Expenditures - All Funds	\$5,742	\$5,925
General Fund-Federal	\$3,145	\$3,264
General Fund-State and Other Sources	\$2,597	\$2,661

TOTAL

	January 2021	April 2021
Number of Employed Clients/Non-Clients	36	36
Number Employed 0-91 Days with Firm	0	0
Number Employed 92-365 Days with Firm	1	1
Number Employed 366+ Days with Firm	35	35
Associated Medicaid Clients	62	59
Family Medical/Pregnant Women	1	0
Children's Medical and SCHIP	39	39
New Adult	17	15
Persons with Disabilities	5	5
Other Coverage	0	0
Monthly Medical and MH Expenditures - All Funds	\$18,043	\$16,823
General Fund-Federal	\$12,358	\$11,392
General Fund-State and Other Sources	\$5,685	\$5,430

DATA SOURCES: This report is based on the analysis of Automated Client Eligibility System (ACES) employer name data linked to ProviderOne eligibility data. ACES employer name information does not permit the identification of separately owned franchises operating under the same business name. The employer name information used in this report is self-reported; it is not a required element of the application for public assistance and is not independently verified by DSHS.

677. YAKIMA HERALD REPUBLIC

Clients and non-clients with dependents with Washington Apple Health coverage, by type of coverage

Associated Washington Apple Health (Medicaid) clients and estimated medical and mental health expenditures PREPARED BY: DSHS Research and Data Analysis Division, October 2021

Employed Medicaid clients and their Medicaid-covered dependents

	January 2021	April 2021
Number of Employed Clients	30	26
Number Employed 0-91 Days with Firm	0	0
Number Employed 92-365 Days with Firm	4	1
Number Employed 366+ Days with Firm	26	25
Associated Medicaid Clients	43	38
Family Medical/Pregnant Women	4	4
Children's Medical and SCHIP	14	12
New Adult	20	16
Persons with Disabilities	5	5
Other Coverage	0	1
Monthly Medical and MH Expenditures - All Funds	\$14,970	\$13,307
General Fund-Federal	\$11,313	\$9,656
General Fund-State and Other Sources	\$3,657	\$3,652

Non-client individuals with dependents with Medicaid coverage

	January 2021	April 2021
Number of Employed Non-Clients	8	8
Number Employed 0-91 Days with Firm	0	0
Number Employed 92-365 Days with Firm	0	0
Number Employed 366+ Days with Firm	8	8
Associated Medicaid Clients	10	8
Family Medical/Pregnant Women	0	0
Children's Medical and SCHIP	10	8
New Adult	0	0
Persons with Disabilities	0	0
Other Coverage	0	0
Monthly Medical and MH Expenditures - All Funds	\$1,848	\$1,479
General Fund-Federal	\$924	\$739
General Fund-State and Other Sources	\$924	\$739

TOTAL

	January 2021	April 2021
Number of Employed Clients/Non-Clients	38	34
Number Employed 0-91 Days with Firm	0	0
Number Employed 92-365 Days with Firm	4	1
Number Employed 366+ Days with Firm	34	33
Associated Medicaid Clients	53	46
Family Medical/Pregnant Women	4	4
Children's Medical and SCHIP	24	20
New Adult	20	16
Persons with Disabilities	5	5
Other Coverage	0	1
Monthly Medical and MH Expenditures - All Funds	\$16,818	\$14,786
General Fund-Federal	\$12,237	\$10,395
General Fund-State and Other Sources	\$4,581	\$4,391

DATA SOURCES: This report is based on the analysis of Automated Client Eligibility System (ACES) employer name data linked to ProviderOne eligibility data. ACES employer name information does not permit the identification of separately owned franchises operating under the same business name. The employer name information used in this report is self-reported; it is not a required element of the application for public assistance and is not independently verified by DSHS.

683. BATTLE GROUND SCHOOL DISTRICT

Clients and non-clients with dependents with Washington Apple Health coverage, by type of coverage Associated Washington Apple Health (Medicaid) clients and estimated medical and mental health expenditures PREPARED BY: DSHS Research and Data Analysis Division, October 2021

Employed Medicaid clients and their Medicaid-covered dependents

	January 2021	April 2021
Number of Employed Clients	18	21
Number Employed 0-91 Days with Firm	1	2
Number Employed 92-365 Days with Firm	1	0
Number Employed 366+ Days with Firm	16	19
Associated Medicaid Clients	32	33
Family Medical/Pregnant Women	2	2
Children's Medical and SCHIP	14	13
New Adult	15	17
Persons with Disabilities	0	0
Other Coverage	1	1
Monthly Medical and MH Expenditures - All Funds	\$9,713	\$10,326
General Fund-Federal	\$7,667	\$8,356
General Fund-State and Other Sources	\$2,046	\$1,970

Non-client individuals with dependents with Medicaid coverage

	January 2021	April 2021
Number of Employed Non-Clients	17	15
Number Employed 0-91 Days with Firm	0	0
Number Employed 92-365 Days with Firm	0	0
Number Employed 366+ Days with Firm	17	15
Associated Medicaid Clients	28	28
Family Medical/Pregnant Women	0	0
Children's Medical and SCHIP	25	24
New Adult	3	4
Persons with Disabilities	0	0
Other Coverage	0	0
Monthly Medical and MH Expenditures - All Funds	\$5,804	\$6,018
General Fund-Federal	\$3,668	\$3,967
General Fund-State and Other Sources	\$2,136	\$2,051

TOTAL

	January 2021	April 2021
Number of Employed Clients/Non-Clients	35	36
Number Employed 0-91 Days with Firm	1	2
Number Employed 92-365 Days with Firm	1	0
Number Employed 366+ Days with Firm	33	34
Associated Medicaid Clients	60	61
Family Medical/Pregnant Women	2	2
Children's Medical and SCHIP	39	37
New Adult	18	21
Persons with Disabilities	0	0
Other Coverage	1	1
Monthly Medical and MH Expenditures - All Funds	\$15,517	\$16,344
General Fund-Federal	\$11,336	\$12,323
General Fund-State and Other Sources	\$4,182	\$4,021

DATA SOURCES: This report is based on the analysis of Automated Client Eligibility System (ACES) employer name data linked to ProviderOne eligibility data. ACES employer name information does not permit the identification of separately owned franchises operating under the same business name. The employer name information used in this report is self-reported; it is not a required element of the application for public assistance and is not independently verified by DSHS.

683. CAR TOYS

Clients and non-clients with dependents with Washington Apple Health coverage, by type of coverage

Associated Washington Apple Health (Medicaid) clients and estimated medical and mental health expenditures PREPARED BY: DSHS Research and Data Analysis Division, October 2021

Employed Medicaid clients and their Medicaid-covered dependents

	January 2021	April 2021
Number of Employed Clients	17	18
Number Employed 0-91 Days with Firm	2	0
Number Employed 92-365 Days with Firm	2	5
Number Employed 366+ Days with Firm	13	13
Associated Medicaid Clients	37	40
Family Medical/Pregnant Women	3	3
Children's Medical and SCHIP	18	20
New Adult	16	17
Persons with Disabilities	0	0
Other Coverage	0	0
Monthly Medical and MH Expenditures - All Funds	\$10,968	\$11,739
General Fund-Federal	\$8,574	\$9,123
General Fund-State and Other Sources	\$2,394	\$2,615

Non-client individuals with dependents with Medicaid coverage

	January 2021	April 2021
Number of Employed Non-Clients	18	18
Number Employed 0-91 Days with Firm	0	0
Number Employed 92-365 Days with Firm	0	0
Number Employed 366+ Days with Firm	18	18
Associated Medicaid Clients	29	28
Family Medical/Pregnant Women	0	0
Children's Medical and SCHIP	29	27
New Adult	0	1
Persons with Disabilities	0	0
Other Coverage	0	0
Monthly Medical and MH Expenditures - All Funds	\$5,341	\$5,380
General Fund-Federal	\$2,945	\$3,018
General Fund-State and Other Sources	\$2,396	\$2,361

TOTAL

	January 2021	April 2021
Number of Employed Clients/Non-Clients	35	36
Number Employed 0-91 Days with Firm	2	0
Number Employed 92-365 Days with Firm	2	5
Number Employed 366+ Days with Firm	31	31
Associated Medicaid Clients	66	68
Family Medical/Pregnant Women	3	3
Children's Medical and SCHIP	47	47
New Adult	16	18
Persons with Disabilities	0	0
Other Coverage	0	0
Monthly Medical and MH Expenditures - All Funds	\$16,310	\$17,118
General Fund-Federal	\$11,519	\$12,142
General Fund-State and Other Sources	\$4,790	\$4,977

DATA SOURCES: This report is based on the analysis of Automated Client Eligibility System (ACES) employer name data linked to ProviderOne eligibility data. ACES employer name information does not permit the identification of separately owned franchises operating under the same business name. The employer name information used in this report is self-reported; it is not a required element of the application for public assistance and is not independently verified by DSHS.

683. CHS INC

Clients and non-clients with dependents with Washington Apple Health coverage, by type of coverage

Associated Washington Apple Health (Medicaid) clients and estimated medical and mental health expenditures PREPARED BY: DSHS Research and Data Analysis Division, October 2021

Employed Medicaid clients and their Medicaid-covered dependents

	January 2021	April 2021
Number of Employed Clients	21	20
Number Employed 0-91 Days with Firm	1	0
Number Employed 92-365 Days with Firm	4	4
Number Employed 366+ Days with Firm	16	16
Associated Medicaid Clients	54	46
Family Medical/Pregnant Women	1	1
Children's Medical and SCHIP	28	21
New Adult	25	24
Persons with Disabilities	0	0
Other Coverage	0	0
Monthly Medical and MH Expenditures - All Funds	\$15,565	\$13,873
General Fund-Federal	\$12,568	\$11,530
General Fund-State and Other Sources	\$2,997	\$2,343

Non-client individuals with dependents with Medicaid coverage

	January 2021	April 2021
Number of Employed Non-Clients	15	15
Number Employed 0-91 Days with Firm	0	0
Number Employed 92-365 Days with Firm	0	0
Number Employed 366+ Days with Firm	15	15
Associated Medicaid Clients	33	35
Family Medical/Pregnant Women	0	0
Children's Medical and SCHIP	31	33
New Adult	2	2
Persons with Disabilities	0	0
Other Coverage	0	0
Monthly Medical and MH Expenditures - All Funds	\$6,508	\$6,874
General Fund-Federal	\$3,911	\$4,149
General Fund-State and Other Sources	\$2,597	\$2,725

TOTAL

	January 2021	April 2021
Number of Employed Clients/Non-Clients	36	35
Number Employed 0-91 Days with Firm	1	0
Number Employed 92-365 Days with Firm	4	4
Number Employed 366+ Days with Firm	31	31
Associated Medicaid Clients	87	81
Family Medical/Pregnant Women	1	1
Children's Medical and SCHIP	59	54
New Adult	27	26
Persons with Disabilities	0	0
Other Coverage	0	0
Monthly Medical and MH Expenditures - All Funds	\$22,073	\$20,747
General Fund-Federal	\$16,479	\$15,679
General Fund-State and Other Sources	\$5,594	\$5,068

DATA SOURCES: This report is based on the analysis of Automated Client Eligibility System (ACES) employer name data linked to ProviderOne eligibility data. ACES employer name information does not permit the identification of separately owned franchises operating under the same business name. The employer name information used in this report is self-reported; it is not a required element of the application for public assistance and is not independently verified by DSHS.

683. SAMARITAN HOSPITAL

Clients and non-clients with dependents with Washington Apple Health coverage, by type of coverage

Associated Washington Apple Health (Medicaid) clients and estimated medical and mental health expenditures PREPARED BY: DSHS Research and Data Analysis Division, October 2021

Employed Medicaid clients and their Medicaid-covered dependents

	January 2021	April 2021
Number of Employed Clients	19	20
Number Employed 0-91 Days with Firm	0	0
Number Employed 92-365 Days with Firm	3	5
Number Employed 366+ Days with Firm	16	15
Associated Medicaid Clients	53	56
Family Medical/Pregnant Women	2	2
Children's Medical and SCHIP	35	37
New Adult	16	17
Persons with Disabilities	0	0
Other Coverage	0	0
Monthly Medical and MH Expenditures - All Funds	\$13,691	\$14,459
General Fund-Federal	\$9,908	\$10,484
General Fund-State and Other Sources	\$3,783	\$3,976

Non-client individuals with dependents with Medicaid coverage

	January 2021	April 2021
Number of Employed Non-Clients	16	16
Number Employed 0-91 Days with Firm	0	0
Number Employed 92-365 Days with Firm	0	0
Number Employed 366+ Days with Firm	16	16
Associated Medicaid Clients	29	29
Family Medical/Pregnant Women	0	0
Children's Medical and SCHIP	28	28
New Adult	1	1
Persons with Disabilities	0	0
Other Coverage	0	0
Monthly Medical and MH Expenditures - All Funds	\$5,555	\$5,555
General Fund-Federal	\$3,243	\$3,243
General Fund-State and Other Sources	\$2,312	\$2,312

TOTAL

	January 2021	April 2021
Number of Employed Clients/Non-Clients	35	36
Number Employed 0-91 Days with Firm	0	0
Number Employed 92-365 Days with Firm	3	5
Number Employed 366+ Days with Firm	32	31
Associated Medicaid Clients	82	85
Family Medical/Pregnant Women	2	2
Children's Medical and SCHIP	63	65
New Adult	17	18
Persons with Disabilities	0	0
Other Coverage	0	0
Monthly Medical and MH Expenditures - All Funds	\$19,246	\$20,015
General Fund-Federal	\$13,151	\$13,727
General Fund-State and Other Sources	\$6,095	\$6,288

DATA SOURCES: This report is based on the analysis of Automated Client Eligibility System (ACES) employer name data linked to ProviderOne eligibility data. ACES employer name information does not permit the identification of separately owned franchises operating under the same business name. The employer name information used in this report is self-reported; it is not a required element of the application for public assistance and is not independently verified by DSHS.

683. TAQUERIA EL RINCONSITO

Clients and non-clients with dependents with Washington Apple Health coverage, by type of coverage

Associated Washington Apple Health (Medicaid) clients and estimated medical and mental health expenditures PREPARED BY: DSHS Research and Data Analysis Division, October 2021

Employed Medicaid clients and their Medicaid-covered dependents

	January 2021	April 2021
Number of Employed Clients	7	8
Number Employed 0-91 Days with Firm	0	0
Number Employed 92-365 Days with Firm	0	1
Number Employed 366+ Days with Firm	7	7
Associated Medicaid Clients	21	22
Family Medical/Pregnant Women	3	4
Children's Medical and SCHIP	14	14
New Adult	4	4
Persons with Disabilities	0	0
Other Coverage	0	0
Monthly Medical and MH Expenditures - All Funds	\$5,446	\$5,867
General Fund-Federal	\$3,488	\$3,699
General Fund-State and Other Sources	\$1,957	\$2,168

Non-client individuals with dependents with Medicaid coverage

	January 2021	April 2021
Number of Employed Non-Clients	27	29
Number Employed 0-91 Days with Firm	1	0
Number Employed 92-365 Days with Firm	0	3
Number Employed 366+ Days with Firm	26	26
Associated Medicaid Clients	47	50
Family Medical/Pregnant Women	0	1
Children's Medical and SCHIP	47	48
New Adult	0	1
Persons with Disabilities	0	0
Other Coverage	0	0
Monthly Medical and MH Expenditures - All Funds	\$8,538	\$9,545
General Fund-Federal	\$4,294	\$4,961
General Fund-State and Other Sources	\$4,245	\$4,584

TOTAL

	January 2021	April 2021
Number of Employed Clients/Non-Clients	34	37
Number Employed 0-91 Days with Firm	1	0
Number Employed 92-365 Days with Firm	0	4
Number Employed 366+ Days with Firm	33	33
Associated Medicaid Clients	68	72
Family Medical/Pregnant Women	3	5
Children's Medical and SCHIP	61	62
New Adult	4	5
Persons with Disabilities	0	0
Other Coverage	0	0
Monthly Medical and MH Expenditures - All Funds	\$13,984	\$15,411
General Fund-Federal	\$7,782	\$8,660
General Fund-State and Other Sources	\$6,202	\$6,752

DATA SOURCES: This report is based on the analysis of Automated Client Eligibility System (ACES) employer name data linked to ProviderOne eligibility data. ACES employer name information does not permit the identification of separately owned franchises operating under the same business name. The employer name information used in this report is self-reported; it is not a required element of the application for public assistance and is not independently verified by DSHS.

683. WHATCOM COUNTY

Clients and non-clients with dependents with Washington Apple Health coverage, by type of coverage

Associated Washington Apple Health (Medicaid) clients and estimated medical and mental health expenditures PREPARED BY: DSHS Research and Data Analysis Division, October 2021

Employed Medicaid clients and their Medicaid-covered dependents

	January 2021	April 2021
Number of Employed Clients	23	27
Number Employed 0-91 Days with Firm	0	2
Number Employed 92-365 Days with Firm	3	4
Number Employed 366+ Days with Firm	20	21
Associated Medicaid Clients	37	40
Family Medical/Pregnant Women	2	2
Children's Medical and SCHIP	13	14
New Adult	20	22
Persons with Disabilities	2	2
Other Coverage	0	0
Monthly Medical and MH Expenditures - All Funds	\$12,676	\$13,659
General Fund-Federal	\$10,166	\$11,040
General Fund-State and Other Sources	\$2,510	\$2,618

Non-client individuals with dependents with Medicaid coverage

	January 2021	April 2021
Number of Employed Non-Clients	11	10
Number Employed 0-91 Days with Firm	0	0
Number Employed 92-365 Days with Firm	0	0
Number Employed 366+ Days with Firm	11	10
Associated Medicaid Clients	31	27
Family Medical/Pregnant Women	0	1
Children's Medical and SCHIP	29	24
New Adult	2	2
Persons with Disabilities	0	0
Other Coverage	0	0
Monthly Medical and MH Expenditures - All Funds	\$6,154	\$5,651
General Fund-Federal	\$3,515	\$3,263
General Fund-State and Other Sources	\$2,639	\$2,388

TOTAL

	January 2021	April 2021
Number of Employed Clients/Non-Clients	34	37
Number Employed 0-91 Days with Firm	0	2
Number Employed 92-365 Days with Firm	3	4
Number Employed 366+ Days with Firm	31	31
Associated Medicaid Clients	68	67
Family Medical/Pregnant Women	2	3
Children's Medical and SCHIP	42	38
New Adult	22	24
Persons with Disabilities	2	2
Other Coverage	0	0
Monthly Medical and MH Expenditures - All Funds	\$18,830	\$19,309
General Fund-Federal	\$13,681	\$14,303
General Fund-State and Other Sources	\$5,149	\$5,006

DATA SOURCES: This report is based on the analysis of Automated Client Eligibility System (ACES) employer name data linked to ProviderOne eligibility data. ACES employer name information does not permit the identification of separately owned franchises operating under the same business name. The employer name information used in this report is self-reported; it is not a required element of the application for public assistance and is not independently verified by DSHS.

683. WILLOW DRIVE NURSERY

Clients and non-clients with dependents with Washington Apple Health coverage, by type of coverage

Associated Washington Apple Health (Medicaid) clients and estimated medical and mental health expenditures PREPARED BY: DSHS Research and Data Analysis Division, October 2021

Employed Medicaid clients and their Medicaid-covered dependents

	January 2021	April 2021
Number of Employed Clients	7	6
Number Employed 0-91 Days with Firm	1	0
Number Employed 92-365 Days with Firm	1	1
Number Employed 366+ Days with Firm	5	5
Associated Medicaid Clients	11	10
Family Medical/Pregnant Women	2	2
Children's Medical and SCHIP	4	4
New Adult	5	4
Persons with Disabilities	0	0
Other Coverage	0	0
Monthly Medical and MH Expenditures - All Funds	\$3,575	\$3,176
General Fund-Federal	\$2,745	\$2,354
General Fund-State and Other Sources	\$831	\$823

Non-client individuals with dependents with Medicaid coverage

	January 2021	April 2021
Number of Employed Non-Clients	29	29
Number Employed 0-91 Days with Firm	0	0
Number Employed 92-365 Days with Firm	2	2
Number Employed 366+ Days with Firm	27	27
Associated Medicaid Clients	58	58
Family Medical/Pregnant Women	0	0
Children's Medical and SCHIP	51	51
New Adult	7	7
Persons with Disabilities	0	0
Other Coverage	0	0
Monthly Medical and MH Expenditures - All Funds	\$12,108	\$12,112
General Fund-Federal	\$7,557	\$7,504
General Fund-State and Other Sources	\$4,552	\$4,608

TOTAL

	January 2021	April 2021
Number of Employed Clients/Non-Clients	36	35
Number Employed 0-91 Days with Firm	1	0
Number Employed 92-365 Days with Firm	3	3
Number Employed 366+ Days with Firm	32	32
Associated Medicaid Clients	69	68
Family Medical/Pregnant Women	2	2
Children's Medical and SCHIP	55	55
New Adult	12	11
Persons with Disabilities	0	0
Other Coverage	0	0
Monthly Medical and MH Expenditures - All Funds	\$15,684	\$15,289
General Fund-Federal	\$10,301	\$9,858
General Fund-State and Other Sources	\$5,382	\$5,431

DATA SOURCES: This report is based on the analysis of Automated Client Eligibility System (ACES) employer name data linked to ProviderOne eligibility data. ACES employer name information does not permit the identification of separately owned franchises operating under the same business name. The employer name information used in this report is self-reported; it is not a required element of the application for public assistance and is not independently verified by DSHS.

690. CRANE & CRANE

Clients and non-clients with dependents with Washington Apple Health coverage, by type of coverage

Associated Washington Apple Health (Medicaid) clients and estimated medical and mental health expenditures PREPARED BY: DSHS Research and Data Analysis Division, October 2021

Employed Medicaid clients and their Medicaid-covered dependents

	January 2021	April 2021
Number of Employed Clients	4	5
Number Employed 0-91 Days with Firm	0	0
Number Employed 92-365 Days with Firm	0	0
Number Employed 366+ Days with Firm	4	5
Associated Medicaid Clients	4	5
Family Medical/Pregnant Women	0	0
Children's Medical and SCHIP	2	2
New Adult	2	3
Persons with Disabilities	0	0
Other Coverage	0	0
Monthly Medical and MH Expenditures - All Funds	\$1,167	\$1,566
General Fund-Federal	\$966	\$1,357
General Fund-State and Other Sources	\$201	\$209

Non-client individuals with dependents with Medicaid coverage

	January 2021	April 2021
Number of Employed Non-Clients	30	31
Number Employed 0-91 Days with Firm	0	0
Number Employed 92-365 Days with Firm	2	2
Number Employed 366+ Days with Firm	28	29
Associated Medicaid Clients	53	52
Family Medical/Pregnant Women	0	0
Children's Medical and SCHIP	52	51
New Adult	1	1
Persons with Disabilities	0	0
Other Coverage	0	0
Monthly Medical and MH Expenditures - All Funds	\$9,724	\$9,584
General Fund-Federal	\$4,938	\$4,924
General Fund-State and Other Sources	\$4,786	\$4,660

TOTAL

	January 2021	April 2021
Number of Employed Clients/Non-Clients	34	36
Number Employed 0-91 Days with Firm	0	0
Number Employed 92-365 Days with Firm	2	2
Number Employed 366+ Days with Firm	32	34
Associated Medicaid Clients	57	57
Family Medical/Pregnant Women	0	0
Children's Medical and SCHIP	54	53
New Adult	3	4
Persons with Disabilities	0	0
Other Coverage	0	0
Monthly Medical and MH Expenditures - All Funds	\$10,891	\$11,150
General Fund-Federal	\$5,904	\$6,281
General Fund-State and Other Sources	\$4,987	\$4,869

DATA SOURCES: This report is based on the analysis of Automated Client Eligibility System (ACES) employer name data linked to ProviderOne eligibility data. ACES employer name information does not permit the identification of separately owned franchises operating under the same business name. The employer name information used in this report is self-reported; it is not a required element of the application for public assistance and is not independently verified by DSHS.

690. GYMBOREE

Clients and non-clients with dependents with Washington Apple Health coverage, by type of coverage

Associated Washington Apple Health (Medicaid) clients and estimated medical and mental health expenditures PREPARED BY: DSHS Research and Data Analysis Division, October 2021

Employed Medicaid clients and their Medicaid-covered dependents

	January 2021	April 2021
Number of Employed Clients	21	21
Number Employed 0-91 Days with Firm	0	0
Number Employed 92-365 Days with Firm	0	0
Number Employed 366+ Days with Firm	21	21
Associated Medicaid Clients	41	41
Family Medical/Pregnant Women	5	6
Children's Medical and SCHIP	16	16
New Adult	20	19
Persons with Disabilities	0	0
Other Coverage	0	0
Monthly Medical and MH Expenditures - All Funds	\$13,038	\$13,060
General Fund-Federal	\$10,347	\$10,167
General Fund-State and Other Sources	\$2,691	\$2,893

Non-client individuals with dependents with Medicaid coverage

	January 2021	April 2021
Number of Employed Non-Clients	14	14
Number Employed 0-91 Days with Firm	0	0
Number Employed 92-365 Days with Firm	0	0
Number Employed 366+ Days with Firm	14	14
Associated Medicaid Clients	12	12
Family Medical/Pregnant Women	0	0
Children's Medical and SCHIP	11	11
New Adult	1	1
Persons with Disabilities	0	0
Other Coverage	0	0
Monthly Medical and MH Expenditures - All Funds	\$2,421	\$2,423
General Fund-Federal	\$1,566	\$1,540
General Fund-State and Other Sources	\$854	\$883

TOTAL

	January 2021	April 2021
Number of Employed Clients/Non-Clients	35	35
Number Employed 0-91 Days with Firm	0	0
Number Employed 92-365 Days with Firm	0	0
Number Employed 366+ Days with Firm	35	35
Associated Medicaid Clients	53	53
Family Medical/Pregnant Women	5	6
Children's Medical and SCHIP	27	27
New Adult	21	20
Persons with Disabilities	0	0
Other Coverage	0	0
Monthly Medical and MH Expenditures - All Funds	\$15,458	\$15,483
General Fund-Federal	\$11,913	\$11,707
General Fund-State and Other Sources	\$3,545	\$3,776

DATA SOURCES: This report is based on the analysis of Automated Client Eligibility System (ACES) employer name data linked to ProviderOne eligibility data. ACES employer name information does not permit the identification of separately owned franchises operating under the same business name. The employer name information used in this report is self-reported; it is not a required element of the application for public assistance and is not independently verified by DSHS.

690. LIFE INC

Clients and non-clients with dependents with Washington Apple Health coverage, by type of coverage

Associated Washington Apple Health (Medicaid) clients and estimated medical and mental health expenditures PREPARED BY: DSHS Research and Data Analysis Division, October 2021

Employed Medicaid clients and their Medicaid-covered dependents

	January 2021	April 2021
Number of Employed Clients	19	20
Number Employed 0-91 Days with Firm	0	0
Number Employed 92-365 Days with Firm	4	4
Number Employed 366+ Days with Firm	15	16
Associated Medicaid Clients	51	51
Family Medical/Pregnant Women	6	5
Children's Medical and SCHIP	30	29
New Adult	15	17
Persons with Disabilities	0	0
Other Coverage	0	0
Monthly Medical and MH Expenditures - All Funds	\$14,052	\$14,244
General Fund-Federal	\$9,897	\$10,376
General Fund-State and Other Sources	\$4,155	\$3,868

Non-client individuals with dependents with Medicaid coverage

	January 2021	April 2021
Number of Employed Non-Clients	15	16
Number Employed 0-91 Days with Firm	0	0
Number Employed 92-365 Days with Firm	1	2
Number Employed 366+ Days with Firm	14	14
Associated Medicaid Clients	27	30
Family Medical/Pregnant Women	0	0
Children's Medical and SCHIP	27	30
New Adult	0	0
Persons with Disabilities	0	0
Other Coverage	0	0
Monthly Medical and MH Expenditures - All Funds	\$4,986	\$5,539
General Fund-Federal	\$2,548	\$2,852
General Fund-State and Other Sources	\$2,438	\$2,687

TOTAL

	January 2021	April 2021
Number of Employed Clients/Non-Clients	34	36
Number Employed 0-91 Days with Firm	0	0
Number Employed 92-365 Days with Firm	5	6
Number Employed 366+ Days with Firm	29	30
Associated Medicaid Clients	78	81
Family Medical/Pregnant Women	6	5
Children's Medical and SCHIP	57	59
New Adult	15	17
Persons with Disabilities	0	0
Other Coverage	0	0
Monthly Medical and MH Expenditures - All Funds	\$19,039	\$19,783
General Fund-Federal	\$12,445	\$13,228
General Fund-State and Other Sources	\$6,593	\$6,555

DATA SOURCES: This report is based on the analysis of Automated Client Eligibility System (ACES) employer name data linked to ProviderOne eligibility data. ACES employer name information does not permit the identification of separately owned franchises operating under the same business name. The employer name information used in this report is self-reported; it is not a required element of the application for public assistance and is not independently verified by DSHS.

690. RESERS FINE FOODS

Clients and non-clients with dependents with Washington Apple Health coverage, by type of coverage

Associated Washington Apple Health (Medicaid) clients and estimated medical and mental health expenditures PREPARED BY: DSHS Research and Data Analysis Division, October 2021

Employed Medicaid clients and their Medicaid-covered dependents

	January 2021	April 2021
Number of Employed Clients	9	10
Number Employed 0-91 Days with Firm	0	1
Number Employed 92-365 Days with Firm	0	0
Number Employed 366+ Days with Firm	9	9
Associated Medicaid Clients	26	31
Family Medical/Pregnant Women	1	2
Children's Medical and SCHIP	18	22
New Adult	7	7
Persons with Disabilities	0	0
Other Coverage	0	0
Monthly Medical and MH Expenditures - All Funds	\$6,539	\$7,700
General Fund-Federal	\$4,609	\$5,190
General Fund-State and Other Sources	\$1,930	\$2,510

Non-client individuals with dependents with Medicaid coverage

	January 2021	April 2021
Number of Employed Non-Clients	25	26
Number Employed 0-91 Days with Firm	0	1
Number Employed 92-365 Days with Firm	0	0
Number Employed 366+ Days with Firm	25	25
Associated Medicaid Clients	53	53
Family Medical/Pregnant Women	1	1
Children's Medical and SCHIP	49	49
New Adult	3	3
Persons with Disabilities	0	0
Other Coverage	0	0
Monthly Medical and MH Expenditures - All Funds	\$10,578	\$10,580
General Fund-Federal	\$5,834	\$5,807
General Fund-State and Other Sources	\$4,744	\$4,772

TOTAL

	January 2021	April 2021
Number of Employed Clients/Non-Clients	34	36
Number Employed 0-91 Days with Firm	0	2
Number Employed 92-365 Days with Firm	0	0
Number Employed 366+ Days with Firm	34	34
Associated Medicaid Clients	79	84
Family Medical/Pregnant Women	2	3
Children's Medical and SCHIP	67	71
New Adult	10	10
Persons with Disabilities	0	0
Other Coverage	0	0
Monthly Medical and MH Expenditures - All Funds	\$17,117	\$18,279
General Fund-Federal	\$10,443	\$10,997
General Fund-State and Other Sources	\$6,674	\$7,282

DATA SOURCES: This report is based on the analysis of Automated Client Eligibility System (ACES) employer name data linked to ProviderOne eligibility data. ACES employer name information does not permit the identification of separately owned franchises operating under the same business name. The employer name information used in this report is self-reported; it is not a required element of the application for public assistance and is not independently verified by DSHS.

690. RGIS INVENTORY

Clients and non-clients with dependents with Washington Apple Health coverage, by type of coverage

Associated Washington Apple Health (Medicaid) clients and estimated medical and mental health expenditures PREPARED BY: DSHS Research and Data Analysis Division, October 2021

Employed Medicaid clients and their Medicaid-covered dependents

	January 2021	April 2021
Number of Employed Clients	29	30
Number Employed 0-91 Days with Firm	0	1
Number Employed 92-365 Days with Firm	2	3
Number Employed 366+ Days with Firm	27	26
Associated Medicaid Clients	40	43
Family Medical/Pregnant Women	1	2
Children's Medical and SCHIP	8	10
New Adult	30	29
Persons with Disabilities	1	2
Other Coverage	0	0
Monthly Medical and MH Expenditures - All Funds	\$14,591	\$15,711
General Fund-Federal	\$13,037	\$13,406
General Fund-State and Other Sources	\$1,553	\$2,305

Non-client individuals with dependents with Medicaid coverage

	January 2021	April 2021
Number of Employed Non-Clients	5	6
Number Employed 0-91 Days with Firm	0	0
Number Employed 92-365 Days with Firm	0	0
Number Employed 366+ Days with Firm	5	6
Associated Medicaid Clients	4	7
Family Medical/Pregnant Women	0	0
Children's Medical and SCHIP	4	7
New Adult	0	0
Persons with Disabilities	0	0
Other Coverage	0	0
Monthly Medical and MH Expenditures - All Funds	\$736	\$1,290
General Fund-Federal	\$423	\$700
General Fund-State and Other Sources	\$313	\$590

TOTAL

	January 2021	April 2021
Number of Employed Clients/Non-Clients	34	36
Number Employed 0-91 Days with Firm	0	1
Number Employed 92-365 Days with Firm	2	3
Number Employed 366+ Days with Firm	32	32
Associated Medicaid Clients	44	50
Family Medical/Pregnant Women	1	2
Children's Medical and SCHIP	12	17
New Adult	30	29
Persons with Disabilities	1	2
Other Coverage	0	0
Monthly Medical and MH Expenditures - All Funds	\$15,326	\$17,001
General Fund-Federal	\$13,460	\$14,106
General Fund-State and Other Sources	\$1,866	\$2,895

DATA SOURCES: This report is based on the analysis of Automated Client Eligibility System (ACES) employer name data linked to ProviderOne eligibility data. ACES employer name information does not permit the identification of separately owned franchises operating under the same business name. The employer name information used in this report is self-reported; it is not a required element of the application for public assistance and is not independently verified by DSHS.

690. SHELTON SCHOOL DISTRICT

Clients and non-clients with dependents with Washington Apple Health coverage, by type of coverage

Associated Washington Apple Health (Medicaid) clients and estimated medical and mental health expenditures PREPARED BY: DSHS Research and Data Analysis Division, October 2021

Employed Medicaid clients and their Medicaid-covered dependents

	January 2021	April 2021
Number of Employed Clients	15	17
Number Employed 0-91 Days with Firm	0	3
Number Employed 92-365 Days with Firm	0	1
Number Employed 366+ Days with Firm	15	13
Associated Medicaid Clients	27	36
Family Medical/Pregnant Women	4	6
Children's Medical and SCHIP	10	17
New Adult	12	13
Persons with Disabilities	1	0
Other Coverage	0	0
Monthly Medical and MH Expenditures - All Funds	\$9,046	\$10,852
General Fund-Federal	\$6,820	\$7,914
General Fund-State and Other Sources	\$2,226	\$2,938

Non-client individuals with dependents with Medicaid coverage

	January 2021	April 2021
Number of Employed Non-Clients	20	18
Number Employed 0-91 Days with Firm	0	0
Number Employed 92-365 Days with Firm	1	1
Number Employed 366+ Days with Firm	19	17
Associated Medicaid Clients	23	22
Family Medical/Pregnant Women	0	0
Children's Medical and SCHIP	20	17
New Adult	1	3
Persons with Disabilities	1	1
Other Coverage	1	1
Monthly Medical and MH Expenditures - All Funds	\$5,120	\$5,367
General Fund-Federal	\$2,773	\$3,225
General Fund-State and Other Sources	\$2,347	\$2,142

TOTAL

	January 2021	April 2021
Number of Employed Clients/Non-Clients	35	35
Number Employed 0-91 Days with Firm	0	3
Number Employed 92-365 Days with Firm	1	2
Number Employed 366+ Days with Firm	34	30
Associated Medicaid Clients	50	58
Family Medical/Pregnant Women	4	6
Children's Medical and SCHIP	30	34
New Adult	13	16
Persons with Disabilities	2	1
Other Coverage	1	1
Monthly Medical and MH Expenditures - All Funds	\$14,166	\$16,219
General Fund-Federal	\$9,593	\$11,139
General Fund-State and Other Sources	\$4,573	\$5,080

DATA SOURCES: This report is based on the analysis of Automated Client Eligibility System (ACES) employer name data linked to ProviderOne eligibility data. ACES employer name information does not permit the identification of separately owned franchises operating under the same business name. The employer name information used in this report is self-reported; it is not a required element of the application for public assistance and is not independently verified by DSHS.

690. VA HOSPITAL

Clients and non-clients with dependents with Washington Apple Health coverage, by type of coverage

Associated Washington Apple Health (Medicaid) clients and estimated medical and mental health expenditures PREPARED BY: DSHS Research and Data Analysis Division, October 2021

Employed Medicaid clients and their Medicaid-covered dependents

	January 2021	April 2021
Number of Employed Clients	20	22
Number Employed 0-91 Days with Firm	1	0
Number Employed 92-365 Days with Firm	8	9
Number Employed 366+ Days with Firm	11	13
Associated Medicaid Clients	50	51
Family Medical/Pregnant Women	5	5
Children's Medical and SCHIP	29	28
New Adult	16	18
Persons with Disabilities	0	0
Other Coverage	0	0
Monthly Medical and MH Expenditures - All Funds	\$13,845	\$14,458
General Fund-Federal	\$9,985	\$10,674
General Fund-State and Other Sources	\$3,860	\$3,784

Non-client individuals with dependents with Medicaid coverage

	January 2021	April 2021
Number of Employed Non-Clients	14	14
Number Employed 0-91 Days with Firm	0	0
Number Employed 92-365 Days with Firm	0	0
Number Employed 366+ Days with Firm	14	14
Associated Medicaid Clients	25	25
Family Medical/Pregnant Women	0	0
Children's Medical and SCHIP	25	25
New Adult	0	0
Persons with Disabilities	0	0
Other Coverage	0	0
Monthly Medical and MH Expenditures - All Funds	\$4,613	\$4,613
General Fund-Federal	\$2,416	\$2,416
General Fund-State and Other Sources	\$2,197	\$2,197

TOTAL

	January 2021	April 2021
Number of Employed Clients/Non-Clients	34	36
Number Employed 0-91 Days with Firm	1	0
Number Employed 92-365 Days with Firm	8	9
Number Employed 366+ Days with Firm	25	27
Associated Medicaid Clients	75	76
Family Medical/Pregnant Women	5	5
Children's Medical and SCHIP	54	53
New Adult	16	18
Persons with Disabilities	0	0
Other Coverage	0	0
Monthly Medical and MH Expenditures - All Funds	\$18,458	\$19,071
General Fund-Federal	\$12,401	\$13,091
General Fund-State and Other Sources	\$6,057	\$5,981

DATA SOURCES: This report is based on the analysis of Automated Client Eligibility System (ACES) employer name data linked to ProviderOne eligibility data. ACES employer name information does not permit the identification of separately owned franchises operating under the same business name. The employer name information used in this report is self-reported; it is not a required element of the application for public assistance and is not independently verified by DSHS.

697. ADVANTAGE RESOURCING

Clients and non-clients with dependents with Washington Apple Health coverage, by type of coverage Associated Washington Apple Health (Medicaid) clients and estimated medical and mental health expenditures PREPARED BY: DSHS Research and Data Analysis Division, October 2021

Employed Medicaid clients and their Medicaid-covered dependents

	January 2021	April 2021
Number of Employed Clients	32	30
Number Employed 0-91 Days with Firm	5	2
Number Employed 92-365 Days with Firm	23	20
Number Employed 366+ Days with Firm	4	8
Associated Medicaid Clients	65	60
Family Medical/Pregnant Women	13	12
Children's Medical and SCHIP	32	26
New Adult	20	22
Persons with Disabilities	0	0
Other Coverage	0	0
Monthly Medical and MH Expenditures - All Funds	\$19,363	\$18,631
General Fund-Federal	\$13,510	\$13,526
General Fund-State and Other Sources	\$5,854	\$5,105

Non-client individuals with dependents with Medicaid coverage

	January 2021	April 2021
Number of Employed Non-Clients	4	3
Number Employed 0-91 Days with Firm	0	0
Number Employed 92-365 Days with Firm	4	0
Number Employed 366+ Days with Firm	0	3
Associated Medicaid Clients	4	2
Family Medical/Pregnant Women	0	0
Children's Medical and SCHIP	4	2
New Adult	0	0
Persons with Disabilities	0	0
Other Coverage	0	0
Monthly Medical and MH Expenditures - All Funds	\$739	\$370
General Fund-Federal	\$370	\$185
General Fund-State and Other Sources	\$370	\$185

TOTAL

	January 2021	April 2021
Number of Employed Clients/Non-Clients	36	33
Number Employed 0-91 Days with Firm	5	2
Number Employed 92-365 Days with Firm	27	20
Number Employed 366+ Days with Firm	4	11
Associated Medicaid Clients	69	62
Family Medical/Pregnant Women	13	12
Children's Medical and SCHIP	36	28
New Adult	20	22
Persons with Disabilities	0	0
Other Coverage	0	0
Monthly Medical and MH Expenditures - All Funds	\$20,103	\$19,001
General Fund-Federal	\$13,879	\$13,711
General Fund-State and Other Sources	\$6,223	\$5,289

DATA SOURCES: This report is based on the analysis of Automated Client Eligibility System (ACES) employer name data linked to ProviderOne eligibility data. ACES employer name information does not permit the identification of separately owned franchises operating under the same business name. The employer name information used in this report is self-reported; it is not a required element of the application for public assistance and is not independently verified by DSHS.

697. DOVEX FRUIT COMPANY

Clients and non-clients with dependents with Washington Apple Health coverage, by type of coverage

Associated Washington Apple Health (Medicaid) clients and estimated medical and mental health expenditures PREPARED BY: DSHS Research and Data Analysis Division, October 2021

Employed Medicaid clients and their Medicaid-covered dependents

	January 2021	April 2021
Number of Employed Clients	6	5
Number Employed 0-91 Days with Firm	0	0
Number Employed 92-365 Days with Firm	0	0
Number Employed 366+ Days with Firm	6	5
Associated Medicaid Clients	8	7
Family Medical/Pregnant Women	1	1
Children's Medical and SCHIP	2	2
New Adult	5	4
Persons with Disabilities	0	0
Other Coverage	0	0
Monthly Medical and MH Expenditures - All Funds	\$2,785	\$2,386
General Fund-Federal	\$2,349	\$1,958
General Fund-State and Other Sources	\$435	\$427

Non-client individuals with dependents with Medicaid coverage

	January 2021	April 2021
Number of Employed Non-Clients	29	29
Number Employed 0-91 Days with Firm	0	0
Number Employed 92-365 Days with Firm	1	1
Number Employed 366+ Days with Firm	28	28
Associated Medicaid Clients	56	56
Family Medical/Pregnant Women	0	0
Children's Medical and SCHIP	52	52
New Adult	4	4
Persons with Disabilities	0	0
Other Coverage	0	0
Monthly Medical and MH Expenditures - All Funds	\$11,196	\$11,196
General Fund-Federal	\$6,501	\$6,501
General Fund-State and Other Sources	\$4,695	\$4,695

TOTAL

	January 2021	April 2021
Number of Employed Clients/Non-Clients	35	34
Number Employed 0-91 Days with Firm	0	0
Number Employed 92-365 Days with Firm	1	1
Number Employed 366+ Days with Firm	34	33
Associated Medicaid Clients	64	63
Family Medical/Pregnant Women	1	1
Children's Medical and SCHIP	54	54
New Adult	9	8
Persons with Disabilities	0	0
Other Coverage	0	0
Monthly Medical and MH Expenditures - All Funds	\$13,981	\$13,582
General Fund-Federal	\$8,850	\$8,460
General Fund-State and Other Sources	\$5,131	\$5,123

DATA SOURCES: This report is based on the analysis of Automated Client Eligibility System (ACES) employer name data linked to ProviderOne eligibility data. ACES employer name information does not permit the identification of separately owned franchises operating under the same business name. The employer name information used in this report is self-reported; it is not a required element of the application for public assistance and is not independently verified by DSHS.

697. HOP JACKS

Clients and non-clients with dependents with Washington Apple Health coverage, by type of coverage

Associated Washington Apple Health (Medicaid) clients and estimated medical and mental health expenditures PREPARED BY: DSHS Research and Data Analysis Division, October 2021

Employed Medicaid clients and their Medicaid-covered dependents

	January 2021	April 2021
Number of Employed Clients	19	20
Number Employed 0-91 Days with Firm	0	0
Number Employed 92-365 Days with Firm	0	0
Number Employed 366+ Days with Firm	19	20
Associated Medicaid Clients	36	35
Family Medical/Pregnant Women	4	4
Children's Medical and SCHIP	14	12
New Adult	14	15
Persons with Disabilities	3	3
Other Coverage	1	1
Monthly Medical and MH Expenditures - All Funds	\$11,790	\$11,819
General Fund-Federal	\$8,514	\$8,720
General Fund-State and Other Sources	\$3,276	\$3,099

Non-client individuals with dependents with Medicaid coverage

	January 2021	April 2021
Number of Employed Non-Clients	15	15
Number Employed 0-91 Days with Firm	0	0
Number Employed 92-365 Days with Firm	0	0
Number Employed 366+ Days with Firm	15	15
Associated Medicaid Clients	19	19
Family Medical/Pregnant Women	0	0
Children's Medical and SCHIP	19	19
New Adult	0	0
Persons with Disabilities	0	0
Other Coverage	0	0
Monthly Medical and MH Expenditures - All Funds	\$3,453	\$3,453
General Fund-Federal	\$1,863	\$1,863
General Fund-State and Other Sources	\$1,590	\$1,590

TOTAL

	January 2021	April 2021
Number of Employed Clients/Non-Clients	34	35
Number Employed 0-91 Days with Firm	0	0
Number Employed 92-365 Days with Firm	0	0
Number Employed 366+ Days with Firm	34	35
Associated Medicaid Clients	55	54
Family Medical/Pregnant Women	4	4
Children's Medical and SCHIP	33	31
New Adult	14	15
Persons with Disabilities	3	3
Other Coverage	1	1
Monthly Medical and MH Expenditures - All Funds	\$15,243	\$15,272
General Fund-Federal	\$10,377	\$10,583
General Fund-State and Other Sources	\$4,866	\$4,689

DATA SOURCES: This report is based on the analysis of Automated Client Eligibility System (ACES) employer name data linked to ProviderOne eligibility data. ACES employer name information does not permit the identification of separately owned franchises operating under the same business name. The employer name information used in this report is self-reported; it is not a required element of the application for public assistance and is not independently verified by DSHS.

697. LEARNING CARE GROUP INC

Clients and non-clients with dependents with Washington Apple Health coverage, by type of coverage Associated Washington Apple Health (Medicaid) clients and estimated medical and mental health expenditures PREPARED BY: DSHS Research and Data Analysis Division, October 2021

Employed Medicaid clients and their Medicaid-covered dependents

	January 2021	April 2021
Number of Employed Clients	26	28
Number Employed 0-91 Days with Firm	1	1
Number Employed 92-365 Days with Firm	3	3
Number Employed 366+ Days with Firm	22	24
Associated Medicaid Clients	50	55
Family Medical/Pregnant Women	5	7
Children's Medical and SCHIP	22	25
New Adult	23	23
Persons with Disabilities	0	0
Other Coverage	0	0
Monthly Medical and MH Expenditures - All Funds	\$15,343	\$16,740
General Fund-Federal	\$12,074	\$12,772
General Fund-State and Other Sources	\$3,269	\$3,967

Non-client individuals with dependents with Medicaid coverage

	January 2021	April 2021
Number of Employed Non-Clients	8	7
Number Employed 0-91 Days with Firm	0	0
Number Employed 92-365 Days with Firm	0	0
Number Employed 366+ Days with Firm	8	7
Associated Medicaid Clients	11	10
Family Medical/Pregnant Women	0	0
Children's Medical and SCHIP	10	9
New Adult	1	1
Persons with Disabilities	0	0
Other Coverage	0	0
Monthly Medical and MH Expenditures - All Funds	\$2,234	\$2,049
General Fund-Federal	\$1,501	\$1,408
General Fund-State and Other Sources	\$733	\$641

TOTAL

	January 2021	April 2021
Number of Employed Clients/Non-Clients	34	35
Number Employed 0-91 Days with Firm	1	1
Number Employed 92-365 Days with Firm	3	3
Number Employed 366+ Days with Firm	30	31
Associated Medicaid Clients	61	65
Family Medical/Pregnant Women	5	7
Children's Medical and SCHIP	32	34
New Adult	24	24
Persons with Disabilities	0	0
Other Coverage	0	0
Monthly Medical and MH Expenditures - All Funds	\$17,577	\$18,789
General Fund-Federal	\$13,574	\$14,180
General Fund-State and Other Sources	\$4,003	\$4,609

DATA SOURCES: This report is based on the analysis of Automated Client Eligibility System (ACES) employer name data linked to ProviderOne eligibility data. ACES employer name information does not permit the identification of separately owned franchises operating under the same business name. The employer name information used in this report is self-reported; it is not a required element of the application for public assistance and is not independently verified by DSHS.

697. PIER 1 IMPORTS

Clients and non-clients with dependents with Washington Apple Health coverage, by type of coverage

Associated Washington Apple Health (Medicaid) clients and estimated medical and mental health expenditures PREPARED BY: DSHS Research and Data Analysis Division, October 2021

Employed Medicaid clients and their Medicaid-covered dependents

	January 2021	April 2021
Number of Employed Clients	26	26
Number Employed 0-91 Days with Firm	0	0
Number Employed 92-365 Days with Firm	3	3
Number Employed 366+ Days with Firm	23	23
Associated Medicaid Clients	51	52
Family Medical/Pregnant Women	5	5
Children's Medical and SCHIP	27	28
New Adult	19	19
Persons with Disabilities	0	0
Other Coverage	0	0
Monthly Medical and MH Expenditures - All Funds	\$14,672	\$14,857
General Fund-Federal	\$10,973	\$11,065
General Fund-State and Other Sources	\$3,699	\$3,792

Non-client individuals with dependents with Medicaid coverage

	January 2021	April 2021
Number of Employed Non-Clients	9	8
Number Employed 0-91 Days with Firm	0	0
Number Employed 92-365 Days with Firm	0	0
Number Employed 366+ Days with Firm	9	8
Associated Medicaid Clients	17	16
Family Medical/Pregnant Women	0	0
Children's Medical and SCHIP	17	16
New Adult	0	0
Persons with Disabilities	0	0
Other Coverage	0	0
Monthly Medical and MH Expenditures - All Funds	\$3,125	\$2,940
General Fund-Federal	\$1,810	\$1,717
General Fund-State and Other Sources	\$1,316	\$1,223

TOTAL

	January 2021	April 2021
Number of Employed Clients/Non-Clients	35	34
Number Employed 0-91 Days with Firm	0	0
Number Employed 92-365 Days with Firm	3	3
Number Employed 366+ Days with Firm	32	31
Associated Medicaid Clients	68	68
Family Medical/Pregnant Women	5	5
Children's Medical and SCHIP	44	44
New Adult	19	19
Persons with Disabilities	0	0
Other Coverage	0	0
Monthly Medical and MH Expenditures - All Funds	\$17,797	\$17,797
General Fund-Federal	\$12,782	\$12,782
General Fund-State and Other Sources	\$5,015	\$5,015

DATA SOURCES: This report is based on the analysis of Automated Client Eligibility System (ACES) employer name data linked to ProviderOne eligibility data. ACES employer name information does not permit the identification of separately owned franchises operating under the same business name. The employer name information used in this report is self-reported; it is not a required element of the application for public assistance and is not independently verified by DSHS.

697. QUEST DIAGNOSTICS

Clients and non-clients with dependents with Washington Apple Health coverage, by type of coverage

Associated Washington Apple Health (Medicaid) clients and estimated medical and mental health expenditures PREPARED BY: DSHS Research and Data Analysis Division, October 2021

Employed Medicaid clients and their Medicaid-covered dependents

	January 2021	April 2021
Number of Employed Clients	20	21
Number Employed 0-91 Days with Firm	1	1
Number Employed 92-365 Days with Firm	3	5
Number Employed 366+ Days with Firm	16	15
Associated Medicaid Clients	47	46
Family Medical/Pregnant Women	5	4
Children's Medical and SCHIP	27	24
New Adult	15	18
Persons with Disabilities	0	0
Other Coverage	0	0
Monthly Medical and MH Expenditures - All Funds	\$13,077	\$13,298
General Fund-Federal	\$9,410	\$10,094
General Fund-State and Other Sources	\$3,667	\$3,204

Non-client individuals with dependents with Medicaid coverage

	January 2021	April 2021
Number of Employed Non-Clients	14	14
Number Employed 0-91 Days with Firm	1	1
Number Employed 92-365 Days with Firm	2	2
Number Employed 366+ Days with Firm	11	11
Associated Medicaid Clients	30	31
Family Medical/Pregnant Women	0	0
Children's Medical and SCHIP	29	30
New Adult	1	1
Persons with Disabilities	0	0
Other Coverage	0	0
Monthly Medical and MH Expenditures - All Funds	\$5,755	\$5,940
General Fund-Federal	\$3,124	\$3,216
General Fund-State and Other Sources	\$2,631	\$2,724

TOTAL

	January 2021	April 2021
Number of Employed Clients/Non-Clients	34	35
Number Employed 0-91 Days with Firm	2	2
Number Employed 92-365 Days with Firm	5	7
Number Employed 366+ Days with Firm	27	26
Associated Medicaid Clients	77	77
Family Medical/Pregnant Women	5	4
Children's Medical and SCHIP	56	54
New Adult	16	19
Persons with Disabilities	0	0
Other Coverage	0	0
Monthly Medical and MH Expenditures - All Funds	\$18,832	\$19,237
General Fund-Federal	\$12,533	\$13,310
General Fund-State and Other Sources	\$6,299	\$5,927

DATA SOURCES: This report is based on the analysis of Automated Client Eligibility System (ACES) employer name data linked to ProviderOne eligibility data. ACES employer name information does not permit the identification of separately owned franchises operating under the same business name. The employer name information used in this report is self-reported; it is not a required element of the application for public assistance and is not independently verified by DSHS.

697. SPOKANE PRODUCE

Clients and non-clients with dependents with Washington Apple Health coverage, by type of coverage

Associated Washington Apple Health (Medicaid) clients and estimated medical and mental health expenditures PREPARED BY: DSHS Research and Data Analysis Division, October 2021

Employed Medicaid clients and their Medicaid-covered dependents

	January 2021	April 2021
Number of Employed Clients	12	13
Number Employed 0-91 Days with Firm	0	0
Number Employed 92-365 Days with Firm	2	4
Number Employed 366+ Days with Firm	10	9
Associated Medicaid Clients	37	35
Family Medical/Pregnant Women	3	2
Children's Medical and SCHIP	21	17
New Adult	13	16
Persons with Disabilities	0	0
Other Coverage	0	0
Monthly Medical and MH Expenditures - All Funds	\$10,328	\$10,364
General Fund-Federal	\$7,652	\$8,245
General Fund-State and Other Sources	\$2,676	\$2,120

Non-client individuals with dependents with Medicaid coverage

	January 2021	April 2021
Number of Employed Non-Clients	22	22
Number Employed 0-91 Days with Firm	0	0
Number Employed 92-365 Days with Firm	0	1
Number Employed 366+ Days with Firm	22	21
Associated Medicaid Clients	50	51
Family Medical/Pregnant Women	0	0
Children's Medical and SCHIP	48	49
New Adult	2	2
Persons with Disabilities	0	0
Other Coverage	0	0
Monthly Medical and MH Expenditures - All Funds	\$9,652	\$9,833
General Fund-Federal	\$5,456	\$5,601
General Fund-State and Other Sources	\$4,196	\$4,232

TOTAL

	January 2021	April 2021
Number of Employed Clients/Non-Clients	34	35
Number Employed 0-91 Days with Firm	0	0
Number Employed 92-365 Days with Firm	2	5
Number Employed 366+ Days with Firm	32	30
Associated Medicaid Clients	87	86
Family Medical/Pregnant Women	3	2
Children's Medical and SCHIP	69	66
New Adult	15	18
Persons with Disabilities	0	0
Other Coverage	0	0
Monthly Medical and MH Expenditures - All Funds	\$19,981	\$20,198
General Fund-Federal	\$13,108	\$13,846
General Fund-State and Other Sources	\$6,872	\$6,352

DATA SOURCES: This report is based on the analysis of Automated Client Eligibility System (ACES) employer name data linked to ProviderOne eligibility data. ACES employer name information does not permit the identification of separately owned franchises operating under the same business name. The employer name information used in this report is self-reported; it is not a required element of the application for public assistance and is not independently verified by DSHS.

697. SUNRISE DENTAL

Clients and non-clients with dependents with Washington Apple Health coverage, by type of coverage

Associated Washington Apple Health (Medicaid) clients and estimated medical and mental health expenditures PREPARED BY: DSHS Research and Data Analysis Division, October 2021

Employed Medicaid clients and their Medicaid-covered dependents

	January 2021	April 2021
Number of Employed Clients	17	18
Number Employed 0-91 Days with Firm	1	1
Number Employed 92-365 Days with Firm	3	5
Number Employed 366+ Days with Firm	13	12
Associated Medicaid Clients	38	42
Family Medical/Pregnant Women	9	9
Children's Medical and SCHIP	20	23
New Adult	9	10
Persons with Disabilities	0	0
Other Coverage	0	0
Monthly Medical and MH Expenditures - All Funds	\$11,075	\$12,028
General Fund-Federal	\$7,260	\$7,928
General Fund-State and Other Sources	\$3,815	\$4,100

Non-client individuals with dependents with Medicaid coverage

	January 2021	April 2021
Number of Employed Non-Clients	18	16
Number Employed 0-91 Days with Firm	0	0
Number Employed 92-365 Days with Firm	0	0
Number Employed 366+ Days with Firm	18	16
Associated Medicaid Clients	27	25
Family Medical/Pregnant Women	0	0
Children's Medical and SCHIP	27	25
New Adult	0	0
Persons with Disabilities	0	0
Other Coverage	0	0
Monthly Medical and MH Expenditures - All Funds	\$4,981	\$4,611
General Fund-Federal	\$2,628	\$2,443
General Fund-State and Other Sources	\$2,353	\$2,168

TOTAL

	January 2021	April 2021
Number of Employed Clients/Non-Clients	35	34
Number Employed 0-91 Days with Firm	1	1
Number Employed 92-365 Days with Firm	3	5
Number Employed 366+ Days with Firm	31	28
Associated Medicaid Clients	65	67
Family Medical/Pregnant Women	9	9
Children's Medical and SCHIP	47	48
New Adult	9	10
Persons with Disabilities	0	0
Other Coverage	0	0
Monthly Medical and MH Expenditures - All Funds	\$16,056	\$16,639
General Fund-Federal	\$9,888	\$10,371
General Fund-State and Other Sources	\$6,168	\$6,268

DATA SOURCES: This report is based on the analysis of Automated Client Eligibility System (ACES) employer name data linked to ProviderOne eligibility data. ACES employer name information does not permit the identification of separately owned franchises operating under the same business name. The employer name information used in this report is self-reported; it is not a required element of the application for public assistance and is not independently verified by DSHS.

705. LIVING CARE RETIREMENT COMMUNITY

Clients and non-clients with dependents with Washington Apple Health coverage, by type of coverage Associated Washington Apple Health (Medicaid) clients and estimated medical and mental health expenditures PREPARED BY: DSHS Research and Data Analysis Division, October 2021

Employed Medicaid clients and their Medicaid-covered dependents

	January 2021	April 2021
Number of Employed Clients	18	20
Number Employed 0-91 Days with Firm	0	2
Number Employed 92-365 Days with Firm	4	4
Number Employed 366+ Days with Firm	14	14
Associated Medicaid Clients	47	54
Family Medical/Pregnant Women	4	5
Children's Medical and SCHIP	30	34
New Adult	13	15
Persons with Disabilities	0	0
Other Coverage	0	0
Monthly Medical and MH Expenditures - All Funds	\$12,413	\$14,371
General Fund-Federal	\$8,695	\$10,056
General Fund-State and Other Sources	\$3,718	\$4,314

Non-client individuals with dependents with Medicaid coverage

	January 2021	April 2021
Number of Employed Non-Clients	15	15
Number Employed 0-91 Days with Firm	0	0
Number Employed 92-365 Days with Firm	0	0
Number Employed 366+ Days with Firm	15	15
Associated Medicaid Clients	16	15
Family Medical/Pregnant Women	0	0
Children's Medical and SCHIP	14	13
New Adult	2	2
Persons with Disabilities	0	0
Other Coverage	0	0
Monthly Medical and MH Expenditures - All Funds	\$3,379	\$3,198
General Fund-Federal	\$2,155	\$2,009
General Fund-State and Other Sources	\$1,225	\$1,189

TOTAL

	January 2021	April 2021
Number of Employed Clients/Non-Clients	33	35
Number Employed 0-91 Days with Firm	0	2
Number Employed 92-365 Days with Firm	4	4
Number Employed 366+ Days with Firm	29	29
Associated Medicaid Clients	63	69
Family Medical/Pregnant Women	4	5
Children's Medical and SCHIP	44	47
New Adult	15	17
Persons with Disabilities	0	0
Other Coverage	0	0
Monthly Medical and MH Expenditures - All Funds	\$15,792	\$17,569
General Fund-Federal	\$10,850	\$12,066
General Fund-State and Other Sources	\$4,943	\$5,503

DATA SOURCES: This report is based on the analysis of Automated Client Eligibility System (ACES) employer name data linked to ProviderOne eligibility data. ACES employer name information does not permit the identification of separately owned franchises operating under the same business name. The employer name information used in this report is self-reported; it is not a required element of the application for public assistance and is not independently verified by DSHS.

705. SEATTLE CENTRAL COLLEGE

Clients and non-clients with dependents with Washington Apple Health coverage, by type of coverage

Associated Washington Apple Health (Medicaid) clients and estimated medical and mental health expenditures PREPARED BY: DSHS Research and Data Analysis Division, October 2021

Employed Medicaid clients and their Medicaid-covered dependents

	January 2021	April 2021
Number of Employed Clients	31	31
Number Employed 0-91 Days with Firm	1	1
Number Employed 92-365 Days with Firm	2	3
Number Employed 366+ Days with Firm	28	27
Associated Medicaid Clients	49	49
Family Medical/Pregnant Women	2	2
Children's Medical and SCHIP	16	16
New Adult	30	30
Persons with Disabilities	1	1
Other Coverage	0	0
Monthly Medical and MH Expenditures - All Funds	\$16,490	\$16,490
General Fund-Federal	\$13,987	\$13,987
General Fund-State and Other Sources	\$2,503	\$2,503

Non-client individuals with dependents with Medicaid coverage

	January 2021	April 2021
Number of Employed Non-Clients	3	3
Number Employed 0-91 Days with Firm	0	0
Number Employed 92-365 Days with Firm	0	0
Number Employed 366+ Days with Firm	3	3
Associated Medicaid Clients	5	5
Family Medical/Pregnant Women	0	0
Children's Medical and SCHIP	5	5
New Adult	0	0
Persons with Disabilities	0	0
Other Coverage	0	0
Monthly Medical and MH Expenditures - All Funds	\$834	\$834
General Fund-Federal	\$305	\$305
General Fund-State and Other Sources	\$529	\$529

TOTAL

	January 2021	April 2021
Number of Employed Clients/Non-Clients	34	34
Number Employed 0-91 Days with Firm	1	1
Number Employed 92-365 Days with Firm	2	3
Number Employed 366+ Days with Firm	31	30
Associated Medicaid Clients	54	54
Family Medical/Pregnant Women	2	2
Children's Medical and SCHIP	21	21
New Adult	30	30
Persons with Disabilities	1	1
Other Coverage	0	0
Monthly Medical and MH Expenditures - All Funds	\$17,324	\$17,324
General Fund-Federal	\$14,292	\$14,292
General Fund-State and Other Sources	\$3,032	\$3,032

DATA SOURCES: This report is based on the analysis of Automated Client Eligibility System (ACES) employer name data linked to ProviderOne eligibility data. ACES employer name information does not permit the identification of separately owned franchises operating under the same business name. The employer name information used in this report is self-reported; it is not a required element of the application for public assistance and is not independently verified by DSHS.

705. SUNOPTA

Clients and non-clients with dependents with Washington Apple Health coverage, by type of coverage

Associated Washington Apple Health (Medicaid) clients and estimated medical and mental health expenditures PREPARED BY: DSHS Research and Data Analysis Division, October 2021

Employed Medicaid clients and their Medicaid-covered dependents

	January 2021	April 2021
Number of Employed Clients	22	20
Number Employed 0-91 Days with Firm	1	2
Number Employed 92-365 Days with Firm	4	3
Number Employed 366+ Days with Firm	17	15
Associated Medicaid Clients	45	34
Family Medical/Pregnant Women	1	0
Children's Medical and SCHIP	18	11
New Adult	25	23
Persons with Disabilities	1	0
Other Coverage	0	0
Monthly Medical and MH Expenditures - All Funds	\$14,132	\$11,205
General Fund-Federal	\$11,795	\$10,005
General Fund-State and Other Sources	\$2,337	\$1,200

Non-client individuals with dependents with Medicaid coverage

	January 2021	April 2021
Number of Employed Non-Clients	13	13
Number Employed 0-91 Days with Firm	0	0
Number Employed 92-365 Days with Firm	2	2
Number Employed 366+ Days with Firm	11	11
Associated Medicaid Clients	17	17
Family Medical/Pregnant Women	0	0
Children's Medical and SCHIP	14	14
New Adult	2	2
Persons with Disabilities	1	1
Other Coverage	0	0
Monthly Medical and MH Expenditures - All Funds	\$4,061	\$4,061
General Fund-Federal	\$2,467	\$2,467
General Fund-State and Other Sources	\$1,594	\$1,594

TOTAL

	January 2021	April 2021
Number of Employed Clients/Non-Clients	35	33
Number Employed 0-91 Days with Firm	1	2
Number Employed 92-365 Days with Firm	6	5
Number Employed 366+ Days with Firm	28	26
Associated Medicaid Clients	62	51
Family Medical/Pregnant Women	1	0
Children's Medical and SCHIP	32	25
New Adult	27	25
Persons with Disabilities	2	1
Other Coverage	0	0
Monthly Medical and MH Expenditures - All Funds	\$18,192	\$15,265
General Fund-Federal	\$14,262	\$12,472
General Fund-State and Other Sources	\$3,930	\$2,793

DATA SOURCES: This report is based on the analysis of Automated Client Eligibility System (ACES) employer name data linked to ProviderOne eligibility data. ACES employer name information does not permit the identification of separately owned franchises operating under the same business name. The employer name information used in this report is self-reported; it is not a required element of the application for public assistance and is not independently verified by DSHS.

705. WESTPORT SHIPYARD

Clients and non-clients with dependents with Washington Apple Health coverage, by type of coverage

Associated Washington Apple Health (Medicaid) clients and estimated medical and mental health expenditures PREPARED BY: DSHS Research and Data Analysis Division, October 2021

Employed Medicaid clients and their Medicaid-covered dependents

	January 2021	April 2021
Number of Employed Clients	14	10
Number Employed 0-91 Days with Firm	0	0
Number Employed 92-365 Days with Firm	0	0
Number Employed 366+ Days with Firm	14	10
Associated Medicaid Clients	34	23
Family Medical/Pregnant Women	1	1
Children's Medical and SCHIP	13	9
New Adult	20	13
Persons with Disabilities	0	0
Other Coverage	0	0
Monthly Medical and MH Expenditures - All Funds	\$10,799	\$7,268
General Fund-Federal	\$9,228	\$6,122
General Fund-State and Other Sources	\$1,571	\$1,146

Non-client individuals with dependents with Medicaid coverage

	January 2021	April 2021
Number of Employed Non-Clients	21	23
Number Employed 0-91 Days with Firm	0	0
Number Employed 92-365 Days with Firm	0	0
Number Employed 366+ Days with Firm	21	23
Associated Medicaid Clients	39	41
Family Medical/Pregnant Women	0	1
Children's Medical and SCHIP	38	39
New Adult	1	1
Persons with Disabilities	0	0
Other Coverage	0	0
Monthly Medical and MH Expenditures - All Funds	\$7,383	\$7,985
General Fund-Federal	\$4,459	\$4,815
General Fund-State and Other Sources	\$2,924	\$3,170

TOTAL

	January 2021	April 2021
Number of Employed Clients/Non-Clients	35	33
Number Employed 0-91 Days with Firm	0	0
Number Employed 92-365 Days with Firm	0	0
Number Employed 366+ Days with Firm	35	33
Associated Medicaid Clients	73	64
Family Medical/Pregnant Women	1	2
Children's Medical and SCHIP	51	48
New Adult	21	14
Persons with Disabilities	0	0
Other Coverage	0	0
Monthly Medical and MH Expenditures - All Funds	\$18,182	\$15,254
General Fund-Federal	\$13,687	\$10,938
General Fund-State and Other Sources	\$4,495	\$4,316

DATA SOURCES: This report is based on the analysis of Automated Client Eligibility System (ACES) employer name data linked to ProviderOne eligibility data. ACES employer name information does not permit the identification of separately owned franchises operating under the same business name. The employer name information used in this report is self-reported; it is not a required element of the application for public assistance and is not independently verified by DSHS.

709. ANDERSON HAY & GRAIN CO

Clients and non-clients with dependents with Washington Apple Health coverage, by type of coverage

Associated Washington Apple Health (Medicaid) clients and estimated medical and mental health expenditures PREPARED BY: DSHS Research and Data Analysis Division, October 2021

Employed Medicaid clients and their Medicaid-covered dependents

	January 2021	April 2021
Number of Employed Clients	6	8
Number Employed 0-91 Days with Firm	0	1
Number Employed 92-365 Days with Firm	0	0
Number Employed 366+ Days with Firm	6	7
Associated Medicaid Clients	10	14
Family Medical/Pregnant Women	1	2
Children's Medical and SCHIP	3	5
New Adult	6	7
Persons with Disabilities	0	0
Other Coverage	0	0
Monthly Medical and MH Expenditures - All Funds	\$3,368	\$4,558
General Fund-Federal	\$2,832	\$3,619
General Fund-State and Other Sources	\$536	\$939

Non-client individuals with dependents with Medicaid coverage

	January 2021	April 2021
Number of Employed Non-Clients	26	27
Number Employed 0-91 Days with Firm	0	0
Number Employed 92-365 Days with Firm	1	1
Number Employed 366+ Days with Firm	25	26
Associated Medicaid Clients	59	62
Family Medical/Pregnant Women	1	1
Children's Medical and SCHIP	56	58
New Adult	2	3
Persons with Disabilities	0	0
Other Coverage	0	0
Monthly Medical and MH Expenditures - All Funds	\$11,427	\$12,190
General Fund-Federal	\$6,011	\$6,666
General Fund-State and Other Sources	\$5,416	\$5,524

TOTAL

	January 2021	April 2021
Number of Employed Clients/Non-Clients	32	35
Number Employed 0-91 Days with Firm	0	1
Number Employed 92-365 Days with Firm	1	1
Number Employed 366+ Days with Firm	31	33
Associated Medicaid Clients	69	76
Family Medical/Pregnant Women	2	3
Children's Medical and SCHIP	59	63
New Adult	8	10
Persons with Disabilities	0	0
Other Coverage	0	0
Monthly Medical and MH Expenditures - All Funds	\$14,796	\$16,748
General Fund-Federal	\$8,844	\$10,285
General Fund-State and Other Sources	\$5,952	\$6,463

DATA SOURCES: This report is based on the analysis of Automated Client Eligibility System (ACES) employer name data linked to ProviderOne eligibility data. ACES employer name information does not permit the identification of separately owned franchises operating under the same business name. The employer name information used in this report is self-reported; it is not a required element of the application for public assistance and is not independently verified by DSHS.

709. GONZAGA UNIVERSITY

Clients and non-clients with dependents with Washington Apple Health coverage, by type of coverage

Associated Washington Apple Health (Medicaid) clients and estimated medical and mental health expenditures PREPARED BY: DSHS Research and Data Analysis Division, October 2021

Employed Medicaid clients and their Medicaid-covered dependents

	January 2021	April 2021
Number of Employed Clients	13	14
Number Employed 0-91 Days with Firm	1	1
Number Employed 92-365 Days with Firm	2	2
Number Employed 366+ Days with Firm	10	11
Associated Medicaid Clients	28	29
Family Medical/Pregnant Women	2	2
Children's Medical and SCHIP	11	11
New Adult	15	16
Persons with Disabilities	0	0
Other Coverage	0	0
Monthly Medical and MH Expenditures - All Funds	\$8,857	\$9,255
General Fund-Federal	\$7,299	\$7,690
General Fund-State and Other Sources	\$1,557	\$1,565

Non-client individuals with dependents with Medicaid coverage

	January 2021	April 2021
Number of Employed Non-Clients	20	20
Number Employed 0-91 Days with Firm	0	0
Number Employed 92-365 Days with Firm	1	1
Number Employed 366+ Days with Firm	19	19
Associated Medicaid Clients	46	47
Family Medical/Pregnant Women	1	1
Children's Medical and SCHIP	43	43
New Adult	2	3
Persons with Disabilities	0	0
Other Coverage	0	0
Monthly Medical and MH Expenditures - All Funds	\$9,138	\$9,541
General Fund-Federal	\$5,364	\$5,701
General Fund-State and Other Sources	\$3,775	\$3,839

TOTAL

	January 2021	April 2021
Number of Employed Clients/Non-Clients	33	34
Number Employed 0-91 Days with Firm	1	1
Number Employed 92-365 Days with Firm	3	3
Number Employed 366+ Days with Firm	29	30
Associated Medicaid Clients	74	76
Family Medical/Pregnant Women	3	3
Children's Medical and SCHIP	54	54
New Adult	17	19
Persons with Disabilities	0	0
Other Coverage	0	0
Monthly Medical and MH Expenditures - All Funds	\$17,995	\$18,796
General Fund-Federal	\$12,663	\$13,391
General Fund-State and Other Sources	\$5,332	\$5,404

DATA SOURCES: This report is based on the analysis of Automated Client Eligibility System (ACES) employer name data linked to ProviderOne eligibility data. ACES employer name information does not permit the identification of separately owned franchises operating under the same business name. The employer name information used in this report is self-reported; it is not a required element of the application for public assistance and is not independently verified by DSHS.

709. KITSAP TENANT SUPPORT

Clients and non-clients with dependents with Washington Apple Health coverage, by type of coverage Associated Washington Apple Health (Medicaid) clients and estimated medical and mental health expenditures PREPARED BY: DSHS Research and Data Analysis Division, October 2021

Employed Medicaid clients and their Medicaid-covered dependents

	January 2021	April 2021
Number of Employed Clients	18	22
Number Employed 0-91 Days with Firm	0	1
Number Employed 92-365 Days with Firm	1	1
Number Employed 366+ Days with Firm	17	20
Associated Medicaid Clients	48	50
Family Medical/Pregnant Women	5	4
Children's Medical and SCHIP	25	24
New Adult	16	20
Persons with Disabilities	2	2
Other Coverage	0	0
Monthly Medical and MH Expenditures - All Funds	\$14,562	\$15,736
General Fund-Federal	\$10,344	\$11,696
General Fund-State and Other Sources	\$4,219	\$4,040

Non-client individuals with dependents with Medicaid coverage

	January 2021	April 2021
Number of Employed Non-Clients	14	13
Number Employed 0-91 Days with Firm	0	0
Number Employed 92-365 Days with Firm	0	0
Number Employed 366+ Days with Firm	14	13
Associated Medicaid Clients	16	18
Family Medical/Pregnant Women	0	0
Children's Medical and SCHIP	16	18
New Adult	0	0
Persons with Disabilities	0	0
Other Coverage	0	0
Monthly Medical and MH Expenditures - All Funds	\$2,953	\$3,323
General Fund-Federal	\$1,532	\$1,716
General Fund-State and Other Sources	\$1,422	\$1,607

TOTAL

	January 2021	April 2021
Number of Employed Clients/Non-Clients	32	35
Number Employed 0-91 Days with Firm	0	1
Number Employed 92-365 Days with Firm	1	1
Number Employed 366+ Days with Firm	31	33
Associated Medicaid Clients	64	68
Family Medical/Pregnant Women	5	4
Children's Medical and SCHIP	41	42
New Adult	16	20
Persons with Disabilities	2	2
Other Coverage	0	0
Monthly Medical and MH Expenditures - All Funds	\$17,516	\$19,059
General Fund-Federal	\$11,875	\$13,413
General Fund-State and Other Sources	\$5,641	\$5,647

DATA SOURCES: This report is based on the analysis of Automated Client Eligibility System (ACES) employer name data linked to ProviderOne eligibility data. ACES employer name information does not permit the identification of separately owned franchises operating under the same business name. The employer name information used in this report is self-reported; it is not a required element of the application for public assistance and is not independently verified by DSHS.



709. NORTHWEST HOSPITAL

Clients and non-clients with dependents with Washington Apple Health coverage, by type of coverage

Associated Washington Apple Health (Medicaid) clients and estimated medical and mental health expenditures PREPARED BY: DSHS Research and Data Analysis Division, October 2021

Employed Medicaid clients and their Medicaid-covered dependents

	January 2021	April 2021
Number of Employed Clients	21	19
Number Employed 0-91 Days with Firm	0	0
Number Employed 92-365 Days with Firm	0	0
Number Employed 366+ Days with Firm	21	19
Associated Medicaid Clients	43	38
Family Medical/Pregnant Women	3	3
Children's Medical and SCHIP	22	19
New Adult	18	16
Persons with Disabilities	0	0
Other Coverage	0	0
Monthly Medical and MH Expenditures - All Funds	\$12,507	\$11,155
General Fund-Federal	\$9,699	\$8,640
General Fund-State and Other Sources	\$2,808	\$2,515

Non-client individuals with dependents with Medicaid coverage

	January 2021	April 2021
Number of Employed Non-Clients	14	13
Number Employed 0-91 Days with Firm	0	0
Number Employed 92-365 Days with Firm	0	0
Number Employed 366+ Days with Firm	14	13
Associated Medicaid Clients	19	21
Family Medical/Pregnant Women	0	0
Children's Medical and SCHIP	18	19
New Adult	1	2
Persons with Disabilities	0	0
Other Coverage	0	0
Monthly Medical and MH Expenditures - All Funds	\$3,713	\$4,300
General Fund-Federal	\$2,240	\$2,670
General Fund-State and Other Sources	\$1,473	\$1,630

TOTAL

	January 2021	April 2021
Number of Employed Clients/Non-Clients	35	32
Number Employed 0-91 Days with Firm	0	0
Number Employed 92-365 Days with Firm	0	0
Number Employed 366+ Days with Firm	35	32
Associated Medicaid Clients	62	59
Family Medical/Pregnant Women	3	3
Children's Medical and SCHIP	40	38
New Adult	19	18
Persons with Disabilities	0	0
Other Coverage	0	0
Monthly Medical and MH Expenditures - All Funds	\$16,220	\$15,455
General Fund-Federal	\$11,939	\$11,310
General Fund-State and Other Sources	\$4,281	\$4,145

DATA SOURCES: This report is based on the analysis of Automated Client Eligibility System (ACES) employer name data linked to ProviderOne eligibility data. ACES employer name information does not permit the identification of separately owned franchises operating under the same business name. The employer name information used in this report is self-reported; it is not a required element of the application for public assistance and is not independently verified by DSHS.

709. SUMMIT DRYWALL INC

Clients and non-clients with dependents with Washington Apple Health coverage, by type of coverage

Associated Washington Apple Health (Medicaid) clients and estimated medical and mental health expenditures PREPARED BY: DSHS Research and Data Analysis Division, October 2021

Employed Medicaid clients and their Medicaid-covered dependents

	January 2021	April 2021
Number of Employed Clients	0	0
Number Employed 0-91 Days with Firm	0	0
Number Employed 92-365 Days with Firm	0	0
Number Employed 366+ Days with Firm	0	0
Associated Medicaid Clients	0	0
Family Medical/Pregnant Women	0	0
Children's Medical and SCHIP	0	0
New Adult	0	0
Persons with Disabilities	0	0
Other Coverage	0	0
Monthly Medical and MH Expenditures - All Funds	\$0	\$0
General Fund-Federal	\$0	\$0
General Fund-State and Other Sources	\$0	\$0

Non-client individuals with dependents with Medicaid coverage

	January 2021	April 2021
Number of Employed Non-Clients	34	33
Number Employed 0-91 Days with Firm	0	0
Number Employed 92-365 Days with Firm	1	0
Number Employed 366+ Days with Firm	33	33
Associated Medicaid Clients	72	70
Family Medical/Pregnant Women	0	0
Children's Medical and SCHIP	70	68
New Adult	1	2
Persons with Disabilities	1	0
Other Coverage	0	0
Monthly Medical and MH Expenditures - All Funds	\$13,928	\$13,229
General Fund-Federal	\$7,730	\$7,572
General Fund-State and Other Sources	\$6,198	\$5,657

TOTAL

	January 2021	April 2021
Number of Employed Clients/Non-Clients	34	33
Number Employed 0-91 Days with Firm	0	0
Number Employed 92-365 Days with Firm	1	0
Number Employed 366+ Days with Firm	33	33
Associated Medicaid Clients	72	70
Family Medical/Pregnant Women	0	0
Children's Medical and SCHIP	70	68
New Adult	1	2
Persons with Disabilities	1	0
Other Coverage	0	0
Monthly Medical and MH Expenditures - All Funds	\$13,928	\$13,229
General Fund-Federal	\$7,730	\$7,572
General Fund-State and Other Sources	\$6,198	\$5,657

DATA SOURCES: This report is based on the analysis of Automated Client Eligibility System (ACES) employer name data linked to ProviderOne eligibility data. ACES employer name information does not permit the identification of separately owned franchises operating under the same business name. The employer name information used in this report is self-reported; it is not a required element of the application for public assistance and is not independently verified by DSHS.

714. DEPT OF TRANSPORTATION

Clients and non-clients with dependents with Washington Apple Health coverage, by type of coverage

Associated Washington Apple Health (Medicaid) clients and estimated medical and mental health expenditures PREPARED BY: DSHS Research and Data Analysis Division, October 2021

Employed Medicaid clients and their Medicaid-covered dependents

	January 2021	April 2021
Number of Employed Clients	18	16
Number Employed 0-91 Days with Firm	0	0
Number Employed 92-365 Days with Firm	0	0
Number Employed 366+ Days with Firm	18	16
Associated Medicaid Clients	64	52
Family Medical/Pregnant Women	7	7
Children's Medical and SCHIP	32	24
New Adult	24	20
Persons with Disabilities	1	1
Other Coverage	0	0
Monthly Medical and MH Expenditures - All Funds	\$18,609	\$15,535
General Fund-Federal	\$13,898	\$11,596
General Fund-State and Other Sources	\$4,711	\$3,939

Non-client individuals with dependents with Medicaid coverage

	January 2021	April 2021
Number of Employed Non-Clients	16	16
Number Employed 0-91 Days with Firm	0	0
Number Employed 92-365 Days with Firm	0	0
Number Employed 366+ Days with Firm	16	16
Associated Medicaid Clients	41	41
Family Medical/Pregnant Women	0	0
Children's Medical and SCHIP	40	40
New Adult	0	0
Persons with Disabilities	1	1
Other Coverage	0	0
Monthly Medical and MH Expenditures - All Funds	\$8,102	\$8,102
General Fund-Federal	\$4,326	\$4,326
General Fund-State and Other Sources	\$3,777	\$3,777

TOTAL

	January 2021	April 2021
Number of Employed Clients/Non-Clients	34	32
Number Employed 0-91 Days with Firm	0	0
Number Employed 92-365 Days with Firm	0	0
Number Employed 366+ Days with Firm	34	32
Associated Medicaid Clients	105	93
Family Medical/Pregnant Women	7	7
Children's Medical and SCHIP	72	64
New Adult	24	20
Persons with Disabilities	2	2
Other Coverage	0	0
Monthly Medical and MH Expenditures - All Funds	\$26,711	\$23,638
General Fund-Federal	\$18,224	\$15,921
General Fund-State and Other Sources	\$8,487	\$7,716

DATA SOURCES: This report is based on the analysis of Automated Client Eligibility System (ACES) employer name data linked to ProviderOne eligibility data. ACES employer name information does not permit the identification of separately owned franchises operating under the same business name. The employer name information used in this report is self-reported; it is not a required element of the application for public assistance and is not independently verified by DSHS.

714. MAID BRIGADE

Clients and non-clients with dependents with Washington Apple Health coverage, by type of coverage

Associated Washington Apple Health (Medicaid) clients and estimated medical and mental health expenditures PREPARED BY: DSHS Research and Data Analysis Division, October 2021

Employed Medicaid clients and their Medicaid-covered dependents

	January 2021	April 2021
Number of Employed Clients	2	3
Number Employed 0-91 Days with Firm	0	0
Number Employed 92-365 Days with Firm	0	0
Number Employed 366+ Days with Firm	2	3
Associated Medicaid Clients	5	6
Family Medical/Pregnant Women	0	0
Children's Medical and SCHIP	2	3
New Adult	3	3
Persons with Disabilities	0	0
Other Coverage	0	0
Monthly Medical and MH Expenditures - All Funds	\$1,566	\$1,751
General Fund-Federal	\$1,357	\$1,450
General Fund-State and Other Sources	\$209	\$301

Non-client individuals with dependents with Medicaid coverage

	January 2021	April 2021
Number of Employed Non-Clients	32	29
Number Employed 0-91 Days with Firm	0	0
Number Employed 92-365 Days with Firm	0	0
Number Employed 366+ Days with Firm	32	29
Associated Medicaid Clients	51	47
Family Medical/Pregnant Women	0	0
Children's Medical and SCHIP	46	43
New Adult	5	4
Persons with Disabilities	0	0
Other Coverage	0	0
Monthly Medical and MH Expenditures - All Funds	\$10,398	\$9,445
General Fund-Federal	\$6,154	\$5,486
General Fund-State and Other Sources	\$4,244	\$3,959

TOTAL

	January 2021	April 2021
Number of Employed Clients/Non-Clients	34	32
Number Employed 0-91 Days with Firm	0	0
Number Employed 92-365 Days with Firm	0	0
Number Employed 366+ Days with Firm	34	32
Associated Medicaid Clients	56	53
Family Medical/Pregnant Women	0	0
Children's Medical and SCHIP	48	46
New Adult	8	7
Persons with Disabilities	0	0
Other Coverage	0	0
Monthly Medical and MH Expenditures - All Funds	\$11,964	\$11,195
General Fund-Federal	\$7,511	\$6,936
General Fund-State and Other Sources	\$4,453	\$4,260

DATA SOURCES: This report is based on the analysis of Automated Client Eligibility System (ACES) employer name data linked to ProviderOne eligibility data. ACES employer name information does not permit the identification of separately owned franchises operating under the same business name. The employer name information used in this report is self-reported; it is not a required element of the application for public assistance and is not independently verified by DSHS.

714. MAR-JON

Clients and non-clients with dependents with Washington Apple Health coverage, by type of coverage

Associated Washington Apple Health (Medicaid) clients and estimated medical and mental health expenditures PREPARED BY: DSHS Research and Data Analysis Division, October 2021

Employed Medicaid clients and their Medicaid-covered dependents

	January 2021	April 2021
Number of Employed Clients	10	13
Number Employed 0-91 Days with Firm	0	0
Number Employed 92-365 Days with Firm	3	1
Number Employed 366+ Days with Firm	7	12
Associated Medicaid Clients	18	21
Family Medical/Pregnant Women	2	4
Children's Medical and SCHIP	13	14
New Adult	3	3
Persons with Disabilities	0	0
Other Coverage	0	0
Monthly Medical and MH Expenditures - All Funds	\$4,441	\$5,468
General Fund-Federal	\$2,795	\$3,308
General Fund-State and Other Sources	\$1,646	\$2,160

Non-client individuals with dependents with Medicaid coverage

	January 2021	April 2021
Number of Employed Non-Clients	23	20
Number Employed 0-91 Days with Firm	0	0
Number Employed 92-365 Days with Firm	7	4
Number Employed 366+ Days with Firm	16	16
Associated Medicaid Clients	49	46
Family Medical/Pregnant Women	1	0
Children's Medical and SCHIP	46	44
New Adult	2	2
Persons with Disabilities	0	0
Other Coverage	0	0
Monthly Medical and MH Expenditures - All Funds	\$9,489	\$8,698
General Fund-Federal	\$4,930	\$4,535
General Fund-State and Other Sources	\$4,559	\$4,163

TOTAL

	January 2021	April 2021
Number of Employed Clients/Non-Clients	33	33
Number Employed 0-91 Days with Firm	0	0
Number Employed 92-365 Days with Firm	10	5
Number Employed 366+ Days with Firm	23	28
Associated Medicaid Clients	67	67
Family Medical/Pregnant Women	3	4
Children's Medical and SCHIP	59	58
New Adult	5	5
Persons with Disabilities	0	0
Other Coverage	0	0
Monthly Medical and MH Expenditures - All Funds	\$13,930	\$14,166
General Fund-Federal	\$7,725	\$7,843
General Fund-State and Other Sources	\$6,205	\$6,323

DATA SOURCES: This report is based on the analysis of Automated Client Eligibility System (ACES) employer name data linked to ProviderOne eligibility data. ACES employer name information does not permit the identification of separately owned franchises operating under the same business name. The employer name information used in this report is self-reported; it is not a required element of the application for public assistance and is not independently verified by DSHS.

714. PACIFIC MARITIME

Clients and non-clients with dependents with Washington Apple Health coverage, by type of coverage

Associated Washington Apple Health (Medicaid) clients and estimated medical and mental health expenditures PREPARED BY: DSHS Research and Data Analysis Division, October 2021

Employed Medicaid clients and their Medicaid-covered dependents

	January 2021	April 2021
Number of Employed Clients	27	27
Number Employed 0-91 Days with Firm	1	1
Number Employed 92-365 Days with Firm	3	3
Number Employed 366+ Days with Firm	23	23
Associated Medicaid Clients	58	62
Family Medical/Pregnant Women	4	5
Children's Medical and SCHIP	24	27
New Adult	30	30
Persons with Disabilities	0	0
Other Coverage	0	0
Monthly Medical and MH Expenditures - All Funds	\$18,083	\$19,058
General Fund-Federal	\$14,784	\$15,271
General Fund-State and Other Sources	\$3,299	\$3,787

Non-client individuals with dependents with Medicaid coverage

	January 2021	April 2021
Number of Employed Non-Clients	6	6
Number Employed 0-91 Days with Firm	0	0
Number Employed 92-365 Days with Firm	0	0
Number Employed 366+ Days with Firm	6	6
Associated Medicaid Clients	13	13
Family Medical/Pregnant Women	1	1
Children's Medical and SCHIP	12	12
New Adult	0	0
Persons with Disabilities	0	0
Other Coverage	0	0
Monthly Medical and MH Expenditures - All Funds	\$2,639	\$2,639
General Fund-Federal	\$1,319	\$1,319
General Fund-State and Other Sources	\$1,319	\$1,319

TOTAL

	January 2021	April 2021
Number of Employed Clients/Non-Clients	33	33
Number Employed 0-91 Days with Firm	1	1
Number Employed 92-365 Days with Firm	3	3
Number Employed 366+ Days with Firm	29	29
Associated Medicaid Clients	71	75
Family Medical/Pregnant Women	5	6
Children's Medical and SCHIP	36	39
New Adult	30	30
Persons with Disabilities	0	0
Other Coverage	0	0
Monthly Medical and MH Expenditures - All Funds	\$20,722	\$21,697
General Fund-Federal	\$16,103	\$16,591
General Fund-State and Other Sources	\$4,619	\$5,106

DATA SOURCES: This report is based on the analysis of Automated Client Eligibility System (ACES) employer name data linked to ProviderOne eligibility data. ACES employer name information does not permit the identification of separately owned franchises operating under the same business name. The employer name information used in this report is self-reported; it is not a required element of the application for public assistance and is not independently verified by DSHS.

718. ALKI BAKERY

Clients and non-clients with dependents with Washington Apple Health coverage, by type of coverage

Associated Washington Apple Health (Medicaid) clients and estimated medical and mental health expenditures PREPARED BY: DSHS Research and Data Analysis Division, October 2021

Employed Medicaid clients and their Medicaid-covered dependents

	January 2021	April 2021
Number of Employed Clients	24	26
Number Employed 0-91 Days with Firm	0	0
Number Employed 92-365 Days with Firm	5	6
Number Employed 366+ Days with Firm	19	20
Associated Medicaid Clients	63	59
Family Medical/Pregnant Women	2	4
Children's Medical and SCHIP	37	36
New Adult	24	19
Persons with Disabilities	0	0
Other Coverage	0	0
Monthly Medical and MH Expenditures - All Funds	\$17,251	\$15,914
General Fund-Federal	\$13,219	\$11,594
General Fund-State and Other Sources	\$4,032	\$4,320

Non-client individuals with dependents with Medicaid coverage

	January 2021	April 2021
Number of Employed Non-Clients	7	8
Number Employed 0-91 Days with Firm	0	0
Number Employed 92-365 Days with Firm	0	0
Number Employed 366+ Days with Firm	7	8
Associated Medicaid Clients	10	12
Family Medical/Pregnant Women	0	0
Children's Medical and SCHIP	10	11
New Adult	0	1
Persons with Disabilities	0	0
Other Coverage	0	0
Monthly Medical and MH Expenditures - All Funds	\$1,845	\$2,428
General Fund-Federal	\$977	\$1,460
General Fund-State and Other Sources	\$867	\$968

TOTAL

	January 2021	April 2021
Number of Employed Clients/Non-Clients	31	34
Number Employed 0-91 Days with Firm	0	0
Number Employed 92-365 Days with Firm	5	6
Number Employed 366+ Days with Firm	26	28
Associated Medicaid Clients	73	71
Family Medical/Pregnant Women	2	4
Children's Medical and SCHIP	47	47
New Adult	24	20
Persons with Disabilities	0	0
Other Coverage	0	0
Monthly Medical and MH Expenditures - All Funds	\$19,095	\$18,342
General Fund-Federal	\$14,196	\$13,054
General Fund-State and Other Sources	\$4,899	\$5,288

DATA SOURCES: This report is based on the analysis of Automated Client Eligibility System (ACES) employer name data linked to ProviderOne eligibility data. ACES employer name information does not permit the identification of separately owned franchises operating under the same business name. The employer name information used in this report is self-reported; it is not a required element of the application for public assistance and is not independently verified by DSHS.

718. EAGLE BEVERAGE

Clients and non-clients with dependents with Washington Apple Health coverage, by type of coverage

Associated Washington Apple Health (Medicaid) clients and estimated medical and mental health expenditures PREPARED BY: DSHS Research and Data Analysis Division, October 2021

Employed Medicaid clients and their Medicaid-covered dependents

	January 2021	April 2021
Number of Employed Clients	19	22
Number Employed 0-91 Days with Firm	1	3
Number Employed 92-365 Days with Firm	7	7
Number Employed 366+ Days with Firm	11	12
Associated Medicaid Clients	69	76
Family Medical/Pregnant Women	6	6
Children's Medical and SCHIP	39	42
New Adult	24	28
Persons with Disabilities	0	0
Other Coverage	0	0
Monthly Medical and MH Expenditures - All Funds	\$19,305	\$21,409
General Fund-Federal	\$14,246	\$16,008
General Fund-State and Other Sources	\$5,059	\$5,401

Non-client individuals with dependents with Medicaid coverage

	January 2021	April 2021
Number of Employed Non-Clients	12	12
Number Employed 0-91 Days with Firm	0	0
Number Employed 92-365 Days with Firm	1	1
Number Employed 366+ Days with Firm	11	11
Associated Medicaid Clients	27	23
Family Medical/Pregnant Women	0	0
Children's Medical and SCHIP	24	22
New Adult	3	1
Persons with Disabilities	0	0
Other Coverage	0	0
Monthly Medical and MH Expenditures - All Funds	\$5,583	\$4,416
General Fund-Federal	\$3,365	\$2,398
General Fund-State and Other Sources	\$2,218	\$2,018

TOTAL

	January 2021	April 2021
Number of Employed Clients/Non-Clients	31	34
Number Employed 0-91 Days with Firm	1	3
Number Employed 92-365 Days with Firm	8	8
Number Employed 366+ Days with Firm	22	23
Associated Medicaid Clients	96	99
Family Medical/Pregnant Women	6	6
Children's Medical and SCHIP	63	64
New Adult	27	29
Persons with Disabilities	0	0
Other Coverage	0	0
Monthly Medical and MH Expenditures - All Funds	\$24,888	\$25,825
General Fund-Federal	\$17,611	\$18,406
General Fund-State and Other Sources	\$7,277	\$7,419

DATA SOURCES: This report is based on the analysis of Automated Client Eligibility System (ACES) employer name data linked to ProviderOne eligibility data. ACES employer name information does not permit the identification of separately owned franchises operating under the same business name. The employer name information used in this report is self-reported; it is not a required element of the application for public assistance and is not independently verified by DSHS.

718. ERMC AVIATION SERVICES

Clients and non-clients with dependents with Washington Apple Health coverage, by type of coverage

Associated Washington Apple Health (Medicaid) clients and estimated medical and mental health expenditures PREPARED BY: DSHS Research and Data Analysis Division, October 2021

Employed Medicaid clients and their Medicaid-covered dependents

	January 2021	April 2021
Number of Employed Clients	20	21
Number Employed 0-91 Days with Firm	2	0
Number Employed 92-365 Days with Firm	5	6
Number Employed 366+ Days with Firm	13	15
Associated Medicaid Clients	62	74
Family Medical/Pregnant Women	5	6
Children's Medical and SCHIP	35	45
New Adult	21	23
Persons with Disabilities	0	0
Other Coverage	1	0
Monthly Medical and MH Expenditures - All Funds	\$17,250	\$20,015
General Fund-Federal	\$12,584	\$14,410
General Fund-State and Other Sources	\$4,666	\$5,605

Non-client individuals with dependents with Medicaid coverage

	January 2021	April 2021
Number of Employed Non-Clients	11	13
Number Employed 0-91 Days with Firm	0	0
Number Employed 92-365 Days with Firm	3	4
Number Employed 366+ Days with Firm	8	9
Associated Medicaid Clients	19	22
Family Medical/Pregnant Women	0	0
Children's Medical and SCHIP	17	19
New Adult	2	3
Persons with Disabilities	0	0
Other Coverage	0	0
Monthly Medical and MH Expenditures - All Funds	\$3,891	\$4,661
General Fund-Federal	\$2,327	\$2,876
General Fund-State and Other Sources	\$1,563	\$1,785

TOTAL

	January 2021	April 2021
Number of Employed Clients/Non-Clients	31	34
Number Employed 0-91 Days with Firm	2	0
Number Employed 92-365 Days with Firm	8	10
Number Employed 366+ Days with Firm	21	24
Associated Medicaid Clients	81	96
Family Medical/Pregnant Women	5	6
Children's Medical and SCHIP	52	64
New Adult	23	26
Persons with Disabilities	0	0
Other Coverage	1	0
Monthly Medical and MH Expenditures - All Funds	\$21,141	\$24,676
General Fund-Federal	\$14,911	\$17,286
General Fund-State and Other Sources	\$6,230	\$7,390

DATA SOURCES: This report is based on the analysis of Automated Client Eligibility System (ACES) employer name data linked to ProviderOne eligibility data. ACES employer name information does not permit the identification of separately owned franchises operating under the same business name. The employer name information used in this report is self-reported; it is not a required element of the application for public assistance and is not independently verified by DSHS.

718. HERITAGE BANK

Clients and non-clients with dependents with Washington Apple Health coverage, by type of coverage

Associated Washington Apple Health (Medicaid) clients and estimated medical and mental health expenditures PREPARED BY: DSHS Research and Data Analysis Division, October 2021

Employed Medicaid clients and their Medicaid-covered dependents

	January 2021	April 2021
Number of Employed Clients	9	12
Number Employed 0-91 Days with Firm	0	1
Number Employed 92-365 Days with Firm	2	3
Number Employed 366+ Days with Firm	7	8
Associated Medicaid Clients	29	38
Family Medical/Pregnant Women	2	2
Children's Medical and SCHIP	18	24
New Adult	9	12
Persons with Disabilities	0	0
Other Coverage	0	0
Monthly Medical and MH Expenditures - All Funds	\$7,758	\$10,063
General Fund-Federal	\$5,602	\$7,328
General Fund-State and Other Sources	\$2,156	\$2,735

Non-client individuals with dependents with Medicaid coverage

	January 2021	April 2021
Number of Employed Non-Clients	23	21
Number Employed 0-91 Days with Firm	0	0
Number Employed 92-365 Days with Firm	1	1
Number Employed 366+ Days with Firm	22	20
Associated Medicaid Clients	42	42
Family Medical/Pregnant Women	0	0
Children's Medical and SCHIP	40	39
New Adult	2	3
Persons with Disabilities	0	0
Other Coverage	0	0
Monthly Medical and MH Expenditures - All Funds	\$8,164	\$8,384
General Fund-Federal	\$4,849	\$5,068
General Fund-State and Other Sources	\$3,315	\$3,316

TOTAL

	January 2021	April 2021
Number of Employed Clients/Non-Clients	32	33
Number Employed 0-91 Days with Firm	0	1
Number Employed 92-365 Days with Firm	3	4
Number Employed 366+ Days with Firm	29	28
Associated Medicaid Clients	71	80
Family Medical/Pregnant Women	2	2
Children's Medical and SCHIP	58	63
New Adult	11	15
Persons with Disabilities	0	0
Other Coverage	0	0
Monthly Medical and MH Expenditures - All Funds	\$15,922	\$18,447
General Fund-Federal	\$10,451	\$12,396
General Fund-State and Other Sources	\$5,471	\$6,050

DATA SOURCES: This report is based on the analysis of Automated Client Eligibility System (ACES) employer name data linked to ProviderOne eligibility data. ACES employer name information does not permit the identification of separately owned franchises operating under the same business name. The employer name information used in this report is self-reported; it is not a required element of the application for public assistance and is not independently verified by DSHS.

718. HERTZ

Clients and non-clients with dependents with Washington Apple Health coverage, by type of coverage

Associated Washington Apple Health (Medicaid) clients and estimated medical and mental health expenditures PREPARED BY: DSHS Research and Data Analysis Division, October 2021

Employed Medicaid clients and their Medicaid-covered dependents

	January 2021	April 2021
Number of Employed Clients	21	23
Number Employed 0-91 Days with Firm	0	0
Number Employed 92-365 Days with Firm	0	2
Number Employed 366+ Days with Firm	21	21
Associated Medicaid Clients	40	41
Family Medical/Pregnant Women	2	1
Children's Medical and SCHIP	16	15
New Adult	21	24
Persons with Disabilities	1	1
Other Coverage	0	0
Monthly Medical and MH Expenditures - All Funds	\$12,901	\$13,492
General Fund-Federal	\$10,470	\$11,340
General Fund-State and Other Sources	\$2,431	\$2,152

Non-client individuals with dependents with Medicaid coverage

	January 2021	April 2021
Number of Employed Non-Clients	11	10
Number Employed 0-91 Days with Firm	0	0
Number Employed 92-365 Days with Firm	0	0
Number Employed 366+ Days with Firm	11	10
Associated Medicaid Clients	23	24
Family Medical/Pregnant Women	3	3
Children's Medical and SCHIP	18	20
New Adult	2	1
Persons with Disabilities	0	0
Other Coverage	0	0
Monthly Medical and MH Expenditures - All Funds	\$5,369	\$5,342
General Fund-Federal	\$3,342	\$3,109
General Fund-State and Other Sources	\$2,027	\$2,232

TOTAL

	January 2021	April 2021
Number of Employed Clients/Non-Clients	32	33
Number Employed 0-91 Days with Firm	0	0
Number Employed 92-365 Days with Firm	0	2
Number Employed 366+ Days with Firm	32	31
Associated Medicaid Clients	63	65
Family Medical/Pregnant Women	5	4
Children's Medical and SCHIP	34	35
New Adult	23	25
Persons with Disabilities	1	1
Other Coverage	0	0
Monthly Medical and MH Expenditures - All Funds	\$18,270	\$18,834
General Fund-Federal	\$13,812	\$14,449
General Fund-State and Other Sources	\$4,458	\$4,385

DATA SOURCES: This report is based on the analysis of Automated Client Eligibility System (ACES) employer name data linked to ProviderOne eligibility data. ACES employer name information does not permit the identification of separately owned franchises operating under the same business name. The employer name information used in this report is self-reported; it is not a required element of the application for public assistance and is not independently verified by DSHS.

718. IMPERIAL PARKING

Clients and non-clients with dependents with Washington Apple Health coverage, by type of coverage

Associated Washington Apple Health (Medicaid) clients and estimated medical and mental health expenditures PREPARED BY: DSHS Research and Data Analysis Division, October 2021

Employed Medicaid clients and their Medicaid-covered dependents

	January 2021	April 2021
Number of Employed Clients	26	25
Number Employed 0-91 Days with Firm	0	0
Number Employed 92-365 Days with Firm	0	0
Number Employed 366+ Days with Firm	26	25
Associated Medicaid Clients	77	77
Family Medical/Pregnant Women	11	11
Children's Medical and SCHIP	39	40
New Adult	26	25
Persons with Disabilities	0	0
Other Coverage	1	1
Monthly Medical and MH Expenditures - All Funds	\$22,546	\$22,332
General Fund-Federal	\$16,182	\$15,884
General Fund-State and Other Sources	\$6,364	\$6,449

Non-client individuals with dependents with Medicaid coverage

	January 2021	April 2021
Number of Employed Non-Clients	7	7
Number Employed 0-91 Days with Firm	0	0
Number Employed 92-365 Days with Firm	0	0
Number Employed 366+ Days with Firm	7	7
Associated Medicaid Clients	18	18
Family Medical/Pregnant Women	1	1
Children's Medical and SCHIP	17	17
New Adult	0	0
Persons with Disabilities	0	0
Other Coverage	0	0
Monthly Medical and MH Expenditures - All Funds	\$3,556	\$3,556
General Fund-Federal	\$1,888	\$1,888
General Fund-State and Other Sources	\$1,668	\$1,668

TOTAL

	January 2021	April 2021
Number of Employed Clients/Non-Clients	33	32
Number Employed 0-91 Days with Firm	0	0
Number Employed 92-365 Days with Firm	0	0
Number Employed 366+ Days with Firm	33	32
Associated Medicaid Clients	95	95
Family Medical/Pregnant Women	12	12
Children's Medical and SCHIP	56	57
New Adult	26	25
Persons with Disabilities	0	0
Other Coverage	1	1
Monthly Medical and MH Expenditures - All Funds	\$26,102	\$25,888
General Fund-Federal	\$18,070	\$17,771
General Fund-State and Other Sources	\$8,032	\$8,117

DATA SOURCES: This report is based on the analysis of Automated Client Eligibility System (ACES) employer name data linked to ProviderOne eligibility data. ACES employer name information does not permit the identification of separately owned franchises operating under the same business name. The employer name information used in this report is self-reported; it is not a required element of the application for public assistance and is not independently verified by DSHS.

718. LAKE WASHINGTON SCHOOL DISTRICT

Clients and non-clients with dependents with Washington Apple Health coverage, by type of coverage Associated Washington Apple Health (Medicaid) clients and estimated medical and mental health expenditures PREPARED BY: DSHS Research and Data Analysis Division, October 2021

Employed Medicaid clients and their Medicaid-covered dependents

	January 2021	April 2021
Number of Employed Clients	19	18
Number Employed 0-91 Days with Firm	0	0
Number Employed 92-365 Days with Firm	1	1
Number Employed 366+ Days with Firm	18	17
Associated Medicaid Clients	43	39
Family Medical/Pregnant Women	3	2
Children's Medical and SCHIP	19	17
New Adult	20	19
Persons with Disabilities	0	0
Other Coverage	1	1
Monthly Medical and MH Expenditures - All Funds	\$13,052	\$11,863
General Fund-Federal	\$10,294	\$9,508
General Fund-State and Other Sources	\$2,759	\$2,355

Non-client individuals with dependents with Medicaid coverage

	January 2021	April 2021
Number of Employed Non-Clients	14	14
Number Employed 0-91 Days with Firm	0	0
Number Employed 92-365 Days with Firm	0	0
Number Employed 366+ Days with Firm	14	14
Associated Medicaid Clients	22	21
Family Medical/Pregnant Women	1	1
Children's Medical and SCHIP	17	18
New Adult	2	2
Persons with Disabilities	2	0
Other Coverage	0	0
Monthly Medical and MH Expenditures - All Funds	\$5,809	\$4,536
General Fund-Federal	\$3,397	\$2,788
General Fund-State and Other Sources	\$2,412	\$1,748

TOTAL

	January 2021	April 2021
Number of Employed Clients/Non-Clients	33	32
Number Employed 0-91 Days with Firm	0	0
Number Employed 92-365 Days with Firm	1	1
Number Employed 366+ Days with Firm	32	31
Associated Medicaid Clients	65	60
Family Medical/Pregnant Women	4	3
Children's Medical and SCHIP	36	35
New Adult	22	21
Persons with Disabilities	2	0
Other Coverage	1	1
Monthly Medical and MH Expenditures - All Funds	\$18,862	\$16,399
General Fund-Federal	\$13,691	\$12,296
General Fund-State and Other Sources	\$5,171	\$4,103

DATA SOURCES: This report is based on the analysis of Automated Client Eligibility System (ACES) employer name data linked to ProviderOne eligibility data. ACES employer name information does not permit the identification of separately owned franchises operating under the same business name. The employer name information used in this report is self-reported; it is not a required element of the application for public assistance and is not independently verified by DSHS.

718. SAMARITAN HEALTHCARE

Clients and non-clients with dependents with Washington Apple Health coverage, by type of coverage

Associated Washington Apple Health (Medicaid) clients and estimated medical and mental health expenditures PREPARED BY: DSHS Research and Data Analysis Division, October 2021

Employed Medicaid clients and their Medicaid-covered dependents

	January 2021	April 2021
Number of Employed Clients	19	23
Number Employed 0-91 Days with Firm	1	2
Number Employed 92-365 Days with Firm	5	8
Number Employed 366+ Days with Firm	13	13
Associated Medicaid Clients	43	55
Family Medical/Pregnant Women	1	1
Children's Medical and SCHIP	28	36
New Adult	14	17
Persons with Disabilities	0	1
Other Coverage	0	0
Monthly Medical and MH Expenditures - All Funds	\$11,179	\$14,582
General Fund-Federal	\$8,269	\$10,545
General Fund-State and Other Sources	\$2,910	\$4,037

Non-client individuals with dependents with Medicaid coverage

	January 2021	April 2021
Number of Employed Non-Clients	11	12
Number Employed 0-91 Days with Firm	0	0
Number Employed 92-365 Days with Firm	1	2
Number Employed 366+ Days with Firm	10	10
Associated Medicaid Clients	18	19
Family Medical/Pregnant Women	0	0
Children's Medical and SCHIP	17	18
New Adult	0	0
Persons with Disabilities	1	1
Other Coverage	0	0
Monthly Medical and MH Expenditures - All Funds	\$3,859	\$4,044
General Fund-Federal	\$2,094	\$2,187
General Fund-State and Other Sources	\$1,765	\$1,857

TOTAL

	January 2021	April 2021
Number of Employed Clients/Non-Clients	30	35
Number Employed 0-91 Days with Firm	1	2
Number Employed 92-365 Days with Firm	6	10
Number Employed 366+ Days with Firm	23	23
Associated Medicaid Clients	61	74
Family Medical/Pregnant Women	1	1
Children's Medical and SCHIP	45	54
New Adult	14	17
Persons with Disabilities	1	2
Other Coverage	0	0
Monthly Medical and MH Expenditures - All Funds	\$15,038	\$18,625
General Fund-Federal	\$10,363	\$12,731
General Fund-State and Other Sources	\$4,674	\$5,894

DATA SOURCES: This report is based on the analysis of Automated Client Eligibility System (ACES) employer name data linked to ProviderOne eligibility data. ACES employer name information does not permit the identification of separately owned franchises operating under the same business name. The employer name information used in this report is self-reported; it is not a required element of the application for public assistance and is not independently verified by DSHS.

718. TRIPLE B CORPORATION

Clients and non-clients with dependents with Washington Apple Health coverage, by type of coverage Associated Washington Apple Health (Medicaid) clients and estimated medical and mental health expenditures

PREPARED BY: DSHS Research and Data Analysis Division, October 2021

Employed Medicaid clients and their Medicaid-covered dependents

	January 2021	April 2021
Number of Employed Clients	7	6
Number Employed 0-91 Days with Firm	0	0
Number Employed 92-365 Days with Firm	0	0
Number Employed 366+ Days with Firm	7	6
Associated Medicaid Clients	24	20
Family Medical/Pregnant Women	2	0
Children's Medical and SCHIP	14	11
New Adult	8	9
Persons with Disabilities	0	0
Other Coverage	0	0
Monthly Medical and MH Expenditures - All Funds	\$6,620	\$5,622
General Fund-Federal	\$4,841	\$4,534
General Fund-State and Other Sources	\$1,779	\$1,088

Non-client individuals with dependents with Medicaid coverage

	January 2021	April 2021
Number of Employed Non-Clients	26	26
Number Employed 0-91 Days with Firm	0	0
Number Employed 92-365 Days with Firm	1	1
Number Employed 366+ Days with Firm	25	25
Associated Medicaid Clients	52	51
Family Medical/Pregnant Women	1	0
Children's Medical and SCHIP	47	47
New Adult	3	3
Persons with Disabilities	1	1
Other Coverage	0	0
Monthly Medical and MH Expenditures - All Funds	\$10,927	\$10,508
General Fund-Federal	\$6,146	\$5,908
General Fund-State and Other Sources	\$4,781	\$4,599

TOTAL

	January 2021	April 2021
Number of Employed Clients/Non-Clients	33	32
Number Employed 0-91 Days with Firm	0	0
Number Employed 92-365 Days with Firm	1	1
Number Employed 366+ Days with Firm	32	31
Associated Medicaid Clients	76	71
Family Medical/Pregnant Women	3	0
Children's Medical and SCHIP	61	58
New Adult	11	12
Persons with Disabilities	1	1
Other Coverage	0	0
Monthly Medical and MH Expenditures - All Funds	\$17,547	\$16,130
General Fund-Federal	\$10,987	\$10,442
General Fund-State and Other Sources	\$6,560	\$5,688

DATA SOURCES: This report is based on the analysis of Automated Client Eligibility System (ACES) employer name data linked to ProviderOne eligibility data. ACES employer name information does not permit the identification of separately owned franchises operating under the same business name. The employer name information used in this report is self-reported; it is not a required element of the application for public assistance and is not independently verified by DSHS.

727. ALLSTATE INSURANCE

Clients and non-clients with dependents with Washington Apple Health coverage, by type of coverage

Associated Washington Apple Health (Medicaid) clients and estimated medical and mental health expenditures PREPARED BY: DSHS Research and Data Analysis Division, October 2021

Employed Medicaid clients and their Medicaid-covered dependents

	January 2021	April 2021
Number of Employed Clients	14	13
Number Employed 0-91 Days with Firm	1	1
Number Employed 92-365 Days with Firm	2	3
Number Employed 366+ Days with Firm	11	9
Associated Medicaid Clients	26	22
Family Medical/Pregnant Women	4	4
Children's Medical and SCHIP	11	9
New Adult	11	9
Persons with Disabilities	0	0
Other Coverage	0	0
Monthly Medical and MH Expenditures - All Funds	\$8,104	\$6,935
General Fund-Federal	\$6,157	\$5,217
General Fund-State and Other Sources	\$1,946	\$1,717

Non-client individuals with dependents with Medicaid coverage

	January 2021	April 2021
Number of Employed Non-Clients	19	18
Number Employed 0-91 Days with Firm	0	0
Number Employed 92-365 Days with Firm	1	1
Number Employed 366+ Days with Firm	18	17
Associated Medicaid Clients	27	26
Family Medical/Pregnant Women	0	0
Children's Medical and SCHIP	27	26
New Adult	0	0
Persons with Disabilities	0	0
Other Coverage	0	0
Monthly Medical and MH Expenditures - All Funds	\$4,975	\$4,791
General Fund-Federal	\$2,707	\$2,615
General Fund-State and Other Sources	\$2,268	\$2,176

TOTAL

	January 2021	April 2021
Number of Employed Clients/Non-Clients	33	31
Number Employed 0-91 Days with Firm	1	1
Number Employed 92-365 Days with Firm	3	4
Number Employed 366+ Days with Firm	29	26
Associated Medicaid Clients	53	48
Family Medical/Pregnant Women	4	4
Children's Medical and SCHIP	38	35
New Adult	11	9
Persons with Disabilities	0	0
Other Coverage	0	0
Monthly Medical and MH Expenditures - All Funds	\$13,079	\$11,725
General Fund-Federal	\$8,865	\$7,832
General Fund-State and Other Sources	\$4,215	\$3,893

DATA SOURCES: This report is based on the analysis of Automated Client Eligibility System (ACES) employer name data linked to ProviderOne eligibility data. ACES employer name information does not permit the identification of separately owned franchises operating under the same business name. The employer name information used in this report is self-reported; it is not a required element of the application for public assistance and is not independently verified by DSHS.

727. FRANZ BAKERY

Clients and non-clients with dependents with Washington Apple Health coverage, by type of coverage

Associated Washington Apple Health (Medicaid) clients and estimated medical and mental health expenditures PREPARED BY: DSHS Research and Data Analysis Division, October 2021

Employed Medicaid clients and their Medicaid-covered dependents

	January 2021	April 2021
Number of Employed Clients	15	19
Number Employed 0-91 Days with Firm	0	1
Number Employed 92-365 Days with Firm	4	4
Number Employed 366+ Days with Firm	11	14
Associated Medicaid Clients	54	61
Family Medical/Pregnant Women	3	5
Children's Medical and SCHIP	31	34
New Adult	20	22
Persons with Disabilities	0	0
Other Coverage	0	0
Monthly Medical and MH Expenditures - All Funds	\$14,968	\$17,162
General Fund-Federal	\$11,312	\$12,792
General Fund-State and Other Sources	\$3,656	\$4,370

Non-client individuals with dependents with Medicaid coverage

	January 2021	April 2021
Number of Employed Non-Clients	15	15
Number Employed 0-91 Days with Firm	0	0
Number Employed 92-365 Days with Firm	2	1
Number Employed 366+ Days with Firm	13	14
Associated Medicaid Clients	37	37
Family Medical/Pregnant Women	1	0
Children's Medical and SCHIP	34	34
New Adult	2	3
Persons with Disabilities	0	0
Other Coverage	0	0
Monthly Medical and MH Expenditures - All Funds	\$7,495	\$7,473
General Fund-Federal	\$4,240	\$4,420
General Fund-State and Other Sources	\$3,255	\$3,052

TOTAL

	January 2021	April 2021
Number of Employed Clients/Non-Clients	30	34
Number Employed 0-91 Days with Firm	0	1
Number Employed 92-365 Days with Firm	6	5
Number Employed 366+ Days with Firm	24	28
Associated Medicaid Clients	91	98
Family Medical/Pregnant Women	4	5
Children's Medical and SCHIP	65	68
New Adult	22	25
Persons with Disabilities	0	0
Other Coverage	0	0
Monthly Medical and MH Expenditures - All Funds	\$22,463	\$24,635
General Fund-Federal	\$15,552	\$17,212
General Fund-State and Other Sources	\$6,911	\$7,422

DATA SOURCES: This report is based on the analysis of Automated Client Eligibility System (ACES) employer name data linked to ProviderOne eligibility data. ACES employer name information does not permit the identification of separately owned franchises operating under the same business name. The employer name information used in this report is self-reported; it is not a required element of the application for public assistance and is not independently verified by DSHS.

727. HAPPY TERIYAKI

Clients and non-clients with dependents with Washington Apple Health coverage, by type of coverage

Associated Washington Apple Health (Medicaid) clients and estimated medical and mental health expenditures PREPARED BY: DSHS Research and Data Analysis Division, October 2021

Employed Medicaid clients and their Medicaid-covered dependents

	January 2021	April 2021
Number of Employed Clients	13	15
Number Employed 0-91 Days with Firm	0	2
Number Employed 92-365 Days with Firm	2	1
Number Employed 366+ Days with Firm	11	12
Associated Medicaid Clients	25	32
Family Medical/Pregnant Women	1	1
Children's Medical and SCHIP	10	14
New Adult	14	17
Persons with Disabilities	0	0
Other Coverage	0	0
Monthly Medical and MH Expenditures - All Funds	\$7,992	\$9,742
General Fund-Federal	\$6,620	\$8,069
General Fund-State and Other Sources	\$1,372	\$1,673

Non-client individuals with dependents with Medicaid coverage

	January 2021	April 2021
Number of Employed Non-Clients	18	18
Number Employed 0-91 Days with Firm	1	2
Number Employed 92-365 Days with Firm	1	1
Number Employed 366+ Days with Firm	16	15
Associated Medicaid Clients	21	23
Family Medical/Pregnant Women	0	0
Children's Medical and SCHIP	19	21
New Adult	2	2
Persons with Disabilities	0	0
Other Coverage	0	0
Monthly Medical and MH Expenditures - All Funds	\$4,305	\$4,632
General Fund-Federal	\$2,590	\$2,670
General Fund-State and Other Sources	\$1,715	\$1,961

TOTAL

	January 2021	April 2021
Number of Employed Clients/Non-Clients	31	33
Number Employed 0-91 Days with Firm	1	4
Number Employed 92-365 Days with Firm	3	2
Number Employed 366+ Days with Firm	27	27
Associated Medicaid Clients	46	55
Family Medical/Pregnant Women	1	1
Children's Medical and SCHIP	29	35
New Adult	16	19
Persons with Disabilities	0	0
Other Coverage	0	0
Monthly Medical and MH Expenditures - All Funds	\$12,297	\$14,374
General Fund-Federal	\$9,210	\$10,739
General Fund-State and Other Sources	\$3,087	\$3,635

DATA SOURCES: This report is based on the analysis of Automated Client Eligibility System (ACES) employer name data linked to ProviderOne eligibility data. ACES employer name information does not permit the identification of separately owned franchises operating under the same business name. The employer name information used in this report is self-reported; it is not a required element of the application for public assistance and is not independently verified by DSHS.

727. ROYAL RIDGE FRUIT

Clients and non-clients with dependents with Washington Apple Health coverage, by type of coverage

Associated Washington Apple Health (Medicaid) clients and estimated medical and mental health expenditures PREPARED BY: DSHS Research and Data Analysis Division, October 2021

Employed Medicaid clients and their Medicaid-covered dependents

	January 2021	April 2021
Number of Employed Clients	9	8
Number Employed 0-91 Days with Firm	0	1
Number Employed 92-365 Days with Firm	4	4
Number Employed 366+ Days with Firm	5	3
Associated Medicaid Clients	17	10
Family Medical/Pregnant Women	0	0
Children's Medical and SCHIP	13	5
New Adult	4	5
Persons with Disabilities	0	0
Other Coverage	0	0
Monthly Medical and MH Expenditures - All Funds	\$3,998	\$2,918
General Fund-Federal	\$2,764	\$2,416
General Fund-State and Other Sources	\$1,233	\$502

Non-client individuals with dependents with Medicaid coverage

	January 2021	April 2021
Number of Employed Non-Clients	24	23
Number Employed 0-91 Days with Firm	0	0
Number Employed 92-365 Days with Firm	1	0
Number Employed 366+ Days with Firm	23	23
Associated Medicaid Clients	58	57
Family Medical/Pregnant Women	0	0
Children's Medical and SCHIP	58	57
New Adult	0	0
Persons with Disabilities	0	0
Other Coverage	0	0
Monthly Medical and MH Expenditures - All Funds	\$10,479	\$10,302
General Fund-Federal	\$5,180	\$4,981
General Fund-State and Other Sources	\$5,299	\$5,320

TOTAL

	January 2021	April 2021
Number of Employed Clients/Non-Clients	33	31
Number Employed 0-91 Days with Firm	0	1
Number Employed 92-365 Days with Firm	5	4
Number Employed 366+ Days with Firm	28	26
Associated Medicaid Clients	75	67
Family Medical/Pregnant Women	0	0
Children's Medical and SCHIP	71	62
New Adult	4	5
Persons with Disabilities	0	0
Other Coverage	0	0
Monthly Medical and MH Expenditures - All Funds	\$14,477	\$13,219
General Fund-Federal	\$7,944	\$7,397
General Fund-State and Other Sources	\$6,532	\$5,822

DATA SOURCES: This report is based on the analysis of Automated Client Eligibility System (ACES) employer name data linked to ProviderOne eligibility data. ACES employer name information does not permit the identification of separately owned franchises operating under the same business name. The employer name information used in this report is self-reported; it is not a required element of the application for public assistance and is not independently verified by DSHS.

727. TSA

Clients and non-clients with dependents with Washington Apple Health coverage, by type of coverage

Associated Washington Apple Health (Medicaid) clients and estimated medical and mental health expenditures PREPARED BY: DSHS Research and Data Analysis Division, October 2021

Employed Medicaid clients and their Medicaid-covered dependents

	January 2021	April 2021
Number of Employed Clients	12	13
Number Employed 0-91 Days with Firm	0	0
Number Employed 92-365 Days with Firm	0	0
Number Employed 366+ Days with Firm	12	13
Associated Medicaid Clients	30	31
Family Medical/Pregnant Women	5	5
Children's Medical and SCHIP	15	15
New Adult	10	11
Persons with Disabilities	0	0
Other Coverage	0	0
Monthly Medical and MH Expenditures - All Funds	\$8,865	\$9,264
General Fund-Federal	\$6,347	\$6,737
General Fund-State and Other Sources	\$2,519	\$2,527

Non-client individuals with dependents with Medicaid coverage

	January 2021	April 2021
Number of Employed Non-Clients	20	19
Number Employed 0-91 Days with Firm	0	0
Number Employed 92-365 Days with Firm	0	0
Number Employed 366+ Days with Firm	20	19
Associated Medicaid Clients	39	39
Family Medical/Pregnant Women	0	1
Children's Medical and SCHIP	37	37
New Adult	2	1
Persons with Disabilities	0	0
Other Coverage	0	0
Monthly Medical and MH Expenditures - All Funds	\$7,630	\$7,653
General Fund-Federal	\$4,280	\$4,100
General Fund-State and Other Sources	\$3,350	\$3,553

TOTAL

	January 2021	April 2021
Number of Employed Clients/Non-Clients	32	32
Number Employed 0-91 Days with Firm	0	0
Number Employed 92-365 Days with Firm	0	0
Number Employed 366+ Days with Firm	32	32
Associated Medicaid Clients	69	70
Family Medical/Pregnant Women	5	6
Children's Medical and SCHIP	52	52
New Adult	12	12
Persons with Disabilities	0	0
Other Coverage	0	0
Monthly Medical and MH Expenditures - All Funds	\$16,496	\$16,917
General Fund-Federal	\$10,627	\$10,838
General Fund-State and Other Sources	\$5,869	\$6,079

DATA SOURCES: This report is based on the analysis of Automated Client Eligibility System (ACES) employer name data linked to ProviderOne eligibility data. ACES employer name information does not permit the identification of separately owned franchises operating under the same business name. The employer name information used in this report is self-reported; it is not a required element of the application for public assistance and is not independently verified by DSHS.



727. VAN WELL NURSERY

Clients and non-clients with dependents with Washington Apple Health coverage, by type of coverage

Associated Washington Apple Health (Medicaid) clients and estimated medical and mental health expenditures PREPARED BY: DSHS Research and Data Analysis Division, October 2021

Employed Medicaid clients and their Medicaid-covered dependents

	January 2021	April 2021
Number of Employed Clients	9	8
Number Employed 0-91 Days with Firm	1	0
Number Employed 92-365 Days with Firm	1	1
Number Employed 366+ Days with Firm	7	7
Associated Medicaid Clients	13	13
Family Medical/Pregnant Women	1	1
Children's Medical and SCHIP	5	5
New Adult	6	5
Persons with Disabilities	1	2
Other Coverage	0	0
Monthly Medical and MH Expenditures - All Funds	\$4,466	\$4,795
General Fund-Federal	\$3,381	\$3,355
General Fund-State and Other Sources	\$1,085	\$1,441

Non-client individuals with dependents with Medicaid coverage

	January 2021	April 2021
Number of Employed Non-Clients	24	23
Number Employed 0-91 Days with Firm	0	0
Number Employed 92-365 Days with Firm	1	2
Number Employed 366+ Days with Firm	23	21
Associated Medicaid Clients	39	36
Family Medical/Pregnant Women	0	0
Children's Medical and SCHIP	36	33
New Adult	3	3
Persons with Disabilities	0	0
Other Coverage	0	0
Monthly Medical and MH Expenditures - All Funds	\$7,759	\$7,250
General Fund-Federal	\$4,342	\$4,143
General Fund-State and Other Sources	\$3,417	\$3,107

TOTAL

	January 2021	April 2021
Number of Employed Clients/Non-Clients	33	31
Number Employed 0-91 Days with Firm	1	0
Number Employed 92-365 Days with Firm	2	3
Number Employed 366+ Days with Firm	30	28
Associated Medicaid Clients	52	49
Family Medical/Pregnant Women	1	1
Children's Medical and SCHIP	41	38
New Adult	9	8
Persons with Disabilities	1	2
Other Coverage	0	0
Monthly Medical and MH Expenditures - All Funds	\$12,225	\$12,045
General Fund-Federal	\$7,724	\$7,498
General Fund-State and Other Sources	\$4,502	\$4,547

DATA SOURCES: This report is based on the analysis of Automated Client Eligibility System (ACES) employer name data linked to ProviderOne eligibility data. ACES employer name information does not permit the identification of separately owned franchises operating under the same business name. The employer name information used in this report is self-reported; it is not a required element of the application for public assistance and is not independently verified by DSHS.

727. YELM SCHOOL DISTRICT

Clients and non-clients with dependents with Washington Apple Health coverage, by type of coverage

Associated Washington Apple Health (Medicaid) clients and estimated medical and mental health expenditures PREPARED BY: DSHS Research and Data Analysis Division, October 2021

Employed Medicaid clients and their Medicaid-covered dependents

	January 2021	April 2021
Number of Employed Clients	22	20
Number Employed 0-91 Days with Firm	0	0
Number Employed 92-365 Days with Firm	1	0
Number Employed 366+ Days with Firm	21	20
Associated Medicaid Clients	56	53
Family Medical/Pregnant Women	4	4
Children's Medical and SCHIP	30	28
New Adult	21	20
Persons with Disabilities	1	1
Other Coverage	0	0
Monthly Medical and MH Expenditures - All Funds	\$16,331	\$15,563
General Fund-Federal	\$12,185	\$11,609
General Fund-State and Other Sources	\$4,146	\$3,953

Non-client individuals with dependents with Medicaid coverage

	January 2021	April 2021
Number of Employed Non-Clients	11	11
Number Employed 0-91 Days with Firm	0	0
Number Employed 92-365 Days with Firm	0	0
Number Employed 366+ Days with Firm	11	11
Associated Medicaid Clients	18	18
Family Medical/Pregnant Women	0	0
Children's Medical and SCHIP	18	18
New Adult	0	0
Persons with Disabilities	0	0
Other Coverage	0	0
Monthly Medical and MH Expenditures - All Funds	\$3,316	\$3,318
General Fund-Federal	\$1,823	\$1,796
General Fund-State and Other Sources	\$1,493	\$1,522

TOTAL

	January 2021	April 2021
Number of Employed Clients/Non-Clients	33	31
Number Employed 0-91 Days with Firm	0	0
Number Employed 92-365 Days with Firm	1	0
Number Employed 366+ Days with Firm	32	31
Associated Medicaid Clients	74	71
Family Medical/Pregnant Women	4	4
Children's Medical and SCHIP	48	46
New Adult	21	20
Persons with Disabilities	1	1
Other Coverage	0	0
Monthly Medical and MH Expenditures - All Funds	\$19,647	\$18,880
General Fund-Federal	\$14,008	\$13,405
General Fund-State and Other Sources	\$5,639	\$5,475

DATA SOURCES: This report is based on the analysis of Automated Client Eligibility System (ACES) employer name data linked to ProviderOne eligibility data. ACES employer name information does not permit the identification of separately owned franchises operating under the same business name. The employer name information used in this report is self-reported; it is not a required element of the application for public assistance and is not independently verified by DSHS.

734. ARTHUR J DENHOED INC

Clients and non-clients with dependents with Washington Apple Health coverage, by type of coverage

Associated Washington Apple Health (Medicaid) clients and estimated medical and mental health expenditures PREPARED BY: DSHS Research and Data Analysis Division, October 2021

Employed Medicaid clients and their Medicaid-covered dependents

	January 2021	April 2021
Number of Employed Clients	6	7
Number Employed 0-91 Days with Firm	0	1
Number Employed 92-365 Days with Firm	1	1
Number Employed 366+ Days with Firm	5	5
Associated Medicaid Clients	10	14
Family Medical/Pregnant Women	2	2
Children's Medical and SCHIP	4	7
New Adult	4	5
Persons with Disabilities	0	0
Other Coverage	0	0
Monthly Medical and MH Expenditures - All Funds	\$3,175	\$4,128
General Fund-Federal	\$2,380	\$3,048
General Fund-State and Other Sources	\$794	\$1,079

Non-client individuals with dependents with Medicaid coverage

	January 2021	April 2021
Number of Employed Non-Clients	25	25
Number Employed 0-91 Days with Firm	0	1
Number Employed 92-365 Days with Firm	3	1
Number Employed 366+ Days with Firm	22	23
Associated Medicaid Clients	44	47
Family Medical/Pregnant Women	0	0
Children's Medical and SCHIP	42	45
New Adult	2	2
Persons with Disabilities	0	0
Other Coverage	0	0
Monthly Medical and MH Expenditures - All Funds	\$8,513	\$9,020
General Fund-Federal	\$4,611	\$4,836
General Fund-State and Other Sources	\$3,902	\$4,184

TOTAL

	January 2021	April 2021
Number of Employed Clients/Non-Clients	31	32
Number Employed 0-91 Days with Firm	0	2
Number Employed 92-365 Days with Firm	4	2
Number Employed 366+ Days with Firm	27	28
Associated Medicaid Clients	54	61
Family Medical/Pregnant Women	2	2
Children's Medical and SCHIP	46	52
New Adult	6	7
Persons with Disabilities	0	0
Other Coverage	0	0
Monthly Medical and MH Expenditures - All Funds	\$11,688	\$13,148
General Fund-Federal	\$6,991	\$7,885
General Fund-State and Other Sources	\$4,696	\$5,264

DATA SOURCES: This report is based on the analysis of Automated Client Eligibility System (ACES) employer name data linked to ProviderOne eligibility data. ACES employer name information does not permit the identification of separately owned franchises operating under the same business name. The employer name information used in this report is self-reported; it is not a required element of the application for public assistance and is not independently verified by DSHS.

734. BOISE CASCADE

Clients and non-clients with dependents with Washington Apple Health coverage, by type of coverage

Associated Washington Apple Health (Medicaid) clients and estimated medical and mental health expenditures PREPARED BY: DSHS Research and Data Analysis Division, October 2021

Employed Medicaid clients and their Medicaid-covered dependents

	January 2021	April 2021
Number of Employed Clients	13	13
Number Employed 0-91 Days with Firm	1	0
Number Employed 92-365 Days with Firm	1	2
Number Employed 366+ Days with Firm	11	11
Associated Medicaid Clients	36	36
Family Medical/Pregnant Women	4	4
Children's Medical and SCHIP	17	17
New Adult	15	15
Persons with Disabilities	0	0
Other Coverage	0	0
Monthly Medical and MH Expenditures - All Funds	\$10,808	\$10,808
General Fund-Federal	\$8,275	\$8,275
General Fund-State and Other Sources	\$2,533	\$2,533

Non-client individuals with dependents with Medicaid coverage

	January 2021	April 2021
Number of Employed Non-Clients	18	19
Number Employed 0-91 Days with Firm	0	0
Number Employed 92-365 Days with Firm	1	1
Number Employed 366+ Days with Firm	17	18
Associated Medicaid Clients	46	47
Family Medical/Pregnant Women	2	2
Children's Medical and SCHIP	41	42
New Adult	2	2
Persons with Disabilities	1	1
Other Coverage	0	0
Monthly Medical and MH Expenditures - All Funds	\$9,931	\$10,115
General Fund-Federal	\$5,568	\$5,660
General Fund-State and Other Sources	\$4,363	\$4,455

TOTAL

	January 2021	April 2021
Number of Employed Clients/Non-Clients	31	32
Number Employed 0-91 Days with Firm	1	0
Number Employed 92-365 Days with Firm	2	3
Number Employed 366+ Days with Firm	28	29
Associated Medicaid Clients	82	83
Family Medical/Pregnant Women	6	6
Children's Medical and SCHIP	58	59
New Adult	17	17
Persons with Disabilities	1	1
Other Coverage	0	0
Monthly Medical and MH Expenditures - All Funds	\$20,738	\$20,923
General Fund-Federal	\$13,843	\$13,935
General Fund-State and Other Sources	\$6,896	\$6,988

DATA SOURCES: This report is based on the analysis of Automated Client Eligibility System (ACES) employer name data linked to ProviderOne eligibility data. ACES employer name information does not permit the identification of separately owned franchises operating under the same business name. The employer name information used in this report is self-reported; it is not a required element of the application for public assistance and is not independently verified by DSHS.

734. DEPLOY HR

Clients and non-clients with dependents with Washington Apple Health coverage, by type of coverage

Associated Washington Apple Health (Medicaid) clients and estimated medical and mental health expenditures PREPARED BY: DSHS Research and Data Analysis Division, October 2021

Employed Medicaid clients and their Medicaid-covered dependents

	January 2021	April 2021
Number of Employed Clients	22	28
Number Employed 0-91 Days with Firm	2	2
Number Employed 92-365 Days with Firm	6	7
Number Employed 366+ Days with Firm	14	19
Associated Medicaid Clients	41	61
Family Medical/Pregnant Women	5	10
Children's Medical and SCHIP	16	29
New Adult	19	21
Persons with Disabilities	0	0
Other Coverage	1	1
Monthly Medical and MH Expenditures - All Funds	\$12,978	\$18,283
General Fund-Federal	\$10,058	\$13,093
General Fund-State and Other Sources	\$2,920	\$5,190

Non-client individuals with dependents with Medicaid coverage

	January 2021	April 2021
Number of Employed Non-Clients	7	6
Number Employed 0-91 Days with Firm	0	0
Number Employed 92-365 Days with Firm	2	1
Number Employed 366+ Days with Firm	5	5
Associated Medicaid Clients	21	17
Family Medical/Pregnant Women	1	1
Children's Medical and SCHIP	20	16
New Adult	0	0
Persons with Disabilities	0	0
Other Coverage	0	0
Monthly Medical and MH Expenditures - All Funds	\$4,117	\$3,378
General Fund-Federal	\$2,059	\$1,689
General Fund-State and Other Sources	\$2,059	\$1,689

TOTAL

	January 2021	April 2021
Number of Employed Clients/Non-Clients	29	34
Number Employed 0-91 Days with Firm	2	2
Number Employed 92-365 Days with Firm	8	8
Number Employed 366+ Days with Firm	19	24
Associated Medicaid Clients	62	78
Family Medical/Pregnant Women	6	11
Children's Medical and SCHIP	36	45
New Adult	19	21
Persons with Disabilities	0	0
Other Coverage	1	1
Monthly Medical and MH Expenditures - All Funds	\$17,095	\$21,661
General Fund-Federal	\$12,117	\$14,782
General Fund-State and Other Sources	\$4,979	\$6,879

DATA SOURCES: This report is based on the analysis of Automated Client Eligibility System (ACES) employer name data linked to ProviderOne eligibility data. ACES employer name information does not permit the identification of separately owned franchises operating under the same business name. The employer name information used in this report is self-reported; it is not a required element of the application for public assistance and is not independently verified by DSHS.

734. HOPELINK

Clients and non-clients with dependents with Washington Apple Health coverage, by type of coverage

Associated Washington Apple Health (Medicaid) clients and estimated medical and mental health expenditures PREPARED BY: DSHS Research and Data Analysis Division, October 2021

Employed Medicaid clients and their Medicaid-covered dependents

	January 2021	April 2021
Number of Employed Clients	12	12
Number Employed 0-91 Days with Firm	1	0
Number Employed 92-365 Days with Firm	4	5
Number Employed 366+ Days with Firm	7	7
Associated Medicaid Clients	32	34
Family Medical/Pregnant Women	5	5
Children's Medical and SCHIP	17	19
New Adult	10	10
Persons with Disabilities	0	0
Other Coverage	0	0
Monthly Medical and MH Expenditures - All Funds	\$9,235	\$9,605
General Fund-Federal	\$6,532	\$6,716
General Fund-State and Other Sources	\$2,703	\$2,888

Non-client individuals with dependents with Medicaid coverage

	January 2021	April 2021
Number of Employed Non-Clients	19	20
Number Employed 0-91 Days with Firm	0	0
Number Employed 92-365 Days with Firm	1	1
Number Employed 366+ Days with Firm	18	19
Associated Medicaid Clients	37	38
Family Medical/Pregnant Women	1	1
Children's Medical and SCHIP	36	35
New Adult	0	2
Persons with Disabilities	0	0
Other Coverage	0	0
Monthly Medical and MH Expenditures - All Funds	\$7,064	\$7,673
General Fund-Federal	\$3,696	\$4,439
General Fund-State and Other Sources	\$3,367	\$3,234

TOTAL

	January 2021	April 2021
Number of Employed Clients/Non-Clients	31	32
Number Employed 0-91 Days with Firm	1	0
Number Employed 92-365 Days with Firm	5	6
Number Employed 366+ Days with Firm	25	26
Associated Medicaid Clients	69	72
Family Medical/Pregnant Women	6	6
Children's Medical and SCHIP	53	54
New Adult	10	12
Persons with Disabilities	0	0
Other Coverage	0	0
Monthly Medical and MH Expenditures - All Funds	\$16,298	\$17,277
General Fund-Federal	\$10,228	\$11,155
General Fund-State and Other Sources	\$6,070	\$6,122

DATA SOURCES: This report is based on the analysis of Automated Client Eligibility System (ACES) employer name data linked to ProviderOne eligibility data. ACES employer name information does not permit the identification of separately owned franchises operating under the same business name. The employer name information used in this report is self-reported; it is not a required element of the application for public assistance and is not independently verified by DSHS.

734. LIFE FORCE SERVICES

Clients and non-clients with dependents with Washington Apple Health coverage, by type of coverage

Associated Washington Apple Health (Medicaid) clients and estimated medical and mental health expenditures PREPARED BY: DSHS Research and Data Analysis Division, October 2021

Employed Medicaid clients and their Medicaid-covered dependents

	January 2021	April 2021
Number of Employed Clients	20	19
Number Employed 0-91 Days with Firm	0	1
Number Employed 92-365 Days with Firm	5	3
Number Employed 366+ Days with Firm	15	15
Associated Medicaid Clients	46	46
Family Medical/Pregnant Women	8	6
Children's Medical and SCHIP	24	25
New Adult	14	15
Persons with Disabilities	0	0
Other Coverage	0	0
Monthly Medical and MH Expenditures - All Funds	\$13,383	\$13,310
General Fund-Federal	\$9,426	\$9,581
General Fund-State and Other Sources	\$3,957	\$3,729

Non-client individuals with dependents with Medicaid coverage

	January 2021	April 2021
Number of Employed Non-Clients	12	12
Number Employed 0-91 Days with Firm	0	0
Number Employed 92-365 Days with Firm	1	0
Number Employed 366+ Days with Firm	11	12
Associated Medicaid Clients	25	25
Family Medical/Pregnant Women	1	0
Children's Medical and SCHIP	22	22
New Adult	2	3
Persons with Disabilities	0	0
Other Coverage	0	0
Monthly Medical and MH Expenditures - All Funds	\$5,283	\$5,259
General Fund-Federal	\$3,052	\$3,258
General Fund-State and Other Sources	\$2,231	\$2,000

TOTAL

	January 2021	April 2021
Number of Employed Clients/Non-Clients	32	31
Number Employed 0-91 Days with Firm	0	1
Number Employed 92-365 Days with Firm	6	3
Number Employed 366+ Days with Firm	26	27
Associated Medicaid Clients	71	71
Family Medical/Pregnant Women	9	6
Children's Medical and SCHIP	46	47
New Adult	16	18
Persons with Disabilities	0	0
Other Coverage	0	0
Monthly Medical and MH Expenditures - All Funds	\$18,666	\$18,568
General Fund-Federal	\$12,478	\$12,839
General Fund-State and Other Sources	\$6,188	\$5,729

DATA SOURCES: This report is based on the analysis of Automated Client Eligibility System (ACES) employer name data linked to ProviderOne eligibility data. ACES employer name information does not permit the identification of separately owned franchises operating under the same business name. The employer name information used in this report is self-reported; it is not a required element of the application for public assistance and is not independently verified by DSHS.

734. LOWER ELWHA KLALLAM TRIBE

Clients and non-clients with dependents with Washington Apple Health coverage, by type of coverage

Associated Washington Apple Health (Medicaid) clients and estimated medical and mental health expenditures PREPARED BY: DSHS Research and Data Analysis Division, October 2021

Employed Medicaid clients and their Medicaid-covered dependents

	January 2021	April 2021
Number of Employed Clients	18	19
Number Employed 0-91 Days with Firm	0	3
Number Employed 92-365 Days with Firm	4	2
Number Employed 366+ Days with Firm	14	14
Associated Medicaid Clients	53	55
Family Medical/Pregnant Women	7	5
Children's Medical and SCHIP	35	35
New Adult	11	15
Persons with Disabilities	0	0
Other Coverage	0	0
Monthly Medical and MH Expenditures - All Funds	\$13,803	\$14,556
General Fund-Federal	\$9,007	\$10,149
General Fund-State and Other Sources	\$4,796	\$4,407

Non-client individuals with dependents with Medicaid coverage

	January 2021	April 2021
Number of Employed Non-Clients	12	14
Number Employed 0-91 Days with Firm	0	1
Number Employed 92-365 Days with Firm	0	0
Number Employed 366+ Days with Firm	12	13
Associated Medicaid Clients	25	29
Family Medical/Pregnant Women	0	0
Children's Medical and SCHIP	24	28
New Adult	1	1
Persons with Disabilities	0	0
Other Coverage	0	0
Monthly Medical and MH Expenditures - All Funds	\$4,821	\$5,555
General Fund-Federal	\$2,794	\$3,243
General Fund-State and Other Sources	\$2,027	\$2,312

TOTAL

	January 2021	April 2021
Number of Employed Clients/Non-Clients	30	33
Number Employed 0-91 Days with Firm	0	4
Number Employed 92-365 Days with Firm	4	2
Number Employed 366+ Days with Firm	26	27
Associated Medicaid Clients	78	84
Family Medical/Pregnant Women	7	5
Children's Medical and SCHIP	59	63
New Adult	12	16
Persons with Disabilities	0	0
Other Coverage	0	0
Monthly Medical and MH Expenditures - All Funds	\$18,624	\$20,111
General Fund-Federal	\$11,801	\$13,392
General Fund-State and Other Sources	\$6,823	\$6,718

DATA SOURCES: This report is based on the analysis of Automated Client Eligibility System (ACES) employer name data linked to ProviderOne eligibility data. ACES employer name information does not permit the identification of separately owned franchises operating under the same business name. The employer name information used in this report is self-reported; it is not a required element of the application for public assistance and is not independently verified by DSHS.

734. MEMORIAL HOSPITAL

Clients and non-clients with dependents with Washington Apple Health coverage, by type of coverage

Associated Washington Apple Health (Medicaid) clients and estimated medical and mental health expenditures PREPARED BY: DSHS Research and Data Analysis Division, October 2021

Employed Medicaid clients and their Medicaid-covered dependents

	January 2021	April 2021
Number of Employed Clients	16	14
Number Employed 0-91 Days with Firm	0	0
Number Employed 92-365 Days with Firm	1	0
Number Employed 366+ Days with Firm	15	14
Associated Medicaid Clients	36	31
Family Medical/Pregnant Women	4	2
Children's Medical and SCHIP	21	18
New Adult	10	10
Persons with Disabilities	1	1
Other Coverage	0	0
Monthly Medical and MH Expenditures - All Funds	\$9,730	\$8,333
General Fund-Federal	\$6,779	\$6,081
General Fund-State and Other Sources	\$2,951	\$2,253

Non-client individuals with dependents with Medicaid coverage

	January 2021	April 2021
Number of Employed Non-Clients	17	16
Number Employed 0-91 Days with Firm	0	0
Number Employed 92-365 Days with Firm	0	0
Number Employed 366+ Days with Firm	17	16
Associated Medicaid Clients	29	28
Family Medical/Pregnant Women	0	0
Children's Medical and SCHIP	29	28
New Adult	0	0
Persons with Disabilities	0	0
Other Coverage	0	0
Monthly Medical and MH Expenditures - All Funds	\$5,338	\$5,162
General Fund-Federal	\$2,998	\$2,773
General Fund-State and Other Sources	\$2,339	\$2,389

TOTAL

	January 2021	April 2021
Number of Employed Clients/Non-Clients	33	30
Number Employed 0-91 Days with Firm	0	0
Number Employed 92-365 Days with Firm	1	0
Number Employed 366+ Days with Firm	32	30
Associated Medicaid Clients	65	59
Family Medical/Pregnant Women	4	2
Children's Medical and SCHIP	50	46
New Adult	10	10
Persons with Disabilities	1	1
Other Coverage	0	0
Monthly Medical and MH Expenditures - All Funds	\$15,067	\$13,495
General Fund-Federal	\$9,777	\$8,854
General Fund-State and Other Sources	\$5,290	\$4,641

DATA SOURCES: This report is based on the analysis of Automated Client Eligibility System (ACES) employer name data linked to ProviderOne eligibility data. ACES employer name information does not permit the identification of separately owned franchises operating under the same business name. The employer name information used in this report is self-reported; it is not a required element of the application for public assistance and is not independently verified by DSHS.

734. PEOPLE FOR PEOPLE

Clients and non-clients with dependents with Washington Apple Health coverage, by type of coverage

Associated Washington Apple Health (Medicaid) clients and estimated medical and mental health expenditures PREPARED BY: DSHS Research and Data Analysis Division, October 2021

Employed Medicaid clients and their Medicaid-covered dependents

	January 2021	April 2021
Number of Employed Clients	17	18
Number Employed 0-91 Days with Firm	2	3
Number Employed 92-365 Days with Firm	6	3
Number Employed 366+ Days with Firm	9	12
Associated Medicaid Clients	30	36
Family Medical/Pregnant Women	4	6
Children's Medical and SCHIP	13	19
New Adult	11	10
Persons with Disabilities	2	1
Other Coverage	0	0
Monthly Medical and MH Expenditures - All Funds	\$9,930	\$10,754
General Fund-Federal	\$7,070	\$7,291
General Fund-State and Other Sources	\$2,859	\$3,463

Non-client individuals with dependents with Medicaid coverage

	January 2021	April 2021
Number of Employed Non-Clients	14	14
Number Employed 0-91 Days with Firm	0	0
Number Employed 92-365 Days with Firm	1	1
Number Employed 366+ Days with Firm	13	13
Associated Medicaid Clients	24	24
Family Medical/Pregnant Women	1	1
Children's Medical and SCHIP	22	22
New Adult	1	1
Persons with Disabilities	0	0
Other Coverage	0	0
Monthly Medical and MH Expenditures - All Funds	\$4,871	\$4,871
General Fund-Federal	\$2,847	\$2,847
General Fund-State and Other Sources	\$2,025	\$2,025

TOTAL

	January 2021	April 2021
Number of Employed Clients/Non-Clients	31	32
Number Employed 0-91 Days with Firm	2	3
Number Employed 92-365 Days with Firm	7	4
Number Employed 366+ Days with Firm	22	25
Associated Medicaid Clients	54	60
Family Medical/Pregnant Women	5	7
Children's Medical and SCHIP	35	41
New Adult	12	11
Persons with Disabilities	2	1
Other Coverage	0	0
Monthly Medical and MH Expenditures - All Funds	\$14,801	\$15,625
General Fund-Federal	\$9,917	\$10,137
General Fund-State and Other Sources	\$4,884	\$5,487

DATA SOURCES: This report is based on the analysis of Automated Client Eligibility System (ACES) employer name data linked to ProviderOne eligibility data. ACES employer name information does not permit the identification of separately owned franchises operating under the same business name. The employer name information used in this report is self-reported; it is not a required element of the application for public assistance and is not independently verified by DSHS.

734. VALLEY MANUFACTURED HOUSING

Clients and non-clients with dependents with Washington Apple Health coverage, by type of coverage

Associated Washington Apple Health (Medicaid) clients and estimated medical and mental health expenditures PREPARED BY: DSHS Research and Data Analysis Division, October 2021

Employed Medicaid clients and their Medicaid-covered dependents

	January 2021	April 2021
Number of Employed Clients	21	21
Number Employed 0-91 Days with Firm	3	1
Number Employed 92-365 Days with Firm	2	4
Number Employed 366+ Days with Firm	16	16
Associated Medicaid Clients	42	39
Family Medical/Pregnant Women	3	2
Children's Medical and SCHIP	20	18
New Adult	19	19
Persons with Disabilities	0	0
Other Coverage	0	0
Monthly Medical and MH Expenditures - All Funds	\$12,536	\$11,745
General Fund-Federal	\$9,905	\$9,509
General Fund-State and Other Sources	\$2,631	\$2,236

Non-client individuals with dependents with Medicaid coverage

	January 2021	April 2021
Number of Employed Non-Clients	11	10
Number Employed 0-91 Days with Firm	0	0
Number Employed 92-365 Days with Firm	0	0
Number Employed 366+ Days with Firm	11	10
Associated Medicaid Clients	14	11
Family Medical/Pregnant Women	0	0
Children's Medical and SCHIP	13	10
New Adult	1	1
Persons with Disabilities	0	0
Other Coverage	0	0
Monthly Medical and MH Expenditures - All Funds	\$2,801	\$2,247
General Fund-Federal	\$1,592	\$1,315
General Fund-State and Other Sources	\$1,209	\$932

TOTAL

	January 2021	April 2021
Number of Employed Clients/Non-Clients	32	31
Number Employed 0-91 Days with Firm	3	1
Number Employed 92-365 Days with Firm	2	4
Number Employed 366+ Days with Firm	27	26
Associated Medicaid Clients	56	50
Family Medical/Pregnant Women	3	2
Children's Medical and SCHIP	33	28
New Adult	20	20
Persons with Disabilities	0	0
Other Coverage	0	0
Monthly Medical and MH Expenditures - All Funds	\$15,338	\$13,992
General Fund-Federal	\$11,497	\$10,824
General Fund-State and Other Sources	\$3,841	\$3,168

DATA SOURCES: This report is based on the analysis of Automated Client Eligibility System (ACES) employer name data linked to ProviderOne eligibility data. ACES employer name information does not permit the identification of separately owned franchises operating under the same business name. The employer name information used in this report is self-reported; it is not a required element of the application for public assistance and is not independently verified by DSHS.

743. CASINO CARIBBEAN

Clients and non-clients with dependents with Washington Apple Health coverage, by type of coverage

Associated Washington Apple Health (Medicaid) clients and estimated medical and mental health expenditures PREPARED BY: DSHS Research and Data Analysis Division, October 2021

Employed Medicaid clients and their Medicaid-covered dependents

	January 2021	April 2021
Number of Employed Clients	19	19
Number Employed 0-91 Days with Firm	0	0
Number Employed 92-365 Days with Firm	3	4
Number Employed 366+ Days with Firm	16	15
Associated Medicaid Clients	43	44
Family Medical/Pregnant Women	6	6
Children's Medical and SCHIP	20	21
New Adult	17	17
Persons with Disabilities	0	0
Other Coverage	0	0
Monthly Medical and MH Expenditures - All Funds	\$13,002	\$13,187
General Fund-Federal	\$9,755	\$9,847
General Fund-State and Other Sources	\$3,247	\$3,339

Non-client individuals with dependents with Medicaid coverage

	January 2021	April 2021
Number of Employed Non-Clients	12	12
Number Employed 0-91 Days with Firm	0	0
Number Employed 92-365 Days with Firm	0	0
Number Employed 366+ Days with Firm	12	12
Associated Medicaid Clients	17	17
Family Medical/Pregnant Women	0	0
Children's Medical and SCHIP	17	17
New Adult	0	0
Persons with Disabilities	0	0
Other Coverage	0	0
Monthly Medical and MH Expenditures - All Funds	\$3,131	\$3,131
General Fund-Federal	\$1,730	\$1,730
General Fund-State and Other Sources	\$1,401	\$1,401

TOTAL

	January 2021	April 2021
Number of Employed Clients/Non-Clients	31	31
Number Employed 0-91 Days with Firm	0	0
Number Employed 92-365 Days with Firm	3	4
Number Employed 366+ Days with Firm	28	27
Associated Medicaid Clients	60	61
Family Medical/Pregnant Women	6	6
Children's Medical and SCHIP	37	38
New Adult	17	17
Persons with Disabilities	0	0
Other Coverage	0	0
Monthly Medical and MH Expenditures - All Funds	\$16,133	\$16,317
General Fund-Federal	\$11,485	\$11,577
General Fund-State and Other Sources	\$4,648	\$4,740

DATA SOURCES: This report is based on the analysis of Automated Client Eligibility System (ACES) employer name data linked to ProviderOne eligibility data. ACES employer name information does not permit the identification of separately owned franchises operating under the same business name. The employer name information used in this report is self-reported; it is not a required element of the application for public assistance and is not independently verified by DSHS.

743. CHELAN COUNTY

Clients and non-clients with dependents with Washington Apple Health coverage, by type of coverage

Associated Washington Apple Health (Medicaid) clients and estimated medical and mental health expenditures PREPARED BY: DSHS Research and Data Analysis Division, October 2021

Employed Medicaid clients and their Medicaid-covered dependents

	January 2021	April 2021
Number of Employed Clients	13	14
Number Employed 0-91 Days with Firm	0	1
Number Employed 92-365 Days with Firm	1	1
Number Employed 366+ Days with Firm	12	12
Associated Medicaid Clients	24	25
Family Medical/Pregnant Women	2	2
Children's Medical and SCHIP	12	12
New Adult	9	10
Persons with Disabilities	1	1
Other Coverage	0	0
Monthly Medical and MH Expenditures - All Funds	\$7,377	\$7,776
General Fund-Federal	\$5,411	\$5,802
General Fund-State and Other Sources	\$1,966	\$1,974

Non-client individuals with dependents with Medicaid coverage

	January 2021	April 2021
Number of Employed Non-Clients	17	18
Number Employed 0-91 Days with Firm	0	0
Number Employed 92-365 Days with Firm	1	0
Number Employed 366+ Days with Firm	16	18
Associated Medicaid Clients	42	43
Family Medical/Pregnant Women	0	1
Children's Medical and SCHIP	40	41
New Adult	2	1
Persons with Disabilities	0	0
Other Coverage	0	0
Monthly Medical and MH Expenditures - All Funds	\$8,174	\$8,385
General Fund-Federal	\$4,717	\$4,576
General Fund-State and Other Sources	\$3,457	\$3,809

TOTAL

	January 2021	April 2021
Number of Employed Clients/Non-Clients	30	32
Number Employed 0-91 Days with Firm	0	1
Number Employed 92-365 Days with Firm	2	1
Number Employed 366+ Days with Firm	28	30
Associated Medicaid Clients	66	68
Family Medical/Pregnant Women	2	3
Children's Medical and SCHIP	52	53
New Adult	11	11
Persons with Disabilities	1	1
Other Coverage	0	0
Monthly Medical and MH Expenditures - All Funds	\$15,551	\$16,160
General Fund-Federal	\$10,128	\$10,378
General Fund-State and Other Sources	\$5,423	\$5,783

DATA SOURCES: This report is based on the analysis of Automated Client Eligibility System (ACES) employer name data linked to ProviderOne eligibility data. ACES employer name information does not permit the identification of separately owned franchises operating under the same business name. The employer name information used in this report is self-reported; it is not a required element of the application for public assistance and is not independently verified by DSHS.

743. JOHN L SCOTT

Clients and non-clients with dependents with Washington Apple Health coverage, by type of coverage

Associated Washington Apple Health (Medicaid) clients and estimated medical and mental health expenditures PREPARED BY: DSHS Research and Data Analysis Division, October 2021

Employed Medicaid clients and their Medicaid-covered dependents

	January 2021	April 2021
Number of Employed Clients	23	19
Number Employed 0-91 Days with Firm	1	1
Number Employed 92-365 Days with Firm	0	1
Number Employed 366+ Days with Firm	22	17
Associated Medicaid Clients	48	41
Family Medical/Pregnant Women	7	5
Children's Medical and SCHIP	19	17
New Adult	21	19
Persons with Disabilities	1	0
Other Coverage	0	0
Monthly Medical and MH Expenditures - All Funds	\$15,561	\$12,824
General Fund-Federal	\$11,800	\$10,049
General Fund-State and Other Sources	\$3,761	\$2,775

Non-client individuals with dependents with Medicaid coverage

	January 2021	April 2021
Number of Employed Non-Clients	10	10
Number Employed 0-91 Days with Firm	0	0
Number Employed 92-365 Days with Firm	1	0
Number Employed 366+ Days with Firm	9	10
Associated Medicaid Clients	13	13
Family Medical/Pregnant Women	0	0
Children's Medical and SCHIP	12	12
New Adult	1	1
Persons with Disabilities	0	0
Other Coverage	0	0
Monthly Medical and MH Expenditures - All Funds	\$2,613	\$2,613
General Fund-Federal	\$1,553	\$1,553
General Fund-State and Other Sources	\$1,060	\$1,060

TOTAL

	January 2021	April 2021
Number of Employed Clients/Non-Clients	33	29
Number Employed 0-91 Days with Firm	1	1
Number Employed 92-365 Days with Firm	1	1
Number Employed 366+ Days with Firm	31	27
Associated Medicaid Clients	61	54
Family Medical/Pregnant Women	7	5
Children's Medical and SCHIP	31	29
New Adult	22	20
Persons with Disabilities	1	0
Other Coverage	0	0
Monthly Medical and MH Expenditures - All Funds	\$18,174	\$15,437
General Fund-Federal	\$13,353	\$11,601
General Fund-State and Other Sources	\$4,821	\$3,835

DATA SOURCES: This report is based on the analysis of Automated Client Eligibility System (ACES) employer name data linked to ProviderOne eligibility data. ACES employer name information does not permit the identification of separately owned franchises operating under the same business name. The employer name information used in this report is self-reported; it is not a required element of the application for public assistance and is not independently verified by DSHS.

743. OCEAN BEAUTY SEAFOODS

Clients and non-clients with dependents with Washington Apple Health coverage, by type of coverage

Associated Washington Apple Health (Medicaid) clients and estimated medical and mental health expenditures PREPARED BY: DSHS Research and Data Analysis Division, October 2021

Employed Medicaid clients and their Medicaid-covered dependents

	January 2021	April 2021
Number of Employed Clients	10	15
Number Employed 0-91 Days with Firm	0	0
Number Employed 92-365 Days with Firm	1	2
Number Employed 366+ Days with Firm	9	13
Associated Medicaid Clients	28	39
Family Medical/Pregnant Women	0	2
Children's Medical and SCHIP	13	18
New Adult	15	19
Persons with Disabilities	0	0
Other Coverage	0	0
Monthly Medical and MH Expenditures - All Funds	\$8,384	\$11,745
General Fund-Federal	\$7,063	\$9,509
General Fund-State and Other Sources	\$1,321	\$2,236

Non-client individuals with dependents with Medicaid coverage

	January 2021	April 2021
Number of Employed Non-Clients	17	20
Number Employed 0-91 Days with Firm	0	0
Number Employed 92-365 Days with Firm	0	0
Number Employed 366+ Days with Firm	17	20
Associated Medicaid Clients	35	38
Family Medical/Pregnant Women	0	0
Children's Medical and SCHIP	30	33
New Adult	5	5
Persons with Disabilities	0	0
Other Coverage	0	0
Monthly Medical and MH Expenditures - All Funds	\$7,477	\$8,029
General Fund-Federal	\$4,886	\$5,190
General Fund-State and Other Sources	\$2,590	\$2,839

TOTAL

	January 2021	April 2021
Number of Employed Clients/Non-Clients	27	35
Number Employed 0-91 Days with Firm	0	0
Number Employed 92-365 Days with Firm	1	2
Number Employed 366+ Days with Firm	26	33
Associated Medicaid Clients	63	77
Family Medical/Pregnant Women	0	2
Children's Medical and SCHIP	43	51
New Adult	20	24
Persons with Disabilities	0	0
Other Coverage	0	0
Monthly Medical and MH Expenditures - All Funds	\$15,861	\$19,775
General Fund-Federal	\$11,950	\$14,700
General Fund-State and Other Sources	\$3,911	\$5,075

DATA SOURCES: This report is based on the analysis of Automated Client Eligibility System (ACES) employer name data linked to ProviderOne eligibility data. ACES employer name information does not permit the identification of separately owned franchises operating under the same business name. The employer name information used in this report is self-reported; it is not a required element of the application for public assistance and is not independently verified by DSHS.

743. OUTDOOR RESEARCH

Clients and non-clients with dependents with Washington Apple Health coverage, by type of coverage

Associated Washington Apple Health (Medicaid) clients and estimated medical and mental health expenditures PREPARED BY: DSHS Research and Data Analysis Division, October 2021

Employed Medicaid clients and their Medicaid-covered dependents

	January 2021	April 2021
Number of Employed Clients	17	24
Number Employed 0-91 Days with Firm	3	1
Number Employed 92-365 Days with Firm	6	15
Number Employed 366+ Days with Firm	8	8
Associated Medicaid Clients	45	67
Family Medical/Pregnant Women	11	12
Children's Medical and SCHIP	22	35
New Adult	12	20
Persons with Disabilities	0	0
Other Coverage	0	0
Monthly Medical and MH Expenditures - All Funds	\$13,483	\$19,497
General Fund-Federal	\$9,038	\$13,577
General Fund-State and Other Sources	\$4,445	\$5,920

Non-client individuals with dependents with Medicaid coverage

	January 2021	April 2021
Number of Employed Non-Clients	10	11
Number Employed 0-91 Days with Firm	0	0
Number Employed 92-365 Days with Firm	0	1
Number Employed 366+ Days with Firm	10	10
Associated Medicaid Clients	13	13
Family Medical/Pregnant Women	0	0
Children's Medical and SCHIP	12	12
New Adult	1	1
Persons with Disabilities	0	0
Other Coverage	0	0
Monthly Medical and MH Expenditures - All Funds	\$2,613	\$2,613
General Fund-Federal	\$1,553	\$1,553
General Fund-State and Other Sources	\$1,060	\$1,060

TOTAL

	January 2021	April 2021
Number of Employed Clients/Non-Clients	27	35
Number Employed 0-91 Days with Firm	3	1
Number Employed 92-365 Days with Firm	6	16
Number Employed 366+ Days with Firm	18	18
Associated Medicaid Clients	58	80
Family Medical/Pregnant Women	11	12
Children's Medical and SCHIP	34	47
New Adult	13	21
Persons with Disabilities	0	0
Other Coverage	0	0
Monthly Medical and MH Expenditures - All Funds	\$16,096	\$22,110
General Fund-Federal	\$10,591	\$15,129
General Fund-State and Other Sources	\$5,505	\$6,980

DATA SOURCES: This report is based on the analysis of Automated Client Eligibility System (ACES) employer name data linked to ProviderOne eligibility data. ACES employer name information does not permit the identification of separately owned franchises operating under the same business name. The employer name information used in this report is self-reported; it is not a required element of the application for public assistance and is not independently verified by DSHS.



743. SKOKOMISH INDIAN TRIBE

Clients and non-clients with dependents with Washington Apple Health coverage, by type of coverage

Associated Washington Apple Health (Medicaid) clients and estimated medical and mental health expenditures PREPARED BY: DSHS Research and Data Analysis Division, October 2021

Employed Medicaid clients and their Medicaid-covered dependents

	January 2021	April 2021
Number of Employed Clients	19	17
Number Employed 0-91 Days with Firm	0	1
Number Employed 92-365 Days with Firm	2	0
Number Employed 366+ Days with Firm	17	16
Associated Medicaid Clients	50	42
Family Medical/Pregnant Women	11	6
Children's Medical and SCHIP	25	20
New Adult	13	15
Persons with Disabilities	1	1
Other Coverage	0	0
Monthly Medical and MH Expenditures - All Funds	\$15,164	\$12,932
General Fund-Federal	\$10,070	\$9,337
General Fund-State and Other Sources	\$5,094	\$3,595

Non-client individuals with dependents with Medicaid coverage

	January 2021	April 2021
Number of Employed Non-Clients	13	13
Number Employed 0-91 Days with Firm	0	0
Number Employed 92-365 Days with Firm	0	0
Number Employed 366+ Days with Firm	13	13
Associated Medicaid Clients	26	26
Family Medical/Pregnant Women	0	0
Children's Medical and SCHIP	23	22
New Adult	3	4
Persons with Disabilities	0	0
Other Coverage	0	0
Monthly Medical and MH Expenditures - All Funds	\$5,432	\$5,646
General Fund-Federal	\$3,510	\$3,808
General Fund-State and Other Sources	\$1,922	\$1,838

TOTAL

	January 2021	April 2021
Number of Employed Clients/Non-Clients	32	30
Number Employed 0-91 Days with Firm	0	1
Number Employed 92-365 Days with Firm	2	0
Number Employed 366+ Days with Firm	30	29
Associated Medicaid Clients	76	68
Family Medical/Pregnant Women	11	6
Children's Medical and SCHIP	48	42
New Adult	16	19
Persons with Disabilities	1	1
Other Coverage	0	0
Monthly Medical and MH Expenditures - All Funds	\$20,597	\$18,579
General Fund-Federal	\$13,580	\$13,146
General Fund-State and Other Sources	\$7,016	\$5,433

DATA SOURCES: This report is based on the analysis of Automated Client Eligibility System (ACES) employer name data linked to ProviderOne eligibility data. ACES employer name information does not permit the identification of separately owned franchises operating under the same business name. The employer name information used in this report is self-reported; it is not a required element of the application for public assistance and is not independently verified by DSHS.

749. ACOSTA SALES & MARKETING

Clients and non-clients with dependents with Washington Apple Health coverage, by type of coverage

Associated Washington Apple Health (Medicaid) clients and estimated medical and mental health expenditures PREPARED BY: DSHS Research and Data Analysis Division, October 2021

Employed Medicaid clients and their Medicaid-covered dependents

	January 2021	April 2021
Number of Employed Clients	25	24
Number Employed 0-91 Days with Firm	0	2
Number Employed 92-365 Days with Firm	2	1
Number Employed 366+ Days with Firm	23	21
Associated Medicaid Clients	51	49
Family Medical/Pregnant Women	4	7
Children's Medical and SCHIP	24	23
New Adult	23	19
Persons with Disabilities	0	0
Other Coverage	0	0
Monthly Medical and MH Expenditures - All Funds	\$15,291	\$14,775
General Fund-Federal	\$12,048	\$11,024
General Fund-State and Other Sources	\$3,243	\$3,751

Non-client individuals with dependents with Medicaid coverage

	January 2021	April 2021
Number of Employed Non-Clients	6	6
Number Employed 0-91 Days with Firm	0	0
Number Employed 92-365 Days with Firm	1	1
Number Employed 366+ Days with Firm	5	5
Associated Medicaid Clients	10	10
Family Medical/Pregnant Women	1	0
Children's Medical and SCHIP	7	6
New Adult	2	4
Persons with Disabilities	0	0
Other Coverage	0	0
Monthly Medical and MH Expenditures - All Funds	\$2,510	\$2,702
General Fund-Federal	\$1,666	\$2,144
General Fund-State and Other Sources	\$845	\$558

TOTAL

	January 2021	April 2021
Number of Employed Clients/Non-Clients	31	30
Number Employed 0-91 Days with Firm	0	2
Number Employed 92-365 Days with Firm	3	2
Number Employed 366+ Days with Firm	28	26
Associated Medicaid Clients	61	59
Family Medical/Pregnant Women	5	7
Children's Medical and SCHIP	31	29
New Adult	25	23
Persons with Disabilities	0	0
Other Coverage	0	0
Monthly Medical and MH Expenditures - All Funds	\$17,802	\$17,477
General Fund-Federal	\$13,714	\$13,168
General Fund-State and Other Sources	\$4,088	\$4,309

DATA SOURCES: This report is based on the analysis of Automated Client Eligibility System (ACES) employer name data linked to ProviderOne eligibility data. ACES employer name information does not permit the identification of separately owned franchises operating under the same business name. The employer name information used in this report is self-reported; it is not a required element of the application for public assistance and is not independently verified by DSHS.

749. FRESENIUS MEDICAL CARE

Clients and non-clients with dependents with Washington Apple Health coverage, by type of coverage

Associated Washington Apple Health (Medicaid) clients and estimated medical and mental health expenditures PREPARED BY: DSHS Research and Data Analysis Division, October 2021

Employed Medicaid clients and their Medicaid-covered dependents

	January 2021	April 2021
Number of Employed Clients	15	18
Number Employed 0-91 Days with Firm	2	1
Number Employed 92-365 Days with Firm	2	5
Number Employed 366+ Days with Firm	11	12
Associated Medicaid Clients	43	54
Family Medical/Pregnant Women	5	9
Children's Medical and SCHIP	25	33
New Adult	13	12
Persons with Disabilities	0	0
Other Coverage	0	0
Monthly Medical and MH Expenditures - All Funds	\$11,908	\$14,672
General Fund-Federal	\$8,470	\$9,660
General Fund-State and Other Sources	\$3,438	\$5,012

Non-client individuals with dependents with Medicaid coverage

	January 2021	April 2021
Number of Employed Non-Clients	14	14
Number Employed 0-91 Days with Firm	0	0
Number Employed 92-365 Days with Firm	0	0
Number Employed 366+ Days with Firm	14	14
Associated Medicaid Clients	28	28
Family Medical/Pregnant Women	0	0
Children's Medical and SCHIP	27	27
New Adult	0	0
Persons with Disabilities	1	1
Other Coverage	0	0
Monthly Medical and MH Expenditures - All Funds	\$5,718	\$5,718
General Fund-Federal	\$2,859	\$2,859
General Fund-State and Other Sources	\$2,859	\$2,859

TOTAL

	January 2021	April 2021
Number of Employed Clients/Non-Clients	29	32
Number Employed 0-91 Days with Firm	2	1
Number Employed 92-365 Days with Firm	2	5
Number Employed 366+ Days with Firm	25	26
Associated Medicaid Clients	71	82
Family Medical/Pregnant Women	5	9
Children's Medical and SCHIP	52	60
New Adult	13	12
Persons with Disabilities	1	1
Other Coverage	0	0
Monthly Medical and MH Expenditures - All Funds	\$17,626	\$20,390
General Fund-Federal	\$11,329	\$12,519
General Fund-State and Other Sources	\$6,297	\$7,871

DATA SOURCES: This report is based on the analysis of Automated Client Eligibility System (ACES) employer name data linked to ProviderOne eligibility data. ACES employer name information does not permit the identification of separately owned franchises operating under the same business name. The employer name information used in this report is self-reported; it is not a required element of the application for public assistance and is not independently verified by DSHS.

749. INSIGHT GLOBAL

Clients and non-clients with dependents with Washington Apple Health coverage, by type of coverage

Associated Washington Apple Health (Medicaid) clients and estimated medical and mental health expenditures PREPARED BY: DSHS Research and Data Analysis Division, October 2021

Employed Medicaid clients and their Medicaid-covered dependents

	January 2021	April 2021
Number of Employed Clients	21	27
Number Employed 0-91 Days with Firm	2	6
Number Employed 92-365 Days with Firm	9	8
Number Employed 366+ Days with Firm	10	13
Associated Medicaid Clients	46	54
Family Medical/Pregnant Women	10	10
Children's Medical and SCHIP	21	24
New Adult	15	20
Persons with Disabilities	0	0
Other Coverage	0	0
Monthly Medical and MH Expenditures - All Funds	\$14,073	\$16,622
General Fund-Federal	\$9,908	\$12,139
General Fund-State and Other Sources	\$4,166	\$4,483

Non-client individuals with dependents with Medicaid coverage

	January 2021	April 2021
Number of Employed Non-Clients	7	6
Number Employed 0-91 Days with Firm	0	0
Number Employed 92-365 Days with Firm	0	0
Number Employed 366+ Days with Firm	7	6
Associated Medicaid Clients	13	12
Family Medical/Pregnant Women	0	0
Children's Medical and SCHIP	12	11
New Adult	1	1
Persons with Disabilities	0	0
Other Coverage	0	0
Monthly Medical and MH Expenditures - All Funds	\$2,613	\$2,428
General Fund-Federal	\$1,553	\$1,460
General Fund-State and Other Sources	\$1,060	\$968

TOTAL

	January 2021	April 2021
Number of Employed Clients/Non-Clients	28	33
Number Employed 0-91 Days with Firm	2	6
Number Employed 92-365 Days with Firm	9	8
Number Employed 366+ Days with Firm	17	19
Associated Medicaid Clients	59	66
Family Medical/Pregnant Women	10	10
Children's Medical and SCHIP	33	35
New Adult	16	21
Persons with Disabilities	0	0
Other Coverage	0	0
Monthly Medical and MH Expenditures - All Funds	\$16,686	\$19,050
General Fund-Federal	\$11,461	\$13,599
General Fund-State and Other Sources	\$5,226	\$5,450

DATA SOURCES: This report is based on the analysis of Automated Client Eligibility System (ACES) employer name data linked to ProviderOne eligibility data. ACES employer name information does not permit the identification of separately owned franchises operating under the same business name. The employer name information used in this report is self-reported; it is not a required element of the application for public assistance and is not independently verified by DSHS.

749. LA PETITE ACADEMY

Clients and non-clients with dependents with Washington Apple Health coverage, by type of coverage

Associated Washington Apple Health (Medicaid) clients and estimated medical and mental health expenditures PREPARED BY: DSHS Research and Data Analysis Division, October 2021

Employed Medicaid clients and their Medicaid-covered dependents

	January 2021	April 2021
Number of Employed Clients	20	19
Number Employed 0-91 Days with Firm	1	1
Number Employed 92-365 Days with Firm	4	4
Number Employed 366+ Days with Firm	15	14
Associated Medicaid Clients	43	39
Family Medical/Pregnant Women	4	4
Children's Medical and SCHIP	23	19
New Adult	16	16
Persons with Disabilities	0	0
Other Coverage	0	0
Monthly Medical and MH Expenditures - All Funds	\$12,315	\$11,576
General Fund-Federal	\$9,220	\$8,851
General Fund-State and Other Sources	\$3,095	\$2,726

Non-client individuals with dependents with Medicaid coverage

	January 2021	April 2021
Number of Employed Non-Clients	11	11
Number Employed 0-91 Days with Firm	0	0
Number Employed 92-365 Days with Firm	2	0
Number Employed 366+ Days with Firm	9	11
Associated Medicaid Clients	16	15
Family Medical/Pregnant Women	0	0
Children's Medical and SCHIP	16	15
New Adult	0	0
Persons with Disabilities	0	0
Other Coverage	0	0
Monthly Medical and MH Expenditures - All Funds	\$2,953	\$2,769
General Fund-Federal	\$1,532	\$1,439
General Fund-State and Other Sources	\$1,422	\$1,329

TOTAL

	January 2021	April 2021
Number of Employed Clients/Non-Clients	31	30
Number Employed 0-91 Days with Firm	1	1
Number Employed 92-365 Days with Firm	6	4
Number Employed 366+ Days with Firm	24	25
Associated Medicaid Clients	59	54
Family Medical/Pregnant Women	4	4
Children's Medical and SCHIP	39	34
New Adult	16	16
Persons with Disabilities	0	0
Other Coverage	0	0
Monthly Medical and MH Expenditures - All Funds	\$15,269	\$14,345
General Fund-Federal	\$10,752	\$10,290
General Fund-State and Other Sources	\$4,517	\$4,055

DATA SOURCES: This report is based on the analysis of Automated Client Eligibility System (ACES) employer name data linked to ProviderOne eligibility data. ACES employer name information does not permit the identification of separately owned franchises operating under the same business name. The employer name information used in this report is self-reported; it is not a required element of the application for public assistance and is not independently verified by DSHS.

749. SELF ESTEEM BRANDS

Clients and non-clients with dependents with Washington Apple Health coverage, by type of coverage

Associated Washington Apple Health (Medicaid) clients and estimated medical and mental health expenditures PREPARED BY: DSHS Research and Data Analysis Division, October 2021

Employed Medicaid clients and their Medicaid-covered dependents

	January 2021	April 2021
Number of Employed Clients	20	24
Number Employed 0-91 Days with Firm	1	0
Number Employed 92-365 Days with Firm	1	2
Number Employed 366+ Days with Firm	18	22
Associated Medicaid Clients	29	36
Family Medical/Pregnant Women	5	9
Children's Medical and SCHIP	10	13
New Adult	12	12
Persons with Disabilities	2	2
Other Coverage	0	0
Monthly Medical and MH Expenditures - All Funds	\$10,195	\$12,434
General Fund-Federal	\$7,394	\$8,514
General Fund-State and Other Sources	\$2,801	\$3,920

Non-client individuals with dependents with Medicaid coverage

	January 2021	April 2021
Number of Employed Non-Clients	9	8
Number Employed 0-91 Days with Firm	0	0
Number Employed 92-365 Days with Firm	1	1
Number Employed 366+ Days with Firm	8	7
Associated Medicaid Clients	14	18
Family Medical/Pregnant Women	0	0
Children's Medical and SCHIP	14	18
New Adult	0	0
Persons with Disabilities	0	0
Other Coverage	0	0
Monthly Medical and MH Expenditures - All Funds	\$2,586	\$3,325
General Fund-Federal	\$1,320	\$1,690
General Fund-State and Other Sources	\$1,265	\$1,635

TOTAL

	January 2021	April 2021
Number of Employed Clients/Non-Clients	29	32
Number Employed 0-91 Days with Firm	1	0
Number Employed 92-365 Days with Firm	2	3
Number Employed 366+ Days with Firm	26	29
Associated Medicaid Clients	43	54
Family Medical/Pregnant Women	5	9
Children's Medical and SCHIP	24	31
New Adult	12	12
Persons with Disabilities	2	2
Other Coverage	0	0
Monthly Medical and MH Expenditures - All Funds	\$12,781	\$15,759
General Fund-Federal	\$8,715	\$10,204
General Fund-State and Other Sources	\$4,066	\$5,555

DATA SOURCES: This report is based on the analysis of Automated Client Eligibility System (ACES) employer name data linked to ProviderOne eligibility data. ACES employer name information does not permit the identification of separately owned franchises operating under the same business name. The employer name information used in this report is self-reported; it is not a required element of the application for public assistance and is not independently verified by DSHS.

749. STAFFORD HEALTHCARE

Clients and non-clients with dependents with Washington Apple Health coverage, by type of coverage

Associated Washington Apple Health (Medicaid) clients and estimated medical and mental health expenditures PREPARED BY: DSHS Research and Data Analysis Division, October 2021

Employed Medicaid clients and their Medicaid-covered dependents

	January 2021	April 2021
Number of Employed Clients	20	19
Number Employed 0-91 Days with Firm	0	1
Number Employed 92-365 Days with Firm	6	3
Number Employed 366+ Days with Firm	14	15
Associated Medicaid Clients	45	40
Family Medical/Pregnant Women	5	3
Children's Medical and SCHIP	26	22
New Adult	14	14
Persons with Disabilities	0	1
Other Coverage	0	0
Monthly Medical and MH Expenditures - All Funds	\$12,493	\$11,640
General Fund-Federal	\$8,926	\$8,500
General Fund-State and Other Sources	\$3,567	\$3,140

Non-client individuals with dependents with Medicaid coverage

	January 2021	April 2021
Number of Employed Non-Clients	11	11
Number Employed 0-91 Days with Firm	0	0
Number Employed 92-365 Days with Firm	1	0
Number Employed 366+ Days with Firm	10	11
Associated Medicaid Clients	16	16
Family Medical/Pregnant Women	0	0
Children's Medical and SCHIP	15	15
New Adult	1	1
Persons with Disabilities	0	0
Other Coverage	0	0
Monthly Medical and MH Expenditures - All Funds	\$3,167	\$3,166
General Fund-Federal	\$1,830	\$1,856
General Fund-State and Other Sources	\$1,337	\$1,309

TOTAL

	January 2021	April 2021
Number of Employed Clients/Non-Clients	31	30
Number Employed 0-91 Days with Firm	0	1
Number Employed 92-365 Days with Firm	7	3
Number Employed 366+ Days with Firm	24	26
Associated Medicaid Clients	61	56
Family Medical/Pregnant Women	5	3
Children's Medical and SCHIP	41	37
New Adult	15	15
Persons with Disabilities	0	1
Other Coverage	0	0
Monthly Medical and MH Expenditures - All Funds	\$15,661	\$14,806
General Fund-Federal	\$10,756	\$10,356
General Fund-State and Other Sources	\$4,904	\$4,449

DATA SOURCES: This report is based on the analysis of Automated Client Eligibility System (ACES) employer name data linked to ProviderOne eligibility data. ACES employer name information does not permit the identification of separately owned franchises operating under the same business name. The employer name information used in this report is self-reported; it is not a required element of the application for public assistance and is not independently verified by DSHS.

749. TAYLOR ORCHARDS LLC

Clients and non-clients with dependents with Washington Apple Health coverage, by type of coverage

Associated Washington Apple Health (Medicaid) clients and estimated medical and mental health expenditures PREPARED BY: DSHS Research and Data Analysis Division, October 2021

Employed Medicaid clients and their Medicaid-covered dependents

	January 2021	April 2021
Number of Employed Clients	3	3
Number Employed 0-91 Days with Firm	0	0
Number Employed 92-365 Days with Firm	1	0
Number Employed 366+ Days with Firm	2	3
Associated Medicaid Clients	3	3
Family Medical/Pregnant Women	0	0
Children's Medical and SCHIP	0	0
New Adult	3	3
Persons with Disabilities	0	0
Other Coverage	0	0
Monthly Medical and MH Expenditures - All Funds	\$1,196	\$1,196
General Fund-Federal	\$1,172	\$1,172
General Fund-State and Other Sources	\$24	\$24

Non-client individuals with dependents with Medicaid coverage

	January 2021	April 2021
Number of Employed Non-Clients	29	26
Number Employed 0-91 Days with Firm	0	0
Number Employed 92-365 Days with Firm	5	2
Number Employed 366+ Days with Firm	24	24
Associated Medicaid Clients	51	48
Family Medical/Pregnant Women	0	0
Children's Medical and SCHIP	47	44
New Adult	4	4
Persons with Disabilities	0	0
Other Coverage	0	0
Monthly Medical and MH Expenditures - All Funds	\$10,137	\$9,582
General Fund-Federal	\$5,804	\$5,526
General Fund-State and Other Sources	\$4,333	\$4,056

TOTAL

	January 2021	April 2021
Number of Employed Clients/Non-Clients	32	29
Number Employed 0-91 Days with Firm	0	0
Number Employed 92-365 Days with Firm	6	2
Number Employed 366+ Days with Firm	26	27
Associated Medicaid Clients	54	51
Family Medical/Pregnant Women	0	0
Children's Medical and SCHIP	47	44
New Adult	7	7
Persons with Disabilities	0	0
Other Coverage	0	0
Monthly Medical and MH Expenditures - All Funds	\$11,333	\$10,779
General Fund-Federal	\$6,976	\$6,699
General Fund-State and Other Sources	\$4,357	\$4,080

DATA SOURCES: This report is based on the analysis of Automated Client Eligibility System (ACES) employer name data linked to ProviderOne eligibility data. ACES employer name information does not permit the identification of separately owned franchises operating under the same business name. The employer name information used in this report is self-reported; it is not a required element of the application for public assistance and is not independently verified by DSHS.

756. ADAMS COUNTY

Clients and non-clients with dependents with Washington Apple Health coverage, by type of coverage

Associated Washington Apple Health (Medicaid) clients and estimated medical and mental health expenditures PREPARED BY: DSHS Research and Data Analysis Division, October 2021

Employed Medicaid clients and their Medicaid-covered dependents

	January 2021	April 2021
Number of Employed Clients	13	15
Number Employed 0-91 Days with Firm	0	0
Number Employed 92-365 Days with Firm	2	3
Number Employed 366+ Days with Firm	11	12
Associated Medicaid Clients	28	29
Family Medical/Pregnant Women	1	1
Children's Medical and SCHIP	16	16
New Adult	10	11
Persons with Disabilities	1	1
Other Coverage	0	0
Monthly Medical and MH Expenditures - All Funds	\$8,092	\$8,493
General Fund-Federal	\$5,988	\$6,352
General Fund-State and Other Sources	\$2,105	\$2,141

Non-client individuals with dependents with Medicaid coverage

	January 2021	April 2021
Number of Employed Non-Clients	16	16
Number Employed 0-91 Days with Firm	0	0
Number Employed 92-365 Days with Firm	0	0
Number Employed 366+ Days with Firm	16	16
Associated Medicaid Clients	26	26
Family Medical/Pregnant Women	0	0
Children's Medical and SCHIP	26	26
New Adult	0	0
Persons with Disabilities	0	0
Other Coverage	0	0
Monthly Medical and MH Expenditures - All Funds	\$4,803	\$4,802
General Fund-Federal	\$2,429	\$2,456
General Fund-State and Other Sources	\$2,374	\$2,346

TOTAL

	January 2021	April 2021
Number of Employed Clients/Non-Clients	29	31
Number Employed 0-91 Days with Firm	0	0
Number Employed 92-365 Days with Firm	2	3
Number Employed 366+ Days with Firm	27	28
Associated Medicaid Clients	54	55
Family Medical/Pregnant Women	1	1
Children's Medical and SCHIP	42	42
New Adult	10	11
Persons with Disabilities	1	1
Other Coverage	0	0
Monthly Medical and MH Expenditures - All Funds	\$12,896	\$13,294
General Fund-Federal	\$8,417	\$8,807
General Fund-State and Other Sources	\$4,479	\$4,487

DATA SOURCES: This report is based on the analysis of Automated Client Eligibility System (ACES) employer name data linked to ProviderOne eligibility data. ACES employer name information does not permit the identification of separately owned franchises operating under the same business name. The employer name information used in this report is self-reported; it is not a required element of the application for public assistance and is not independently verified by DSHS.

756. GRAYS HARBOR COLLEGE

Clients and non-clients with dependents with Washington Apple Health coverage, by type of coverage Associated Washington Apple Health (Medicaid) clients and estimated medical and mental health expenditures PREPARED BY: DSHS Research and Data Analysis Division, October 2021

Employed Medicaid clients and their Medicaid-covered dependents

	January 2021	April 2021
Number of Employed Clients	26	25
Number Employed 0-91 Days with Firm	1	2
Number Employed 92-365 Days with Firm	1	1
Number Employed 366+ Days with Firm	24	22
Associated Medicaid Clients	44	45
Family Medical/Pregnant Women	6	4
Children's Medical and SCHIP	18	19
New Adult	20	22
Persons with Disabilities	0	0
Other Coverage	0	0
Monthly Medical and MH Expenditures - All Funds	\$14,013	\$14,153
General Fund-Federal	\$10,835	\$11,288
General Fund-State and Other Sources	\$3,179	\$2,866

Non-client individuals with dependents with Medicaid coverage

	January 2021	April 2021
Number of Employed Non-Clients	5	4
Number Employed 0-91 Days with Firm	0	0
Number Employed 92-365 Days with Firm	0	0
Number Employed 366+ Days with Firm	5	4
Associated Medicaid Clients	6	5
Family Medical/Pregnant Women	0	0
Children's Medical and SCHIP	6	5
New Adult	0	0
Persons with Disabilities	0	0
Other Coverage	0	0
Monthly Medical and MH Expenditures - All Funds	\$1,105	\$922
General Fund-Federal	\$608	\$489
General Fund-State and Other Sources	\$498	\$434

TOTAL

	January 2021	April 2021
Number of Employed Clients/Non-Clients	31	29
Number Employed 0-91 Days with Firm	1	2
Number Employed 92-365 Days with Firm	1	1
Number Employed 366+ Days with Firm	29	26
Associated Medicaid Clients	50	50
Family Medical/Pregnant Women	6	4
Children's Medical and SCHIP	24	24
New Adult	20	22
Persons with Disabilities	0	0
Other Coverage	0	0
Monthly Medical and MH Expenditures - All Funds	\$15,118	\$15,076
General Fund-Federal	\$11,442	\$11,776
General Fund-State and Other Sources	\$3,676	\$3,299

DATA SOURCES: This report is based on the analysis of Automated Client Eligibility System (ACES) employer name data linked to ProviderOne eligibility data. ACES employer name information does not permit the identification of separately owned franchises operating under the same business name. The employer name information used in this report is self-reported; it is not a required element of the application for public assistance and is not independently verified by DSHS.

756. PENSKE CORPORATION

Clients and non-clients with dependents with Washington Apple Health coverage, by type of coverage

Associated Washington Apple Health (Medicaid) clients and estimated medical and mental health expenditures PREPARED BY: DSHS Research and Data Analysis Division, October 2021

Employed Medicaid clients and their Medicaid-covered dependents

	January 2021	April 2021
Number of Employed Clients	14	13
Number Employed 0-91 Days with Firm	1	1
Number Employed 92-365 Days with Firm	2	4
Number Employed 366+ Days with Firm	11	8
Associated Medicaid Clients	51	49
Family Medical/Pregnant Women	3	4
Children's Medical and SCHIP	30	29
New Adult	17	16
Persons with Disabilities	0	0
Other Coverage	1	0
Monthly Medical and MH Expenditures - All Funds	\$13,880	\$13,424
General Fund-Federal	\$10,271	\$9,775
General Fund-State and Other Sources	\$3,609	\$3,650

Non-client individuals with dependents with Medicaid coverage

	January 2021	April 2021
Number of Employed Non-Clients	16	17
Number Employed 0-91 Days with Firm	1	2
Number Employed 92-365 Days with Firm	3	3
Number Employed 366+ Days with Firm	12	12
Associated Medicaid Clients	55	58
Family Medical/Pregnant Women	0	0
Children's Medical and SCHIP	51	53
New Adult	4	5
Persons with Disabilities	0	0
Other Coverage	0	0
Monthly Medical and MH Expenditures - All Funds	\$11,017	\$11,780
General Fund-Federal	\$6,329	\$6,984
General Fund-State and Other Sources	\$4,688	\$4,796

TOTAL

	January 2021	April 2021
Number of Employed Clients/Non-Clients	30	30
Number Employed 0-91 Days with Firm	2	3
Number Employed 92-365 Days with Firm	5	7
Number Employed 366+ Days with Firm	23	20
Associated Medicaid Clients	106	107
Family Medical/Pregnant Women	3	4
Children's Medical and SCHIP	81	82
New Adult	21	21
Persons with Disabilities	0	0
Other Coverage	1	0
Monthly Medical and MH Expenditures - All Funds	\$24,897	\$25,204
General Fund-Federal	\$16,600	\$16,759
General Fund-State and Other Sources	\$8,297	\$8,445

DATA SOURCES: This report is based on the analysis of Automated Client Eligibility System (ACES) employer name data linked to ProviderOne eligibility data. ACES employer name information does not permit the identification of separately owned franchises operating under the same business name. The employer name information used in this report is self-reported; it is not a required element of the application for public assistance and is not independently verified by DSHS.

756. SNOHOMISH COUNTY

Clients and non-clients with dependents with Washington Apple Health coverage, by type of coverage

Associated Washington Apple Health (Medicaid) clients and estimated medical and mental health expenditures PREPARED BY: DSHS Research and Data Analysis Division, October 2021

Employed Medicaid clients and their Medicaid-covered dependents

	January 2021	April 2021
Number of Employed Clients	12	12
Number Employed 0-91 Days with Firm	0	0
Number Employed 92-365 Days with Firm	1	1
Number Employed 366+ Days with Firm	11	11
Associated Medicaid Clients	13	12
Family Medical/Pregnant Women	1	0
Children's Medical and SCHIP	2	1
New Adult	6	7
Persons with Disabilities	4	4
Other Coverage	0	0
Monthly Medical and MH Expenditures - All Funds	\$4,441	\$4,234
General Fund-Federal	\$3,369	\$3,457
General Fund-State and Other Sources	\$1,072	\$777

Non-client individuals with dependents with Medicaid coverage

	January 2021	April 2021
Number of Employed Non-Clients	17	19
Number Employed 0-91 Days with Firm	0	0
Number Employed 92-365 Days with Firm	1	1
Number Employed 366+ Days with Firm	16	18
Associated Medicaid Clients	35	38
Family Medical/Pregnant Women	1	0
Children's Medical and SCHIP	31	34
New Adult	2	3
Persons with Disabilities	1	1
Other Coverage	0	0
Monthly Medical and MH Expenditures - All Funds	\$7,669	\$8,199
General Fund-Federal	\$4,327	\$4,811
General Fund-State and Other Sources	\$3,342	\$3,388

TOTAL

	January 2021	April 2021
Number of Employed Clients/Non-Clients	29	31
Number Employed 0-91 Days with Firm	0	0
Number Employed 92-365 Days with Firm	2	2
Number Employed 366+ Days with Firm	27	29
Associated Medicaid Clients	48	50
Family Medical/Pregnant Women	2	0
Children's Medical and SCHIP	33	35
New Adult	8	10
Persons with Disabilities	5	5
Other Coverage	0	0
Monthly Medical and MH Expenditures - All Funds	\$12,110	\$12,433
General Fund-Federal	\$7,696	\$8,268
General Fund-State and Other Sources	\$4,414	\$4,165

DATA SOURCES: This report is based on the analysis of Automated Client Eligibility System (ACES) employer name data linked to ProviderOne eligibility data. ACES employer name information does not permit the identification of separately owned franchises operating under the same business name. The employer name information used in this report is self-reported; it is not a required element of the application for public assistance and is not independently verified by DSHS.

756. WASHINGTON TRUST BANK

Clients and non-clients with dependents with Washington Apple Health coverage, by type of coverage Associated Washington Apple Health (Medicaid) clients and estimated medical and mental health expenditures

PREPARED BY: DSHS Research and Data Analysis Division, October 2021

Employed Medicaid clients and their Medicaid-covered dependents

	January 2021	April 2021
Number of Employed Clients	10	11
Number Employed 0-91 Days with Firm	1	0
Number Employed 92-365 Days with Firm	1	2
Number Employed 366+ Days with Firm	8	9
Associated Medicaid Clients	28	31
Family Medical/Pregnant Women	1	3
Children's Medical and SCHIP	14	16
New Adult	12	11
Persons with Disabilities	1	1
Other Coverage	0	0
Monthly Medical and MH Expenditures - All Funds	\$8,522	\$9,331
General Fund-Federal	\$6,558	\$6,826
General Fund-State and Other Sources	\$1,964	\$2,505

Non-client individuals with dependents with Medicaid coverage

	January 2021	April 2021
Number of Employed Non-Clients	21	18
Number Employed 0-91 Days with Firm	0	0
Number Employed 92-365 Days with Firm	0	0
Number Employed 366+ Days with Firm	21	18
Associated Medicaid Clients	38	30
Family Medical/Pregnant Women	1	1
Children's Medical and SCHIP	35	27
New Adult	1	1
Persons with Disabilities	1	1
Other Coverage	0	0
Monthly Medical and MH Expenditures - All Funds	\$7,434	\$5,961
General Fund-Federal	\$4,375	\$3,556
General Fund-State and Other Sources	\$3,059	\$2,405

TOTAL

	January 2021	April 2021
Number of Employed Clients/Non-Clients	31	29
Number Employed 0-91 Days with Firm	1	0
Number Employed 92-365 Days with Firm	1	2
Number Employed 366+ Days with Firm	29	27
Associated Medicaid Clients	66	61
Family Medical/Pregnant Women	2	4
Children's Medical and SCHIP	49	43
New Adult	13	12
Persons with Disabilities	2	2
Other Coverage	0	0
Monthly Medical and MH Expenditures - All Funds	\$15,956	\$15,292
General Fund-Federal	\$10,933	\$10,382
General Fund-State and Other Sources	\$5,023	\$4,910

DATA SOURCES: This report is based on the analysis of Automated Client Eligibility System (ACES) employer name data linked to ProviderOne eligibility data. ACES employer name information does not permit the identification of separately owned franchises operating under the same business name. The employer name information used in this report is self-reported; it is not a required element of the application for public assistance and is not independently verified by DSHS.

761. ACCOUNT CONTROL TECHNOLOGY INC

Clients and non-clients with dependents with Washington Apple Health coverage, by type of coverage Associated Washington Apple Health (Medicaid) clients and estimated medical and mental health expenditures PREPARED BY: DSHS Research and Data Analysis Division, October 2021

Employed Medicaid clients and their Medicaid-covered dependents

	January 2021	April 2021
Number of Employed Clients	16	15
Number Employed 0-91 Days with Firm	0	0
Number Employed 92-365 Days with Firm	2	1
Number Employed 366+ Days with Firm	14	14
Associated Medicaid Clients	34	33
Family Medical/Pregnant Women	4	3
Children's Medical and SCHIP	20	19
New Adult	10	11
Persons with Disabilities	0	0
Other Coverage	0	0
Monthly Medical and MH Expenditures - All Funds	\$9,368	\$9,161
General Fund-Federal	\$6,598	\$6,686
General Fund-State and Other Sources	\$2,770	\$2,475

Non-client individuals with dependents with Medicaid coverage

	January 2021	April 2021
Number of Employed Non-Clients	15	13
Number Employed 0-91 Days with Firm	0	0
Number Employed 92-365 Days with Firm	0	0
Number Employed 366+ Days with Firm	15	13
Associated Medicaid Clients	24	21
Family Medical/Pregnant Women	0	0
Children's Medical and SCHIP	24	21
New Adult	0	0
Persons with Disabilities	0	0
Other Coverage	0	0
Monthly Medical and MH Expenditures - All Funds	\$4,428	\$3,874
General Fund-Federal	\$2,324	\$2,047
General Fund-State and Other Sources	\$2,104	\$1,827

TOTAL

	January 2021	April 2021
Number of Employed Clients/Non-Clients	31	28
Number Employed 0-91 Days with Firm	0	0
Number Employed 92-365 Days with Firm	2	1
Number Employed 366+ Days with Firm	29	27
Associated Medicaid Clients	58	54
Family Medical/Pregnant Women	4	3
Children's Medical and SCHIP	44	40
New Adult	10	11
Persons with Disabilities	0	0
Other Coverage	0	0
Monthly Medical and MH Expenditures - All Funds	\$13,797	\$13,035
General Fund-Federal	\$8,922	\$8,733
General Fund-State and Other Sources	\$4,874	\$4,302

DATA SOURCES: This report is based on the analysis of Automated Client Eligibility System (ACES) employer name data linked to ProviderOne eligibility data. ACES employer name information does not permit the identification of separately owned franchises operating under the same business name. The employer name information used in this report is self-reported; it is not a required element of the application for public assistance and is not independently verified by DSHS.

761. AMWAY

Clients and non-clients with dependents with Washington Apple Health coverage, by type of coverage

Associated Washington Apple Health (Medicaid) clients and estimated medical and mental health expenditures PREPARED BY: DSHS Research and Data Analysis Division, October 2021

Employed Medicaid clients and their Medicaid-covered dependents

	January 2021	April 2021
Number of Employed Clients	16	22
Number Employed 0-91 Days with Firm	1	0
Number Employed 92-365 Days with Firm	1	2
Number Employed 366+ Days with Firm	14	20
Associated Medicaid Clients	25	38
Family Medical/Pregnant Women	2	7
Children's Medical and SCHIP	13	18
New Adult	10	13
Persons with Disabilities	0	0
Other Coverage	0	0
Monthly Medical and MH Expenditures - All Funds	\$7,232	\$11,458
General Fund-Federal	\$5,530	\$8,217
General Fund-State and Other Sources	\$1,702	\$3,241

Non-client individuals with dependents with Medicaid coverage

	January 2021	April 2021
Number of Employed Non-Clients	10	11
Number Employed 0-91 Days with Firm	0	0
Number Employed 92-365 Days with Firm	0	0
Number Employed 366+ Days with Firm	10	11
Associated Medicaid Clients	14	16
Family Medical/Pregnant Women	0	0
Children's Medical and SCHIP	14	15
New Adult	0	1
Persons with Disabilities	0	0
Other Coverage	0	0
Monthly Medical and MH Expenditures - All Funds	\$2,584	\$3,167
General Fund-Federal	\$1,347	\$1,830
General Fund-State and Other Sources	\$1,237	\$1,337

TOTAL

	January 2021	April 2021
Number of Employed Clients/Non-Clients	26	33
Number Employed 0-91 Days with Firm	1	0
Number Employed 92-365 Days with Firm	1	2
Number Employed 366+ Days with Firm	24	31
Associated Medicaid Clients	39	54
Family Medical/Pregnant Women	2	7
Children's Medical and SCHIP	27	33
New Adult	10	14
Persons with Disabilities	0	0
Other Coverage	0	0
Monthly Medical and MH Expenditures - All Funds	\$9,816	\$14,626
General Fund-Federal	\$6,877	\$10,047
General Fund-State and Other Sources	\$2,939	\$4,578

DATA SOURCES: This report is based on the analysis of Automated Client Eligibility System (ACES) employer name data linked to ProviderOne eligibility data. ACES employer name information does not permit the identification of separately owned franchises operating under the same business name. The employer name information used in this report is self-reported; it is not a required element of the application for public assistance and is not independently verified by DSHS.

761. CASH AMERICA

Clients and non-clients with dependents with Washington Apple Health coverage, by type of coverage

Associated Washington Apple Health (Medicaid) clients and estimated medical and mental health expenditures PREPARED BY: DSHS Research and Data Analysis Division, October 2021

Employed Medicaid clients and their Medicaid-covered dependents

	January 2021	April 2021
Number of Employed Clients	19	18
Number Employed 0-91 Days with Firm	0	1
Number Employed 92-365 Days with Firm	4	2
Number Employed 366+ Days with Firm	15	15
Associated Medicaid Clients	39	36
Family Medical/Pregnant Women	8	7
Children's Medical and SCHIP	19	17
New Adult	12	12
Persons with Disabilities	0	0
Other Coverage	0	0
Monthly Medical and MH Expenditures - All Funds	\$11,665	\$10,875
General Fund-Federal	\$8,130	\$7,734
General Fund-State and Other Sources	\$3,536	\$3,140

Non-client individuals with dependents with Medicaid coverage

	January 2021	April 2021
Number of Employed Non-Clients	11	11
Number Employed 0-91 Days with Firm	0	0
Number Employed 92-365 Days with Firm	0	0
Number Employed 366+ Days with Firm	11	11
Associated Medicaid Clients	18	15
Family Medical/Pregnant Women	0	0
Children's Medical and SCHIP	18	14
New Adult	0	1
Persons with Disabilities	0	0
Other Coverage	0	0
Monthly Medical and MH Expenditures - All Funds	\$3,310	\$2,977
General Fund-Federal	\$1,902	\$1,817
General Fund-State and Other Sources	\$1,408	\$1,160

TOTAL

	January 2021	April 2021
Number of Employed Clients/Non-Clients	30	29
Number Employed 0-91 Days with Firm	0	1
Number Employed 92-365 Days with Firm	4	2
Number Employed 366+ Days with Firm	26	26
Associated Medicaid Clients	57	51
Family Medical/Pregnant Women	8	7
Children's Medical and SCHIP	37	31
New Adult	12	13
Persons with Disabilities	0	0
Other Coverage	0	0
Monthly Medical and MH Expenditures - All Funds	\$14,975	\$13,852
General Fund-Federal	\$10,032	\$9,551
General Fund-State and Other Sources	\$4,944	\$4,300

DATA SOURCES: This report is based on the analysis of Automated Client Eligibility System (ACES) employer name data linked to ProviderOne eligibility data. ACES employer name information does not permit the identification of separately owned franchises operating under the same business name. The employer name information used in this report is self-reported; it is not a required element of the application for public assistance and is not independently verified by DSHS.

761. CENTRAL KITSAP SCHOOL DISTRICT

Clients and non-clients with dependents with Washington Apple Health coverage, by type of coverage Associated Washington Apple Health (Medicaid) clients and estimated medical and mental health expenditures PREPARED BY: DSHS Research and Data Analysis Division, October 2021

Employed Medicaid clients and their Medicaid-covered dependents


	January 2021	April 2021
Number of Employed Clients	14	14
Number Employed 0-91 Days with Firm	0	0
Number Employed 92-365 Days with Firm	1	1
Number Employed 366+ Days with Firm	13	13
Associated Medicaid Clients	30	31
Family Medical/Pregnant Women	1	0
Children's Medical and SCHIP	16	17
New Adult	12	13
Persons with Disabilities	1	1
Other Coverage	0	0
Monthly Medical and MH Expenditures - All Funds	\$8,888	\$9,050
General Fund-Federal	\$6,796	\$7,068
General Fund-State and Other Sources	\$2,092	\$1,982

Non-client individuals with dependents with Medicaid coverage

	January 2021	April 2021
Number of Employed Non-Clients	15	16
Number Employed 0-91 Days with Firm	0	0
Number Employed 92-365 Days with Firm	1	0
Number Employed 366+ Days with Firm	14	16
Associated Medicaid Clients	28	28
Family Medical/Pregnant Women	0	0
Children's Medical and SCHIP	26	26
New Adult	1	1
Persons with Disabilities	1	1
Other Coverage	0	0
Monthly Medical and MH Expenditures - All Funds	\$5,916	\$5,919
General Fund-Federal	\$3,396	\$3,343
General Fund-State and Other Sources	\$2,519	\$2,576

TOTAL

	January 2021	April 2021
Number of Employed Clients/Non-Clients	29	30
Number Employed 0-91 Days with Firm	0	0
Number Employed 92-365 Days with Firm	2	1
Number Employed 366+ Days with Firm	27	29
Associated Medicaid Clients	58	59
Family Medical/Pregnant Women	1	0
Children's Medical and SCHIP	42	43
New Adult	13	14
Persons with Disabilities	2	2
Other Coverage	0	0
Monthly Medical and MH Expenditures - All Funds	\$14,803	\$14,970
General Fund-Federal	\$10,192	\$10,411
General Fund-State and Other Sources	\$4,611	\$4,558



761. CTS LANGUAGE LINK

Clients and non-clients with dependents with Washington Apple Health coverage, by type of coverage

Associated Washington Apple Health (Medicaid) clients and estimated medical and mental health expenditures PREPARED BY: DSHS Research and Data Analysis Division, October 2021

Employed Medicaid clients and their Medicaid-covered dependents

	January 2021	April 2021
Number of Employed Clients	20	19
Number Employed 0-91 Days with Firm	0	0
Number Employed 92-365 Days with Firm	0	0
Number Employed 366+ Days with Firm	20	19
Associated Medicaid Clients	45	42
Family Medical/Pregnant Women	1	1
Children's Medical and SCHIP	19	17
New Adult	25	24
Persons with Disabilities	0	0
Other Coverage	0	0
Monthly Medical and MH Expenditures - All Funds	\$13,902	\$13,133
General Fund-Federal	\$11,736	\$11,160
General Fund-State and Other Sources	\$2,166	\$1,973

Non-client individuals with dependents with Medicaid coverage

	January 2021	April 2021
Number of Employed Non-Clients	10	10
Number Employed 0-91 Days with Firm	0	0
Number Employed 92-365 Days with Firm	0	0
Number Employed 366+ Days with Firm	10	10
Associated Medicaid Clients	10	11
Family Medical/Pregnant Women	0	0
Children's Medical and SCHIP	10	11
New Adult	0	0
Persons with Disabilities	0	0
Other Coverage	0	0
Monthly Medical and MH Expenditures - All Funds	\$1,837	\$2,022
General Fund-Federal	\$1,083	\$1,176
General Fund-State and Other Sources	\$754	\$846

TOTAL

	January 2021	April 2021
Number of Employed Clients/Non-Clients	30	29
Number Employed 0-91 Days with Firm	0	0
Number Employed 92-365 Days with Firm	0	0
Number Employed 366+ Days with Firm	30	29
Associated Medicaid Clients	55	53
Family Medical/Pregnant Women	1	1
Children's Medical and SCHIP	29	28
New Adult	25	24
Persons with Disabilities	0	0
Other Coverage	0	0
Monthly Medical and MH Expenditures - All Funds	\$15,739	\$15,155
General Fund-Federal	\$12,819	\$12,336
General Fund-State and Other Sources	\$2,920	\$2,819

DATA SOURCES: This report is based on the analysis of Automated Client Eligibility System (ACES) employer name data linked to ProviderOne eligibility data. ACES employer name information does not permit the identification of separately owned franchises operating under the same business name. The employer name information used in this report is self-reported; it is not a required element of the application for public assistance and is not independently verified by DSHS.

761. DURHAM SCHOOL SERVICES

Clients and non-clients with dependents with Washington Apple Health coverage, by type of coverage

Associated Washington Apple Health (Medicaid) clients and estimated medical and mental health expenditures PREPARED BY: DSHS Research and Data Analysis Division, October 2021

Employed Medicaid clients and their Medicaid-covered dependents

	January 2021	April 2021
Number of Employed Clients	23	22
Number Employed 0-91 Days with Firm	0	1
Number Employed 92-365 Days with Firm	2	1
Number Employed 366+ Days with Firm	21	20
Associated Medicaid Clients	41	39
Family Medical/Pregnant Women	0	2
Children's Medical and SCHIP	15	14
New Adult	23	20
Persons with Disabilities	2	2
Other Coverage	1	1
Monthly Medical and MH Expenditures - All Funds	\$13,702	\$13,163
General Fund-Federal	\$11,193	\$10,349
General Fund-State and Other Sources	\$2,509	\$2,814

Non-client individuals with dependents with Medicaid coverage

	January 2021	April 2021
Number of Employed Non-Clients	7	7
Number Employed 0-91 Days with Firm	0	1
Number Employed 92-365 Days with Firm	0	0
Number Employed 366+ Days with Firm	7	6
Associated Medicaid Clients	9	7
Family Medical/Pregnant Women	0	0
Children's Medical and SCHIP	9	7
New Adult	0	0
Persons with Disabilities	0	0
Other Coverage	0	0
Monthly Medical and MH Expenditures - All Funds	\$1,660	\$1,290
General Fund-Federal	\$885	\$700
General Fund-State and Other Sources	\$775	\$590

TOTAL

	January 2021	April 2021
Number of Employed Clients/Non-Clients	30	29
Number Employed 0-91 Days with Firm	0	2
Number Employed 92-365 Days with Firm	2	1
Number Employed 366+ Days with Firm	28	26
Associated Medicaid Clients	50	46
Family Medical/Pregnant Women	0	2
Children's Medical and SCHIP	24	21
New Adult	23	20
Persons with Disabilities	2	2
Other Coverage	1	1
Monthly Medical and MH Expenditures - All Funds	\$15,362	\$14,454
General Fund-Federal	\$12,078	\$11,049
General Fund-State and Other Sources	\$3,284	\$3,404

761. FARWEST TAXI

Clients and non-clients with dependents with Washington Apple Health coverage, by type of coverage

Associated Washington Apple Health (Medicaid) clients and estimated medical and mental health expenditures PREPARED BY: DSHS Research and Data Analysis Division, October 2021

Employed Medicaid clients and their Medicaid-covered dependents


	January 2021	April 2021
Number of Employed Clients	21	22
Number Employed 0-91 Days with Firm	0	0
Number Employed 92-365 Days with Firm	0	0
Number Employed 366+ Days with Firm	21	22
Associated Medicaid Clients	59	61
Family Medical/Pregnant Women	3	3
Children's Medical and SCHIP	23	25
New Adult	33	33
Persons with Disabilities	0	0
Other Coverage	0	0
Monthly Medical and MH Expenditures - All Funds	\$18,673	\$19,043
General Fund-Federal	\$15,653	\$15,838
General Fund-State and Other Sources	\$3,020	\$3,205

Non-client individuals with dependents with Medicaid coverage

	January 2021	April 2021
Number of Employed Non-Clients	9	7
Number Employed 0-91 Days with Firm	0	0
Number Employed 92-365 Days with Firm	0	0
Number Employed 366+ Days with Firm	9	7
Associated Medicaid Clients	17	12
Family Medical/Pregnant Women	0	0
Children's Medical and SCHIP	15	10
New Adult	2	2
Persons with Disabilities	0	0
Other Coverage	0	0
Monthly Medical and MH Expenditures - All Funds	\$3,566	\$2,644
General Fund-Federal	\$2,221	\$1,732
General Fund-State and Other Sources	\$1,345	\$912

TOTAL

	January 2021	April 2021
Number of Employed Clients/Non-Clients	30	29
Number Employed 0-91 Days with Firm	0	0
Number Employed 92-365 Days with Firm	0	0
Number Employed 366+ Days with Firm	30	29
Associated Medicaid Clients	76	73
Family Medical/Pregnant Women	3	3
Children's Medical and SCHIP	38	35
New Adult	35	35
Persons with Disabilities	0	0
Other Coverage	0	0
Monthly Medical and MH Expenditures - All Funds	\$22,239	\$21,687
General Fund-Federal	\$17,874	\$17,570
General Fund-State and Other Sources	\$4,366	\$4,117



761. FIRST CHOICE CHILD CARE

Clients and non-clients with dependents with Washington Apple Health coverage, by type of coverage

Associated Washington Apple Health (Medicaid) clients and estimated medical and mental health expenditures PREPARED BY: DSHS Research and Data Analysis Division, October 2021

Employed Medicaid clients and their Medicaid-covered dependents

	January 2021	April 2021
Number of Employed Clients	21	25
Number Employed 0-91 Days with Firm	1	3
Number Employed 92-365 Days with Firm	5	4
Number Employed 366+ Days with Firm	15	18
Associated Medicaid Clients	38	44
Family Medical/Pregnant Women	5	4
Children's Medical and SCHIP	14	19
New Adult	14	16
Persons with Disabilities	2	2
Other Coverage	3	3
Monthly Medical and MH Expenditures - All Funds	\$12,675	\$14,161
General Fund-Federal	\$8,829	\$9,954
General Fund-State and Other Sources	\$3,847	\$4,207

Non-client individuals with dependents with Medicaid coverage

	January 2021	April 2021
Number of Employed Non-Clients	5	8
Number Employed 0-91 Days with Firm	0	1
Number Employed 92-365 Days with Firm	1	1
Number Employed 366+ Days with Firm	4	6
Associated Medicaid Clients	6	9
Family Medical/Pregnant Women	0	0
Children's Medical and SCHIP	4	7
New Adult	1	1
Persons with Disabilities	0	0
Other Coverage	1	1
Monthly Medical and MH Expenditures - All Funds	\$1,440	\$1,993
General Fund-Federal	\$851	\$1,155
General Fund-State and Other Sources	\$589	\$838

TOTAL

	January 2021	April 2021
Number of Employed Clients/Non-Clients	26	33
Number Employed 0-91 Days with Firm	1	4
Number Employed 92-365 Days with Firm	6	5
Number Employed 366+ Days with Firm	19	24
Associated Medicaid Clients	44	53
Family Medical/Pregnant Women	5	4
Children's Medical and SCHIP	18	26
New Adult	15	17
Persons with Disabilities	2	2
Other Coverage	4	4
Monthly Medical and MH Expenditures - All Funds	\$14,116	\$16,154
General Fund-Federal	\$9,680	\$11,109
General Fund-State and Other Sources	\$4,436	\$5,045



761. HOLLANDER INVESTMENTS

Clients and non-clients with dependents with Washington Apple Health coverage, by type of coverage

Associated Washington Apple Health (Medicaid) clients and estimated medical and mental health expenditures PREPARED BY: DSHS Research and Data Analysis Division, October 2021

Employed Medicaid clients and their Medicaid-covered dependents

	January 2021	April 2021
Number of Employed Clients	16	15
Number Employed 0-91 Days with Firm	0	0
Number Employed 92-365 Days with Firm	2	1
Number Employed 366+ Days with Firm	14	14
Associated Medicaid Clients	37	33
Family Medical/Pregnant Women	5	4
Children's Medical and SCHIP	19	15
New Adult	11	12
Persons with Disabilities	2	2
Other Coverage	0	0
Monthly Medical and MH Expenditures - All Funds	\$11,460	\$10,698
General Fund-Federal	\$7,835	\$7,646
General Fund-State and Other Sources	\$3,624	\$3,052

Non-client individuals with dependents with Medicaid coverage

	January 2021	April 2021
Number of Employed Non-Clients	15	13
Number Employed 0-91 Days with Firm	0	0
Number Employed 92-365 Days with Firm	0	0
Number Employed 366+ Days with Firm	15	13
Associated Medicaid Clients	29	23
Family Medical/Pregnant Women	0	0
Children's Medical and SCHIP	26	22
New Adult	3	1
Persons with Disabilities	0	0
Other Coverage	0	0
Monthly Medical and MH Expenditures - All Funds	\$5,985	\$4,446
General Fund-Federal	\$3,814	\$2,689
General Fund-State and Other Sources	\$2,171	\$1,757

TOTAL

	January 2021	April 2021
Number of Employed Clients/Non-Clients	31	28
Number Employed 0-91 Days with Firm	0	0
Number Employed 92-365 Days with Firm	2	1
Number Employed 366+ Days with Firm	29	27
Associated Medicaid Clients	66	56
Family Medical/Pregnant Women	5	4
Children's Medical and SCHIP	45	37
New Adult	14	13
Persons with Disabilities	2	2
Other Coverage	0	0
Monthly Medical and MH Expenditures - All Funds	\$17,445	\$15,144
General Fund-Federal	\$11,649	\$10,335
General Fund-State and Other Sources	\$5,796	\$4,809

DATA SOURCES: This report is based on the analysis of Automated Client Eligibility System (ACES) employer name data linked to ProviderOne eligibility data. ACES employer name information does not permit the identification of separately owned franchises operating under the same business name. The employer name information used in this report is self-reported; it is not a required element of the application for public assistance and is not independently verified by DSHS.

761. SCHWEITZER ENGINEERING LABORATORIES

Clients and non-clients with dependents with Washington Apple Health coverage, by type of coverage Associated Washington Apple Health (Medicaid) clients and estimated medical and mental health expenditures PREPARED BY: DSHS Research and Data Analysis Division, October 2021

Employed Medicaid clients and their Medicaid-covered dependents

	January 2021	April 2021
Number of Employed Clients	14	15
Number Employed 0-91 Days with Firm	0	1
Number Employed 92-365 Days with Firm	1	0
Number Employed 366+ Days with Firm	13	14
Associated Medicaid Clients	47	48
Family Medical/Pregnant Women	2	2
Children's Medical and SCHIP	26	26
New Adult	19	20
Persons with Disabilities	0	0
Other Coverage	0	0
Monthly Medical and MH Expenditures - All Funds	\$13,224	\$13,623
General Fund-Federal	\$10,249	\$10,639
General Fund-State and Other Sources	\$2,975	\$2,983

Non-client individuals with dependents with Medicaid coverage

	January 2021	April 2021
Number of Employed Non-Clients	15	15
Number Employed 0-91 Days with Firm	0	0
Number Employed 92-365 Days with Firm	0	0
Number Employed 366+ Days with Firm	15	15
Associated Medicaid Clients	35	35
Family Medical/Pregnant Women	1	1
Children's Medical and SCHIP	33	33
New Adult	1	1
Persons with Disabilities	0	0
Other Coverage	0	0
Monthly Medical and MH Expenditures - All Funds	\$6,910	\$6,910
General Fund-Federal	\$3,783	\$3,783
General Fund-State and Other Sources	\$3,126	\$3,126

TOTAL

	January 2021	April 2021
Number of Employed Clients/Non-Clients	29	30
Number Employed 0-91 Days with Firm	0	1
Number Employed 92-365 Days with Firm	1	0
Number Employed 366+ Days with Firm	28	29
Associated Medicaid Clients	82	83
Family Medical/Pregnant Women	3	3
Children's Medical and SCHIP	59	59
New Adult	20	21
Persons with Disabilities	0	0
Other Coverage	0	0
Monthly Medical and MH Expenditures - All Funds	\$20,134	\$20,532
General Fund-Federal	\$14,032	\$14,423
General Fund-State and Other Sources	\$6,101	\$6,109

DATA SOURCES: This report is based on the analysis of Automated Client Eligibility System (ACES) employer name data linked to ProviderOne eligibility data. ACES employer name information does not permit the identification of separately owned franchises operating under the same business name. The employer name information used in this report is self-reported; it is not a required element of the application for public assistance and is not independently verified by DSHS.

761. SUMNER SCHOOL DISTRICT

Clients and non-clients with dependents with Washington Apple Health coverage, by type of coverage

Associated Washington Apple Health (Medicaid) clients and estimated medical and mental health expenditures PREPARED BY: DSHS Research and Data Analysis Division, October 2021

Employed Medicaid clients and their Medicaid-covered dependents

	January 2021	April 2021
Number of Employed Clients	22	19
Number Employed 0-91 Days with Firm	0	0
Number Employed 92-365 Days with Firm	1	0
Number Employed 366+ Days with Firm	21	19
Associated Medicaid Clients	68	59
Family Medical/Pregnant Women	4	2
Children's Medical and SCHIP	37	34
New Adult	27	23
Persons with Disabilities	0	0
Other Coverage	0	0
Monthly Medical and MH Expenditures - All Funds	\$19,287	\$16,296
General Fund-Federal	\$14,839	\$12,578
General Fund-State and Other Sources	\$4,448	\$3,718

Non-client individuals with dependents with Medicaid coverage

	January 2021	April 2021
Number of Employed Non-Clients	9	9
Number Employed 0-91 Days with Firm	0	0
Number Employed 92-365 Days with Firm	0	0
Number Employed 366+ Days with Firm	9	9
Associated Medicaid Clients	14	14
Family Medical/Pregnant Women	0	0
Children's Medical and SCHIP	13	12
New Adult	1	2
Persons with Disabilities	0	0
Other Coverage	0	0
Monthly Medical and MH Expenditures - All Funds	\$2,800	\$3,014
General Fund-Federal	\$1,619	\$1,917
General Fund-State and Other Sources	\$1,181	\$1,096

TOTAL

	January 2021	April 2021
Number of Employed Clients/Non-Clients	31	28
Number Employed 0-91 Days with Firm	0	0
Number Employed 92-365 Days with Firm	1	0
Number Employed 366+ Days with Firm	30	28
Associated Medicaid Clients	82	73
Family Medical/Pregnant Women	4	2
Children's Medical and SCHIP	50	46
New Adult	28	25
Persons with Disabilities	0	0
Other Coverage	0	0
Monthly Medical and MH Expenditures - All Funds	\$22,087	\$19,309
General Fund-Federal	\$16,458	\$14,495
General Fund-State and Other Sources	\$5,629	\$4,815

772. COLUMBIA VALLEY FRUIT

Clients and non-clients with dependents with Washington Apple Health coverage, by type of coverage

Associated Washington Apple Health (Medicaid) clients and estimated medical and mental health expenditures PREPARED BY: DSHS Research and Data Analysis Division, October 2021

Employed Medicaid clients and their Medicaid-covered dependents

	January 2021	April 2021
Number of Employed Clients	24	21
Number Employed 0-91 Days with Firm	1	0
Number Employed 92-365 Days with Firm	3	2
Number Employed 366+ Days with Firm	20	19
Associated Medicaid Clients	52	40
Family Medical/Pregnant Women	2	1
Children's Medical and SCHIP	25	18
New Adult	24	20
Persons with Disabilities	1	1
Other Coverage	0	0
Monthly Medical and MH Expenditures - All Funds	\$15,761	\$12,451
General Fund-Federal	\$12,474	\$10,054
General Fund-State and Other Sources	\$3,287	\$2,397

Non-client individuals with dependents with Medicaid coverage

	January 2021	April 2021
Number of Employed Non-Clients	6	7
Number Employed 0-91 Days with Firm	0	1
Number Employed 92-365 Days with Firm	1	0
Number Employed 366+ Days with Firm	5	6
Associated Medicaid Clients	9	11
Family Medical/Pregnant Women	0	0
Children's Medical and SCHIP	9	11
New Adult	0	0
Persons with Disabilities	0	0
Other Coverage	0	0
Monthly Medical and MH Expenditures - All Funds	\$1,662	\$1,986
General Fund-Federal	\$858	\$965
General Fund-State and Other Sources	\$803	\$1,021

TOTAL

	January 2021	April 2021
Number of Employed Clients/Non-Clients	30	28
Number Employed 0-91 Days with Firm	1	1
Number Employed 92-365 Days with Firm	4	2
Number Employed 366+ Days with Firm	25	25
Associated Medicaid Clients	61	51
Family Medical/Pregnant Women	2	1
Children's Medical and SCHIP	34	29
New Adult	24	20
Persons with Disabilities	1	1
Other Coverage	0	0
Monthly Medical and MH Expenditures - All Funds	\$17,423	\$14,437
General Fund-Federal	\$13,332	\$11,018
General Fund-State and Other Sources	\$4,090	\$3,419

DATA SOURCES: This report is based on the analysis of Automated Client Eligibility System (ACES) employer name data linked to ProviderOne eligibility data. ACES employer name information does not permit the identification of separately owned franchises operating under the same business name. The employer name information used in this report is self-reported; it is not a required element of the application for public assistance and is not independently verified by DSHS.

772. FERNDALE SCHOOL DISTRICT

Clients and non-clients with dependents with Washington Apple Health coverage, by type of coverage

Associated Washington Apple Health (Medicaid) clients and estimated medical and mental health expenditures PREPARED BY: DSHS Research and Data Analysis Division, October 2021

Employed Medicaid clients and their Medicaid-covered dependents

	January 2021	April 2021
Number of Employed Clients	15	14
Number Employed 0-91 Days with Firm	0	0
Number Employed 92-365 Days with Firm	0	0
Number Employed 366+ Days with Firm	15	14
Associated Medicaid Clients	22	21
Family Medical/Pregnant Women	3	3
Children's Medical and SCHIP	4	4
New Adult	15	14
Persons with Disabilities	0	0
Other Coverage	0	0
Monthly Medical and MH Expenditures - All Funds	\$7,984	\$7,585
General Fund-Federal	\$6,863	\$6,472
General Fund-State and Other Sources	\$1,121	\$1,113

Non-client individuals with dependents with Medicaid coverage

	January 2021	April 2021
Number of Employed Non-Clients	14	15
Number Employed 0-91 Days with Firm	0	0
Number Employed 92-365 Days with Firm	0	1
Number Employed 366+ Days with Firm	14	14
Associated Medicaid Clients	27	29
Family Medical/Pregnant Women	0	0
Children's Medical and SCHIP	25	26
New Adult	2	3
Persons with Disabilities	0	0
Other Coverage	0	0
Monthly Medical and MH Expenditures - All Funds	\$5,400	\$5,987
General Fund-Federal	\$3,357	\$3,787
General Fund-State and Other Sources	\$2,042	\$2,200

TOTAL

	January 2021	April 2021
Number of Employed Clients/Non-Clients	29	29
Number Employed 0-91 Days with Firm	0	0
Number Employed 92-365 Days with Firm	0	1
Number Employed 366+ Days with Firm	29	28
Associated Medicaid Clients	49	50
Family Medical/Pregnant Women	3	3
Children's Medical and SCHIP	29	30
New Adult	17	17
Persons with Disabilities	0	0
Other Coverage	0	0
Monthly Medical and MH Expenditures - All Funds	\$13,383	\$13,572
General Fund-Federal	\$10,220	\$10,259
General Fund-State and Other Sources	\$3,163	\$3,313

DATA SOURCES: This report is based on the analysis of Automated Client Eligibility System (ACES) employer name data linked to ProviderOne eligibility data. ACES employer name information does not permit the identification of separately owned franchises operating under the same business name. The employer name information used in this report is self-reported; it is not a required element of the application for public assistance and is not independently verified by DSHS.

772. FRONTIER BEHAVIORAL HEALTH

Clients and non-clients with dependents with Washington Apple Health coverage, by type of coverage Associated Washington Apple Health (Medicaid) clients and estimated medical and mental health expenditures PREPARED BY: DSHS Research and Data Analysis Division, October 2021

Employed Medicaid clients and their Medicaid-covered dependents

	January 2021	April 2021
Number of Employed Clients	15	15
Number Employed 0-91 Days with Firm	0	0
Number Employed 92-365 Days with Firm	2	1
Number Employed 366+ Days with Firm	13	14
Associated Medicaid Clients	37	38
Family Medical/Pregnant Women	2	2
Children's Medical and SCHIP	18	19
New Adult	17	17
Persons with Disabilities	0	0
Other Coverage	0	0
Monthly Medical and MH Expenditures - All Funds	\$10,948	\$11,133
General Fund-Federal	\$8,728	\$8,820
General Fund-State and Other Sources	\$2,220	\$2,312

Non-client individuals with dependents with Medicaid coverage

	January 2021	April 2021
Number of Employed Non-Clients	14	14
Number Employed 0-91 Days with Firm	0	0
Number Employed 92-365 Days with Firm	2	1
Number Employed 366+ Days with Firm	12	13
Associated Medicaid Clients	25	25
Family Medical/Pregnant Women	0	0
Children's Medical and SCHIP	24	24
New Adult	1	1
Persons with Disabilities	0	0
Other Coverage	0	0
Monthly Medical and MH Expenditures - All Funds	\$4,827	\$4,827
General Fund-Federal	\$2,715	\$2,715
General Fund-State and Other Sources	\$2,112	\$2,112

TOTAL

	January 2021	April 2021
Number of Employed Clients/Non-Clients	29	29
Number Employed 0-91 Days with Firm	0	0
Number Employed 92-365 Days with Firm	4	2
Number Employed 366+ Days with Firm	25	27
Associated Medicaid Clients	62	63
Family Medical/Pregnant Women	2	2
Children's Medical and SCHIP	42	43
New Adult	18	18
Persons with Disabilities	0	0
Other Coverage	0	0
Monthly Medical and MH Expenditures - All Funds	\$15,775	\$15,960
General Fund-Federal	\$11,443	\$11,535
General Fund-State and Other Sources	\$4,332	\$4,425

DATA SOURCES: This report is based on the analysis of Automated Client Eligibility System (ACES) employer name data linked to ProviderOne eligibility data. ACES employer name information does not permit the identification of separately owned franchises operating under the same business name. The employer name information used in this report is self-reported; it is not a required element of the application for public assistance and is not independently verified by DSHS.

772. HARTLEY PRODUCE

Clients and non-clients with dependents with Washington Apple Health coverage, by type of coverage

Associated Washington Apple Health (Medicaid) clients and estimated medical and mental health expenditures PREPARED BY: DSHS Research and Data Analysis Division, October 2021

Employed Medicaid clients and their Medicaid-covered dependents

	January 2021	April 2021
Number of Employed Clients	2	3
Number Employed 0-91 Days with Firm	0	1
Number Employed 92-365 Days with Firm	0	0
Number Employed 366+ Days with Firm	2	2
Associated Medicaid Clients	1	4
Family Medical/Pregnant Women	0	0
Children's Medical and SCHIP	0	3
New Adult	1	1
Persons with Disabilities	0	0
Other Coverage	0	0
Monthly Medical and MH Expenditures - All Funds	\$399	\$953
General Fund-Federal	\$391	\$668
General Fund-State and Other Sources	\$8	\$285

Non-client individuals with dependents with Medicaid coverage

	January 2021	April 2021
Number of Employed Non-Clients	27	26
Number Employed 0-91 Days with Firm	0	0
Number Employed 92-365 Days with Firm	1	1
Number Employed 366+ Days with Firm	26	25
Associated Medicaid Clients	49	47
Family Medical/Pregnant Women	0	0
Children's Medical and SCHIP	49	47
New Adult	0	0
Persons with Disabilities	0	0
Other Coverage	0	0
Monthly Medical and MH Expenditures - All Funds	\$8,966	\$8,596
General Fund-Federal	\$4,371	\$4,186
General Fund-State and Other Sources	\$4,595	\$4,410

TOTAL

	January 2021	April 2021
Number of Employed Clients/Non-Clients	29	29
Number Employed 0-91 Days with Firm	0	1
Number Employed 92-365 Days with Firm	1	1
Number Employed 366+ Days with Firm	28	27
Associated Medicaid Clients	50	51
Family Medical/Pregnant Women	0	0
Children's Medical and SCHIP	49	50
New Adult	1	1
Persons with Disabilities	0	0
Other Coverage	0	0
Monthly Medical and MH Expenditures - All Funds	\$9,365	\$9,549
General Fund-Federal	\$4,762	\$4,854
General Fund-State and Other Sources	\$4,603	\$4,695

DATA SOURCES: This report is based on the analysis of Automated Client Eligibility System (ACES) employer name data linked to ProviderOne eligibility data. ACES employer name information does not permit the identification of separately owned franchises operating under the same business name. The employer name information used in this report is self-reported; it is not a required element of the application for public assistance and is not independently verified by DSHS.

772. LIBC

Clients and non-clients with dependents with Washington Apple Health coverage, by type of coverage

Associated Washington Apple Health (Medicaid) clients and estimated medical and mental health expenditures PREPARED BY: DSHS Research and Data Analysis Division, October 2021

Employed Medicaid clients and their Medicaid-covered dependents

	January 2021	April 2021
Number of Employed Clients	19	18
Number Employed 0-91 Days with Firm	0	0
Number Employed 92-365 Days with Firm	3	3
Number Employed 366+ Days with Firm	16	15
Associated Medicaid Clients	56	54
Family Medical/Pregnant Women	7	6
Children's Medical and SCHIP	36	35
New Adult	13	13
Persons with Disabilities	0	0
Other Coverage	0	0
Monthly Medical and MH Expenditures - All Funds	\$14,740	\$14,134
General Fund-Federal	\$9,802	\$9,499
General Fund-State and Other Sources	\$4,938	\$4,635

Non-client individuals with dependents with Medicaid coverage

	January 2021	April 2021
Number of Employed Non-Clients	11	10
Number Employed 0-91 Days with Firm	0	0
Number Employed 92-365 Days with Firm	0	0
Number Employed 366+ Days with Firm	11	10
Associated Medicaid Clients	18	15
Family Medical/Pregnant Women	0	0
Children's Medical and SCHIP	18	15
New Adult	0	0
Persons with Disabilities	0	0
Other Coverage	0	0
Monthly Medical and MH Expenditures - All Funds	\$3,321	\$2,769
General Fund-Federal	\$1,743	\$1,439
General Fund-State and Other Sources	\$1,578	\$1,329

TOTAL

	January 2021	April 2021
Number of Employed Clients/Non-Clients	30	28
Number Employed 0-91 Days with Firm	0	0
Number Employed 92-365 Days with Firm	3	3
Number Employed 366+ Days with Firm	27	25
Associated Medicaid Clients	74	69
Family Medical/Pregnant Women	7	6
Children's Medical and SCHIP	54	50
New Adult	13	13
Persons with Disabilities	0	0
Other Coverage	0	0
Monthly Medical and MH Expenditures - All Funds	\$18,061	\$16,903
General Fund-Federal	\$11,545	\$10,939
General Fund-State and Other Sources	\$6,516	\$5,964

DATA SOURCES: This report is based on the analysis of Automated Client Eligibility System (ACES) employer name data linked to ProviderOne eligibility data. ACES employer name information does not permit the identification of separately owned franchises operating under the same business name. The employer name information used in this report is self-reported; it is not a required element of the application for public assistance and is not independently verified by DSHS.

772. PACIFIC BUILDING SERVICES

Clients and non-clients with dependents with Washington Apple Health coverage, by type of coverage

Associated Washington Apple Health (Medicaid) clients and estimated medical and mental health expenditures PREPARED BY: DSHS Research and Data Analysis Division, October 2021

Employed Medicaid clients and their Medicaid-covered dependents

	January 2021	April 2021
Number of Employed Clients	11	11
Number Employed 0-91 Days with Firm	1	0
Number Employed 92-365 Days with Firm	6	5
Number Employed 366+ Days with Firm	4	6
Associated Medicaid Clients	21	21
Family Medical/Pregnant Women	0	0
Children's Medical and SCHIP	8	8
New Adult	13	13
Persons with Disabilities	0	0
Other Coverage	0	0
Monthly Medical and MH Expenditures - All Funds	\$6,662	\$6,662
General Fund-Federal	\$5,819	\$5,819
General Fund-State and Other Sources	\$843	\$843

Non-client individuals with dependents with Medicaid coverage

	January 2021	April 2021
Number of Employed Non-Clients	18	18
Number Employed 0-91 Days with Firm	1	2
Number Employed 92-365 Days with Firm	3	2
Number Employed 366+ Days with Firm	14	14
Associated Medicaid Clients	34	35
Family Medical/Pregnant Women	0	0
Children's Medical and SCHIP	33	33
New Adult	1	2
Persons with Disabilities	0	0
Other Coverage	0	0
Monthly Medical and MH Expenditures - All Funds	\$6,492	\$6,891
General Fund-Federal	\$3,520	\$3,911
General Fund-State and Other Sources	\$2,972	\$2,980

TOTAL

	January 2021	April 2021
Number of Employed Clients/Non-Clients	29	29
Number Employed 0-91 Days with Firm	2	2
Number Employed 92-365 Days with Firm	9	7
Number Employed 366+ Days with Firm	18	20
Associated Medicaid Clients	55	56
Family Medical/Pregnant Women	0	0
Children's Medical and SCHIP	41	41
New Adult	14	15
Persons with Disabilities	0	0
Other Coverage	0	0
Monthly Medical and MH Expenditures - All Funds	\$13,155	\$13,553
General Fund-Federal	\$9,339	\$9,730
General Fund-State and Other Sources	\$3,815	\$3,823

DATA SOURCES: This report is based on the analysis of Automated Client Eligibility System (ACES) employer name data linked to ProviderOne eligibility data. ACES employer name information does not permit the identification of separately owned franchises operating under the same business name. The employer name information used in this report is self-reported; it is not a required element of the application for public assistance and is not independently verified by DSHS.

772. STANDARD PARKING

Clients and non-clients with dependents with Washington Apple Health coverage, by type of coverage

Associated Washington Apple Health (Medicaid) clients and estimated medical and mental health expenditures PREPARED BY: DSHS Research and Data Analysis Division, October 2021

Employed Medicaid clients and their Medicaid-covered dependents

	January 2021	April 2021
Number of Employed Clients	13	15
Number Employed 0-91 Days with Firm	0	0
Number Employed 92-365 Days with Firm	0	0
Number Employed 366+ Days with Firm	13	15
Associated Medicaid Clients	34	37
Family Medical/Pregnant Women	2	2
Children's Medical and SCHIP	17	18
New Adult	15	17
Persons with Disabilities	0	0
Other Coverage	0	0
Monthly Medical and MH Expenditures - All Funds	\$9,966	\$10,948
General Fund-Federal	\$7,854	\$8,728
General Fund-State and Other Sources	\$2,112	\$2,220

Non-client individuals with dependents with Medicaid coverage

	January 2021	April 2021
Number of Employed Non-Clients	15	15
Number Employed 0-91 Days with Firm	0	0
Number Employed 92-365 Days with Firm	0	0
Number Employed 366+ Days with Firm	15	15
Associated Medicaid Clients	24	24
Family Medical/Pregnant Women	1	1
Children's Medical and SCHIP	22	22
New Adult	1	1
Persons with Disabilities	0	0
Other Coverage	0	0
Monthly Medical and MH Expenditures - All Funds	\$4,866	\$4,866
General Fund-Federal	\$2,926	\$2,926
General Fund-State and Other Sources	\$1,939	\$1,939

TOTAL

	January 2021	April 2021
Number of Employed Clients/Non-Clients	28	30
Number Employed 0-91 Days with Firm	0	0
Number Employed 92-365 Days with Firm	0	0
Number Employed 366+ Days with Firm	28	30
Associated Medicaid Clients	58	61
Family Medical/Pregnant Women	3	3
Children's Medical and SCHIP	39	40
New Adult	16	18
Persons with Disabilities	0	0
Other Coverage	0	0
Monthly Medical and MH Expenditures - All Funds	\$14,831	\$15,813
General Fund-Federal	\$10,780	\$11,654
General Fund-State and Other Sources	\$4,051	\$4,159

DATA SOURCES: This report is based on the analysis of Automated Client Eligibility System (ACES) employer name data linked to ProviderOne eligibility data. ACES employer name information does not permit the identification of separately owned franchises operating under the same business name. The employer name information used in this report is self-reported; it is not a required element of the application for public assistance and is not independently verified by DSHS.

772. UWAJIMAYA

Clients and non-clients with dependents with Washington Apple Health coverage, by type of coverage

Associated Washington Apple Health (Medicaid) clients and estimated medical and mental health expenditures PREPARED BY: DSHS Research and Data Analysis Division, October 2021

Employed Medicaid clients and their Medicaid-covered dependents

	January 2021	April 2021
Number of Employed Clients	10	14
Number Employed 0-91 Days with Firm	0	0
Number Employed 92-365 Days with Firm	0	2
Number Employed 366+ Days with Firm	10	12
Associated Medicaid Clients	20	27
Family Medical/Pregnant Women	1	3
Children's Medical and SCHIP	6	7
New Adult	13	17
Persons with Disabilities	0	0
Other Coverage	0	0
Monthly Medical and MH Expenditures - All Funds	\$6,714	\$9,336
General Fund-Federal	\$5,845	\$7,922
General Fund-State and Other Sources	\$869	\$1,414

Non-client individuals with dependents with Medicaid coverage

	January 2021	April 2021
Number of Employed Non-Clients	18	16
Number Employed 0-91 Days with Firm	0	0
Number Employed 92-365 Days with Firm	1	0
Number Employed 366+ Days with Firm	17	16
Associated Medicaid Clients	29	24
Family Medical/Pregnant Women	1	0
Children's Medical and SCHIP	26	22
New Adult	1	1
Persons with Disabilities	0	0
Other Coverage	1	1
Monthly Medical and MH Expenditures - All Funds	\$5,866	\$4,705
General Fund-Federal	\$3,255	\$2,675
General Fund-State and Other Sources	\$2,611	\$2,031

TOTAL

	January 2021	April 2021
Number of Employed Clients/Non-Clients	28	30
Number Employed 0-91 Days with Firm	0	0
Number Employed 92-365 Days with Firm	1	2
Number Employed 366+ Days with Firm	27	28
Associated Medicaid Clients	49	51
Family Medical/Pregnant Women	2	3
Children's Medical and SCHIP	32	29
New Adult	14	18
Persons with Disabilities	0	0
Other Coverage	1	1
Monthly Medical and MH Expenditures - All Funds	\$12,580	\$14,041
General Fund-Federal	\$9,100	\$10,597
General Fund-State and Other Sources	\$3,479	\$3,445

DATA SOURCES: This report is based on the analysis of Automated Client Eligibility System (ACES) employer name data linked to ProviderOne eligibility data. ACES employer name information does not permit the identification of separately owned franchises operating under the same business name. The employer name information used in this report is self-reported; it is not a required element of the application for public assistance and is not independently verified by DSHS.

780. C & O NURSERY

Clients and non-clients with dependents with Washington Apple Health coverage, by type of coverage

Associated Washington Apple Health (Medicaid) clients and estimated medical and mental health expenditures PREPARED BY: DSHS Research and Data Analysis Division, October 2021

Employed Medicaid clients and their Medicaid-covered dependents

	January 2021	April 2021
Number of Employed Clients	6	6
Number Employed 0-91 Days with Firm	0	0
Number Employed 92-365 Days with Firm	1	1
Number Employed 366+ Days with Firm	5	5
Associated Medicaid Clients	11	11
Family Medical/Pregnant Women	0	0
Children's Medical and SCHIP	6	5
New Adult	5	6
Persons with Disabilities	0	0
Other Coverage	0	0
Monthly Medical and MH Expenditures - All Funds	\$3,103	\$3,317
General Fund-Federal	\$2,508	\$2,807
General Fund-State and Other Sources	\$594	\$510

Non-client individuals with dependents with Medicaid coverage

	January 2021	April 2021
Number of Employed Non-Clients	23	22
Number Employed 0-91 Days with Firm	1	1
Number Employed 92-365 Days with Firm	2	1
Number Employed 366+ Days with Firm	20	20
Associated Medicaid Clients	46	45
Family Medical/Pregnant Women	0	0
Children's Medical and SCHIP	42	40
New Adult	4	5
Persons with Disabilities	0	0
Other Coverage	0	0
Monthly Medical and MH Expenditures - All Funds	\$9,258	\$9,157
General Fund-Federal	\$5,420	\$5,311
General Fund-State and Other Sources	\$3,838	\$3,846

TOTAL

	January 2021	April 2021
Number of Employed Clients/Non-Clients	29	28
Number Employed 0-91 Days with Firm	1	1
Number Employed 92-365 Days with Firm	3	2
Number Employed 366+ Days with Firm	25	25
Associated Medicaid Clients	57	56
Family Medical/Pregnant Women	0	0
Children's Medical and SCHIP	48	45
New Adult	9	11
Persons with Disabilities	0	0
Other Coverage	0	0
Monthly Medical and MH Expenditures - All Funds	\$12,361	\$12,474
General Fund-Federal	\$7,928	\$8,118
General Fund-State and Other Sources	\$4,432	\$4,356

DATA SOURCES: This report is based on the analysis of Automated Client Eligibility System (ACES) employer name data linked to ProviderOne eligibility data. ACES employer name information does not permit the identification of separately owned franchises operating under the same business name. The employer name information used in this report is self-reported; it is not a required element of the application for public assistance and is not independently verified by DSHS.

780. CARDINAL HEALTH

Clients and non-clients with dependents with Washington Apple Health coverage, by type of coverage

Associated Washington Apple Health (Medicaid) clients and estimated medical and mental health expenditures PREPARED BY: DSHS Research and Data Analysis Division, October 2021

Employed Medicaid clients and their Medicaid-covered dependents

	January 2021	April 2021
Number of Employed Clients	14	12
Number Employed 0-91 Days with Firm	1	0
Number Employed 92-365 Days with Firm	5	4
Number Employed 366+ Days with Firm	8	8
Associated Medicaid Clients	31	24
Family Medical/Pregnant Women	3	2
Children's Medical and SCHIP	18	12
New Adult	10	10
Persons with Disabilities	0	0
Other Coverage	0	0
Monthly Medical and MH Expenditures - All Funds	\$8,578	\$7,048
General Fund-Federal	\$6,203	\$5,438
General Fund-State and Other Sources	\$2,375	\$1,610

Non-client individuals with dependents with Medicaid coverage

	January 2021	April 2021
Number of Employed Non-Clients	16	15
Number Employed 0-91 Days with Firm	0	0
Number Employed 92-365 Days with Firm	1	0
Number Employed 366+ Days with Firm	15	15
Associated Medicaid Clients	32	30
Family Medical/Pregnant Women	1	1
Children's Medical and SCHIP	29	27
New Adult	2	2
Persons with Disabilities	0	0
Other Coverage	0	0
Monthly Medical and MH Expenditures - All Funds	\$6,562	\$6,196
General Fund-Federal	\$3,911	\$3,673
General Fund-State and Other Sources	\$2,651	\$2,523

TOTAL

	January 2021	April 2021
Number of Employed Clients/Non-Clients	30	27
Number Employed 0-91 Days with Firm	1	0
Number Employed 92-365 Days with Firm	6	4
Number Employed 366+ Days with Firm	23	23
Associated Medicaid Clients	63	54
Family Medical/Pregnant Women	4	3
Children's Medical and SCHIP	47	39
New Adult	12	12
Persons with Disabilities	0	0
Other Coverage	0	0
Monthly Medical and MH Expenditures - All Funds	\$15,139	\$13,243
General Fund-Federal	\$10,114	\$9,111
General Fund-State and Other Sources	\$5,026	\$4,133

DATA SOURCES: This report is based on the analysis of Automated Client Eligibility System (ACES) employer name data linked to ProviderOne eligibility data. ACES employer name information does not permit the identification of separately owned franchises operating under the same business name. The employer name information used in this report is self-reported; it is not a required element of the application for public assistance and is not independently verified by DSHS.

780. COLUMBIA COLSTOR

Clients and non-clients with dependents with Washington Apple Health coverage, by type of coverage

Associated Washington Apple Health (Medicaid) clients and estimated medical and mental health expenditures PREPARED BY: DSHS Research and Data Analysis Division, October 2021

Employed Medicaid clients and their Medicaid-covered dependents

	January 2021	April 2021
Number of Employed Clients	6	6
Number Employed 0-91 Days with Firm	0	0
Number Employed 92-365 Days with Firm	0	0
Number Employed 366+ Days with Firm	6	6
Associated Medicaid Clients	19	20
Family Medical/Pregnant Women	3	5
Children's Medical and SCHIP	8	10
New Adult	8	5
Persons with Disabilities	0	0
Other Coverage	0	0
Monthly Medical and MH Expenditures - All Funds	\$5,932	\$5,947
General Fund-Federal	\$4,497	\$3,931
General Fund-State and Other Sources	\$1,435	\$2,017

Non-client individuals with dependents with Medicaid coverage

	January 2021	April 2021
Number of Employed Non-Clients	23	22
Number Employed 0-91 Days with Firm	0	0
Number Employed 92-365 Days with Firm	0	0
Number Employed 366+ Days with Firm	23	22
Associated Medicaid Clients	47	45
Family Medical/Pregnant Women	1	1
Children's Medical and SCHIP	45	43
New Adult	1	1
Persons with Disabilities	0	0
Other Coverage	0	0
Monthly Medical and MH Expenditures - All Funds	\$9,109	\$8,736
General Fund-Federal	\$5,158	\$5,026
General Fund-State and Other Sources	\$3,951	\$3,710

TOTAL

	January 2021	April 2021
Number of Employed Clients/Non-Clients	29	28
Number Employed 0-91 Days with Firm	0	0
Number Employed 92-365 Days with Firm	0	0
Number Employed 366+ Days with Firm	29	28
Associated Medicaid Clients	66	65
Family Medical/Pregnant Women	4	6
Children's Medical and SCHIP	53	53
New Adult	9	6
Persons with Disabilities	0	0
Other Coverage	0	0
Monthly Medical and MH Expenditures - All Funds	\$15,041	\$14,683
General Fund-Federal	\$9,655	\$8,957
General Fund-State and Other Sources	\$5,386	\$5,727

DATA SOURCES: This report is based on the analysis of Automated Client Eligibility System (ACES) employer name data linked to ProviderOne eligibility data. ACES employer name information does not permit the identification of separately owned franchises operating under the same business name. The employer name information used in this report is self-reported; it is not a required element of the application for public assistance and is not independently verified by DSHS.

780. K-L MANUFACTURING CO INC

Clients and non-clients with dependents with Washington Apple Health coverage, by type of coverage

Associated Washington Apple Health (Medicaid) clients and estimated medical and mental health expenditures PREPARED BY: DSHS Research and Data Analysis Division, October 2021

Employed Medicaid clients and their Medicaid-covered dependents

	January 2021	April 2021
Number of Employed Clients	18	17
Number Employed 0-91 Days with Firm	0	0
Number Employed 92-365 Days with Firm	5	5
Number Employed 366+ Days with Firm	13	12
Associated Medicaid Clients	55	50
Family Medical/Pregnant Women	4	2
Children's Medical and SCHIP	28	23
New Adult	23	25
Persons with Disabilities	0	0
Other Coverage	0	0
Monthly Medical and MH Expenditures - All Funds	\$16,031	\$15,062
General Fund-Federal	\$12,418	\$12,316
General Fund-State and Other Sources	\$3,613	\$2,746

Non-client individuals with dependents with Medicaid coverage

	January 2021	April 2021
Number of Employed Non-Clients	11	11
Number Employed 0-91 Days with Firm	0	0
Number Employed 92-365 Days with Firm	1	1
Number Employed 366+ Days with Firm	10	10
Associated Medicaid Clients	21	20
Family Medical/Pregnant Women	0	0
Children's Medical and SCHIP	20	19
New Adult	1	1
Persons with Disabilities	0	0
Other Coverage	0	0
Monthly Medical and MH Expenditures - All Funds	\$4,090	\$3,905
General Fund-Federal	\$2,319	\$2,226
General Fund-State and Other Sources	\$1,771	\$1,679

TOTAL

	January 2021	April 2021
Number of Employed Clients/Non-Clients	29	28
Number Employed 0-91 Days with Firm	0	0
Number Employed 92-365 Days with Firm	6	6
Number Employed 366+ Days with Firm	23	22
Associated Medicaid Clients	76	70
Family Medical/Pregnant Women	4	2
Children's Medical and SCHIP	48	42
New Adult	24	26
Persons with Disabilities	0	0
Other Coverage	0	0
Monthly Medical and MH Expenditures - All Funds	\$20,120	\$18,967
General Fund-Federal	\$14,736	\$14,542
General Fund-State and Other Sources	\$5,384	\$4,425

DATA SOURCES: This report is based on the analysis of Automated Client Eligibility System (ACES) employer name data linked to ProviderOne eligibility data. ACES employer name information does not permit the identification of separately owned franchises operating under the same business name. The employer name information used in this report is self-reported; it is not a required element of the application for public assistance and is not independently verified by DSHS.

780. MACRINA BAKERY

Clients and non-clients with dependents with Washington Apple Health coverage, by type of coverage

Associated Washington Apple Health (Medicaid) clients and estimated medical and mental health expenditures PREPARED BY: DSHS Research and Data Analysis Division, October 2021

Employed Medicaid clients and their Medicaid-covered dependents

	January 2021	April 2021
Number of Employed Clients	10	12
Number Employed 0-91 Days with Firm	0	1
Number Employed 92-365 Days with Firm	1	2
Number Employed 366+ Days with Firm	9	9
Associated Medicaid Clients	19	24
Family Medical/Pregnant Women	0	2
Children's Medical and SCHIP	7	10
New Adult	12	12
Persons with Disabilities	0	0
Other Coverage	0	0
Monthly Medical and MH Expenditures - All Funds	\$6,079	\$7,475
General Fund-Federal	\$5,336	\$6,035
General Fund-State and Other Sources	\$743	\$1,441

Non-client individuals with dependents with Medicaid coverage

	January 2021	April 2021
Number of Employed Non-Clients	17	18
Number Employed 0-91 Days with Firm	0	0
Number Employed 92-365 Days with Firm	0	0
Number Employed 366+ Days with Firm	17	18
Associated Medicaid Clients	27	29
Family Medical/Pregnant Women	0	0
Children's Medical and SCHIP	25	26
New Adult	2	3
Persons with Disabilities	0	0
Other Coverage	0	0
Monthly Medical and MH Expenditures - All Funds	\$5,411	\$5,994
General Fund-Federal	\$3,198	\$3,681
General Fund-State and Other Sources	\$2,213	\$2,313

TOTAL

	January 2021	April 2021
Number of Employed Clients/Non-Clients	27	30
Number Employed 0-91 Days with Firm	0	1
Number Employed 92-365 Days with Firm	1	2
Number Employed 366+ Days with Firm	26	27
Associated Medicaid Clients	46	53
Family Medical/Pregnant Women	0	2
Children's Medical and SCHIP	32	36
New Adult	14	15
Persons with Disabilities	0	0
Other Coverage	0	0
Monthly Medical and MH Expenditures - All Funds	\$11,489	\$13,470
General Fund-Federal	\$8,534	\$9,716
General Fund-State and Other Sources	\$2,955	\$3,754

DATA SOURCES: This report is based on the analysis of Automated Client Eligibility System (ACES) employer name data linked to ProviderOne eligibility data. ACES employer name information does not permit the identification of separately owned franchises operating under the same business name. The employer name information used in this report is self-reported; it is not a required element of the application for public assistance and is not independently verified by DSHS.

780. THE ROCK

Clients and non-clients with dependents with Washington Apple Health coverage, by type of coverage

Associated Washington Apple Health (Medicaid) clients and estimated medical and mental health expenditures PREPARED BY: DSHS Research and Data Analysis Division, October 2021

Employed Medicaid clients and their Medicaid-covered dependents

	January 2021	April 2021
Number of Employed Clients	18	20
Number Employed 0-91 Days with Firm	0	2
Number Employed 92-365 Days with Firm	4	3
Number Employed 366+ Days with Firm	14	15
Associated Medicaid Clients	31	33
Family Medical/Pregnant Women	4	6
Children's Medical and SCHIP	12	13
New Adult	14	13
Persons with Disabilities	1	1
Other Coverage	0	0
Monthly Medical and MH Expenditures - All Funds	\$10,213	\$10,841
General Fund-Federal	\$7,786	\$7,909
General Fund-State and Other Sources	\$2,427	\$2,932

Non-client individuals with dependents with Medicaid coverage

	January 2021	April 2021
Number of Employed Non-Clients	9	10
Number Employed 0-91 Days with Firm	0	0
Number Employed 92-365 Days with Firm	1	1
Number Employed 366+ Days with Firm	8	9
Associated Medicaid Clients	20	20
Family Medical/Pregnant Women	1	0
Children's Medical and SCHIP	19	19
New Adult	0	1
Persons with Disabilities	0	0
Other Coverage	0	0
Monthly Medical and MH Expenditures - All Funds	\$3,923	\$3,897
General Fund-Federal	\$2,099	\$2,332
General Fund-State and Other Sources	\$1,824	\$1,565

TOTAL

	January 2021	April 2021
Number of Employed Clients/Non-Clients	27	30
Number Employed 0-91 Days with Firm	0	2
Number Employed 92-365 Days with Firm	5	4
Number Employed 366+ Days with Firm	22	24
Associated Medicaid Clients	51	53
Family Medical/Pregnant Women	5	6
Children's Medical and SCHIP	31	32
New Adult	14	14
Persons with Disabilities	1	1
Other Coverage	0	0
Monthly Medical and MH Expenditures - All Funds	\$14,136	\$14,739
General Fund-Federal	\$9,885	\$10,241
General Fund-State and Other Sources	\$4,251	\$4,497

DATA SOURCES: This report is based on the analysis of Automated Client Eligibility System (ACES) employer name data linked to ProviderOne eligibility data. ACES employer name information does not permit the identification of separately owned franchises operating under the same business name. The employer name information used in this report is self-reported; it is not a required element of the application for public assistance and is not independently verified by DSHS.

786. ADVENTURER LP

Clients and non-clients with dependents with Washington Apple Health coverage, by type of coverage

Associated Washington Apple Health (Medicaid) clients and estimated medical and mental health expenditures PREPARED BY: DSHS Research and Data Analysis Division, October 2021

Employed Medicaid clients and their Medicaid-covered dependents

	January 2021	April 2021
Number of Employed Clients	11	11
Number Employed 0-91 Days with Firm	1	0
Number Employed 92-365 Days with Firm	2	3
Number Employed 366+ Days with Firm	8	8
Associated Medicaid Clients	33	33
Family Medical/Pregnant Women	4	4
Children's Medical and SCHIP	19	19
New Adult	10	10
Persons with Disabilities	0	0
Other Coverage	0	0
Monthly Medical and MH Expenditures - All Funds	\$9,184	\$9,184
General Fund-Federal	\$6,506	\$6,506
General Fund-State and Other Sources	\$2,678	\$2,678

Non-client individuals with dependents with Medicaid coverage

	January 2021	April 2021
Number of Employed Non-Clients	17	17
Number Employed 0-91 Days with Firm	0	0
Number Employed 92-365 Days with Firm	2	2
Number Employed 366+ Days with Firm	15	15
Associated Medicaid Clients	33	34
Family Medical/Pregnant Women	0	0
Children's Medical and SCHIP	31	32
New Adult	1	1
Persons with Disabilities	1	1
Other Coverage	0	0
Monthly Medical and MH Expenditures - All Funds	\$6,845	\$7,030
General Fund-Federal	\$3,779	\$3,871
General Fund-State and Other Sources	\$3,067	\$3,159

TOTAL

	January 2021	April 2021
Number of Employed Clients/Non-Clients	28	28
Number Employed 0-91 Days with Firm	1	0
Number Employed 92-365 Days with Firm	4	5
Number Employed 366+ Days with Firm	23	23
Associated Medicaid Clients	66	67
Family Medical/Pregnant Women	4	4
Children's Medical and SCHIP	50	51
New Adult	11	11
Persons with Disabilities	1	1
Other Coverage	0	0
Monthly Medical and MH Expenditures - All Funds	\$16,029	\$16,214
General Fund-Federal	\$10,284	\$10,377
General Fund-State and Other Sources	\$5,744	\$5,837

DATA SOURCES: This report is based on the analysis of Automated Client Eligibility System (ACES) employer name data linked to ProviderOne eligibility data. ACES employer name information does not permit the identification of separately owned franchises operating under the same business name. The employer name information used in this report is self-reported; it is not a required element of the application for public assistance and is not independently verified by DSHS.

786. CONCERNED CITIZENS

Clients and non-clients with dependents with Washington Apple Health coverage, by type of coverage

Associated Washington Apple Health (Medicaid) clients and estimated medical and mental health expenditures PREPARED BY: DSHS Research and Data Analysis Division, October 2021

Employed Medicaid clients and their Medicaid-covered dependents

	January 2021	April 2021
Number of Employed Clients	17	16
Number Employed 0-91 Days with Firm	0	0
Number Employed 92-365 Days with Firm	7	5
Number Employed 366+ Days with Firm	10	11
Associated Medicaid Clients	31	28
Family Medical/Pregnant Women	6	7
Children's Medical and SCHIP	15	13
New Adult	9	7
Persons with Disabilities	0	0
Other Coverage	1	1
Monthly Medical and MH Expenditures - All Funds	\$9,190	\$8,444
General Fund-Federal	\$6,257	\$5,501
General Fund-State and Other Sources	\$2,933	\$2,943

Non-client individuals with dependents with Medicaid coverage

	January 2021	April 2021
Number of Employed Non-Clients	12	11
Number Employed 0-91 Days with Firm	0	0
Number Employed 92-365 Days with Firm	0	0
Number Employed 366+ Days with Firm	12	11
Associated Medicaid Clients	19	18
Family Medical/Pregnant Women	0	0
Children's Medical and SCHIP	18	17
New Adult	0	0
Persons with Disabilities	1	1
Other Coverage	0	0
Monthly Medical and MH Expenditures - All Funds	\$3,503	\$3,319
General Fund-Federal	\$1,752	\$1,659
General Fund-State and Other Sources	\$1,752	\$1,659

TOTAL

	January 2021	April 2021
Number of Employed Clients/Non-Clients	29	27
Number Employed 0-91 Days with Firm	0	0
Number Employed 92-365 Days with Firm	7	5
Number Employed 366+ Days with Firm	22	22
Associated Medicaid Clients	50	46
Family Medical/Pregnant Women	6	7
Children's Medical and SCHIP	33	30
New Adult	9	7
Persons with Disabilities	1	1
Other Coverage	1	1
Monthly Medical and MH Expenditures - All Funds	\$12,693	\$11,763
General Fund-Federal	\$8,009	\$7,161
General Fund-State and Other Sources	\$4,685	\$4,602

DATA SOURCES: This report is based on the analysis of Automated Client Eligibility System (ACES) employer name data linked to ProviderOne eligibility data. ACES employer name information does not permit the identification of separately owned franchises operating under the same business name. The employer name information used in this report is self-reported; it is not a required element of the application for public assistance and is not independently verified by DSHS.

786. GENSCO INC

Clients and non-clients with dependents with Washington Apple Health coverage, by type of coverage

Associated Washington Apple Health (Medicaid) clients and estimated medical and mental health expenditures PREPARED BY: DSHS Research and Data Analysis Division, October 2021

Employed Medicaid clients and their Medicaid-covered dependents

	January 2021	April 2021
Number of Employed Clients	11	11
Number Employed 0-91 Days with Firm	1	0
Number Employed 92-365 Days with Firm	5	3
Number Employed 366+ Days with Firm	5	8
Associated Medicaid Clients	26	28
Family Medical/Pregnant Women	2	2
Children's Medical and SCHIP	14	16
New Adult	8	9
Persons with Disabilities	2	1
Other Coverage	0	0
Monthly Medical and MH Expenditures - All Funds	\$8,076	\$8,116
General Fund-Federal	\$5,569	\$5,781
General Fund-State and Other Sources	\$2,507	\$2,335

Non-client individuals with dependents with Medicaid coverage

	January 2021	April 2021
Number of Employed Non-Clients	17	17
Number Employed 0-91 Days with Firm	1	1
Number Employed 92-365 Days with Firm	2	3
Number Employed 366+ Days with Firm	14	13
Associated Medicaid Clients	45	45
Family Medical/Pregnant Women	2	3
Children's Medical and SCHIP	41	40
New Adult	2	2
Persons with Disabilities	0	0
Other Coverage	0	0
Monthly Medical and MH Expenditures - All Funds	\$9,193	\$9,430
General Fund-Federal	\$5,336	\$5,454
General Fund-State and Other Sources	\$3,857	\$3,975

TOTAL

	January 2021	April 2021
Number of Employed Clients/Non-Clients	28	28
Number Employed 0-91 Days with Firm	2	1
Number Employed 92-365 Days with Firm	7	6
Number Employed 366+ Days with Firm	19	21
Associated Medicaid Clients	71	73
Family Medical/Pregnant Women	4	5
Children's Medical and SCHIP	55	56
New Adult	10	11
Persons with Disabilities	2	1
Other Coverage	0	0
Monthly Medical and MH Expenditures - All Funds	\$17,269	\$17,546
General Fund-Federal	\$10,905	\$11,235
General Fund-State and Other Sources	\$6,364	\$6,311

DATA SOURCES: This report is based on the analysis of Automated Client Eligibility System (ACES) employer name data linked to ProviderOne eligibility data. ACES employer name information does not permit the identification of separately owned franchises operating under the same business name. The employer name information used in this report is self-reported; it is not a required element of the application for public assistance and is not independently verified by DSHS.

786. GREAT FLOORS

Clients and non-clients with dependents with Washington Apple Health coverage, by type of coverage

Associated Washington Apple Health (Medicaid) clients and estimated medical and mental health expenditures PREPARED BY: DSHS Research and Data Analysis Division, October 2021

Employed Medicaid clients and their Medicaid-covered dependents

	January 2021	April 2021
Number of Employed Clients	11	14
Number Employed 0-91 Days with Firm	0	1
Number Employed 92-365 Days with Firm	1	2
Number Employed 366+ Days with Firm	10	11
Associated Medicaid Clients	30	37
Family Medical/Pregnant Women	2	3
Children's Medical and SCHIP	12	15
New Adult	16	19
Persons with Disabilities	0	0
Other Coverage	0	0
Monthly Medical and MH Expenditures - All Funds	\$9,440	\$11,612
General Fund-Federal	\$7,783	\$9,443
General Fund-State and Other Sources	\$1,658	\$2,169

Non-client individuals with dependents with Medicaid coverage

	January 2021	April 2021
Number of Employed Non-Clients	15	16
Number Employed 0-91 Days with Firm	0	0
Number Employed 92-365 Days with Firm	0	0
Number Employed 366+ Days with Firm	15	16
Associated Medicaid Clients	24	25
Family Medical/Pregnant Women	0	1
Children's Medical and SCHIP	22	22
New Adult	2	2
Persons with Disabilities	0	0
Other Coverage	0	0
Monthly Medical and MH Expenditures - All Funds	\$4,849	\$5,270
General Fund-Federal	\$3,027	\$3,237
General Fund-State and Other Sources	\$1,822	\$2,033

TOTAL

	January 2021	April 2021
Number of Employed Clients/Non-Clients	26	30
Number Employed 0-91 Days with Firm	0	1
Number Employed 92-365 Days with Firm	1	2
Number Employed 366+ Days with Firm	25	27
Associated Medicaid Clients	54	62
Family Medical/Pregnant Women	2	4
Children's Medical and SCHIP	34	37
New Adult	18	21
Persons with Disabilities	0	0
Other Coverage	0	0
Monthly Medical and MH Expenditures - All Funds	\$14,289	\$16,882
General Fund-Federal	\$10,809	\$12,680
General Fund-State and Other Sources	\$3,480	\$4,202

DATA SOURCES: This report is based on the analysis of Automated Client Eligibility System (ACES) employer name data linked to ProviderOne eligibility data. ACES employer name information does not permit the identification of separately owned franchises operating under the same business name. The employer name information used in this report is self-reported; it is not a required element of the application for public assistance and is not independently verified by DSHS.

786. INNOVATIVE SERVICES

Clients and non-clients with dependents with Washington Apple Health coverage, by type of coverage

Associated Washington Apple Health (Medicaid) clients and estimated medical and mental health expenditures PREPARED BY: DSHS Research and Data Analysis Division, October 2021

Employed Medicaid clients and their Medicaid-covered dependents

	January 2021	April 2021
Number of Employed Clients	21	22
Number Employed 0-91 Days with Firm	1	2
Number Employed 92-365 Days with Firm	0	0
Number Employed 366+ Days with Firm	20	20
Associated Medicaid Clients	45	49
Family Medical/Pregnant Women	2	3
Children's Medical and SCHIP	21	23
New Adult	21	22
Persons with Disabilities	1	1
Other Coverage	0	0
Monthly Medical and MH Expenditures - All Funds	\$13,274	\$14,464
General Fund-Federal	\$10,657	\$11,443
General Fund-State and Other Sources	\$2,618	\$3,021

Non-client individuals with dependents with Medicaid coverage

	January 2021	April 2021
Number of Employed Non-Clients	6	7
Number Employed 0-91 Days with Firm	0	0
Number Employed 92-365 Days with Firm	0	1
Number Employed 366+ Days with Firm	6	6
Associated Medicaid Clients	10	11
Family Medical/Pregnant Women	0	0
Children's Medical and SCHIP	10	11
New Adult	0	0
Persons with Disabilities	0	0
Other Coverage	0	0
Monthly Medical and MH Expenditures - All Funds	\$1,841	\$2,026
General Fund-Federal	\$1,030	\$1,123
General Fund-State and Other Sources	\$811	\$903

TOTAL

	January 2021	April 2021
Number of Employed Clients/Non-Clients	27	29
Number Employed 0-91 Days with Firm	1	2
Number Employed 92-365 Days with Firm	0	1
Number Employed 366+ Days with Firm	26	26
Associated Medicaid Clients	55	60
Family Medical/Pregnant Women	2	3
Children's Medical and SCHIP	31	34
New Adult	21	22
Persons with Disabilities	1	1
Other Coverage	0	0
Monthly Medical and MH Expenditures - All Funds	\$15,115	\$16,489
General Fund-Federal	\$11,687	\$12,565
General Fund-State and Other Sources	\$3,428	\$3,924

DATA SOURCES: This report is based on the analysis of Automated Client Eligibility System (ACES) employer name data linked to ProviderOne eligibility data. ACES employer name information does not permit the identification of separately owned franchises operating under the same business name. The employer name information used in this report is self-reported; it is not a required element of the application for public assistance and is not independently verified by DSHS.

786. LOURDES HEALTH NETWORK

Clients and non-clients with dependents with Washington Apple Health coverage, by type of coverage

Associated Washington Apple Health (Medicaid) clients and estimated medical and mental health expenditures PREPARED BY: DSHS Research and Data Analysis Division, October 2021

Employed Medicaid clients and their Medicaid-covered dependents

	January 2021	April 2021
Number of Employed Clients	13	11
Number Employed 0-91 Days with Firm	0	0
Number Employed 92-365 Days with Firm	1	0
Number Employed 366+ Days with Firm	12	11
Associated Medicaid Clients	39	33
Family Medical/Pregnant Women	5	2
Children's Medical and SCHIP	25	22
New Adult	9	9
Persons with Disabilities	0	0
Other Coverage	0	0
Monthly Medical and MH Expenditures - All Funds	\$10,315	\$8,497
General Fund-Federal	\$6,880	\$5,971
General Fund-State and Other Sources	\$3,435	\$2,526

Non-client individuals with dependents with Medicaid coverage

	January 2021	April 2021
Number of Employed Non-Clients	16	16
Number Employed 0-91 Days with Firm	0	0
Number Employed 92-365 Days with Firm	0	0
Number Employed 366+ Days with Firm	16	16
Associated Medicaid Clients	36	36
Family Medical/Pregnant Women	0	0
Children's Medical and SCHIP	33	33
New Adult	3	3
Persons with Disabilities	0	0
Other Coverage	0	0
Monthly Medical and MH Expenditures - All Funds	\$7,288	\$7,288
General Fund-Federal	\$4,328	\$4,328
General Fund-State and Other Sources	\$2,960	\$2,960

TOTAL

	January 2021	April 2021
Number of Employed Clients/Non-Clients	29	27
Number Employed 0-91 Days with Firm	0	0
Number Employed 92-365 Days with Firm	1	0
Number Employed 366+ Days with Firm	28	27
Associated Medicaid Clients	75	69
Family Medical/Pregnant Women	5	2
Children's Medical and SCHIP	58	55
New Adult	12	12
Persons with Disabilities	0	0
Other Coverage	0	0
Monthly Medical and MH Expenditures - All Funds	\$17,603	\$15,785
General Fund-Federal	\$11,208	\$10,299
General Fund-State and Other Sources	\$6,395	\$5,486

DATA SOURCES: This report is based on the analysis of Automated Client Eligibility System (ACES) employer name data linked to ProviderOne eligibility data. ACES employer name information does not permit the identification of separately owned franchises operating under the same business name. The employer name information used in this report is self-reported; it is not a required element of the application for public assistance and is not independently verified by DSHS.

786. OPPORTUNITY COUNCIL

Clients and non-clients with dependents with Washington Apple Health coverage, by type of coverage Associated Washington Apple Health (Medicaid) clients and estimated medical and mental health expenditures

PREPARED BY: DSHS Research and Data Analysis Division, October 2021

Employed Medicaid clients and their Medicaid-covered dependents

	January 2021	April 2021
Number of Employed Clients	16	16
Number Employed 0-91 Days with Firm	0	0
Number Employed 92-365 Days with Firm	3	3
Number Employed 366+ Days with Firm	13	13
Associated Medicaid Clients	45	44
Family Medical/Pregnant Women	6	5
Children's Medical and SCHIP	25	23
New Adult	14	16
Persons with Disabilities	0	0
Other Coverage	0	0
Monthly Medical and MH Expenditures - All Funds	\$12,730	\$12,736
General Fund-Federal	\$9,044	\$9,431
General Fund-State and Other Sources	\$3,685	\$3,306

Non-client individuals with dependents with Medicaid coverage

	January 2021	April 2021
Number of Employed Non-Clients	12	12
Number Employed 0-91 Days with Firm	0	0
Number Employed 92-365 Days with Firm	1	1
Number Employed 366+ Days with Firm	11	11
Associated Medicaid Clients	21	21
Family Medical/Pregnant Women	1	1
Children's Medical and SCHIP	19	19
New Adult	1	1
Persons with Disabilities	0	0
Other Coverage	0	0
Monthly Medical and MH Expenditures - All Funds	\$4,330	\$4,330
General Fund-Federal	\$2,384	\$2,384
General Fund-State and Other Sources	\$1,946	\$1,946

TOTAL

	January 2021	April 2021
Number of Employed Clients/Non-Clients	28	28
Number Employed 0-91 Days with Firm	0	0
Number Employed 92-365 Days with Firm	4	4
Number Employed 366+ Days with Firm	24	24
Associated Medicaid Clients	66	65
Family Medical/Pregnant Women	7	6
Children's Medical and SCHIP	44	42
New Adult	15	17
Persons with Disabilities	0	0
Other Coverage	0	0
Monthly Medical and MH Expenditures - All Funds	\$17,059	\$17,066
General Fund-Federal	\$11,428	\$11,814
General Fund-State and Other Sources	\$5,631	\$5,252

DATA SOURCES: This report is based on the analysis of Automated Client Eligibility System (ACES) employer name data linked to ProviderOne eligibility data. ACES employer name information does not permit the identification of separately owned franchises operating under the same business name. The employer name information used in this report is self-reported; it is not a required element of the application for public assistance and is not independently verified by DSHS.

786. REAL FOODS

Clients and non-clients with dependents with Washington Apple Health coverage, by type of coverage

Associated Washington Apple Health (Medicaid) clients and estimated medical and mental health expenditures PREPARED BY: DSHS Research and Data Analysis Division, October 2021

Employed Medicaid clients and their Medicaid-covered dependents

	January 2021	April 2021
Number of Employed Clients	16	18
Number Employed 0-91 Days with Firm	0	0
Number Employed 92-365 Days with Firm	3	5
Number Employed 366+ Days with Firm	13	13
Associated Medicaid Clients	36	42
Family Medical/Pregnant Women	2	2
Children's Medical and SCHIP	15	20
New Adult	18	19
Persons with Disabilities	1	1
Other Coverage	0	0
Monthly Medical and MH Expenditures - All Funds	\$11,520	\$12,843
General Fund-Federal	\$9,205	\$10,058
General Fund-State and Other Sources	\$2,315	\$2,785

Non-client individuals with dependents with Medicaid coverage

	January 2021	April 2021
Number of Employed Non-Clients	11	11
Number Employed 0-91 Days with Firm	0	0
Number Employed 92-365 Days with Firm	0	0
Number Employed 366+ Days with Firm	11	11
Associated Medicaid Clients	26	26
Family Medical/Pregnant Women	1	1
Children's Medical and SCHIP	22	22
New Adult	3	3
Persons with Disabilities	0	0
Other Coverage	0	0
Monthly Medical and MH Expenditures - All Funds	\$5,672	\$5,670
General Fund-Federal	\$3,575	\$3,602
General Fund-State and Other Sources	\$2,097	\$2,069

TOTAL

	January 2021	April 2021
Number of Employed Clients/Non-Clients	27	29
Number Employed 0-91 Days with Firm	0	0
Number Employed 92-365 Days with Firm	3	5
Number Employed 366+ Days with Firm	24	24
Associated Medicaid Clients	62	68
Family Medical/Pregnant Women	3	3
Children's Medical and SCHIP	37	42
New Adult	21	22
Persons with Disabilities	1	1
Other Coverage	0	0
Monthly Medical and MH Expenditures - All Funds	\$17,193	\$18,514
General Fund-Federal	\$12,780	\$13,660
General Fund-State and Other Sources	\$4,412	\$4,854

DATA SOURCES: This report is based on the analysis of Automated Client Eligibility System (ACES) employer name data linked to ProviderOne eligibility data. ACES employer name information does not permit the identification of separately owned franchises operating under the same business name. The employer name information used in this report is self-reported; it is not a required element of the application for public assistance and is not independently verified by DSHS.

786. SHORELINE SCHOOL DISTRICT

Clients and non-clients with dependents with Washington Apple Health coverage, by type of coverage

Associated Washington Apple Health (Medicaid) clients and estimated medical and mental health expenditures PREPARED BY: DSHS Research and Data Analysis Division, October 2021

Employed Medicaid clients and their Medicaid-covered dependents

	January 2021	April 2021
Number of Employed Clients	17	17
Number Employed 0-91 Days with Firm	0	0
Number Employed 92-365 Days with Firm	2	0
Number Employed 366+ Days with Firm	15	17
Associated Medicaid Clients	32	30
Family Medical/Pregnant Women	1	1
Children's Medical and SCHIP	15	13
New Adult	16	16
Persons with Disabilities	0	0
Other Coverage	0	0
Monthly Medical and MH Expenditures - All Funds	\$9,574	\$9,204
General Fund-Federal	\$7,849	\$7,664
General Fund-State and Other Sources	\$1,724	\$1,539

Non-client individuals with dependents with Medicaid coverage

	January 2021	April 2021
Number of Employed Non-Clients	11	11
Number Employed 0-91 Days with Firm	0	0
Number Employed 92-365 Days with Firm	0	0
Number Employed 366+ Days with Firm	11	11
Associated Medicaid Clients	18	18
Family Medical/Pregnant Women	0	0
Children's Medical and SCHIP	18	18
New Adult	0	0
Persons with Disabilities	0	0
Other Coverage	0	0
Monthly Medical and MH Expenditures - All Funds	\$3,308	\$3,308
General Fund-Federal	\$1,929	\$1,929
General Fund-State and Other Sources	\$1,380	\$1,380

TOTAL

	January 2021	April 2021
Number of Employed Clients/Non-Clients	28	28
Number Employed 0-91 Days with Firm	0	0
Number Employed 92-365 Days with Firm	2	0
Number Employed 366+ Days with Firm	26	28
Associated Medicaid Clients	50	48
Family Medical/Pregnant Women	1	1
Children's Medical and SCHIP	33	31
New Adult	16	16
Persons with Disabilities	0	0
Other Coverage	0	0
Monthly Medical and MH Expenditures - All Funds	\$12,882	\$12,512
General Fund-Federal	\$9,778	\$9,593
General Fund-State and Other Sources	\$3,104	\$2,919

DATA SOURCES: This report is based on the analysis of Automated Client Eligibility System (ACES) employer name data linked to ProviderOne eligibility data. ACES employer name information does not permit the identification of separately owned franchises operating under the same business name. The employer name information used in this report is self-reported; it is not a required element of the application for public assistance and is not independently verified by DSHS.

786. TRIUMPH TREATMENT

Clients and non-clients with dependents with Washington Apple Health coverage, by type of coverage

Associated Washington Apple Health (Medicaid) clients and estimated medical and mental health expenditures PREPARED BY: DSHS Research and Data Analysis Division, October 2021

Employed Medicaid clients and their Medicaid-covered dependents

	January 2021	April 2021
Number of Employed Clients	13	11
Number Employed 0-91 Days with Firm	2	0
Number Employed 92-365 Days with Firm	0	2
Number Employed 366+ Days with Firm	11	9
Associated Medicaid Clients	31	26
Family Medical/Pregnant Women	0	0
Children's Medical and SCHIP	18	15
New Adult	13	11
Persons with Disabilities	0	0
Other Coverage	0	0
Monthly Medical and MH Expenditures - All Funds	\$8,511	\$7,159
General Fund-Federal	\$6,744	\$5,685
General Fund-State and Other Sources	\$1,767	\$1,474

Non-client individuals with dependents with Medicaid coverage

	January 2021	April 2021
Number of Employed Non-Clients	15	17
Number Employed 0-91 Days with Firm	0	1
Number Employed 92-365 Days with Firm	0	1
Number Employed 366+ Days with Firm	15	15
Associated Medicaid Clients	23	26
Family Medical/Pregnant Women	0	0
Children's Medical and SCHIP	21	24
New Adult	2	2
Persons with Disabilities	0	0
Other Coverage	0	0
Monthly Medical and MH Expenditures - All Funds	\$4,669	\$5,224
General Fund-Federal	\$2,855	\$3,132
General Fund-State and Other Sources	\$1,815	\$2,092

TOTAL

	January 2021	April 2021
Number of Employed Clients/Non-Clients	28	28
Number Employed 0-91 Days with Firm	2	1
Number Employed 92-365 Days with Firm	0	3
Number Employed 366+ Days with Firm	26	24
Associated Medicaid Clients	54	52
Family Medical/Pregnant Women	0	0
Children's Medical and SCHIP	39	39
New Adult	15	13
Persons with Disabilities	0	0
Other Coverage	0	0
Monthly Medical and MH Expenditures - All Funds	\$13,180	\$12,383
General Fund-Federal	\$9,598	\$8,817
General Fund-State and Other Sources	\$3,582	\$3,566

DATA SOURCES: This report is based on the analysis of Automated Client Eligibility System (ACES) employer name data linked to ProviderOne eligibility data. ACES employer name information does not permit the identification of separately owned franchises operating under the same business name. The employer name information used in this report is self-reported; it is not a required element of the application for public assistance and is not independently verified by DSHS.

786. WEYERHAEUSER COMPANY LIMITED

Clients and non-clients with dependents with Washington Apple Health coverage, by type of coverage

Associated Washington Apple Health (Medicaid) clients and estimated medical and mental health expenditures PREPARED BY: DSHS Research and Data Analysis Division, October 2021

Employed Medicaid clients and their Medicaid-covered dependents

	January 2021	April 2021
Number of Employed Clients	8	9
Number Employed 0-91 Days with Firm	1	1
Number Employed 92-365 Days with Firm	2	1
Number Employed 366+ Days with Firm	5	7
Associated Medicaid Clients	24	25
Family Medical/Pregnant Women	6	6
Children's Medical and SCHIP	11	11
New Adult	7	8
Persons with Disabilities	0	0
Other Coverage	0	0
Monthly Medical and MH Expenditures - All Funds	\$7,351	\$7,750
General Fund-Federal	\$5,015	\$5,406
General Fund-State and Other Sources	\$2,336	\$2,344

Non-client individuals with dependents with Medicaid coverage

	January 2021	April 2021
Number of Employed Non-Clients	19	20
Number Employed 0-91 Days with Firm	0	0
Number Employed 92-365 Days with Firm	1	0
Number Employed 366+ Days with Firm	18	20
Associated Medicaid Clients	47	49
Family Medical/Pregnant Women	1	2
Children's Medical and SCHIP	40	41
New Adult	4	4
Persons with Disabilities	1	1
Other Coverage	1	1
Monthly Medical and MH Expenditures - All Funds	\$10,432	\$11,045
General Fund-Federal	\$6,031	\$6,228
General Fund-State and Other Sources	\$4,401	\$4,818

TOTAL

	January 2021	April 2021
Number of Employed Clients/Non-Clients	27	29
Number Employed 0-91 Days with Firm	1	1
Number Employed 92-365 Days with Firm	3	1
Number Employed 366+ Days with Firm	23	27
Associated Medicaid Clients	71	74
Family Medical/Pregnant Women	7	8
Children's Medical and SCHIP	51	52
New Adult	11	12
Persons with Disabilities	1	1
Other Coverage	1	1
Monthly Medical and MH Expenditures - All Funds	\$17,783	\$18,795
General Fund-Federal	\$11,046	\$11,634
General Fund-State and Other Sources	\$6,737	\$7,161

DATA SOURCES: This report is based on the analysis of Automated Client Eligibility System (ACES) employer name data linked to ProviderOne eligibility data. ACES employer name information does not permit the identification of separately owned franchises operating under the same business name. The employer name information used in this report is self-reported; it is not a required element of the application for public assistance and is not independently verified by DSHS.

797. CAMERON NURSERY

Clients and non-clients with dependents with Washington Apple Health coverage, by type of coverage

Associated Washington Apple Health (Medicaid) clients and estimated medical and mental health expenditures PREPARED BY: DSHS Research and Data Analysis Division, October 2021

Employed Medicaid clients and their Medicaid-covered dependents

	January 2021	April 2021
Number of Employed Clients	4	5
Number Employed 0-91 Days with Firm	2	0
Number Employed 92-365 Days with Firm	1	2
Number Employed 366+ Days with Firm	1	3
Associated Medicaid Clients	14	16
Family Medical/Pregnant Women	2	1
Children's Medical and SCHIP	9	11
New Adult	3	4
Persons with Disabilities	0	0
Other Coverage	0	0
Monthly Medical and MH Expenditures - All Funds	\$3,702	\$4,049
General Fund-Federal	\$2,425	\$2,790
General Fund-State and Other Sources	\$1,277	\$1,259

Non-client individuals with dependents with Medicaid coverage

	January 2021	April 2021
Number of Employed Non-Clients	24	22
Number Employed 0-91 Days with Firm	1	0
Number Employed 92-365 Days with Firm	0	1
Number Employed 366+ Days with Firm	23	21
Associated Medicaid Clients	70	60
Family Medical/Pregnant Women	1	1
Children's Medical and SCHIP	68	57
New Adult	1	2
Persons with Disabilities	0	0
Other Coverage	0	0
Monthly Medical and MH Expenditures - All Funds	\$13,066	\$11,482
General Fund-Federal	\$6,416	\$5,789
General Fund-State and Other Sources	\$6,650	\$5,694

TOTAL

	January 2021	April 2021
Number of Employed Clients/Non-Clients	28	27
Number Employed 0-91 Days with Firm	3	0
Number Employed 92-365 Days with Firm	1	3
Number Employed 366+ Days with Firm	24	24
Associated Medicaid Clients	84	76
Family Medical/Pregnant Women	3	2
Children's Medical and SCHIP	77	68
New Adult	4	6
Persons with Disabilities	0	0
Other Coverage	0	0
Monthly Medical and MH Expenditures - All Funds	\$16,768	\$15,532
General Fund-Federal	\$8,841	\$8,579
General Fund-State and Other Sources	\$7,927	\$6,953

DATA SOURCES: This report is based on the analysis of Automated Client Eligibility System (ACES) employer name data linked to ProviderOne eligibility data. ACES employer name information does not permit the identification of separately owned franchises operating under the same business name. The employer name information used in this report is self-reported; it is not a required element of the application for public assistance and is not independently verified by DSHS.

797. ENGIE NORTH AMERICA

Clients and non-clients with dependents with Washington Apple Health coverage, by type of coverage

Associated Washington Apple Health (Medicaid) clients and estimated medical and mental health expenditures PREPARED BY: DSHS Research and Data Analysis Division, October 2021

Employed Medicaid clients and their Medicaid-covered dependents

	January 2021	April 2021
Number of Employed Clients	18	17
Number Employed 0-91 Days with Firm	0	0
Number Employed 92-365 Days with Firm	2	1
Number Employed 366+ Days with Firm	16	16
Associated Medicaid Clients	51	48
Family Medical/Pregnant Women	2	2
Children's Medical and SCHIP	32	29
New Adult	17	17
Persons with Disabilities	0	0
Other Coverage	0	0
Monthly Medical and MH Expenditures - All Funds	\$13,535	\$12,981
General Fund-Federal	\$10,022	\$9,744
General Fund-State and Other Sources	\$3,514	\$3,237

Non-client individuals with dependents with Medicaid coverage

	January 2021	April 2021
Number of Employed Non-Clients	10	10
Number Employed 0-91 Days with Firm	0	0
Number Employed 92-365 Days with Firm	0	0
Number Employed 366+ Days with Firm	10	10
Associated Medicaid Clients	22	23
Family Medical/Pregnant Women	1	1
Children's Medical and SCHIP	20	21
New Adult	1	1
Persons with Disabilities	0	0
Other Coverage	0	0
Monthly Medical and MH Expenditures - All Funds	\$4,514	\$4,699
General Fund-Federal	\$2,476	\$2,568
General Fund-State and Other Sources	\$2,038	\$2,131

TOTAL

	January 2021	April 2021
Number of Employed Clients/Non-Clients	28	27
Number Employed 0-91 Days with Firm	0	0
Number Employed 92-365 Days with Firm	2	1
Number Employed 366+ Days with Firm	26	26
Associated Medicaid Clients	73	71
Family Medical/Pregnant Women	3	3
Children's Medical and SCHIP	52	50
New Adult	18	18
Persons with Disabilities	0	0
Other Coverage	0	0
Monthly Medical and MH Expenditures - All Funds	\$18,050	\$17,680
General Fund-Federal	\$12,498	\$12,313
General Fund-State and Other Sources	\$5,552	\$5,367

DATA SOURCES: This report is based on the analysis of Automated Client Eligibility System (ACES) employer name data linked to ProviderOne eligibility data. ACES employer name information does not permit the identification of separately owned franchises operating under the same business name. The employer name information used in this report is self-reported; it is not a required element of the application for public assistance and is not independently verified by DSHS.

797. JOHN I HAAS INC

Clients and non-clients with dependents with Washington Apple Health coverage, by type of coverage

Associated Washington Apple Health (Medicaid) clients and estimated medical and mental health expenditures PREPARED BY: DSHS Research and Data Analysis Division, October 2021

Employed Medicaid clients and their Medicaid-covered dependents

	January 2021	April 2021
Number of Employed Clients	12	12
Number Employed 0-91 Days with Firm	0	0
Number Employed 92-365 Days with Firm	3	3
Number Employed 366+ Days with Firm	9	9
Associated Medicaid Clients	22	20
Family Medical/Pregnant Women	2	2
Children's Medical and SCHIP	7	5
New Adult	13	13
Persons with Disabilities	0	0
Other Coverage	0	0
Monthly Medical and MH Expenditures - All Funds	\$7,316	\$6,950
General Fund-Federal	\$6,201	\$5,963
General Fund-State and Other Sources	\$1,115	\$987

Non-client individuals with dependents with Medicaid coverage

	January 2021	April 2021
Number of Employed Non-Clients	16	15
Number Employed 0-91 Days with Firm	0	0
Number Employed 92-365 Days with Firm	4	2
Number Employed 366+ Days with Firm	12	13
Associated Medicaid Clients	30	25
Family Medical/Pregnant Women	0	0
Children's Medical and SCHIP	30	25
New Adult	0	0
Persons with Disabilities	0	0
Other Coverage	0	0
Monthly Medical and MH Expenditures - All Funds	\$5,496	\$4,617
General Fund-Federal	\$2,747	\$2,363
General Fund-State and Other Sources	\$2,749	\$2,254

TOTAL

	January 2021	April 2021
Number of Employed Clients/Non-Clients	28	27
Number Employed 0-91 Days with Firm	0	0
Number Employed 92-365 Days with Firm	7	5
Number Employed 366+ Days with Firm	21	22
Associated Medicaid Clients	52	45
Family Medical/Pregnant Women	2	2
Children's Medical and SCHIP	37	30
New Adult	13	13
Persons with Disabilities	0	0
Other Coverage	0	0
Monthly Medical and MH Expenditures - All Funds	\$12,812	\$11,567
General Fund-Federal	\$8,948	\$8,327
General Fund-State and Other Sources	\$3,864	\$3,240

DATA SOURCES: This report is based on the analysis of Automated Client Eligibility System (ACES) employer name data linked to ProviderOne eligibility data. ACES employer name information does not permit the identification of separately owned franchises operating under the same business name. The employer name information used in this report is self-reported; it is not a required element of the application for public assistance and is not independently verified by DSHS.

797. KOKUA

Clients and non-clients with dependents with Washington Apple Health coverage, by type of coverage

Associated Washington Apple Health (Medicaid) clients and estimated medical and mental health expenditures PREPARED BY: DSHS Research and Data Analysis Division, October 2021

Employed Medicaid clients and their Medicaid-covered dependents

	January 2021	April 2021
Number of Employed Clients	25	20
Number Employed 0-91 Days with Firm	2	0
Number Employed 92-365 Days with Firm	3	1
Number Employed 366+ Days with Firm	20	19
Associated Medicaid Clients	47	38
Family Medical/Pregnant Women	5	1
Children's Medical and SCHIP	25	20
New Adult	15	16
Persons with Disabilities	2	1
Other Coverage	0	0
Monthly Medical and MH Expenditures - All Funds	\$14,164	\$11,226
General Fund-Federal	\$9,953	\$8,675
General Fund-State and Other Sources	\$4,211	\$2,550

Non-client individuals with dependents with Medicaid coverage

	January 2021	April 2021
Number of Employed Non-Clients	5	5
Number Employed 0-91 Days with Firm	0	0
Number Employed 92-365 Days with Firm	0	0
Number Employed 366+ Days with Firm	5	5
Associated Medicaid Clients	14	14
Family Medical/Pregnant Women	0	0
Children's Medical and SCHIP	14	14
New Adult	0	0
Persons with Disabilities	0	0
Other Coverage	0	0
Monthly Medical and MH Expenditures - All Funds	\$2,582	\$2,582
General Fund-Federal	\$1,373	\$1,373
General Fund-State and Other Sources	\$1,209	\$1,209

TOTAL

	January 2021	April 2021
Number of Employed Clients/Non-Clients	30	25
Number Employed 0-91 Days with Firm	2	0
Number Employed 92-365 Days with Firm	3	1
Number Employed 366+ Days with Firm	25	24
Associated Medicaid Clients	61	52
Family Medical/Pregnant Women	5	1
Children's Medical and SCHIP	39	34
New Adult	15	16
Persons with Disabilities	2	1
Other Coverage	0	0
Monthly Medical and MH Expenditures - All Funds	\$16,745	\$13,808
General Fund-Federal	\$11,326	\$10,049
General Fund-State and Other Sources	\$5,419	\$3,759

DATA SOURCES: This report is based on the analysis of Automated Client Eligibility System (ACES) employer name data linked to ProviderOne eligibility data. ACES employer name information does not permit the identification of separately owned franchises operating under the same business name. The employer name information used in this report is self-reported; it is not a required element of the application for public assistance and is not independently verified by DSHS.

797. METRO PCS

Clients and non-clients with dependents with Washington Apple Health coverage, by type of coverage

Associated Washington Apple Health (Medicaid) clients and estimated medical and mental health expenditures PREPARED BY: DSHS Research and Data Analysis Division, October 2021

Employed Medicaid clients and their Medicaid-covered dependents

	January 2021	April 2021
Number of Employed Clients	23	20
Number Employed 0-91 Days with Firm	0	2
Number Employed 92-365 Days with Firm	2	2
Number Employed 366+ Days with Firm	21	16
Associated Medicaid Clients	44	32
Family Medical/Pregnant Women	8	4
Children's Medical and SCHIP	21	14
New Adult	14	14
Persons with Disabilities	1	0
Other Coverage	0	0
Monthly Medical and MH Expenditures - All Funds	\$13,561	\$9,854
General Fund-Federal	\$9,460	\$7,607
General Fund-State and Other Sources	\$4,101	\$2,248

Non-client individuals with dependents with Medicaid coverage

	January 2021	April 2021
Number of Employed Non-Clients	6	6
Number Employed 0-91 Days with Firm	0	0
Number Employed 92-365 Days with Firm	1	0
Number Employed 366+ Days with Firm	5	6
Associated Medicaid Clients	8	8
Family Medical/Pregnant Women	1	1
Children's Medical and SCHIP	7	7
New Adult	0	0
Persons with Disabilities	0	0
Other Coverage	0	0
Monthly Medical and MH Expenditures - All Funds	\$1,711	\$1,711
General Fund-Federal	\$910	\$910
General Fund-State and Other Sources	\$801	\$801

TOTAL

	January 2021	April 2021
Number of Employed Clients/Non-Clients	29	26
Number Employed 0-91 Days with Firm	0	2
Number Employed 92-365 Days with Firm	3	2
Number Employed 366+ Days with Firm	26	22
Associated Medicaid Clients	52	40
Family Medical/Pregnant Women	9	5
Children's Medical and SCHIP	28	21
New Adult	14	14
Persons with Disabilities	1	0
Other Coverage	0	0
Monthly Medical and MH Expenditures - All Funds	\$15,272	\$11,566
General Fund-Federal	\$10,370	\$8,517
General Fund-State and Other Sources	\$4,901	\$3,048

DATA SOURCES: This report is based on the analysis of Automated Client Eligibility System (ACES) employer name data linked to ProviderOne eligibility data. ACES employer name information does not permit the identification of separately owned franchises operating under the same business name. The employer name information used in this report is self-reported; it is not a required element of the application for public assistance and is not independently verified by DSHS.

797. MOLINA HEALTHCARE

Clients and non-clients with dependents with Washington Apple Health coverage, by type of coverage

Associated Washington Apple Health (Medicaid) clients and estimated medical and mental health expenditures PREPARED BY: DSHS Research and Data Analysis Division, October 2021

Employed Medicaid clients and their Medicaid-covered dependents

	January 2021	April 2021
Number of Employed Clients	13	15
Number Employed 0-91 Days with Firm	0	0
Number Employed 92-365 Days with Firm	1	1
Number Employed 366+ Days with Firm	12	14
Associated Medicaid Clients	31	32
Family Medical/Pregnant Women	5	3
Children's Medical and SCHIP	15	15
New Adult	11	14
Persons with Disabilities	0	0
Other Coverage	0	0
Monthly Medical and MH Expenditures - All Funds	\$9,264	\$9,618
General Fund-Federal	\$6,737	\$7,489
General Fund-State and Other Sources	\$2,527	\$2,129

Non-client individuals with dependents with Medicaid coverage

	January 2021	April 2021
Number of Employed Non-Clients	14	13
Number Employed 0-91 Days with Firm	0	0
Number Employed 92-365 Days with Firm	0	0
Number Employed 366+ Days with Firm	14	13
Associated Medicaid Clients	27	27
Family Medical/Pregnant Women	0	0
Children's Medical and SCHIP	27	27
New Adult	0	0
Persons with Disabilities	0	0
Other Coverage	0	0
Monthly Medical and MH Expenditures - All Funds	\$4,985	\$4,985
General Fund-Federal	\$2,575	\$2,575
General Fund-State and Other Sources	\$2,410	\$2,410

TOTAL

	January 2021	April 2021
Number of Employed Clients/Non-Clients	27	28
Number Employed 0-91 Days with Firm	0	0
Number Employed 92-365 Days with Firm	1	1
Number Employed 366+ Days with Firm	26	27
Associated Medicaid Clients	58	59
Family Medical/Pregnant Women	5	3
Children's Medical and SCHIP	42	42
New Adult	11	14
Persons with Disabilities	0	0
Other Coverage	0	0
Monthly Medical and MH Expenditures - All Funds	\$14,249	\$14,603
General Fund-Federal	\$9,312	\$10,063
General Fund-State and Other Sources	\$4,937	\$4,539

DATA SOURCES: This report is based on the analysis of Automated Client Eligibility System (ACES) employer name data linked to ProviderOne eligibility data. ACES employer name information does not permit the identification of separately owned franchises operating under the same business name. The employer name information used in this report is self-reported; it is not a required element of the application for public assistance and is not independently verified by DSHS.

797. RADER FARMS

Clients and non-clients with dependents with Washington Apple Health coverage, by type of coverage

Associated Washington Apple Health (Medicaid) clients and estimated medical and mental health expenditures PREPARED BY: DSHS Research and Data Analysis Division, October 2021

Employed Medicaid clients and their Medicaid-covered dependents

	January 2021	April 2021
Number of Employed Clients	6	7
Number Employed 0-91 Days with Firm	0	0
Number Employed 92-365 Days with Firm	1	2
Number Employed 366+ Days with Firm	5	5
Associated Medicaid Clients	10	12
Family Medical/Pregnant Women	0	2
Children's Medical and SCHIP	3	4
New Adult	7	6
Persons with Disabilities	0	0
Other Coverage	0	0
Monthly Medical and MH Expenditures - All Funds	\$3,346	\$3,974
General Fund-Federal	\$3,013	\$3,135
General Fund-State and Other Sources	\$333	\$839

Non-client individuals with dependents with Medicaid coverage

	January 2021	April 2021
Number of Employed Non-Clients	22	20
Number Employed 0-91 Days with Firm	0	0
Number Employed 92-365 Days with Firm	1	0
Number Employed 366+ Days with Firm	21	20
Associated Medicaid Clients	52	49
Family Medical/Pregnant Women	0	0
Children's Medical and SCHIP	52	49
New Adult	0	0
Persons with Disabilities	0	0
Other Coverage	0	0
Monthly Medical and MH Expenditures - All Funds	\$9,417	\$8,863
General Fund-Federal	\$4,677	\$4,400
General Fund-State and Other Sources	\$4,740	\$4,463

TOTAL

	January 2021	April 2021
Number of Employed Clients/Non-Clients	28	27
Number Employed 0-91 Days with Firm	0	0
Number Employed 92-365 Days with Firm	2	2
Number Employed 366+ Days with Firm	26	25
Associated Medicaid Clients	62	61
Family Medical/Pregnant Women	0	2
Children's Medical and SCHIP	55	53
New Adult	7	6
Persons with Disabilities	0	0
Other Coverage	0	0
Monthly Medical and MH Expenditures - All Funds	\$12,763	\$12,837
General Fund-Federal	\$7,690	\$7,535
General Fund-State and Other Sources	\$5,073	\$5,301

DATA SOURCES: This report is based on the analysis of Automated Client Eligibility System (ACES) employer name data linked to ProviderOne eligibility data. ACES employer name information does not permit the identification of separately owned franchises operating under the same business name. The employer name information used in this report is self-reported; it is not a required element of the application for public assistance and is not independently verified by DSHS.

797. UPPER SKAGIT INDIAN TRIBE

Clients and non-clients with dependents with Washington Apple Health coverage, by type of coverage

Associated Washington Apple Health (Medicaid) clients and estimated medical and mental health expenditures PREPARED BY: DSHS Research and Data Analysis Division, October 2021

Employed Medicaid clients and their Medicaid-covered dependents

	January 2021	April 2021
Number of Employed Clients	15	13
Number Employed 0-91 Days with Firm	1	0
Number Employed 92-365 Days with Firm	0	0
Number Employed 366+ Days with Firm	14	13
Associated Medicaid Clients	22	21
Family Medical/Pregnant Women	0	2
Children's Medical and SCHIP	6	7
New Adult	16	12
Persons with Disabilities	0	0
Other Coverage	0	0
Monthly Medical and MH Expenditures - All Funds	\$7,489	\$6,921
General Fund-Federal	\$6,807	\$5,757
General Fund-State and Other Sources	\$682	\$1,164

Non-client individuals with dependents with Medicaid coverage

	January 2021	April 2021
Number of Employed Non-Clients	13	14
Number Employed 0-91 Days with Firm	0	0
Number Employed 92-365 Days with Firm	0	0
Number Employed 366+ Days with Firm	13	14
Associated Medicaid Clients	29	29
Family Medical/Pregnant Women	1	1
Children's Medical and SCHIP	23	23
New Adult	5	5
Persons with Disabilities	0	0
Other Coverage	0	0
Monthly Medical and MH Expenditures - All Funds	\$6,655	\$6,655
General Fund-Federal	\$4,449	\$4,449
General Fund-State and Other Sources	\$2,206	\$2,206

TOTAL

	January 2021	April 2021
Number of Employed Clients/Non-Clients	28	27
Number Employed 0-91 Days with Firm	1	0
Number Employed 92-365 Days with Firm	0	0
Number Employed 366+ Days with Firm	27	27
Associated Medicaid Clients	51	50
Family Medical/Pregnant Women	1	3
Children's Medical and SCHIP	29	30
New Adult	21	17
Persons with Disabilities	0	0
Other Coverage	0	0
Monthly Medical and MH Expenditures - All Funds	\$14,144	\$13,576
General Fund-Federal	\$11,256	\$10,206
General Fund-State and Other Sources	\$2,888	\$3,369

DATA SOURCES: This report is based on the analysis of Automated Client Eligibility System (ACES) employer name data linked to ProviderOne eligibility data. ACES employer name information does not permit the identification of separately owned franchises operating under the same business name. The employer name information used in this report is self-reported; it is not a required element of the application for public assistance and is not independently verified by DSHS.

805. 12 TRIBES CASINO

Clients and non-clients with dependents with Washington Apple Health coverage, by type of coverage

Associated Washington Apple Health (Medicaid) clients and estimated medical and mental health expenditures PREPARED BY: DSHS Research and Data Analysis Division, October 2021

Employed Medicaid clients and their Medicaid-covered dependents

	January 2021	April 2021
Number of Employed Clients	17	20
Number Employed 0-91 Days with Firm	1	4
Number Employed 92-365 Days with Firm	3	4
Number Employed 366+ Days with Firm	13	12
Associated Medicaid Clients	42	45
Family Medical/Pregnant Women	7	6
Children's Medical and SCHIP	21	22
New Adult	14	17
Persons with Disabilities	0	0
Other Coverage	0	0
Monthly Medical and MH Expenditures - All Funds	\$12,411	\$13,371
General Fund-Federal	\$8,885	\$9,940
General Fund-State and Other Sources	\$3,526	\$3,432

Non-client individuals with dependents with Medicaid coverage

	January 2021	April 2021
Number of Employed Non-Clients	8	9
Number Employed 0-91 Days with Firm	0	0
Number Employed 92-365 Days with Firm	0	1
Number Employed 366+ Days with Firm	8	8
Associated Medicaid Clients	12	15
Family Medical/Pregnant Women	0	0
Children's Medical and SCHIP	12	15
New Adult	0	0
Persons with Disabilities	0	0
Other Coverage	0	0
Monthly Medical and MH Expenditures - All Funds	\$2,216	\$2,770
General Fund-Federal	\$1,135	\$1,413
General Fund-State and Other Sources	\$1,081	\$1,358

TOTAL

	January 2021	April 2021
Number of Employed Clients/Non-Clients	25	29
Number Employed 0-91 Days with Firm	1	4
Number Employed 92-365 Days with Firm	3	5
Number Employed 366+ Days with Firm	21	20
Associated Medicaid Clients	54	60
Family Medical/Pregnant Women	7	6
Children's Medical and SCHIP	33	37
New Adult	14	17
Persons with Disabilities	0	0
Other Coverage	0	0
Monthly Medical and MH Expenditures - All Funds	\$14,627	\$16,142
General Fund-Federal	\$10,021	\$11,352
General Fund-State and Other Sources	\$4,607	\$4,790

DATA SOURCES: This report is based on the analysis of Automated Client Eligibility System (ACES) employer name data linked to ProviderOne eligibility data. ACES employer name information does not permit the identification of separately owned franchises operating under the same business name. The employer name information used in this report is self-reported; it is not a required element of the application for public assistance and is not independently verified by DSHS.

805. ALLIED BARTON SECURITY

Clients and non-clients with dependents with Washington Apple Health coverage, by type of coverage

Associated Washington Apple Health (Medicaid) clients and estimated medical and mental health expenditures PREPARED BY: DSHS Research and Data Analysis Division, October 2021

Employed Medicaid clients and their Medicaid-covered dependents

	January 2021	April 2021
Number of Employed Clients	14	17
Number Employed 0-91 Days with Firm	0	0
Number Employed 92-365 Days with Firm	1	4
Number Employed 366+ Days with Firm	13	13
Associated Medicaid Clients	28	30
Family Medical/Pregnant Women	2	2
Children's Medical and SCHIP	10	11
New Adult	16	17
Persons with Disabilities	0	0
Other Coverage	0	0
Monthly Medical and MH Expenditures - All Funds	\$9,071	\$9,654
General Fund-Federal	\$7,598	\$8,081
General Fund-State and Other Sources	\$1,473	\$1,573

Non-client individuals with dependents with Medicaid coverage

	January 2021	April 2021
Number of Employed Non-Clients	11	12
Number Employed 0-91 Days with Firm	0	0
Number Employed 92-365 Days with Firm	0	0
Number Employed 366+ Days with Firm	11	12
Associated Medicaid Clients	23	23
Family Medical/Pregnant Women	0	0
Children's Medical and SCHIP	21	21
New Adult	2	2
Persons with Disabilities	0	0
Other Coverage	0	0
Monthly Medical and MH Expenditures - All Funds	\$4,668	\$4,668
General Fund-Federal	\$2,881	\$2,881
General Fund-State and Other Sources	\$1,786	\$1,786

TOTAL

	January 2021	April 2021
Number of Employed Clients/Non-Clients	25	29
Number Employed 0-91 Days with Firm	0	0
Number Employed 92-365 Days with Firm	1	4
Number Employed 366+ Days with Firm	24	25
Associated Medicaid Clients	51	53
Family Medical/Pregnant Women	2	2
Children's Medical and SCHIP	31	32
New Adult	18	19
Persons with Disabilities	0	0
Other Coverage	0	0
Monthly Medical and MH Expenditures - All Funds	\$13,738	\$14,322
General Fund-Federal	\$10,479	\$10,962
General Fund-State and Other Sources	\$3,259	\$3,360

DATA SOURCES: This report is based on the analysis of Automated Client Eligibility System (ACES) employer name data linked to ProviderOne eligibility data. ACES employer name information does not permit the identification of separately owned franchises operating under the same business name. The employer name information used in this report is self-reported; it is not a required element of the application for public assistance and is not independently verified by DSHS.

805. ANGEL OF THE WINDS

Clients and non-clients with dependents with Washington Apple Health coverage, by type of coverage

Associated Washington Apple Health (Medicaid) clients and estimated medical and mental health expenditures PREPARED BY: DSHS Research and Data Analysis Division, October 2021

Employed Medicaid clients and their Medicaid-covered dependents

	January 2021	April 2021
Number of Employed Clients	20	18
Number Employed 0-91 Days with Firm	1	0
Number Employed 92-365 Days with Firm	8	7
Number Employed 366+ Days with Firm	11	11
Associated Medicaid Clients	45	42
Family Medical/Pregnant Women	4	3
Children's Medical and SCHIP	21	20
New Adult	20	19
Persons with Disabilities	0	0
Other Coverage	0	0
Monthly Medical and MH Expenditures - All Funds	\$13,541	\$12,536
General Fund-Federal	\$10,598	\$9,905
General Fund-State and Other Sources	\$2,942	\$2,631

Non-client individuals with dependents with Medicaid coverage

	January 2021	April 2021
Number of Employed Non-Clients	7	9
Number Employed 0-91 Days with Firm	0	0
Number Employed 92-365 Days with Firm	0	0
Number Employed 366+ Days with Firm	7	9
Associated Medicaid Clients	15	15
Family Medical/Pregnant Women	0	0
Children's Medical and SCHIP	15	15
New Adult	0	0
Persons with Disabilities	0	0
Other Coverage	0	0
Monthly Medical and MH Expenditures - All Funds	\$2,767	\$2,765
General Fund-Federal	\$1,466	\$1,492
General Fund-State and Other Sources	\$1,301	\$1,273

TOTAL

	January 2021	April 2021
Number of Employed Clients/Non-Clients	27	27
Number Employed 0-91 Days with Firm	1	0
Number Employed 92-365 Days with Firm	8	7
Number Employed 366+ Days with Firm	18	20
Associated Medicaid Clients	60	57
Family Medical/Pregnant Women	4	3
Children's Medical and SCHIP	36	35
New Adult	20	19
Persons with Disabilities	0	0
Other Coverage	0	0
Monthly Medical and MH Expenditures - All Funds	\$16,307	\$15,301
General Fund-Federal	\$12,064	\$11,397
General Fund-State and Other Sources	\$4,243	\$3,904

DATA SOURCES: This report is based on the analysis of Automated Client Eligibility System (ACES) employer name data linked to ProviderOne eligibility data. ACES employer name information does not permit the identification of separately owned franchises operating under the same business name. The employer name information used in this report is self-reported; it is not a required element of the application for public assistance and is not independently verified by DSHS.

805. CITY OF YAKIMA

Clients and non-clients with dependents with Washington Apple Health coverage, by type of coverage

Associated Washington Apple Health (Medicaid) clients and estimated medical and mental health expenditures PREPARED BY: DSHS Research and Data Analysis Division, October 2021

Employed Medicaid clients and their Medicaid-covered dependents

	January 2021	April 2021
Number of Employed Clients	14	15
Number Employed 0-91 Days with Firm	0	0
Number Employed 92-365 Days with Firm	1	0
Number Employed 366+ Days with Firm	13	15
Associated Medicaid Clients	29	32
Family Medical/Pregnant Women	5	5
Children's Medical and SCHIP	13	14
New Adult	11	13
Persons with Disabilities	0	0
Other Coverage	0	0
Monthly Medical and MH Expenditures - All Funds	\$8,894	\$9,877
General Fund-Federal	\$6,553	\$7,427
General Fund-State and Other Sources	\$2,342	\$2,450

Non-client individuals with dependents with Medicaid coverage

	January 2021	April 2021
Number of Employed Non-Clients	13	12
Number Employed 0-91 Days with Firm	0	0
Number Employed 92-365 Days with Firm	2	1
Number Employed 366+ Days with Firm	11	11
Associated Medicaid Clients	27	25
Family Medical/Pregnant Women	0	0
Children's Medical and SCHIP	26	24
New Adult	1	1
Persons with Disabilities	0	0
Other Coverage	0	0
Monthly Medical and MH Expenditures - All Funds	\$5,191	\$4,821
General Fund-Federal	\$2,979	\$2,794
General Fund-State and Other Sources	\$2,212	\$2,027

TOTAL

	January 2021	April 2021
Number of Employed Clients/Non-Clients	27	27
Number Employed 0-91 Days with Firm	0	0
Number Employed 92-365 Days with Firm	3	1
Number Employed 366+ Days with Firm	24	26
Associated Medicaid Clients	56	57
Family Medical/Pregnant Women	5	5
Children's Medical and SCHIP	39	38
New Adult	12	14
Persons with Disabilities	0	0
Other Coverage	0	0
Monthly Medical and MH Expenditures - All Funds	\$14,086	\$14,698
General Fund-Federal	\$9,532	\$10,221
General Fund-State and Other Sources	\$4,554	\$4,477

DATA SOURCES: This report is based on the analysis of Automated Client Eligibility System (ACES) employer name data linked to ProviderOne eligibility data. ACES employer name information does not permit the identification of separately owned franchises operating under the same business name. The employer name information used in this report is self-reported; it is not a required element of the application for public assistance and is not independently verified by DSHS.

805. EXTENDED STAY AMERICA

Clients and non-clients with dependents with Washington Apple Health coverage, by type of coverage

Associated Washington Apple Health (Medicaid) clients and estimated medical and mental health expenditures PREPARED BY: DSHS Research and Data Analysis Division, October 2021

Employed Medicaid clients and their Medicaid-covered dependents

	January 2021	April 2021
Number of Employed Clients	20	20
Number Employed 0-91 Days with Firm	2	3
Number Employed 92-365 Days with Firm	9	6
Number Employed 366+ Days with Firm	9	11
Associated Medicaid Clients	48	38
Family Medical/Pregnant Women	6	3
Children's Medical and SCHIP	29	19
New Adult	13	16
Persons with Disabilities	0	0
Other Coverage	0	0
Monthly Medical and MH Expenditures - All Funds	\$13,070	\$11,155
General Fund-Federal	\$9,023	\$8,640
General Fund-State and Other Sources	\$4,047	\$2,515

Non-client individuals with dependents with Medicaid coverage

	January 2021	April 2021
Number of Employed Non-Clients	7	7
Number Employed 0-91 Days with Firm	0	0
Number Employed 92-365 Days with Firm	0	0
Number Employed 366+ Days with Firm	7	7
Associated Medicaid Clients	11	11
Family Medical/Pregnant Women	0	0
Children's Medical and SCHIP	10	10
New Adult	0	0
Persons with Disabilities	1	1
Other Coverage	0	0
Monthly Medical and MH Expenditures - All Funds	\$2,574	\$2,567
General Fund-Federal	\$1,315	\$1,421
General Fund-State and Other Sources	\$1,260	\$1,146

TOTAL

	January 2021	April 2021
Number of Employed Clients/Non-Clients	27	27
Number Employed 0-91 Days with Firm	2	3
Number Employed 92-365 Days with Firm	9	6
Number Employed 366+ Days with Firm	16	18
Associated Medicaid Clients	59	49
Family Medical/Pregnant Women	6	3
Children's Medical and SCHIP	39	29
New Adult	13	16
Persons with Disabilities	1	1
Other Coverage	0	0
Monthly Medical and MH Expenditures - All Funds	\$15,645	\$13,722
General Fund-Federal	\$10,338	\$10,061
General Fund-State and Other Sources	\$5,307	\$3,661

DATA SOURCES: This report is based on the analysis of Automated Client Eligibility System (ACES) employer name data linked to ProviderOne eligibility data. ACES employer name information does not permit the identification of separately owned franchises operating under the same business name. The employer name information used in this report is self-reported; it is not a required element of the application for public assistance and is not independently verified by DSHS.

805. GREATER LAKES MENTAL HEALTH

Clients and non-clients with dependents with Washington Apple Health coverage, by type of coverage Associated Washington Apple Health (Medicaid) clients and estimated medical and mental health expenditures

PREPARED BY: DSHS Research and Data Analysis Division, October 2021

Employed Medicaid clients and their Medicaid-covered dependents

	January 2021	April 2021
Number of Employed Clients	13	12
Number Employed 0-91 Days with Firm	0	0
Number Employed 92-365 Days with Firm	0	0
Number Employed 366+ Days with Firm	13	12
Associated Medicaid Clients	30	29
Family Medical/Pregnant Women	6	6
Children's Medical and SCHIP	17	17
New Adult	7	6
Persons with Disabilities	0	0
Other Coverage	0	0
Monthly Medical and MH Expenditures - All Funds	\$8,460	\$8,061
General Fund-Federal	\$5,570	\$5,179
General Fund-State and Other Sources	\$2,890	\$2,882

Non-client individuals with dependents with Medicaid coverage

	January 2021	April 2021
Number of Employed Non-Clients	14	15
Number Employed 0-91 Days with Firm	0	0
Number Employed 92-365 Days with Firm	1	1
Number Employed 366+ Days with Firm	13	14
Associated Medicaid Clients	30	31
Family Medical/Pregnant Women	0	0
Children's Medical and SCHIP	29	30
New Adult	1	1
Persons with Disabilities	0	0
Other Coverage	0	0
Monthly Medical and MH Expenditures - All Funds	\$5,751	\$5,934
General Fund-Federal	\$3,177	\$3,296
General Fund-State and Other Sources	\$2,574	\$2,638

TOTAL

	January 2021	April 2021
Number of Employed Clients/Non-Clients	27	27
Number Employed 0-91 Days with Firm	0	0
Number Employed 92-365 Days with Firm	1	1
Number Employed 366+ Days with Firm	26	26
Associated Medicaid Clients	60	60
Family Medical/Pregnant Women	6	6
Children's Medical and SCHIP	46	47
New Adult	8	7
Persons with Disabilities	0	0
Other Coverage	0	0
Monthly Medical and MH Expenditures - All Funds	\$14,211	\$13,995
General Fund-Federal	\$8,746	\$8,475
General Fund-State and Other Sources	\$5,464	\$5,520

DATA SOURCES: This report is based on the analysis of Automated Client Eligibility System (ACES) employer name data linked to ProviderOne eligibility data. ACES employer name information does not permit the identification of separately owned franchises operating under the same business name. The employer name information used in this report is self-reported; it is not a required element of the application for public assistance and is not independently verified by DSHS.

805. JANICKI INDUSTRIES

Clients and non-clients with dependents with Washington Apple Health coverage, by type of coverage

Associated Washington Apple Health (Medicaid) clients and estimated medical and mental health expenditures PREPARED BY: DSHS Research and Data Analysis Division, October 2021

Employed Medicaid clients and their Medicaid-covered dependents

	January 2021	April 2021
Number of Employed Clients	5	5
Number Employed 0-91 Days with Firm	0	0
Number Employed 92-365 Days with Firm	0	0
Number Employed 366+ Days with Firm	5	5
Associated Medicaid Clients	9	9
Family Medical/Pregnant Women	2	2
Children's Medical and SCHIP	3	3
New Adult	4	4
Persons with Disabilities	0	0
Other Coverage	0	0
Monthly Medical and MH Expenditures - All Funds	\$2,992	\$2,992
General Fund-Federal	\$2,261	\$2,261
General Fund-State and Other Sources	\$730	\$730

Non-client individuals with dependents with Medicaid coverage

	January 2021	April 2021
Number of Employed Non-Clients	22	22
Number Employed 0-91 Days with Firm	0	0
Number Employed 92-365 Days with Firm	0	0
Number Employed 366+ Days with Firm	22	22
Associated Medicaid Clients	43	43
Family Medical/Pregnant Women	0	0
Children's Medical and SCHIP	40	40
New Adult	3	3
Persons with Disabilities	0	0
Other Coverage	0	0
Monthly Medical and MH Expenditures - All Funds	\$8,554	\$8,552
General Fund-Federal	\$5,373	\$5,399
General Fund-State and Other Sources	\$3,181	\$3,153

TOTAL

	January 2021	April 2021
Number of Employed Clients/Non-Clients	27	27
Number Employed 0-91 Days with Firm	0	0
Number Employed 92-365 Days with Firm	0	0
Number Employed 366+ Days with Firm	27	27
Associated Medicaid Clients	52	52
Family Medical/Pregnant Women	2	2
Children's Medical and SCHIP	43	43
New Adult	7	7
Persons with Disabilities	0	0
Other Coverage	0	0
Monthly Medical and MH Expenditures - All Funds	\$11,546	\$11,544
General Fund-Federal	\$7,634	\$7,661
General Fund-State and Other Sources	\$3,911	\$3,883

DATA SOURCES: This report is based on the analysis of Automated Client Eligibility System (ACES) employer name data linked to ProviderOne eligibility data. ACES employer name information does not permit the identification of separately owned franchises operating under the same business name. The employer name information used in this report is self-reported; it is not a required element of the application for public assistance and is not independently verified by DSHS.

805. MC CAIN FOODS

Clients and non-clients with dependents with Washington Apple Health coverage, by type of coverage

Associated Washington Apple Health (Medicaid) clients and estimated medical and mental health expenditures PREPARED BY: DSHS Research and Data Analysis Division, October 2021

Employed Medicaid clients and their Medicaid-covered dependents

	January 2021	April 2021
Number of Employed Clients	7	8
Number Employed 0-91 Days with Firm	0	1
Number Employed 92-365 Days with Firm	0	0
Number Employed 366+ Days with Firm	7	7
Associated Medicaid Clients	12	12
Family Medical/Pregnant Women	0	0
Children's Medical and SCHIP	4	3
New Adult	8	9
Persons with Disabilities	0	0
Other Coverage	0	0
Monthly Medical and MH Expenditures - All Funds	\$3,929	\$4,143
General Fund-Federal	\$3,496	\$3,794
General Fund-State and Other Sources	\$433	\$349

Non-client individuals with dependents with Medicaid coverage

	January 2021	April 2021
Number of Employed Non-Clients	19	20
Number Employed 0-91 Days with Firm	0	1
Number Employed 92-365 Days with Firm	0	1
Number Employed 366+ Days with Firm	19	18
Associated Medicaid Clients	43	45
Family Medical/Pregnant Women	1	1
Children's Medical and SCHIP	41	43
New Adult	1	1
Persons with Disabilities	0	0
Other Coverage	0	0
Monthly Medical and MH Expenditures - All Funds	\$8,383	\$8,756
General Fund-Federal	\$4,602	\$4,734
General Fund-State and Other Sources	\$3,780	\$4,022

TOTAL

	January 2021	April 2021
Number of Employed Clients/Non-Clients	26	28
Number Employed 0-91 Days with Firm	0	2
Number Employed 92-365 Days with Firm	0	1
Number Employed 366+ Days with Firm	26	25
Associated Medicaid Clients	55	57
Family Medical/Pregnant Women	1	1
Children's Medical and SCHIP	45	46
New Adult	9	10
Persons with Disabilities	0	0
Other Coverage	0	0
Monthly Medical and MH Expenditures - All Funds	\$12,312	\$12,899
General Fund-Federal	\$8,098	\$8,528
General Fund-State and Other Sources	\$4,214	\$4,371

DATA SOURCES: This report is based on the analysis of Automated Client Eligibility System (ACES) employer name data linked to ProviderOne eligibility data. ACES employer name information does not permit the identification of separately owned franchises operating under the same business name. The employer name information used in this report is self-reported; it is not a required element of the application for public assistance and is not independently verified by DSHS.

805. MMP ORCHARDS

Clients and non-clients with dependents with Washington Apple Health coverage, by type of coverage

Associated Washington Apple Health (Medicaid) clients and estimated medical and mental health expenditures PREPARED BY: DSHS Research and Data Analysis Division, October 2021

Employed Medicaid clients and their Medicaid-covered dependents

	January 2021	April 2021
Number of Employed Clients	1	1
Number Employed 0-91 Days with Firm	0	0
Number Employed 92-365 Days with Firm	0	0
Number Employed 366+ Days with Firm	1	1
Associated Medicaid Clients	0	0
Family Medical/Pregnant Women	0	0
Children's Medical and SCHIP	0	0
New Adult	0	0
Persons with Disabilities	0	0
Other Coverage	0	0
Monthly Medical and MH Expenditures - All Funds	\$0	\$0
General Fund-Federal	\$0	\$0
General Fund-State and Other Sources	\$0	\$0

Non-client individuals with dependents with Medicaid coverage

	January 2021	April 2021
Number of Employed Non-Clients	26	26
Number Employed 0-91 Days with Firm	0	0
Number Employed 92-365 Days with Firm	2	2
Number Employed 366+ Days with Firm	24	24
Associated Medicaid Clients	52	49
Family Medical/Pregnant Women	0	0
Children's Medical and SCHIP	49	46
New Adult	3	3
Persons with Disabilities	0	0
Other Coverage	0	0
Monthly Medical and MH Expenditures - All Funds	\$10,108	\$9,553
General Fund-Federal	\$5,598	\$5,320
General Fund-State and Other Sources	\$4,510	\$4,233

TOTAL

	January 2021	April 2021
Number of Employed Clients/Non-Clients	27	27
Number Employed 0-91 Days with Firm	0	0
Number Employed 92-365 Days with Firm	2	2
Number Employed 366+ Days with Firm	25	25
Associated Medicaid Clients	52	49
Family Medical/Pregnant Women	0	0
Children's Medical and SCHIP	49	46
New Adult	3	3
Persons with Disabilities	0	0
Other Coverage	0	0
Monthly Medical and MH Expenditures - All Funds	\$10,108	\$9,553
General Fund-Federal	\$5,598	\$5,320
General Fund-State and Other Sources	\$4,510	\$4,233

DATA SOURCES: This report is based on the analysis of Automated Client Eligibility System (ACES) employer name data linked to ProviderOne eligibility data. ACES employer name information does not permit the identification of separately owned franchises operating under the same business name. The employer name information used in this report is self-reported; it is not a required element of the application for public assistance and is not independently verified by DSHS.

805. PORT OF SEATTLE

Clients and non-clients with dependents with Washington Apple Health coverage, by type of coverage

Associated Washington Apple Health (Medicaid) clients and estimated medical and mental health expenditures PREPARED BY: DSHS Research and Data Analysis Division, October 2021

Employed Medicaid clients and their Medicaid-covered dependents

	January 2021	April 2021
Number of Employed Clients	10	9
Number Employed 0-91 Days with Firm	2	0
Number Employed 92-365 Days with Firm	1	2
Number Employed 366+ Days with Firm	7	7
Associated Medicaid Clients	37	32
Family Medical/Pregnant Women	4	4
Children's Medical and SCHIP	23	20
New Adult	9	7
Persons with Disabilities	1	1
Other Coverage	0	0
Monthly Medical and MH Expenditures - All Funds	\$9,701	\$8,349
General Fund-Federal	\$6,573	\$5,514
General Fund-State and Other Sources	\$3,128	\$2,835

Non-client individuals with dependents with Medicaid coverage

	January 2021	April 2021
Number of Employed Non-Clients	18	17
Number Employed 0-91 Days with Firm	0	0
Number Employed 92-365 Days with Firm	0	0
Number Employed 366+ Days with Firm	18	17
Associated Medicaid Clients	41	39
Family Medical/Pregnant Women	1	1
Children's Medical and SCHIP	39	37
New Adult	1	1
Persons with Disabilities	0	0
Other Coverage	0	0
Monthly Medical and MH Expenditures - All Funds	\$8,013	\$7,643
General Fund-Federal	\$4,417	\$4,233
General Fund-State and Other Sources	\$3,596	\$3,411

TOTAL

	January 2021	April 2021
Number of Employed Clients/Non-Clients	28	26
Number Employed 0-91 Days with Firm	2	0
Number Employed 92-365 Days with Firm	1	2
Number Employed 366+ Days with Firm	25	24
Associated Medicaid Clients	78	71
Family Medical/Pregnant Women	5	5
Children's Medical and SCHIP	62	57
New Adult	10	8
Persons with Disabilities	1	1
Other Coverage	0	0
Monthly Medical and MH Expenditures - All Funds	\$17,714	\$15,992
General Fund-Federal	\$10,990	\$9,747
General Fund-State and Other Sources	\$6,723	\$6,245

DATA SOURCES: This report is based on the analysis of Automated Client Eligibility System (ACES) employer name data linked to ProviderOne eligibility data. ACES employer name information does not permit the identification of separately owned franchises operating under the same business name. The employer name information used in this report is self-reported; it is not a required element of the application for public assistance and is not independently verified by DSHS.



805. RIGHT AT SCHOOL

Clients and non-clients with dependents with Washington Apple Health coverage, by type of coverage

Associated Washington Apple Health (Medicaid) clients and estimated medical and mental health expenditures PREPARED BY: DSHS Research and Data Analysis Division, October 2021

Employed Medicaid clients and their Medicaid-covered dependents

	January 2021	April 2021
Number of Employed Clients	25	29
Number Employed 0-91 Days with Firm	0	4
Number Employed 92-365 Days with Firm	5	4
Number Employed 366+ Days with Firm	20	21
Associated Medicaid Clients	53	67
Family Medical/Pregnant Women	5	6
Children's Medical and SCHIP	27	37
New Adult	21	24
Persons with Disabilities	0	0
Other Coverage	0	0
Monthly Medical and MH Expenditures - All Funds	\$15,470	\$18,935
General Fund-Federal	\$11,754	\$14,061
General Fund-State and Other Sources	\$3,715	\$4,874

Non-client individuals with dependents with Medicaid coverage

	January 2021	April 2021
Number of Employed Non-Clients	0	0
Number Employed 0-91 Days with Firm	0	0
Number Employed 92-365 Days with Firm	0	0
Number Employed 366+ Days with Firm	0	0
Associated Medicaid Clients	0	0
Family Medical/Pregnant Women	0	0
Children's Medical and SCHIP	0	0
New Adult	0	0
Persons with Disabilities	0	0
Other Coverage	0	0
Monthly Medical and MH Expenditures - All Funds	\$0	\$0
General Fund-Federal	\$0	\$0
General Fund-State and Other Sources	\$0	\$0

TOTAL

	January 2021	April 2021
Number of Employed Clients/Non-Clients	25	29
Number Employed 0-91 Days with Firm	0	4
Number Employed 92-365 Days with Firm	5	4
Number Employed 366+ Days with Firm	20	21
Associated Medicaid Clients	53	67
Family Medical/Pregnant Women	5	6
Children's Medical and SCHIP	27	37
New Adult	21	24
Persons with Disabilities	0	0
Other Coverage	0	0
Monthly Medical and MH Expenditures - All Funds	\$15,470	\$18,935
General Fund-Federal	\$11,754	\$14,061
General Fund-State and Other Sources	\$3,715	\$4,874

DATA SOURCES: This report is based on the analysis of Automated Client Eligibility System (ACES) employer name data linked to ProviderOne eligibility data. ACES employer name information does not permit the identification of separately owned franchises operating under the same business name. The employer name information used in this report is self-reported; it is not a required element of the application for public assistance and is not independently verified by DSHS.

805. SEATTLE HOUSING AUTHORITY

Clients and non-clients with dependents with Washington Apple Health coverage, by type of coverage Associated Washington Apple Health (Medicaid) clients and estimated medical and mental health expenditures

PREPARED BY: DSHS Research and Data Analysis Division, October 2021

Employed Medicaid clients and their Medicaid-covered dependents

	January 2021	April 2021
Number of Employed Clients	19	20
Number Employed 0-91 Days with Firm	3	2
Number Employed 92-365 Days with Firm	7	8
Number Employed 366+ Days with Firm	9	10
Associated Medicaid Clients	62	61
Family Medical/Pregnant Women	6	7
Children's Medical and SCHIP	40	37
New Adult	14	15
Persons with Disabilities	2	2
Other Coverage	0	0
Monthly Medical and MH Expenditures - All Funds	\$17,143	\$17,408
General Fund-Federal	\$11,251	\$11,575
General Fund-State and Other Sources	\$5,892	\$5,833

Non-client individuals with dependents with Medicaid coverage

	January 2021	April 2021
Number of Employed Non-Clients	7	8
Number Employed 0-91 Days with Firm	0	0
Number Employed 92-365 Days with Firm	0	0
Number Employed 366+ Days with Firm	7	8
Associated Medicaid Clients	25	27
Family Medical/Pregnant Women	0	0
Children's Medical and SCHIP	23	25
New Adult	2	2
Persons with Disabilities	0	0
Other Coverage	0	0
Monthly Medical and MH Expenditures - All Funds	\$5,048	\$5,418
General Fund-Federal	\$2,907	\$3,092
General Fund-State and Other Sources	\$2,141	\$2,326

TOTAL

	January 2021	April 2021
Number of Employed Clients/Non-Clients	26	28
Number Employed 0-91 Days with Firm	3	2
Number Employed 92-365 Days with Firm	7	8
Number Employed 366+ Days with Firm	16	18
Associated Medicaid Clients	87	88
Family Medical/Pregnant Women	6	7
Children's Medical and SCHIP	63	62
New Adult	16	17
Persons with Disabilities	2	2
Other Coverage	0	0
Monthly Medical and MH Expenditures - All Funds	\$22,191	\$22,826
General Fund-Federal	\$14,158	\$14,667
General Fund-State and Other Sources	\$8,033	\$8,159

DATA SOURCES: This report is based on the analysis of Automated Client Eligibility System (ACES) employer name data linked to ProviderOne eligibility data. ACES employer name information does not permit the identification of separately owned franchises operating under the same business name. The employer name information used in this report is self-reported; it is not a required element of the application for public assistance and is not independently verified by DSHS.

817. CARDINAL GLASS

Clients and non-clients with dependents with Washington Apple Health coverage, by type of coverage

Associated Washington Apple Health (Medicaid) clients and estimated medical and mental health expenditures PREPARED BY: DSHS Research and Data Analysis Division, October 2021

Employed Medicaid clients and their Medicaid-covered dependents

	January 2021	April 2021
Number of Employed Clients	5	4
Number Employed 0-91 Days with Firm	0	0
Number Employed 92-365 Days with Firm	1	2
Number Employed 366+ Days with Firm	4	2
Associated Medicaid Clients	20	11
Family Medical/Pregnant Women	1	1
Children's Medical and SCHIP	13	7
New Adult	6	3
Persons with Disabilities	0	0
Other Coverage	0	0
Monthly Medical and MH Expenditures - All Funds	\$5,216	\$2,911
General Fund-Federal	\$3,757	\$2,030
General Fund-State and Other Sources	\$1,460	\$881

Non-client individuals with dependents with Medicaid coverage

	January 2021	April 2021
Number of Employed Non-Clients	22	22
Number Employed 0-91 Days with Firm	0	0
Number Employed 92-365 Days with Firm	0	0
Number Employed 366+ Days with Firm	22	22
Associated Medicaid Clients	54	54
Family Medical/Pregnant Women	1	1
Children's Medical and SCHIP	48	48
New Adult	5	5
Persons with Disabilities	0	0
Other Coverage	0	0
Monthly Medical and MH Expenditures - All Funds	\$11,266	\$11,270
General Fund-Federal	\$6,892	\$6,839
General Fund-State and Other Sources	\$4,374	\$4,431

TOTAL

	January 2021	April 2021
Number of Employed Clients/Non-Clients	27	26
Number Employed 0-91 Days with Firm	0	0
Number Employed 92-365 Days with Firm	1	2
Number Employed 366+ Days with Firm	26	24
Associated Medicaid Clients	74	65
Family Medical/Pregnant Women	2	2
Children's Medical and SCHIP	61	55
New Adult	11	8
Persons with Disabilities	0	0
Other Coverage	0	0
Monthly Medical and MH Expenditures - All Funds	\$16,482	\$14,181
General Fund-Federal	\$10,648	\$8,869
General Fund-State and Other Sources	\$5,834	\$5,312

DATA SOURCES: This report is based on the analysis of Automated Client Eligibility System (ACES) employer name data linked to ProviderOne eligibility data. ACES employer name information does not permit the identification of separately owned franchises operating under the same business name. The employer name information used in this report is self-reported; it is not a required element of the application for public assistance and is not independently verified by DSHS.



817. DOUGLAS AG SERVICES

Clients and non-clients with dependents with Washington Apple Health coverage, by type of coverage

Associated Washington Apple Health (Medicaid) clients and estimated medical and mental health expenditures PREPARED BY: DSHS Research and Data Analysis Division, October 2021

Employed Medicaid clients and their Medicaid-covered dependents

	January 2021	April 2021
Number of Employed Clients	4	5
Number Employed 0-91 Days with Firm	0	1
Number Employed 92-365 Days with Firm	0	0
Number Employed 366+ Days with Firm	4	4
Associated Medicaid Clients	12	13
Family Medical/Pregnant Women	1	1
Children's Medical and SCHIP	9	9
New Adult	2	3
Persons with Disabilities	0	0
Other Coverage	0	0
Monthly Medical and MH Expenditures - All Funds	\$2,882	\$3,281
General Fund-Federal	\$1,824	\$2,215
General Fund-State and Other Sources	\$1,058	\$1,066


Non-client individuals with dependents with Medicaid coverage

	January 2021	April 2021
Number of Employed Non-Clients	21	23
Number Employed 0-91 Days with Firm	0	0
Number Employed 92-365 Days with Firm	0	2
Number Employed 366+ Days with Firm	21	21
Associated Medicaid Clients	37	43
Family Medical/Pregnant Women	1	1
Children's Medical and SCHIP	35	40
New Adult	1	2
Persons with Disabilities	0	0
Other Coverage	0	0
Monthly Medical and MH Expenditures - All Funds	\$7,195	\$8,517
General Fund-Federal	\$3,732	\$4,585
General Fund-State and Other Sources	\$3,463	\$3,933

TOTAL

	January 2021	April 2021
Number of Employed Clients/Non-Clients	25	28
Number Employed 0-91 Days with Firm	0	1
Number Employed 92-365 Days with Firm	0	2
Number Employed 366+ Days with Firm	25	25
Associated Medicaid Clients	49	56
Family Medical/Pregnant Women	2	2
Children's Medical and SCHIP	44	49
New Adult	3	5
Persons with Disabilities	0	0
Other Coverage	0	0
Monthly Medical and MH Expenditures - All Funds	\$10,077	\$11,798
General Fund-Federal	\$5,556	\$6,799
General Fund-State and Other Sources	\$4,521	\$4,999

DATA SOURCES: This report is based on the analysis of Automated Client Eligibility System (ACES) employer name data linked to ProviderOne eligibility data. ACES employer name information does not permit the identification of separately owned franchises operating under the same business name. The employer name information used in this report is self-reported; it is not a required element of the application for public assistance and is not independently verified by DSHS.



817. FOSS HOME

Clients and non-clients with dependents with Washington Apple Health coverage, by type of coverage

Associated Washington Apple Health (Medicaid) clients and estimated medical and mental health expenditures PREPARED BY: DSHS Research and Data Analysis Division, October 2021

Employed Medicaid clients and their Medicaid-covered dependents

	January 2021	April 2021
Number of Employed Clients	11	9
Number Employed 0-91 Days with Firm	0	0
Number Employed 92-365 Days with Firm	0	0
Number Employed 366+ Days with Firm	11	9
Associated Medicaid Clients	27	17
Family Medical/Pregnant Women	3	2
Children's Medical and SCHIP	15	8
New Adult	9	7
Persons with Disabilities	0	0
Other Coverage	0	0
Monthly Medical and MH Expenditures - All Funds	\$7,624	\$5,112
General Fund-Federal	\$5,535	\$3,896
General Fund-State and Other Sources	\$2,090	\$1,216

Non-client individuals with dependents with Medicaid coverage

	January 2021	April 2021
Number of Employed Non-Clients	17	16
Number Employed 0-91 Days with Firm	0	0
Number Employed 92-365 Days with Firm	0	0
Number Employed 366+ Days with Firm	17	16
Associated Medicaid Clients	27	26
Family Medical/Pregnant Women	1	1
Children's Medical and SCHIP	21	20
New Adult	3	3
Persons with Disabilities	0	0
Other Coverage	2	2
Monthly Medical and MH Expenditures - All Funds	\$6,089	\$5,904
General Fund-Federal	\$3,717	\$3,625
General Fund-State and Other Sources	\$2,371	\$2,279

TOTAL

	January 2021	April 2021
Number of Employed Clients/Non-Clients	28	25
Number Employed 0-91 Days with Firm	0	0
Number Employed 92-365 Days with Firm	0	0
Number Employed 366+ Days with Firm	28	25
Associated Medicaid Clients	54	43
Family Medical/Pregnant Women	4	3
Children's Medical and SCHIP	36	28
New Adult	12	10
Persons with Disabilities	0	0
Other Coverage	2	2
Monthly Medical and MH Expenditures - All Funds	\$13,713	\$11,016
General Fund-Federal	\$9,252	\$7,521
General Fund-State and Other Sources	\$4,461	\$3,495

DATA SOURCES: This report is based on the analysis of Automated Client Eligibility System (ACES) employer name data linked to ProviderOne eligibility data. ACES employer name information does not permit the identification of separately owned franchises operating under the same business name. The employer name information used in this report is self-reported; it is not a required element of the application for public assistance and is not independently verified by DSHS.

817. MACAU CASINO

Clients and non-clients with dependents with Washington Apple Health coverage, by type of coverage

Associated Washington Apple Health (Medicaid) clients and estimated medical and mental health expenditures PREPARED BY: DSHS Research and Data Analysis Division, October 2021

Employed Medicaid clients and their Medicaid-covered dependents

	January 2021	April 2021
Number of Employed Clients	19	17
Number Employed 0-91 Days with Firm	1	0
Number Employed 92-365 Days with Firm	1	1
Number Employed 366+ Days with Firm	17	16
Associated Medicaid Clients	53	47
Family Medical/Pregnant Women	6	6
Children's Medical and SCHIP	30	28
New Adult	17	13
Persons with Disabilities	0	0
Other Coverage	0	0
Monthly Medical and MH Expenditures - All Funds	\$14,850	\$12,885
General Fund-Federal	\$10,679	\$8,931
General Fund-State and Other Sources	\$4,171	\$3,954

Non-client individuals with dependents with Medicaid coverage

	January 2021	April 2021
Number of Employed Non-Clients	7	10
Number Employed 0-91 Days with Firm	0	0
Number Employed 92-365 Days with Firm	1	1
Number Employed 366+ Days with Firm	6	9
Associated Medicaid Clients	15	19
Family Medical/Pregnant Women	1	1
Children's Medical and SCHIP	14	17
New Adult	0	1
Persons with Disabilities	0	0
Other Coverage	0	0
Monthly Medical and MH Expenditures - All Funds	\$3,005	\$3,958
General Fund-Federal	\$1,557	\$2,225
General Fund-State and Other Sources	\$1,448	\$1,733

TOTAL

	January 2021	April 2021
Number of Employed Clients/Non-Clients	26	27
Number Employed 0-91 Days with Firm	1	0
Number Employed 92-365 Days with Firm	2	2
Number Employed 366+ Days with Firm	23	25
Associated Medicaid Clients	68	66
Family Medical/Pregnant Women	7	7
Children's Medical and SCHIP	44	45
New Adult	17	14
Persons with Disabilities	0	0
Other Coverage	0	0
Monthly Medical and MH Expenditures - All Funds	\$17,855	\$16,843
General Fund-Federal	\$12,236	\$11,156
General Fund-State and Other Sources	\$5,619	\$5,687

DATA SOURCES: This report is based on the analysis of Automated Client Eligibility System (ACES) employer name data linked to ProviderOne eligibility data. ACES employer name information does not permit the identification of separately owned franchises operating under the same business name. The employer name information used in this report is self-reported; it is not a required element of the application for public assistance and is not independently verified by DSHS.

817. MAVERICK

Clients and non-clients with dependents with Washington Apple Health coverage, by type of coverage

Associated Washington Apple Health (Medicaid) clients and estimated medical and mental health expenditures PREPARED BY: DSHS Research and Data Analysis Division, October 2021

Employed Medicaid clients and their Medicaid-covered dependents

	January 2021	April 2021
Number of Employed Clients	23	22
Number Employed 0-91 Days with Firm	3	1
Number Employed 92-365 Days with Firm	9	8
Number Employed 366+ Days with Firm	11	13
Associated Medicaid Clients	45	39
Family Medical/Pregnant Women	5	5
Children's Medical and SCHIP	22	18
New Adult	18	16
Persons with Disabilities	0	0
Other Coverage	0	0
Monthly Medical and MH Expenditures - All Funds	\$13,349	\$11,812
General Fund-Federal	\$10,120	\$8,969
General Fund-State and Other Sources	\$3,229	\$2,844

Non-client individuals with dependents with Medicaid coverage

	January 2021	April 2021
Number of Employed Non-Clients	4	4
Number Employed 0-91 Days with Firm	0	0
Number Employed 92-365 Days with Firm	0	0
Number Employed 366+ Days with Firm	4	4
Associated Medicaid Clients	9	5
Family Medical/Pregnant Women	0	0
Children's Medical and SCHIP	9	5
New Adult	0	0
Persons with Disabilities	0	0
Other Coverage	0	0
Monthly Medical and MH Expenditures - All Funds	\$1,663	\$924
General Fund-Federal	\$832	\$462
General Fund-State and Other Sources	\$832	\$462

TOTAL

	January 2021	April 2021
Number of Employed Clients/Non-Clients	27	26
Number Employed 0-91 Days with Firm	3	1
Number Employed 92-365 Days with Firm	9	8
Number Employed 366+ Days with Firm	15	17
Associated Medicaid Clients	54	44
Family Medical/Pregnant Women	5	5
Children's Medical and SCHIP	31	23
New Adult	18	16
Persons with Disabilities	0	0
Other Coverage	0	0
Monthly Medical and MH Expenditures - All Funds	\$15,013	\$12,736
General Fund-Federal	\$10,952	\$9,431
General Fund-State and Other Sources	\$4,061	\$3,306

DATA SOURCES: This report is based on the analysis of Automated Client Eligibility System (ACES) employer name data linked to ProviderOne eligibility data. ACES employer name information does not permit the identification of separately owned franchises operating under the same business name. The employer name information used in this report is self-reported; it is not a required element of the application for public assistance and is not independently verified by DSHS.

817. RELIABLE ENTERPRISES

Clients and non-clients with dependents with Washington Apple Health coverage, by type of coverage

Associated Washington Apple Health (Medicaid) clients and estimated medical and mental health expenditures PREPARED BY: DSHS Research and Data Analysis Division, October 2021

Employed Medicaid clients and their Medicaid-covered dependents

	January 2021	April 2021
Number of Employed Clients	20	24
Number Employed 0-91 Days with Firm	1	3
Number Employed 92-365 Days with Firm	7	7
Number Employed 366+ Days with Firm	12	14
Associated Medicaid Clients	51	56
Family Medical/Pregnant Women	10	10
Children's Medical and SCHIP	30	31
New Adult	10	14
Persons with Disabilities	1	1
Other Coverage	0	0
Monthly Medical and MH Expenditures - All Funds	\$14,471	\$16,251
General Fund-Federal	\$9,150	\$10,805
General Fund-State and Other Sources	\$5,322	\$5,446

Non-client individuals with dependents with Medicaid coverage

	January 2021	April 2021
Number of Employed Non-Clients	5	4
Number Employed 0-91 Days with Firm	0	0
Number Employed 92-365 Days with Firm	1	0
Number Employed 366+ Days with Firm	4	4
Associated Medicaid Clients	9	7
Family Medical/Pregnant Women	0	0
Children's Medical and SCHIP	9	7
New Adult	0	0
Persons with Disabilities	0	0
Other Coverage	0	0
Monthly Medical and MH Expenditures - All Funds	\$1,654	\$1,288
General Fund-Federal	\$964	\$726
General Fund-State and Other Sources	\$690	\$562

TOTAL

	January 2021	April 2021
Number of Employed Clients/Non-Clients	25	28
Number Employed 0-91 Days with Firm	1	3
Number Employed 92-365 Days with Firm	8	7
Number Employed 366+ Days with Firm	16	18
Associated Medicaid Clients	60	63
Family Medical/Pregnant Women	10	10
Children's Medical and SCHIP	39	38
New Adult	10	14
Persons with Disabilities	1	1
Other Coverage	0	0
Monthly Medical and MH Expenditures - All Funds	\$16,125	\$17,539
General Fund-Federal	\$10,114	\$11,532
General Fund-State and Other Sources	\$6,011	\$6,008

DATA SOURCES: This report is based on the analysis of Automated Client Eligibility System (ACES) employer name data linked to ProviderOne eligibility data. ACES employer name information does not permit the identification of separately owned franchises operating under the same business name. The employer name information used in this report is self-reported; it is not a required element of the application for public assistance and is not independently verified by DSHS.

817. REPUBLIC PARKING

Clients and non-clients with dependents with Washington Apple Health coverage, by type of coverage

Associated Washington Apple Health (Medicaid) clients and estimated medical and mental health expenditures PREPARED BY: DSHS Research and Data Analysis Division, October 2021

Employed Medicaid clients and their Medicaid-covered dependents

	January 2021	April 2021
Number of Employed Clients	16	19
Number Employed 0-91 Days with Firm	0	0
Number Employed 92-365 Days with Firm	1	2
Number Employed 366+ Days with Firm	15	17
Associated Medicaid Clients	41	46
Family Medical/Pregnant Women	1	2
Children's Medical and SCHIP	21	23
New Adult	19	21
Persons with Disabilities	0	0
Other Coverage	0	0
Monthly Medical and MH Expenditures - All Funds	\$11,879	\$13,467
General Fund-Federal	\$9,576	\$10,753
General Fund-State and Other Sources	\$2,303	\$2,714

Non-client individuals with dependents with Medicaid coverage

	January 2021	April 2021
Number of Employed Non-Clients	9	9
Number Employed 0-91 Days with Firm	0	1
Number Employed 92-365 Days with Firm	0	0
Number Employed 366+ Days with Firm	9	8
Associated Medicaid Clients	13	13
Family Medical/Pregnant Women	0	0
Children's Medical and SCHIP	13	13
New Adult	0	0
Persons with Disabilities	0	0
Other Coverage	0	0
Monthly Medical and MH Expenditures - All Funds	\$2,392	\$2,392
General Fund-Federal	\$1,360	\$1,360
General Fund-State and Other Sources	\$1,031	\$1,031

TOTAL

	January 2021	April 2021
Number of Employed Clients/Non-Clients	25	28
Number Employed 0-91 Days with Firm	0	1
Number Employed 92-365 Days with Firm	1	2
Number Employed 366+ Days with Firm	24	25
Associated Medicaid Clients	54	59
Family Medical/Pregnant Women	1	2
Children's Medical and SCHIP	34	36
New Adult	19	21
Persons with Disabilities	0	0
Other Coverage	0	0
Monthly Medical and MH Expenditures - All Funds	\$14,270	\$15,859
General Fund-Federal	\$10,937	\$12,113
General Fund-State and Other Sources	\$3,334	\$3,745

DATA SOURCES: This report is based on the analysis of Automated Client Eligibility System (ACES) employer name data linked to ProviderOne eligibility data. ACES employer name information does not permit the identification of separately owned franchises operating under the same business name. The employer name information used in this report is self-reported; it is not a required element of the application for public assistance and is not independently verified by DSHS.

817. SENECA FOODS

Clients and non-clients with dependents with Washington Apple Health coverage, by type of coverage

Associated Washington Apple Health (Medicaid) clients and estimated medical and mental health expenditures PREPARED BY: DSHS Research and Data Analysis Division, October 2021

Employed Medicaid clients and their Medicaid-covered dependents

	January 2021	April 2021
Number of Employed Clients	13	14
Number Employed 0-91 Days with Firm	0	0
Number Employed 92-365 Days with Firm	1	0
Number Employed 366+ Days with Firm	12	14
Associated Medicaid Clients	32	30
Family Medical/Pregnant Women	3	1
Children's Medical and SCHIP	15	13
New Adult	14	16
Persons with Disabilities	0	0
Other Coverage	0	0
Monthly Medical and MH Expenditures - All Funds	\$9,618	\$9,204
General Fund-Federal	\$7,489	\$7,664
General Fund-State and Other Sources	\$2,129	\$1,539

Non-client individuals with dependents with Medicaid coverage

	January 2021	April 2021
Number of Employed Non-Clients	13	13
Number Employed 0-91 Days with Firm	0	0
Number Employed 92-365 Days with Firm	0	0
Number Employed 366+ Days with Firm	13	13
Associated Medicaid Clients	25	25
Family Medical/Pregnant Women	1	1
Children's Medical and SCHIP	24	24
New Adult	0	0
Persons with Disabilities	0	0
Other Coverage	0	0
Monthly Medical and MH Expenditures - All Funds	\$4,836	\$4,833
General Fund-Federal	\$2,720	\$2,773
General Fund-State and Other Sources	\$2,116	\$2,060

TOTAL

	January 2021	April 2021
Number of Employed Clients/Non-Clients	26	27
Number Employed 0-91 Days with Firm	0	0
Number Employed 92-365 Days with Firm	1	0
Number Employed 366+ Days with Firm	25	27
Associated Medicaid Clients	57	55
Family Medical/Pregnant Women	4	2
Children's Medical and SCHIP	39	37
New Adult	14	16
Persons with Disabilities	0	0
Other Coverage	0	0
Monthly Medical and MH Expenditures - All Funds	\$14,455	\$14,037
General Fund-Federal	\$10,209	\$10,438
General Fund-State and Other Sources	\$4,246	\$3,599

DATA SOURCES: This report is based on the analysis of Automated Client Eligibility System (ACES) employer name data linked to ProviderOne eligibility data. ACES employer name information does not permit the identification of separately owned franchises operating under the same business name. The employer name information used in this report is self-reported; it is not a required element of the application for public assistance and is not independently verified by DSHS.

817. THE DOCTORS CLINIC

Clients and non-clients with dependents with Washington Apple Health coverage, by type of coverage

Associated Washington Apple Health (Medicaid) clients and estimated medical and mental health expenditures PREPARED BY: DSHS Research and Data Analysis Division, October 2021

Employed Medicaid clients and their Medicaid-covered dependents

	January 2021	April 2021
Number of Employed Clients	10	6
Number Employed 0-91 Days with Firm	2	0
Number Employed 92-365 Days with Firm	3	2
Number Employed 366+ Days with Firm	5	4
Associated Medicaid Clients	30	21
Family Medical/Pregnant Women	2	0
Children's Medical and SCHIP	19	14
New Adult	9	7
Persons with Disabilities	0	0
Other Coverage	0	0
Monthly Medical and MH Expenditures - All Funds	\$7,943	\$5,379
General Fund-Federal	\$5,694	\$4,029
General Fund-State and Other Sources	\$2,249	\$1,350

Non-client individuals with dependents with Medicaid coverage

	January 2021	April 2021
Number of Employed Non-Clients	18	19
Number Employed 0-91 Days with Firm	0	0
Number Employed 92-365 Days with Firm	1	2
Number Employed 366+ Days with Firm	17	17
Associated Medicaid Clients	24	28
Family Medical/Pregnant Women	0	0
Children's Medical and SCHIP	24	28
New Adult	0	0
Persons with Disabilities	0	0
Other Coverage	0	0
Monthly Medical and MH Expenditures - All Funds	\$4,423	\$5,162
General Fund-Federal	\$2,403	\$2,773
General Fund-State and Other Sources	\$2,019	\$2,389

TOTAL

	January 2021	April 2021
Number of Employed Clients/Non-Clients	28	25
Number Employed 0-91 Days with Firm	2	0
Number Employed 92-365 Days with Firm	4	4
Number Employed 366+ Days with Firm	22	21
Associated Medicaid Clients	54	49
Family Medical/Pregnant Women	2	0
Children's Medical and SCHIP	43	42
New Adult	9	7
Persons with Disabilities	0	0
Other Coverage	0	0
Monthly Medical and MH Expenditures - All Funds	\$12,365	\$10,541
General Fund-Federal	\$8,097	\$6,802
General Fund-State and Other Sources	\$4,268	\$3,738

DATA SOURCES: This report is based on the analysis of Automated Client Eligibility System (ACES) employer name data linked to ProviderOne eligibility data. ACES employer name information does not permit the identification of separately owned franchises operating under the same business name. The employer name information used in this report is self-reported; it is not a required element of the application for public assistance and is not independently verified by DSHS.

826. CASHMERE VALLEY BANK

Clients and non-clients with dependents with Washington Apple Health coverage, by type of coverage

Associated Washington Apple Health (Medicaid) clients and estimated medical and mental health expenditures PREPARED BY: DSHS Research and Data Analysis Division, October 2021

Employed Medicaid clients and their Medicaid-covered dependents

	January 2021	April 2021
Number of Employed Clients	9	9
Number Employed 0-91 Days with Firm	0	0
Number Employed 92-365 Days with Firm	2	2
Number Employed 366+ Days with Firm	7	7
Associated Medicaid Clients	23	25
Family Medical/Pregnant Women	3	2
Children's Medical and SCHIP	14	15
New Adult	6	8
Persons with Disabilities	0	0
Other Coverage	0	0
Monthly Medical and MH Expenditures - All Funds	\$6,243	\$6,805
General Fund-Federal	\$4,270	\$4,934
General Fund-State and Other Sources	\$1,973	\$1,871

Non-client individuals with dependents with Medicaid coverage

	January 2021	April 2021
Number of Employed Non-Clients	18	16
Number Employed 0-91 Days with Firm	0	0
Number Employed 92-365 Days with Firm	0	0
Number Employed 366+ Days with Firm	18	16
Associated Medicaid Clients	30	26
Family Medical/Pregnant Women	0	0
Children's Medical and SCHIP	30	26
New Adult	0	0
Persons with Disabilities	0	0
Other Coverage	0	0
Monthly Medical and MH Expenditures - All Funds	\$5,535	\$4,798
General Fund-Federal	\$2,905	\$2,509
General Fund-State and Other Sources	\$2,630	\$2,289

TOTAL

	January 2021	April 2021
Number of Employed Clients/Non-Clients	27	25
Number Employed 0-91 Days with Firm	0	0
Number Employed 92-365 Days with Firm	2	2
Number Employed 366+ Days with Firm	25	23
Associated Medicaid Clients	53	51
Family Medical/Pregnant Women	3	2
Children's Medical and SCHIP	44	41
New Adult	6	8
Persons with Disabilities	0	0
Other Coverage	0	0
Monthly Medical and MH Expenditures - All Funds	\$11,779	\$11,602
General Fund-Federal	\$7,175	\$7,442
General Fund-State and Other Sources	\$4,604	\$4,160

DATA SOURCES: This report is based on the analysis of Automated Client Eligibility System (ACES) employer name data linked to ProviderOne eligibility data. ACES employer name information does not permit the identification of separately owned franchises operating under the same business name. The employer name information used in this report is self-reported; it is not a required element of the application for public assistance and is not independently verified by DSHS.

826. COLUMBIA BASIN HOSPITAL

Clients and non-clients with dependents with Washington Apple Health coverage, by type of coverage Associated Washington Apple Health (Medicaid) clients and estimated medical and mental health expenditures PREPARED BY: DSHS Research and Data Analysis Division, October 2021

Employed Medicaid clients and their Medicaid-covered dependents

	January 2021	April 2021
Number of Employed Clients	13	13
Number Employed 0-91 Days with Firm	1	0
Number Employed 92-365 Days with Firm	1	1
Number Employed 366+ Days with Firm	11	12
Associated Medicaid Clients	33	33
Family Medical/Pregnant Women	4	4
Children's Medical and SCHIP	15	15
New Adult	14	14
Persons with Disabilities	0	0
Other Coverage	0	0
Monthly Medical and MH Expenditures - All Funds	\$10,039	\$10,039
General Fund-Federal	\$7,699	\$7,699
General Fund-State and Other Sources	\$2,340	\$2,340

Non-client individuals with dependents with Medicaid coverage

	January 2021	April 2021
Number of Employed Non-Clients	13	13
Number Employed 0-91 Days with Firm	0	0
Number Employed 92-365 Days with Firm	0	0
Number Employed 366+ Days with Firm	13	13
Associated Medicaid Clients	20	20
Family Medical/Pregnant Women	0	0
Children's Medical and SCHIP	18	18
New Adult	1	1
Persons with Disabilities	0	0
Other Coverage	1	1
Monthly Medical and MH Expenditures - All Funds	\$4,015	\$4,009
General Fund-Federal	\$2,331	\$2,410
General Fund-State and Other Sources	\$1,684	\$1,599

TOTAL

	January 2021	April 2021
Number of Employed Clients/Non-Clients	26	26
Number Employed 0-91 Days with Firm	1	0
Number Employed 92-365 Days with Firm	1	1
Number Employed 366+ Days with Firm	24	25
Associated Medicaid Clients	53	53
Family Medical/Pregnant Women	4	4
Children's Medical and SCHIP	33	33
New Adult	15	15
Persons with Disabilities	0	0
Other Coverage	1	1
Monthly Medical and MH Expenditures - All Funds	\$14,054	\$14,049
General Fund-Federal	\$10,030	\$10,109
General Fund-State and Other Sources	\$4,024	\$3,939

DATA SOURCES: This report is based on the analysis of Automated Client Eligibility System (ACES) employer name data linked to ProviderOne eligibility data. ACES employer name information does not permit the identification of separately owned franchises operating under the same business name. The employer name information used in this report is self-reported; it is not a required element of the application for public assistance and is not independently verified by DSHS.

826. DEER PARK SCHOOL DISTRICT

Clients and non-clients with dependents with Washington Apple Health coverage, by type of coverage

Associated Washington Apple Health (Medicaid) clients and estimated medical and mental health expenditures PREPARED BY: DSHS Research and Data Analysis Division, October 2021

Employed Medicaid clients and their Medicaid-covered dependents

	January 2021	April 2021
Number of Employed Clients	15	18
Number Employed 0-91 Days with Firm	1	1
Number Employed 92-365 Days with Firm	1	3
Number Employed 366+ Days with Firm	13	14
Associated Medicaid Clients	31	46
Family Medical/Pregnant Women	2	2
Children's Medical and SCHIP	13	22
New Adult	16	22
Persons with Disabilities	0	0
Other Coverage	0	0
Monthly Medical and MH Expenditures - All Funds	\$9,625	\$13,681
General Fund-Federal	\$7,875	\$11,051
General Fund-State and Other Sources	\$1,750	\$2,630

Non-client individuals with dependents with Medicaid coverage

	January 2021	April 2021
Number of Employed Non-Clients	9	10
Number Employed 0-91 Days with Firm	0	0
Number Employed 92-365 Days with Firm	1	1
Number Employed 366+ Days with Firm	8	9
Associated Medicaid Clients	3	5
Family Medical/Pregnant Women	0	0
Children's Medical and SCHIP	3	4
New Adult	0	1
Persons with Disabilities	0	0
Other Coverage	0	0
Monthly Medical and MH Expenditures - All Funds	\$554	\$1,134
General Fund-Federal	\$277	\$813
General Fund-State and Other Sources	\$277	\$321

TOTAL

	January 2021	April 2021
Number of Employed Clients/Non-Clients	24	28
Number Employed 0-91 Days with Firm	1	1
Number Employed 92-365 Days with Firm	2	4
Number Employed 366+ Days with Firm	21	23
Associated Medicaid Clients	34	51
Family Medical/Pregnant Women	2	2
Children's Medical and SCHIP	16	26
New Adult	16	23
Persons with Disabilities	0	0
Other Coverage	0	0
Monthly Medical and MH Expenditures - All Funds	\$10,179	\$14,815
General Fund-Federal	\$8,152	\$11,865
General Fund-State and Other Sources	\$2,027	\$2,950

DATA SOURCES: This report is based on the analysis of Automated Client Eligibility System (ACES) employer name data linked to ProviderOne eligibility data. ACES employer name information does not permit the identification of separately owned franchises operating under the same business name. The employer name information used in this report is self-reported; it is not a required element of the application for public assistance and is not independently verified by DSHS.

826. ENFIELD FARMS INC

Clients and non-clients with dependents with Washington Apple Health coverage, by type of coverage

Associated Washington Apple Health (Medicaid) clients and estimated medical and mental health expenditures PREPARED BY: DSHS Research and Data Analysis Division, October 2021

Employed Medicaid clients and their Medicaid-covered dependents

	January 2021	April 2021
Number of Employed Clients	6	6
Number Employed 0-91 Days with Firm	0	0
Number Employed 92-365 Days with Firm	1	2
Number Employed 366+ Days with Firm	5	4
Associated Medicaid Clients	12	10
Family Medical/Pregnant Women	0	0
Children's Medical and SCHIP	7	6
New Adult	5	4
Persons with Disabilities	0	0
Other Coverage	0	0
Monthly Medical and MH Expenditures - All Funds	\$3,288	\$2,704
General Fund-Federal	\$2,601	\$2,118
General Fund-State and Other Sources	\$687	\$586

Non-client individuals with dependents with Medicaid coverage

	January 2021	April 2021
Number of Employed Non-Clients	20	20
Number Employed 0-91 Days with Firm	0	0
Number Employed 92-365 Days with Firm	2	1
Number Employed 366+ Days with Firm	18	19
Associated Medicaid Clients	38	38
Family Medical/Pregnant Women	0	0
Children's Medical and SCHIP	37	37
New Adult	1	1
Persons with Disabilities	0	0
Other Coverage	0	0
Monthly Medical and MH Expenditures - All Funds	\$6,961	\$6,870
General Fund-Federal	\$3,419	\$3,262
General Fund-State and Other Sources	\$3,542	\$3,608

TOTAL

	January 2021	April 2021
Number of Employed Clients/Non-Clients	26	26
Number Employed 0-91 Days with Firm	0	0
Number Employed 92-365 Days with Firm	3	3
Number Employed 366+ Days with Firm	23	23
Associated Medicaid Clients	50	48
Family Medical/Pregnant Women	0	0
Children's Medical and SCHIP	44	43
New Adult	6	5
Persons with Disabilities	0	0
Other Coverage	0	0
Monthly Medical and MH Expenditures - All Funds	\$10,248	\$9,574
General Fund-Federal	\$6,020	\$5,380
General Fund-State and Other Sources	\$4,228	\$4,195

DATA SOURCES: This report is based on the analysis of Automated Client Eligibility System (ACES) employer name data linked to ProviderOne eligibility data. ACES employer name information does not permit the identification of separately owned franchises operating under the same business name. The employer name information used in this report is self-reported; it is not a required element of the application for public assistance and is not independently verified by DSHS.

826. GARDEN VILLAGE

Clients and non-clients with dependents with Washington Apple Health coverage, by type of coverage

Associated Washington Apple Health (Medicaid) clients and estimated medical and mental health expenditures PREPARED BY: DSHS Research and Data Analysis Division, October 2021

Employed Medicaid clients and their Medicaid-covered dependents

	January 2021	April 2021
Number of Employed Clients	16	18
Number Employed 0-91 Days with Firm	0	1
Number Employed 92-365 Days with Firm	3	4
Number Employed 366+ Days with Firm	13	13
Associated Medicaid Clients	45	50
Family Medical/Pregnant Women	5	7
Children's Medical and SCHIP	29	32
New Adult	11	11
Persons with Disabilities	0	0
Other Coverage	0	0
Monthly Medical and MH Expenditures - All Funds	\$11,852	\$13,248
General Fund-Federal	\$8,031	\$8,730
General Fund-State and Other Sources	\$3,820	\$4,519

Non-client individuals with dependents with Medicaid coverage

	January 2021	April 2021
Number of Employed Non-Clients	9	9
Number Employed 0-91 Days with Firm	0	0
Number Employed 92-365 Days with Firm	0	0
Number Employed 366+ Days with Firm	9	9
Associated Medicaid Clients	12	14
Family Medical/Pregnant Women	0	0
Children's Medical and SCHIP	10	12
New Adult	2	2
Persons with Disabilities	0	0
Other Coverage	0	0
Monthly Medical and MH Expenditures - All Funds	\$2,644	\$3,014
General Fund-Federal	\$1,732	\$1,917
General Fund-State and Other Sources	\$912	\$1,096

TOTAL

	January 2021	April 2021
Number of Employed Clients/Non-Clients	25	27
Number Employed 0-91 Days with Firm	0	1
Number Employed 92-365 Days with Firm	3	4
Number Employed 366+ Days with Firm	22	22
Associated Medicaid Clients	57	64
Family Medical/Pregnant Women	5	7
Children's Medical and SCHIP	39	44
New Adult	13	13
Persons with Disabilities	0	0
Other Coverage	0	0
Monthly Medical and MH Expenditures - All Funds	\$14,495	\$16,262
General Fund-Federal	\$9,763	\$10,647
General Fund-State and Other Sources	\$4,732	\$5,615

DATA SOURCES: This report is based on the analysis of Automated Client Eligibility System (ACES) employer name data linked to ProviderOne eligibility data. ACES employer name information does not permit the identification of separately owned franchises operating under the same business name. The employer name information used in this report is self-reported; it is not a required element of the application for public assistance and is not independently verified by DSHS.

826. HANSEN ADMINISTRATIVE SERVICES

Clients and non-clients with dependents with Washington Apple Health coverage, by type of coverage Associated Washington Apple Health (Medicaid) clients and estimated medical and mental health expenditures PREPARED BY: DSHS Research and Data Analysis Division, October 2021

Employed Medicaid clients and their Medicaid-covered dependents

	January 2021	April 2021
Number of Employed Clients	6	6
Number Employed 0-91 Days with Firm	1	0
Number Employed 92-365 Days with Firm	2	3
Number Employed 366+ Days with Firm	3	3
Associated Medicaid Clients	27	27
Family Medical/Pregnant Women	1	1
Children's Medical and SCHIP	17	16
New Adult	9	10
Persons with Disabilities	0	0
Other Coverage	0	0
Monthly Medical and MH Expenditures - All Funds	\$7,152	\$7,366
General Fund-Federal	\$5,299	\$5,597
General Fund-State and Other Sources	\$1,853	\$1,769

Non-client individuals with dependents with Medicaid coverage

	January 2021	April 2021
Number of Employed Non-Clients	19	21
Number Employed 0-91 Days with Firm	0	2
Number Employed 92-365 Days with Firm	5	6
Number Employed 366+ Days with Firm	14	13
Associated Medicaid Clients	57	58
Family Medical/Pregnant Women	0	1
Children's Medical and SCHIP	55	55
New Adult	2	2
Persons with Disabilities	0	0
Other Coverage	0	0
Monthly Medical and MH Expenditures - All Funds	\$10,963	\$11,339
General Fund-Federal	\$5,864	\$5,996
General Fund-State and Other Sources	\$5,099	\$5,342

TOTAL

	January 2021	April 2021
Number of Employed Clients/Non-Clients	25	27
Number Employed 0-91 Days with Firm	1	2
Number Employed 92-365 Days with Firm	7	9
Number Employed 366+ Days with Firm	17	16
Associated Medicaid Clients	84	85
Family Medical/Pregnant Women	1	2
Children's Medical and SCHIP	72	71
New Adult	11	12
Persons with Disabilities	0	0
Other Coverage	0	0
Monthly Medical and MH Expenditures - All Funds	\$18,114	\$18,704
General Fund-Federal	\$11,163	\$11,593
General Fund-State and Other Sources	\$6,952	\$7,111

DATA SOURCES: This report is based on the analysis of Automated Client Eligibility System (ACES) employer name data linked to ProviderOne eligibility data. ACES employer name information does not permit the identification of separately owned franchises operating under the same business name. The employer name information used in this report is self-reported; it is not a required element of the application for public assistance and is not independently verified by DSHS.

826. HARVEST FOODS

Clients and non-clients with dependents with Washington Apple Health coverage, by type of coverage

Associated Washington Apple Health (Medicaid) clients and estimated medical and mental health expenditures PREPARED BY: DSHS Research and Data Analysis Division, October 2021

Employed Medicaid clients and their Medicaid-covered dependents

	January 2021	April 2021
Number of Employed Clients	18	18
Number Employed 0-91 Days with Firm	1	0
Number Employed 92-365 Days with Firm	3	4
Number Employed 366+ Days with Firm	14	14
Associated Medicaid Clients	42	42
Family Medical/Pregnant Women	3	2
Children's Medical and SCHIP	22	22
New Adult	16	17
Persons with Disabilities	1	1
Other Coverage	0	0
Monthly Medical and MH Expenditures - All Funds	\$12,438	\$12,415
General Fund-Federal	\$9,281	\$9,462
General Fund-State and Other Sources	\$3,156	\$2,954

Non-client individuals with dependents with Medicaid coverage

	January 2021	April 2021
Number of Employed Non-Clients	9	7
Number Employed 0-91 Days with Firm	0	1
Number Employed 92-365 Days with Firm	0	0
Number Employed 366+ Days with Firm	9	6
Associated Medicaid Clients	12	4
Family Medical/Pregnant Women	0	0
Children's Medical and SCHIP	12	4
New Adult	0	0
Persons with Disabilities	0	0
Other Coverage	0	0
Monthly Medical and MH Expenditures - All Funds	\$2,216	\$737
General Fund-Federal	\$1,135	\$396
General Fund-State and Other Sources	\$1,081	\$341

TOTAL

	January 2021	April 2021
Number of Employed Clients/Non-Clients	27	25
Number Employed 0-91 Days with Firm	1	1
Number Employed 92-365 Days with Firm	3	4
Number Employed 366+ Days with Firm	23	20
Associated Medicaid Clients	54	46
Family Medical/Pregnant Women	3	2
Children's Medical and SCHIP	34	26
New Adult	16	17
Persons with Disabilities	1	1
Other Coverage	0	0
Monthly Medical and MH Expenditures - All Funds	\$14,654	\$13,153
General Fund-Federal	\$10,417	\$9,858
General Fund-State and Other Sources	\$4,237	\$3,295

DATA SOURCES: This report is based on the analysis of Automated Client Eligibility System (ACES) employer name data linked to ProviderOne eligibility data. ACES employer name information does not permit the identification of separately owned franchises operating under the same business name. The employer name information used in this report is self-reported; it is not a required element of the application for public assistance and is not independently verified by DSHS.

826. HOLLAND AMERICA LINE

Clients and non-clients with dependents with Washington Apple Health coverage, by type of coverage

Associated Washington Apple Health (Medicaid) clients and estimated medical and mental health expenditures PREPARED BY: DSHS Research and Data Analysis Division, October 2021

Employed Medicaid clients and their Medicaid-covered dependents

	January 2021	April 2021
Number of Employed Clients	13	12
Number Employed 0-91 Days with Firm	0	0
Number Employed 92-365 Days with Firm	0	0
Number Employed 366+ Days with Firm	13	12
Associated Medicaid Clients	34	33
Family Medical/Pregnant Women	1	2
Children's Medical and SCHIP	16	15
New Adult	17	16
Persons with Disabilities	0	0
Other Coverage	0	0
Monthly Medical and MH Expenditures - All Funds	\$10,157	\$9,995
General Fund-Federal	\$8,332	\$8,060
General Fund-State and Other Sources	\$1,825	\$1,935

Non-client individuals with dependents with Medicaid coverage

	January 2021	April 2021
Number of Employed Non-Clients	14	13
Number Employed 0-91 Days with Firm	0	0
Number Employed 92-365 Days with Firm	0	0
Number Employed 366+ Days with Firm	14	13
Associated Medicaid Clients	26	24
Family Medical/Pregnant Women	0	0
Children's Medical and SCHIP	25	23
New Adult	1	1
Persons with Disabilities	0	0
Other Coverage	0	0
Monthly Medical and MH Expenditures - All Funds	\$5,004	\$4,635
General Fund-Federal	\$2,913	\$2,728
General Fund-State and Other Sources	\$2,091	\$1,906

TOTAL

	January 2021	April 2021
Number of Employed Clients/Non-Clients	27	25
Number Employed 0-91 Days with Firm	0	0
Number Employed 92-365 Days with Firm	0	0
Number Employed 366+ Days with Firm	27	25
Associated Medicaid Clients	60	57
Family Medical/Pregnant Women	1	2
Children's Medical and SCHIP	41	38
New Adult	18	17
Persons with Disabilities	0	0
Other Coverage	0	0
Monthly Medical and MH Expenditures - All Funds	\$15,162	\$14,629
General Fund-Federal	\$11,246	\$10,788
General Fund-State and Other Sources	\$3,916	\$3,841

DATA SOURCES: This report is based on the analysis of Automated Client Eligibility System (ACES) employer name data linked to ProviderOne eligibility data. ACES employer name information does not permit the identification of separately owned franchises operating under the same business name. The employer name information used in this report is self-reported; it is not a required element of the application for public assistance and is not independently verified by DSHS.

826. MID-VALLEY HOSPITAL

Clients and non-clients with dependents with Washington Apple Health coverage, by type of coverage

Associated Washington Apple Health (Medicaid) clients and estimated medical and mental health expenditures PREPARED BY: DSHS Research and Data Analysis Division, October 2021

Employed Medicaid clients and their Medicaid-covered dependents

	January 2021	April 2021
Number of Employed Clients	15	16
Number Employed 0-91 Days with Firm	0	2
Number Employed 92-365 Days with Firm	4	4
Number Employed 366+ Days with Firm	11	10
Associated Medicaid Clients	41	42
Family Medical/Pregnant Women	5	6
Children's Medical and SCHIP	26	25
New Adult	10	11
Persons with Disabilities	0	0
Other Coverage	0	0
Monthly Medical and MH Expenditures - All Funds	\$10,898	\$11,533
General Fund-Federal	\$7,363	\$7,872
General Fund-State and Other Sources	\$3,535	\$3,661

Non-client individuals with dependents with Medicaid coverage

	January 2021	April 2021
Number of Employed Non-Clients	11	10
Number Employed 0-91 Days with Firm	0	0
Number Employed 92-365 Days with Firm	1	1
Number Employed 366+ Days with Firm	10	9
Associated Medicaid Clients	23	19
Family Medical/Pregnant Women	0	0
Children's Medical and SCHIP	19	16
New Adult	4	3
Persons with Disabilities	0	0
Other Coverage	0	0
Monthly Medical and MH Expenditures - All Funds	\$5,103	\$4,153
General Fund-Federal	\$3,372	\$2,651
General Fund-State and Other Sources	\$1,731	\$1,502

TOTAL

	January 2021	April 2021
Number of Employed Clients/Non-Clients	26	26
Number Employed 0-91 Days with Firm	0	2
Number Employed 92-365 Days with Firm	5	5
Number Employed 366+ Days with Firm	21	19
Associated Medicaid Clients	64	61
Family Medical/Pregnant Women	5	6
Children's Medical and SCHIP	45	41
New Adult	14	14
Persons with Disabilities	0	0
Other Coverage	0	0
Monthly Medical and MH Expenditures - All Funds	\$16,001	\$15,687
General Fund-Federal	\$10,735	\$10,523
General Fund-State and Other Sources	\$5,266	\$5,164

DATA SOURCES: This report is based on the analysis of Automated Client Eligibility System (ACES) employer name data linked to ProviderOne eligibility data. ACES employer name information does not permit the identification of separately owned franchises operating under the same business name. The employer name information used in this report is self-reported; it is not a required element of the application for public assistance and is not independently verified by DSHS.

826. SCENTSY

Clients and non-clients with dependents with Washington Apple Health coverage, by type of coverage

Associated Washington Apple Health (Medicaid) clients and estimated medical and mental health expenditures PREPARED BY: DSHS Research and Data Analysis Division, October 2021

Employed Medicaid clients and their Medicaid-covered dependents

	January 2021	April 2021
Number of Employed Clients	21	22
Number Employed 0-91 Days with Firm	0	1
Number Employed 92-365 Days with Firm	3	5
Number Employed 366+ Days with Firm	18	16
Associated Medicaid Clients	45	42
Family Medical/Pregnant Women	10	9
Children's Medical and SCHIP	25	22
New Adult	8	10
Persons with Disabilities	2	1
Other Coverage	0	0
Monthly Medical and MH Expenditures - All Funds	\$13,210	\$12,571
General Fund-Federal	\$8,136	\$8,200
General Fund-State and Other Sources	\$5,074	\$4,372

Non-client individuals with dependents with Medicaid coverage

	January 2021	April 2021
Number of Employed Non-Clients	4	5
Number Employed 0-91 Days with Firm	0	0
Number Employed 92-365 Days with Firm	0	1
Number Employed 366+ Days with Firm	4	4
Associated Medicaid Clients	7	9
Family Medical/Pregnant Women	0	0
Children's Medical and SCHIP	6	8
New Adult	1	1
Persons with Disabilities	0	0
Other Coverage	0	0
Monthly Medical and MH Expenditures - All Funds	\$1,506	\$1,875
General Fund-Federal	\$972	\$1,157
General Fund-State and Other Sources	\$534	\$719

TOTAL

	January 2021	April 2021
Number of Employed Clients/Non-Clients	25	27
Number Employed 0-91 Days with Firm	0	1
Number Employed 92-365 Days with Firm	3	6
Number Employed 366+ Days with Firm	22	20
Associated Medicaid Clients	52	51
Family Medical/Pregnant Women	10	9
Children's Medical and SCHIP	31	30
New Adult	9	11
Persons with Disabilities	2	1
Other Coverage	0	0
Monthly Medical and MH Expenditures - All Funds	\$14,715	\$14,447
General Fund-Federal	\$9,108	\$9,356
General Fund-State and Other Sources	\$5,608	\$5,091

DATA SOURCES: This report is based on the analysis of Automated Client Eligibility System (ACES) employer name data linked to ProviderOne eligibility data. ACES employer name information does not permit the identification of separately owned franchises operating under the same business name. The employer name information used in this report is self-reported; it is not a required element of the application for public assistance and is not independently verified by DSHS.

826. TRANS OCEAN PRODUCTS

Clients and non-clients with dependents with Washington Apple Health coverage, by type of coverage Associated Washington Apple Health (Medicaid) clients and estimated medical and mental health expenditures PREPARED BY: DSHS Research and Data Analysis Division, October 2021

Employed Medicaid clients and their Medicaid-covered dependents

	January 2021	April 2021
Number of Employed Clients	6	7
Number Employed 0-91 Days with Firm	0	0
Number Employed 92-365 Days with Firm	0	0
Number Employed 366+ Days with Firm	6	7
Associated Medicaid Clients	13	14
Family Medical/Pregnant Women	2	1
Children's Medical and SCHIP	7	7
New Adult	3	5
Persons with Disabilities	1	1
Other Coverage	0	0
Monthly Medical and MH Expenditures - All Funds	\$4,060	\$4,437
General Fund-Federal	\$2,604	\$3,175
General Fund-State and Other Sources	\$1,456	\$1,261

Non-client individuals with dependents with Medicaid coverage

	January 2021	April 2021
Number of Employed Non-Clients	20	19
Number Employed 0-91 Days with Firm	0	0
Number Employed 92-365 Days with Firm	2	2
Number Employed 366+ Days with Firm	18	17
Associated Medicaid Clients	47	44
Family Medical/Pregnant Women	0	0
Children's Medical and SCHIP	45	42
New Adult	2	2
Persons with Disabilities	0	0
Other Coverage	0	0
Monthly Medical and MH Expenditures - All Funds	\$8,977	\$8,424
General Fund-Federal	\$4,731	\$4,427
General Fund-State and Other Sources	\$4,246	\$3,997

TOTAL

	January 2021	April 2021
Number of Employed Clients/Non-Clients	26	26
Number Employed 0-91 Days with Firm	0	0
Number Employed 92-365 Days with Firm	2	2
Number Employed 366+ Days with Firm	24	24
Associated Medicaid Clients	60	58
Family Medical/Pregnant Women	2	1
Children's Medical and SCHIP	52	49
New Adult	5	7
Persons with Disabilities	1	1
Other Coverage	0	0
Monthly Medical and MH Expenditures - All Funds	\$13,037	\$12,861
General Fund-Federal	\$7,336	\$7,603
General Fund-State and Other Sources	\$5,702	\$5,258

DATA SOURCES: This report is based on the analysis of Automated Client Eligibility System (ACES) employer name data linked to ProviderOne eligibility data. ACES employer name information does not permit the identification of separately owned franchises operating under the same business name. The employer name information used in this report is self-reported; it is not a required element of the application for public assistance and is not independently verified by DSHS.

837. CAMAS SCHOOL DISRICT

Clients and non-clients with dependents with Washington Apple Health coverage, by type of coverage

Associated Washington Apple Health (Medicaid) clients and estimated medical and mental health expenditures PREPARED BY: DSHS Research and Data Analysis Division, October 2021

Employed Medicaid clients and their Medicaid-covered dependents

	January 2021	April 2021
Number of Employed Clients	17	16
Number Employed 0-91 Days with Firm	1	1
Number Employed 92-365 Days with Firm	0	1
Number Employed 366+ Days with Firm	16	14
Associated Medicaid Clients	39	36
Family Medical/Pregnant Women	3	6
Children's Medical and SCHIP	20	18
New Adult	15	12
Persons with Disabilities	1	0
Other Coverage	0	0
Monthly Medical and MH Expenditures - All Funds	\$11,118	\$10,638
General Fund-Federal	\$8,430	\$7,616
General Fund-State and Other Sources	\$2,688	\$3,022

Non-client individuals with dependents with Medicaid coverage

	January 2021	April 2021
Number of Employed Non-Clients	9	9
Number Employed 0-91 Days with Firm	0	0
Number Employed 92-365 Days with Firm	0	0
Number Employed 366+ Days with Firm	9	9
Associated Medicaid Clients	13	13
Family Medical/Pregnant Women	0	0
Children's Medical and SCHIP	13	13
New Adult	0	0
Persons with Disabilities	0	0
Other Coverage	0	0
Monthly Medical and MH Expenditures - All Funds	\$2,397	\$2,397
General Fund-Federal	\$1,281	\$1,281
General Fund-State and Other Sources	\$1,116	\$1,116

TOTAL

	January 2021	April 2021
Number of Employed Clients/Non-Clients	26	25
Number Employed 0-91 Days with Firm	1	1
Number Employed 92-365 Days with Firm	0	1
Number Employed 366+ Days with Firm	25	23
Associated Medicaid Clients	52	49
Family Medical/Pregnant Women	3	6
Children's Medical and SCHIP	33	31
New Adult	15	12
Persons with Disabilities	1	0
Other Coverage	0	0
Monthly Medical and MH Expenditures - All Funds	\$13,515	\$13,035
General Fund-Federal	\$9,711	\$8,897
General Fund-State and Other Sources	\$3,804	\$4,139

DATA SOURCES: This report is based on the analysis of Automated Client Eligibility System (ACES) employer name data linked to ProviderOne eligibility data. ACES employer name information does not permit the identification of separately owned franchises operating under the same business name. The employer name information used in this report is self-reported; it is not a required element of the application for public assistance and is not independently verified by DSHS.

837. GCA SERVICES GROUP

Clients and non-clients with dependents with Washington Apple Health coverage, by type of coverage

Associated Washington Apple Health (Medicaid) clients and estimated medical and mental health expenditures PREPARED BY: DSHS Research and Data Analysis Division, October 2021

Employed Medicaid clients and their Medicaid-covered dependents

	January 2021	April 2021
Number of Employed Clients	12	13
Number Employed 0-91 Days with Firm	0	0
Number Employed 92-365 Days with Firm	0	0
Number Employed 366+ Days with Firm	12	13
Associated Medicaid Clients	23	32
Family Medical/Pregnant Women	2	3
Children's Medical and SCHIP	11	19
New Adult	10	10
Persons with Disabilities	0	0
Other Coverage	0	0
Monthly Medical and MH Expenditures - All Funds	\$6,863	\$8,762
General Fund-Federal	\$5,345	\$6,295
General Fund-State and Other Sources	\$1,517	\$2,467

Non-client individuals with dependents with Medicaid coverage

	January 2021	April 2021
Number of Employed Non-Clients	13	13
Number Employed 0-91 Days with Firm	0	0
Number Employed 92-365 Days with Firm	0	0
Number Employed 366+ Days with Firm	13	13
Associated Medicaid Clients	28	21
Family Medical/Pregnant Women	0	0
Children's Medical and SCHIP	28	20
New Adult	0	1
Persons with Disabilities	0	0
Other Coverage	0	0
Monthly Medical and MH Expenditures - All Funds	\$5,122	\$4,043
General Fund-Federal	\$2,615	\$2,267
General Fund-State and Other Sources	\$2,507	\$1,776

TOTAL

	January 2021	April 2021
Number of Employed Clients/Non-Clients	25	26
Number Employed 0-91 Days with Firm	0	0
Number Employed 92-365 Days with Firm	0	0
Number Employed 366+ Days with Firm	25	26
Associated Medicaid Clients	51	53
Family Medical/Pregnant Women	2	3
Children's Medical and SCHIP	39	39
New Adult	10	11
Persons with Disabilities	0	0
Other Coverage	0	0
Monthly Medical and MH Expenditures - All Funds	\$11,985	\$12,805
General Fund-Federal	\$7,961	\$8,562
General Fund-State and Other Sources	\$4,025	\$4,243

DATA SOURCES: This report is based on the analysis of Automated Client Eligibility System (ACES) employer name data linked to ProviderOne eligibility data. ACES employer name information does not permit the identification of separately owned franchises operating under the same business name. The employer name information used in this report is self-reported; it is not a required element of the application for public assistance and is not independently verified by DSHS.

837. OASIS

Clients and non-clients with dependents with Washington Apple Health coverage, by type of coverage

Associated Washington Apple Health (Medicaid) clients and estimated medical and mental health expenditures PREPARED BY: DSHS Research and Data Analysis Division, October 2021

Employed Medicaid clients and their Medicaid-covered dependents

	January 2021	April 2021
Number of Employed Clients	16	22
Number Employed 0-91 Days with Firm	0	3
Number Employed 92-365 Days with Firm	7	8
Number Employed 366+ Days with Firm	9	11
Associated Medicaid Clients	30	48
Family Medical/Pregnant Women	0	4
Children's Medical and SCHIP	14	23
New Adult	16	21
Persons with Disabilities	0	0
Other Coverage	0	0
Monthly Medical and MH Expenditures - All Funds	\$8,968	\$14,309
General Fund-Federal	\$7,546	\$11,174
General Fund-State and Other Sources	\$1,421	\$3,135


Non-client individuals with dependents with Medicaid coverage

	January 2021	April 2021
Number of Employed Non-Clients	6	7
Number Employed 0-91 Days with Firm	0	0
Number Employed 92-365 Days with Firm	0	2
Number Employed 366+ Days with Firm	6	5
Associated Medicaid Clients	10	13
Family Medical/Pregnant Women	0	0
Children's Medical and SCHIP	10	13
New Adult	0	0
Persons with Disabilities	0	0
Other Coverage	0	0
Monthly Medical and MH Expenditures - All Funds	\$1,848	\$2,403
General Fund-Federal	\$924	\$1,201
General Fund-State and Other Sources	\$924	\$1,201

TOTAL

	January 2021	April 2021
Number of Employed Clients/Non-Clients	22	29
Number Employed 0-91 Days with Firm	0	3
Number Employed 92-365 Days with Firm	7	10
Number Employed 366+ Days with Firm	15	16
Associated Medicaid Clients	40	61
Family Medical/Pregnant Women	0	4
Children's Medical and SCHIP	24	36
New Adult	16	21
Persons with Disabilities	0	0
Other Coverage	0	0
Monthly Medical and MH Expenditures - All Funds	\$10,816	\$16,712
General Fund-Federal	\$8,470	\$12,375
General Fund-State and Other Sources	\$2,345	\$4,336

DATA SOURCES: This report is based on the analysis of Automated Client Eligibility System (ACES) employer name data linked to ProviderOne eligibility data. ACES employer name information does not permit the identification of separately owned franchises operating under the same business name. The employer name information used in this report is self-reported; it is not a required element of the application for public assistance and is not independently verified by DSHS.



837. ODDFELLOWS

Clients and non-clients with dependents with Washington Apple Health coverage, by type of coverage

Associated Washington Apple Health (Medicaid) clients and estimated medical and mental health expenditures PREPARED BY: DSHS Research and Data Analysis Division, October 2021

Employed Medicaid clients and their Medicaid-covered dependents

	January 2021	April 2021
Number of Employed Clients	16	17
Number Employed 0-91 Days with Firm	0	0
Number Employed 92-365 Days with Firm	2	4
Number Employed 366+ Days with Firm	14	13
Associated Medicaid Clients	35	36
Family Medical/Pregnant Women	3	2
Children's Medical and SCHIP	19	19
New Adult	10	12
Persons with Disabilities	3	3
Other Coverage	0	0
Monthly Medical and MH Expenditures - All Funds	\$10,947	\$11,323
General Fund-Federal	\$7,387	\$7,958
General Fund-State and Other Sources	\$3,559	\$3,365

Non-client individuals with dependents with Medicaid coverage

	January 2021	April 2021
Number of Employed Non-Clients	9	9
Number Employed 0-91 Days with Firm	0	0
Number Employed 92-365 Days with Firm	0	0
Number Employed 366+ Days with Firm	9	9
Associated Medicaid Clients	18	18
Family Medical/Pregnant Women	0	0
Children's Medical and SCHIP	18	18
New Adult	0	0
Persons with Disabilities	0	0
Other Coverage	0	0
Monthly Medical and MH Expenditures - All Funds	\$3,310	\$3,310
General Fund-Federal	\$1,902	\$1,902
General Fund-State and Other Sources	\$1,408	\$1,408

TOTAL

	January 2021	April 2021
Number of Employed Clients/Non-Clients	25	26
Number Employed 0-91 Days with Firm	0	0
Number Employed 92-365 Days with Firm	2	4
Number Employed 366+ Days with Firm	23	22
Associated Medicaid Clients	53	54
Family Medical/Pregnant Women	3	2
Children's Medical and SCHIP	37	37
New Adult	10	12
Persons with Disabilities	3	3
Other Coverage	0	0
Monthly Medical and MH Expenditures - All Funds	\$14,257	\$14,633
General Fund-Federal	\$9,290	\$9,861
General Fund-State and Other Sources	\$4,967	\$4,773

DATA SOURCES: This report is based on the analysis of Automated Client Eligibility System (ACES) employer name data linked to ProviderOne eligibility data. ACES employer name information does not permit the identification of separately owned franchises operating under the same business name. The employer name information used in this report is self-reported; it is not a required element of the application for public assistance and is not independently verified by DSHS.

837. SENIOR HELPERS

Clients and non-clients with dependents with Washington Apple Health coverage, by type of coverage

Associated Washington Apple Health (Medicaid) clients and estimated medical and mental health expenditures PREPARED BY: DSHS Research and Data Analysis Division, October 2021

Employed Medicaid clients and their Medicaid-covered dependents

	January 2021	April 2021
Number of Employed Clients	22	18
Number Employed 0-91 Days with Firm	1	1
Number Employed 92-365 Days with Firm	6	3
Number Employed 366+ Days with Firm	15	14
Associated Medicaid Clients	54	43
Family Medical/Pregnant Women	8	4
Children's Medical and SCHIP	29	22
New Adult	17	16
Persons with Disabilities	0	1
Other Coverage	0	0
Monthly Medical and MH Expenditures - All Funds	\$15,507	\$12,859
General Fund-Federal	\$11,008	\$9,492
General Fund-State and Other Sources	\$4,500	\$3,367

Non-client individuals with dependents with Medicaid coverage

	January 2021	April 2021
Number of Employed Non-Clients	5	6
Number Employed 0-91 Days with Firm	0	0
Number Employed 92-365 Days with Firm	1	2
Number Employed 366+ Days with Firm	4	4
Associated Medicaid Clients	7	11
Family Medical/Pregnant Women	0	0
Children's Medical and SCHIP	7	11
New Adult	0	0
Persons with Disabilities	0	0
Other Coverage	0	0
Monthly Medical and MH Expenditures - All Funds	\$1,292	\$2,031
General Fund-Federal	\$673	\$1,043
General Fund-State and Other Sources	\$618	\$988

TOTAL

	January 2021	April 2021
Number of Employed Clients/Non-Clients	27	24
Number Employed 0-91 Days with Firm	1	1
Number Employed 92-365 Days with Firm	7	5
Number Employed 366+ Days with Firm	19	18
Associated Medicaid Clients	61	54
Family Medical/Pregnant Women	8	4
Children's Medical and SCHIP	36	33
New Adult	17	16
Persons with Disabilities	0	1
Other Coverage	0	0
Monthly Medical and MH Expenditures - All Funds	\$16,799	\$14,890
General Fund-Federal	\$11,681	\$10,535
General Fund-State and Other Sources	\$5,118	\$4,355

DATA SOURCES: This report is based on the analysis of Automated Client Eligibility System (ACES) employer name data linked to ProviderOne eligibility data. ACES employer name information does not permit the identification of separately owned franchises operating under the same business name. The employer name information used in this report is self-reported; it is not a required element of the application for public assistance and is not independently verified by DSHS.

842. BATES TECHNICAL COLLEGE

Clients and non-clients with dependents with Washington Apple Health coverage, by type of coverage

Associated Washington Apple Health (Medicaid) clients and estimated medical and mental health expenditures PREPARED BY: DSHS Research and Data Analysis Division, October 2021

Employed Medicaid clients and their Medicaid-covered dependents

	January 2021	April 2021
Number of Employed Clients	15	16
Number Employed 0-91 Days with Firm	1	0
Number Employed 92-365 Days with Firm	2	4
Number Employed 366+ Days with Firm	12	12
Associated Medicaid Clients	34	35
Family Medical/Pregnant Women	3	4
Children's Medical and SCHIP	17	17
New Adult	13	13
Persons with Disabilities	0	0
Other Coverage	1	1
Monthly Medical and MH Expenditures - All Funds	\$9,891	\$10,313
General Fund-Federal	\$7,374	\$7,584
General Fund-State and Other Sources	\$2,518	\$2,728


Non-client individuals with dependents with Medicaid coverage

	January 2021	April 2021
Number of Employed Non-Clients	10	9
Number Employed 0-91 Days with Firm	0	0
Number Employed 92-365 Days with Firm	0	0
Number Employed 366+ Days with Firm	10	9
Associated Medicaid Clients	20	21
Family Medical/Pregnant Women	0	0
Children's Medical and SCHIP	18	19
New Adult	2	2
Persons with Disabilities	0	0
Other Coverage	0	0
Monthly Medical and MH Expenditures - All Funds	\$4,121	\$4,309
General Fund-Federal	\$2,498	\$2,537
General Fund-State and Other Sources	\$1,623	\$1,772

TOTAL

	January 2021	April 2021
Number of Employed Clients/Non-Clients	25	25
Number Employed 0-91 Days with Firm	1	0
Number Employed 92-365 Days with Firm	2	4
Number Employed 366+ Days with Firm	22	21
Associated Medicaid Clients	54	56
Family Medical/Pregnant Women	3	4
Children's Medical and SCHIP	35	36
New Adult	15	15
Persons with Disabilities	0	0
Other Coverage	1	1
Monthly Medical and MH Expenditures - All Funds	\$14,012	\$14,622
General Fund-Federal	\$9,871	\$10,121
General Fund-State and Other Sources	\$4,141	\$4,500

DATA SOURCES: This report is based on the analysis of Automated Client Eligibility System (ACES) employer name data linked to ProviderOne eligibility data. ACES employer name information does not permit the identification of separately owned franchises operating under the same business name. The employer name information used in this report is self-reported; it is not a required element of the application for public assistance and is not independently verified by DSHS.



842. COLDWELL BANKER

Clients and non-clients with dependents with Washington Apple Health coverage, by type of coverage

Associated Washington Apple Health (Medicaid) clients and estimated medical and mental health expenditures PREPARED BY: DSHS Research and Data Analysis Division, October 2021

Employed Medicaid clients and their Medicaid-covered dependents

	January 2021	April 2021
Number of Employed Clients	16	15
Number Employed 0-91 Days with Firm	0	0
Number Employed 92-365 Days with Firm	4	1
Number Employed 366+ Days with Firm	12	14
Associated Medicaid Clients	33	34
Family Medical/Pregnant Women	5	4
Children's Medical and SCHIP	17	17
New Adult	11	13
Persons with Disabilities	0	0
Other Coverage	0	0
Monthly Medical and MH Expenditures - All Funds	\$9,589	\$10,010
General Fund-Federal	\$6,844	\$7,493
General Fund-State and Other Sources	\$2,745	\$2,517

Non-client individuals with dependents with Medicaid coverage

	January 2021	April 2021
Number of Employed Non-Clients	10	9
Number Employed 0-91 Days with Firm	0	0
Number Employed 92-365 Days with Firm	0	0
Number Employed 366+ Days with Firm	10	9
Associated Medicaid Clients	22	21
Family Medical/Pregnant Women	1	1
Children's Medical and SCHIP	19	18
New Adult	2	2
Persons with Disabilities	0	0
Other Coverage	0	0
Monthly Medical and MH Expenditures - All Funds	\$4,721	\$4,534
General Fund-Federal	\$2,881	\$2,815
General Fund-State and Other Sources	\$1,840	\$1,720

TOTAL

	January 2021	April 2021
Number of Employed Clients/Non-Clients	26	24
Number Employed 0-91 Days with Firm	0	0
Number Employed 92-365 Days with Firm	4	1
Number Employed 366+ Days with Firm	22	23
Associated Medicaid Clients	55	55
Family Medical/Pregnant Women	6	5
Children's Medical and SCHIP	36	35
New Adult	13	15
Persons with Disabilities	0	0
Other Coverage	0	0
Monthly Medical and MH Expenditures - All Funds	\$14,309	\$14,544
General Fund-Federal	\$9,724	\$10,308
General Fund-State and Other Sources	\$4,585	\$4,236

DATA SOURCES: This report is based on the analysis of Automated Client Eligibility System (ACES) employer name data linked to ProviderOne eligibility data. ACES employer name information does not permit the identification of separately owned franchises operating under the same business name. The employer name information used in this report is self-reported; it is not a required element of the application for public assistance and is not independently verified by DSHS.

842. FANCY NAILS

Clients and non-clients with dependents with Washington Apple Health coverage, by type of coverage

Associated Washington Apple Health (Medicaid) clients and estimated medical and mental health expenditures PREPARED BY: DSHS Research and Data Analysis Division, October 2021

Employed Medicaid clients and their Medicaid-covered dependents

	January 2021	April 2021
Number of Employed Clients	19	19
Number Employed 0-91 Days with Firm	0	0
Number Employed 92-365 Days with Firm	1	1
Number Employed 366+ Days with Firm	18	18
Associated Medicaid Clients	48	49
Family Medical/Pregnant Women	5	3
Children's Medical and SCHIP	21	23
New Adult	22	22
Persons with Disabilities	0	0
Other Coverage	0	1
Monthly Medical and MH Expenditures - All Funds	\$14,759	\$14,589
General Fund-Federal	\$11,591	\$11,445
General Fund-State and Other Sources	\$3,169	\$3,144

Non-client individuals with dependents with Medicaid coverage

	January 2021	April 2021
Number of Employed Non-Clients	6	6
Number Employed 0-91 Days with Firm	0	0
Number Employed 92-365 Days with Firm	0	0
Number Employed 366+ Days with Firm	6	6
Associated Medicaid Clients	6	6
Family Medical/Pregnant Women	0	0
Children's Medical and SCHIP	6	6
New Adult	0	0
Persons with Disabilities	0	0
Other Coverage	0	0
Monthly Medical and MH Expenditures - All Funds	\$1,107	\$1,107
General Fund-Federal	\$581	\$581
General Fund-State and Other Sources	\$526	\$526

TOTAL

	January 2021	April 2021
Number of Employed Clients/Non-Clients	25	25
Number Employed 0-91 Days with Firm	0	0
Number Employed 92-365 Days with Firm	1	1
Number Employed 366+ Days with Firm	24	24
Associated Medicaid Clients	54	55
Family Medical/Pregnant Women	5	3
Children's Medical and SCHIP	27	29
New Adult	22	22
Persons with Disabilities	0	0
Other Coverage	0	1
Monthly Medical and MH Expenditures - All Funds	\$15,866	\$15,696
General Fund-Federal	\$12,172	\$12,026
General Fund-State and Other Sources	\$3,695	\$3,670

DATA SOURCES: This report is based on the analysis of Automated Client Eligibility System (ACES) employer name data linked to ProviderOne eligibility data. ACES employer name information does not permit the identification of separately owned franchises operating under the same business name. The employer name information used in this report is self-reported; it is not a required element of the application for public assistance and is not independently verified by DSHS.



842. ISLAND HOSPITAL

Clients and non-clients with dependents with Washington Apple Health coverage, by type of coverage

Associated Washington Apple Health (Medicaid) clients and estimated medical and mental health expenditures PREPARED BY: DSHS Research and Data Analysis Division, October 2021

Employed Medicaid clients and their Medicaid-covered dependents

	January 2021	April 2021
Number of Employed Clients	9	10
Number Employed 0-91 Days with Firm	0	0
Number Employed 92-365 Days with Firm	0	1
Number Employed 366+ Days with Firm	9	9
Associated Medicaid Clients	27	29
Family Medical/Pregnant Women	4	3
Children's Medical and SCHIP	17	18
New Adult	6	8
Persons with Disabilities	0	0
Other Coverage	0	0
Monthly Medical and MH Expenditures - All Funds	\$7,217	\$7,780
General Fund-Federal	\$4,784	\$5,421
General Fund-State and Other Sources	\$2,433	\$2,359

Non-client individuals with dependents with Medicaid coverage

	January 2021	April 2021
Number of Employed Non-Clients	14	17
Number Employed 0-91 Days with Firm	0	0
Number Employed 92-365 Days with Firm	1	0
Number Employed 366+ Days with Firm	13	17
Associated Medicaid Clients	23	27
Family Medical/Pregnant Women	0	0
Children's Medical and SCHIP	23	27
New Adult	0	0
Persons with Disabilities	0	0
Other Coverage	0	0
Monthly Medical and MH Expenditures - All Funds	\$4,243	\$4,983
General Fund-Federal	\$2,232	\$2,601
General Fund-State and Other Sources	\$2,012	\$2,382

TOTAL

	January 2021	April 2021
Number of Employed Clients/Non-Clients	23	27
Number Employed 0-91 Days with Firm	0	0
Number Employed 92-365 Days with Firm	1	1
Number Employed 366+ Days with Firm	22	26
Associated Medicaid Clients	50	56
Family Medical/Pregnant Women	4	3
Children's Medical and SCHIP	40	45
New Adult	6	8
Persons with Disabilities	0	0
Other Coverage	0	0
Monthly Medical and MH Expenditures - All Funds	\$11,460	\$12,763
General Fund-Federal	\$7,016	\$8,022
General Fund-State and Other Sources	\$4,445	\$4,740

DATA SOURCES: This report is based on the analysis of Automated Client Eligibility System (ACES) employer name data linked to ProviderOne eligibility data. ACES employer name information does not permit the identification of separately owned franchises operating under the same business name. The employer name information used in this report is self-reported; it is not a required element of the application for public assistance and is not independently verified by DSHS.

842. K & D SERVICES

Clients and non-clients with dependents with Washington Apple Health coverage, by type of coverage

Associated Washington Apple Health (Medicaid) clients and estimated medical and mental health expenditures PREPARED BY: DSHS Research and Data Analysis Division, October 2021

Employed Medicaid clients and their Medicaid-covered dependents

	January 2021	April 2021
Number of Employed Clients	21	20
Number Employed 0-91 Days with Firm	1	1
Number Employed 92-365 Days with Firm	8	4
Number Employed 366+ Days with Firm	12	15
Associated Medicaid Clients	56	50
Family Medical/Pregnant Women	7	7
Children's Medical and SCHIP	32	27
New Adult	17	16
Persons with Disabilities	0	0
Other Coverage	0	0
Monthly Medical and MH Expenditures - All Funds	\$15,641	\$14,318
General Fund-Federal	\$11,074	\$10,221
General Fund-State and Other Sources	\$4,566	\$4,096

Non-client individuals with dependents with Medicaid coverage

	January 2021	April 2021
Number of Employed Non-Clients	4	5
Number Employed 0-91 Days with Firm	0	0
Number Employed 92-365 Days with Firm	0	0
Number Employed 366+ Days with Firm	4	5
Associated Medicaid Clients	6	9
Family Medical/Pregnant Women	0	0
Children's Medical and SCHIP	6	9
New Adult	0	0
Persons with Disabilities	0	0
Other Coverage	0	0
Monthly Medical and MH Expenditures - All Funds	\$1,109	\$1,663
General Fund-Federal	\$554	\$832
General Fund-State and Other Sources	\$554	\$832

TOTAL

	January 2021	April 2021
Number of Employed Clients/Non-Clients	25	25
Number Employed 0-91 Days with Firm	1	1
Number Employed 92-365 Days with Firm	8	4
Number Employed 366+ Days with Firm	16	20
Associated Medicaid Clients	62	59
Family Medical/Pregnant Women	7	7
Children's Medical and SCHIP	38	36
New Adult	17	16
Persons with Disabilities	0	0
Other Coverage	0	0
Monthly Medical and MH Expenditures - All Funds	\$16,750	\$15,981
General Fund-Federal	\$11,629	\$11,053
General Fund-State and Other Sources	\$5,121	\$4,928

DATA SOURCES: This report is based on the analysis of Automated Client Eligibility System (ACES) employer name data linked to ProviderOne eligibility data. ACES employer name information does not permit the identification of separately owned franchises operating under the same business name. The employer name information used in this report is self-reported; it is not a required element of the application for public assistance and is not independently verified by DSHS.

842. SYNERGY HOME CARE

Clients and non-clients with dependents with Washington Apple Health coverage, by type of coverage

Associated Washington Apple Health (Medicaid) clients and estimated medical and mental health expenditures PREPARED BY: DSHS Research and Data Analysis Division, October 2021

Employed Medicaid clients and their Medicaid-covered dependents

	January 2021	April 2021
Number of Employed Clients	17	15
Number Employed 0-91 Days with Firm	0	0
Number Employed 92-365 Days with Firm	6	2
Number Employed 366+ Days with Firm	11	13
Associated Medicaid Clients	43	39
Family Medical/Pregnant Women	7	5
Children's Medical and SCHIP	24	22
New Adult	12	12
Persons with Disabilities	0	0
Other Coverage	0	0
Monthly Medical and MH Expenditures - All Funds	\$12,168	\$10,911
General Fund-Federal	\$8,381	\$7,697
General Fund-State and Other Sources	\$3,787	\$3,215

Non-client individuals with dependents with Medicaid coverage

	January 2021	April 2021
Number of Employed Non-Clients	9	9
Number Employed 0-91 Days with Firm	0	0
Number Employed 92-365 Days with Firm	0	0
Number Employed 366+ Days with Firm	9	9
Associated Medicaid Clients	14	14
Family Medical/Pregnant Women	0	0
Children's Medical and SCHIP	14	14
New Adult	0	0
Persons with Disabilities	0	0
Other Coverage	0	0
Monthly Medical and MH Expenditures - All Funds	\$2,576	\$2,576
General Fund-Federal	\$1,453	\$1,453
General Fund-State and Other Sources	\$1,124	\$1,124

TOTAL

	January 2021	April 2021
Number of Employed Clients/Non-Clients	26	24
Number Employed 0-91 Days with Firm	0	0
Number Employed 92-365 Days with Firm	6	2
Number Employed 366+ Days with Firm	20	22
Associated Medicaid Clients	57	53
Family Medical/Pregnant Women	7	5
Children's Medical and SCHIP	38	36
New Adult	12	12
Persons with Disabilities	0	0
Other Coverage	0	0
Monthly Medical and MH Expenditures - All Funds	\$14,745	\$13,488
General Fund-Federal	\$9,834	\$9,150
General Fund-State and Other Sources	\$4,911	\$4,338

DATA SOURCES: This report is based on the analysis of Automated Client Eligibility System (ACES) employer name data linked to ProviderOne eligibility data. ACES employer name information does not permit the identification of separately owned franchises operating under the same business name. The employer name information used in this report is self-reported; it is not a required element of the application for public assistance and is not independently verified by DSHS.



842. WASHOUGAL SCHOOL DISTRICT

Clients and non-clients with dependents with Washington Apple Health coverage, by type of coverage

Associated Washington Apple Health (Medicaid) clients and estimated medical and mental health expenditures PREPARED BY: DSHS Research and Data Analysis Division, October 2021

Employed Medicaid clients and their Medicaid-covered dependents

	January 2021	April 2021
Number of Employed Clients	18	18
Number Employed 0-91 Days with Firm	0	0
Number Employed 92-365 Days with Firm	2	3
Number Employed 366+ Days with Firm	16	15
Associated Medicaid Clients	54	50
Family Medical/Pregnant Women	4	4
Children's Medical and SCHIP	33	30
New Adult	17	16
Persons with Disabilities	0	0
Other Coverage	0	0
Monthly Medical and MH Expenditures - All Funds	\$14,562	\$13,609
General Fund-Federal	\$10,535	\$9,867
General Fund-State and Other Sources	\$4,027	\$3,742


Non-client individuals with dependents with Medicaid coverage

	January 2021	April 2021
Number of Employed Non-Clients	7	7
Number Employed 0-91 Days with Firm	0	0
Number Employed 92-365 Days with Firm	0	0
Number Employed 366+ Days with Firm	7	7
Associated Medicaid Clients	8	8
Family Medical/Pregnant Women	0	0
Children's Medical and SCHIP	8	8
New Adult	0	0
Persons with Disabilities	0	0
Other Coverage	0	0
Monthly Medical and MH Expenditures - All Funds	\$1,479	\$1,479
General Fund-Federal	\$739	\$739
General Fund-State and Other Sources	\$739	\$739

TOTAL

	January 2021	April 2021
Number of Employed Clients/Non-Clients	25	25
Number Employed 0-91 Days with Firm	0	0
Number Employed 92-365 Days with Firm	2	3
Number Employed 366+ Days with Firm	23	22
Associated Medicaid Clients	62	58
Family Medical/Pregnant Women	4	4
Children's Medical and SCHIP	41	38
New Adult	17	16
Persons with Disabilities	0	0
Other Coverage	0	0
Monthly Medical and MH Expenditures - All Funds	\$16,041	\$15,088
General Fund-Federal	\$11,274	\$10,606
General Fund-State and Other Sources	\$4,767	\$4,481

DATA SOURCES: This report is based on the analysis of Automated Client Eligibility System (ACES) employer name data linked to ProviderOne eligibility data. ACES employer name information does not permit the identification of separately owned franchises operating under the same business name. The employer name information used in this report is self-reported; it is not a required element of the application for public assistance and is not independently verified by DSHS.



849. SILVER DOLLAR CASINO

Clients and non-clients with dependents with Washington Apple Health coverage, by type of coverage

Associated Washington Apple Health (Medicaid) clients and estimated medical and mental health expenditures PREPARED BY: DSHS Research and Data Analysis Division, October 2021

Employed Medicaid clients and their Medicaid-covered dependents

	January 2021	April 2021
Number of Employed Clients	12	11
Number Employed 0-91 Days with Firm	0	0
Number Employed 92-365 Days with Firm	1	1
Number Employed 366+ Days with Firm	11	10
Associated Medicaid Clients	30	22
Family Medical/Pregnant Women	3	3
Children's Medical and SCHIP	17	11
New Adult	10	8
Persons with Disabilities	0	0
Other Coverage	0	0
Monthly Medical and MH Expenditures - All Funds	\$8,393	\$6,486
General Fund-Federal	\$6,110	\$4,774
General Fund-State and Other Sources	\$2,282	\$1,712

Non-client individuals with dependents with Medicaid coverage

	January 2021	April 2021
Number of Employed Non-Clients	13	13
Number Employed 0-91 Days with Firm	0	0
Number Employed 92-365 Days with Firm	0	0
Number Employed 366+ Days with Firm	13	13
Associated Medicaid Clients	24	24
Family Medical/Pregnant Women	0	0
Children's Medical and SCHIP	23	23
New Adult	1	1
Persons with Disabilities	0	0
Other Coverage	0	0
Monthly Medical and MH Expenditures - All Funds	\$4,580	\$4,492
General Fund-Federal	\$2,783	\$2,599
General Fund-State and Other Sources	\$1,798	\$1,893

TOTAL

	January 2021	April 2021
Number of Employed Clients/Non-Clients	25	24
Number Employed 0-91 Days with Firm	0	0
Number Employed 92-365 Days with Firm	1	1
Number Employed 366+ Days with Firm	24	23
Associated Medicaid Clients	54	46
Family Medical/Pregnant Women	3	3
Children's Medical and SCHIP	40	34
New Adult	11	9
Persons with Disabilities	0	0
Other Coverage	0	0
Monthly Medical and MH Expenditures - All Funds	\$12,973	\$10,978
General Fund-Federal	\$8,893	\$7,374
General Fund-State and Other Sources	\$4,080	\$3,605

DATA SOURCES: This report is based on the analysis of Automated Client Eligibility System (ACES) employer name data linked to ProviderOne eligibility data. ACES employer name information does not permit the identification of separately owned franchises operating under the same business name. The employer name information used in this report is self-reported; it is not a required element of the application for public assistance and is not independently verified by DSHS.

850. ATKINSON STAFFING

Clients and non-clients with dependents with Washington Apple Health coverage, by type of coverage

Associated Washington Apple Health (Medicaid) clients and estimated medical and mental health expenditures PREPARED BY: DSHS Research and Data Analysis Division, October 2021

Employed Medicaid clients and their Medicaid-covered dependents

	January 2021	April 2021
Number of Employed Clients	2	4
Number Employed 0-91 Days with Firm	0	2
Number Employed 92-365 Days with Firm	1	0
Number Employed 366+ Days with Firm	1	2
Associated Medicaid Clients	3	8
Family Medical/Pregnant Women	1	1
Children's Medical and SCHIP	1	6
New Adult	1	1
Persons with Disabilities	0	0
Other Coverage	0	0
Monthly Medical and MH Expenditures - All Funds	\$1,005	\$1,929
General Fund-Federal	\$694	\$1,156
General Fund-State and Other Sources	\$311	\$773

Non-client individuals with dependents with Medicaid coverage

	January 2021	April 2021
Number of Employed Non-Clients	22	20
Number Employed 0-91 Days with Firm	1	0
Number Employed 92-365 Days with Firm	2	3
Number Employed 366+ Days with Firm	19	17
Associated Medicaid Clients	48	40
Family Medical/Pregnant Women	0	0
Children's Medical and SCHIP	46	38
New Adult	2	2
Persons with Disabilities	0	0
Other Coverage	0	0
Monthly Medical and MH Expenditures - All Funds	\$9,119	\$7,640
General Fund-Federal	\$4,719	\$3,979
General Fund-State and Other Sources	\$4,400	\$3,661

TOTAL

	January 2021	April 2021
Number of Employed Clients/Non-Clients	24	24
Number Employed 0-91 Days with Firm	1	2
Number Employed 92-365 Days with Firm	3	3
Number Employed 366+ Days with Firm	20	19
Associated Medicaid Clients	51	48
Family Medical/Pregnant Women	1	1
Children's Medical and SCHIP	47	44
New Adult	3	3
Persons with Disabilities	0	0
Other Coverage	0	0
Monthly Medical and MH Expenditures - All Funds	\$10,123	\$9,569
General Fund-Federal	\$5,412	\$5,135
General Fund-State and Other Sources	\$4,711	\$4,434

DATA SOURCES: This report is based on the analysis of Automated Client Eligibility System (ACES) employer name data linked to ProviderOne eligibility data. ACES employer name information does not permit the identification of separately owned franchises operating under the same business name. The employer name information used in this report is self-reported; it is not a required element of the application for public assistance and is not independently verified by DSHS.

850. CENTRAL WASHINGTON AG SERVICES

Clients and non-clients with dependents with Washington Apple Health coverage, by type of coverage Associated Washington Apple Health (Medicaid) clients and estimated medical and mental health expenditures PREPARED BY: DSHS Research and Data Analysis Division, October 2021

Employed Medicaid clients and their Medicaid-covered dependents

	January 2021	April 2021
Number of Employed Clients	4	3
Number Employed 0-91 Days with Firm	0	0
Number Employed 92-365 Days with Firm	0	0
Number Employed 366+ Days with Firm	4	3
Associated Medicaid Clients	9	9
Family Medical/Pregnant Women	0	0
Children's Medical and SCHIP	4	3
New Adult	5	6
Persons with Disabilities	0	0
Other Coverage	0	0
Monthly Medical and MH Expenditures - All Funds	\$2,733	\$2,947
General Fund-Federal	\$2,324	\$2,622
General Fund-State and Other Sources	\$410	\$325

Non-client individuals with dependents with Medicaid coverage

	January 2021	April 2021
Number of Employed Non-Clients	20	21
Number Employed 0-91 Days with Firm	0	1
Number Employed 92-365 Days with Firm	2	2
Number Employed 366+ Days with Firm	18	18
Associated Medicaid Clients	44	42
Family Medical/Pregnant Women	0	0
Children's Medical and SCHIP	43	41
New Adult	1	1
Persons with Disabilities	0	0
Other Coverage	0	0
Monthly Medical and MH Expenditures - All Funds	\$8,297	\$7,928
General Fund-Federal	\$4,339	\$4,154
General Fund-State and Other Sources	\$3,958	\$3,773

TOTAL

	January 2021	April 2021
Number of Employed Clients/Non-Clients	24	24
Number Employed 0-91 Days with Firm	0	1
Number Employed 92-365 Days with Firm	2	2
Number Employed 366+ Days with Firm	22	21
Associated Medicaid Clients	53	51
Family Medical/Pregnant Women	0	0
Children's Medical and SCHIP	47	44
New Adult	6	7
Persons with Disabilities	0	0
Other Coverage	0	0
Monthly Medical and MH Expenditures - All Funds	\$11,030	\$10,875
General Fund-Federal	\$6,663	\$6,776
General Fund-State and Other Sources	\$4,368	\$4,098

DATA SOURCES: This report is based on the analysis of Automated Client Eligibility System (ACES) employer name data linked to ProviderOne eligibility data. ACES employer name information does not permit the identification of separately owned franchises operating under the same business name. The employer name information used in this report is self-reported; it is not a required element of the application for public assistance and is not independently verified by DSHS.

850. EMERALD CARE

Clients and non-clients with dependents with Washington Apple Health coverage, by type of coverage

Associated Washington Apple Health (Medicaid) clients and estimated medical and mental health expenditures PREPARED BY: DSHS Research and Data Analysis Division, October 2021

Employed Medicaid clients and their Medicaid-covered dependents

	January 2021	April 2021
Number of Employed Clients	14	14
Number Employed 0-91 Days with Firm	0	0
Number Employed 92-365 Days with Firm	3	3
Number Employed 366+ Days with Firm	11	11
Associated Medicaid Clients	33	33
Family Medical/Pregnant Women	2	2
Children's Medical and SCHIP	21	22
New Adult	10	9
Persons with Disabilities	0	0
Other Coverage	0	0
Monthly Medical and MH Expenditures - All Funds	\$8,896	\$8,682
General Fund-Federal	\$6,362	\$6,064
General Fund-State and Other Sources	\$2,534	\$2,618

Non-client individuals with dependents with Medicaid coverage

	January 2021	April 2021
Number of Employed Non-Clients	10	10
Number Employed 0-91 Days with Firm	0	0
Number Employed 92-365 Days with Firm	3	1
Number Employed 366+ Days with Firm	7	9
Associated Medicaid Clients	16	18
Family Medical/Pregnant Women	0	0
Children's Medical and SCHIP	16	18
New Adult	0	0
Persons with Disabilities	0	0
Other Coverage	0	0
Monthly Medical and MH Expenditures - All Funds	\$2,944	\$3,314
General Fund-Federal	\$1,664	\$1,849
General Fund-State and Other Sources	\$1,280	\$1,465

TOTAL

	January 2021	April 2021
Number of Employed Clients/Non-Clients	24	24
Number Employed 0-91 Days with Firm	0	0
Number Employed 92-365 Days with Firm	6	4
Number Employed 366+ Days with Firm	18	20
Associated Medicaid Clients	49	51
Family Medical/Pregnant Women	2	2
Children's Medical and SCHIP	37	40
New Adult	10	9
Persons with Disabilities	0	0
Other Coverage	0	0
Monthly Medical and MH Expenditures - All Funds	\$11,840	\$11,996
General Fund-Federal	\$8,026	\$7,913
General Fund-State and Other Sources	\$3,814	\$4,083

DATA SOURCES: This report is based on the analysis of Automated Client Eligibility System (ACES) employer name data linked to ProviderOne eligibility data. ACES employer name information does not permit the identification of separately owned franchises operating under the same business name. The employer name information used in this report is self-reported; it is not a required element of the application for public assistance and is not independently verified by DSHS.



850. ORANGE CAB

Clients and non-clients with dependents with Washington Apple Health coverage, by type of coverage

Associated Washington Apple Health (Medicaid) clients and estimated medical and mental health expenditures PREPARED BY: DSHS Research and Data Analysis Division, October 2021

Employed Medicaid clients and their Medicaid-covered dependents

	January 2021	April 2021
Number of Employed Clients	18	17
Number Employed 0-91 Days with Firm	0	0
Number Employed 92-365 Days with Firm	0	0
Number Employed 366+ Days with Firm	18	17
Associated Medicaid Clients	45	48
Family Medical/Pregnant Women	2	2
Children's Medical and SCHIP	19	21
New Adult	24	25
Persons with Disabilities	0	0
Other Coverage	0	0
Monthly Medical and MH Expenditures - All Funds	\$13,924	\$14,692
General Fund-Federal	\$11,556	\$12,131
General Fund-State and Other Sources	\$2,368	\$2,561

Non-client individuals with dependents with Medicaid coverage

	January 2021	April 2021
Number of Employed Non-Clients	7	6
Number Employed 0-91 Days with Firm	0	0
Number Employed 92-365 Days with Firm	0	0
Number Employed 366+ Days with Firm	7	6
Associated Medicaid Clients	16	13
Family Medical/Pregnant Women	1	1
Children's Medical and SCHIP	15	12
New Adult	0	0
Persons with Disabilities	0	0
Other Coverage	0	0
Monthly Medical and MH Expenditures - All Funds	\$3,193	\$2,639
General Fund-Federal	\$1,597	\$1,319
General Fund-State and Other Sources	\$1,597	\$1,319

TOTAL

	January 2021	April 2021
Number of Employed Clients/Non-Clients	25	23
Number Employed 0-91 Days with Firm	0	0
Number Employed 92-365 Days with Firm	0	0
Number Employed 366+ Days with Firm	25	23
Associated Medicaid Clients	61	61
Family Medical/Pregnant Women	3	3
Children's Medical and SCHIP	34	33
New Adult	24	25
Persons with Disabilities	0	0
Other Coverage	0	0
Monthly Medical and MH Expenditures - All Funds	\$17,117	\$17,331
General Fund-Federal	\$13,152	\$13,451
General Fund-State and Other Sources	\$3,965	\$3,881

DATA SOURCES: This report is based on the analysis of Automated Client Eligibility System (ACES) employer name data linked to ProviderOne eligibility data. ACES employer name information does not permit the identification of separately owned franchises operating under the same business name. The employer name information used in this report is self-reported; it is not a required element of the application for public assistance and is not independently verified by DSHS.

850. WILLAMETTE DENTAL

Clients and non-clients with dependents with Washington Apple Health coverage, by type of coverage

Associated Washington Apple Health (Medicaid) clients and estimated medical and mental health expenditures PREPARED BY: DSHS Research and Data Analysis Division, October 2021

Employed Medicaid clients and their Medicaid-covered dependents

	January 2021	April 2021
Number of Employed Clients	12	12
Number Employed 0-91 Days with Firm	0	0
Number Employed 92-365 Days with Firm	1	1
Number Employed 366+ Days with Firm	11	11
Associated Medicaid Clients	34	35
Family Medical/Pregnant Women	3	3
Children's Medical and SCHIP	19	20
New Adult	11	11
Persons with Disabilities	1	1
Other Coverage	0	0
Monthly Medical and MH Expenditures - All Funds	\$9,338	\$9,523
General Fund-Federal	\$6,774	\$6,867
General Fund-State and Other Sources	\$2,563	\$2,656

Non-client individuals with dependents with Medicaid coverage

	January 2021	April 2021
Number of Employed Non-Clients	12	12
Number Employed 0-91 Days with Firm	0	0
Number Employed 92-365 Days with Firm	1	2
Number Employed 366+ Days with Firm	11	10
Associated Medicaid Clients	21	20
Family Medical/Pregnant Women	0	0
Children's Medical and SCHIP	20	19
New Adult	1	1
Persons with Disabilities	0	0
Other Coverage	0	0
Monthly Medical and MH Expenditures - All Funds	\$4,086	\$3,901
General Fund-Federal	\$2,372	\$2,279
General Fund-State and Other Sources	\$1,714	\$1,622

TOTAL

	January 2021	April 2021
Number of Employed Clients/Non-Clients	24	24
Number Employed 0-91 Days with Firm	0	0
Number Employed 92-365 Days with Firm	2	3
Number Employed 366+ Days with Firm	22	21
Associated Medicaid Clients	55	55
Family Medical/Pregnant Women	3	3
Children's Medical and SCHIP	39	39
New Adult	12	12
Persons with Disabilities	1	1
Other Coverage	0	0
Monthly Medical and MH Expenditures - All Funds	\$13,424	\$13,424
General Fund-Federal	\$9,146	\$9,146
General Fund-State and Other Sources	\$4,278	\$4,278

DATA SOURCES: This report is based on the analysis of Automated Client Eligibility System (ACES) employer name data linked to ProviderOne eligibility data. ACES employer name information does not permit the identification of separately owned franchises operating under the same business name. The employer name information used in this report is self-reported; it is not a required element of the application for public assistance and is not independently verified by DSHS.

850. YAKIMA VALLEY SCHOOL DISTRICT

Clients and non-clients with dependents with Washington Apple Health coverage, by type of coverage Associated Washington Apple Health (Medicaid) clients and estimated medical and mental health expenditures

PREPARED BY: DSHS Research and Data Analysis Division, October 2021

Employed Medicaid clients and their Medicaid-covered dependents

	January 2021	April 2021
Number of Employed Clients	12	13
Number Employed 0-91 Days with Firm	0	0
Number Employed 92-365 Days with Firm	0	0
Number Employed 366+ Days with Firm	12	13
Associated Medicaid Clients	35	40
Family Medical/Pregnant Women	4	4
Children's Medical and SCHIP	21	25
New Adult	10	11
Persons with Disabilities	0	0
Other Coverage	0	0
Monthly Medical and MH Expenditures - All Funds	\$9,553	\$10,691
General Fund-Federal	\$6,691	\$7,451
General Fund-State and Other Sources	\$2,863	\$3,240

Non-client individuals with dependents with Medicaid coverage

	January 2021	April 2021
Number of Employed Non-Clients	12	11
Number Employed 0-91 Days with Firm	0	0
Number Employed 92-365 Days with Firm	0	0
Number Employed 366+ Days with Firm	12	11
Associated Medicaid Clients	31	28
Family Medical/Pregnant Women	0	0
Children's Medical and SCHIP	31	28
New Adult	0	0
Persons with Disabilities	0	0
Other Coverage	0	0
Monthly Medical and MH Expenditures - All Funds	\$5,726	\$5,171
General Fund-Federal	\$2,918	\$2,641
General Fund-State and Other Sources	\$2,808	\$2,531

TOTAL

	January 2021	April 2021
Number of Employed Clients/Non-Clients	24	24
Number Employed 0-91 Days with Firm	0	0
Number Employed 92-365 Days with Firm	0	0
Number Employed 366+ Days with Firm	24	24
Associated Medicaid Clients	66	68
Family Medical/Pregnant Women	4	4
Children's Medical and SCHIP	52	53
New Adult	10	11
Persons with Disabilities	0	0
Other Coverage	0	0
Monthly Medical and MH Expenditures - All Funds	\$15,279	\$15,862
General Fund-Federal	\$9,608	\$10,092
General Fund-State and Other Sources	\$5,670	\$5,771

DATA SOURCES: This report is based on the analysis of Automated Client Eligibility System (ACES) employer name data linked to ProviderOne eligibility data. ACES employer name information does not permit the identification of separately owned franchises operating under the same business name. The employer name information used in this report is self-reported; it is not a required element of the application for public assistance and is not independently verified by DSHS.

856. LOOMIS

Clients and non-clients with dependents with Washington Apple Health coverage, by type of coverage

Associated Washington Apple Health (Medicaid) clients and estimated medical and mental health expenditures PREPARED BY: DSHS Research and Data Analysis Division, October 2021

Employed Medicaid clients and their Medicaid-covered dependents

	January 2021	April 2021
Number of Employed Clients	11	11
Number Employed 0-91 Days with Firm	1	0
Number Employed 92-365 Days with Firm	0	0
Number Employed 366+ Days with Firm	10	11
Associated Medicaid Clients	40	38
Family Medical/Pregnant Women	3	3
Children's Medical and SCHIP	23	22
New Adult	14	13
Persons with Disabilities	0	0
Other Coverage	0	0
Monthly Medical and MH Expenditures - All Funds	\$11,089	\$10,513
General Fund-Federal	\$8,334	\$7,745
General Fund-State and Other Sources	\$2,755	\$2,768

Non-client individuals with dependents with Medicaid coverage

	January 2021	April 2021
Number of Employed Non-Clients	12	13
Number Employed 0-91 Days with Firm	0	0
Number Employed 92-365 Days with Firm	1	0
Number Employed 366+ Days with Firm	11	13
Associated Medicaid Clients	25	26
Family Medical/Pregnant Women	0	0
Children's Medical and SCHIP	24	24
New Adult	1	2
Persons with Disabilities	0	0
Other Coverage	0	0
Monthly Medical and MH Expenditures - All Funds	\$4,821	\$5,211
General Fund-Federal	\$2,794	\$3,318
General Fund-State and Other Sources	\$2,027	\$1,893

TOTAL

	January 2021	April 2021
Number of Employed Clients/Non-Clients	23	24
Number Employed 0-91 Days with Firm	1	0
Number Employed 92-365 Days with Firm	1	0
Number Employed 366+ Days with Firm	21	24
Associated Medicaid Clients	65	64
Family Medical/Pregnant Women	3	3
Children's Medical and SCHIP	47	46
New Adult	15	15
Persons with Disabilities	0	0
Other Coverage	0	0
Monthly Medical and MH Expenditures - All Funds	\$15,911	\$15,724
General Fund-Federal	\$11,128	\$11,062
General Fund-State and Other Sources	\$4,782	\$4,662

DATA SOURCES: This report is based on the analysis of Automated Client Eligibility System (ACES) employer name data linked to ProviderOne eligibility data. ACES employer name information does not permit the identification of separately owned franchises operating under the same business name. The employer name information used in this report is self-reported; it is not a required element of the application for public assistance and is not independently verified by DSHS.

856. SCAFCO CORPORATION

Clients and non-clients with dependents with Washington Apple Health coverage, by type of coverage

Associated Washington Apple Health (Medicaid) clients and estimated medical and mental health expenditures PREPARED BY: DSHS Research and Data Analysis Division, October 2021

Employed Medicaid clients and their Medicaid-covered dependents

	January 2021	April 2021
Number of Employed Clients	10	11
Number Employed 0-91 Days with Firm	0	0
Number Employed 92-365 Days with Firm	1	1
Number Employed 366+ Days with Firm	9	10
Associated Medicaid Clients	47	49
Family Medical/Pregnant Women	1	1
Children's Medical and SCHIP	24	24
New Adult	22	24
Persons with Disabilities	0	0
Other Coverage	0	0
Monthly Medical and MH Expenditures - All Funds	\$13,629	\$14,427
General Fund-Federal	\$11,026	\$11,807
General Fund-State and Other Sources	\$2,604	\$2,620

Non-client individuals with dependents with Medicaid coverage

	January 2021	April 2021
Number of Employed Non-Clients	12	14
Number Employed 0-91 Days with Firm	0	1
Number Employed 92-365 Days with Firm	0	0
Number Employed 366+ Days with Firm	12	13
Associated Medicaid Clients	25	29
Family Medical/Pregnant Women	0	0
Children's Medical and SCHIP	24	28
New Adult	1	1
Persons with Disabilities	0	0
Other Coverage	0	0
Monthly Medical and MH Expenditures - All Funds	\$4,823	\$5,563
General Fund-Federal	\$2,768	\$3,137
General Fund-State and Other Sources	\$2,056	\$2,425

TOTAL

	January 2021	April 2021
Number of Employed Clients/Non-Clients	22	25
Number Employed 0-91 Days with Firm	0	1
Number Employed 92-365 Days with Firm	1	1
Number Employed 366+ Days with Firm	21	23
Associated Medicaid Clients	72	78
Family Medical/Pregnant Women	1	1
Children's Medical and SCHIP	48	52
New Adult	23	25
Persons with Disabilities	0	0
Other Coverage	0	0
Monthly Medical and MH Expenditures - All Funds	\$18,453	\$19,990
General Fund-Federal	\$13,793	\$14,945
General Fund-State and Other Sources	\$4,659	\$5,045

DATA SOURCES: This report is based on the analysis of Automated Client Eligibility System (ACES) employer name data linked to ProviderOne eligibility data. ACES employer name information does not permit the identification of separately owned franchises operating under the same business name. The employer name information used in this report is self-reported; it is not a required element of the application for public assistance and is not independently verified by DSHS.



856. WAFERTECH

Clients and non-clients with dependents with Washington Apple Health coverage, by type of coverage

Associated Washington Apple Health (Medicaid) clients and estimated medical and mental health expenditures PREPARED BY: DSHS Research and Data Analysis Division, October 2021

Employed Medicaid clients and their Medicaid-covered dependents

	January 2021	April 2021
Number of Employed Clients	7	7
Number Employed 0-91 Days with Firm	1	0
Number Employed 92-365 Days with Firm	1	2
Number Employed 366+ Days with Firm	5	5
Associated Medicaid Clients	14	14
Family Medical/Pregnant Women	0	0
Children's Medical and SCHIP	6	6
New Adult	8	8
Persons with Disabilities	0	0
Other Coverage	0	0
Monthly Medical and MH Expenditures - All Funds	\$4,299	\$4,299
General Fund-Federal	\$3,681	\$3,681
General Fund-State and Other Sources	\$618	\$618

Non-client individuals with dependents with Medicaid coverage

	January 2021	April 2021
Number of Employed Non-Clients	16	17
Number Employed 0-91 Days with Firm	0	0
Number Employed 92-365 Days with Firm	0	0
Number Employed 366+ Days with Firm	16	17
Associated Medicaid Clients	48	50
Family Medical/Pregnant Women	0	0
Children's Medical and SCHIP	45	47
New Adult	3	3
Persons with Disabilities	0	0
Other Coverage	0	0
Monthly Medical and MH Expenditures - All Funds	\$9,491	\$9,861
General Fund-Federal	\$5,649	\$5,834
General Fund-State and Other Sources	\$3,842	\$4,027

TOTAL

	January 2021	April 2021
Number of Employed Clients/Non-Clients	23	24
Number Employed 0-91 Days with Firm	1	0
Number Employed 92-365 Days with Firm	1	2
Number Employed 366+ Days with Firm	21	22
Associated Medicaid Clients	62	64
Family Medical/Pregnant Women	0	0
Children's Medical and SCHIP	51	53
New Adult	11	11
Persons with Disabilities	0	0
Other Coverage	0	0
Monthly Medical and MH Expenditures - All Funds	\$13,790	\$14,160
General Fund-Federal	\$9,330	\$9,515
General Fund-State and Other Sources	\$4,460	\$4,645

DATA SOURCES: This report is based on the analysis of Automated Client Eligibility System (ACES) employer name data linked to ProviderOne eligibility data. ACES employer name information does not permit the identification of separately owned franchises operating under the same business name. The employer name information used in this report is self-reported; it is not a required element of the application for public assistance and is not independently verified by DSHS.

856. WALT'S WHOLESALE MEATS

Clients and non-clients with dependents with Washington Apple Health coverage, by type of coverage

Associated Washington Apple Health (Medicaid) clients and estimated medical and mental health expenditures PREPARED BY: DSHS Research and Data Analysis Division, October 2021

Employed Medicaid clients and their Medicaid-covered dependents

	January 2021	April 2021
Number of Employed Clients	4	4
Number Employed 0-91 Days with Firm	1	2
Number Employed 92-365 Days with Firm	0	0
Number Employed 366+ Days with Firm	3	2
Associated Medicaid Clients	9	11
Family Medical/Pregnant Women	2	2
Children's Medical and SCHIP	3	5
New Adult	4	4
Persons with Disabilities	0	0
Other Coverage	0	0
Monthly Medical and MH Expenditures - All Funds	\$2,992	\$3,361
General Fund-Federal	\$2,261	\$2,446
General Fund-State and Other Sources	\$730	\$915

Non-client individuals with dependents with Medicaid coverage

	January 2021	April 2021
Number of Employed Non-Clients	20	19
Number Employed 0-91 Days with Firm	0	0
Number Employed 92-365 Days with Firm	1	0
Number Employed 366+ Days with Firm	19	19
Associated Medicaid Clients	46	48
Family Medical/Pregnant Women	0	0
Children's Medical and SCHIP	43	46
New Adult	3	2
Persons with Disabilities	0	0
Other Coverage	0	0
Monthly Medical and MH Expenditures - All Funds	\$9,080	\$9,237
General Fund-Federal	\$5,333	\$5,193
General Fund-State and Other Sources	\$3,747	\$4,045

TOTAL

	January 2021	April 2021
Number of Employed Clients/Non-Clients	24	23
Number Employed 0-91 Days with Firm	1	2
Number Employed 92-365 Days with Firm	1	0
Number Employed 366+ Days with Firm	22	21
Associated Medicaid Clients	55	59
Family Medical/Pregnant Women	2	2
Children's Medical and SCHIP	46	51
New Adult	7	6
Persons with Disabilities	0	0
Other Coverage	0	0
Monthly Medical and MH Expenditures - All Funds	\$12,072	\$12,599
General Fund-Federal	\$7,594	\$7,639
General Fund-State and Other Sources	\$4,477	\$4,960

DATA SOURCES: This report is based on the analysis of Automated Client Eligibility System (ACES) employer name data linked to ProviderOne eligibility data. ACES employer name information does not permit the identification of separately owned franchises operating under the same business name. The employer name information used in this report is self-reported; it is not a required element of the application for public assistance and is not independently verified by DSHS.

860. MAKSU INC

Clients and non-clients with dependents with Washington Apple Health coverage, by type of coverage

Associated Washington Apple Health (Medicaid) clients and estimated medical and mental health expenditures PREPARED BY: DSHS Research and Data Analysis Division, October 2021

Employed Medicaid clients and their Medicaid-covered dependents

	January 2021	April 2021
Number of Employed Clients	11	12
Number Employed 0-91 Days with Firm	0	1
Number Employed 92-365 Days with Firm	0	0
Number Employed 366+ Days with Firm	11	11
Associated Medicaid Clients	37	42
Family Medical/Pregnant Women	2	2
Children's Medical and SCHIP	22	26
New Adult	13	14
Persons with Disabilities	0	0
Other Coverage	0	0
Monthly Medical and MH Expenditures - All Funds	\$10,002	\$11,140
General Fund-Federal	\$7,377	\$8,138
General Fund-State and Other Sources	\$2,624	\$3,002

Non-client individuals with dependents with Medicaid coverage

	January 2021	April 2021
Number of Employed Non-Clients	11	12
Number Employed 0-91 Days with Firm	0	0
Number Employed 92-365 Days with Firm	0	0
Number Employed 366+ Days with Firm	11	12
Associated Medicaid Clients	23	23
Family Medical/Pregnant Women	0	0
Children's Medical and SCHIP	21	21
New Adult	2	2
Persons with Disabilities	0	0
Other Coverage	0	0
Monthly Medical and MH Expenditures - All Funds	\$4,628	\$4,626
General Fund-Federal	\$2,723	\$2,750
General Fund-State and Other Sources	\$1,905	\$1,876

TOTAL

	January 2021	April 2021
Number of Employed Clients/Non-Clients	22	24
Number Employed 0-91 Days with Firm	0	1
Number Employed 92-365 Days with Firm	0	0
Number Employed 366+ Days with Firm	22	23
Associated Medicaid Clients	60	65
Family Medical/Pregnant Women	2	2
Children's Medical and SCHIP	43	47
New Adult	15	16
Persons with Disabilities	0	0
Other Coverage	0	0
Monthly Medical and MH Expenditures - All Funds	\$14,630	\$15,766
General Fund-Federal	\$10,101	\$10,888
General Fund-State and Other Sources	\$4,529	\$4,878

DATA SOURCES: This report is based on the analysis of Automated Client Eligibility System (ACES) employer name data linked to ProviderOne eligibility data. ACES employer name information does not permit the identification of separately owned franchises operating under the same business name. The employer name information used in this report is self-reported; it is not a required element of the application for public assistance and is not independently verified by DSHS.

860. MARY'S PLACE

Clients and non-clients with dependents with Washington Apple Health coverage, by type of coverage

Associated Washington Apple Health (Medicaid) clients and estimated medical and mental health expenditures PREPARED BY: DSHS Research and Data Analysis Division, October 2021

Employed Medicaid clients and their Medicaid-covered dependents

	January 2021	April 2021
Number of Employed Clients	22	20
Number Employed 0-91 Days with Firm	1	2
Number Employed 92-365 Days with Firm	16	7
Number Employed 366+ Days with Firm	5	11
Associated Medicaid Clients	47	47
Family Medical/Pregnant Women	4	5
Children's Medical and SCHIP	23	25
New Adult	19	16
Persons with Disabilities	1	1
Other Coverage	0	0
Monthly Medical and MH Expenditures - All Funds	\$14,240	\$13,834
General Fund-Federal	\$10,757	\$9,980
General Fund-State and Other Sources	\$3,483	\$3,855

Non-client individuals with dependents with Medicaid coverage

	January 2021	April 2021
Number of Employed Non-Clients	2	2
Number Employed 0-91 Days with Firm	0	0
Number Employed 92-365 Days with Firm	0	0
Number Employed 366+ Days with Firm	2	2
Associated Medicaid Clients	5	5
Family Medical/Pregnant Women	0	0
Children's Medical and SCHIP	5	5
New Adult	0	0
Persons with Disabilities	0	0
Other Coverage	0	0
Monthly Medical and MH Expenditures - All Funds	\$920	\$920
General Fund-Federal	\$515	\$515
General Fund-State and Other Sources	\$405	\$405

TOTAL

	January 2021	April 2021
Number of Employed Clients/Non-Clients	24	22
Number Employed 0-91 Days with Firm	1	2
Number Employed 92-365 Days with Firm	16	7
Number Employed 366+ Days with Firm	7	13
Associated Medicaid Clients	52	52
Family Medical/Pregnant Women	4	5
Children's Medical and SCHIP	28	30
New Adult	19	16
Persons with Disabilities	1	1
Other Coverage	0	0
Monthly Medical and MH Expenditures - All Funds	\$15,160	\$14,755
General Fund-Federal	\$11,272	\$10,495
General Fund-State and Other Sources	\$3,888	\$4,260

DATA SOURCES: This report is based on the analysis of Automated Client Eligibility System (ACES) employer name data linked to ProviderOne eligibility data. ACES employer name information does not permit the identification of separately owned franchises operating under the same business name. The employer name information used in this report is self-reported; it is not a required element of the application for public assistance and is not independently verified by DSHS.

860. ROWE FARMS

Clients and non-clients with dependents with Washington Apple Health coverage, by type of coverage

Associated Washington Apple Health (Medicaid) clients and estimated medical and mental health expenditures PREPARED BY: DSHS Research and Data Analysis Division, October 2021

Employed Medicaid clients and their Medicaid-covered dependents

	January 2021	April 2021
Number of Employed Clients	9	9
Number Employed 0-91 Days with Firm	0	0
Number Employed 92-365 Days with Firm	0	0
Number Employed 366+ Days with Firm	9	9
Associated Medicaid Clients	25	25
Family Medical/Pregnant Women	2	2
Children's Medical and SCHIP	11	11
New Adult	12	12
Persons with Disabilities	0	0
Other Coverage	0	0
Monthly Medical and MH Expenditures - All Funds	\$7,660	\$7,660
General Fund-Federal	\$6,127	\$6,127
General Fund-State and Other Sources	\$1,533	\$1,533

Non-client individuals with dependents with Medicaid coverage

	January 2021	April 2021
Number of Employed Non-Clients	14	14
Number Employed 0-91 Days with Firm	0	0
Number Employed 92-365 Days with Firm	1	1
Number Employed 366+ Days with Firm	13	13
Associated Medicaid Clients	28	28
Family Medical/Pregnant Women	1	1
Children's Medical and SCHIP	24	24
New Adult	3	3
Persons with Disabilities	0	0
Other Coverage	0	0
Monthly Medical and MH Expenditures - All Funds	\$5,999	\$5,999
General Fund-Federal	\$3,655	\$3,655
General Fund-State and Other Sources	\$2,344	\$2,344

TOTAL

	January 2021	April 2021
Number of Employed Clients/Non-Clients	23	23
Number Employed 0-91 Days with Firm	0	0
Number Employed 92-365 Days with Firm	1	1
Number Employed 366+ Days with Firm	22	22
Associated Medicaid Clients	53	53
Family Medical/Pregnant Women	3	3
Children's Medical and SCHIP	35	35
New Adult	15	15
Persons with Disabilities	0	0
Other Coverage	0	0
Monthly Medical and MH Expenditures - All Funds	\$13,659	\$13,659
General Fund-Federal	\$9,782	\$9,782
General Fund-State and Other Sources	\$3,877	\$3,877

DATA SOURCES: This report is based on the analysis of Automated Client Eligibility System (ACES) employer name data linked to ProviderOne eligibility data. ACES employer name information does not permit the identification of separately owned franchises operating under the same business name. The employer name information used in this report is self-reported; it is not a required element of the application for public assistance and is not independently verified by DSHS.

860. WEE CARE DAY CARE

Clients and non-clients with dependents with Washington Apple Health coverage, by type of coverage

Associated Washington Apple Health (Medicaid) clients and estimated medical and mental health expenditures PREPARED BY: DSHS Research and Data Analysis Division, October 2021

Employed Medicaid clients and their Medicaid-covered dependents

	January 2021	April 2021
Number of Employed Clients	19	19
Number Employed 0-91 Days with Firm	1	1
Number Employed 92-365 Days with Firm	3	4
Number Employed 366+ Days with Firm	15	14
Associated Medicaid Clients	46	46
Family Medical/Pregnant Women	5	4
Children's Medical and SCHIP	28	28
New Adult	13	14
Persons with Disabilities	0	0
Other Coverage	0	0
Monthly Medical and MH Expenditures - All Funds	\$12,464	\$12,442
General Fund-Federal	\$8,720	\$8,901
General Fund-State and Other Sources	\$3,744	\$3,541

Non-client individuals with dependents with Medicaid coverage

	January 2021	April 2021
Number of Employed Non-Clients	4	4
Number Employed 0-91 Days with Firm	0	0
Number Employed 92-365 Days with Firm	0	0
Number Employed 366+ Days with Firm	4	4
Associated Medicaid Clients	5	5
Family Medical/Pregnant Women	0	0
Children's Medical and SCHIP	5	5
New Adult	0	0
Persons with Disabilities	0	0
Other Coverage	0	0
Monthly Medical and MH Expenditures - All Funds	\$922	\$922
General Fund-Federal	\$489	\$489
General Fund-State and Other Sources	\$434	\$434

TOTAL

	January 2021	April 2021
Number of Employed Clients/Non-Clients	23	23
Number Employed 0-91 Days with Firm	1	1
Number Employed 92-365 Days with Firm	3	4
Number Employed 366+ Days with Firm	19	18
Associated Medicaid Clients	51	51
Family Medical/Pregnant Women	5	4
Children's Medical and SCHIP	33	33
New Adult	13	14
Persons with Disabilities	0	0
Other Coverage	0	0
Monthly Medical and MH Expenditures - All Funds	\$13,386	\$13,364
General Fund-Federal	\$9,209	\$9,389
General Fund-State and Other Sources	\$4,178	\$3,975

DATA SOURCES: This report is based on the analysis of Automated Client Eligibility System (ACES) employer name data linked to ProviderOne eligibility data. ACES employer name information does not permit the identification of separately owned franchises operating under the same business name. The employer name information used in this report is self-reported; it is not a required element of the application for public assistance and is not independently verified by DSHS.

864. CAMBRIDGE MANAGEMENT

Clients and non-clients with dependents with Washington Apple Health coverage, by type of coverage

Associated Washington Apple Health (Medicaid) clients and estimated medical and mental health expenditures PREPARED BY: DSHS Research and Data Analysis Division, October 2021

Employed Medicaid clients and their Medicaid-covered dependents

	January 2021	April 2021
Number of Employed Clients	13	13
Number Employed 0-91 Days with Firm	2	0
Number Employed 92-365 Days with Firm	3	4
Number Employed 366+ Days with Firm	8	9
Associated Medicaid Clients	42	45
Family Medical/Pregnant Women	3	3
Children's Medical and SCHIP	24	27
New Adult	15	15
Persons with Disabilities	0	0
Other Coverage	0	0
Monthly Medical and MH Expenditures - All Funds	\$11,680	\$12,235
General Fund-Federal	\$8,711	\$8,988
General Fund-State and Other Sources	\$2,969	\$3,246


Non-client individuals with dependents with Medicaid coverage

	January 2021	April 2021
Number of Employed Non-Clients	9	10
Number Employed 0-91 Days with Firm	0	0
Number Employed 92-365 Days with Firm	0	1
Number Employed 366+ Days with Firm	9	9
Associated Medicaid Clients	14	16
Family Medical/Pregnant Women	0	0
Children's Medical and SCHIP	14	16
New Adult	0	0
Persons with Disabilities	0	0
Other Coverage	0	0
Monthly Medical and MH Expenditures - All Funds	\$2,587	\$2,957
General Fund-Federal	\$1,294	\$1,479
General Fund-State and Other Sources	\$1,294	\$1,479

TOTAL

	January 2021	April 2021
Number of Employed Clients/Non-Clients	22	23
Number Employed 0-91 Days with Firm	2	0
Number Employed 92-365 Days with Firm	3	5
Number Employed 366+ Days with Firm	17	18
Associated Medicaid Clients	56	61
Family Medical/Pregnant Women	3	3
Children's Medical and SCHIP	38	43
New Adult	15	15
Persons with Disabilities	0	0
Other Coverage	0	0
Monthly Medical and MH Expenditures - All Funds	\$14,268	\$15,192
General Fund-Federal	\$10,005	\$10,467
General Fund-State and Other Sources	\$4,263	\$4,725

DATA SOURCES: This report is based on the analysis of Automated Client Eligibility System (ACES) employer name data linked to ProviderOne eligibility data. ACES employer name information does not permit the identification of separately owned franchises operating under the same business name. The employer name information used in this report is self-reported; it is not a required element of the application for public assistance and is not independently verified by DSHS.



864. LAKE STEVENS SCHOOL DISTRICT

Clients and non-clients with dependents with Washington Apple Health coverage, by type of coverage

Associated Washington Apple Health (Medicaid) clients and estimated medical and mental health expenditures PREPARED BY: DSHS Research and Data Analysis Division, October 2021

Employed Medicaid clients and their Medicaid-covered dependents

	January 2021	April 2021
Number of Employed Clients	13	14
Number Employed 0-91 Days with Firm	0	0
Number Employed 92-365 Days with Firm	0	0
Number Employed 366+ Days with Firm	13	14
Associated Medicaid Clients	33	35
Family Medical/Pregnant Women	3	4
Children's Medical and SCHIP	19	19
New Adult	11	12
Persons with Disabilities	0	0
Other Coverage	0	0
Monthly Medical and MH Expenditures - All Funds	\$9,161	\$9,981
General Fund-Federal	\$6,686	\$7,287
General Fund-State and Other Sources	\$2,475	\$2,694


Non-client individuals with dependents with Medicaid coverage

	January 2021	April 2021
Number of Employed Non-Clients	9	9
Number Employed 0-91 Days with Firm	0	0
Number Employed 92-365 Days with Firm	1	1
Number Employed 366+ Days with Firm	8	8
Associated Medicaid Clients	17	18
Family Medical/Pregnant Women	0	0
Children's Medical and SCHIP	13	12
New Adult	4	6
Persons with Disabilities	0	0
Other Coverage	0	0
Monthly Medical and MH Expenditures - All Funds	\$3,987	\$4,599
General Fund-Federal	\$2,924	\$3,613
General Fund-State and Other Sources	\$1,063	\$987

TOTAL

	January 2021	April 2021
Number of Employed Clients/Non-Clients	22	23
Number Employed 0-91 Days with Firm	0	0
Number Employed 92-365 Days with Firm	1	1
Number Employed 366+ Days with Firm	21	22
Associated Medicaid Clients	50	53
Family Medical/Pregnant Women	3	4
Children's Medical and SCHIP	32	31
New Adult	15	18
Persons with Disabilities	0	0
Other Coverage	0	0
Monthly Medical and MH Expenditures - All Funds	\$13,148	\$14,580
General Fund-Federal	\$9,610	\$10,900
General Fund-State and Other Sources	\$3,538	\$3,680

DATA SOURCES: This report is based on the analysis of Automated Client Eligibility System (ACES) employer name data linked to ProviderOne eligibility data. ACES employer name information does not permit the identification of separately owned franchises operating under the same business name. The employer name information used in this report is self-reported; it is not a required element of the application for public assistance and is not independently verified by DSHS.



864. NUMERICA CREDIT UNION

Clients and non-clients with dependents with Washington Apple Health coverage, by type of coverage

Associated Washington Apple Health (Medicaid) clients and estimated medical and mental health expenditures PREPARED BY: DSHS Research and Data Analysis Division, October 2021

Employed Medicaid clients and their Medicaid-covered dependents

	January 2021	April 2021
Number of Employed Clients	5	5
Number Employed 0-91 Days with Firm	0	0
Number Employed 92-365 Days with Firm	0	0
Number Employed 366+ Days with Firm	5	5
Associated Medicaid Clients	22	23
Family Medical/Pregnant Women	3	3
Children's Medical and SCHIP	15	16
New Adult	4	4
Persons with Disabilities	0	0
Other Coverage	0	0
Monthly Medical and MH Expenditures - All Funds	\$5,629	\$5,815
General Fund-Federal	\$3,607	\$3,673
General Fund-State and Other Sources	\$2,021	\$2,142

Non-client individuals with dependents with Medicaid coverage

	January 2021	April 2021
Number of Employed Non-Clients	19	16
Number Employed 0-91 Days with Firm	0	0
Number Employed 92-365 Days with Firm	0	0
Number Employed 366+ Days with Firm	19	16
Associated Medicaid Clients	36	31
Family Medical/Pregnant Women	0	0
Children's Medical and SCHIP	35	31
New Adult	1	0
Persons with Disabilities	0	0
Other Coverage	0	0
Monthly Medical and MH Expenditures - All Funds	\$6,845	\$5,707
General Fund-Federal	\$3,943	\$3,183
General Fund-State and Other Sources	\$2,902	\$2,524

TOTAL

	January 2021	April 2021
Number of Employed Clients/Non-Clients	24	21
Number Employed 0-91 Days with Firm	0	0
Number Employed 92-365 Days with Firm	0	0
Number Employed 366+ Days with Firm	24	21
Associated Medicaid Clients	58	54
Family Medical/Pregnant Women	3	3
Children's Medical and SCHIP	50	47
New Adult	5	4
Persons with Disabilities	0	0
Other Coverage	0	0
Monthly Medical and MH Expenditures - All Funds	\$12,474	\$11,523
General Fund-Federal	\$7,551	\$6,856
General Fund-State and Other Sources	\$4,923	\$4,666

DATA SOURCES: This report is based on the analysis of Automated Client Eligibility System (ACES) employer name data linked to ProviderOne eligibility data. ACES employer name information does not permit the identification of separately owned franchises operating under the same business name. The employer name information used in this report is self-reported; it is not a required element of the application for public assistance and is not independently verified by DSHS.

864. RURAL RESOURCES

Clients and non-clients with dependents with Washington Apple Health coverage, by type of coverage

Associated Washington Apple Health (Medicaid) clients and estimated medical and mental health expenditures PREPARED BY: DSHS Research and Data Analysis Division, October 2021

Employed Medicaid clients and their Medicaid-covered dependents

	January 2021	April 2021
Number of Employed Clients	16	19
Number Employed 0-91 Days with Firm	1	0
Number Employed 92-365 Days with Firm	2	6
Number Employed 366+ Days with Firm	13	13
Associated Medicaid Clients	38	47
Family Medical/Pregnant Women	2	4
Children's Medical and SCHIP	17	22
New Adult	18	20
Persons with Disabilities	1	1
Other Coverage	0	0
Monthly Medical and MH Expenditures - All Funds	\$11,890	\$14,454
General Fund-Federal	\$9,390	\$11,055
General Fund-State and Other Sources	\$2,500	\$3,399

Non-client individuals with dependents with Medicaid coverage

	January 2021	April 2021
Number of Employed Non-Clients	5	5
Number Employed 0-91 Days with Firm	0	0
Number Employed 92-365 Days with Firm	0	0
Number Employed 366+ Days with Firm	5	5
Associated Medicaid Clients	9	11
Family Medical/Pregnant Women	0	0
Children's Medical and SCHIP	9	11
New Adult	0	0
Persons with Disabilities	0	0
Other Coverage	0	0
Monthly Medical and MH Expenditures - All Funds	\$1,658	\$2,027
General Fund-Federal	\$911	\$1,096
General Fund-State and Other Sources	\$747	\$931

TOTAL

	January 2021	April 2021
Number of Employed Clients/Non-Clients	21	24
Number Employed 0-91 Days with Firm	1	0
Number Employed 92-365 Days with Firm	2	6
Number Employed 366+ Days with Firm	18	18
Associated Medicaid Clients	47	58
Family Medical/Pregnant Women	2	4
Children's Medical and SCHIP	26	33
New Adult	18	20
Persons with Disabilities	1	1
Other Coverage	0	0
Monthly Medical and MH Expenditures - All Funds	\$13,548	\$16,481
General Fund-Federal	\$10,301	\$12,151
General Fund-State and Other Sources	\$3,246	\$4,330

DATA SOURCES: This report is based on the analysis of Automated Client Eligibility System (ACES) employer name data linked to ProviderOne eligibility data. ACES employer name information does not permit the identification of separately owned franchises operating under the same business name. The employer name information used in this report is self-reported; it is not a required element of the application for public assistance and is not independently verified by DSHS.



864. US AIR FORCE

Clients and non-clients with dependents with Washington Apple Health coverage, by type of coverage

Associated Washington Apple Health (Medicaid) clients and estimated medical and mental health expenditures PREPARED BY: DSHS Research and Data Analysis Division, October 2021

Employed Medicaid clients and their Medicaid-covered dependents

	January 2021	April 2021
Number of Employed Clients	10	10
Number Employed 0-91 Days with Firm	0	0
Number Employed 92-365 Days with Firm	0	0
Number Employed 366+ Days with Firm	10	10
Associated Medicaid Clients	30	30
Family Medical/Pregnant Women	6	6
Children's Medical and SCHIP	15	14
New Adult	9	10
Persons with Disabilities	0	0
Other Coverage	0	0
Monthly Medical and MH Expenditures - All Funds	\$8,888	\$9,102
General Fund-Federal	\$6,166	\$6,465
General Fund-State and Other Sources	\$2,721	\$2,637

Non-client individuals with dependents with Medicaid coverage

	January 2021	April 2021
Number of Employed Non-Clients	12	13
Number Employed 0-91 Days with Firm	0	0
Number Employed 92-365 Days with Firm	0	0
Number Employed 366+ Days with Firm	12	13
Associated Medicaid Clients	27	21
Family Medical/Pregnant Women	3	2
Children's Medical and SCHIP	21	17
New Adult	2	2
Persons with Disabilities	1	0
Other Coverage	0	0
Monthly Medical and MH Expenditures - All Funds	\$6,665	\$4,782
General Fund-Federal	\$3,797	\$2,774
General Fund-State and Other Sources	\$2,867	\$2,008

TOTAL

	January 2021	April 2021
Number of Employed Clients/Non-Clients	22	23
Number Employed 0-91 Days with Firm	0	0
Number Employed 92-365 Days with Firm	0	0
Number Employed 366+ Days with Firm	22	23
Associated Medicaid Clients	57	51
Family Medical/Pregnant Women	9	8
Children's Medical and SCHIP	36	31
New Adult	11	12
Persons with Disabilities	1	0
Other Coverage	0	0
Monthly Medical and MH Expenditures - All Funds	\$15,552	\$13,883
General Fund-Federal	\$9,964	\$9,238
General Fund-State and Other Sources	\$5,588	\$4,645

DATA SOURCES: This report is based on the analysis of Automated Client Eligibility System (ACES) employer name data linked to ProviderOne eligibility data. ACES employer name information does not permit the identification of separately owned franchises operating under the same business name. The employer name information used in this report is self-reported; it is not a required element of the application for public assistance and is not independently verified by DSHS.

869. BRIGHT NOW DENTAL

Clients and non-clients with dependents with Washington Apple Health coverage, by type of coverage

Associated Washington Apple Health (Medicaid) clients and estimated medical and mental health expenditures PREPARED BY: DSHS Research and Data Analysis Division, October 2021

Employed Medicaid clients and their Medicaid-covered dependents

	January 2021	April 2021
Number of Employed Clients	7	9
Number Employed 0-91 Days with Firm	1	1
Number Employed 92-365 Days with Firm	1	2
Number Employed 366+ Days with Firm	5	6
Associated Medicaid Clients	17	26
Family Medical/Pregnant Women	3	4
Children's Medical and SCHIP	9	15
New Adult	5	7
Persons with Disabilities	0	0
Other Coverage	0	0
Monthly Medical and MH Expenditures - All Funds	\$4,920	\$7,248
General Fund-Federal	\$3,417	\$4,964
General Fund-State and Other Sources	\$1,503	\$2,284

Non-client individuals with dependents with Medicaid coverage

	January 2021	April 2021
Number of Employed Non-Clients	14	14
Number Employed 0-91 Days with Firm	1	0
Number Employed 92-365 Days with Firm	0	1
Number Employed 366+ Days with Firm	13	13
Associated Medicaid Clients	24	24
Family Medical/Pregnant Women	0	0
Children's Medical and SCHIP	24	24
New Adult	0	0
Persons with Disabilities	0	0
Other Coverage	0	0
Monthly Medical and MH Expenditures - All Funds	\$4,415	\$4,419
General Fund-Federal	\$2,510	\$2,457
General Fund-State and Other Sources	\$1,906	\$1,963

TOTAL

	January 2021	April 2021
Number of Employed Clients/Non-Clients	21	23
Number Employed 0-91 Days with Firm	2	1
Number Employed 92-365 Days with Firm	1	3
Number Employed 366+ Days with Firm	18	19
Associated Medicaid Clients	41	50
Family Medical/Pregnant Women	3	4
Children's Medical and SCHIP	33	39
New Adult	5	7
Persons with Disabilities	0	0
Other Coverage	0	0
Monthly Medical and MH Expenditures - All Funds	\$9,336	\$11,667
General Fund-Federal	\$5,927	\$7,420
General Fund-State and Other Sources	\$3,409	\$4,247

DATA SOURCES: This report is based on the analysis of Automated Client Eligibility System (ACES) employer name data linked to ProviderOne eligibility data. ACES employer name information does not permit the identification of separately owned franchises operating under the same business name. The employer name information used in this report is self-reported; it is not a required element of the application for public assistance and is not independently verified by DSHS.

869. BROADWAY CAB

Clients and non-clients with dependents with Washington Apple Health coverage, by type of coverage

Associated Washington Apple Health (Medicaid) clients and estimated medical and mental health expenditures PREPARED BY: DSHS Research and Data Analysis Division, October 2021

Employed Medicaid clients and their Medicaid-covered dependents

	January 2021	April 2021
Number of Employed Clients	17	16
Number Employed 0-91 Days with Firm	0	0
Number Employed 92-365 Days with Firm	0	0
Number Employed 366+ Days with Firm	17	16
Associated Medicaid Clients	65	59
Family Medical/Pregnant Women	0	0
Children's Medical and SCHIP	33	30
New Adult	32	29
Persons with Disabilities	0	0
Other Coverage	0	0
Monthly Medical and MH Expenditures - All Funds	\$18,769	\$17,109
General Fund-Federal	\$15,398	\$14,105
General Fund-State and Other Sources	\$3,371	\$3,004

Non-client individuals with dependents with Medicaid coverage

	January 2021	April 2021
Number of Employed Non-Clients	5	6
Number Employed 0-91 Days with Firm	0	0
Number Employed 92-365 Days with Firm	0	0
Number Employed 366+ Days with Firm	5	6
Associated Medicaid Clients	6	9
Family Medical/Pregnant Women	0	0
Children's Medical and SCHIP	6	9
New Adult	0	0
Persons with Disabilities	0	0
Other Coverage	0	0
Monthly Medical and MH Expenditures - All Funds	\$1,109	\$1,571
General Fund-Federal	\$554	\$701
General Fund-State and Other Sources	\$554	\$870

TOTAL

	January 2021	April 2021
Number of Employed Clients/Non-Clients	22	22
Number Employed 0-91 Days with Firm	0	0
Number Employed 92-365 Days with Firm	0	0
Number Employed 366+ Days with Firm	22	22
Associated Medicaid Clients	71	68
Family Medical/Pregnant Women	0	0
Children's Medical and SCHIP	39	39
New Adult	32	29
Persons with Disabilities	0	0
Other Coverage	0	0
Monthly Medical and MH Expenditures - All Funds	\$19,878	\$18,680
General Fund-Federal	\$15,952	\$14,806
General Fund-State and Other Sources	\$3,926	\$3,873

DATA SOURCES: This report is based on the analysis of Automated Client Eligibility System (ACES) employer name data linked to ProviderOne eligibility data. ACES employer name information does not permit the identification of separately owned franchises operating under the same business name. The employer name information used in this report is self-reported; it is not a required element of the application for public assistance and is not independently verified by DSHS.

869. CASCADE WINDOWS

Clients and non-clients with dependents with Washington Apple Health coverage, by type of coverage

Associated Washington Apple Health (Medicaid) clients and estimated medical and mental health expenditures PREPARED BY: DSHS Research and Data Analysis Division, October 2021

Employed Medicaid clients and their Medicaid-covered dependents

	January 2021	April 2021
Number of Employed Clients	12	12
Number Employed 0-91 Days with Firm	0	0
Number Employed 92-365 Days with Firm	1	1
Number Employed 366+ Days with Firm	11	11
Associated Medicaid Clients	29	30
Family Medical/Pregnant Women	1	1
Children's Medical and SCHIP	15	16
New Adult	13	13
Persons with Disabilities	0	0
Other Coverage	0	0
Monthly Medical and MH Expenditures - All Funds	\$8,377	\$8,562
General Fund-Federal	\$6,677	\$6,769
General Fund-State and Other Sources	\$1,700	\$1,793

Non-client individuals with dependents with Medicaid coverage

	January 2021	April 2021
Number of Employed Non-Clients	9	11
Number Employed 0-91 Days with Firm	0	1
Number Employed 92-365 Days with Firm	0	0
Number Employed 366+ Days with Firm	9	10
Associated Medicaid Clients	20	25
Family Medical/Pregnant Women	0	0
Children's Medical and SCHIP	19	24
New Adult	1	1
Persons with Disabilities	0	0
Other Coverage	0	0
Monthly Medical and MH Expenditures - All Funds	\$3,905	\$4,825
General Fund-Federal	\$2,226	\$2,741
General Fund-State and Other Sources	\$1,679	\$2,084

TOTAL

	January 2021	April 2021
Number of Employed Clients/Non-Clients	21	23
Number Employed 0-91 Days with Firm	0	1
Number Employed 92-365 Days with Firm	1	1
Number Employed 366+ Days with Firm	20	21
Associated Medicaid Clients	49	55
Family Medical/Pregnant Women	1	1
Children's Medical and SCHIP	34	40
New Adult	14	14
Persons with Disabilities	0	0
Other Coverage	0	0
Monthly Medical and MH Expenditures - All Funds	\$12,282	\$13,387
General Fund-Federal	\$8,903	\$9,511
General Fund-State and Other Sources	\$3,379	\$3,877

DATA SOURCES: This report is based on the analysis of Automated Client Eligibility System (ACES) employer name data linked to ProviderOne eligibility data. ACES employer name information does not permit the identification of separately owned franchises operating under the same business name. The employer name information used in this report is self-reported; it is not a required element of the application for public assistance and is not independently verified by DSHS.

869. CASCADIAN BUILDING

Clients and non-clients with dependents with Washington Apple Health coverage, by type of coverage

Associated Washington Apple Health (Medicaid) clients and estimated medical and mental health expenditures PREPARED BY: DSHS Research and Data Analysis Division, October 2021

Employed Medicaid clients and their Medicaid-covered dependents

	January 2021	April 2021
Number of Employed Clients	10	11
Number Employed 0-91 Days with Firm	0	0
Number Employed 92-365 Days with Firm	1	1
Number Employed 366+ Days with Firm	9	10
Associated Medicaid Clients	34	41
Family Medical/Pregnant Women	3	3
Children's Medical and SCHIP	22	27
New Adult	9	11
Persons with Disabilities	0	0
Other Coverage	0	0
Monthly Medical and MH Expenditures - All Funds	\$8,918	\$10,640
General Fund-Federal	\$6,182	\$7,425
General Fund-State and Other Sources	\$2,736	\$3,214

Non-client individuals with dependents with Medicaid coverage

	January 2021	April 2021
Number of Employed Non-Clients	12	11
Number Employed 0-91 Days with Firm	0	0
Number Employed 92-365 Days with Firm	1	0
Number Employed 366+ Days with Firm	11	11
Associated Medicaid Clients	21	20
Family Medical/Pregnant Women	0	0
Children's Medical and SCHIP	20	19
New Adult	1	1
Persons with Disabilities	0	0
Other Coverage	0	0
Monthly Medical and MH Expenditures - All Funds	\$4,044	\$3,860
General Fund-Federal	\$2,240	\$2,148
General Fund-State and Other Sources	\$1,804	\$1,712

TOTAL

	January 2021	April 2021
Number of Employed Clients/Non-Clients	22	22
Number Employed 0-91 Days with Firm	0	0
Number Employed 92-365 Days with Firm	2	1
Number Employed 366+ Days with Firm	20	21
Associated Medicaid Clients	55	61
Family Medical/Pregnant Women	3	3
Children's Medical and SCHIP	42	46
New Adult	10	12
Persons with Disabilities	0	0
Other Coverage	0	0
Monthly Medical and MH Expenditures - All Funds	\$12,963	\$14,499
General Fund-Federal	\$8,422	\$9,573
General Fund-State and Other Sources	\$4,541	\$4,926

DATA SOURCES: This report is based on the analysis of Automated Client Eligibility System (ACES) employer name data linked to ProviderOne eligibility data. ACES employer name information does not permit the identification of separately owned franchises operating under the same business name. The employer name information used in this report is self-reported; it is not a required element of the application for public assistance and is not independently verified by DSHS.

869. CBHA

Clients and non-clients with dependents with Washington Apple Health coverage, by type of coverage

Associated Washington Apple Health (Medicaid) clients and estimated medical and mental health expenditures PREPARED BY: DSHS Research and Data Analysis Division, October 2021

Employed Medicaid clients and their Medicaid-covered dependents

	January 2021	April 2021
Number of Employed Clients	7	8
Number Employed 0-91 Days with Firm	1	0
Number Employed 92-365 Days with Firm	0	1
Number Employed 366+ Days with Firm	6	7
Associated Medicaid Clients	26	27
Family Medical/Pregnant Women	1	0
Children's Medical and SCHIP	18	19
New Adult	7	8
Persons with Disabilities	0	0
Other Coverage	0	0
Monthly Medical and MH Expenditures - All Funds	\$6,539	\$6,702
General Fund-Federal	\$4,609	\$4,882
General Fund-State and Other Sources	\$1,930	\$1,820

Non-client individuals with dependents with Medicaid coverage

	January 2021	April 2021
Number of Employed Non-Clients	15	14
Number Employed 0-91 Days with Firm	0	0
Number Employed 92-365 Days with Firm	1	1
Number Employed 366+ Days with Firm	14	13
Associated Medicaid Clients	25	29
Family Medical/Pregnant Women	0	0
Children's Medical and SCHIP	22	26
New Adult	3	3
Persons with Disabilities	0	0
Other Coverage	0	0
Monthly Medical and MH Expenditures - All Funds	\$5,251	\$5,991
General Fund-Federal	\$3,364	\$3,734
General Fund-State and Other Sources	\$1,887	\$2,256

TOTAL

	January 2021	April 2021
Number of Employed Clients/Non-Clients	22	22
Number Employed 0-91 Days with Firm	1	0
Number Employed 92-365 Days with Firm	1	2
Number Employed 366+ Days with Firm	20	20
Associated Medicaid Clients	51	56
Family Medical/Pregnant Women	1	0
Children's Medical and SCHIP	40	45
New Adult	10	11
Persons with Disabilities	0	0
Other Coverage	0	0
Monthly Medical and MH Expenditures - All Funds	\$11,790	\$12,692
General Fund-Federal	\$7,974	\$8,616
General Fund-State and Other Sources	\$3,816	\$4,076

DATA SOURCES: This report is based on the analysis of Automated Client Eligibility System (ACES) employer name data linked to ProviderOne eligibility data. ACES employer name information does not permit the identification of separately owned franchises operating under the same business name. The employer name information used in this report is self-reported; it is not a required element of the application for public assistance and is not independently verified by DSHS.

869. LIBERTY DAIRY

Clients and non-clients with dependents with Washington Apple Health coverage, by type of coverage

Associated Washington Apple Health (Medicaid) clients and estimated medical and mental health expenditures PREPARED BY: DSHS Research and Data Analysis Division, October 2021

Employed Medicaid clients and their Medicaid-covered dependents

	January 2021	April 2021
Number of Employed Clients	2	2
Number Employed 0-91 Days with Firm	0	0
Number Employed 92-365 Days with Firm	0	0
Number Employed 366+ Days with Firm	2	2
Associated Medicaid Clients	11	11
Family Medical/Pregnant Women	0	0
Children's Medical and SCHIP	7	7
New Adult	4	4
Persons with Disabilities	0	0
Other Coverage	0	0
Monthly Medical and MH Expenditures - All Funds	\$2,889	\$2,889
General Fund-Federal	\$2,210	\$2,210
General Fund-State and Other Sources	\$679	\$679

Non-client individuals with dependents with Medicaid coverage

	January 2021	April 2021
Number of Employed Non-Clients	20	20
Number Employed 0-91 Days with Firm	0	0
Number Employed 92-365 Days with Firm	1	1
Number Employed 366+ Days with Firm	19	19
Associated Medicaid Clients	50	50
Family Medical/Pregnant Women	0	0
Children's Medical and SCHIP	45	45
New Adult	5	5
Persons with Disabilities	0	0
Other Coverage	0	0
Monthly Medical and MH Expenditures - All Funds	\$10,202	\$10,202
General Fund-Federal	\$6,221	\$6,221
General Fund-State and Other Sources	\$3,981	\$3,981

TOTAL

	January 2021	April 2021
Number of Employed Clients/Non-Clients	22	22
Number Employed 0-91 Days with Firm	0	0
Number Employed 92-365 Days with Firm	1	1
Number Employed 366+ Days with Firm	21	21
Associated Medicaid Clients	61	61
Family Medical/Pregnant Women	0	0
Children's Medical and SCHIP	52	52
New Adult	9	9
Persons with Disabilities	0	0
Other Coverage	0	0
Monthly Medical and MH Expenditures - All Funds	\$13,091	\$13,091
General Fund-Federal	\$8,431	\$8,431
General Fund-State and Other Sources	\$4,660	\$4,660

DATA SOURCES: This report is based on the analysis of Automated Client Eligibility System (ACES) employer name data linked to ProviderOne eligibility data. ACES employer name information does not permit the identification of separately owned franchises operating under the same business name. The employer name information used in this report is self-reported; it is not a required element of the application for public assistance and is not independently verified by DSHS.

869. MERCER CANYON

Clients and non-clients with dependents with Washington Apple Health coverage, by type of coverage

Associated Washington Apple Health (Medicaid) clients and estimated medical and mental health expenditures PREPARED BY: DSHS Research and Data Analysis Division, October 2021

Employed Medicaid clients and their Medicaid-covered dependents

	January 2021	April 2021
Number of Employed Clients	0	1
Number Employed 0-91 Days with Firm	0	0
Number Employed 92-365 Days with Firm	0	0
Number Employed 366+ Days with Firm	0	1
Associated Medicaid Clients	0	6
Family Medical/Pregnant Women	0	0
Children's Medical and SCHIP	0	4
New Adult	0	2
Persons with Disabilities	0	0
Other Coverage	0	0
Monthly Medical and MH Expenditures - All Funds	\$0	\$1,537
General Fund-Federal	\$0	\$1,151
General Fund-State and Other Sources	\$0	\$386

Non-client individuals with dependents with Medicaid coverage

	January 2021	April 2021
Number of Employed Non-Clients	22	21
Number Employed 0-91 Days with Firm	0	0
Number Employed 92-365 Days with Firm	0	0
Number Employed 366+ Days with Firm	22	21
Associated Medicaid Clients	57	52
Family Medical/Pregnant Women	1	0
Children's Medical and SCHIP	53	49
New Adult	3	3
Persons with Disabilities	0	0
Other Coverage	0	0
Monthly Medical and MH Expenditures - All Funds	\$11,300	\$10,144
General Fund-Federal	\$6,442	\$5,809
General Fund-State and Other Sources	\$4,858	\$4,335

TOTAL

	January 2021	April 2021
Number of Employed Clients/Non-Clients	22	22
Number Employed 0-91 Days with Firm	0	0
Number Employed 92-365 Days with Firm	0	0
Number Employed 366+ Days with Firm	22	22
Associated Medicaid Clients	57	58
Family Medical/Pregnant Women	1	0
Children's Medical and SCHIP	53	53
New Adult	3	5
Persons with Disabilities	0	0
Other Coverage	0	0
Monthly Medical and MH Expenditures - All Funds	\$11,300	\$11,680
General Fund-Federal	\$6,442	\$6,960
General Fund-State and Other Sources	\$4,858	\$4,720

DATA SOURCES: This report is based on the analysis of Automated Client Eligibility System (ACES) employer name data linked to ProviderOne eligibility data. ACES employer name information does not permit the identification of separately owned franchises operating under the same business name. The employer name information used in this report is self-reported; it is not a required element of the application for public assistance and is not independently verified by DSHS.

876. AMERISTAR MEATS INC

Clients and non-clients with dependents with Washington Apple Health coverage, by type of coverage

Associated Washington Apple Health (Medicaid) clients and estimated medical and mental health expenditures PREPARED BY: DSHS Research and Data Analysis Division, October 2021

Employed Medicaid clients and their Medicaid-covered dependents

	January 2021	April 2021
Number of Employed Clients	8	9
Number Employed 0-91 Days with Firm	0	0
Number Employed 92-365 Days with Firm	1	1
Number Employed 366+ Days with Firm	7	8
Associated Medicaid Clients	36	31
Family Medical/Pregnant Women	1	1
Children's Medical and SCHIP	22	18
New Adult	13	12
Persons with Disabilities	0	0
Other Coverage	0	0
Monthly Medical and MH Expenditures - All Funds	\$9,671	\$8,533
General Fund-Federal	\$7,324	\$6,563
General Fund-State and Other Sources	\$2,347	\$1,970

Non-client individuals with dependents with Medicaid coverage

	January 2021	April 2021
Number of Employed Non-Clients	13	13
Number Employed 0-91 Days with Firm	0	0
Number Employed 92-365 Days with Firm	1	1
Number Employed 366+ Days with Firm	12	12
Associated Medicaid Clients	22	23
Family Medical/Pregnant Women	2	2
Children's Medical and SCHIP	19	20
New Adult	1	1
Persons with Disabilities	0	0
Other Coverage	0	0
Monthly Medical and MH Expenditures - All Funds	\$4,747	\$4,932
General Fund-Federal	\$2,647	\$2,740
General Fund-State and Other Sources	\$2,100	\$2,192

TOTAL

	January 2021	April 2021
Number of Employed Clients/Non-Clients	21	22
Number Employed 0-91 Days with Firm	0	0
Number Employed 92-365 Days with Firm	2	2
Number Employed 366+ Days with Firm	19	20
Associated Medicaid Clients	58	54
Family Medical/Pregnant Women	3	3
Children's Medical and SCHIP	41	38
New Adult	14	13
Persons with Disabilities	0	0
Other Coverage	0	0
Monthly Medical and MH Expenditures - All Funds	\$14,418	\$13,465
General Fund-Federal	\$9,971	\$9,303
General Fund-State and Other Sources	\$4,447	\$4,162

DATA SOURCES: This report is based on the analysis of Automated Client Eligibility System (ACES) employer name data linked to ProviderOne eligibility data. ACES employer name information does not permit the identification of separately owned franchises operating under the same business name. The employer name information used in this report is self-reported; it is not a required element of the application for public assistance and is not independently verified by DSHS.

876. FRITO-LAY

Clients and non-clients with dependents with Washington Apple Health coverage, by type of coverage

Associated Washington Apple Health (Medicaid) clients and estimated medical and mental health expenditures PREPARED BY: DSHS Research and Data Analysis Division, October 2021

Employed Medicaid clients and their Medicaid-covered dependents

	January 2021	April 2021
Number of Employed Clients	11	15
Number Employed 0-91 Days with Firm	0	1
Number Employed 92-365 Days with Firm	7	5
Number Employed 366+ Days with Firm	4	9
Associated Medicaid Clients	29	36
Family Medical/Pregnant Women	3	4
Children's Medical and SCHIP	17	20
New Adult	8	11
Persons with Disabilities	1	1
Other Coverage	0	0
Monthly Medical and MH Expenditures - All Funds	\$8,323	\$10,495
General Fund-Federal	\$5,693	\$7,353
General Fund-State and Other Sources	\$2,630	\$3,142

Non-client individuals with dependents with Medicaid coverage

	January 2021	April 2021
Number of Employed Non-Clients	9	8
Number Employed 0-91 Days with Firm	1	0
Number Employed 92-365 Days with Firm	0	1
Number Employed 366+ Days with Firm	8	7
Associated Medicaid Clients	21	19
Family Medical/Pregnant Women	0	0
Children's Medical and SCHIP	21	19
New Adult	0	0
Persons with Disabilities	0	0
Other Coverage	0	0
Monthly Medical and MH Expenditures - All Funds	\$3,868	\$3,499
General Fund-Federal	\$2,126	\$1,941
General Fund-State and Other Sources	\$1,742	\$1,557

TOTAL

	January 2021	April 2021
Number of Employed Clients/Non-Clients	20	23
Number Employed 0-91 Days with Firm	1	1
Number Employed 92-365 Days with Firm	7	6
Number Employed 366+ Days with Firm	12	16
Associated Medicaid Clients	50	55
Family Medical/Pregnant Women	3	4
Children's Medical and SCHIP	38	39
New Adult	8	11
Persons with Disabilities	1	1
Other Coverage	0	0
Monthly Medical and MH Expenditures - All Funds	\$12,192	\$13,994
General Fund-Federal	\$7,819	\$9,294
General Fund-State and Other Sources	\$4,372	\$4,699

DATA SOURCES: This report is based on the analysis of Automated Client Eligibility System (ACES) employer name data linked to ProviderOne eligibility data. ACES employer name information does not permit the identification of separately owned franchises operating under the same business name. The employer name information used in this report is self-reported; it is not a required element of the application for public assistance and is not independently verified by DSHS.

876. YORK BUILDING SERVICES

Clients and non-clients with dependents with Washington Apple Health coverage, by type of coverage

Associated Washington Apple Health (Medicaid) clients and estimated medical and mental health expenditures PREPARED BY: DSHS Research and Data Analysis Division, October 2021

Employed Medicaid clients and their Medicaid-covered dependents

	January 2021	April 2021
Number of Employed Clients	12	13
Number Employed 0-91 Days with Firm	1	1
Number Employed 92-365 Days with Firm	3	3
Number Employed 366+ Days with Firm	8	9
Associated Medicaid Clients	33	30
Family Medical/Pregnant Women	3	4
Children's Medical and SCHIP	21	19
New Adult	8	6
Persons with Disabilities	1	1
Other Coverage	0	0
Monthly Medical and MH Expenditures - All Funds	\$8,511	\$7,765
General Fund-Federal	\$5,787	\$5,031
General Fund-State and Other Sources	\$2,724	\$2,734

Non-client individuals with dependents with Medicaid coverage

	January 2021	April 2021
Number of Employed Non-Clients	9	9
Number Employed 0-91 Days with Firm	0	0
Number Employed 92-365 Days with Firm	0	0
Number Employed 366+ Days with Firm	9	9
Associated Medicaid Clients	17	17
Family Medical/Pregnant Women	0	0
Children's Medical and SCHIP	17	17
New Adult	0	0
Persons with Disabilities	0	0
Other Coverage	0	0
Monthly Medical and MH Expenditures - All Funds	\$3,042	\$3,042
General Fund-Federal	\$1,547	\$1,547
General Fund-State and Other Sources	\$1,496	\$1,496

TOTAL

	January 2021	April 2021
Number of Employed Clients/Non-Clients	21	22
Number Employed 0-91 Days with Firm	1	1
Number Employed 92-365 Days with Firm	3	3
Number Employed 366+ Days with Firm	17	18
Associated Medicaid Clients	50	47
Family Medical/Pregnant Women	3	4
Children's Medical and SCHIP	38	36
New Adult	8	6
Persons with Disabilities	1	1
Other Coverage	0	0
Monthly Medical and MH Expenditures - All Funds	\$11,554	\$10,808
General Fund-Federal	\$7,334	\$6,578
General Fund-State and Other Sources	\$4,220	\$4,230

DATA SOURCES: This report is based on the analysis of Automated Client Eligibility System (ACES) employer name data linked to ProviderOne eligibility data. ACES employer name information does not permit the identification of separately owned franchises operating under the same business name. The employer name information used in this report is self-reported; it is not a required element of the application for public assistance and is not independently verified by DSHS.

879. ABOVE THE DIRT

Clients and non-clients with dependents with Washington Apple Health coverage, by type of coverage

Associated Washington Apple Health (Medicaid) clients and estimated medical and mental health expenditures PREPARED BY: DSHS Research and Data Analysis Division, October 2021

Employed Medicaid clients and their Medicaid-covered dependents

	January 2021	April 2021
Number of Employed Clients	6	9
Number Employed 0-91 Days with Firm	1	4
Number Employed 92-365 Days with Firm	4	3
Number Employed 366+ Days with Firm	1	2
Associated Medicaid Clients	28	41
Family Medical/Pregnant Women	2	2
Children's Medical and SCHIP	21	31
New Adult	5	8
Persons with Disabilities	0	0
Other Coverage	0	0
Monthly Medical and MH Expenditures - All Funds	\$6,717	\$9,762
General Fund-Federal	\$4,316	\$6,412
General Fund-State and Other Sources	\$2,402	\$3,350

Non-client individuals with dependents with Medicaid coverage

	January 2021	April 2021
Number of Employed Non-Clients	13	14
Number Employed 0-91 Days with Firm	1	1
Number Employed 92-365 Days with Firm	7	1
Number Employed 366+ Days with Firm	5	12
Associated Medicaid Clients	38	41
Family Medical/Pregnant Women	0	0
Children's Medical and SCHIP	37	40
New Adult	1	1
Persons with Disabilities	0	0
Other Coverage	0	0
Monthly Medical and MH Expenditures - All Funds	\$7,190	\$7,745
General Fund-Federal	\$3,758	\$4,035
General Fund-State and Other Sources	\$3,432	\$3,709

TOTAL

	January 2021	April 2021
Number of Employed Clients/Non-Clients	19	23
Number Employed 0-91 Days with Firm	2	5
Number Employed 92-365 Days with Firm	11	4
Number Employed 366+ Days with Firm	6	14
Associated Medicaid Clients	66	82
Family Medical/Pregnant Women	2	2
Children's Medical and SCHIP	58	71
New Adult	6	9
Persons with Disabilities	0	0
Other Coverage	0	0
Monthly Medical and MH Expenditures - All Funds	\$13,907	\$17,506
General Fund-Federal	\$8,074	\$10,447
General Fund-State and Other Sources	\$5,834	\$7,059

DATA SOURCES: This report is based on the analysis of Automated Client Eligibility System (ACES) employer name data linked to ProviderOne eligibility data. ACES employer name information does not permit the identification of separately owned franchises operating under the same business name. The employer name information used in this report is self-reported; it is not a required element of the application for public assistance and is not independently verified by DSHS.

879. CASCADE VIEW FRUIT

Clients and non-clients with dependents with Washington Apple Health coverage, by type of coverage

Associated Washington Apple Health (Medicaid) clients and estimated medical and mental health expenditures PREPARED BY: DSHS Research and Data Analysis Division, October 2021

Employed Medicaid clients and their Medicaid-covered dependents

	January 2021	April 2021
Number of Employed Clients	3	3
Number Employed 0-91 Days with Firm	0	0
Number Employed 92-365 Days with Firm	0	0
Number Employed 366+ Days with Firm	3	3
Associated Medicaid Clients	11	11
Family Medical/Pregnant Women	1	1
Children's Medical and SCHIP	6	6
New Adult	4	4
Persons with Disabilities	0	0
Other Coverage	0	0
Monthly Medical and MH Expenditures - All Funds	\$3,125	\$3,125
General Fund-Federal	\$2,328	\$2,328
General Fund-State and Other Sources	\$797	\$797

Non-client individuals with dependents with Medicaid coverage

	January 2021	April 2021
Number of Employed Non-Clients	19	17
Number Employed 0-91 Days with Firm	0	0
Number Employed 92-365 Days with Firm	1	0
Number Employed 366+ Days with Firm	18	17
Associated Medicaid Clients	40	38
Family Medical/Pregnant Women	1	0
Children's Medical and SCHIP	38	36
New Adult	1	2
Persons with Disabilities	0	0
Other Coverage	0	0
Monthly Medical and MH Expenditures - All Funds	\$7,706	\$7,314
General Fund-Federal	\$3,904	\$3,900
General Fund-State and Other Sources	\$3,802	\$3,414

TOTAL

	January 2021	April 2021
Number of Employed Clients/Non-Clients	22	20
Number Employed 0-91 Days with Firm	0	0
Number Employed 92-365 Days with Firm	1	0
Number Employed 366+ Days with Firm	21	20
Associated Medicaid Clients	51	49
Family Medical/Pregnant Women	2	1
Children's Medical and SCHIP	44	42
New Adult	5	6
Persons with Disabilities	0	0
Other Coverage	0	0
Monthly Medical and MH Expenditures - All Funds	\$10,831	\$10,439
General Fund-Federal	\$6,232	\$6,228
General Fund-State and Other Sources	\$4,598	\$4,211

DATA SOURCES: This report is based on the analysis of Automated Client Eligibility System (ACES) employer name data linked to ProviderOne eligibility data. ACES employer name information does not permit the identification of separately owned franchises operating under the same business name. The employer name information used in this report is self-reported; it is not a required element of the application for public assistance and is not independently verified by DSHS.

879. RALPHS GREENHOUSE

Clients and non-clients with dependents with Washington Apple Health coverage, by type of coverage

Associated Washington Apple Health (Medicaid) clients and estimated medical and mental health expenditures PREPARED BY: DSHS Research and Data Analysis Division, October 2021

Employed Medicaid clients and their Medicaid-covered dependents

	January 2021	April 2021
Number of Employed Clients	4	4
Number Employed 0-91 Days with Firm	0	0
Number Employed 92-365 Days with Firm	1	0
Number Employed 366+ Days with Firm	3	4
Associated Medicaid Clients	11	13
Family Medical/Pregnant Women	1	2
Children's Medical and SCHIP	6	7
New Adult	4	4
Persons with Disabilities	0	0
Other Coverage	0	0
Monthly Medical and MH Expenditures - All Funds	\$3,125	\$3,731
General Fund-Federal	\$2,328	\$2,631
General Fund-State and Other Sources	\$797	\$1,100

Non-client individuals with dependents with Medicaid coverage

	January 2021	April 2021
Number of Employed Non-Clients	17	17
Number Employed 0-91 Days with Firm	0	0
Number Employed 92-365 Days with Firm	1	3
Number Employed 366+ Days with Firm	16	14
Associated Medicaid Clients	43	42
Family Medical/Pregnant Women	0	0
Children's Medical and SCHIP	43	41
New Adult	0	1
Persons with Disabilities	0	0
Other Coverage	0	0
Monthly Medical and MH Expenditures - All Funds	\$7,846	\$7,832
General Fund-Federal	\$3,976	\$4,077
General Fund-State and Other Sources	\$3,870	\$3,755

TOTAL

	January 2021	April 2021
Number of Employed Clients/Non-Clients	21	21
Number Employed 0-91 Days with Firm	0	0
Number Employed 92-365 Days with Firm	2	3
Number Employed 366+ Days with Firm	19	18
Associated Medicaid Clients	54	55
Family Medical/Pregnant Women	1	2
Children's Medical and SCHIP	49	48
New Adult	4	5
Persons with Disabilities	0	0
Other Coverage	0	0
Monthly Medical and MH Expenditures - All Funds	\$10,971	\$11,563
General Fund-Federal	\$6,304	\$6,708
General Fund-State and Other Sources	\$4,667	\$4,855

DATA SOURCES: This report is based on the analysis of Automated Client Eligibility System (ACES) employer name data linked to ProviderOne eligibility data. ACES employer name information does not permit the identification of separately owned franchises operating under the same business name. The employer name information used in this report is self-reported; it is not a required element of the application for public assistance and is not independently verified by DSHS.

882. TACOMA RESCUE MISSION

Clients and non-clients with dependents with Washington Apple Health coverage, by type of coverage

Associated Washington Apple Health (Medicaid) clients and estimated medical and mental health expenditures PREPARED BY: DSHS Research and Data Analysis Division, October 2021

Employed Medicaid clients and their Medicaid-covered dependents

	January 2021	April 2021
Number of Employed Clients	16	19
Number Employed 0-91 Days with Firm	3	3
Number Employed 92-365 Days with Firm	2	3
Number Employed 366+ Days with Firm	11	13
Associated Medicaid Clients	38	47
Family Medical/Pregnant Women	12	11
Children's Medical and SCHIP	21	27
New Adult	5	9
Persons with Disabilities	0	0
Other Coverage	0	0
Monthly Medical and MH Expenditures - All Funds	\$10,928	\$13,209
General Fund-Federal	\$6,421	\$8,355
General Fund-State and Other Sources	\$4,507	\$4,854

Non-client individuals with dependents with Medicaid coverage

	January 2021	April 2021
Number of Employed Non-Clients	3	3
Number Employed 0-91 Days with Firm	0	0
Number Employed 92-365 Days with Firm	0	0
Number Employed 366+ Days with Firm	3	3
Associated Medicaid Clients	3	3
Family Medical/Pregnant Women	0	0
Children's Medical and SCHIP	2	2
New Adult	1	1
Persons with Disabilities	0	0
Other Coverage	0	0
Monthly Medical and MH Expenditures - All Funds	\$767	\$767
General Fund-Federal	\$602	\$602
General Fund-State and Other Sources	\$164	\$164

TOTAL

	January 2021	April 2021
Number of Employed Clients/Non-Clients	19	22
Number Employed 0-91 Days with Firm	3	3
Number Employed 92-365 Days with Firm	2	3
Number Employed 366+ Days with Firm	14	16
Associated Medicaid Clients	41	50
Family Medical/Pregnant Women	12	11
Children's Medical and SCHIP	23	29
New Adult	6	10
Persons with Disabilities	0	0
Other Coverage	0	0
Monthly Medical and MH Expenditures - All Funds	\$11,695	\$13,976
General Fund-Federal	\$7,023	\$8,957
General Fund-State and Other Sources	\$4,671	\$5,019

DATA SOURCES: This report is based on the analysis of Automated Client Eligibility System (ACES) employer name data linked to ProviderOne eligibility data. ACES employer name information does not permit the identification of separately owned franchises operating under the same business name. The employer name information used in this report is self-reported; it is not a required element of the application for public assistance and is not independently verified by DSHS.

882. VEOLIA TRANSPORTATION

Clients and non-clients with dependents with Washington Apple Health coverage, by type of coverage

Associated Washington Apple Health (Medicaid) clients and estimated medical and mental health expenditures PREPARED BY: DSHS Research and Data Analysis Division, October 2021

Employed Medicaid clients and their Medicaid-covered dependents

	January 2021	April 2021
Number of Employed Clients	8	9
Number Employed 0-91 Days with Firm	0	0
Number Employed 92-365 Days with Firm	0	0
Number Employed 366+ Days with Firm	8	9
Associated Medicaid Clients	22	24
Family Medical/Pregnant Women	0	0
Children's Medical and SCHIP	10	10
New Adult	12	14
Persons with Disabilities	0	0
Other Coverage	0	0
Monthly Medical and MH Expenditures - All Funds	\$6,633	\$7,431
General Fund-Federal	\$5,614	\$6,395
General Fund-State and Other Sources	\$1,020	\$1,036

Non-client individuals with dependents with Medicaid coverage

	January 2021	April 2021
Number of Employed Non-Clients	13	11
Number Employed 0-91 Days with Firm	0	0
Number Employed 92-365 Days with Firm	0	0
Number Employed 366+ Days with Firm	13	11
Associated Medicaid Clients	31	27
Family Medical/Pregnant Women	1	0
Children's Medical and SCHIP	28	25
New Adult	2	2
Persons with Disabilities	0	0
Other Coverage	0	0
Monthly Medical and MH Expenditures - All Funds	\$6,379	\$5,403
General Fund-Federal	\$3,792	\$3,304
General Fund-State and Other Sources	\$2,587	\$2,099

TOTAL

	January 2021	April 2021
Number of Employed Clients/Non-Clients	21	20
Number Employed 0-91 Days with Firm	0	0
Number Employed 92-365 Days with Firm	0	0
Number Employed 366+ Days with Firm	21	20
Associated Medicaid Clients	53	51
Family Medical/Pregnant Women	1	0
Children's Medical and SCHIP	38	35
New Adult	14	16
Persons with Disabilities	0	0
Other Coverage	0	0
Monthly Medical and MH Expenditures - All Funds	\$13,012	\$12,834
General Fund-Federal	\$9,405	\$9,699
General Fund-State and Other Sources	\$3,607	\$3,135

DATA SOURCES: This report is based on the analysis of Automated Client Eligibility System (ACES) employer name data linked to ProviderOne eligibility data. ACES employer name information does not permit the identification of separately owned franchises operating under the same business name. The employer name information used in this report is self-reported; it is not a required element of the application for public assistance and is not independently verified by DSHS.

882. XPO LOGISTICS

Clients and non-clients with dependents with Washington Apple Health coverage, by type of coverage

Associated Washington Apple Health (Medicaid) clients and estimated medical and mental health expenditures PREPARED BY: DSHS Research and Data Analysis Division, October 2021

Employed Medicaid clients and their Medicaid-covered dependents

	January 2021	April 2021
Number of Employed Clients	8	13
Number Employed 0-91 Days with Firm	2	0
Number Employed 92-365 Days with Firm	2	8
Number Employed 366+ Days with Firm	4	5
Associated Medicaid Clients	20	30
Family Medical/Pregnant Women	2	4
Children's Medical and SCHIP	10	15
New Adult	8	11
Persons with Disabilities	0	0
Other Coverage	0	0
Monthly Medical and MH Expenditures - All Funds	\$5,880	\$9,028
General Fund-Federal	\$4,471	\$6,619
General Fund-State and Other Sources	\$1,409	\$2,408

Non-client individuals with dependents with Medicaid coverage

	January 2021	April 2021
Number of Employed Non-Clients	10	10
Number Employed 0-91 Days with Firm	0	1
Number Employed 92-365 Days with Firm	0	0
Number Employed 366+ Days with Firm	10	9
Associated Medicaid Clients	30	32
Family Medical/Pregnant Women	0	0
Children's Medical and SCHIP	29	31
New Adult	1	1
Persons with Disabilities	0	0
Other Coverage	0	0
Monthly Medical and MH Expenditures - All Funds	\$5,759	\$6,128
General Fund-Federal	\$3,071	\$3,255
General Fund-State and Other Sources	\$2,688	\$2,873

TOTAL

	January 2021	April 2021
Number of Employed Clients/Non-Clients	18	23
Number Employed 0-91 Days with Firm	2	1
Number Employed 92-365 Days with Firm	2	8
Number Employed 366+ Days with Firm	14	14
Associated Medicaid Clients	50	62
Family Medical/Pregnant Women	2	4
Children's Medical and SCHIP	39	46
New Adult	9	12
Persons with Disabilities	0	0
Other Coverage	0	0
Monthly Medical and MH Expenditures - All Funds	\$11,639	\$15,156
General Fund-Federal	\$7,542	\$9,875
General Fund-State and Other Sources	\$4,097	\$5,281

DATA SOURCES: This report is based on the analysis of Automated Client Eligibility System (ACES) employer name data linked to ProviderOne eligibility data. ACES employer name information does not permit the identification of separately owned franchises operating under the same business name. The employer name information used in this report is self-reported; it is not a required element of the application for public assistance and is not independently verified by DSHS.

885. CAREER PATH SERVICES

Clients and non-clients with dependents with Washington Apple Health coverage, by type of coverage

Associated Washington Apple Health (Medicaid) clients and estimated medical and mental health expenditures PREPARED BY: DSHS Research and Data Analysis Division, October 2021

Employed Medicaid clients and their Medicaid-covered dependents

	January 2021	April 2021
Number of Employed Clients	11	18
Number Employed 0-91 Days with Firm	2	6
Number Employed 92-365 Days with Firm	4	4
Number Employed 366+ Days with Firm	5	8
Associated Medicaid Clients	24	45
Family Medical/Pregnant Women	5	10
Children's Medical and SCHIP	13	26
New Adult	5	7
Persons with Disabilities	1	2
Other Coverage	0	0
Monthly Medical and MH Expenditures - All Funds	\$6,677	\$12,710
General Fund-Federal	\$4,323	\$7,722
General Fund-State and Other Sources	\$2,354	\$4,988

Non-client individuals with dependents with Medicaid coverage

	January 2021	April 2021
Number of Employed Non-Clients	6	5
Number Employed 0-91 Days with Firm	0	0
Number Employed 92-365 Days with Firm	0	0
Number Employed 366+ Days with Firm	6	5
Associated Medicaid Clients	12	11
Family Medical/Pregnant Women	0	0
Children's Medical and SCHIP	11	10
New Adult	1	1
Persons with Disabilities	0	0
Other Coverage	0	0
Monthly Medical and MH Expenditures - All Funds	\$2,430	\$2,241
General Fund-Federal	\$1,434	\$1,394
General Fund-State and Other Sources	\$996	\$847

TOTAL

	January 2021	April 2021
Number of Employed Clients/Non-Clients	17	23
Number Employed 0-91 Days with Firm	2	6
Number Employed 92-365 Days with Firm	4	4
Number Employed 366+ Days with Firm	11	13
Associated Medicaid Clients	36	56
Family Medical/Pregnant Women	5	10
Children's Medical and SCHIP	24	36
New Adult	6	8
Persons with Disabilities	1	2
Other Coverage	0	0
Monthly Medical and MH Expenditures - All Funds	\$9,107	\$14,952
General Fund-Federal	\$5,757	\$9,117
General Fund-State and Other Sources	\$3,350	\$5,835

DATA SOURCES: This report is based on the analysis of Automated Client Eligibility System (ACES) employer name data linked to ProviderOne eligibility data. ACES employer name information does not permit the identification of separately owned franchises operating under the same business name. The employer name information used in this report is self-reported; it is not a required element of the application for public assistance and is not independently verified by DSHS.

885. COUNTRY MORNING FARMS

Clients and non-clients with dependents with Washington Apple Health coverage, by type of coverage

Associated Washington Apple Health (Medicaid) clients and estimated medical and mental health expenditures PREPARED BY: DSHS Research and Data Analysis Division, October 2021

Employed Medicaid clients and their Medicaid-covered dependents

	January 2021	April 2021
Number of Employed Clients	2	1
Number Employed 0-91 Days with Firm	1	0
Number Employed 92-365 Days with Firm	0	0
Number Employed 366+ Days with Firm	1	1
Associated Medicaid Clients	7	6
Family Medical/Pregnant Women	0	0
Children's Medical and SCHIP	4	4
New Adult	3	2
Persons with Disabilities	0	0
Other Coverage	0	0
Monthly Medical and MH Expenditures - All Funds	\$1,936	\$1,537
General Fund-Federal	\$1,542	\$1,151
General Fund-State and Other Sources	\$394	\$386

Non-client individuals with dependents with Medicaid coverage

	January 2021	April 2021
Number of Employed Non-Clients	18	19
Number Employed 0-91 Days with Firm	0	0
Number Employed 92-365 Days with Firm	2	2
Number Employed 366+ Days with Firm	16	17
Associated Medicaid Clients	43	46
Family Medical/Pregnant Women	0	1
Children's Medical and SCHIP	43	45
New Adult	0	0
Persons with Disabilities	0	0
Other Coverage	0	0
Monthly Medical and MH Expenditures - All Funds	\$7,887	\$8,678
General Fund-Federal	\$4,107	\$4,503
General Fund-State and Other Sources	\$3,780	\$4,175

TOTAL

	January 2021	April 2021
Number of Employed Clients/Non-Clients	20	20
Number Employed 0-91 Days with Firm	1	0
Number Employed 92-365 Days with Firm	2	2
Number Employed 366+ Days with Firm	17	18
Associated Medicaid Clients	50	52
Family Medical/Pregnant Women	0	1
Children's Medical and SCHIP	47	49
New Adult	3	2
Persons with Disabilities	0	0
Other Coverage	0	0
Monthly Medical and MH Expenditures - All Funds	\$9,823	\$10,215
General Fund-Federal	\$5,649	\$5,654
General Fund-State and Other Sources	\$4,174	\$4,561

DATA SOURCES: This report is based on the analysis of Automated Client Eligibility System (ACES) employer name data linked to ProviderOne eligibility data. ACES employer name information does not permit the identification of separately owned franchises operating under the same business name. The employer name information used in this report is self-reported; it is not a required element of the application for public assistance and is not independently verified by DSHS.

885. FIRST BAPTIST CHURCH

Clients and non-clients with dependents with Washington Apple Health coverage, by type of coverage

Associated Washington Apple Health (Medicaid) clients and estimated medical and mental health expenditures PREPARED BY: DSHS Research and Data Analysis Division, October 2021

Employed Medicaid clients and their Medicaid-covered dependents

	January 2021	April 2021
Number of Employed Clients	17	17
Number Employed 0-91 Days with Firm	0	0
Number Employed 92-365 Days with Firm	0	1
Number Employed 366+ Days with Firm	17	16
Associated Medicaid Clients	63	62
Family Medical/Pregnant Women	0	0
Children's Medical and SCHIP	30	30
New Adult	31	31
Persons with Disabilities	2	1
Other Coverage	0	0
Monthly Medical and MH Expenditures - All Funds	\$19,362	\$18,634
General Fund-Federal	\$15,615	\$15,251
General Fund-State and Other Sources	\$3,748	\$3,384

Non-client individuals with dependents with Medicaid coverage

	January 2021	April 2021
Number of Employed Non-Clients	3	3
Number Employed 0-91 Days with Firm	0	0
Number Employed 92-365 Days with Firm	0	0
Number Employed 366+ Days with Firm	3	3
Associated Medicaid Clients	0	0
Family Medical/Pregnant Women	0	0
Children's Medical and SCHIP	0	0
New Adult	0	0
Persons with Disabilities	0	0
Other Coverage	0	0
Monthly Medical and MH Expenditures - All Funds	\$0	\$0
General Fund-Federal	\$0	\$0
General Fund-State and Other Sources	\$0	\$0

TOTAL

	January 2021	April 2021
Number of Employed Clients/Non-Clients	20	20
Number Employed 0-91 Days with Firm	0	0
Number Employed 92-365 Days with Firm	0	1
Number Employed 366+ Days with Firm	20	19
Associated Medicaid Clients	63	62
Family Medical/Pregnant Women	0	0
Children's Medical and SCHIP	30	30
New Adult	31	31
Persons with Disabilities	2	1
Other Coverage	0	0
Monthly Medical and MH Expenditures - All Funds	\$19,362	\$18,634
General Fund-Federal	\$15,615	\$15,251
General Fund-State and Other Sources	\$3,748	\$3,384

DATA SOURCES: This report is based on the analysis of Automated Client Eligibility System (ACES) employer name data linked to ProviderOne eligibility data. ACES employer name information does not permit the identification of separately owned franchises operating under the same business name. The employer name information used in this report is self-reported; it is not a required element of the application for public assistance and is not independently verified by DSHS.

885. GENIE MANUFACTURING

Clients and non-clients with dependents with Washington Apple Health coverage, by type of coverage

Associated Washington Apple Health (Medicaid) clients and estimated medical and mental health expenditures PREPARED BY: DSHS Research and Data Analysis Division, October 2021

Employed Medicaid clients and their Medicaid-covered dependents

	January 2021	April 2021
Number of Employed Clients	6	7
Number Employed 0-91 Days with Firm	0	0
Number Employed 92-365 Days with Firm	0	1
Number Employed 366+ Days with Firm	6	6
Associated Medicaid Clients	33	40
Family Medical/Pregnant Women	4	6
Children's Medical and SCHIP	21	26
New Adult	8	8
Persons with Disabilities	0	0
Other Coverage	0	0
Monthly Medical and MH Expenditures - All Funds	\$8,756	\$10,522
General Fund-Federal	\$5,909	\$6,792
General Fund-State and Other Sources	\$2,847	\$3,730

Non-client individuals with dependents with Medicaid coverage

	January 2021	April 2021
Number of Employed Non-Clients	14	13
Number Employed 0-91 Days with Firm	0	0
Number Employed 92-365 Days with Firm	1	0
Number Employed 366+ Days with Firm	13	13
Associated Medicaid Clients	33	30
Family Medical/Pregnant Women	0	0
Children's Medical and SCHIP	33	29
New Adult	0	1
Persons with Disabilities	0	0
Other Coverage	0	0
Monthly Medical and MH Expenditures - All Funds	\$6,084	\$5,740
General Fund-Federal	\$3,262	\$3,336
General Fund-State and Other Sources	\$2,823	\$2,404

TOTAL

	January 2021	April 2021
Number of Employed Clients/Non-Clients	20	20
Number Employed 0-91 Days with Firm	0	0
Number Employed 92-365 Days with Firm	1	1
Number Employed 366+ Days with Firm	19	19
Associated Medicaid Clients	66	70
Family Medical/Pregnant Women	4	6
Children's Medical and SCHIP	54	55
New Adult	8	9
Persons with Disabilities	0	0
Other Coverage	0	0
Monthly Medical and MH Expenditures - All Funds	\$14,840	\$16,262
General Fund-Federal	\$9,171	\$10,128
General Fund-State and Other Sources	\$5,669	\$6,134

DATA SOURCES: This report is based on the analysis of Automated Client Eligibility System (ACES) employer name data linked to ProviderOne eligibility data. ACES employer name information does not permit the identification of separately owned franchises operating under the same business name. The employer name information used in this report is self-reported; it is not a required element of the application for public assistance and is not independently verified by DSHS.

889. ALTA FOREST PRODUCTS

Clients and non-clients with dependents with Washington Apple Health coverage, by type of coverage

Associated Washington Apple Health (Medicaid) clients and estimated medical and mental health expenditures PREPARED BY: DSHS Research and Data Analysis Division, October 2021

Employed Medicaid clients and their Medicaid-covered dependents

	January 2021	April 2021
Number of Employed Clients	9	11
Number Employed 0-91 Days with Firm	0	1
Number Employed 92-365 Days with Firm	2	3
Number Employed 366+ Days with Firm	7	7
Associated Medicaid Clients	30	37
Family Medical/Pregnant Women	1	1
Children's Medical and SCHIP	17	21
New Adult	12	15
Persons with Disabilities	0	0
Other Coverage	0	0
Monthly Medical and MH Expenditures - All Funds	\$8,348	\$10,284
General Fund-Federal	\$6,471	\$8,013
General Fund-State and Other Sources	\$1,877	\$2,271

Non-client individuals with dependents with Medicaid coverage

	January 2021	April 2021
Number of Employed Non-Clients	8	11
Number Employed 0-91 Days with Firm	0	0
Number Employed 92-365 Days with Firm	0	1
Number Employed 366+ Days with Firm	8	10
Associated Medicaid Clients	26	31
Family Medical/Pregnant Women	1	1
Children's Medical and SCHIP	24	29
New Adult	1	1
Persons with Disabilities	0	0
Other Coverage	0	0
Monthly Medical and MH Expenditures - All Funds	\$5,248	\$6,172
General Fund-Federal	\$2,925	\$3,387
General Fund-State and Other Sources	\$2,323	\$2,785

TOTAL

	January 2021	April 2021
Number of Employed Clients/Non-Clients	17	22
Number Employed 0-91 Days with Firm	0	1
Number Employed 92-365 Days with Firm	2	4
Number Employed 366+ Days with Firm	15	17
Associated Medicaid Clients	56	68
Family Medical/Pregnant Women	2	2
Children's Medical and SCHIP	41	50
New Adult	13	16
Persons with Disabilities	0	0
Other Coverage	0	0
Monthly Medical and MH Expenditures - All Funds	\$13,596	\$16,456
General Fund-Federal	\$9,396	\$11,400
General Fund-State and Other Sources	\$4,200	\$5,056

DATA SOURCES: This report is based on the analysis of Automated Client Eligibility System (ACES) employer name data linked to ProviderOne eligibility data. ACES employer name information does not permit the identification of separately owned franchises operating under the same business name. The employer name information used in this report is self-reported; it is not a required element of the application for public assistance and is not independently verified by DSHS.

889. AMERICAN AIRLINES

Clients and non-clients with dependents with Washington Apple Health coverage, by type of coverage

Associated Washington Apple Health (Medicaid) clients and estimated medical and mental health expenditures PREPARED BY: DSHS Research and Data Analysis Division, October 2021

Employed Medicaid clients and their Medicaid-covered dependents

	January 2021	April 2021
Number of Employed Clients	14	16
Number Employed 0-91 Days with Firm	0	1
Number Employed 92-365 Days with Firm	1	0
Number Employed 366+ Days with Firm	13	15
Associated Medicaid Clients	46	49
Family Medical/Pregnant Women	7	7
Children's Medical and SCHIP	26	27
New Adult	13	15
Persons with Disabilities	0	0
Other Coverage	0	0
Monthly Medical and MH Expenditures - All Funds	\$12,937	\$13,919
General Fund-Federal	\$8,957	\$9,831
General Fund-State and Other Sources	\$3,980	\$4,088

Non-client individuals with dependents with Medicaid coverage

	January 2021	April 2021
Number of Employed Non-Clients	4	5
Number Employed 0-91 Days with Firm	0	0
Number Employed 92-365 Days with Firm	1	0
Number Employed 366+ Days with Firm	3	5
Associated Medicaid Clients	6	7
Family Medical/Pregnant Women	0	0
Children's Medical and SCHIP	5	6
New Adult	1	1
Persons with Disabilities	0	0
Other Coverage	0	0
Monthly Medical and MH Expenditures - All Funds	\$1,323	\$1,508
General Fund-Federal	\$853	\$945
General Fund-State and Other Sources	\$470	\$562

TOTAL

	January 2021	April 2021
Number of Employed Clients/Non-Clients	18	21
Number Employed 0-91 Days with Firm	0	1
Number Employed 92-365 Days with Firm	2	0
Number Employed 366+ Days with Firm	16	20
Associated Medicaid Clients	52	56
Family Medical/Pregnant Women	7	7
Children's Medical and SCHIP	31	33
New Adult	14	16
Persons with Disabilities	0	0
Other Coverage	0	0
Monthly Medical and MH Expenditures - All Funds	\$14,260	\$15,427
General Fund-Federal	\$9,809	\$10,776
General Fund-State and Other Sources	\$4,450	\$4,651

DATA SOURCES: This report is based on the analysis of Automated Client Eligibility System (ACES) employer name data linked to ProviderOne eligibility data. ACES employer name information does not permit the identification of separately owned franchises operating under the same business name. The employer name information used in this report is self-reported; it is not a required element of the application for public assistance and is not independently verified by DSHS.

889. AMERICAN HEALTH CARE

Clients and non-clients with dependents with Washington Apple Health coverage, by type of coverage

Associated Washington Apple Health (Medicaid) clients and estimated medical and mental health expenditures PREPARED BY: DSHS Research and Data Analysis Division, October 2021

Employed Medicaid clients and their Medicaid-covered dependents

	January 2021	April 2021
Number of Employed Clients	16	14
Number Employed 0-91 Days with Firm	0	1
Number Employed 92-365 Days with Firm	5	6
Number Employed 366+ Days with Firm	11	7
Associated Medicaid Clients	51	67
Family Medical/Pregnant Women	10	9
Children's Medical and SCHIP	35	50
New Adult	6	8
Persons with Disabilities	0	0
Other Coverage	0	0
Monthly Medical and MH Expenditures - All Funds	\$13,072	\$16,221
General Fund-Federal	\$7,684	\$9,642
General Fund-State and Other Sources	\$5,388	\$6,579

Non-client individuals with dependents with Medicaid coverage

	January 2021	April 2021
Number of Employed Non-Clients	4	5
Number Employed 0-91 Days with Firm	1	0
Number Employed 92-365 Days with Firm	0	1
Number Employed 366+ Days with Firm	3	4
Associated Medicaid Clients	7	10
Family Medical/Pregnant Women	0	1
Children's Medical and SCHIP	7	8
New Adult	0	1
Persons with Disabilities	0	0
Other Coverage	0	0
Monthly Medical and MH Expenditures - All Funds	\$1,294	\$2,298
General Fund-Federal	\$647	\$1,341
General Fund-State and Other Sources	\$647	\$958

TOTAL

	January 2021	April 2021
Number of Employed Clients/Non-Clients	20	19
Number Employed 0-91 Days with Firm	1	1
Number Employed 92-365 Days with Firm	5	7
Number Employed 366+ Days with Firm	14	11
Associated Medicaid Clients	58	77
Family Medical/Pregnant Women	10	10
Children's Medical and SCHIP	42	58
New Adult	6	9
Persons with Disabilities	0	0
Other Coverage	0	0
Monthly Medical and MH Expenditures - All Funds	\$14,366	\$18,519
General Fund-Federal	\$8,331	\$10,982
General Fund-State and Other Sources	\$6,034	\$7,537

DATA SOURCES: This report is based on the analysis of Automated Client Eligibility System (ACES) employer name data linked to ProviderOne eligibility data. ACES employer name information does not permit the identification of separately owned franchises operating under the same business name. The employer name information used in this report is self-reported; it is not a required element of the application for public assistance and is not independently verified by DSHS.

889. SHARON CARE CENTER

Clients and non-clients with dependents with Washington Apple Health coverage, by type of coverage

Associated Washington Apple Health (Medicaid) clients and estimated medical and mental health expenditures PREPARED BY: DSHS Research and Data Analysis Division, October 2021

Employed Medicaid clients and their Medicaid-covered dependents

	January 2021	April 2021
Number of Employed Clients	12	14
Number Employed 0-91 Days with Firm	0	3
Number Employed 92-365 Days with Firm	3	2
Number Employed 366+ Days with Firm	9	9
Associated Medicaid Clients	36	45
Family Medical/Pregnant Women	2	4
Children's Medical and SCHIP	23	28
New Adult	11	12
Persons with Disabilities	0	1
Other Coverage	0	0
Monthly Medical and MH Expenditures - All Funds	\$9,479	\$12,373
General Fund-Federal	\$6,845	\$8,483
General Fund-State and Other Sources	\$2,634	\$3,889

Non-client individuals with dependents with Medicaid coverage

	January 2021	April 2021
Number of Employed Non-Clients	7	6
Number Employed 0-91 Days with Firm	0	0
Number Employed 92-365 Days with Firm	0	0
Number Employed 366+ Days with Firm	7	6
Associated Medicaid Clients	13	10
Family Medical/Pregnant Women	0	0
Children's Medical and SCHIP	13	10
New Adult	0	0
Persons with Disabilities	0	0
Other Coverage	0	0
Monthly Medical and MH Expenditures - All Funds	\$2,392	\$1,843
General Fund-Federal	\$1,360	\$1,004
General Fund-State and Other Sources	\$1,031	\$839

TOTAL

	January 2021	April 2021
Number of Employed Clients/Non-Clients	19	20
Number Employed 0-91 Days with Firm	0	3
Number Employed 92-365 Days with Firm	3	2
Number Employed 366+ Days with Firm	16	15
Associated Medicaid Clients	49	55
Family Medical/Pregnant Women	2	4
Children's Medical and SCHIP	36	38
New Adult	11	12
Persons with Disabilities	0	1
Other Coverage	0	0
Monthly Medical and MH Expenditures - All Funds	\$11,871	\$14,215
General Fund-Federal	\$8,206	\$9,487
General Fund-State and Other Sources	\$3,665	\$4,728

DATA SOURCES: This report is based on the analysis of Automated Client Eligibility System (ACES) employer name data linked to ProviderOne eligibility data. ACES employer name information does not permit the identification of separately owned franchises operating under the same business name. The employer name information used in this report is self-reported; it is not a required element of the application for public assistance and is not independently verified by DSHS.

893. COLUMBIA WELLNESS

Clients and non-clients with dependents with Washington Apple Health coverage, by type of coverage

Associated Washington Apple Health (Medicaid) clients and estimated medical and mental health expenditures PREPARED BY: DSHS Research and Data Analysis Division, October 2021

Employed Medicaid clients and their Medicaid-covered dependents

	January 2021	April 2021
Number of Employed Clients	7	8
Number Employed 0-91 Days with Firm	0	1
Number Employed 92-365 Days with Firm	1	1
Number Employed 366+ Days with Firm	6	6
Associated Medicaid Clients	27	29
Family Medical/Pregnant Women	2	1
Children's Medical and SCHIP	19	21
New Adult	6	7
Persons with Disabilities	0	0
Other Coverage	0	0
Monthly Medical and MH Expenditures - All Funds	\$6,746	\$7,094
General Fund-Federal	\$4,522	\$4,887
General Fund-State and Other Sources	\$2,225	\$2,207

Non-client individuals with dependents with Medicaid coverage

	January 2021	April 2021
Number of Employed Non-Clients	11	12
Number Employed 0-91 Days with Firm	0	0
Number Employed 92-365 Days with Firm	1	1
Number Employed 366+ Days with Firm	10	11
Associated Medicaid Clients	24	26
Family Medical/Pregnant Women	0	0
Children's Medical and SCHIP	24	26
New Adult	0	0
Persons with Disabilities	0	0
Other Coverage	0	0
Monthly Medical and MH Expenditures - All Funds	\$4,426	\$4,796
General Fund-Federal	\$2,350	\$2,535
General Fund-State and Other Sources	\$2,076	\$2,261

TOTAL

	January 2021	April 2021
Number of Employed Clients/Non-Clients	18	20
Number Employed 0-91 Days with Firm	0	1
Number Employed 92-365 Days with Firm	2	2
Number Employed 366+ Days with Firm	16	17
Associated Medicaid Clients	51	55
Family Medical/Pregnant Women	2	1
Children's Medical and SCHIP	43	47
New Adult	6	7
Persons with Disabilities	0	0
Other Coverage	0	0
Monthly Medical and MH Expenditures - All Funds	\$11,173	\$11,890
General Fund-Federal	\$6,872	\$7,422
General Fund-State and Other Sources	\$4,301	\$4,468

DATA SOURCES: This report is based on the analysis of Automated Client Eligibility System (ACES) employer name data linked to ProviderOne eligibility data. ACES employer name information does not permit the identification of separately owned franchises operating under the same business name. The employer name information used in this report is self-reported; it is not a required element of the application for public assistance and is not independently verified by DSHS.

893. FARWEST STEEL

Clients and non-clients with dependents with Washington Apple Health coverage, by type of coverage

Associated Washington Apple Health (Medicaid) clients and estimated medical and mental health expenditures PREPARED BY: DSHS Research and Data Analysis Division, October 2021

Employed Medicaid clients and their Medicaid-covered dependents

	January 2021	April 2021
Number of Employed Clients	9	9
Number Employed 0-91 Days with Firm	0	0
Number Employed 92-365 Days with Firm	1	0
Number Employed 366+ Days with Firm	8	9
Associated Medicaid Clients	40	40
Family Medical/Pregnant Women	2	2
Children's Medical and SCHIP	26	26
New Adult	12	12
Persons with Disabilities	0	0
Other Coverage	0	0
Monthly Medical and MH Expenditures - All Funds	\$10,433	\$10,433
General Fund-Federal	\$7,513	\$7,513
General Fund-State and Other Sources	\$2,919	\$2,919

Non-client individuals with dependents with Medicaid coverage

	January 2021	April 2021
Number of Employed Non-Clients	11	9
Number Employed 0-91 Days with Firm	0	0
Number Employed 92-365 Days with Firm	1	0
Number Employed 366+ Days with Firm	10	9
Associated Medicaid Clients	26	21
Family Medical/Pregnant Women	0	0
Children's Medical and SCHIP	25	20
New Adult	1	1
Persons with Disabilities	0	0
Other Coverage	0	0
Monthly Medical and MH Expenditures - All Funds	\$4,999	\$4,080
General Fund-Federal	\$2,993	\$2,451
General Fund-State and Other Sources	\$2,006	\$1,629

TOTAL

	January 2021	April 2021
Number of Employed Clients/Non-Clients	20	18
Number Employed 0-91 Days with Firm	0	0
Number Employed 92-365 Days with Firm	2	0
Number Employed 366+ Days with Firm	18	18
Associated Medicaid Clients	66	61
Family Medical/Pregnant Women	2	2
Children's Medical and SCHIP	51	46
New Adult	13	13
Persons with Disabilities	0	0
Other Coverage	0	0
Monthly Medical and MH Expenditures - All Funds	\$15,432	\$14,513
General Fund-Federal	\$10,506	\$9,964
General Fund-State and Other Sources	\$4,926	\$4,549

DATA SOURCES: This report is based on the analysis of Automated Client Eligibility System (ACES) employer name data linked to ProviderOne eligibility data. ACES employer name information does not permit the identification of separately owned franchises operating under the same business name. The employer name information used in this report is self-reported; it is not a required element of the application for public assistance and is not independently verified by DSHS.

893. MAGIC METALS

Clients and non-clients with dependents with Washington Apple Health coverage, by type of coverage

Associated Washington Apple Health (Medicaid) clients and estimated medical and mental health expenditures PREPARED BY: DSHS Research and Data Analysis Division, October 2021

Employed Medicaid clients and their Medicaid-covered dependents

	January 2021	April 2021
Number of Employed Clients	5	4
Number Employed 0-91 Days with Firm	0	0
Number Employed 92-365 Days with Firm	1	1
Number Employed 366+ Days with Firm	4	3
Associated Medicaid Clients	25	16
Family Medical/Pregnant Women	1	0
Children's Medical and SCHIP	16	9
New Adult	8	7
Persons with Disabilities	0	0
Other Coverage	0	0
Monthly Medical and MH Expenditures - All Funds	\$6,568	\$4,455
General Fund-Federal	\$4,815	\$3,567
General Fund-State and Other Sources	\$1,753	\$888

Non-client individuals with dependents with Medicaid coverage

	January 2021	April 2021
Number of Employed Non-Clients	13	16
Number Employed 0-91 Days with Firm	0	1
Number Employed 92-365 Days with Firm	0	0
Number Employed 366+ Days with Firm	13	15
Associated Medicaid Clients	29	37
Family Medical/Pregnant Women	0	0
Children's Medical and SCHIP	25	32
New Adult	3	4
Persons with Disabilities	0	0
Other Coverage	1	1
Monthly Medical and MH Expenditures - All Funds	\$6,108	\$7,802
General Fund-Federal	\$3,732	\$4,744
General Fund-State and Other Sources	\$2,376	\$3,059

TOTAL

	January 2021	April 2021
Number of Employed Clients/Non-Clients	18	20
Number Employed 0-91 Days with Firm	0	1
Number Employed 92-365 Days with Firm	1	1
Number Employed 366+ Days with Firm	17	18
Associated Medicaid Clients	54	53
Family Medical/Pregnant Women	1	0
Children's Medical and SCHIP	41	41
New Adult	11	11
Persons with Disabilities	0	0
Other Coverage	1	1
Monthly Medical and MH Expenditures - All Funds	\$12,676	\$12,257
General Fund-Federal	\$8,548	\$8,311
General Fund-State and Other Sources	\$4,129	\$3,946

DATA SOURCES: This report is based on the analysis of Automated Client Eligibility System (ACES) employer name data linked to ProviderOne eligibility data. ACES employer name information does not permit the identification of separately owned franchises operating under the same business name. The employer name information used in this report is self-reported; it is not a required element of the application for public assistance and is not independently verified by DSHS.

893. ROTSCHY INC

Clients and non-clients with dependents with Washington Apple Health coverage, by type of coverage

Associated Washington Apple Health (Medicaid) clients and estimated medical and mental health expenditures PREPARED BY: DSHS Research and Data Analysis Division, October 2021

Employed Medicaid clients and their Medicaid-covered dependents

	January 2021	April 2021
Number of Employed Clients	3	4
Number Employed 0-91 Days with Firm	0	0
Number Employed 92-365 Days with Firm	1	0
Number Employed 366+ Days with Firm	2	4
Associated Medicaid Clients	8	16
Family Medical/Pregnant Women	0	3
Children's Medical and SCHIP	4	10
New Adult	3	3
Persons with Disabilities	1	0
Other Coverage	0	0
Monthly Medical and MH Expenditures - All Funds	\$2,664	\$4,308
General Fund-Federal	\$1,906	\$2,728
General Fund-State and Other Sources	\$758	\$1,580

Non-client individuals with dependents with Medicaid coverage

	January 2021	April 2021
Number of Employed Non-Clients	16	15
Number Employed 0-91 Days with Firm	0	0
Number Employed 92-365 Days with Firm	1	1
Number Employed 366+ Days with Firm	15	14
Associated Medicaid Clients	79	73
Family Medical/Pregnant Women	0	0
Children's Medical and SCHIP	78	72
New Adult	1	1
Persons with Disabilities	0	0
Other Coverage	0	0
Monthly Medical and MH Expenditures - All Funds	\$14,752	\$13,661
General Fund-Federal	\$8,500	\$7,681
General Fund-State and Other Sources	\$6,251	\$5,981

TOTAL

	January 2021	April 2021
Number of Employed Clients/Non-Clients	19	19
Number Employed 0-91 Days with Firm	0	0
Number Employed 92-365 Days with Firm	2	1
Number Employed 366+ Days with Firm	17	18
Associated Medicaid Clients	87	89
Family Medical/Pregnant Women	0	3
Children's Medical and SCHIP	82	82
New Adult	4	4
Persons with Disabilities	1	0
Other Coverage	0	0
Monthly Medical and MH Expenditures - All Funds	\$17,416	\$17,969
General Fund-Federal	\$10,407	\$10,409
General Fund-State and Other Sources	\$7,009	\$7,560

DATA SOURCES: This report is based on the analysis of Automated Client Eligibility System (ACES) employer name data linked to ProviderOne eligibility data. ACES employer name information does not permit the identification of separately owned franchises operating under the same business name. The employer name information used in this report is self-reported; it is not a required element of the application for public assistance and is not independently verified by DSHS.

897. WAVE BROADBAND

Clients and non-clients with dependents with Washington Apple Health coverage, by type of coverage

Associated Washington Apple Health (Medicaid) clients and estimated medical and mental health expenditures PREPARED BY: DSHS Research and Data Analysis Division, October 2021

Employed Medicaid clients and their Medicaid-covered dependents

	January 2021	April 2021
Number of Employed Clients	13	13
Number Employed 0-91 Days with Firm	0	0
Number Employed 92-365 Days with Firm	6	4
Number Employed 366+ Days with Firm	7	9
Associated Medicaid Clients	44	42
Family Medical/Pregnant Women	7	7
Children's Medical and SCHIP	27	27
New Adult	10	8
Persons with Disabilities	0	0
Other Coverage	0	0
Monthly Medical and MH Expenditures - All Funds	\$11,925	\$11,128
General Fund-Federal	\$7,877	\$7,095
General Fund-State and Other Sources	\$4,049	\$4,033

Non-client individuals with dependents with Medicaid coverage

	January 2021	April 2021
Number of Employed Non-Clients	5	6
Number Employed 0-91 Days with Firm	0	0
Number Employed 92-365 Days with Firm	0	0
Number Employed 366+ Days with Firm	5	6
Associated Medicaid Clients	14	15
Family Medical/Pregnant Women	0	0
Children's Medical and SCHIP	14	14
New Adult	0	1
Persons with Disabilities	0	0
Other Coverage	0	0
Monthly Medical and MH Expenditures - All Funds	\$2,576	\$2,975
General Fund-Federal	\$1,453	\$1,844
General Fund-State and Other Sources	\$1,124	\$1,131

TOTAL

	January 2021	April 2021
Number of Employed Clients/Non-Clients	18	19
Number Employed 0-91 Days with Firm	0	0
Number Employed 92-365 Days with Firm	6	4
Number Employed 366+ Days with Firm	12	15
Associated Medicaid Clients	58	57
Family Medical/Pregnant Women	7	7
Children's Medical and SCHIP	41	41
New Adult	10	9
Persons with Disabilities	0	0
Other Coverage	0	0
Monthly Medical and MH Expenditures - All Funds	\$14,502	\$14,103
General Fund-Federal	\$9,330	\$8,939
General Fund-State and Other Sources	\$5,172	\$5,164

DATA SOURCES: This report is based on the analysis of Automated Client Eligibility System (ACES) employer name data linked to ProviderOne eligibility data. ACES employer name information does not permit the identification of separately owned franchises operating under the same business name. The employer name information used in this report is self-reported; it is not a required element of the application for public assistance and is not independently verified by DSHS.

898. BLUE CROSS BLUE SHIELD ASSOCIATION

Clients and non-clients with dependents with Washington Apple Health coverage, by type of coverage Associated Washington Apple Health (Medicaid) clients and estimated medical and mental health expenditures PREPARED BY: DSHS Research and Data Analysis Division, October 2021

Employed Medicaid clients and their Medicaid-covered dependents

	January 2021	April 2021
Number of Employed Clients	8	13
Number Employed 0-91 Days with Firm	0	1
Number Employed 92-365 Days with Firm	1	3
Number Employed 366+ Days with Firm	7	9
Associated Medicaid Clients	30	46
Family Medical/Pregnant Women	4	6
Children's Medical and SCHIP	21	32
New Adult	5	8
Persons with Disabilities	0	0
Other Coverage	0	0
Monthly Medical and MH Expenditures - All Funds	\$7,559	\$11,631
General Fund-Federal	\$4,737	\$7,347
General Fund-State and Other Sources	\$2,823	\$4,284

Non-client individuals with dependents with Medicaid coverage

	January 2021	April 2021
Number of Employed Non-Clients	9	6
Number Employed 0-91 Days with Firm	0	0
Number Employed 92-365 Days with Firm	1	0
Number Employed 366+ Days with Firm	8	6
Associated Medicaid Clients	19	11
Family Medical/Pregnant Women	0	0
Children's Medical and SCHIP	19	11
New Adult	0	0
Persons with Disabilities	0	0
Other Coverage	0	0
Monthly Medical and MH Expenditures - All Funds	\$3,510	\$2,031
General Fund-Federal	\$1,782	\$1,043
General Fund-State and Other Sources	\$1,727	\$988

TOTAL

	January 2021	April 2021
Number of Employed Clients/Non-Clients	17	19
Number Employed 0-91 Days with Firm	0	1
Number Employed 92-365 Days with Firm	2	3
Number Employed 366+ Days with Firm	15	15
Associated Medicaid Clients	49	57
Family Medical/Pregnant Women	4	6
Children's Medical and SCHIP	40	43
New Adult	5	8
Persons with Disabilities	0	0
Other Coverage	0	0
Monthly Medical and MH Expenditures - All Funds	\$11,069	\$13,662
General Fund-Federal	\$6,519	\$8,390
General Fund-State and Other Sources	\$4,550	\$5,272

DATA SOURCES: This report is based on the analysis of Automated Client Eligibility System (ACES) employer name data linked to ProviderOne eligibility data. ACES employer name information does not permit the identification of separately owned franchises operating under the same business name. The employer name information used in this report is self-reported; it is not a required element of the application for public assistance and is not independently verified by DSHS.

898. COMMUNITY ACTION

Clients and non-clients with dependents with Washington Apple Health coverage, by type of coverage

Associated Washington Apple Health (Medicaid) clients and estimated medical and mental health expenditures PREPARED BY: DSHS Research and Data Analysis Division, October 2021

Employed Medicaid clients and their Medicaid-covered dependents

	January 2021	April 2021
Number of Employed Clients	12	13
Number Employed 0-91 Days with Firm	0	1
Number Employed 92-365 Days with Firm	1	2
Number Employed 366+ Days with Firm	11	10
Associated Medicaid Clients	44	46
Family Medical/Pregnant Women	3	3
Children's Medical and SCHIP	28	30
New Adult	13	13
Persons with Disabilities	0	0
Other Coverage	0	0
Monthly Medical and MH Expenditures - All Funds	\$11,622	\$11,992
General Fund-Federal	\$8,299	\$8,484
General Fund-State and Other Sources	\$3,323	\$3,508

Non-client individuals with dependents with Medicaid coverage

	January 2021	April 2021
Number of Employed Non-Clients	6	5
Number Employed 0-91 Days with Firm	0	0
Number Employed 92-365 Days with Firm	0	0
Number Employed 366+ Days with Firm	6	5
Associated Medicaid Clients	10	8
Family Medical/Pregnant Women	0	0
Children's Medical and SCHIP	10	8
New Adult	0	0
Persons with Disabilities	0	0
Other Coverage	0	0
Monthly Medical and MH Expenditures - All Funds	\$1,841	\$1,471
General Fund-Federal	\$1,030	\$845
General Fund-State and Other Sources	\$811	\$626

TOTAL

	January 2021	April 2021
Number of Employed Clients/Non-Clients	18	18
Number Employed 0-91 Days with Firm	0	1
Number Employed 92-365 Days with Firm	1	2
Number Employed 366+ Days with Firm	17	15
Associated Medicaid Clients	54	54
Family Medical/Pregnant Women	3	3
Children's Medical and SCHIP	38	38
New Adult	13	13
Persons with Disabilities	0	0
Other Coverage	0	0
Monthly Medical and MH Expenditures - All Funds	\$13,463	\$13,463
General Fund-Federal	\$9,329	\$9,329
General Fund-State and Other Sources	\$4,133	\$4,133

DATA SOURCES: This report is based on the analysis of Automated Client Eligibility System (ACES) employer name data linked to ProviderOne eligibility data. ACES employer name information does not permit the identification of separately owned franchises operating under the same business name. The employer name information used in this report is self-reported; it is not a required element of the application for public assistance and is not independently verified by DSHS.

900. EQUITY RESIDENTIAL

Clients and non-clients with dependents with Washington Apple Health coverage, by type of coverage

Associated Washington Apple Health (Medicaid) clients and estimated medical and mental health expenditures PREPARED BY: DSHS Research and Data Analysis Division, October 2021

Employed Medicaid clients and their Medicaid-covered dependents

	January 2021	April 2021
Number of Employed Clients	6	6
Number Employed 0-91 Days with Firm	1	0
Number Employed 92-365 Days with Firm	1	2
Number Employed 366+ Days with Firm	4	4
Associated Medicaid Clients	22	22
Family Medical/Pregnant Women	8	8
Children's Medical and SCHIP	13	13
New Adult	1	1
Persons with Disabilities	0	0
Other Coverage	0	0
Monthly Medical and MH Expenditures - All Funds	\$6,170	\$6,170
General Fund-Federal	\$3,276	\$3,276
General Fund-State and Other Sources	\$2,894	\$2,894

Non-client individuals with dependents with Medicaid coverage

	January 2021	April 2021
Number of Employed Non-Clients	11	12
Number Employed 0-91 Days with Firm	0	1
Number Employed 92-365 Days with Firm	1	0
Number Employed 366+ Days with Firm	10	11
Associated Medicaid Clients	26	29
Family Medical/Pregnant Women	0	0
Children's Medical and SCHIP	24	27
New Adult	2	2
Persons with Disabilities	0	0
Other Coverage	0	0
Monthly Medical and MH Expenditures - All Funds	\$5,226	\$5,775
General Fund-Federal	\$3,105	\$3,462
General Fund-State and Other Sources	\$2,120	\$2,312

TOTAL

	January 2021	April 2021
Number of Employed Clients/Non-Clients	17	18
Number Employed 0-91 Days with Firm	1	1
Number Employed 92-365 Days with Firm	2	2
Number Employed 366+ Days with Firm	14	15
Associated Medicaid Clients	48	51
Family Medical/Pregnant Women	8	8
Children's Medical and SCHIP	37	40
New Adult	3	3
Persons with Disabilities	0	0
Other Coverage	0	0
Monthly Medical and MH Expenditures - All Funds	\$11,396	\$11,945
General Fund-Federal	\$6,382	\$6,739
General Fund-State and Other Sources	\$5,014	\$5,206

DATA SOURCES: This report is based on the analysis of Automated Client Eligibility System (ACES) employer name data linked to ProviderOne eligibility data. ACES employer name information does not permit the identification of separately owned franchises operating under the same business name. The employer name information used in this report is self-reported; it is not a required element of the application for public assistance and is not independently verified by DSHS.

900. MOSES LAKE COMMUNITY

Clients and non-clients with dependents with Washington Apple Health coverage, by type of coverage

Associated Washington Apple Health (Medicaid) clients and estimated medical and mental health expenditures PREPARED BY: DSHS Research and Data Analysis Division, October 2021

Employed Medicaid clients and their Medicaid-covered dependents

	January 2021	April 2021
Number of Employed Clients	12	11
Number Employed 0-91 Days with Firm	0	0
Number Employed 92-365 Days with Firm	3	1
Number Employed 366+ Days with Firm	9	10
Associated Medicaid Clients	38	38
Family Medical/Pregnant Women	4	4
Children's Medical and SCHIP	25	25
New Adult	9	9
Persons with Disabilities	0	0
Other Coverage	0	0
Monthly Medical and MH Expenditures - All Funds	\$9,894	\$9,894
General Fund-Federal	\$6,669	\$6,669
General Fund-State and Other Sources	\$3,224	\$3,224

Non-client individuals with dependents with Medicaid coverage

	January 2021	April 2021
Number of Employed Non-Clients	6	6
Number Employed 0-91 Days with Firm	0	0
Number Employed 92-365 Days with Firm	0	0
Number Employed 366+ Days with Firm	6	6
Associated Medicaid Clients	15	15
Family Medical/Pregnant Women	0	0
Children's Medical and SCHIP	15	15
New Adult	0	0
Persons with Disabilities	0	0
Other Coverage	0	0
Monthly Medical and MH Expenditures - All Funds	\$2,767	\$2,767
General Fund-Federal	\$1,466	\$1,466
General Fund-State and Other Sources	\$1,301	\$1,301

TOTAL

	January 2021	April 2021
Number of Employed Clients/Non-Clients	18	17
Number Employed 0-91 Days with Firm	0	0
Number Employed 92-365 Days with Firm	3	1
Number Employed 366+ Days with Firm	15	16
Associated Medicaid Clients	53	53
Family Medical/Pregnant Women	4	4
Children's Medical and SCHIP	40	40
New Adult	9	9
Persons with Disabilities	0	0
Other Coverage	0	0
Monthly Medical and MH Expenditures - All Funds	\$12,660	\$12,660
General Fund-Federal	\$8,135	\$8,135
General Fund-State and Other Sources	\$4,525	\$4,525

DATA SOURCES: This report is based on the analysis of Automated Client Eligibility System (ACES) employer name data linked to ProviderOne eligibility data. ACES employer name information does not permit the identification of separately owned franchises operating under the same business name. The employer name information used in this report is self-reported; it is not a required element of the application for public assistance and is not independently verified by DSHS.

902. SELCO

Clients and non-clients with dependents with Washington Apple Health coverage, by type of coverage

Associated Washington Apple Health (Medicaid) clients and estimated medical and mental health expenditures PREPARED BY: DSHS Research and Data Analysis Division, October 2021

Employed Medicaid clients and their Medicaid-covered dependents

	January 2021	April 2021
Number of Employed Clients	5	5
Number Employed 0-91 Days with Firm	1	0
Number Employed 92-365 Days with Firm	0	1
Number Employed 366+ Days with Firm	4	4
Associated Medicaid Clients	13	13
Family Medical/Pregnant Women	2	2
Children's Medical and SCHIP	5	5
New Adult	6	6
Persons with Disabilities	0	0
Other Coverage	0	0
Monthly Medical and MH Expenditures - All Funds	\$4,159	\$4,159
General Fund-Federal	\$3,228	\$3,228
General Fund-State and Other Sources	\$931	\$931

Non-client individuals with dependents with Medicaid coverage

	January 2021	April 2021
Number of Employed Non-Clients	12	12
Number Employed 0-91 Days with Firm	0	0
Number Employed 92-365 Days with Firm	1	1
Number Employed 366+ Days with Firm	11	11
Associated Medicaid Clients	40	40
Family Medical/Pregnant Women	0	0
Children's Medical and SCHIP	38	38
New Adult	2	2
Persons with Disabilities	0	0
Other Coverage	0	0
Monthly Medical and MH Expenditures - All Funds	\$7,802	\$7,802
General Fund-Federal	\$4,558	\$4,558
General Fund-State and Other Sources	\$3,244	\$3,244

TOTAL

	January 2021	April 2021
Number of Employed Clients/Non-Clients	17	17
Number Employed 0-91 Days with Firm	1	0
Number Employed 92-365 Days with Firm	1	2
Number Employed 366+ Days with Firm	15	15
Associated Medicaid Clients	53	53
Family Medical/Pregnant Women	2	2
Children's Medical and SCHIP	43	43
New Adult	8	8
Persons with Disabilities	0	0
Other Coverage	0	0
Monthly Medical and MH Expenditures - All Funds	\$11,961	\$11,961
General Fund-Federal	\$7,786	\$7,786
General Fund-State and Other Sources	\$4,175	\$4,175

DATA SOURCES: This report is based on the analysis of Automated Client Eligibility System (ACES) employer name data linked to ProviderOne eligibility data. ACES employer name information does not permit the identification of separately owned franchises operating under the same business name. The employer name information used in this report is self-reported; it is not a required element of the application for public assistance and is not independently verified by DSHS.

902. TORAY COMPOSITES

Clients and non-clients with dependents with Washington Apple Health coverage, by type of coverage

Associated Washington Apple Health (Medicaid) clients and estimated medical and mental health expenditures PREPARED BY: DSHS Research and Data Analysis Division, October 2021

Employed Medicaid clients and their Medicaid-covered dependents

	January 2021	April 2021
Number of Employed Clients	5	5
Number Employed 0-91 Days with Firm	0	0
Number Employed 92-365 Days with Firm	0	0
Number Employed 366+ Days with Firm	5	5
Associated Medicaid Clients	17	17
Family Medical/Pregnant Women	1	1
Children's Medical and SCHIP	10	10
New Adult	6	6
Persons with Disabilities	0	0
Other Coverage	0	0
Monthly Medical and MH Expenditures - All Funds	\$4,662	\$4,662
General Fund-Federal	\$3,479	\$3,479
General Fund-State and Other Sources	\$1,182	\$1,182

Non-client individuals with dependents with Medicaid coverage

	January 2021	April 2021
Number of Employed Non-Clients	12	12
Number Employed 0-91 Days with Firm	0	1
Number Employed 92-365 Days with Firm	0	0
Number Employed 366+ Days with Firm	12	11
Associated Medicaid Clients	30	33
Family Medical/Pregnant Women	2	2
Children's Medical and SCHIP	27	30
New Adult	1	1
Persons with Disabilities	0	0
Other Coverage	0	0
Monthly Medical and MH Expenditures - All Funds	\$6,220	\$6,774
General Fund-Federal	\$3,466	\$3,743
General Fund-State and Other Sources	\$2,754	\$3,031

TOTAL

	January 2021	April 2021
Number of Employed Clients/Non-Clients	17	17
Number Employed 0-91 Days with Firm	0	1
Number Employed 92-365 Days with Firm	0	0
Number Employed 366+ Days with Firm	17	16
Associated Medicaid Clients	47	50
Family Medical/Pregnant Women	3	3
Children's Medical and SCHIP	37	40
New Adult	7	7
Persons with Disabilities	0	0
Other Coverage	0	0
Monthly Medical and MH Expenditures - All Funds	\$10,882	\$11,436
General Fund-Federal	\$6,945	\$7,223
General Fund-State and Other Sources	\$3,936	\$4,214

DATA SOURCES: This report is based on the analysis of Automated Client Eligibility System (ACES) employer name data linked to ProviderOne eligibility data. ACES employer name information does not permit the identification of separately owned franchises operating under the same business name. The employer name information used in this report is self-reported; it is not a required element of the application for public assistance and is not independently verified by DSHS.

904. DISH NETWORK

Clients and non-clients with dependents with Washington Apple Health coverage, by type of coverage

Associated Washington Apple Health (Medicaid) clients and estimated medical and mental health expenditures PREPARED BY: DSHS Research and Data Analysis Division, October 2021

Employed Medicaid clients and their Medicaid-covered dependents

	January 2021	April 2021
Number of Employed Clients	7	7
Number Employed 0-91 Days with Firm	0	0
Number Employed 92-365 Days with Firm	0	1
Number Employed 366+ Days with Firm	7	6
Associated Medicaid Clients	26	25
Family Medical/Pregnant Women	2	2
Children's Medical and SCHIP	15	15
New Adult	9	8
Persons with Disabilities	0	0
Other Coverage	0	0
Monthly Medical and MH Expenditures - All Funds	\$7,203	\$6,805
General Fund-Federal	\$5,324	\$4,934
General Fund-State and Other Sources	\$1,879	\$1,871

Non-client individuals with dependents with Medicaid coverage

	January 2021	April 2021
Number of Employed Non-Clients	10	9
Number Employed 0-91 Days with Firm	0	0
Number Employed 92-365 Days with Firm	0	0
Number Employed 366+ Days with Firm	10	9
Associated Medicaid Clients	28	26
Family Medical/Pregnant Women	0	0
Children's Medical and SCHIP	28	26
New Adult	0	0
Persons with Disabilities	0	0
Other Coverage	0	0
Monthly Medical and MH Expenditures - All Funds	\$5,171	\$4,802
General Fund-Federal	\$2,641	\$2,456
General Fund-State and Other Sources	\$2,531	\$2,346

TOTAL

	January 2021	April 2021
Number of Employed Clients/Non-Clients	17	16
Number Employed 0-91 Days with Firm	0	0
Number Employed 92-365 Days with Firm	0	1
Number Employed 366+ Days with Firm	17	15
Associated Medicaid Clients	54	51
Family Medical/Pregnant Women	2	2
Children's Medical and SCHIP	43	41
New Adult	9	8
Persons with Disabilities	0	0
Other Coverage	0	0
Monthly Medical and MH Expenditures - All Funds	\$12,375	\$11,606
General Fund-Federal	\$7,965	\$7,389
General Fund-State and Other Sources	\$4,410	\$4,217

DATA SOURCES: This report is based on the analysis of Automated Client Eligibility System (ACES) employer name data linked to ProviderOne eligibility data. ACES employer name information does not permit the identification of separately owned franchises operating under the same business name. The employer name information used in this report is self-reported; it is not a required element of the application for public assistance and is not independently verified by DSHS.

905. PRAIRIE ELECTRIC

Clients and non-clients with dependents with Washington Apple Health coverage, by type of coverage

Associated Washington Apple Health (Medicaid) clients and estimated medical and mental health expenditures PREPARED BY: DSHS Research and Data Analysis Division, October 2021

Employed Medicaid clients and their Medicaid-covered dependents

	January 2021	April 2021
Number of Employed Clients	1	2
Number Employed 0-91 Days with Firm	0	1
Number Employed 92-365 Days with Firm	0	0
Number Employed 366+ Days with Firm	1	1
Associated Medicaid Clients	3	3
Family Medical/Pregnant Women	1	1
Children's Medical and SCHIP	2	2
New Adult	0	0
Persons with Disabilities	0	0
Other Coverage	0	0
Monthly Medical and MH Expenditures - All Funds	\$791	\$791
General Fund-Federal	\$395	\$395
General Fund-State and Other Sources	\$395	\$395

Non-client individuals with dependents with Medicaid coverage

	January 2021	April 2021
Number of Employed Non-Clients	15	14
Number Employed 0-91 Days with Firm	0	0
Number Employed 92-365 Days with Firm	0	0
Number Employed 366+ Days with Firm	15	14
Associated Medicaid Clients	59	58
Family Medical/Pregnant Women	1	1
Children's Medical and SCHIP	57	56
New Adult	1	1
Persons with Disabilities	0	0
Other Coverage	0	0
Monthly Medical and MH Expenditures - All Funds	\$11,343	\$11,161
General Fund-Federal	\$6,028	\$5,909
General Fund-State and Other Sources	\$5,316	\$5,252

TOTAL

	January 2021	April 2021
Number of Employed Clients/Non-Clients	16	16
Number Employed 0-91 Days with Firm	0	1
Number Employed 92-365 Days with Firm	0	0
Number Employed 366+ Days with Firm	16	15
Associated Medicaid Clients	62	61
Family Medical/Pregnant Women	2	2
Children's Medical and SCHIP	59	58
New Adult	1	1
Persons with Disabilities	0	0
Other Coverage	0	0
Monthly Medical and MH Expenditures - All Funds	\$12,134	\$11,951
General Fund-Federal	\$6,423	\$6,304
General Fund-State and Other Sources	\$5,711	\$5,647

DATA SOURCES: This report is based on the analysis of Automated Client Eligibility System (ACES) employer name data linked to ProviderOne eligibility data. ACES employer name information does not permit the identification of separately owned franchises operating under the same business name. The employer name information used in this report is self-reported; it is not a required element of the application for public assistance and is not independently verified by DSHS.

905. QUALITY FLOORS

Clients and non-clients with dependents with Washington Apple Health coverage, by type of coverage

Associated Washington Apple Health (Medicaid) clients and estimated medical and mental health expenditures PREPARED BY: DSHS Research and Data Analysis Division, October 2021

Employed Medicaid clients and their Medicaid-covered dependents

	January 2021	April 2021
Number of Employed Clients	12	12
Number Employed 0-91 Days with Firm	0	0
Number Employed 92-365 Days with Firm	1	1
Number Employed 366+ Days with Firm	11	11
Associated Medicaid Clients	45	45
Family Medical/Pregnant Women	6	4
Children's Medical and SCHIP	20	20
New Adult	17	19
Persons with Disabilities	0	0
Other Coverage	2	2
Monthly Medical and MH Expenditures - All Funds	\$13,643	\$13,598
General Fund-Federal	\$9,947	\$10,308
General Fund-State and Other Sources	\$3,696	\$3,291

Non-client individuals with dependents with Medicaid coverage

	January 2021	April 2021
Number of Employed Non-Clients	4	4
Number Employed 0-91 Days with Firm	0	0
Number Employed 92-365 Days with Firm	0	0
Number Employed 366+ Days with Firm	4	4
Associated Medicaid Clients	6	6
Family Medical/Pregnant Women	0	0
Children's Medical and SCHIP	6	6
New Adult	0	0
Persons with Disabilities	0	0
Other Coverage	0	0
Monthly Medical and MH Expenditures - All Funds	\$1,107	\$1,107
General Fund-Federal	\$581	\$581
General Fund-State and Other Sources	\$526	\$526

TOTAL

	January 2021	April 2021
Number of Employed Clients/Non-Clients	16	16
Number Employed 0-91 Days with Firm	0	0
Number Employed 92-365 Days with Firm	1	1
Number Employed 366+ Days with Firm	15	15
Associated Medicaid Clients	51	51
Family Medical/Pregnant Women	6	4
Children's Medical and SCHIP	26	26
New Adult	17	19
Persons with Disabilities	0	0
Other Coverage	2	2
Monthly Medical and MH Expenditures - All Funds	\$14,750	\$14,705
General Fund-Federal	\$10,528	\$10,889
General Fund-State and Other Sources	\$4,222	\$3,817

DATA SOURCES: This report is based on the analysis of Automated Client Eligibility System (ACES) employer name data linked to ProviderOne eligibility data. ACES employer name information does not permit the identification of separately owned franchises operating under the same business name. The employer name information used in this report is self-reported; it is not a required element of the application for public assistance and is not independently verified by DSHS.

905. SUNDQUIST FRUIT

Clients and non-clients with dependents with Washington Apple Health coverage, by type of coverage

Associated Washington Apple Health (Medicaid) clients and estimated medical and mental health expenditures PREPARED BY: DSHS Research and Data Analysis Division, October 2021

Employed Medicaid clients and their Medicaid-covered dependents

	January 2021	April 2021
Number of Employed Clients	1	2
Number Employed 0-91 Days with Firm	0	0
Number Employed 92-365 Days with Firm	1	1
Number Employed 366+ Days with Firm	0	1
Associated Medicaid Clients	6	10
Family Medical/Pregnant Women	0	0
Children's Medical and SCHIP	5	7
New Adult	1	3
Persons with Disabilities	0	0
Other Coverage	0	0
Monthly Medical and MH Expenditures - All Funds	\$1,323	\$2,490
General Fund-Federal	\$853	\$1,819
General Fund-State and Other Sources	\$470	\$671

Non-client individuals with dependents with Medicaid coverage

	January 2021	April 2021
Number of Employed Non-Clients	14	15
Number Employed 0-91 Days with Firm	0	0
Number Employed 92-365 Days with Firm	0	0
Number Employed 366+ Days with Firm	14	15
Associated Medicaid Clients	34	40
Family Medical/Pregnant Women	0	0
Children's Medical and SCHIP	33	37
New Adult	1	3
Persons with Disabilities	0	0
Other Coverage	0	0
Monthly Medical and MH Expenditures - All Funds	\$6,406	\$7,942
General Fund-Federal	\$3,310	\$4,461
General Fund-State and Other Sources	\$3,096	\$3,481

TOTAL

	January 2021	April 2021
Number of Employed Clients/Non-Clients	15	17
Number Employed 0-91 Days with Firm	0	0
Number Employed 92-365 Days with Firm	1	1
Number Employed 366+ Days with Firm	14	16
Associated Medicaid Clients	40	50
Family Medical/Pregnant Women	0	0
Children's Medical and SCHIP	38	44
New Adult	2	6
Persons with Disabilities	0	0
Other Coverage	0	0
Monthly Medical and MH Expenditures - All Funds	\$7,729	\$10,432
General Fund-Federal	\$4,163	\$6,280
General Fund-State and Other Sources	\$3,566	\$4,152

DATA SOURCES: This report is based on the analysis of Automated Client Eligibility System (ACES) employer name data linked to ProviderOne eligibility data. ACES employer name information does not permit the identification of separately owned franchises operating under the same business name. The employer name information used in this report is self-reported; it is not a required element of the application for public assistance and is not independently verified by DSHS.

908. EASTSIDE FOR HIRE

Clients and non-clients with dependents with Washington Apple Health coverage, by type of coverage

Associated Washington Apple Health (Medicaid) clients and estimated medical and mental health expenditures PREPARED BY: DSHS Research and Data Analysis Division, October 2021

Employed Medicaid clients and their Medicaid-covered dependents

	January 2021	April 2021
Number of Employed Clients	15	10
Number Employed 0-91 Days with Firm	0	0
Number Employed 92-365 Days with Firm	0	0
Number Employed 366+ Days with Firm	15	10
Associated Medicaid Clients	53	28
Family Medical/Pregnant Women	2	0
Children's Medical and SCHIP	33	16
New Adult	18	12
Persons with Disabilities	0	0
Other Coverage	0	0
Monthly Medical and MH Expenditures - All Funds	\$14,119	\$7,742
General Fund-Federal	\$10,505	\$6,168
General Fund-State and Other Sources	\$3,614	\$1,574

Non-client individuals with dependents with Medicaid coverage

	January 2021	April 2021
Number of Employed Non-Clients	3	3
Number Employed 0-91 Days with Firm	0	0
Number Employed 92-365 Days with Firm	0	0
Number Employed 366+ Days with Firm	3	3
Associated Medicaid Clients	8	8
Family Medical/Pregnant Women	1	1
Children's Medical and SCHIP	6	6
New Adult	1	1
Persons with Disabilities	0	0
Other Coverage	0	0
Monthly Medical and MH Expenditures - All Funds	\$1,929	\$1,929
General Fund-Federal	\$1,156	\$1,156
General Fund-State and Other Sources	\$773	\$773

TOTAL

	January 2021	April 2021
Number of Employed Clients/Non-Clients	18	13
Number Employed 0-91 Days with Firm	0	0
Number Employed 92-365 Days with Firm	0	0
Number Employed 366+ Days with Firm	18	13
Associated Medicaid Clients	61	36
Family Medical/Pregnant Women	3	1
Children's Medical and SCHIP	39	22
New Adult	19	13
Persons with Disabilities	0	0
Other Coverage	0	0
Monthly Medical and MH Expenditures - All Funds	\$16,048	\$9,671
General Fund-Federal	\$11,661	\$7,324
General Fund-State and Other Sources	\$4,387	\$2,347

DATA SOURCES: This report is based on the analysis of Automated Client Eligibility System (ACES) employer name data linked to ProviderOne eligibility data. ACES employer name information does not permit the identification of separately owned franchises operating under the same business name. The employer name information used in this report is self-reported; it is not a required element of the application for public assistance and is not independently verified by DSHS.

908. PARR LUMBER

Clients and non-clients with dependents with Washington Apple Health coverage, by type of coverage

Associated Washington Apple Health (Medicaid) clients and estimated medical and mental health expenditures PREPARED BY: DSHS Research and Data Analysis Division, October 2021

Employed Medicaid clients and their Medicaid-covered dependents

	January 2021	April 2021
Number of Employed Clients	7	8
Number Employed 0-91 Days with Firm	1	0
Number Employed 92-365 Days with Firm	1	3
Number Employed 366+ Days with Firm	5	5
Associated Medicaid Clients	23	29
Family Medical/Pregnant Women	0	0
Children's Medical and SCHIP	12	16
New Adult	11	13
Persons with Disabilities	0	0
Other Coverage	0	0
Monthly Medical and MH Expenditures - All Funds	\$6,604	\$8,141
General Fund-Federal	\$5,408	\$6,559
General Fund-State and Other Sources	\$1,197	\$1,582

Non-client individuals with dependents with Medicaid coverage

	January 2021	April 2021
Number of Employed Non-Clients	8	8
Number Employed 0-91 Days with Firm	0	0
Number Employed 92-365 Days with Firm	0	0
Number Employed 366+ Days with Firm	8	8
Associated Medicaid Clients	24	24
Family Medical/Pregnant Women	0	0
Children's Medical and SCHIP	24	24
New Adult	0	0
Persons with Disabilities	0	0
Other Coverage	0	0
Monthly Medical and MH Expenditures - All Funds	\$4,430	\$4,430
General Fund-Federal	\$2,297	\$2,297
General Fund-State and Other Sources	\$2,133	\$2,133

TOTAL

	January 2021	April 2021
Number of Employed Clients/Non-Clients	15	16
Number Employed 0-91 Days with Firm	1	0
Number Employed 92-365 Days with Firm	1	3
Number Employed 366+ Days with Firm	13	13
Associated Medicaid Clients	47	53
Family Medical/Pregnant Women	0	0
Children's Medical and SCHIP	36	40
New Adult	11	13
Persons with Disabilities	0	0
Other Coverage	0	0
Monthly Medical and MH Expenditures - All Funds	\$11,034	\$12,571
General Fund-Federal	\$7,705	\$8,856
General Fund-State and Other Sources	\$3,329	\$3,715

DATA SOURCES: This report is based on the analysis of Automated Client Eligibility System (ACES) employer name data linked to ProviderOne eligibility data. ACES employer name information does not permit the identification of separately owned franchises operating under the same business name. The employer name information used in this report is self-reported; it is not a required element of the application for public assistance and is not independently verified by DSHS.

908. SAFE TRANSPORTATION

Clients and non-clients with dependents with Washington Apple Health coverage, by type of coverage

Associated Washington Apple Health (Medicaid) clients and estimated medical and mental health expenditures PREPARED BY: DSHS Research and Data Analysis Division, October 2021

Employed Medicaid clients and their Medicaid-covered dependents

	January 2021	April 2021
Number of Employed Clients	15	14
Number Employed 0-91 Days with Firm	1	0
Number Employed 92-365 Days with Firm	3	4
Number Employed 366+ Days with Firm	11	10
Associated Medicaid Clients	48	43
Family Medical/Pregnant Women	6	4
Children's Medical and SCHIP	25	21
New Adult	17	18
Persons with Disabilities	0	0
Other Coverage	0	0
Monthly Medical and MH Expenditures - All Funds	\$13,926	\$12,743
General Fund-Federal	\$10,217	\$9,817
General Fund-State and Other Sources	\$3,709	\$2,926

Non-client individuals with dependents with Medicaid coverage

	January 2021	April 2021
Number of Employed Non-Clients	1	1
Number Employed 0-91 Days with Firm	0	0
Number Employed 92-365 Days with Firm	0	0
Number Employed 366+ Days with Firm	1	1
Associated Medicaid Clients	4	4
Family Medical/Pregnant Women	0	0
Children's Medical and SCHIP	4	4
New Adult	0	0
Persons with Disabilities	0	0
Other Coverage	0	0
Monthly Medical and MH Expenditures - All Funds	\$739	\$739
General Fund-Federal	\$370	\$370
General Fund-State and Other Sources	\$370	\$370

TOTAL

	January 2021	April 2021
Number of Employed Clients/Non-Clients	16	15
Number Employed 0-91 Days with Firm	1	0
Number Employed 92-365 Days with Firm	3	4
Number Employed 366+ Days with Firm	12	11
Associated Medicaid Clients	52	47
Family Medical/Pregnant Women	6	4
Children's Medical and SCHIP	29	25
New Adult	17	18
Persons with Disabilities	0	0
Other Coverage	0	0
Monthly Medical and MH Expenditures - All Funds	\$14,665	\$13,483
General Fund-Federal	\$10,586	\$10,187
General Fund-State and Other Sources	\$4,079	\$3,296

DATA SOURCES: This report is based on the analysis of Automated Client Eligibility System (ACES) employer name data linked to ProviderOne eligibility data. ACES employer name information does not permit the identification of separately owned franchises operating under the same business name. The employer name information used in this report is self-reported; it is not a required element of the application for public assistance and is not independently verified by DSHS.

